

COUGAR BASK

Game 8 — BYU vs. Arizona State

2009-10 SCHEDULE

NO	VEM	BER
_		

HOTEINDEN		
5 (Thu.)	Trinity Western (Exh-BYUTV)	W, 74-56
10 (Tue.)	Central Wash. (Exh-BYUTV)	W, 82-46
13 (Fri.)	Bradley^ (The Mtn.)	W, 70-60
17 (Tue.)	Idaho State	W, 87-53
20 (Fri.)	@ Hawai'i (KFVE - TV)	W, 83-65
24 (Tue.)	Southern	W, 107-51
27 (Fri.)	Weber State (The Mtn.)	W, 87-80

DECEMBER

2	(Wed.)	@ Utah State (The CW30)	L, 61-71
5	(Sat.)	vs. San Francisco (BYUTV/KJZZ)	W, 69-43
	(Energy	/ Solutions Arena)	
8	(Tue.)	Arizona State (The Mtn.)	8 p.m.
12	(Sat.)	@ Fresno State	7 p.m.
17	(Thu.)	Wagner* (BYUTV)	7 p.m.
19	(Sat.)	Eastern Washington* (BYUTV)	7 p.m.
22	(Tue.)	vs. Nevada~ (BYUTV)	12 p.m.
23	(Wed.)	vs. Nebraska or Tulsa~ (BYUTV)	5 or 7:30 p.n
28	(Mon)	@ Arizona# (FCS)	7 n m

JANUARY

2 (Sat.)	Eastern New Mexico	7 p.m.	
6 (Wed.)	UNLV (The Mtn.)	8 p.m.	
9 (Sat.)	@ UTEP	7 p.m.	
13 (Wed.)	@ Air Force (The Mtn.)	6 p.m.	
16 (Sat.)	Colorado State (The Mtn.)	4 p.m.	
20 (Wed.)	Wyoming (The Mtn.)	6 p.m.	
23 (Sat.)	@ San Diego State (The Mtn.)	7 p.m.	
27 (Wed.)	New Mexico (The Mtn.)	8 p.m.	
30 (62+)	Litab (The Mtn.)	7 n m	

FEBRUARY

2	(Tue.)	TCU (The Mtn.)	7 p.m.
6	(Sat.)	@ UNLV (VERSUS)	1 p.m.
13	(Sat.)	Air Force (The Mtn.)	4 p.m.
17	(Wed.)	@ Colorado State (The Mtn.)	6 p.m.
20	(Sat.)	@ Wyoming (The Mtn.)	4 p.m.
24	(Wed.)	San Diego State (CBS C)	7 p.m.
27	(Sat.)	New Mexico (VERSUS)	2 p.m.

MARCH

o (vveu.j	@ Otali (CD3 C)	7 p.111.
6 (Sat.)	@ TCU (The Mtn.)	5 p.m.
10-13	@ MWC Basketball Tournament	TBA
	(The Mtn./CBS C/VFRSUS)	

^ Mountain West-Missouri Valley Challenge

- * Las Vegas Classic Marriott Center
- Las Vegas Classic Orleans Arena
- # Fiesta Bowl Classic

COUGARS TO HOST ARIZONA STATE

BYU men's basketball (6-1) will host Arizona State - the team that gave the Cougars their first loss in 2008-09 -Tuesday in the Marriott Center at 8 p.m. Playing at University of Phoenix Stadium last season, BYU hit a potential game winner at the buzzer that was called good on the court but later overturned after a review by the officials. Tuesday's game can be heard live on KSL Newsradio beginning with the pregame show at 7 p.m. MT on 102.7 FM and 1160 AM or via the Internet at KSL.com. The game will be televised live on The Mtn.

The Cougars will head west to play former BYU head coach Steve Cleveland and Fresno State on Saturday, Dec. 12 at 7 p.m. Listen to the game live on the radio beginning with the pregame show at 7 p.m. MT on KSL Newsradio 102.7 FM and 1160 AM or via the Internet at KSL.com. The game will be televised live on The Mtn.

- With 13 points vs. San Francisco, Jimmer Fredette has scored in double figures in 21-straight games, the longest such streak since Travis Hansen scored in double figures in 21-straight games during the 2002-03 season. He was also 4-of-4 from the line against the Dons, extending his streak of consecutive makes to 27.
- Since Rose took over as head coach of BYU basketball, the Cougars are 65-3 (.956) in the Marriott Center, including a 53-game winning streak from 2005 to 2008 — the longest in school history. With the win over Weber State, the Cougars have a 10-game home winning streak.
- Two-time MWC Coach of the Year Dave Rose has guided BYU to three-straight MWC regular season titles and three-straight trips to the NCAA Tournament. Under Rose, BYU also has four-straight 20-win seasons and fourstraight postseason appearances. At 103-35 (.746) overall, he reached 100 wins faster than any other coach in BYU history. Roger Reid held the previous record, reaching 100 wins in 143 games.
- BYU has been picked to finish first [23 of 24 first-place votes] in the MWC preseason poll by the league's media.
- Senior forward Jonathan Tavernari became BYU's all-time leader in three-pointers with two treys vs. San Francisco to give him 214, one ahead of Mark Bigelow. He is also climbing the lists for points (20th with 1,233) and steals (T7th with 124).



BYU GAME #8 FAST FACTS

VS. Arizona State (6-2)

BYU (6-1)

Tuesday, Dec. 8, 2009 Marriott Center (22,700) Provo. Utah 8 p.m. MT



Coaches..... BYU, Dave Rose (103-35 in fifth season; same overall)

Arizona State, Herb Sendek (60-47 in fourth season; 314-205 in 17th season overall)

Series...... BYU leads 26-22, with Arizona State winning 76-75 last season

TV Live on The Mtn. (Bill Riley, play-by-play, Dave Bollwinkel, game analysis) Radio KSL Newsradio (102.7 FM/1160 AM and online at KSL.com) and the Cougar Sports Network

(7 p.m. MT pregame show — Greg Wrubell, play-by-play; Mark Durrant, game analysis)

Web Live stats links are available on the basketball schedule page at

www.byucougars.com/basketball_m/

BYU'S PROBABLE STARTERS										
	POS.	#	NAME	HT.	WT.	YR.	HOMETOWN / LAST TEAM	PPG	RPG	NOTE
	G	32	Jimmer Fredette	6-2	195	Jr.	Glens Falls, N.Y. / Glens Falls HS	19.1	3.3	Had 13 points and 6 dimes vs. San Fran; has hit 27-straight free throws
	G	4	Jackson Emery	6-3	185	Jr.	Alpine, Utah / Lone Peak HS	12.6	4.1	Hit 3-of-5 threes vs. San Francisco and is 20-of-38 for the season
	G	23	Tyler Haws	6-5	200	Fr.	Alpine, Utah / Lone Peak HS	7.9	3.1	Tied career high with 12 points vs. San Francisco
	F	24	Jonathan Tavernari	6-6	215	Sr.	Sao Bernardo, Brazil / Bishop Gorman HS	10.9	5.1	Set BYU career three-point mark (214) with 2 treys vs. San Francisco
	F/C	54	Chris Miles	6-11	235	Sr.	Provo, Utah / Timpview HS	5.9	3.4	Posted 11 points and 5 boards vs. Utah State
	OFF T	HE B	ENCH							
	F	0	Brandon Davies	6-9	230	Fr.	Provo, Utah / Provo HS	4.7	3.3	Scored a career-high 10 points and had 4 boards vs. Weber State
	G/F	1	Charles Abouo	6-5	210	So.	Abidjan, Cote d'Ivoire/ Brewster Academy	5.6	3.1	Had 5 points and 2 boards at Utah State
	G	2	Lamont Morgan, Jr.	5-10	170	Sr.	Pomona, Calif. / Saddleback CC	2.1	0.6	Had 5 points and 3 dimes vs. San Francisco
	G	10	Michael Loyd, Jr.	6-1	170	So.	Las Vegas, Nev. / Palo Verde HS	4.7	1.0	Hit 2-of-2 from the field vs. Weber State; is shooting .706 for the year
	F	12	Logan Magnusson	6-6	210	Jr.	Heber City, Utah / Salt Lake CC	0.7	1.7	Made a three vs. Southern and had a career-best 5 boards vs. Southern
	G/F	13	Brock Zylstra	6-6	205	Fr.	La Verne, CA / Bonita HS	0.7	0.2	Had 2 points vs. Southern
	F/C	15	James Anderson	6-10	230	So.	Page, Ariz. / Page HS	1.0	1.3	Scored a season-best 4 points and added 2 steals vs. Southern
	F	34	Noah Hartsock	6-8	215	So.	Bartlesville, Okla. / Bartlesville HS	4.9	4.4	Made first career start in BYU's win over San Francisco

BYU SERIES RECORD VS. ARIZONA STATE

Overall Series Record: BYU leads 26-22 BYU Record in Provo: 20-4 BYU Record in Tempe: 5-17

BYU Record at Neutral Sites: 1-2 BYU Record under Dave Rose: 0-1

BYU Record in Overtime Games: 1-1 both in Tempe Last Overtime Game: 1977, lost at ASU, 86-84 Longest BYU Win Streak: 4 [1964-66]

Longest ASU Win Streak: 4 two times (1961-1974, 1974-

Largest BYU Margin of Victory: 19, 52-33 in 1946 Largest ASU Margin of Victory: 40, 94-54 in 1961 Most Points Scored by BYU: 111 two times in 1965,72 Most Points Scored by ASU: 110 two times in 1964, 75

	,		,
12-5-46 12-6-46 12-15-47 12-30-61 1-11-63 2-16-63 2-16-63 2-16-65 2-27-65 1-7-66 1-14-67 3-3-67 1-13-68 3-1-68 1-25-69 1-10-70 2-12-70 1-2-70	at Arizona State vs. Arizona State	87-104 85-110 106-90 111-102 104-91 95-81 94-101 78-74 110-93 94-78 97-91 88-98 97-91 86-87 83-74 111-102 95-99 86-87 89-71 77-100 80-110 79-99 68-83 93-89 84-86 65-84 96-89 75-76 91-85 65-64 74-82 108-98 95-106	L\$\$\$\delta\d

LOOKING AT ARIZONA STATE

Arizona State is 6-2 on the season and is coming off a home loss to Baylor, 64-61. The Sun Devils started the season with four straight wins, all at home, before losing to Duke in the NIT Season Tip-Off in New York. They rebounded with a win over LSU in the NIT consolation game and then defeated Arkansas-Pine Bluff at home before the Baylor loss. Arizona State is 5-1 in home games and 1-1 in neutral games. The Sun Devils have yet to play a true road game this season. Rihards Kuksiks leads Arizona State in scoring at 12.3 points per game and is shooting .396 from downtown with 21 makes. Derek Glasser averages 11.5 points and leads the team with 5.3 assists per game. Eric Boateng is the third scorer in double figures, also at 11.5 per game, and leads the team in rebounding (6.6 per game) and shooting percentage (.700). Trent Lockett averages 9.5 points per game and 5.4 rebounds per contest. As a team Arizona State averages 73.2 points and shoots .510 from the field while their opponents average 56.0 points and shoot .385 from the field. Herb Sendek is in his fourth season as the head coach at Arizona State. He ha a 60-47 record with the Sun Devils.

ARIZONA STATE'S PROBABLE STARTERS

Pos.	#	Name	Ht.	Wt.	Yr.	PPG	RPG
G	12	Derek Glasser	6-1	190	Sr.	11.5	2.3
G	24	Trent Lockett	6-4	211	Fr.	9.5	5.4
G	10	Jamelle McMillan	6-2	180	Jr.	7.5	2.6
F	30	Rihards Kuksiks	6-6	210	Jr.	12.3	3.4
C	2	Fric Boateng	6-10	257	Sr	11.5	66

ARIZONA STATE'S LAST OUTING — ARIZONA STATE FALLS LATE TO BAYLOR, 64-61

TEMPE, Ariz. (AP)-Tweety Carter tied a season high with 27 points, including two free throws with 14.3 seconds remaining, and LaceDarius Dunn made an uncontested layup with five seconds left as Baylor beat Arizona State 64-61 to continue the Big 12's unbeaten run in the Big12/Pac-10 Hardwood Series. Carter made 7 of 9 3-pointers after hitting all six of his 3-point attempts while scoring 27 points in his last game, a 69-64 victory over Xavier on Nov. 29. Carter made 3-point field goals on four of five Baylor possessions to key a 13-0 run that gave the Bears (7-1) a 52-47 lead with 5:21 remaining. Rihards Kuksiks, who led Arizona State (6-2) with 16 points, scored 11 straight Sun Devil points, tying the game at 58 on a 3-pointer with 1:24 remaining. Kuksiks made one of his first 12 field goal attempts before hitting his last four.

Tuesday's game will be the 49th meeting between BYU and Arizona State with the Cougars owning a 26-22 advantage in the series. Arizona State won last season at University of Phoenix Stadium 76-75. Charles About hit a shot at the buzzer for BYU that was called good by the officials. The play was reviewed and the call overturned, giving the win to the Sun Devils. The Cougars had won the previous two meetings and four of five between the schools before last season's setback. BYU is 20-4 all-time vs. Arizona State in Provo, including 11-3 in the Marriott Center.

COMPARING THE STATS — BYU VS. ARIZONA STATE

Season Averages Overall	BYU	ASU
Points Scored/Game	80.6	73.2
Points Allowed/Game	59.0	56.0
Rebounds/Game	36.6	31.1
Assists/Game	15.3	14.8
Steals/Game	9.7	7.6
Blocks/Game	3.7	1.8
Turnovers	10.7	12.1
FG Percentage	.483	.510
FG Percentage Defense	.369	.385
3FG Percentage	.418	.413
3FG/Game	8.0	7.8
3FG Percentage Defense	.337	.331
FT Percentage	.827	.696

BYU vs. Arizona State • Dec. 20, 2008

12-20-08 2:30 pm MST at Glendale, An

VISITURS. BTU TU-T															
	tot-fg		3-pt				rebounds								
## Player	fg fga	fg	fga	ft	fta	of	de	tot	pf	tp	а	to	blk	S	min
45 TAVERNARI, Jonathanf	10 19	4	10	0	0	0	4	4	2	24	4	4	1	1	34
54 MILES, Chris c	3 3	0	0	1	3	0	2	2	3	7	1	2	0	0	26
O4 EMERY, Jackson g	2 8	1	6	0	0	0	3	3	5	5	3	0	0	2	31
30 CUMMARD, Lee g	4 8	2	4	3	5	2	4	6	3	13	6	2	1	1	33
32 FREDETTE, Jimmer g	6 12	2	5	2	3	0	0	0	3	16	4	4	0	2	35
01 ABOUO, Charles	0 0	0	0	0	0	1	1	2	4	0	1	0	0	1	11
02 MORGAN, JR., Lamont	0 0	0	0	0	0	0	2	2	1	0	0	3	0	1	10
05 ROSE, Archie	1 2	1	1	3	4	2	3	5	2	6	0	1	0	0	6
53 MACGREGOR, Gavin	0 0	0	0	4	4	1	3	4	3	4	0	0	0	0	14
TEAM						2	1	3							
Totals	26 52	10	26	13	19	8	23	31	26	75	19	16	2	8	200
TOTAL FOR / A-1-11-16 45 OC 57.70 / O-111-16 44 OC 40.00 / O-11-15 OC / DEADBALL															

HOME TEAM: Arizona State 9-1

tot-fg						3-pt				rebounds								
##	Player		fg	fga	fg	fga	ft	fta	of	de	tot	pf	tp	а	to	blk	S	min
04	Pendergraph, Jeff	f	9	14	Ő	Ő	4	5	0	9	9	1	22	0	2	0	0	36
30	Kuksiks, Rihards	f	2	4	1	3	0	0	1	2	3	4	5	0	3	0	1	35
03	Abbott, Ty	g	2	10	2	7	0	0	2	1	3	3	6	3	1	0	1	29
12	Glasser, Derek	g	0	1	0	0	1	4	1	2	3	1	1	1	3	0	1	32
13	Harden, James	g	7	13	0	3	16	21	3	3	6	3	30	6	3	0	5	37
02	Boateng, Eric		1	2	0	0	0	0	2	1	3	2	2	1	0	0	0	4
10	McMillan, Jamelle		4	6	2	3	0	1	0	2	2	2	10	3	2	2	0	18
44	Shipp, Jerren		0	2	0	1	0	0	1	0	1	2	0	1	0	0	0	9
	TEAM								1	1	2							
	Totals		25	52	5	17	21	31	11	21	32	18	76	15	14	2	8	200

 TOTAL F6%
 1st Half: 14-29 48.3%
 2nd Half: 11-23 47.8%
 Game: 48.1%
 DEADBALL

 3PE F6%
 1st Half: 310 30.0%
 2nd Half: 27 28.6%
 Game: 29.4%
 REBOUNDS

 F Throw%
 1st Half: 59 55.6%
 2nd Half: 16-22 72.7%
 Game: 67.7%
 3

Officials: Bobby McRoy, Kevin Brill, Frank Harvey III Technical fouls: ISYU-Mone. Arizona State-Mone. Attendance: 10431
Score by Periods 1st 2nd Total BYU-41
Arizona State 36 40 76

Points in the paint-BY 14,ASU 26. Points off turnovers-BY 17,ASU 15. 2nd chance points-BY 9,ASU 19. Fast break points-BY 2,ASU 4. Bench points-BY 10,ASU 12. Score tied-3 times. Lead changed-3 times. Last FG-BY 2nd-01:33,

Largest lead-BY by 10 2nd-09:31, ASU by 7 1st-08:31.

LAST YEAR VS. ARIZONA STATE — COUGARS FALL TO ARIZONA STATE

GLENDALE, Ariz. (Dec. 20, 2008) - The BYU men's basketball team (10-1) suffered its first loss of the season Saturday losing a nail-biter to No. 20/17 Arizona State (9-1) 76-75 Saturday. Charles Abouo's tip as time expired was initially counted and would have given the Cougars the win but after reviewing the play the officials waved it off. The Cougars led the Sun Devils the entire second half until Charles was called for a foul on Arizona State's James Harden with nine seconds remaining. Harden hit the second foul shot to give the Sun Devils a one-point lead at 76-75. Three Cougars scored in double figures including Jonathan Tavernari leading the Cougars with 24, Jimmer Fredette with 16 and Lee Cummard with 13. Senior Lee Cummard played in his hometown for the first time since his senior year of high school, posting 13 points, six rebounds and six assists on the afternoon. The Cougars came out strong with Cummard and Emery leading BYU to a 9-2 lead. The Sun Devils stole away the Cougar lead at the 12:17 mark, just one point ahead of BYU. Arizona State led BYU for over 11 minutes in the first half. The Cougars took the lead back late in the first half with 53 seconds left on the clock. With a steal from Fredette and back-to-back three pointers from Tavernari, the Cougars led the Sun Devils going into the locker room 41-36. The Cougars kept the lead until the 2:07 mark in the second half when Arizona State tied the score 73-73, and at 75-75 at the 1:00 mark. With 33.7 seconds left in the game, a timeout was called, ASU keeping the ball for 24 seconds, stopping the clock with until a personal foul called on the Cougars. Harden of ASU made his second free throw, putting the Sun Devils up 76-75. Harden led Arizona State with 30 points on the afternoon, including the last point to win it for the Sun Devils.

WHAT WAS SAID AFTER THE GAME ...

BYU Head Coach Dave Rose

- "It was very exciting when they called the shot good and we thought we had won. It was obviously disappointing when the call was reversed."
- "We played well for stretches against a very good team. We did make some mistakes down the stretch but they are things we can correct. We'll work hard in practice to get better and be ready for our next game."
- "I believe our players are good players and that we'll continue to get better."
- "We have a lot of different areas we can work on, but I think our execution is getting better. We just need to be a little more consistent over the course of 40 minutes."

Arizona State Head Coach Herb Sendek

- "My heart goes out to BYU because they played a heck of a basketball game."
- "They are the real deal. They are difficult to guard and they get it up the court and in the basket. I was mesmerized when I watched them on film, but now after seeing them in person I'm even more impressed."
- "BYU, to me, is as good as any team I've seen in college basketball on offense. They are the real deal on offense. They are hard to guard. I was mesmerized watching them on tape, and seeing them in person, my feelings are only confirmed."

BYU NOTES FROM LAST SEASON VS. ARIZONA STATE

Player Notes

- Archie Rose hit his first three of the season with 2:20 remaining in the first half and scored a career-high six points against Arizona State.
- Jonathan Tavernari ended the first half on a tear, hitting back-to-back threes to give the Cougars a 41-36 lead at the break. Tavernari totaled 12 points and four rebounds in the first half on 5-of-9 shooting. He finished the game with 24 points, one off his season high, and added four rebounds and four assists.
- Jimmer Fredette helped carry the Cougars in the first half, scoring 11 points on a variety of drives while dishing out four dimes. He finished the game with 16 points, four assists and two steals.

Team Notes

- For the 10th-straight game, BYU head coach Dave Rose started Jimmer Fredette, Jackson Emery, Lee Cummard, Jonathan Tavernari and Chris Miles. The Cougars are 9-1 with that starting lineup.
- BYU continued its trend of hot first half shooting, knocking down 57.7 percent (15-26) against Arizona State.
 The Cougars have hit 50.0 percent or better in the first half in seven of their last eight games.
- Three Cougars scored in double figures with Jonathan Tavernari netting 24, Jimmer Fredette scoring 16 and Lee Cummard adding 13 points.
- BYU hit 50.0 percent (26-52) from the field against Arizona State, the ninth time this season the Cougars have hit at least 50.0 percent from the field in a game.
- BYU has played at a neutral site twice this season, defeating Utah State 68-63 at Energy Solutions Arena and losing to Arizona State 76-75. The two games are BYU's only two games in which the Cougars have not won by double-digits.

Record Watch

- Jonathan Tavernari hit four three-pointers against Arizona State to bring his career total to 148. He is third in BYU history and is now 16 threes away from passing Mike Rose (163) for second. He has 31 threes this season.
- With 13 points against Arizona State, Lee Cummard now has 1,208 career points. He passed Eldon Brinley (1,195) and Gary Trost (1,205) during the game and is now 20th all-time in school history. He is 11 points from passing Doug Roberts (1,218) for 19th.
- With one steal against Arizona State Lee Cummard now has 110 career steals. He is seven picks from passing Mark Bigelow for eighth all-time.

Game Trends

- With 75 points against Arizona State the Cougars have scored 70-plus points in nine of 10 games. The 76-75 loss is BYU's first loss when scoring at least 70 points since losing at Boise State 73-70 on Dec. 29, 2007.
- With BYU trialing 28-33 in the first half Archie Rose hit his first three of the season with 2:20 remaining. It started a 13-3 run to end the half that included a shot by Jimmer Fredette, two free throws by Gavin MacGregor and back-to-back treys from Jonathan Tavernari to give the Cougars a 41-36 lead at the half.

MEDIA RELATIONS INFORMATION

Basketball Media Relations Director: Kyle Chilton Office: (801) 422-4909; Cell: (801) 372-2080 Email: kyle_chilton@byu.edu

Assistant Basketball Media Relations: Jordan Christiansen Office: (801) 422-8999; Cell: (801) 717-5217 Email: mtrack_sid@byu.edu

Associate AD/Communications: Duff Tittle Office: (801) 422-8948; Cell: (801) 372-4401 Email: duff_tittle@byu.edu

Athletic Communications Fax: (801) 422-0633 Mailing Address: 30 SFH, Provo, UT 84602-2239 Marriott Center Pressrow Phone: (801) 422-3675

2009-10 BYU QUICK FACTS

BYU - UNIVERSITY INFO

Location: Provo, Utah 84602 Elevation: 4,553 feet Enrollment: 29,854 (Daytime) Founded: October 15, 1875

Owned: The Church of Jesus Christ of Latter-day Saints Nickname: Cougars

Mascot: Cosmo Colors: Blue & White

Arena (capacity): Marriott Center (22,700)

Conference: Mountain West

President: Cecil O. Samuelson (Utah, 1966) Athletic Director: Tom Holmoe (BYU, 1983)

Athletic Website: byucougars.com Tickets: 422-BYU1 or 1-800-322-BYU1

BYU COACHING STAFF

Head Coach: Dave Rose
Alma Mater (year): Houston (1983)
Record at School (years): 103-35 (5th year)
Career Div. I Record (years): same
Office phone for head coach: Call SID
Best time/day to reach coach: Call SID
Basketball Office Fax: (801) 422-5965
Associate Head Coach (Alma Mater, year)
Dave Rice (UNLV, 1991)

Assistant Coaches (Alma Mater, year)
John Wardenburg (BYU, 1986)
Terry Nashif (BYU, 2005)

Dir. of Basketball Operations: Tim LaComb (Utah, 2006)

BYU TEAM INFO

2008-09 Overall Record: 25-8
Conference Record/Finish: 12-4 [T1st Mountain West]
2009 Postseason: NCAA, 0-1, lost vs. Texas A&M, 66-79
2009 Final National Ranking: NR
Starters Returning/Lost: 4/1
Lettermen Returning/Lost: 9*/4

Newcomers: 3

*Includes one letterwinner returning who did not play in games last year

BYU HISTORY

First Year of Basketball: 1903 Overall All-Time Record: 1584-995 (.614) Winning Seasons: 86 (last 2009) Conference Championships: 28 (last 2009) Postseason Appearances (record): 34 (23-35) Total NCAA Appearances (record): 24 (11-27) Last NCAA Appearance: 2009

Result: (0-1) Lost, NCAA First Round (Philadelphia) vs. Texas A&M. 66-79

Total NIT Appearances (Record): 10 (12-8) Last NIT Appearance: 2006 Result: (0-1) lost at Houston, 77-67

In the Marriott Center: 437-118 (.787)

BYU'S LAST OUTING — COUGARS DEFEAT SAN FRANCISCO AT ENERGYSOLUTIONS ARENA

SALT LAKE CITY (Dec. 5, 2009)- The BYU Cougars triumphed over the San Francisco Dons at EnergySolutions Arena in Salt Lake City, defeating USF 69-43 on Saturday. The Cougars were led by Jackson Emery who finished with 14 points, four steals, four rebounds and two assists. Emery was followed closely by Jimmer Fredette who scored 13 points and had six assists. Sophomore Noah Hartsock started for the first time in his career, setting a new career high with 28 minutes, while leading BYU with five rebounds and tying his career-highs in steals and assists with two in each category. Jonathan Tavernari became BYU's all-time leader in 3-point baskets, hitting a three off a pass from Fredette at the 8:56 mark in the second half. The trey was the senior's 214th, breaking the record previously held by Mark Bigelow with 213 threes made. Both the Cougars and the Dons seemed to favor their post match-ups early with the first five shots of the game being taken in the paint. However, after missed layups on each end, both teams began to utilize their outside play with Fredette and Haws hitting jumpers in the next five minutes of the game. USF also banked in a three-point basket. The crowd favorite plays of the first half both featured BYU freshman post Brandon Davies. Five minutes into the half, Davies pinned a USF shot against the backboard and four minutes later his one-handed throwdown brought Cougar fans to their feet. The dunk put BYU in front, 15-8. Senior Chris Miles scored the first points of both the first and second half, completing a three-point play for the Cougars. Guard play continued to be the driving force behind BYU's dominance as Emery hit his third three-pointer of the game, while Fredette hit two free throws and added an and-one play giving the Cougars their largest lead of the game, 46-26. BYU was able to maintain a lead of more than fifteen points for the remainder of the second half and eventually stretched the lead to thirty points with four minutes left to play. Strong play by the BYU bench allowed USF to only score three points for eight minute of the last ten minutes of the second half. The BYU defense was consistent throughout the game, holding the Dons to only 43 total points, the lowest for a BYU opponent this year and the fewest total allowed by the Cougars since 2007 at Long Beach State.

WHAT WAS SAID AFTER THE GAME ...

BYU Head Coach Dave Rose

- "It was a good win. We were pretty fortunate. I was really happy with the way our guys were sharing the ball offensively, and it's just nice to get a win and get things working in a positive direction again."
- "I believe defensively this team is playing better than they are offensively. We are still trying to find the right combination on offense, but again I was really pleased with how we shared the ball and how well our defense played."
- "I think we have a lot of weapons, but trying to get everyone in the flow of the offense is a challenge every year. The ball gets stagnant sometimes, so we just really need to find the right flow so we can play at the fast pace we are used to."
- "I'm really proud of him (Jonathan Tavernari). Its quite an accomplishment, and he really worked hard to achieve it. It's a good record to have, but it's nice to get it behind us so we can move on and keep winning games."

San Francisco Head Coach Rex Walters

- "We missed at least ten layups and ten free throws. Combine that with 14 turnovers and that's a game of mistakes. Those will kill you. We just need better attention to detail."
- "This is a young team, which is what a lot of people probably don't want to hear right now, but it is. We haven't built a culture yet."

BYU NOTES FROM LAST OUTING

Player Notes

- Dating back to last season, with 13 points against San Francisco, Jimmer Fredette has now scored in double figures in 21 consecutive games. The last Cougar to accomplish this feat as Travis Hansen, also with 21 games in a row during the 2002-03 season.
- Making 4-of-4 from the free throw line, Fredette has now made 27 straight free throws. After missing his first two free throws of the season, Fredette is 40 for his last 41. His previous career high was 19 straight, accomplished last season.
- Ernery led the team in scoring for the second time this season with 14 points, including 5-of-7 from the field and 3-of-5 from three. Ernery also totaled 4 steals, 4 rebounds, and 2 assists in a team-high 30 minutes.
- In his first career start, sophomore Noah Hartsock set a new career high in minutes played (28), leading the team with 5 rebounds and tying career highs in steals (2) and assists (2), while adding 2 points and 2 blocks.

Team Notes

- The Cougars went with their third different starting lineup this season, as Hartsock started for the first time in his career. Other starters included Jimmer Fredette, Jackson Emery, Tyler Haws and Chris Miles.
- The Dons 24 first half point total is tied for the second-lowest allowed by the Cougars this season (22 vs. Southern, 24 vs. Idaho St.)
- BYU allowed just 5 second-chance points, the fewest of any opponent this year.
- BYU scored 21 fast-break points to San Fran's two, both season-bests for the Cougars.
- The Dons scored 19 points in the second half, the fewest for a BYU opponent since Western Oregon (17) in 2006.
- BYU shot 12-of-12 from the free throw line, the Cougars best mark since 1/4/2005 at St. Mary's when BYU hit 3-of-3.

Record Watch

— Jonathan Tavernari became the BYU career three-point leader, hitting 2-of-5 tonight, including the record-breaker at 8:56 in the second half. Tavernari now has 214 three-pointers, one more than Mark Bigelow's previous record of 213.

Game Trends

- BYU went on a 10-1 run in the first half, taking an 18-8 lead. Tavernari made a layup, Fredette scored on an old fashioned three-point play, Davies slammed home a fast break dunk and Morgan sunk a three-pointer.
 BYU began the second half on an 11-2 run, increasing a 35-24 lead to 46-26. Miles started with a layup and a free throw, followed by a trey from Emery. Fredette then hit two free throws, then added another after getting fouled on a layup conversion.
- The Cougars went on a 20-3 run in the second half, increasing their lead to 69-37. The Dons scored three field goals and 9 total points in the last 9:45 of the game.

NATIONAL RANKINGS

AP Top 25 (12/7)

- 1. Kansas (62)
- 2. Texas (1)
- 3. Villanova (1)
- 4. Kentucky
- 5. Purdue
- 6. West Virginia
- 7. Syracuse (1)
- 8. Duke
- 9. Tennessee
- 10. Florida
- 11. North Carolina
- 12. Michigan State
- 13. Ohio State
- 14. Connecticut
- 15. Georgetown
- 16. Texas A&M 17. Washington
- 18. UNLV
- 19. Cincinnati
- 20. Wisconsin
- 21. Gonzaga
- 22. Butler
- 23. Texas Tech
- 24. Georgia Tech
- 25. Mississippi

Others Receiving Votes:

Memphis 99, Clemson 96, Vanderbilt 74, Florida State 59, Kansas State 59, Northwestern 48, Miami (FL) 46, Oklahoma State 41, Notre Dame 37, New Mexico 35,

Illinois 18, Charlotte 18, Baylor 17, Richmond 17, Louisville

15, St. John's 14, Missouri State 14, **Brigham Young 13**, Pittsburgh 11, Dayton 8, Seton Hall 6, California 5, Minnesota

5, North Carolina State 3, Cornell 3, Illinois State 3, Tulsa

3, William & Mary 2, UAB 1, Northern Iowa 1.

RPI (12/7/09)

- 1. Duke
- 2. West Virginia
- 3. Texas 4. St. John's
- 5. Washington
- 6. Vanderbilt
- 7. Connecticut
- 8. Missouri State
- 9. Purdue
- 10. Kansas State 11. NC State
- 12. Villanova
- 13. William & Mary 14. Tulsa
- 15. Temple 16. UNLV
- 17. Texas Tech
- 18. Syracuse
- 19. Richmond
- 20. Northern Iowa
- 21. Texas A&M
- 22. Mississippi 23. New Mexico
- 24. Oklahoma State
- 25. DePaul
- 123. BYU

USA Today/ESPN (12/7)

- 1. Kansas (31)
- 2. Texas
- 2. lexas 3. Villanova
- 4. Kentucky 5. Purdue
- 6. Syracuse
- 8. West Virginia
- 8. Duke
- 9. Tennessee
- 10. North Carolina 11. Florida
- 12. Connecticut
- 13. Georgetown
- Michigan State
 Ohio State
- 16. Washington
- 17. UNLV
- 18. Texas A&M
- 19. Cincinnati
- 20. Butler
- 21. Georgia Tech
- 22. Gonzaga
- 23. Wisconsin
- 24. Vanderbilt
- 24. Clemson

Others Receiving Votes:

Texas Tech 49, Florida State 37, New Mexico 37, Louisville 36, Mississippi 27, Oklahoma State 17, Kansas State 16, Illinois 12, Memphis 10, California 10, St. John's 9, Notre Dame 8, Wake Forest 7, Charlotte 7, Northwestern 6, Saint Mary's 6, Richmond 5, Tulsa 5, **Brigham**

Young 4, Washington State 3, William & Mary 3, Dayton 2, Seton Hall 2, Baylor 1.

100 VICTORIES AND COUNTING

With BYU's 83-65 win over Hawai'i, Dave Rose earned his 100th career victory in his 134th game as BYU's head coach. He reached the 100-win plateau faster than any coach in BYU history. Roger Reid previously held the record, achieving the mark in 143 games. Below is a list of the BYU head coaches who won at least 100 games, their career record, how many games it took them to reach the milestone and who they defeated for victory number 100.

			No. Games	
Coach	Years	Career Record	to 100 wins	100th Win
G. Ott Romney	1928-35	139-71 (.662)	148	2/25/33 vs. Utah State, 48-36
Floyd Millett	1941-49	104-77 (.575)	174	2/12/48 at Utah State, 67-54
Stan Watts	1949-72	371-254 (.594)	144	1/29/54 at Washington, 89-79
Frank Arnold	1975-83	137-94 (.593)	165	2/21/81 vs. New Mexico, 78-72
Ladell Andersen	1983-89	114-71 (.616)	155	3/17/88 vs. UNC-Charlotte, 98-92*
Roger Reid	1989-96	152-77 (.664)	143	2/17/94 at Air Force, 94-82
Steve Cleveland	1997-2005	138-108 (.561)	174	2/3/03 vs. Air Force, 65-33
Dave Rose	2005-present	103-35 (.746)	134	11/20/09 at Hawai'i, 83-65
*1988 NCAA Tou	rnament (Atlanta)			

1,000-POINT SCORERS

With 10 points vs. San Francisco, Jonathan Tavernari has 1,233 career points and is ranked 20th all-time in scoring at BYU. He is 52 points from passing Alan Taylor for 19th all-time.

20 Jonathan Tavernari (2006-present)	1,233
19. Alan Taylor (1976-80)	1,284
18. Dick Nemelka (1962-66)	1,299
17. Joe Nelson (1947-50)	1,317

DOWNTOWN RECORD WATCH

Jonathan Tavernari hit two threes vs. San Francisco to become BYU's all-time leader in career threes, passing Mark Bigelow who had 213 in his career. Tavernari owns the record for threes in a season with 88 in 2007-08. He also has 575 attempts from downtown, first all-time in school history.

Career Leaders - Threes	Made	Career Leaders - Threes Attempte
1. Jonathan Tavernari	214	1. Jonathan Tavernari 575
2. Mark Bigelow	213	2. Mark Bigelow 559

TOP-10 PICK POCKETS

Senior forward Jonathan Tavernari had one steal at Utah State to give him 124 for his career. He is seventh all-time in BYU history and five from passing Lee Cummard for sixth.

Career Steal Leaders

 Danny Ainge 	195	6. Lee Cummard	128
2. Marty Haws	182	T7. Matt Montague	124
3. Scott Sinek	140	T7. Jonathan Tavernari	124
4. Nate Call	138		
5. Russell Larson	131		

WHEN JIMMER SCORES 20.

Jimmer Fredette had 23 points in BYU' 87-70 win over Weber State, his fourth 20-point game this season and 12th of his career. BYU is 10-2 when Fredette scores 20 or more and has won the last nine games in which he has reached the 20-point mark. With three-straight 20-point games to start 2009-10, he matched his longest streak for consecutive games with 20 or more points. The first streak came last season when he had 21 at Utah (Jan. 27, 2009), 28 at home against Wyoming (Jan. 31) and 20 at Air Force (Feb. 3).

FIRST CAREER START

Freshman Tyler Haws started for the first time in his young career at Hawai'i, helping the Cougars to an 83-65 win over the Rainbow Warriors. He chipped in a career-best 12 points, one assist and one steal in the victory while playing a career-high 25 minutes. He has now started five-straight games for the Cougars. Noah Hartsock made his first career start vs. San Francisco and turned in five points, two assists, two blocks, two steals and two points in 28 minutes of action.

HOME OPENERS

BYU is 84-24 (.778) all-time in home openers, including a 28-11 (.718) mark in the Marriott Center. The Cougars won their home opener in 2008-09, 75-65 over Long Beach State, and this season BYU defeated Bradley 70-60 in their home opener behind 25 points from Jimmer Fredette.

ROAD SUCCESS

In 2008-09, BYU set an MWC record for road wins in a season with nine. The Cougars were 9-3 overall in road games, their best record in road games since 1987-88 when they were 9-3. Nine road wins is tied for second most in a season at BYU behind the 1949-50 and 1979-80 teams that won 10 road games. In the 2007-08 and 2008-09 seasons combined, BYU is 17-8 on the road, including 11-5 in MWC games. The 17 road victories are the most in a two-year span since the Cougars won 18 in the 1986-87 and 1987-88 seasons. BYU is 1-1 on the road this season with a win at Hawai'i and a loss at Utah State.

WHAT OTHERS HAVE SAID

In 2009-10

Jim Les, Bradley

"Jimmer Fredette is a very special player. He is special in his demeanor on the floor and is special in his skill on the floor so it's not surprising that BYU has been so successful during his tenure here."

In 2008-09

Dino Gaudio, Wake Forest

"That environment parallels anything we'd see on the road in the ACC. I told my team that wasn't a good win; it was a great win. BYU is very well-coached, the kids play hard and they are a handful in transition."

"It was an incredible environment, just incredible. We came in for the shoot-around today and there were 2,000 students in line waiting to get in. We got in here two hours before the game and the place was just packed. It was a great, great win for our kids. You couldn't hear yourself."

"Cameron is Cameron (Duke's Cameron Indoor Stadium), but this was like Cameron with 23,000 people. You couldn't hear the refs' whistles. There were a few stoppage of plays where I was dumbfounded because I couldn't hear the whistles."

Stew Morrill, Utah State

"BYU is a good team. Even though the style was to our liking and the pace of the game was to our liking, they just played along. They had a cushion the whole way and we couldn't quite get ahead in the game."

Herb Sendek, Arizona State

"They are the real deal. They are difficult to guard and they get it up the court and in the basket. I was mesmerized when I watched them on film, but now after seeing them in person I'm even more impressed."

Doug Wojcik, Tulsa

"Fredette is very strong and handles the ball, and is very clever. I told the guys, they may laugh at me because he's not at this level, but he's a poor-man's Deron Williams. He doesn't look very fast, he isn't real sleek. But he knows how to pass it, knows how to play, knows where everybody is."

Steve Fisher, San Diego State

"Tonight, BYU was the team that their fans are used to seeing. They made difficult shots. They went 11-for-22 from 3-point range, made their free throws and they run like crazy."

"When they had to make a free throw, they made it. When they had to make a play, they made it. When you deliver like that, you win. They did, and they did ... They were opportunistic. Every time we had a ball that looked like we were going to get that we didn't get, they made us pay for it. That's what good teams do. All that being said, we fought back."

On Jimmer Fredette:

"He's a really good player. They have three guys that can do on any night what did. He did it tonight. He was obviously the answer. They ran that high ball screen seven times in the first half and scored five times on it. We talked about it and we need to do a better job defending it. He's clever and he's got strength about him. He never misses a free throw and he was a guy that came in with a big, big rep as a scorer."

Heath Schroyer, Wyoming

"It's like playing the Yankees. They're good and they're good every year."

BY THE NUMBERS

f 1St Where BYU was picked to finish in the MWC in the 2009-10 preseason media poll.

2 The number of BYU players — Jonathan Tavernari and Jimmer Fredette — named Preseason All-MWC. Fredette was also named the preseason player of the year.

The number of players who hit at least two threes against Southern — Jackson Emery had four and Jonathan Tavernari, Jimmer Fredette, Charles Abouo and Michael Loyd, Jr., hit two apiece. Fredette's two threes gave him 100 for his career.

The number of assists by freshman Tyler Haws in BYU's 87-53 win over Idaho State, the most dimes by a BYU freshman since Jimmer Fredette had six against New Mexico on Jan. 26, 2008. Haws added nine points, five boards, two blocks and one steal for a well-rounded line against the Bengals.

17 BYU's single-game record for steals in a game, a total the Cougars tied against Southern. Jackson Emery led the effort with five thefts in the first half. Jimmer Fredette added four, Jonathan Tavernari and James Anderson had two apiece and four other players had one each.

21 The number of consecutive games in which Jimmer Fredette has scored in double figures, including the last 14 games in 2008-09 and the first seven this season. His is the longest such streak since Travis Hansen scored in double figures in 21-streight games in 2002-03.

27 Jimmer Fredette's current and career-best streak of consecutive free throws without a miss. The streak started with five straight vs. Idaho State after missing his second attempt that game. He then hit 2-of-2 at Hawai'i, 10-of-10 vs. Weber State, 6-of-6 at Utah State and 4-of-4 vs. San Francisco. The BYU record for consecutive free throws is 32 by Michael Smith in 1989. Prior to the miss against Idaho State, he had hit 13 in a row, giving him 40 makes in his last 41 attempts. His previous career-best streak of 19 came in 2008-09. His is a career .867 shooter from the line — second all-time at BYU.

56 BYU's margin of victory against Southern, the third biggest margin in team history and the largest against an NCAA Division I team.

70.0 The three-point field goal percentage of Michael Loyd, Jr., through BYU's first six games. He hit 2-of-2 in the opener vs. Bradley, 1-of-4 vs. Idaho State, 2-of-2 at Hawai'i and 2-of-2 vs. Southern. He is shooting .706 from the field (12-17) and has shot 1.000 in three games this season.

95.6 BYU's winning percentage in the Marriott Center under Head Coach Dave Rose. After losing his first home game as BYU's head coach, Rose led the Cougars on a 53-game home win streak from 2005 to 2008. BYU is currently on a 10-game home winning streak and is 65-3 overall at the Marriott Center under Rose.

100.0 BYU's free throw percentage (12-12) vs. San Francisco. The Cougars are shooting an MWC-best .827 from the line this season and have shot .800 or better in five of seven games this season.

214 The number of career three-pointers for senior Jonathan Tavernari, now ranked first all-time in school history. He hit two against San Francisco to pass Mark Bigelow (213 treys) as BYU's all-time leader. Tavernari set a BYU single season record with 88 threes as a sophomore and nearly matched that effort with 85 as a junior. He also owns the single-season record for consecutive games with a made three (22) set in 2008-09.

914 The number of career points for junior guard Jimmer Fredette. He is on pace to reach the 1,000-point club this season and join teammate Jonathan Tavernari, who is currently 20th all-time at BYU in scoring with 1,233 points. Fredette would be the 40th member of the 1,000-point club at BYU.

BYU'S 2009-10 RECORD WHEN...

LED IN SCORING BY: 09-10 CONF Jimmer Fredette .4-1 .0-0	At home
SCORING IN DOUBLE FIGURES: 09-10 CONF	Jimmer Fredette 6-1 0-0 Jackson Emery 5-0 0-0 Jonathan Tavernari 5-0 0-0 Charles Abouo 1-0 0-0 Chris Miles 1-1 0-0 Michael Loyd, Jr 1-0 0-0 Tyler Haws 2-0 0-0 Brandon Davies 1-0 0-0
Jimmer Fredette 6-1 0-0 Jackson Emery 5-0 0-0 Jonathan Tavernari 5-0 0-0 Charles Abouo 1-0 0-0 Chris Miles 1-1 0-0 Michael Loyd, Jr. 1-0 0-0 Tyler Haws 2-0 0-0	# OF PLAYERS IN DOUBLE FIGURES: 09-10 CONF. One Player 0-0 0-0 Two Players 1-1 0-0 Three Players 1-0 0-0 Four Players 3-0 0-0 Five Players 1-0 0-0 Six Players 0-0 0-0

2009-10 HONORS CANDIDATES

Jimmer Fredette • Jr. • G • 6-2 • 195 • All-Conference, All-District, All-America Candidate

- Leads the MWC in scoring (19.1) and free throw percentage (.930), is second in assists (5.6), fifth in assist/turnover ratio (2.75), seventh in steals (1.9) and tied for 10th in threes per game (1.7)
- Has scored 20-plus points in four of seven games this season and double figures in all seven games
- Had a double-double against Southern (12 points and 10 assists) in just 17 minutes
- Has made a career-best 27-straight free throws; has made 40 of his last 41 attempts
- Named Nov. 16 MWC Player of the Week for his 25-point effort in a 70-60 win over Bradley
- Named MWC Preseason Player of the Year
- Named first-team All-MWC and MWC All-Tournament in 2008-09
- Is the only returning player in the MWC that earned first-team all-conference honors in 2008-09
- · Also named a CollegeHoops.net High-Major All-America Honorable Mention and to USBWA All-District team

Jonathan Tavernari • Sr. • 6-6 • 215 • All-Conference, All-District Candidate

- Third on the team in scoring (10.9) and first in rebounding (5.2)
- Is first all-time at BYU in threes (214)
- Is tied for seventh all-time at BYU in steals (124) and is 20th in points (1,233)
- Named to preseason All-MWC Team
- Named third-team All-MWC in 2008-09

Jackson Emery • Jr. • 6-3 • 185 • All-Conference Candidate, All-District Candidate

- Is second in the MWC in steals (2.7), first three-point field goal percentage (.526), third in threes per game (2.9), ninth in field goal percentage (.549) and 16th in scoring (12.6)
- · Has multiple steals in five games, including three in two games, four in one game and five in another
- Has hit 4-of-6 threes in two games, hit 5-of-8 vs. Idaho State and 3-of-5 vs. San Francisco
- Tied his career high with 19 points and had a career best seven boards vs. Idaho State
- Named to MWC All-Defensive Team in 2008-09

TEAM/PLAYER NOTEBOOK

- At 12.4 in the MWC in 2008-09, BYU shared the regular season title with Utah and New Mexico and became the first team to win three-straight league titles after winning the championship outright in 2007 and 2008. The titles mark the first stretch of three-straight titles for the Cougars since 1932-34. BYU is tied for seventh among all NCAA Division I programs for most regular-season titles won or shared with 28. BYU's 99 MWC wins in the 10-year history of the league leads all MWC teams.

- BYU won its first six home games in 2008-09 to extend its program record home winning streak to 53 games. The streak ended on Jan. 3, 2009 with a 94-87 loss to then-No. 6 Wake Forest. BYU finished 14-2 at

home and is 437-118 (.787) all-time in the Marriott Center. Cougar head coach Dave Rose is 65-3 (.956) all-time in the Marriott Center. BYU is currently on a 10-game home win streak.

- Senior forward Jonathan Tavernari is BYU's 20th all-time leading scorer with 1,233 points. He joined the 1,000-point club on Feb. 3, 2009 when he scored 17 points at Air Force. He climbed to 25th by the end of the 2008-09 season and has a chance to crack the top-10 with another strong season. With 214 threes Tavernari is first all-time in school history in career threes.
- Junior guard Jimmer Fredette earned first-team All-MWC honors in 2008-09 and was the only sophomore to receive first, second or third-team honors. He also became BYU's first point guard to earn all-conference honors since Marty Haws in 1990. Fredette has 914 career points and will become BYU's 40th member of the 1,000-point club if he maintains his scoring pace from 2008-09. He is also the owner of an 867 career free throw shooting percentage, currently second all-time on BYU's career list.

STATISTICAL LEADERS				
Scoring	ppg			
Jimmer Fredette	19.1			
Jackson Emery	12.6			
Jonathan Tavernari	10.9			
Tyler Haws	7.9			
Chris Miles	5.9			
Rebounding	rpg			
Jonathan Tavernari	5.1			
Noah Hartsock	4.4			
Jackson Emery	4.1			
Chris Miles	3.4			
Fredette/Davies	3.3			
Assists	apg			
Jimmer Fredette	5.6			
Lamont Morgan, Jr.	2.1			
Jackson Emery	1.7			
Tyler Haws	1.4			
Steals	spg			
Jackson Emery	2.7			
Jimmer Fredette	1.9			
Jonathan Tavernari	1.3			
Charles Abouo	1.0			
Tyler Haws	0.9			

BYU MARGIN OF VICTORY/DEFEAT 2009-10 1 point. 2 points. . 3 points. . 4 points. . 6 points..... 7 points...... 8 points..... 15 points 2 (18, 17) 20-24 points 2 (18, 17) 20-24 points 25-29 points 1 (26) 30-plus points 2 (34, 56) BYU STREAKS ... 09-10 **OVERALL** Current won/loss streak 1 win same 10 wins On the road 1 loss same On a neutral floor At home vs. Nonconference At home vs. MWC 1 win same 6 wins On the road vs. Nonconference On the road vs. MWC On a neutral floor vs. Nonconference 1 loss same 2 wins 1 win same 1 loss On a neutral floor vs. MWC at regular-season tournament at MWC Tournament 3 wins 1 loss at NCAA Tournament 8 losses at NIT Games With a Three-Point Make 2 losses 409 INDIVIDUAL SUPERLATIVES DOUBLE-FIGURE SCORING 09-10 08-09 CAREER Jonathan Tavernari Jimmer Fredette 26 29 63 47 Jackson Emery 9 16 12 4 3 2 2 2 2 Chris Miles Lamont Morgan, Jr. 94222 Charles About James Anderson Noah Hartsock Tyler Haws Michael Loyd, Jr. Brandon Davies **DOUBLE-FIGURE REBOUNDING** 8 11 Jonathan Tavernari 20+ POINTS 10 Jonathan Tavernari 15 Jimmer Fredette 4 8 12 Chris Miles DOUBLE-DOUBLES Jonathan Tavernari Jimmer Fredette 2 Chris Miles 12 9 7 4 9 8 4 Jonathan Tavernari Jackson Emery Jimmer Fredette James Anderson Charles Abouo 42 **Brandon Davies** BYU 41 Opponents 6 **3-POINTERS MADE** 214 107 73 15 Jonathan Tavernari Jimmer Fredette 52 40 14 Jackson Emery Lamont Morgán, Jr. 1 7 2 1 Michael Loyd, Jr. Charles Abouo N/A 9 Logan Magnusson Noah Hartsock Opponents **LATE FREE THROWS** 5:00-2:00 2:00-0:00

4-4 (1.000) 1-2 (.500) 2-3 (.667) 7-8 (.875) 1-2 (.500)

Jimmer Fredette Brandon Davies Jackson Emery Charles Abouo James Anderson

Tyler Haws Team 6-6 (1.000)

1-2 (.500) -2-2 (1.000) 9-10 (.900)

COUGARS VOLUNTEER FOR CHILDREN WITH CANCER CHRISTMAS FOUNDATION

PROVO, Utah (Dec. 4, 2009) – As the holiday season approaches, BYU men's basketball will continue its tradition of participating in the Children with Cancer Christmas Foundation's annual Christmas party. This year the Foundation has partnered with The Little Heroes Foundation — founded by former Cougar Travis Hansen — to collect monetary donations and unwrapped toys that go directly towards a Christmas party for more than 90 families living primarily in Utah County who have children with cancer. The BYU men's basketball team and head coach Dave Rose and his wife Cheryl have been involved with the Children with Cancer Christmas Foundation (CCCF) and the annual Christmas party for the past 11 years. This year's event will be particularly meaningful to Rose, who himself was diagnosed with pancreatic cancer during the summer. His recent cancer scans have come back normal. Hansen first became involved with CCCF while playing for Coach Rose. Inspired in part by what he learned during his experiences with CCCF, Travis founded Little Heroes Foundation (LHF) while playing professional basketball in Russia.

How to Donate

Those wishing to participate in the event can drop off unwrapped toys at Far West Bank locations in Orem, Provo, Payson, Salem and at Springville's Main Street branch. Deseret First Credit Union is also providing drop off locations at all three of their branches in Utah County. The 2009 Christmas party and the distribution of the toys will take place next month.

Monetary donations can be sent to the Children with Cancer Christmas Foundation, 56 East 100 South, Orem, Utah 84058. Toys can be dropped off until Dec. 12th, while the monetary donations can be made through the end of December.

About Children with Cancer Christmas Foundation

Founded by Mac Boyter, a cancer survivor who saw the needs of a family with a child battling cancer around the Christmas season, Children with Cancer Christmas Foundation was formed in 1998. CCCF has since provided assistance to approximately 250 families.

About Little Heroes Foundation

Little Heroes Foundation is involved in projects that create a better world by inspiring the hero within to make a positive impact in the lives of individuals. Little Heroes Foundation is pleased to partner with the Children with Cancer Christmas Foundation in carrying out an inspiring service opportunity to benefit families in our community.

BYII STARTING LINEI	PS				
BYU STARTING LINEU Opponent BRADLEY IDAHO STATE at Hawai'i SOUTHERN WEBER STATE at Utah State vs. San Francisco ARIZONA STATE Fresno State WAGNER EASTERN WASHINGTON vs. Nevada vs. Nebraska/Tulsa at Arizona EASTERN NEW MEXICO UNLV at UTEP at Air Force COLORADO STATE WYOMING at San Diego State at New Mexico UTAH TCU at UNLV AIR FORCE at Colorado State at Wyoming SAN DIEGO STATE WYOMING ITCU AUNLV AIR FORCE at Colorado State at Wyoming SAN DIEGO STATE NEW MEXICO at Utah	(1) Fredette Fredette Fredette Fredette Fredette Fredette Fredette Fredette	(2) Emery Emery Emery Emery Emery Emery Emery Emery	(3) Abouo Abouo Haws Haws Haws Haws Haws	(4) Tavernari Tavernari Tavernari Tavernari Tavernari Hartsock	(5) Miles Miles Miles Miles Miles Miles Miles Miles Miles
at TCU WON-LOSS RECORDS	/CTADTING I II	IEIIDE			
RECORD	(1)	(2)	(3)	(4)	(5)
2-0 3-1	Fredette Fredette	Emery Emery	Abouo Haws	Tavernari Tavernari	Miles Miles
1-0	Fredette	Emery	Haws	Hartsock	Miles

COUGAR ROSTER BREAKDOWN

STARTERS RETURNING (4)

Name	Pos.	CI.	2008-09 Stats
Jackson Emery	G	Jr.	(7.8 ppg, 3.8 rpg, 3.0 apg)
Jimmer Fredette	G	Jr.	(16.2 ppg, 3.0 rpg, 4.1 apg)
Chris Miles	С	Sr.	(7.1 ppg, 4.0 rpg, 1.3 apg)
Jonathan Taverna	ri F	Sr.	(15.7 ppg, 7.2 rpg, 1.8 apg)

STARTERS LOST (1)

Lee Cummard G/F Sr. (16.8 ppg, 6.2 rpg, 3.4 apg)

OTHER LETTERWINNERS RETURNING (5)

Charles Abouo	G	50.	(2.9 ppg, 1.9 rpg, 0.4 apg)
James Anderson	С	So.	(2.5 ppg, 1.6 rpg, 0.6 bpg)
Noah Hartsock	F	So.	(2.4 ppg, 2.3 rpg, 0.6 bpg)
Michael Loyd, Jr.*	G	So.	(2.0 ppg, 0.9 rpg, 1.2 apg)
Lamont Morgan, Jr	. G	Sr.	(3.6 ppg, 1.4 rpg, 1.8 apg)
* Did not play last y	/ear	due to	redshirt; stats from 2007-08

OTHER LETTERWINNERS LOST (3)

Gavin MacGregor	С	Sr.	(2.6 ppg, 2.3 rpg)
Matt Pinegar	G	Fr.	(0.2 ppg, 0.2 rpg)
Archie Rose	G/F	Sr.	(2.4 ppg, 1.4 rpg)

OTHER REDSHIRTS RETURNING (1)

Name	Pos.	Ht.	Wt.	CI.
Brock Zylstra*	G/F	6-6	205	Fr.
*Redshirted in 2006-03	7 prior to	serving	a Church	mission

NEWCOMERS (3)

Brandon Davies	F	6-9	230	Fr.
Tyler Haws	G	6-5	200	Fr.
Logan Magnusson	F	6-6	210	Jr.

DV DOCITION

BY PUSITION		
POINT GUARD		
Jimmer Fredette	6-2	Jr.
Michael Loyd, Jr.	6-1	So.
Lamont Morgan, Jr.	5-10	Sr.
WING		
Charles Abouo	6-5	So.
Jackson Emery	6-3	Jr.
Jimmer Fredette	6-2	Jr.
Tyler Haws	6-5	Fr.
Michael Loyd, Jr.	6-2	So.
Logan Magnusson	6-6	Jr.
Jonathan Tavernari	6-6	Sr.
Brock Zylstra	6-6	Fr.
POST		
James Anderson	6-11	So.
Brandon Davies	6-9	Fr.
Noah Hartsock	6-8	So.
Chris Miles	6-11	Sr.

6-6

6-3

6-2

6-8

BY CLASS SENIORS (3)

Jonathan Tavernari

IIINIORS (3)		
Jonathan Tavernari	6-6	G/F
Lamont Morgan, Jr.	5-10	G
Chris Miles	6-11	F/C

Jackson Emery Jimmer Fredette

Logan Magnusson	6-6	F
SOPHOMORES (4)		
Charles Abouo	6-5	G/I
James Anderson	6-11	С

Noah Hartsock FRESHMEN (3)

Michael Loyd, Jr.

Brandon Davies	6-9	F
Tyler Haws	6-5	G
Brock Zylstra	6-6	G/F

FREDETTE NAMED MWC PLAYER OF THE WEEK (NOV. 16)

COLORADO SPRINGS, Colo. (Nov. 16, 2009) - BYU junior Jimmer Fredette has been named the Mountain West Conference Men's Basketball Player of the Week for games through November 15. This is the third weekly accolade of his career. A 6-2 guard from Glen Falls, N.Y., Fredette led the Cougars to a seasonopening win over Bradley (70-60) last Friday, Nov. 13. He scored a game-high 25 points on 6-of-14 shooting, while also recording five rebounds and four assists in 37 minutes. Fredette scored 16 of his 25 points in the second half, while also dishing out three assists. He also went 12-of-14 from the charity stripe in the second half, including hitting his last 12 attempts, six of which came in the final five minutes of the contest. Fredette has 805 career points and earned first-team all-MWC honors in 2008-09. He averaged 16.2 points and 4.1 assists while shooting .382 from downtown and .847 from the free throw line. Fredette was voted the MWC Preseason Player of the Year by the media for the 2009-10 season.

ROSE SIGNS NEW CONTRACT

PROVO, Utah (Nov. 13, 2009) - BYU Director of Athletics Tom Holmoe announced today that head men's basketball coach Dave Rose has signed a new five-year contract that will take him through the 2013-14 season. The current deal replaces the contract Rose signed in 2007. "I'm grateful to the university administration as well as Tom Holmoe and the athletic department for the opportunity they have provided for me and my family," Rose said. "BYU is a wonderful place to coach and I look forward to continued success. I have a great staff and players who are committed to this program." Since being named head coach on April 11, 2005. Rose has led the Cougars to at least 20 wins and a trip to the postseason in each of his four seasons. In the past three seasons Rose has guided the Cougars to three-consecutive Mountain West Conference regular season titles, three-straight trips to the NCAA Tournament and 25-plus wins each year. At 97-34 and a .740 winning percentage, Rose is off to the best four-year start of any coach in BYU basketball history. His win total places him tied for 12th all-time for best career starts in NCAA history behind the likes of Roy Williams, Jim Boeheim, Mark Few and Jamie Dixon. In MWC play Rose has set a new standard with a career record of 51-13 (.797) that places him third all-time in conference victories and first in winning percentage. Rose was named MWC Coach of the Year in 2006 and 2007 to become the first coach in BYU history to earn the annual league honor in back-to-back seasons. In his four seasons at the helm, Rose has helped BYU establish one of the best home court advantages in the nation. After dropping his first home game as a head coach. Rose led the Cougars to a school record 53-game winning streak in the Marriot Center. His overall home record stands at 61-3 (.953) and includes two undefeated seasons - 16-0 in 2007-08 and 17-0 in 2006-07

ROSE ANNOUNCES 2010-11 RECRUITING CLASS

PROVO, Utah (Nov. 12, 2009) - BYU men's basketball coach Dave Rose has announced the commitment of four players who will join the Cougars for the 2010-11 season. Kyle Collinsworth of Provo High School and Anson Winder of Bishop Gorman in Las Vegas have signed national letters of intent while Chris Collinsworth and Nick Martineau will return to BYU after completing two-year missions for The Church of Jesus Christ of Latter-day Saints. Kyle Collinsworth, is a 6-foot-6 guard and a gifted ball handler and passer, will join the threetime defending Mountain West conference champions for the 2010-11 season. Last season, Collinsworth led Provo to a 24-1 record while averaging 18.4 points, 7.0 assists and 5.4 rebounds per game as a junior. After leading the Bulldogs to a second-place finish in the state tournament he was named the 4A MVP by the Deseret News and Salt Lake Tribune. Collinsworth also earned 4A tournament MVP honors and All-Valley honors from the Daily Herald. Collinsworth helped lead Provo to state titles his freshman and sophomore seasons. As a sophomore Collinsworth averaged 14.7 points, 3.0 assists and 4.8 rebounds and earned first-team all-state honors from the Deseret News and All-Valley honors from the Daily Herald. Winder, a 6-foot-3 combo quard follows senior Jonathan Tayernari as the second player to join BYLI from Bishon Gorman. Under the direction of Rice. Winder helped lead Bishop Gorman to a 28-5 record, the 4A Nevada state title, the Sunset Regional title and the Sunset Southwest League title his junior season. He posted averaged of 13.8 points, 8.2 rebounds and 3.0 assists and earned all-Southwest Sunset League honors and Bishop Gorman's 2009 Sportsmanship Award. At the High Energy Classic in Gillette, Wyo., Winder earned all-tournament honors. Winder plays for the Triple Double Elite AAU team. Nevada, Portland, UC Riverside and Idaho also recruited Winder. This past summer he posted games with 40 and 36 points. A 6-foot-9 forward with the skills to play at both the small and power forward positions, Chris Collinsworth helped lead BYU to 27-8 record and an outright regular season MWC title while averaging 3.2 points and 4.8 rebounds and chipping in 14 blocks, 19 assists and nine steals. He led the Cougars in rebounding seven times while posting double-digit boards on three occasions. Martineau, a 5-11 point guard out of Fruit Heights, Utah, played in 20 games as a true freshman. He averaged 5.8 minutes per game and totaled 13 points, 14 assists and eight rebounds. Martineau posted career highs of six points and four assists against Loyola Marymount.

EMERY AND MORGAN NAMED TEAM CAPTAINS

PROVO, Utah (Oct. 20, 2009) - BYU men's basketball coach Dave Rose announced Tuesday that senior Lamont Morgan, Jr., and junior Jackson Emery have been named captains for this year's team. "Jackson and Lamont are team players," Rose said. "They are proven leaders and have the respect of their teammates. They are willing to do whatever it takes to make this team better. Their teammates voted them as captains and I couldn't ask for better leaders." Morgan enters his third year in the program after redshirting in 2007-08 and playing a key role off the bench last season. The 5-foot-10 senior guard averaged 3.6 points, 1.4 rebounds and 1.8 assists while shooting .461 from the field and .412 from downtown. In his first season back from a two-year mission for The Church of Jesus Christ of Latter-day Saints in Mexico, Emery started 32 of 33 games while posting averages of 7.8 points, 3.8 rebounds and 3.0 assists. He was third on the team with 47 steals and shot .480 from the field. .377 from downtown and .738 from the free throw line. Known for his hustle and defensive play, Emery earned a spot on the 2009 MWC All-Defensive Team.

RINCKS

Name

STEALS

Name

Quinton Doggett

Trevor Morris

Damian Lillard

2009-10 COUGAR GAME LEADERS										
POINTS										
Name	# of Times	High	Game							
Jimmer Fredette	5	25	Bradley							
Jackson Emery	2	19	Idaho State							
REBOUNDS										
Name	# of Times	High	Game							
Jonathan Tavernari	2	8	at Utah State							
Noah Hartsock	2	7	at Hawai'i							
Tyler Haws	1	7	Bradley							
Jackson Emery	1	7	Idaho State							
Brandon Davies	1	8	Southern							
ASSISTS			_							
Name	# of Times	High	Game							
			6							
Jimmer Fredette	5	10	Southern							
Jimmer Fredette Tyler Haws	5 1	10 6	Idaho State							
Jimmer Fredette	5 1	10								
Jimmer Fredette Tyler Haws Lamont Morgan, Jr.	5 1 1	10 6 3	Idaho State at Utah State							
Jimmer Fredette Tyler Haws Lamont Morgan, Jr. 2009-1 (5 1	10 6 3	Idaho State at Utah State							
Jimmer Fredette Tyler Haws Lamont Morgan, Jr. 2009-10 POINTS	5 1 1 0 opponent g	10 6 3 AME LE<i>I</i>	Idaho State at Utah State							
Jimmer Fredette Tyler Haws Lamont Morgan, Jr. 2009-10 POINTS Name	5 1 1 0 OPPONENT G	10 6 3 AME LEA	Idaho State at Utah State							
Jimmer Fredette Tyler Haws Lamont Morgan, Jr. 2009-10 POINTS Name	5 1 1 0 opponent g	10 6 3 AME LE<i>I</i>	Idaho State at Utah State							
Jimmer Fredette Tyler Haws Lamont Morgan, Jr. 2009-10 POINTS Name	5 1 1 0 OPPONENT G	10 6 3 AME LEA	Idaho State at Utah State							
Jimmer Fredette Tyler Haws Lamont Morgan, Jr. 2009-10 POINTS Name Damian Lillard	5 1 1 0 OPPONENT G	10 6 3 AME LEA	Idaho State at Utah State							
Jimmer Fredette Tyler Haws Lamont Morgan, Jr. 2009-10 POINTS Name Damian Lillard REBOUNDS	5 1 1 0 OPPONENT G School Weber State	10 6 3 AME LE<i>I</i> Total 23	Idaho State at Utah State							
Jimmer Fredette Tyler Haws Lamont Morgan, Jr. 2009-1(POINTS Name Damian Lillard REBOUNDS Name	5 1 1 0 OPPONENT G School Weber State	10 6 3 AME LES Total 23	Idaho State at Utah State							
Jimmer Fredette Tyler Haws Lamont Morgan, Jr. 2009-10 POINTS Name Damian Lillard REBOUNDS Name Demetrius Monroe ASSISTS	5 1 1 0 OPPONENT G School Weber State School Idaho State	10 6 3 AME LES Total 23 Total 11	Idaho State at Utah State							
Jimmer Fredette Tyler Haws Lamont Morgan, Jr. 2009-10 POINTS Name Damian Lillard REBOUNDS Name Demetrius Monroe	5 1 1 0 OPPONENT G School Weber State	10 6 3 AME LES Total 23	Idaho State at Utah State							

School

Southern

Weber State

School

Weber State

Total

HOME OPENER ATTENDANCE MARKS

The 16,276 on hand to witness BYU's 70-60 season-opening win over Bradley in the Marriott Center was the largest crowd for a home opener since 1994-95 when there were 17,654 in the stands for BYU's 96-80 win over Nevada. The attendance for home openers has increased each year since 2006-07, when 8,854 were on hand to see BYU outlast Idaho State 84-78 in overtime. In 2007-08 the Cougars got the best of Idaho State again, winning 90-69 with 12,153 in the Marriott Center. Last season 15,753 seats were full as BYU defeated Long Beach State 75-65 in the season/home opener.

INTERNATIONAL PLAYERS AT BYU

- Including sophomore Charles Abouo and senior Jonathan Tavernari, 28 international players have played basketball at BYU.
- The Cougars have had an international player on their varsity roster in 38 of the past 58 years.
- Foreign players at BYU have received 10 all-conference citations, two conference player of the year awards (Timo Saarelainen 1985, Rafael Araujo 2004), one conference freshman of the year award (Jonathan Tavernari 2007) and eight All-America citations (Kresimir Cosic 1972 and 1973, Rafael Araujo 2004).
- According to a book about basketball in Finland by Mikko Simon, BYU has the distinction of being the first NCAA Division I school to have an overseas player on its roster when Timo Lampen, a native of Lahti, Finland, took the court for the Cougars in 1960-61.
- BYU also boasts the first foreign All-American in Kresimir Cosic, whose BYU jersey was retired on March 4, 2006. The Zadar, Yugoslavia, native played on the Cougar varsity team from 1971-73 and earned six All-America citations and three first-team All-Western Athletic Conference awards. He is the only BYU player to be inducted into the Basketball Hall of Fame. Cosic passed away in 1995.
- During the 2005 NCAA Men's Basketball Tournament, CBS Television analyst Billy Packer singled out Cosic during a discussion of the quality of international players now playing college basketball. Said Packer, "Kresimir Cosic, who played for BYU, was really the first great international player to play basketball in the United States."

NATIONAL TEAM EXPERIENCE

Senior Jonathan Tavernari (Brazil) and Charles Abouo (Cote d'Ivoire) gained valuble experience during the summer of 2009 playing for their respective country's national team. Tavernari helped Brazil win the 2009 FIBA Americas Championship to claim a spot in the 2010 World Championships. Abouo and Cote d'Ivoire booked their tickets to the World Championships by taking second at the FIBA Afrobasket Tournament.

FIRST HALF DEFENSE

BYU is averaging a 12.7 point lead at the half thanks to its defense. Cougar opponents are shooting just 38.0 percent from the field in the first half of games, including 27.3 percent by Bradley and 26.7 percent by Idaho State. BYU has held the lead at the half in every game this season.

į	IRST HALF	(Margin)	FIELD GOAL %	SECOND HALF	(Margin)	FIELD GOAL %	FINAL	(Margin)	FIELD GOAL %
BRADLEY	32-25	(+7)	37.5-27.3	38-35	(+3)	43.5-42.9	70-60	(+10)	40.0-36.0
DAHO STATE	43-24	(+19)	43.3-26.7	44-29	(+15)	50.0-34.6	87-53	(+34)	46.9-30.4
at Hawai'i	41-31	(+10)	54.5-50.0	42-34	(+8)	57.1-31.0	83-65	(+18)	55.7-39.6
SOUTHERN	57-22	(+35)	53.7-38.5	50-29	(+21)	54.1-32.3	107-51	(+56)	53.8-35.1
WEBER STATE	38-34	(+4)	37.9-41.9	49-36	(+13)	63.6-37.9	87-70	(+17)	49.0-40.0
at Utah State	35-32	(+3)	46.4-38.7	26-39	(-13)	30.8-47.6	61-71	(-10)	38.9-42.3
s. San Francisco	35-24	(+11)	53.8-43.5	34-19	(+15)	47.8-26.1	69-43	(+26)	51.0-34.8
ARIZONA STATE									
Fresno State									
WAGNER									
EASTERN WASHINGTON									
vs. Nevada									
vs. Nebraska/Tulsa									
at Arizona									
EASTERN NEW MEXICO									
JNLV									
at UTEP									
at Air Force									
COLORADO STATE									
WYOMING									
at San Diego State									
at New Mexico									
HATL									
rcu									
at UNLV									
AIR FORCE									
at Colorado State									
at Wyoming									
SAN DIEGO STATE									
NEW MEXICO									
at Utah									
at TCU									
SEASON TOTALS (avg. margin)	281-192	(+12.7)	47.0-38.0	283-221	(+8.9)	49.0-35.8	56/1/13	(+21.6)	48.3-36.9

BYU BASKETBALL ON KSL NEWSRADIO (102.7 FM and 1160 AM)

The "Voice of the Cougars" is KSL Newsradio's Greg Wrubell, in his 14th season as the play-by-play broadcaster for BYU Basketball. Joining Wrubell on the broadcasts is former Cougar letterman Mark Durrant, in his 13th year as game analyst. In addition to live coverage of every Cougar game, the following programs can be heard each week on KSL Newsradio:



COACH ROSE ON KSL NEWSRADIO ...

- Coach's Corner with Dave Rose
 Mondays at 8:45 a.m. (beginning Dec. 7)
- The Dave Rose Show
 Mondays from 7-8 p.m. (beginning Nov. 30)

OTHER WAYS TO LISTEN

Fans in the Marriott Center can listen to home game broadcasts by tuning their portable/headset radios to KSL's delayfree and static-free in-arena translator at 1100 AM.

NETWORK AFFILIATES

KMGR 95.9 FM - Manti, UT KUNF 1210 AM - St. George, UT KTHK 105.5 FM - Blackfoot, Idaho Falls, Pocatello, ID

THE DAVE ROSE SHOW ON KSL-TV

BYU coach Dave Rose's weekly television show airs on Sunday evenings beginning Dec. 6 at 11 p.m. on KSL-TV, channel 5 in Salt Lake City and will be rebroadcast on The Mtn. (check weekly listings for scheduled air times).

NONCONFERENCE HOOPS SCHEDULE ANNOUNCED

PROVO, Utah (July 16, 2009) - BYU men's basketball coach Dave Rose announced the 2009-10 nonconference schedule Thursday, which features matchups with Arizona, Arizona State and Utah State as well as a trip to the Las Vegas Classic. The 16-game nonconference slate includes teams from nine different conferences and nine teams that qualified for postseason play in 2009. The Mountain West Conference schedule will be announced at a later date. On Nov. 17 BYU will host Idaho State, a team the Cougars have defeated in fivestraight contests including 85-65 in 2008. Three days later BYU will head to the Aloha State to play Western Athletic Conference member Hawai'i. The two teams last played in 1999, the Cougars' final season as members of the WAC. After the Hawai'i game the blue and white will host Southern University [Nov. 24] and Weber State (Nov. 27). BYU will look to protect its unbeaten home record (17-0) against the Wildcats. The Cougars will open the month of December with instate rival Utah State. BYU owns a 135-90 record against the Aggies but has lost four-straight in Logan. The game is scheduled for Dec. 2. On Dec. 5 the Cougars will play at Energy Solutions Arena for the fifth time since 2003 when they host San Francisco. BYU defeated Utah State 68-63 in 2008 at Energy Solutions where the Cougars are 2-2 all-time. BYU will remain in Utah and host Arizona State on Dec. 8 at the Marriott Center. The Cougars will be looking to avenge last season's one-point loss at the Stadium Shootout at the University of Phoenix Stadium. BYU will head to southern California to take on Fresno State at the Galen Center in Los Angeles on Dec. 12. Former Cougar head coach Steve Cleveland is at the helm of the Bulldog program. BYU returns to the Marriott Center following the neutral tilt at the Galen Center to host Wagner (Dec. 17) and Eastern Washington (Dec. 19) for its first two games of the Las Vegas Classic. The final two games of the Classic will be at the Orleans Arena in Las Vegas on Dec. 22 and 23. Nebraska, Nevada and Tulsa will also compete in the Classic. Matchups will be announced at a later date. BYU's last game of the 2009 calendar year will be at Arizona on Dec. 28. The Cougars and Wildcats were conference rivals in the 1960s and 70s when both teams were members of the WAC. The final home nonconference game will be against Eastern New Mexico on Jan. 2 and the nonconference schedule will conclude at UTEP on Jan. 9.

IMPROVED DEPTH

BYU's bench has scored at least 21 points six times and in double figures in all seven games this season, including 21 against Bradley, 30 vs. Idaho State, 23 at Hawai'i, a season-high of 46 vs. Southern, 25 vs. Weber State and 23 vs. San Francisco. Last season the BYU bench scored 20-plus points just eight times all season. The 46 bench points vs. Southern are the most bench points by a BYU team since the reserves scored 59 vs. Western Oregon on Dec. 22, 2006.

2009-10 OFFENSIVE	TRENDS (B)	/U-OPPONI	ENT)									
	PTS/PAINT	(Margin)	PTS OFF T.O	(Margin)	2ND CHANCE PTS	S (Margin)	FASTBREAK PTS	(Margin)	BENCH PTS	6 (Margin)	BIG RUN	BIG LEAD
BRADLEY	16-16	(0)	19-12	(+7)	15-11	(+4)	0-2	(-2)	21-24	(-3)	8-0/8-0	13/2
IDAHO STATE	36-16	(+20)	25-4	(+21)	19-12	(+7)	10-0	(+10)	30-12	(+18)	15-0 /6-0	35/3
at Hawai'i	40-28	(+12)	32-8	(+24)	13-10	(+3)	2-0	(+2)	23-21	(+2)	13-0/5-0	22/2
SOUTHERN	48 -22	(+26)	40 -7	(+33)	25 -10	(+15)	12 -2	(+10)	46 -11	(+35)	14-0/5-0	56 /2
WEBER STATE	24-26	(-2)	16-18	(-2)	14-7	(+7)	8-8	(0)	25-20	(+5)	13-0/8-0	18/3
at Utah State	16-26	(-10)	5-4	(+1)	5-13	(-8)	0-0	(0)	11-13	(-2)	9-0/8-0	8/15
vs. San Francisco	33-22	(+11)	20-7	(+13)	9-5	(+4)	21-2	(+19)	23-15	(+8)	10-0/6-0	32/1
ARIZONA STATE												
Fresno State												
WAGNER												
EASTERN WASHINGTO	ON											
vs. Nevada												
vs. Nebraska/Tulsa												
at Arizona												
EASTERN NEW MEXIC	0											
UNLV												
at UTEP												
at Air Force												
COLORADO STATE												
WYOMING												
at San Diego State												
at New Mexico												
UTAH												
TCU												
at UNLV												
AIR FORCE												
at Colorado State												
at Wyoming												
SAN DIEGO STATE												
NEW MEXICO												
at Utah												
at TCU												
SEASON TOTALS TIMES LED (BYU/OPP/T RECORD (W/L/T)	213/156 IE) 4/2/1 4-0/1-1/1-(` ,	157-60 6/1/0 5-1/1-0/0-0	(+97) I	100-68 6/1/0 6-0/0-1/0-0	(+32)	53-14 4/1/2 4-0/1-0/1-1	(+39)	179-116 5/2/0 5-0/1-1/0-	` ,		



2009-10 MWC STANDINGS (AS OF 11/30/09)

	MWC	Overall	Streak
New Mexico	0-0	8-0	W8
UNLV	0-0	7-0	W7
BYU	0-0	6-1	W1
San Diego State	0-0	6-2	W3
Air Force	0-0	4-2	L1
Colorado State	0-0	5-3	W1
TCU	0-0	5-3	W1
Utah	0-0	4-4	W1
Wyoming	0-0	4-4	W2

2009-10 MWC PLAYERS OF THE WEEK

Nov. 16 Jimmer Fredette, Jr., G, BYU
Nov. 23 Darington Hobson, Jr., G/F, New Mexico
Nov. 30 Grant Parker, Sr., F, Air Force
Dec. 7 Roman Martinez, Sr., F, New Mexico

PRESEASON MWC MEDIA POLL

School (First-place votes) Points

1. BYU (23)-215

- 2. San Diego State (1)-166
- 3. UNLV-161
- 4 Utah-143
- 4. Utan-143 5. New Mexico-141
- 6. Wyoming–89
- 7. TCU-82
- 8. Colorado State-58
- 9. Air Force-25

Preseason All-MWC Jimmer Fredette, Jr., G, BYU Jonathan Tavernari, Sr., G/F, BYU Billy White, Jr., F, San Diego State Zvonko Buljan, Sr., F, TCU Tre'Von Willis, Jr., G, UNLV

Preseason Co-Players of the Year Jimmer Fredette, Jr., G, BYU

Preseason Newcomer of the Year Derrick Jasper, Jr., G, UNLV

Preseason Freshman of the Year Kawhi Leonard, F, San Diego State

IN THE 10 YEARS OF THE MWC ...

- BYU has had eight 20-win seasons, leading all MWC schools. Utah has had six, UNLV six, San Diego State five and Air Force, Wyoming and New Mexico three.
- BYU has had the league's top RPI three times, been second three times and third on four occasions. The Cougars were third in 2008-09 (37) behind Utah (14) and San Diego State (31).
- BYU has the most overall wins (214).
- BYU also has the most conference wins (99).
- BYU is tied for the most MWC regular-season titles (five).
- BYU is one of six MWC teams to win the MWC Tournament title.

PRESEASON MWC POLL

Mountain West Conference media members overwhelmingly selected three-time defending conference champion BYU as the preseason favorite to win the 2009-10 MWC regular season championship at the conference's annual media day in Denver on Tuesday. The Cougars took 23 of the 24 first place votes to finish with 215 points in the poll. BYU returns four starters this season after finishing 12-4 in MWC play and 25-8 overall, including a third consecutive NCAA Tournament appearance. This is the second year BYU has been tabbed the top conference team in the preseason poll. Two years ago the Cougars were also placed first and would eventually win the MWC title, going 14-2 in conference play. BYU junior guard Jimmer Fredette was also named Preseason Player of the Year in addition to joining senior forward Jonathan Tavernari in representing BYU on the Preseason All-Conference Team. The Cougars are the only team to have two players on the preseason squad. Fredette was a first-team all-MWC and MWC All-Tournament Team selection in 2008-09 while also being named to the USBWA All-District team. The junior is the returning leader in scoring (16.2 ppg) and assists (135) for the Cougars, having scored in double digits 29 times in 2008-09, including eight games with 20 or more points. Tavernari returns for his final season after earning MWC Freshman of the Year honors in 2006-07 and garnering two All-Conference selections. He is the Cougars' top returning rebounder (7.2 rpg) and ranked among league leaders in 3-point field goals (2nd/85), steals (3rd/49), rebounding (4th), scoring (6th/15.7 ppg) and 3-point percentage (8th/.381) last season. San Diego State collected the remaining firstplace vote and 166 points to finish in second in the poll, followed closely by UNLV in third with 161 points. Utah and New Mexico landed in the fourth- and fifth-place spots, respectively, with the Utes tallying 143 points to the Lobos' 141 points. Wyoming received 89 points to finish sixth, followed by TCU (82 points) in seventh, Colorado State (58 points) in eighth and Air Force (25 points) in ninth. San Diego State junior Billy White, TCU senior Zvonko Buljan and UNLV junior Tre'Von Willis were also selected to the All-Conference Team.

TEAM			INDIVIDUAL			
MWC STATS (THRU 12/7/09)	ALL	CONF	MWC (THRU 12/7/09)	TOP BYU PLAY	ER - ALL	TOP BYU PLAYER - CONF.
Scoring Offense	3rd	_	Scoring	Jimmer Frede	ette - 1st	_
Scoring Defense	1st	_	Rebounding	Jonathan Tave	ernari - 18th	_
Scoring Margin	1st	_	FG Percentage	Jackson Eme	ry - 9th	_
FT Percentage	1st	_	Assists	Jimmer Frede	ette - 2nd	_
FG Percentage	2nd	_	FT Percentage	Jimmer Frede	ette - 1st	_
FG Percentage Defense	1st	_	Steals	Jackson Eme	ry - 2nd	_
3FG Percentage	1st	_	3FG Percentage	Jackson Eme	ry - 1st	_
3FG Percentage Defense	8th	_	3FG Made/Game	Jackson Eme	ry - 3rd	_
Rebounding Average	5th	_	Blocked Shots	Noah Hartson	ck - 3rd	_
Rebounds Allowed	4th	_	Assist/TO Ratio	Jimmer Frede	ette - 5th	_
Rebounding Margin	4th	_	Offensive Rebounds	N/A		_
Blocked Shots	3rd	_	Defensive Rebounds	Jonathan Tav		_
Assists	3rd	_	Minutes Played	Jimmer Frede	ette - 10th	_
Steals	2nd	_				
Turnover Margin	2nd	_	MWC TEAM HIGHS	BYU RANK	ACTUAL	
Assist/Turnover Ratio	3rd	_	Margin	1st	56 vs. Southern	
Offensive Rebounds	7th	_	Field Goals Made	2nd	42 vs. Southern	
Defensive Rebounds	T2nd	_	Field Goal Attempts	2nd	78 vs. Southern	
Defensive Reb Pct	T4th	_	3-Pt FGs Made	2nd	13 vs. Southern	
Offensive Reb Pct	5th	_	3-Pt FGs %	1st	.565 (13-23) vs	
3-FG Made	3rd	_		2nd	.563 (9-16) vs. \	
			Free Throw Pct	1st		s. San Francisco
NCAA STATS (THRU 12/6/09)		ACTUAL	Assists	T1st	27 vs. Southern	
Won-Lost Percentage	36	85.7	Steals	2nd	17 vs. Southern	
Scoring Offense	32	80.6				
Scoring Defense	32	59.0	MWC PLAYER HIGHS	BYU PLAYER - F		ACTUAL
Scoring Margin	8	21.6	3-Pt FG Made	Jackson Eme		5 vs. Idaho State
Field-Goal Percentage	32	48.3	3-Pt FG Pct	Jackson Eme		.625 vs. Idaho State
Field-Goal Pct Defense	22	36.9	Free Throws Made	Jimmer Frede		12 vs. Bradley
3-Point Field Goals/Game	48	8.0	Free Throw Attempts	Jimmer Frede		14 vs. Bradley
3-Point Field-Goal Pct	21	41.8	Free Throw %	Jimmer Frede		1.000 vs. Weber State
Three Pt FG Defense	164	33.7	Steals	Jackson Eme	ry - T1st	5 vs. Southern
Free-Throw Percentage	1	82.7				
Rebound Margin	118	3.0	NCAA (THRU 12/6/09)	BYU PLAYER - F		ACTUAL
Assists Per Game	75	15.3	Points Per Game	Jimmer Frede		19.1
Assist Turnover Ratio	18	1.43	Field Goal Percentage	Jackson Eme		46.6
Blocked Shots Per Game	126	3.7	3-Point Field Goals/Game	Jackson Eme		2.9
Steals Per Game	30	9.7	3-Point Field-Goal Pct	Jackson Eme		52.6
Turnovers Per Game	8	10.7	Free-Throw Pct	Jimmer Frede		93.0
Turnover Margin	11	6.3	Assists Per Game	Jimmer Frede		5.6
Personal Fouls Per Game	107	17.7	Blocked Shots Per Game			1.3
			Steals Per Game	Jackson Eme		2.7
				Jimmer Frede		1.9
			Assist Turnover Ratio	Jimmer Frede	ette - 81	2.29

2009-10 NUMERICAL ROSTER

NO.	NAME	POS.	HT.	WT.	YR.	EXP.	HOMETOWN (PREVIOUS SCHOOL)
0	Brandon Davies	F	6-9	230	Fr.	HS	Provo, Utah (Provo HS)
1	Charles Abouo	G/F	6-5	210	So.	1L	Abidjan, Cote d'Ivoire (Brewster Academy)
2	Lamont Morgan, Jr.	G	5-10	170	Sr.	1L	Pomona, Calif. (Saddleback CC)
4	Jackson Emery	G	6-3	185	Jr.	2L	Alpine, Utah (Lone Peak HS)
10	Michael Loyd, Jr.	G	6-1	170	So.	1L	Las Vegas, Nev. (Palo Verde HS)
12	Logan Magnusson	F	6-6	210	Jr.	TR	Heber City, Utah (Salt Lake CC)
13	Brock Zylstra	G/F	6-6	205	Fr.	RS	La Verne, Calif. (Bonita HS)
15	James Anderson	F/C	6-10	230	So.	1L	Page, Ariz. (Page HS)
23	Tyler Haws	G	6-5	200	Fr.	HS	Alpine, Utah (Lone Peak HS)
24	Jonathan Tavernari	F	6-6	215	Sr.	3L	Sao Bernardo, Brazil (Bishop Gorman HS)
32	Jimmer Fredette	G	6-2	195	Jr.	2L	Glens Falls, N.Y. (Glens Falls HS)
34	Noah Hartsock	F	6-8	215	So.	1L	Bartlesville, Okla. (Bartlesville HS)
54	Chris Miles	F/C	6-11	235	Sr.	3L	Provo, Utah (Timpview HS)

Head Coach: Dave Rose, 5th year (Houston, 1983) Associate Head Coach: Dave Rice (UNLV, 1991)

Assistant Coaches: John Wardenburg (BYU, 1986); Terry Nashif (BYU, 2005)

Director of Basketball Operations: Tim LaComb (Utah, 2006)

Team Trainer: Robert Ramos (BYU, 1995)

PRONUNCIATION GUIDE

CHARLES ABOUO a-BOO-oh

JIMMER FREDETTE Frah-debt

LOGAN MAGNUSSON MAHG-nuh-sun

JONATHAN TAVERNARI tah-ver-NAHR-ee

BROCK ZYLSTRA ZIL-stra

TERRY NASHIF NASH-if

ROBERT RAMOS RAY-mus

		2009-10 SEAS	ON / CAREER HIGHS	
#	PLAYER	POINTS	REBOUNDS	ASSISTS
0	DAVIES, Brandon Career:	10 vs. Weber State same	8 vs. Southern same	1 vs. Idaho State, at Hawaii same
1	ABOUO, Charles Career:	11 vs. Southern 11 vs. CSU (08-09), Southern [09-10]	6 vs. Idaho State 6 3 times, last vs. Idaho St (09-10)	3 vs. Southern same
2	MORGAN, JR., Lamont	6 vs. Southern	2 vs. Southern	7 vs. Southern
	Career:	12 vs. Western Oregon, vs. SDSU (08-09)	5 vs. TCU (08-09)	same
4	EMERY, Jackson	19 vs. Idaho State	7 vs. Idaho State	3 vs. Idaho State
	Career:	19 vs. UNM (08-09), Idaho St (09-10)	same	9 vs. Pepperdine (08-09)
10	LOYD, JR., Michael	10 vs. Bradley 15 vs. Jackson State (07-08)	4 vs. Bradley 4, 3 times, last vs. Bradley (09-10)	2 vs. Southern 3, 6 times, last vs. TCU (07-08)
12	MAGNUSSON, Logan	3 vs. Southern	5 vs. Southern	1, thrice, last vs. San Fran
	Career:	same	same	same
13	ZYLSTRA, Brock	2 at Hawaii, vs. Southern	1 vs. Southern	none
	Career:	same	same	same
15	ANDERSON, James	4 vs. Southern	4 at Hawaii	none
	Career:	16 vs. CSU (08-09)	7 vs. Boise State, vs. CSU (08-09)	2 vs. Boise State (08-09)
23	HAWS, Tyler	12 at Hawaii, vs. San Francisco	7 vs. Bradley	6 vs. Idaho State
	Career:	same	same	same
24	TAVERNARI, Jonathan	17 at Hawaii	8 at Utah State	2 vs. Idaho State
	Career:	29 vs. No. 6 Louisville (07-08)	13 vs. UNLV (08-09)	6 at Weber State (08-09)
32	FREDETTE, Jimmer	25 vs. Bradley	7 at Utah State	10 vs. Southern
	Career:	28 vs. Wyoming, at SDSU (08-09)	8 at Wyoming (08-09)	10 at Utah (08-09), vs. Southern [09-10]
34	HARTSOCK, Noah	8 vs. Southern	7 at Hawaii	2 vs. Idaho State, vs. San Francisco
	Career:	11 vs. Wyoming (08-09)	7 at SDSU (08-09), at Hawaii [09-10]	2, thrice, last vs. San Francisco (09-10)
54	MILES, Chris	14 vs. Southern	5 vs. Southern, at Utah State	2 vs. Bradley
	Career:	24 vs. Cal Poly (08-09)	8 vs. Utah, at Wyoming (08-09)	4, twice, last vs. Portland (08-09)



Since becoming head coach of the BYU men's basketball program on April 11, 2005, Dave Rose has guided the Cougars to an impressive array of on-the-court awards and accolades while his unassuming approach to service and the community has been recognized at the top of his profession.

Cougar fans have had plenty to "Rise and Shout" about with Rose at the helm. He has produced a four-year resume that is nearly unmatched. His 97 victories place him tied for 12th for best career starts by wins in NCAA history, behind the likes of Mark Few, Jamie Dixon, Roy Williams and Jim Boeheim. Rose has returned BYU to the

national stage with three-straight appearances in the top-25 polls and three-straight NCAA Tournament berths. Under his tutelage, Rose's teams have not only broken into the top-25 rankings but also achieved the MWC's first-ever two-time outright league championships while adding a third in 2009 (shared with Utah and New Mexico). Rose is the only BYU men's basketball coach to win conference coach-of-the-year honors in back-to-back seasons. He has also received district coach of the year accolades and honorable mention for national coach of the year. Another evidence of Rose's commitment to excellence is that his basketball program ranks in the top 10 percent nationally in multi-year NCAA Academic Progress Rate scores. As a result, the NCAA has honored BYU with Public Recognition awards in each of the past three seasons for their high academic achievement.

Rose first came to BYU as an assistant in 1997 to help newly hired head coach Steve Cleveland rebuild the Cougar program. Rose served eight seasons with Cleveland, including the last five as associate head coach, before being promoted to BYU's head job. Rose played a vital role in rebuilding BYU's program from an inherited 1-25 team into a regular NCAA Tournament participant and 20-game winner. BYU has qualified for postseason play in nine of the past 10 seasons, including six NCAA bids, while claiming five MWC titles. A strong evaluator of talent with a vast network of coaching connections across the country, Rose has a proven record as a top recruiter. He has been recognized as one of college basketball's top-25 recruiters as BYU has had multiple top-20 recruiting classes with Rose overseeing or coordinating its efforts. Ten recruits have earned conference newcomer honors or a major league award in their first season as a Cougar in the 12 years Rose has been in Provo.

- Jonathan Tavernari (2006-07 MWC Freshman of the Year)
- Trent Plaisted (2005-06 MWC Freshman of the Year, 2nd-team All-MWC)
- Mike Hall (2003-04 MWC Defensive Player of the Year, 3rd-team All-MWC)
- Rafael Araujo (2002-03 Newcomer of the Year, MWC media poll, 3rd-team All-MWC)
- Jared Jensen (2001-02 MWC Co-Freshman of the Year)
- Trent Whiting (2000-01 MWC Newcomer Team, 2nd-team All-MWC)
- Terrell Lyday (1999-2000 MWC Newcomer of the Year, All-Tournament Team)
- Mark Bigelow (1998-99 WAC Freshman of the Year, Newcomer Team, 2nd-team All-WAC)
- Mekeli Wesley (1997-98 WAC Newcomer Team)
- Ron Selleaze (1997-98 WAC Newcomer of the Year, Newcomer Team, 2nd-team All-WAC)

With 26 years of coaching experience—including 14 seasons as a head coach at the Division I, junior college and high school levels—Rose has a proven record of constant success. Prior to coming to BYU as an assistant in 1997, Rose compiled a 167-57 record at Dixie State College (St. George, Utah). Before being promoted to the head coaching position at Dixie, Rose served as a Rebel assistant coach under Ken Wagner for three seasons. Rose coached multiple sports at Millard and Pine View high schools in Utah before joining the staff at Dixie.

Rose excelled in both baseball and basketball as a two-sport athlete at Dixie State College in St. George, Utah, before serving a full-time mission for The Church of Jesus Christ of Latter-day Saints in Manchester, England, from 1977-79. Upon returning home, he transferred to the University of Houston where he completed his degree and was a shooting guard and co-captain of the famous "Phi Slamma Jamma" team featuring Hakeem Olajuwon and Clyde Drexler. In 1983 his Houston team was ranked No. 1 nationally and finished as the national runner-up.

A native of Houston, Texas, Rose and his wife Cheryl have three children and two grandchildren. Currently the Honorary Chairman of the Children with Cancer Christmas

Foundation, Rose works with his wife, Cheryl, and the team to annually serve and comfort local families who endure the challenges of raising a child who has cancer. Dave and Cheryl are also actively involved in a variety of other service and community initiatives. In 2008, Rose was honored by the National Association of Basketball Coaches with its Game Pillar Award for Service, one of only four Pillar Awards (Education, Leadership, Service and Advocacy) that the Association annually bestows on the most deserving among its vast membership. In 2008, Rose also became the 63rd recipient of the Dale Rex Memorial Award given annually to the person who has done the most for amateur athletics in the state of Utah.

COMMENTING ON ROSE

"Dave Rose is one of the best coaches I have ever known. He is not only the best at preparing you to succeed against your opponent by preparing game plans but also the greatest motivator I have ever been around. He has a special way to communicate with the players and instill confidence that enables you to play at the highest level every game. When my career at BYU came to an end, he continued to help me choose an agent, go to NBA camps and NBA workouts and begin my professional career. He never stopped supporting and believing in me. I will always be grateful for what he has done for me and continues to do for me now."

- Travis Hansen, Former BYU Cougar and Atlanta Hawk, playing professionally in Russia

"I have never been around a coach who had a feel for what makes each player tick like Coach Rose. The game plans he prepared were usually right on, and if we executed them we won the game. He is a coach that you not only want to play for but also would sacrifice almost anything for. He has been one of the most influential people in my basketball career, and I will forever benefit from his lessons on basketball and life. I've never seen any other coach like him."

- Mark Bigelow, Former BYU Cougar, playing professionally in Spain

"Dave Rose has done an outstanding job of establishing BYU as one of the premier programs in the Western United States. He's an outstanding teacher of the game, and equally important, is an outstanding person who demands the most out of his players both on and off the court. He's a credit to the coaching profession, and BYU is very fortunate to have him as its coach."

- UCLA Head Coach Ben Howland

"I'm impressed with the preparation of BYU and the poise they demonstrate. That's definitely a credit to Dave Rose and his coaching staff. Rose looks young, but he's got a lot of experience. He's done a nice job as a head coach ... He has experience at the highest levels of college basketball, both as a player and a coach."

- ESPN Game Analyst Steve Lavin

WORTH NOTING

- Dave Rose has a .746 winning percentage as a college head coach (270-92), including a 25-8 (.758) record in 2008-09, a 27-8 (.771) mark in 2007-08 and a 167-57 (.747) record in seven seasons at Dixie State College.
- Dave Rose was named the Mountain West Conference Coach of the Year each of his first two seasons, becoming the first-ever BYU men's basketball coach to win back-to-back league coach-of-the-year honors.
- With a record of 51-13 in MWC games, Rose has the highest league winning percentage (.797) in conference history.
- By winning a share of the MWC regular season title in 2008-09, Rose is tied for the most titles in league history and is the only coach to have two outright regular season titles.
- BYU was the second-most improved team in the nation in 2005-06 under Rose and his coaching staff in their first season.
- The BYU coaching staff has more than 60 years of combined coaching experience.
- The BYU coaching staff has playing experience in NCAA Final Fours, including a National Championship.
- \bullet The BYU coaching staff has played with or coached 27 NBA players

ROSE	DIVISION I COA	CHING LEDGER			
School	ol Season	Overall	MWC	MWC Tourney	NCAA/NIT
BYU	2005-06	20-9	12-4	0-1	O-1 NIT
BYU	2006-07	25-9	13-3	2-1	O-1 NCAA
BYU	2007-08	27-8	14-2	2-1	O-1 NCAA
BYU	2008-09	25-8	12-4	1-1	O-1 NCAA
BYU	2009-10	6-1	0-0	0-0	0-0
DIVISI	ON I TOTAL	103-35 (.746)	51-13 (.797)	5-4 (.556)	0-4

DAVE RICE ASSOCIATE HEAD COACH

5th Year (UNLV, 1991)

Dave Rice joined the BYU coaching staff as an assistant in May 2005 and was promoted to Associate Head Coach in April 2008. Rice has 18 years of coaching experience, including 16 seasons at the Division I level at BYU, UNLV and Utah State. As a player, Rice was a member



of UNLVs 1989-90 National Championship and 1990-91 Final Four teams that won a school-record 45 consecutive games. During his time as both a player and a coach, he has played with or helped guide 13 players who went on to play in the National Basketball Association, eight of whom were drafted in the first round, including six lottery picks.

An excellent recruiter and on-the-floor coach, Rice coordinates the teams offense and recruiting efforts. In his four se coordinating the Cougar offense, BYU has generated the Mountain West Conferences top attack three years and ranked second once. This past season the Cougars ranked among the top 20 nationally in numerous offensive categories, including scoring margin (9th, 11.9), field goal percentage (8th, 48.4), assists per game (16th, 16.3) and assist to turnover ratio (7th, 1.43). In 2007-08 BYU ranked 21st in assists per game (16.8) and 22nd in scoring margin (+10.5) while also setting a school record for assist-to-field goal ratio at 64.8 percent. In 2006-07, the Cougars ranked among the top 30 in the nation in three-point field-goal percentage (5th, 415), scoring (24th, 78.1 ppg) and scoring margin (25th, +9.0). In his first season at BYU, Rice helped the Cougars become the nations second-most improved team with a 20-9 overall record.

Rice has helped BYU earn four straight 20-win seasons and a 97-34 overall record while recording back-to-back outright Mountain West Conference Championships in 2007 and 2008 and sharing the title in 2009 the programs first string of three-straight titles since 1932-34. The Cougars have also appeared in the national top-25 polls and reached the NCAA Tournament in each of the last three seasons. The last time BYU was ranked in three-consecutive seasons was in 1980, 1981 and 1982.

Rice came to BYU from Utah State University where he helped Coach Stew Morrill and the Aggies earn a 24-8 record, Big West Conference Tournament title and an NCAA Tournament bid in 2004-05. In his one season at Utah State, Rices coaching duties included working with the offense and coaching the guards. In 2004-05, the Aggies led the nation in field-goal percentage (school-record .525) and ranked fourth nationally in scoring margin (+14.6), 10th in assists (17.2) and 20th in three-point field goal percentage (.391).

Rice spent 11 seasons as an assistant coach at UNLV, which is the second-longest tenure ever for an assistant in that program. While in Las Vegas, Rice worked under four head coaches including Jerry Tarkanian, Tim Grgunich, Bill Bayno and Charlie Spoonhour. In his last eight seasons at UNLV, the Runnin Rebels received seven postseason invitations and averaged 20 wins per year.

In addition to his Division I experience, Rice served as an ant coach for one season at Chaffey (Calif.) College in 1994. helping the Panthers to a 32-6 record and an appear ance in the California State Final Four. He also spent one season at Claremont (Calif.) High School, where he was an assistant coach under his father Lowell, a long-time high school coach. That team went 21-7, winning the Baseline League Championship and reaching the CIF quarterfinals. Rice earned his bachelors degree in political science from UNLV in 1991 and his MBA in 1993. He was also a two-time UNLV Scholar-Athlete of the Year and a Rhodes Scholar candidate

Prior to playing at UNLV. Rice began his college career at Mt. San Antonio College in Walnut, Calif., where he earned All-South Coast Conference honors as a sophomore and was chosen from among more than 13,000 student-athletes as the 1989 California Junior College Scholar-Athlete of the Year. He graduated from Claremont High School. A native of Claremont, Calif., Rice and his wife Mindy have two sons, Travis and Dylan.

DAVE RICE COACHING EXPERIENCE

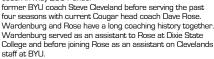
- BYU, Associate Head Coach 2008-present
- BYU, Assistant Coach, 2005-2008
- Utah State, Assistant Coach, 2005
- UNLV, Assistant Coach, 1992, 1995-2004 Chaffey (Calif.) College, Assistant Coach, 1994
- · Claremont (Calif.) High School, Assistant Coach, 1993

JOHN WARDENBURG ASSISTANT COACH

9th Year (BYU, 1986)

Boasting a 20-year, championship-filled coaching resume, John Wardenburg has been a key part of BYUs success since first coming to Provo in 2001.

Wardenburg joined the Cougar coaching staff as an assistant coach in May 2001 under



On Roses staff the past four seasons. Wardenburg has helped the Cougars earn four-straight 20 wins seasons and a 97-34 overall record while recording back-to-back outright Mountain West Conference Championships in 2007 and 2008 and shar ing the title in 2009 the programs first string of three-straight titles since 1932-34. BYU has also appeared in the national top-25 polls and reached the NCAA Tournament in each of the last three seasons. The last time the Cougars were ranked in three-consecutive seasons was in 1980, 1981 and 1982 and the previous Cougar team to be ranked was in 1993. During their first season with Rose at the helm in 2005-06, BYU became the nations second-most improved team with a 20-9

Wardenburg's primary responsibilities on the staff have included defensive skill development, game film preparation, defensive game plan preparation, summer basketball camp director and recruiting. His efforts on the defensive end helped the Cougars finish the 2008-09 season ranked first in the MWC and 11th in the nation in three-point field goal percentage defense. BYU was also second in the league in steals and rebounding margin In 2007-08 the Cougars were the 11th-ranked team in the nation in field-goal percentage defense, holding opponents to a combined 38.9 percent on the year. In addition to field-goal percentage defense in 2007-08, the Cougars were also the MWCs top team in three-point field-goal percentage defense (.300) and had the largest margin on the boards, grabbing 4.3 more rebounds per game than their opponents.

Prior to coming to BYU, Wardenburg had 13 years of coaching experience at the high school and junior college levels. He compiled a 105-62 record in seven years as a head coach at Payson High School (1988-93) and Pine View High School (1999-01) while guiding his teams to five league titles and seven state tournament berths. In those seven years, his teams earned three fifth-place state tournament finishes, one thirdplace finish and a 3A Utah State Championship with his 2001 Pine View team.

After Wardenburg's Payson teams claimed three league titles and posted a 76-43 overall record, he served as an assistant coach from 1993-97 at Dixie State College under current BYU head coach Dave Rose and helped the Rebels to a 95-31 record and a national ranking as high as No. 2. Wardenburg left coaching for two years to serve as Dixies Director of Athletics. He returned to coaching as the head coach at Pine View High School in St. George where he recorded two highly successful seasons before joining BYUs staff in 2001.

Wardenbura's Pine View teams won the league title both seasons he was the coach while achieving a 29-19 record Wardenburg earned 3A Coach of the Year honors in 2000 after coaching his team to a third-place state finish and was named Championship Coach of the Year in 2001 after guiding his team to the state title.

Born in Cedar Rapids, Iowa, Wardenburg was a multi-sport athlete at Kiel High School in Kiel, Wis. He served a mission for The Church of Jesus Christ of Latter-day Saints to The Netherlands from 1977-79 and earned a BA in political science from BYU in 1986 and an MA in health, physical education and recreation from Utah State in 1992.

Wardenburg and his wife, Pam, have four sons, Scott (Laura), Jonathan (Natalie), Adam and Barrett, and two granddaugh-

JOHN WARDENBURG COACHING EXPERIENCE

- BYU, Assistant Coach, 2001-present
- Pine View (Utah) High School, Head Coach, 1999-2001
- Dixie College, Assistant Coach, 1993-97
- Payson (Utah) High School, Head Coach, 1988-93
- Pleasant Grove (Utah) High School, Assistant Coach, 1986-88

TERRY NASHIF ASSISTANT COACH

3rd Year (BYU, 2005)

A former BYU point guard, Terry Nashif was hired as an assistant coach in June 2007 after serving two seasons on Dave Rose's staff as the Cougars' Director of Basketball Operations from 2005-07



In his first season as an assis-

tant coach, Nashif helped the Cougars achieve the second most wins in school history with a 27-8 record and become the only team in Mountain West Conference history to win two outright league titles. The 2007-08 Cougars won their second-straight outright regular-season MWC Championship with a 14-2. In Nashif's second season as an assistant BYU went 25-8 and earned a third-straight league title at 12-4 — the program's first string of three-straight titles since 1932-34. BYU has also appeared in the national top-25 polls and reached the NCAA Tournament in each of the last three seasons. The last time the Cougars were ranked in three-consecutive seasons was in 1980, 1981 and 1982 and the previous Cougar team to be ranked was in 1993.

his four years overall on Rose's staff, Nashif has been a part of four straight 20-win seasons and a 97-34 overall record.

Nashif's efforts in 2008-09 assisting with game film and defensive game plan preparation helped the Cougars finish ranked first in the MWC and 11th in the nation in three-point field goal percentage defense. BYU was also second in the league in steals and rebounding margin. In 2007-08 the Cougars were 11th in the nation in field-goal percentage defense, holding opponents to a combined 38.9 percent on the year. In addition to field-goal percentage defense in 2007-08, the Cougars were also the MWC's top team in three-point field-goal percentage defense (.300) and had the largest margin on the boards, grabbing 4.3 more rebounds per game than their opponents.

A native of Vancouver, Wash., Nashif first came to BYU in 2001 as a walk-on point guard and eventually earned a scholarship. A smart floor leader, Nashif appeared in 103 games for the Cougars, including 14 starts, as a member of two NCAA Tournament teams. As a sophomore in 2002-03. Nashif helped the Cougars claim a share of the Mountain West Conference regular-season title by ranking first among MWC players in assist, turnover ratio during league games. That season he played in every game, including six starts, and led BYU in assists (3.0) while averaging 2.2 points, his highest scoring average of his four-year career. He posted a career-high 11 points on 3-for-3 three-point shooting in 30 minutes at San Diego State and had one of the best games of his career against UNLV, tallying seven assists, four rebounds and two blocks while matching up against future NBA first-round draft pick Marcus Banks

As a junior, Nashif played in 23 of 30 games despite missing a month due to illness, averaging 1.1 assists and 1.0 points per game. During his senior campaign in 2004-05, Nashif achieved a career-high eight rebounds against California and dished out a career-best 10 assists at USC while averaging 1.7 assists per game. He led the team in assists six times in 27 appearances


After graduating from BYU in 2005 with a bachelor's degree in physical education. Nashif was hired as the Director of Basketball Operations in Rose's first season at the helm. Nashif's primary responsibilities included coordinating team travel and providing support for academics, marketing and recruiting. He also organized team banquets and golf tournaments and provided assistance with all team-related activities.

Prior to coming to BYU. Nashif prepped at Evergreen High School in Vancouver, Wash., where he was the KVAN Radio Athlete of the Year, Columbian Player of the Year and Evergreen Defensive Player of the Year

Nashif served a two-year mission for The Church of Jesus Christ of Latter-day Saints in Columbia, S.C. from 1999-2001. He and his wife Katie have one daughter, Macie.

TERRY NASHIF COACHING EXPERIENCE

BYU, Assistant Coach, 2007-present



Brandon Davies
6-9 • 230 • freshman • forward
Provo, Utah / Provo HS

LAST OUTING: Scored 4 points along with 3 rebounds and 1 block against San Francisco

SUMMARY: An athletic big man and excellent low post scorer, Davies helped lead Provo High School to back-to-back 4A state titles as a sophomore and junior and a second-place finish as a senior. Known for his ability to run the floor and his soft hands, Davies earned first-team all-state honors his senior year.

TRACKING DAVIES IN 2009-10: Scored 4 points along with 3 rebounds and 1 block against San Francisco ... saw 7 minutes of action at Utah State ... upped his career high to 10 points, all in the first half (3-3 FG, 4-4 FT), adding 4 rebounds and 1 steal versus Weber State ... snagged a careerhigh 8 rebounds and scored 8 points to go with 1 block and 1 steal against Southern ... at Hawaii, recorded a new careerhigh 6 points (3-3), 1 rebound and 1 assist ... posted 2 points, 4 rebounds, 1 assist and 1 block vs. Idaho State ... came off the bench to score 3 points, grab 3 rebounds and block one shot in 10 minutes against Bradley.

BEFORE BYU: PROVO HIGH SCHOOL: Played for Craig Drury at Provo High School ... helped lead the Bulldogs to state titles as a sophomore and junior and a second-place finish as a senior ... named first-team all-state by the Salt Lake Tribune and Deseret News as a senior ... averaged 14.0 points and 6.0 rebounds while leading Provo to a 17-1 record, including 10-0 in region place ... named to Long Beach Press-Telegram Best in the West Second Team played in Utah Valley All-Star Classic and earned MVP honors ... played in UBCA All-Star game ... played for Mike OConnor, Todd Phillips and John Palica for Utah Pump-N-Run club team.

PERSONAL: Mother is Linda Kathleen Davies ... has one brother and one sister ... lists Dwight Howard as his sports hero ... also recruited by Utah, Gonzaga, Utah State, Cal Berkeley, Washington State, Penn State and Santa Clara.

Brandon Davies -	- 2009-10	Gan	e-b	y-G	ame)																	
			T	OTAL		3	-PTS					REB	DUND:	3									
Opponent	Date	GS Min	n FG	FGA	Pct	3FG	FGA	Pct	FT	FTA	Pct	Off	Def	Tot	Avg	PF	FO	Α	TO	Blk	Stl	Pts	Avg
BRADLEY	11/13/09	10) 1	1	1.000	0	0	.000	1	4	.250	3	0	3	3.0	4	0	0	2	1	0	3	3.0
IDAHO STATE	11/17/09	14	1 0	1	.000	0	0	.000	2	2	1.000	1	3	4	3.5	2	0	1	0	1	0	2	2.5
at Hawai`i	11/20/09	10	3	3	1.000	0	0	.000	0	0	.000	0	1	1	2.7	1	0	1	1	0	0	6	3.7
SOUTHERN	11/24/09	18	3 4	7	.571	0	0	.000	0	0	.000	2	6	8	4.0	3	0	0	2	1	1	8	4.8
WEBER STATE	11/27/09	11	3	3	1.000	0	0	.000	4	4	1.000	2	2	4	4.0	1	0	0	0	0	1	10	5.8
at Utah State	12/02/09	7	' 0	1	.000	0	0	.000	0	0	.000	0	0	0	3.3	1	0	0	1	0	0	0	4.8
vs San Francisco	12/05/09	15	i 1	2	.500	0	0	.000	2	2	1.000	0	3	3	3.3	3	0	0	4	1	0	4	4.7
Totals		0 85	12	18	.667	0	0	.000	9	12	.750	8	15	23	3.3	15	0	2	10	4	2	33	4.7

CAREER HIGHS

POINTS: - 10 vs. Weber St. (2009) FG MADE: - 4 vs. Southern (2009) FG ATT: - 7 vs. Southern (2009) FG %: - .571 (4-7) vs. Southern (2009) FT MADE: - 4 vs. Weber St (2009) FT ATT: - 4 vs. Weber St (2009) FT %: - 1.000 (4-4) vs. Weber St (2009) REB: - 8 vs. Southern (2009) ASSISTS: - 1 twice (2009) STEALS: - 1 vs. Southern, vs. Weber St (2009) BLOCKS: - 1 four times (2009)

SEASON-HIGH POINTS (09-10):

MINUTES: - 18 vs. Southern

(2009)

First Half: - 10 vs. Weber State Second Half: - 6 vs. Southern Game: - 10 vs. Weber State



CHARLES ABOUO 6-5 • 210 • sophomore • guard/forward Abidjan, Cote D'Ivoire

LAST OUTING: Against San Francisco scored 4 points to add to 2 rebounds, 1 assist and 1 steal in 8 minutes

SUMMARY: A versatile player, Abouo was the Utah 3A Player of the Year in 2007 out of Logan High School before playing for Brewster Academy in 2007-08, where he helped his team earn a 31-4 record. Abouo played in all 33 games as a freshman in 2008-09 and helped the Cougars finish 25-8, win a share of the MWC regular season title and make a trip to the NCAA Tournament. He averaged 2.9 points and 1.9 rebounds while shooting 42.9 percent from downtown. Played with the Cote d'Ivoire (Ivory Coast) National Team during the summer of 2009 that finished second in the FIBA Africa Championships and qualified for the 2010 World Championships. Abouo is a good defender with a solid mid-range game and the ability to drive to the hoop or pull up and hit the three. He has excellent length and athleticism.

TRACKING ABOUG IN 2009-10: Against San Francisco scored 4 points to add to 2 rebounds, 1 assist and 1 steal in 8 minutes ... scored 5 points and had 2 rebounds at Utah State ... scored 5 points, all from the free throw line, adding 3 rebounds, 1 assist, 1 block and 1 steal against Weber State ... tied a career high with 11 points, a career-high 3 assists, 3 rebounds, 1 block and 1 steal in 17 minutes against Southern ... scored 2 points and had 1 rebound against Hawaii ... scored 8 points on 3-of-4 shooting to go with a career-high tying 6 rebounds, 1 block and 1 assist vs. Idaho State ... started against Bradley, submitting 4 points, 5 rebounds 2 steals and 1 block

BEFORE BYU: BREWSTER ACADEMY: Helped Brewster Academy (Wolfeboro, N.H.) set a school record with 31 wins while compiling a 31-4 overall record in 2007-08 ... team won the New England Preparatory School Athletic Conference (NEPSAC) Class A Championship ... advanced to the National Prep

School Championship Final Four where Abouo scored 19 points in a semifinal loss ... team also won the Maine Central Institute Invitational, Brewster Invitational and New Hampton School Invitational titles ... defeated the China Junior All-Star Team, 111-47 ... coached by Jason Smith.

PERSONAL: Parents are Ernest and Yvonne Abouo ... enjoys cooking, drawing, playing soccer, eating, sleeping and watching movies ... favorite food is his mom's African cooking ... favorite book is Into Thin Air and favorite movie is Blue Streak ... played for the Utah Pump and Run AAU team with former BYU players Chris Collinsworth and Nick Martineau (both played in 2007-08 and are now serving two-year missions) ... also recruited by San Diego State, Wichita State, Utah State, Loyola, Montana, Tulsa and Virginia Commonwealth.

Charles Abouo – 2	2009-10 G	aı	ne-	by-	Ga	me																		
					ITAL		3	-PTS					REBO	UND	3									
Opponent	Date	GS	Min	FG I	FGA	Pct	3FG	FGA	Pct	FT	FTA	Pct	Off	Def	Tot	Avg	PF	FO	Α	TO	Blk	Stl	Pts	Avg
BRADLEY	11/13/09	*	18	2	7	.286	0	1	.000	0	0	.000	3	2	5	5.0	2	0	0	2	1	2	4	4.0
IDAHO STATE	11/17/09	*	10	3	4	.750	0	0	.000	2	2	1.000	2	4	6	5.5	1	0	1	1	1	1	8	6.0
at Hawai`i	11/20/09		14	1	3	.333	0	0	.000	0	0	.000	1	0	1	4.0	2	0	0	1	0	1	2	4.7
SOUTHERN	11/24/09		17	3	5	.600	2	2	1.000	3	4	.750	1	2	3	3.8	0	0	3	1	1	1	11	6.3
WEBER STATE	11/27/09		13	0	4	.000	0	2	.000	5	6	.833	2	1	3	3.6	1	0	1	0	1	1	5	6.0
at Utah State	12/02/09		15	1	1	1.000	0	0	.000	3	5	.600	0	2	2	3.3	4	0	0	3	0	0	5	5.8
vs San Francisco	12/05/09		8	1	4	.250	0	1	.000	2	2	1.000	1	1	2	3.1	0	0	1	1	0	1	4	5.6
Totals		2	95	11	28	.393	2	6	.333	15	19	.789	10	12	22	3.1	10	0	6	9	4	7	39	5.6

CARFER HIGHS:

Southern [2009] FG MADE: 4 vs. UNF (2008) FG ATT: 8 vs. Wake Forest (2009) FG %: .667 (4-6) vs. UNF (2008) 3FG MADE: 2 at CSU (2009), vs. CSU (2009) 3FG ATT: 3 at CSU (2009) 3FG %: 1.000 (2-2) vs. CSU (2009) FT MADE: 6 at Pepperdine (2008) FT ATT: 6 at Pepperdine (2008), vs. CSU (2009) FT %: 1.000 (6/6) at Pepperdine (2008) REB: 6 vs. Tulsa (2008), vs. Idaho St (20091 ASSISTS: 3 vs. Southern (2009) BLOCKS: 1, 6 times, last vs. Weber State (2009) STEALS: 2 vs. SDSU (2009), vs. Bradley (2009) MINUTES: 25 vs. Tulsa (2008)

POINTS: 11 vs. CSU (2009), vs.

SEASON-HIGH POINTS (09-10):

First Half: 4 vs. Bradley Second Half: 8 vs. Idaho State, Southern Game: 11 vs. Southern Percentage Minimums – 4 FG, 2 3FG, 3 FT Made

ABOUO YEAR-BY-YEAR BYU STATS

YEAR	GP	GS	MIN	AVG	FG	FGA	PCT	3FG	FGA	PCT	FT	FTA	PCT	OFF	DEF	TOT	AVG	PF	FO	A	AVG	TO	BLK	STL	PTS	AVG
2008-09	33	1	354	10.7	30	75	.400	9	21	.429	27	42	.643	13	49	62	1.9	33	1	13	0.4	22	3	9	96	2.9
Total	33	1	354	10.7	30	75	.400	9	21	.429	27	42	.643	13	49	62	1.9	33	1	13	0.4	22	3	9	96	2.9



LAMONT MORGAN, JR. 5-10 • 170 • senior • guard Pomona. Calif.

LAST OUTING: Shot 2-of-2 from the field and 1-of-1 from the free-throw line for 5 points, 3 assists and 1 steal against San Francisco

SUMMARY: A lightning quick point guard, Lamont Morgan, Jr., was a key contributor for the Cougars in 2008-09 as they won a share of the MWC regular season title and earned a spot in the NCAA Tournament. Morgan, Jr., averaged 3.6 points and 1.8 assists off the bench while shooting 41.4 percent on threes. He brings excellent ball-handling, court vision and an up-tempo style to the court. Morgan, Jr., redshirted in O7-08 after transferring from Saddleback Community College in Mission Viejo, Calif. A highly successful junior college program, SCC advanced to the state semifinal game in 2007 behind the play of Morgan, who started every game at the point and averaged 4.4 assists per contest.

TRACKING MORGAN, Jr. IN 2009-10: Shot 2-of-2 from the field and 1-of-1 from the free-throw line for 5 points, 3 assists and 1 steal against San Francisco ... at Utah State, notched a team-high 3 assists, 2 points and 1 board ... played 11 minutes against Weber State ... against Southern, served up a career-high 7 assists, adding 4 points, 2 rebounds and 1 steal ... compiled 2 points, 2 assists, 1 rebound and 1 steal at Hawaii ... had 2 points in 10 minutes of action against Idaho State ... played 3 minutes against Bradley.

BEFORE BYU: SADDLEBACK CC: Helped his team advance to the 2007 state semifinals with a 24-8 overall record and a 10-2 mark in the Orange Empire Conference ... named Orange Empire All-Conference ... started every game at the point, averaging 7.3 points and 4.4 assists per game ... led the team in assists 17 times on the year ... played in all 31 games for the Gauchos in 2005-06, helping his team

to a 22-9 overall record ... averaged 3.2 points, 2.7 assists and 2.1 rebounds in his freshman campaign while shooting 80.8 percent from the free-throw line ... led the team in assists 11 times ... season highs of 13 points and seven rebounds ... named a Scholar Baller ... coached by Bill Brummel.

PERSONAL: Has one brother and one sister ... enjoys listening to music, dancing and poetry ... favorite actor is Denzel Washington ... favorite movie is Love and Basketball ... favorite food is Italian ... sports hero is Michael Jordan and non-sports hero is his mom.

Lamont Morgan, Jr	·. – 2009-	-10	Ga	me	-by	y-Ga i	me																	
				TC	TAL		3	3-PTS					REBO	DUNDS	3									
Opponent	Date	GS	Min	FG	FGA	Pct	3FG	FGA	Pct	FT	FTA	Pct	Off	Def	Tot	Avg	PF I	FO	Α	TO	Blk	Stl	Pts	Avg
BRADLEY	11/13/09		3	0	0	.000	0	0	.000	0	0	.000	0	0	0	0.0	0	0	0	0	0	0	0	0.0
IDAHO STATE	11/17/09		10	1	2	.500	0	0	.000	0	0	.000	0	0	0	0.0	0	0	0	0	0	0	2	1.0
at Hawai`i	11/20/09		7	1	2	.500	0	0	.000	0	0	.000	1	0	1	0.3	0	0	2	1	0	1	2	1.3
SOUTHERN	11/24/09		22	2	3	.667	0	0	.000	0	0	.000	0	2	2	0.8	0	0	7	2	0	1	4	2.0
WEBER STATE	11/27/09		11	0	0	.000	0	0	.000	0	0	.000	0	0	0	0.6	2	0	0	1	0	0	0	1.6
at Utah State	12/02/09		6	1	1	1.000	0	0	.000	0	0	.000	0	1	1	0.7	0	0	3	0	0	0	2	1.7
vs San Francisco	12/05/09		12	2	2	1.000	1	1	1.000	0	0	.000	0	0	0	0.6	0	0	3	0	0	1	5	2.1
Totals		0	71	7	10	.700	1	1	1.000	0	0	.000	1	3	4	0.6	2	0	15	4	0	3	15	2.1

CAREER HIGHS:

POINTS: 12 vs. WOU (2009), vs. SDSU (2009)
FG MADE: 5 at CSU (2009)
FG ATT: 8 at CSU (2009)
FG %: .800 (4-5) vs. WOU (2009), vs. SDSU (2009)
SFG MADE: 2 vs. Rice (2008), vs. Boise State (2008), vs. WOU (2009), vs. SDSU (2009)
SFG ATT: 3 vs. LBSU (2008), vs. UNF (2008), at Weber State (2008)
SFG %: 1.000 (2/2) 4 times, last vs. SDSU (2009)
FT MADE: 4 at Weber State (2008) vs. AFA-MWC (2009)
FT ATT: 4 at Weber State (2008), vs. WOU (2009), vs. AFA-MWC (2009)
FT %: 1.000 (4/4) at Weber State (2008), vs. WOU (2009)
FT %: 1.000 (4/4) at Weber State (2008), vs. AFA-MWC (2009)
STS: 5 vs. TCU (2009)
ASSISTS: 7 vs. Southern (2009)
BLOCKS: 1 vs. CSU (2009), at

MINUTES: 28 vs. SDSU (2009) **SEASON-HIGH POINTS (09-10):**

SDSU (2009) STEALS: 2 vs. Rice (2008)

First Half: 2 vs. Idaho State, at Hawaii Second Half: 2 vs. Southern, at USU Game: 4 vs. Southern Percentage Minimums -4 FG, 2 3FG, 3 FT Made

MORGAN, JR. YEAR-BY-YEAR BYU STATS

YEAR	GP	GS	MIN	AVG	FG	FGA	PCT	3FG	FGA	PCT	FT	FTA	PCT	OFF	DEF	TOT	AVG	PF	FO	A	AVG	TO	BLK	STL	PTS	AVG
2008-09	33	1	534	16.2	41	89	.461	14	34	.412	23	36	.639	8	37	45	1.4	43	0	60	1.8	45	2	15	119	3.6
Total	33	1	534	16.2	41	89	.461	14	34	.412	23	36	.639	8	37	45	1.4	43	0	60	1.8	45	2	15	119	3.6



JACKSON EMERY 6-3 • 185 • junior • guard Alpine. Utah

LAST OUTING: Led the team with 14 points, adding 4 rebounds, 4 steals and 2 assists in a team-high 29 minutes against San Francisco

SUMMARY: Known for his competitiveness and clutch play, Jackson Emery is a quick player and solid defender with outstanding leaping ability. A good shooter from long range, he also has the athleticism and creativity to convert inside when going to the basket. He was a solid contributor as a freshman prior to leaving for a two-year Church mission. In 2008-09 as a sophomore, Emery started 32 of 33 games and was named to the MWC All-Defensive Team. He averaged 7.8 points, 3.8 rebounds and 3.0 assists while adding 49 steals. Emery helped BYU win a share of the MWC regular season title and a spot in the NCAA Tournament. Emery was the top player in Class 4A from the state of Utah as a senior and was named Utah's Mr. Basketball.

TRACKING EMERY IN 2009-10: Led the team with 14 points, adding 4 rebounds, 4 steals and 2 assists in a team-high 29 minutes against San Francisco ... played 26 minutes with an injured foot at Utah State, scoring 8 points with 1 steal ... ignited a second half run from the three-point line, finishing 4-of-6 from behind the arc for 15 points, 3 rebounds, 2 steals and 1 assist ... against Southern, scored a team-high 16 points, shooting 4-of-6 from long distance, adding 5 steals, 3 rebounds and 2 assists ... scored 11 points and added 6 rebounds, 3 steals, 2 assists, and 1 block at Hawaii ... tied his career high with 19 points vs. Idaho State while hitting a career-best 5 threes (5-of-8) and adding a career-best 7 rebounds, 3 assists and 3 steals ... scored 5 points and added 6 rebounds, 2 assists and 1 steal against Bradley.

BEFORE BYU: (Lone Peak HS): All-American nominee ... named the 2005 Mr. Basketball (Deseret Morning News), 4A-MVP (Salt Lake Tribune) and All-Valley (Daily Herald) while leading the Knights to the Class 4A State Championship his senior year ... averaged 20.8 points, 8.7 rebounds and 3.6 assists while recording 86 steals, nearly four a game, and 40 blocks during the season ... scored 24.8 points per game during the state tournament to earn MVP honors, finishing with 27 points on 7-of-11 shooting, 4-of-6 from three-point range, 9-of-10 free throws, 8 rebounds, 6 assists, 5 steals and 1 block in the title game against Box Elder ... knocked down a 40-foot shot at the first-period buzzer, and followed that with another clutch three-pointer just before the halftime horn ... all-time Lone Peak steals leader and second all-time in scoring ... career highlights of 11 steals, 30 points and one triple-double ... graduated with honors (3.957 GPA) ... involved in Operation Smile ... also played for the Salt Lake Metro basketball club.

PERSONAL: Born in June 1987 in Salt Lake City, Utah ... parents are Derek and Patti Emery ... has two brothers, Nick and Alex, and one sister, Annie ... married Cherese Creer in fall 2008 ... served a mission for The Church of Jesus Christ of Latter-day Saints in Mexico ... sports hero Michael Jordan ... began playing basketball with his dad as a child ... enjoys March Madness and reading Harry Potter ... recruited by Utah, Princeton, Air Force, Utah State, Weber State, Snow College, Westminster, UVSC and Dixie State College.

Jackson Emery – 2009-10 Game-by-Game

				TC	TAL		3	3-PTS					REBO	DUNDS	3									
Opponent	Date	GS	Min	FG	FGA	Pct	3FG	FGA	Pct	FT	FTA	Pct	Off	Def	Tot	Avg	PF	FO	Α	TO	Blk	Stl	Pts	Avg
BRADLEY	11/13/09	*	22	1	4	.250	1	3	.333	2	2	1.000	0	6	6	6.0	4	0	2	1	0	1	5	5.0
IDAHO STATE	11/17/09	*	26	6	9	.667	5	8	.625	2	2	1.000	3	4	7	6.5	4	0	3	2	0	3	19	12.0
at Hawai`i	11/20/09	*	27	4	7	.571	1	4	.250	2	4	.500	2	4	6	6.3	2	0	2	2	1	3	11	11.7
SOUTHERN	11/24/09	*	23	5	10	.500	4	6	.667	2	2	1.000	0	3	3	5.5	2	0	2	1	0	5	16	12.8
WEBER STATE	11/27/09	*	22	5	8	.625	4	6	.667	1	2	.500	0	3	3	5.0	4	0	1	1	0	2	15	13.2
at Utah State	12/02/09	*	26	2	6	.333	2	6	.333	2	2	1.000	0	0	0	4.2	4	0	0	0	0	1	8	12.3
vs San Francisco	12/05/09	*	29	5	7	.714	3	5	.600	1	1	1.000	0	4	4	4.1	3	0	2	3	0	4	14	12.6
Totals		7	175	28	51	.549	20	38	.526	12	15	.800	5	24	29	4.1	23	0	12	10	1	19	88	12.6

EMERY'S CAREER HONORS

2009 MWC All-Defensive Team

CAREER HIGHS:

POINTS: 19 vs. UNM (2009), Idaho St [2009] FG MADE: 7 vs. UNM (2009) FG ATT: 10 vs. WF (2009), Southern [2009] FG %: .778 (7-9) vs. UNM (2009) 3FG MADE: 5 vs. Idaho St (2009) 3FG ATT: 8 vs. Idaho St (2009) 3FG %: 1.000 (3-3) vs. UNM (2009) FT MADE: 7 vs. Air Force (2009) FT ATT: 9 vs. Air Force (2009) FT %: 1.000 (4-4) vs. UNLV (2009) REB: 7 vs. Idaho St (2009) ASSISTS: 9 at Pepperdine BLOCKS: 2 at AFA (2009)

MINUTES: 40 vs. Air Force (2009) **SEASON-HIGH POINTS (09-10):**


STEALS: 6 vs. Air Force (2009)

First Half: 13 vs. Southern Second Half: 9 vs. Idaho St, Weber St. Game: 19 vs. Idaho St

Percentage Minimums - 4 FG, 2 3FG, 3 FT Made

EMERY YEAR-BY-YEAR BYU STATS

YEAR	GP	GS	MIN	AVG	FG	FGA	PCT	3FG	FGA	PCT	FT	FTA	PCT	OFF	DEF	TOT	AVG	PF	FO	A	AVG	TO	BLK	STL	PTS	AVG
2005-06	29	6	279	9.6	28	70	.400	13	43	.302	10	13	.769	14	27	41	1.5	38	1	19	0.7	19	7	10	79	2.8
2008-09	33	32	942	28.5	85	177	.480	40	106	.377	48	65	.738	16	109	125	3.8	88	5	100	3.0	36	10	47	258	7.8
Total	61	38	1221	20.0	113	247	.457	53	149	.356	58	78	.744	30	136	166	2.7	126	6	119	2.0	55	17	57	337	5.5



Wishestland In 0000 40 0sms by 0sms

MICHAEL LOYD, JR. 6-1 • 170 • sophomore • guard Las Vegas. Nevada

LAST OUTING: Played 5 minutes against San Francisco

SUMMARY: A 6-foot-1 sophomore out of Las Vegas, Nev., Michael Loyd is an athletic player who can contribute at either guard position. He appeared in all but three games as a true freshman in 2007-08, mostly playing back-up point guard, while averaging 8.8 minutes, 2.2 points, 1.2 assists and 0.9 rebounds per game. Loyd redshirted in 2008-09. In addition to his shooting touch, he is also known as a defensive stopper who excels in the open court as he ranked in the top 10 in steals, top 20 in scoring and top 25 in assists among all players in Nevada his senior year of high school.

TRACKING LOYD, JR. IN 2009-10: Played 5 minutes against San Francisco ... played 11 minutes against Utah State ... against Weber State scored 5 points, handed out 1 assist and grabbed 1 steal in 19 minutes ... hit 2-of-2 three-pointers for 6 points plus 2 assists and 1 rebound against Southern ... notched 6 points in 14 minutes against Hawaii ... had 6 points, 2 rebounds and 2 assists vs. Idaho State ... scored 10 points, setting career-highs in field goal percentage (1.000, 4-of-4) and 3-point percentage (2-of-2), adding 4 rebounds and 1 steal against Bradley.

BEFORE BYU: PALO VERDE HIGH SCHOOL: Led Palo Verde High School to a share of the Sunset Northwest League title and a 21-5 overall record as a senior ... earned Sunset Northwest First Team and All-Sunset Region Second Team accolades ... averaged 16.2 points, 4.0 rebounds, 3.3 assists and 2.4 steals while helping the Panthers advance to the Sunset Regional semifinals ... led the Sunset Northwest League in steals and assists, ranked second in scoring and three-pointers made, finished third in blocks and was fifth in rebounds ... ranked in the top 10 in steals, top 20 in scor-

ing and top 25 in assists among all players in Nevada ... played for the Las Vegas Prospects AAU team under head coach Anthony Brown.

PERSONAL: Parents are Michael and Pamela Loyd ... has two brothers ... father played at UNLV from 1978-81 ... enjoys ping-pong, bowling and pool ... favorite actor is Denzel Washington ... sports hero is Kobe Bryant ... attended BYU summer camps since junior high school ... also recruited by Santa Clara, Northern lowa, Northern Arizona and Idaho.

Micnaei Loya, Jr. –	· 2009-10	lia	amo	3-D)	y-G	iame)																	
				TC	ITAL		3	-PTS					REBO	OUNDS	3									
Opponent	Date	GS	Min	FG	FGA	Pct	3FG	FGA	Pct	FT	FTA	Pct	Off	Def	Tot	Avg	PF	FO	Α	TO	Blk	Stl	Pts	Avg
BRADLEY	11/13/09		22	4	4	1.000	2	2	1.000	0	1	.000	0	4	4	4.0	1	0	0	0	0	1	10	10.0
IDAHO STATE	11/17/09		17	2	6	.333	1	4	.250	1	2	.500	0	2	2	3.0	0	0	2	3	0	0	6	8.0
at Hawai`i	11/20/09		14	2	3	.667	2	2	1.000	0	0	.000	0	0	0	2.0	0	0	0	0	0	0	6	7.3
SOUTHERN	11/24/09		11	2	2	1.000	2	2	1.000	0	0	.000	0	1	1	1.8	1	0	2	1	0	0	6	7.0
WEBER STATE	11/27/09		19	2	2	1.000	0	0	.000	1	1	1.000	0	0	0	1.4	1	0	1	3	0	1	5	6.6
at Utah State	12/02/09		11	0	0	.000	0	0	.000	0	0	.000	0	0	0	1.2	2	0	0	0	0	0	0	5.5
vs San Francisco	12/05/09		5	0	0	.000	0	0	.000	0	0	.000	0	0	0	1.0	0	0	0	0	0	0	0	4.7
Totals		0	99	12	17	.706	7	10	.700	2	4	.500	0	7	7	1.0	5	0	5	7	0	2	33	4.7

CAREER HIGHS:

POINTS: 15 vs. Jackson St. (2008) FG MADE: 6 vs. Jackson St. (2008) FG ATT: 9 vs. Jackson St. (2008) FG%: 1.000 (4-4) vs. Bradley (2009) 3FG MADE: 2, three times, last vs. Southern [2009] 3FG ATT: 3 vs. JSU, AFA (2008) 3FG%: 1.000 (2-2) vs. Bradley (2009), vs. Southern [2009] FT MADE: 3 vs. Pepperdine (2008) FT ATT: 4 vs. Pepperdine (2008) FT %: .750 vs. Pepperdine (2008) REB: 4, 3 times, last vs. Bradley (2009) ASSISTS: 3 six times, last at TCU (2008) BLOCKS: 1 vs. Pep., at Utah (2008) STEALS: 2 vs. Jackson St., at TCU (2008) MINUTES: 22 vs. Bradley (2009)

SEASON-HIGH POINTS (09-10):

First Half: 6 at Hawaii Second Half: 5 vs. Bradley, Weber St. Game: 10 vs. Bradley Percentage Minimums -4 FG, 2 3FG, 3 FT Made

LOYD. JR. YEAR-BY-YEAR BYU STATS

YEAR	GP	GS	MIN	AVG	FG	FGA	PCT	3FG	FGA	PCT	FT	FTA	PCT	OFF	DEF	TOT	AVG	PF	FO	A	AVG	TO	BLK	STL	PTS	AVG
2007-08	32	0	282	8.8	23	53	.434	8	21	.381	10	15	.667	5	23	28	0.9	17	0	37	1.2	33	2	9	64	2.0
Total	32	0	282	8.8	23	53	.434	8	21	.381	10	15	.667	5	23	28	0.9	17	0	37	1.2	33	2	9	64	2.0



Logan Magnusson 6-6 • 210 • junior • forward Heber City, Utah / Salt Lake CC

LAST OUTING: Played 3 minutes against San Francisco, recording 1 rebound and 1 assist

SUMMARY: Logan Magnusson, known for his versatility and toughness, comes to BYU after achieving great success at Wasatch High School, Dixie State and Salt Lake Community College. At Wasatch he won two state titles and was twice named first-team all-state. At Dixie State his freshman year he helped lead the Rebels to the Region 18 championship game. Last season he did it all for SLCC, averaging 8.3 points, 5.6 rebounds and 3.5 assists while helping lead the Bruins to the NJCAA Dixision I National Title.

TRACKING MAGNUSSON IN 2009-10: Played 3 minutes against San Francisco, recording 1 rebound and 1 assist ... had 1 rebound in 1 minute at Utah State ... played 1 minute against Weber State ... hit a three and had a carer-high 5 boards and one assist against Southern ... saw 2 minutes of playing time at Hawaii ... scored 2 points — his first points as a Cougar — and had 3 boards against Idaho State ... against Bradley, collected 2 rebounds and 1 assist in just 2 minutes of play.

BEFORE BYU: SALT LAKE COMMUNITY COLLEGE: Started for Norm Parrish at SLCC in 2008-09 ... helped lead the Bruins to the 2009 NJCAA Division I National Title, the first in program history, and a 31-6 overall record ... SLCC defeated 4 top 10 opponents in the NJCAA National Tournament ... started in 31 of 34 games ... averaged 8.3 points, 5.6 rebounds and a team-best 3.5 assists ... shot .530 from the field, .464 from downtown and .794 from the free throw line ... named honorable mention all-region. DIXIE STATE COLLEGE: Averaged 8.8 points, 6.5 rebounds and 2.8 assists at Dixie State College while playing for Jon Judkins ... helped the Rebels to a 21-12 record and a trip to the Region 18 championship

game. WASATCH HIGH SCHOOL: Played for his father, Lonnie Magnusson ... named first team all-state by the Deseret News as a senior while averaging 15 points, 8 rebounds and 4 assists ... as a junior earned first team all-state honors from the Deseret News while averaging 11.2 points and 6.4 rebounds ... named honorable mention all-state by the Deseret News as a sophomore ... helped lead Wasatch High School to back-to-back state titles in 2003 and 2004 ... also played for Chris Jones for the Utah Heat and for Todd Phillips for the Utah Pump-N-Run club teams.

PERSONAL: Parents are Lonnie and Lori Magnusson ... has two brothers and one sister ... older brothers Lance and Luke played basketball at Snow College ... served a mission for The Church of Jesus Christ of Latter-day Saints in Vancouver, British Columbia.

Logan Magnusson -	- 2009-	10	Gai	me-	by	-Gan	ne																	
				TO	TAL		3	-PTS					REBO	DUNDS	3									
Opponent	Date	GS	Min	FG F	-GA	Pct	3FG	FGA	Pct	FT	FTA	Pct	Off	Def	Tot	Avg	PF	FO	Α	TO	Blk	Stl	Pts	Avg
BRADLEY	11/13/09		2	0	1	.000	0	0	.000	0	0	.000	1	1	2	2.0	0	0	1	0	0	0	0	0.0
IDAHO STATE	11/17/09		6	1	2	.500	0	0	.000	0	0	.000	0	3	3	2.5	0	0	0	0	0	0	2	1.0
at Hawai`i	11/20/09		2	0	0	.000	0	0	.000	0	0	.000	0	0	0	1.7	0	0	0	0	0	0	0	0.7
SOUTHERN	11/24/09		11	1	2	.500	1	2	.500	0	0	.000	2	3	5	2.5	0	0	1	1	0	0	3	1.3
WEBER STATE	11/27/09		1	0	0	.000	0	0	.000	0	0	.000	0	0	0	2.0	0	0	0	0	0	0	0	1.0
at Utah State	12/02/09		1	0	0	.000	0	0	.000	0	0	.000	0	1	1	1.8	0	0	0	0	0	0	0	0.8
vs San Francisco	12/05/09		3	0	1	.000	0	0	.000	0	0	.000	0	1	1	1.7	1	0	1	0	0	0	0	0.7
Totals		0	26	2	6	.333	1	2	.500	0	0	.000	3	9	12	1.7	1	0	3	1	0	0	5	0.7

CAREER HIGHS

POINTS: - 3 vs. Southern [2009] FG MADE: - 1 vs. Idaho St [2009], vs. Southern [2009]

FG ATT: - 2 vs. Idaho St (2009), vs. Southern [2009]

FG %: -FT MADE: -

FT MADE: -FT ATT: -FT %: -

REB: - 5 vs. Southern

ASSISTS: - 1, three times [2009]

STEALS: -

BLOCKS: -

MINUTES: – 11 vs. Southern (2009)

SEASON-HIGH POINTS (09-10):

First Half: -

Second Half: - 3 vs. Southern Game: - 3 vs. Southern



Brock Zylstra 6-6 • 210 • freshman • guard/forward La Verne. Calif. / Bonita HS

LAST OUTING: Played 2 minutes against San Francisco

SUMMARY: Brock Zylstra is part of a competitive group of young wing players on the Cougar roster. The freshman has good size and is a proven all-around player out of Bonita High School in La Verne, Calif., where he averaged 22 points, 12 rebounds three steals and one block as a senior while earning his second Miramonte League MVP award.

TRACKING ZYLSTRA IN 2009-10: Played 2 minutes against San Francisco ... played 1 minute against Utah State ... played 1 minute against Weber State ... scored one field goal on a fast break layup and added 1 rebound against Southern ... scored his first points as a Cougar on a field goal against Hawaii ... played 2 minutes against Idaho State.

BEFORE BYU: BONITA HIGH SCHOOL: Averaged 22 points, 12 rebounds, three steals and one block per game as a senior at Bonita HS ... named first-team All-CIF as both a junior and a senior ... selected as the Most Valuable Player of the Miramonte League for the second year in a row and the league Player of the Year by the San Gabriel Valley Tribune in addition to being named first-team All-League by the Inland Valley Daily Bulletin as a senior ... also named the team MVP and school Athlete of the Year after breaking ... also earned first-team All-San Gabriel Valley (Tribune) and second-team All-Inland Valley (Daily Bulletin) recognition ... multiple tournament MVP and all-tournament citations ... coached by Greg Eckler ... also named alleague twice in off ... active in choir. Boy's Athletic Association and Letterman's Club ... named to the Principal's Honor Roll all four years

... received the Order of Merit for students above a 4.0 GPA and the President's Award for Educational Excellence ... Exemplary and Life member of the California Scholastic Federation.

PERSONAL: Parents are Dave and Maxine Zylstra ... served a mission for The Church of Jesus Christ of Latter-day Saints in New Zealand ... dad played football and basketball in college ... began playing basketball at the age of five ... enjoys golf ... sports hero is Tiger Woods because no athlete in recent memory has dominated a sport like he has ... recruited by Yale, Harvard, UC Davis, UC Irvine, UC Santa Barbara and Dartmouth ... pre-business management major.

Brock Zylstra -	- 2009-10 Ga	m	e-by	v-Ga	am	1e																		
_				то	TAL		3	PTS					REBO	DUNDS	3									
Opponent	Date	GS	Min	FG F	-GΑ	Pct	3FG	FGA	Pct	FT	FTA	Pct	Off	Def	Tot	Avg	PF F	-0	Α	TO	Blk	Stl	Pts	Avg
BRADLEY	Did Not Play																							
IDAHO STATE	11/17/09		2	0	0	.000	0	0	.000	0	0	.000	0	0	0	0.0	1	0	0	0	0	0	0	0.0
at Hawai`i	11/20/09		1	1	1	1.000	0	0	.000	0	0	.000	0	0	0	0.0	0	0	0	0	0	0	2	1.0
SOUTHERN	11/24/09		5	1	3	.333	0	1	.000	0	0	.000	0	1	1	0.3	0	0	0	0	0	0	2	1.3
WEBER STATE	11/27/09		1	0	0	.000	0	0	.000	0	0	.000	0	0	0	0.3	0	0	0	0	0	0	0	1.0
at Utah State	12/02/09		1	0	0	.000	0	0	.000	0	0	.000	0	0	0	0.2	0	0	0	0	0	0	0	0.8
vs San Francisco	12/05/09		2	0	0	.000	0	0	.000	0	0	.000	0	0	0	0.2	0	0	0	0	0	0	0	0.7
Totals		0	12	2	4	.500	0	1	.000	0	0	.000	0	1	1	0.2	1	0	0	0	0	0	4	0.7

CAREER HIGHS

POINTS: - 2 at Hawaii [2009], vs. Southern [2009]

FG MADE: - 1 at Hawaii [2009], vs. Southern [2009]

FG ATT: - 3 vs. Southern [2009]

FT MADE: -

FT %: -

REB: - 1 vs. Southern [2009]

ASSISTS: -STEALS: -

BLOCKS: -

MINUTES: - 5 vs. Southern [2009]

SEASON-HIGH POINTS (09-10):

First Half: -

Second Half: -2 at Hawaii, vs. Southern Game: -2 at Hawaii, vs. Southern



JAMES ANDERSON
6-10 • 230 • sophomore • forward/center
Page, Ariz.

LAST OUTING: Against San Francisco, grabbed 1 rebound in 4 minutes of action

SUMMARY: A 6-foot-10 forward/center from Page, Ariz., Anderson is known for his athleticism, hard work and ability to run the floor. The McDonald's High School All-America nominee redshirted in 2007-08 after returning from a two-year mission for The Church of Jesus Christ of Latter-day Saints to Guatemala City. In 2008-09 he developed into a consistent post player off the bench, averaging 2.5 points and 1.6 rebounds. Anderson developed as a shot blocker, turning back 15 shots and blocking more than one shot in five games.

TRACKING ANDERSON IN 2009-10: Against San Francisco, grabbed 1 rebound in 4 minutes of action ... played 2 minutes at Utah State ... had 1 rebound in 2 minutes of action against Weber State ... against Southern, scored 4 points, had 2 blocks, 1 rebound and a career-high 2 steals ... nabbed 4 rebounds in 10 minutes at Hawaii ... scored 3 points and had 2 rebounds against Idaho State ... saw 2 minutes of action against Bradley.

BEFOR BYU: PAGE HIGH SCHOOL: McDonald's All-America nominee ... named first-team all-state as a senior after leading his team to a 25-4 overall record and the Grand Canyon Region Championship for the fourth straight year ... also named the Grand Canyon Region Player of the Year and the Navajo Times Four Corners All-Area Player of the Year ... averaged 17 points, nine rebounds and six blocks per game ... set a state record with 14 blocks in a game ... Elite Eight in the state tournament ... averaged 14 points, eight rebounds and five blocks as a junior while pacing his team to a 26-3 overall record, Grand Canyon Region Championship and Elite Eight state tournament appearance ... named first-team all-state, Grand Canyon All-Region First Team and Navajo Times Four Corners All-Area First Team ... father Aaron Anderson was also his high school coach ... graduated in

the top 10 in his class with a 3.8 GPA.

PERSONAL: Parents are Aaron and Julie Anderson ... has three sisters ... wife's name is Stephanie ... served a two-year mission for The Church of Jesus Christ of Latter-day Saints in the Guatemala City North Mission from May 2005 to May 2007 ... favorite food is lasagna ... enjoys March Madness, boating and playing the guitar ... sports hero is Michael Jordan ... also recruited by Oregon State and Wyoming.

James Anderson	– 2009-1 0) G	am	e-by	y- (Game)																	
				TO				-PTS					REB	DUNDS	3									
Opponent	Date	GS	Min	FG F	GΑ	Pct	3FG	FGA	Pct	FT	FTA	Pct	Off	Def	Tot	Avg	PF F	О	Α	TO	Blk	Stl	Pts	Avg
BRADLEY	11/13/09		2	0	0	.000	0	0	.000	0	0	.000	0	0	0	0.0	2	0	0	0	0	0	0	0.0
IDAHO STATE	11/17/09		4	1	1	1.000	0	0	.000	1	2	.500	1	1	2	1.0	0	0	0	0	0	0	3	1.5
at Hawai`i	11/20/09		10	0	1	.000	0	0	.000	0	0	.000	3	1	4	2.0	2	0	0	0	0	0	0	1.0
SOUTHERN	11/24/09		6	2	3	.667	0	0	.000	0	0	.000	1	0	1	1.8	2	0	0	1	0	2	4	1.8
WEBER STATE	11/27/09		2	0	0	.000	0	0	.000	0	0	.000	0	1	1	1.6	0	0	0	0	0	0	0	1.4
at Utah State	12-02-09		2	0	0	.000	0	0	.000	0	0	.000	0	0	0	1.3	1	0	0	0	0	0	0	1.2
vs San Francisco	12/05/09		4	0	2	.000	0	0	.000	0	0	.000	0	1	1	1.3	1	0	0	0	0	0	0	1.0
Totals		0	30	3	7	.429	0	0	.000	1	2	.500	5	4	9	1.3	8	0	0	1	0	2	7	1.0

CARFER HIGHS:

POINTS: 16 vs CSU (2009)
FG MADE: 8 vs CSU (2009)
FG ATT: 11 vs CSU (2009)
FG %: .727 (8-11) vs CSU (2009)
3FG MADE: 3FG ATT: 3FG %: FT MADE: 2 vs Boise State
(2008)
FT ATT: 5 vs Boise State
(2008)
FT %: .400 (2-5) vs Boise State
(2008)
REB: 7 vs Boise State (2008)

CSU (2009)
ASSISTS: 2 vs Boise State (2008)
BLOCKS: 5 vs Boise State (2008)
STEALS: 2 vs Boise State (2008),
Southern (2009)
MINUTES: 27 vs. Boise State
(2008)

SEASON-HIGH POINTS (09-10):

First Half: Second Half: 4 vs. Southern Game: 4 vs. Southern

ANDERSON	VFAR.	.RV.VFAR	RVII	2TAT2
ANUENJUN	I EAN	-DI-ICAN	DIU	OIMIO

YEAR		GP	GS	MIN	AVG	FG	FGA	PCT	3FG	FGA	PCT	FT	FTA	PCT	OFF	DEF	TOT	AVG	PF	FO	A	AVG	TO	BLK	STL	PTS	AVG
2008-0	09	27	0	204	7.6	31	55	.564	0	0	.000	6	18	.333	18	25	43	1.6	51	1	5	0.2	6	15	6	68	2.5
Total		27	0	204	7.6	31	55	.564	0	0	.000	6	18	.333	18	25	43	1.6	51	1	5	0.2	6	15	6	68	2.5



Tyler Haws 6-5 • 200 • freshman • guard Alpine, Utah / Lone Peak HS

LAST OUTING: Shot 5-of-8 to tie his career high of 12 points against San Francisco

SUMMARY: One of the most successful high school basketball players in the state of Utah, Tyler Haws is a versatile and high-energy wing player. Known for his shooting ability, Haws is only the second player in state history to be named Mr. Basketball twice. He led Lone Peak High School to two state titles and a runnerup finish and concluded his career at Lone Peak as the all-time leading scorer with 1,772 points.

TRACK HAWS IN 2009-10: Shot 5-of-8 to tie his career high of 12 points against San Francisco ... had totals of 8 points, 3 rebounds, and 1 steal at Utah State ... against Weber State, had 5 points, 3 rebounds, 2 steals, and 1 assist ... added 5 points, 4 rebounds and a steal in a win over Southern ... upped his scoring total for the third straight game, scoring 12 points with 1 assist and 1 steal as a starter against Hawaii ... against Idaho State hit 4-of-7 from the field for 9 points to go with 5 rebounds and career highs of 6 assists, 2 blocks and 1 steal ... in inaugural collegiate contest, took in a team-high 7 rebounds against Bradley, adding 4 points and 2 assists in 19 minutes

BEFORE BYU: LONE PEAK HIGH SCHOOL: Played for Quincy Lewis at Lone Peak High School where he was the all-time leading scorer (1,772 points) ... named Deseret News Mr. Basketball as a junior and senior, only the second in the history of the state to earn the honor in back-to-back years ... named 5A state MVP as a junior and senior by the Salt Lake Tribune and as a sophomore by the Deseret News ... led Lone Peak to state titles as a sophomore and junior and a second-place finish as a senior ... named Daily Herald All-Valley Player of the Year as junior and a senior ... named Gatorade Utah Boys Basketball Player of the Year as a junior and senior ... averaged 23.4 points, 8.3 rebounds and 2.7 assists as a senior (22-3)

record), 20.6 points, 4.6 rebounds and 3.1 assists as a junior (23-2 record) and 18.8 points as a sophomore (24-1 record)... participated in the NBA Top 100 camp in Charlottesville, Va., and the Reebok All-America camp in Philadelphia in summer of 2008 ... named to Long Beach Press-Telegram Best in the West Second Team ... played in Academic All-American Classic ... played for Dave Hammer for Salt Lake Metro club team.

PERSONAL: Father Marty Haws played point guard for BYU from 1986-90 ... also recruited by Stanford, Wake Forest, Utah, Cal-Berkeley, Davidson, Harvard, Yale, and Penn.

Tyler Haws – 20	009-10 G am	e-l	by-(Gan	ne																			
_				TC	TAL		3	PTS					REBO	DUNDS	3									
Opponent	Date	GS	Min	FG	FGA	Pct	3FG	FGA	Pct	FT	FTA	Pct	Off	Def	Tot	Avg	PF	FO	Α	TO	Blk	Stl	Pts	Avg
BRADLEY	11/13/09		19	0	2	.000	0	0	.000	4	6	.667	2	5	7	7.0	3	0	2	0	0	0	4	4.0
IDAHO STATE	11/17/09		24	4	7	.571	0	3	.000	1	1	1.000	0	5	5	6.0	4	0	6	0	2	1	9	6.5
at Hawai`i	11/20/09	*	25	4	9	.444	0	2	.000	4	4	1.000	0	0	0	4.0	3	0	1	1	0	1	12	8.3
SOUTHERN	11/24/09	*	23	2	7	.286	0	1	.000	1	1	1.000	1	3	4	4.0	0	0	0	0	0	1	5	7.5
WEBER STATE	11/27/09	*	23	1	5	.200	0	0	.000	3	4	.750	2	1	3	3.8	0	0	1	2	0	2	5	7.0
at Utah State	12/02/09	*	26	4	7	.571	0	1	.000	0	1	.000	2	1	3	3.7	2	0	0	1	0	1	8	7.2
vs San Francisco	12/05/09	*	26	5	8	.625	0	3	.000	2	2	1.000	0	0	0	3.1	2	0	0	1	0	0	12	7.9
Totals		5	166	20	45	.444	0	10	.000	15	19	.789	7	15	22	3.1	14	0	10	5	2	6	55	7.9

CAREER HIGHS

POINTS: 12 at Hawaii (2009), vs. San Francisco (2009) FG MADE: 5 vs. San Fran [2009] FG ATT: 9 at Hawaii (2009) FG %: .625 [5-8] vs. San Francisco [2009] FT MADE: 4 vs. Bradley, at Hawaii (2009) FT ATT: 6 vs. Bradley (2009) FT %: 1,000 (4-4) at Hawaii (2009) REB: 9 vs. Idaho St (2009) ASSISTS: 6 vs. Idaho St (2009) STEALS: 2 vs. Weber St [2009] BLOCKS: 2 vs. Idaho St [2009] MINUTES: 25 at Hawaii (2009)

SEASON-HIGH POINTS (09-10):

First Half: 7 vs. Idaho St Second Half: 8 at Hawaii Game: 12 at Hawaii



JONATHAN TAVERNARI 6-6 • 215 • senior • forward Sao Bernardo, Brazil

LAST OUTING: Broke the school record for most three-pointers in a career, making his 214th midway through the second half, finishing with 10 points and nabbing 2 boards against San Francisco

SUMMARY: The 2007 Mountain West Conference Freshman of the Year, Jonathan Tavernari followed a standout season in his first year with the Cougars with a record-setting sophomore campaign. He earned All-MWC Third Team honors and set the BYU single-season and sophomore MWC three-point record with 88 triples. Tavernari repeated as a third-team selection in 2009 and posted averages of 15.7 points and 7.2 rebounds per game. The 6-foot-6 forward was the lone non-professional to earn a spot on the 2008 Brazilian Senior National Team, playing in the Olympic Qualifying Tournament in Athens. He is participating with the team in the summer of 2009 and trying to help Brazil earn a spot in the 2010 World Championships in Turkey. He is a skilled perimeter player with great physical presence who has deep range and an excellent shooting touch. He led the state of Nevada in scoring as a senior at Bishop Gorman High School at 23.1 points per game.

TRACKING TAVERNARI IN 2009-10: Broke the school record for most three-pointers in a career, making his 214th midway through the second half, finishing with 10 points and nabbing 2 boards against San Francisco ... had a team-high 8 rebounds, adding 4 points, 1 assist and 1 steal at Utah State ... scored 14 points, grabbed 7 rebounds, and added 2 steals and 1 assist in 32 minutes versus Weber State ... broke the school record for three-pointers attempted in a career, shooting 7 treys on the way to 14 points, 4 rebounds, 2 steals, 1 block and 1 assist ... netted 17 points on 7-of-14 shooting, adding 5 boards, 2 steals and an assist at Hawaii ... totaled 4 points, 6 rebounds, 2 assists and 1 steal against Idaho State ... had 13 points, 4 rebounds and 1 steal against Bradlev.

BEFORE BYU: BISHOP GORMAN HIGH SCHOOL: Averaged 23.1 points per game, leading the state of Nevada, and 10.2 rebounds per game as a senior at Bishop Gorman High School ... joined the team in mid-December after being forced to sit out the first five games due to eligibility concerns ... led his team to the Sunset Southwest Division (11-1 record) and Sunset Las Vegas Zone titles while advancing to the semifinals of the Nevada State Tournament with a 28-5 overall record ... McDonald's High School All-America nominee ... named second-team all-state by the Las Vegas Review-Journal and the Reno-Gazette Journal ... also named a Review-Journal third-team All-Star ... named All-Tournament at both the Maldonado Tournament and the Energy Classic ... topped the 20-point mark 16 times during the season, including five games over 30 points and a career-high 42 points against Spring Valley ... scored 32 points in the Sunset Regional champoship game while hitting nine free throws in the final 1:19 to seal the victory ... coached by Grant Rice ... played at Timpview High School his junior year before transferring to Bishop Gorman ... named second-team Region 6 by the coaches and second-team All-Valley by the Deseret Morning News while at Timpview ... averaged almost 13 ppg ... earned High Honor Roll in both semesters of his senior year

PERSONAL: Parents are Roberto and Thelma Tavernari ... got started playing basketball with his Mom, who is a basketball coach in Brazil ... enjoys cooking, playing with his Sidekick and text messaging friends ... also recruited by Pittsburgh, Virginia Tech, Washington State, Washington, Oregon State and Mississippi State ... leisure services manage-

ment major.

TAVERNARI'S CAREER HONORS

2009 MWC Third Team 2009 Team Captain 2008 MWC Third Team 2007 MWC Freshman of the Year

Jonathan Ta	vernari – 200	D9-10 (Game-by-	·Game

				10	JIAL			P15					HEDU	JUIND	•									
Opponent	Date	GS	Min	FG	FGA	Pct	3FG	FGA	Pct	FT	FTA	Pct	Off	Def	Tot	Avg	PF	FO	Α	TO	Blk	Stl	Pts	Avg
BRADLEY	11/13/09	*	33	5	18	.278	3	8	.375	0	0	.000	0	4	4	4.0	3	0	0	4	0	1	13	13.0
IDAHO STATE	11/17/09	*	21	2	12	.167	0	6	.000	0	0	.000	2	4	6	5.0	2	0	2	0	0	1	4	8.5
at Hawai`i	11/20/09	*	29	7	14	.500	3	7	.429	0	0	.000	0	5	5	5.0	2	0	1	0	0	2	17	11.3
SOUTHERN	11/24/09	*	15	6	12	.500	2	7	.286	0	0	.000	2	2	4	4.8	0	0	1	0	1	2	14	12.0
WEBER STATE	11/27/09	*	32	5	10	.500	1	2	.500	3	4	.750	0	7	7	5.2	4	0	1	1	0	2	14	12.4
vs San Francisco	12/05/09		25	4	9	.444	2	5	.400	0	0	.000	0	2	2	5.1	2	0	0	0	0	0	10	10.9
Totals		6	181	30	86	.349	12	40	.300	4	6	.667	5	31	36	5.1	13	0	6	6	1	9	76	10.9

CAREER HIGHS:

POINTS: 29 vs. Louisville (2008) FG MADE: 10 vs. Louisville (2008), vs. North Florida (2008), at ISU (2008), vs. ASU (2008) FG ATT: 22 vs. Louisville (2008), vs. UNLV (2009) FG%: .875 (7-8) vs. WOU (2007) 3FG MADE: 6 vs. UNC (2008), TCU (2007) 3FG ATT: 16 vs. UNC (2008) 3FG%: 1.000 (5-5) vs. CSU (2009) FT MADE: 7 vs. Utah State (2008) FT ATT: 8 vs. Utah State (2008), vs. Bradley (2009) FT %: 1.000 (6-6) at Wyoming (2007), vs. Portland (2008) REB: 13 vs. UNLV (2009) ASSISTS: 6 at Weber State (2008) STEALS: 5 vs. Wyoming (2008), vs. UNLV (2009) BLOCKS: 3 vs. Wyoming-MWC (2007) MINUTES: 39 at ISU (2008), vs.

SEASON-HIGH POINTS (09-10):

USU (2008), at Utah (2009)

First Half: 11 vs. Southern Second Half: 10 at Hawaii Game: 17 at Hawaii

TAVERNARI	YEAR-	-BY-	YEAR	BYU	STATS
WEED					

YEAK	G۲	GS	MIN	AVG	Hi	FGA	PUI	31ti	rga	PUI	H	FIA	PUI	Utt	Utt	IUI	AVG	Pł	HU	A	AVG	IU	RFK	SIL	PIS	AVG
2006-07	28	0	343	12.3	68	143	.476	29	78	.372	16	23	.696	24	56	80	2.9	33	1	17	0.6	17	8	18	181	6.5
2007-08	35	29	966	27.6	166	420	.395	88	234	.376	39	45	.867	34	150	184	5.3	70	1	53	0.8	59	16	48	459	13.1
2008-09	33	33	1042	31.6	195	451	.432	85	223	.381	42	55	.764	34	205	239	7.2	77	1	58	1.8	44	11	49	517	15.7
Total	96	62	2351	24.0	429	1014	.423	202	535	.378	97	123	.789	92	411	503	5.1	180	3	128	1.3	120	35	115	1157	11.8



JIMMER FREDETTE 6-2 • 190 • junior • guard Glens Falls. N.Y.

LAST OUTING: Posted 13 points, 6 assists, 3 rebounds and 2 steals against San Francisco

SUMMARY: A prolific scorer, guard Jimmer Fredette is a tough, hard-nosed competitor who was ranked by ESPN.com among the nation's top 75 high school shooting guards. Known for his shooting touch, Fredette set the league scoring record at Glens Falls High School (Glens Falls, N.Y.) with 2,404 career points. He was a significant contributor as a freshman, averaging 7.0 points off the bench. In 2008-09 he became BYU's first point guard to earn first-team all-conference honors since Marty Haws in 1990. Fredette averaged 16.2 points and 4.1 assists while contributing a team-best 50 steals. He also shot 48.0 percent from the field, 38.2 percent on threes and 84.7 percent from the free throw line. Fredette was inducted into the Capital District Basketball Hall of Fame in the summer of 2009.

TRACKING FREDETTE IN 2009-10: Posted 13 points, 6 assists, 3 rebounds and 2 steals against San Francisco ... scored 19 points, grabbed 7 rebounds and had 2 assists and 1 steal at Utah State ... shot 10-of-10 from the free throw line, scoring a team-high 23 points to go with 7 assists, 2 rebounds, 1 block and 1 steal ... had his second career double-double, scoring 12 points and a tying his career-high 10 assists, adding 4 steals and 3 rebounds with no turnovers ... scored 20-plus points for the third straight game, shooting 9-of-14 for 20 points and a team-high 8 assists with 2 steals and 1 block ... scored a game-high 22 points vs. Idaho State while shooting 7-of-13 from the field, 2-of-3 from downtown and 6-of-7 from the line while adding 3 boards, 2 assists and 3 steals ... had team-highs of 25 points and 4 assists, adding 5 rebounds in 37 minutes against Bradley ... set a new career-high at the free throw line in makes and attempts, shooting 12-of-14, including 12 straight makes.

BEFORE BYU: GLEN FALLS HIGH SCHOOL: Ranked among the nation's top 75 shooting guards by ESPN.com ... Section II and GFHS all-time leading scorer, ranking sixth on New York's all-time scoring list, with 2,404 points ... named first-team all-state by the New York State Sportswriters Association and the Times Union as a junior and senior ... honored as the 2007 Player of the Year by the channel 7 and 10 News while being named a Number 1 All-Star by channel 13 ... averaged 28.8 points per game while making 81 three-pointers and shooting .920 from the free-throw line as a senior ... season-high 46 points while scoring more than 30 points in 12 games ... led his team to a 25-2 record and the Class A State Championship game ... 2006 Times Union and Post-Star Chronicle Player of the Year ... averaged 29.3 ppg, making 76 three-pointers and shooting .830 from the free-throw line, while helping his team earn a 21-2 record as a junior ... season-high 43 points while scoring more than 30 points in 12 of 23 games ... led the Indians to the Section II Class A championship game, scoring 33 points, including nine in the final 1:36 to get his team to within one point before falling 54-51 ... averaged 30.1 ppg for a Glen Falls summer team that won the Stellar "Catch A Rising Star" Basketball Showcase in Allentown, Penn., in July, earning MVP honors ... NYSSVM fifth-team all-state as a sophomore ... also an all-state wide receiver as a junior ... named a Student-Athlete Scholar all four years.

PERSONAL: Has one brother and one sister ... enjoys computer games ... favorite actor is Denzel Washington ... sports hero is John Stockton ... attended BYU summer camps since junior high school ... also recruited by Utah, Syracuse, Wake Forest, Seton Hall, Marshall, Fordham, Siena, George Mason, West Virginia, Virginia Tech, Penn St. and N.C. State ... American studies major.

FREDETTE'S CAREER HONORS

2010 MWC Player of the Week 2009 CollegeHoops.net High-Major All-America Honorable Mention 2009 USBWA All-District VIII 2009 MWC First Team 2009 MWC All-Tournament 2009 MWC Player of the Week (two times)

POINTS: 28 vs. Wyoming (2009), at

Jimmer Fredette –	2009-10) G	am	e-b	y-G	ame)																	
				TO	TAL		3	3-PTS					REBO	DUNDS	3									
Opponent	Date	GS	Min	FG	FGA	Pct	3FG	FGA	Pct	FT	FTA	Pct	Off	Def	Tot	Avg	PF	FO	Α	TO	Blk	Stl	Pts	Avg
BRADLEY	11/13/09	*	37	6	14	.429	1	5	.200	12	14	.857	1	4	5	5.0	1	0	4	2	0	0	25	25.0
IDAHO STATE	11/17/09	*	30	7	13	.538	2	3	.667	6	7	.857	2	1	3	4.0	0	0	2	3	0	3	22	23.5
at Hawai`i	11/20/09	*	32	9	14	.643	0	2	.000	2	2	1.000	0	0	0	2.7	2	0	8	2	1	2	20	22.3
SOUTHERN	11/24/09	*	18	5	11	.455	2	2	1.000	0	0	.000	2	1	3	2.8	1	0	10	0	0	4	12	19.8
WEBER STATE	11/27/09	*	32	5	13	.385	3	5	.600	10	10	1.000	0	2	2	2.6	1	0	7	2	1	1	23	20.4
at Utah State	12/02/09	*	35	5	15	.333	3	6	.500	6	6	1.000	2	5	7	3.3	1	0	2	3	0	1	19	20.2
vs San Francisco	12/05/09	*	28	4	8	.500	1	2	.500	4	4	1.000	0	3	3	3.3	1	0	6	5	0	2	13	19.1
Totals		7	212	41	88	.466	12	25	.480	40	43	.930	7	16	23	3.3	7	0	39	17	2	13	134	19.1

CAREER HIGHS:

SDSU (2009) FG MADE: 11 vs. Wyoming (2009) FG ATT: 19 at SDSU (2009) FG%: .857 (6-7) vs. Hartford (2008), vs. Portland (2008) 3FG MADE: 4 vs. Hartford (2008), at Weber State (2008), vs. Wyoming (2009), at AFA (2009), vs. AFA-MWC (2009) 3FG ATT: 9 at Wake Forest (2008) 3FG%: .800 (4-5) vs. Hartford (2008), at AFA (2009) FT MADE: 12 vs. Bradley (2009) FT ATT: 14 vs. Bradley (2009) FT %: 1.000 (10-10) vs. Weber State (2009) REB: 8 at Wyoming (2009) ASSISTS: 10 at Utah (2009), vs. Southern [2009] BLOCKS: 1 (eight times) STEALS: 5 at SDSU (2009) MINUTES: 40 vs. Air Force (2009)

SEASON-HIGH POINTS (09-10):

First Half: 9 vs. Bradley, at USU Second Half: 17 vs. Weber State Game: 25 vs. Bradley Percentage Minimums – 4 FG, 2 3FG, 3 FT Made

FREDETTE	YEAR-B	Y-Y	EAR BY	U STA	TS
VEAD	OD.	00	MIN	AVC	EO

YEAR	GP	GS	MIN	AVG	FG	FGA	PCT	3FG	FGA	PCT	FT	FTA	PCT	OFF	DEF	TOT	AVG	PF	FO	A	AVG	TO	BLK	STL	PTS	AVG
2007-08	35	0	647	18.5	83	204	.407	43	128	.336	35	41	.854	8	29	37	1.1	44	0	61	1.7	41	3	27	244	7.0
2008-09	33	32	1090	33.0	184	383	.480	52	136	.382	116	137	.847	18	80	98	3.0	43	0	135	4.1	85	3	50	536	16.2
Total	68	32	1737	25.5	267	587	.455	95	264	.360	151	178	.848	26	109	135	2.0	87	0	96	2.9	126	6	П	780	11.5



NOAH HARTSOCK 6-8 • 215 • sophomore • forward Bartlesville, Okla.

LAST OUTING: Made his first career start against San Francisco, recording a career high 28 minutes to post 5 rebounds, 2 steals, 2 blocks, 2 assists and 2 points

SUMMARY: A highly skilled offensive player with strong post moves, Hartsock has a soft touch from midrange and a solid stroke behind the threepoint arc. He has excellent quickness and strength to complement his size. After suffering through an injury early in his freshman campaign, Hartsock stepped up his game late in the season and posted strong performances in the postseason. He finished the year averaging 2.4 points and 2.3 rebounds while shooting 58.1 percent from the field. Hartsock prepped at Bartlesville High School in Oklahoma where he averaged 27.6 points per game, third in the state, as a senior in 2005-06 and was an all-state selection.

TRACKING HARTSOCK IN 2009-10: Made his first career start against San Francisco, recording a career high 28 minutes to post 5 rebounds, 2 steals, 2 blocks, 2 assists and 2 points... at Utah State, had 4 points, 4 rebounds, 2 blocks and 1 assist... played 19 minutes to score 5 points, 3 rebounds, 1 block and 1 steal against Weber State... recorded 8 points, and 5 rebounds against Southern... at Hawaii, tied career-highs of 7 rebounds and 26 minutes of playing time, adding 5 points, 1 block and 1 steal ... posted 6 points, 5 rebounds, 2 assists, 2 blocks and 1 steal against Idaho State... had 4 points (2-of-2) and 2 rebounds in 15 minutes of play against Bradley.

BEFORE BYU: BARTLESVILLE HIGH SCHOOL: McDonalds High School All-America nominee ... averaged 27.6 points per game as a senior at Bartlesville High School and was the third-highest scorer in the state of Oklahoma and the highest in the 6A division ... led the Bruins in rebounds with 8.0 per game while recording 100 blocks in 27 outings ... named all-state by the Tulsa World ... recipient of the KTULTV Elite 8 Champions Award as the best boys basketball player in his area of the state ... Oklahoma Tipoff Magazine Fab 5 pick ... scored 32 points and pulled down 10 rebounds in BHS loss to Union in the Frontier Conference title game ... went 10-for-13 from the field and 11-of-12 from the free-throw line to score 31 points while playing ill in the area consolation playoffs, leading BHS to a 50-37 win over Memorial and a berth in the state championships ... scored 36 of the Bruins 49 points in a state quarterfinal loss to eventual-champion Putnam City ... selected to play on the Large East team in the Oklahoma Coaches Association All-State game ... averaged 19.9 points and 9.9 rebounds per game as a junior, helping the Bruins finish 25-3 and advance to the state championship game ... named the Frontier Conference Player of the Year and first-team all-state ... also went to the state championships as a sophomore, his first year with the varsity team ... received several tournament MVP awards for his play with the Oklahoma Adidas Pump and Run team.

PERSONAL: Parents are David and Leslie Hartsock ... served a mission for The Church of Jesus Christ of Latter-day Saints in Salt Lake City ... has four older brothers ... brother Nate played two seasons at Oklahoma Wesleyan University and brother Jeremiah played one season at the University of Missouri-Kansas City before leaving to serve a mission for The Church of Jesus Christ of Latter-day Saints ... two other older brothers both attended BYU ... sister-in-law Lindsy Hartsock was a middle blocker for the BYU womens volleyball team and was the MWC Player of the Year in 2006 ... also recruited by Utah State and Oklahoma State.

Noah Hartsock – 2	2009-10 G	ame-	by-Ga	me																
			TOTAL		3-F	PTS				REBO	DUNDS	3								
Opponent	Date	GS Min	FG FGA	Pct	3FG F	GA P	t FT	FTA	Pct	Off	Def	Tot	Avg	PF FC) 4	. TO	Blk	Stl	Pts	Avg
BRADLEY	11/13/09	15	2 2	1.000	0	0 .00	0 0	0	.000	2	0	2	2.0	3 0) (0	0	0	4	4.0
IDAHO STATE	11/17/09	21	2 3	.667	0	0 .00	0 2	2	1.000	2	3	5	3.5	0 0) 2	0	2	1	6	5.0
at Hawai`i	11/20/09	26	2 4	.500	0	0 .00	D 1	1	1.000	3	4	7	4.7	3 0) (1 2	1	1	5	5.0
SOUTHERN	11/24/09	14	3 5	.600	0	0 .00	0 2	2	1.000	2	3	5	4.8	1 0) (1	0	0	8	5.8
WEBER STATE	11/27/09	19	2 3	.667	1	1 1.00	0 0	0	.000	0	3	3	4.4	0 0) (0	1	1	5	5.6
at Utah State	12/02/09	22	2 3	.667	0	0 .00	0 0	0	.000	0	4	4	4.3	2 0) 1	0	2	0	4	5.3
vs San Francisco	12/05/09	* 28	1 2	.500	0	0 .00	0 0	0	.000	0	5	5	4.4	2 0) 2	. 0	2	2	2	4.9
Totals		1 145	14 22	.636	1	1 1.00	D 5	5	1.000	9	22	31	4.4	11 0) 5	3	9	5	34	4.9

CAREER HIGHS:

POINTS: 11 vs. Wyoming (2009) FG MADE: 4 vs. Wyoming (2009), vs. Texas A&M-NCAA (2009) FG ATT: 5, three times, last vs. Southern [2009] FG %: .800 (4-5) vs. Wyoming (2009), vs. Texas A&M-NCAA (2009) 3FG MADE: 1 vs. Weber St (2009) 3FG ATT: 1 vs. Weber St (2009) 3FG %: FT MADE: 3 vs. WO (2009), vs. Wyoming (2009) FT ATT: 5 vs. Wyoming (2009) FT %: .750 (3-4) vs. Western Oregon (2009) REB: 7 at SDSU (2009), at Hawaii [2009] ASSISTS: 2 (three times) BLOCKS: 3 vs. WO (2009)

SEASON-HIGH POINTS (09-10):

[2009]

STEALS: 2 at SDSU (2009), vs. San Francisco [2009] MINUTES: 28 vs. San Francisco

First Half: 6 vs. Southern Second Half: 5 vs. Weber State Game: 8 vs. Southern

HARTSOCK \	/EAR	- BY -1	/EAR I	BYU S1	TATS																					
YEAR	GP	GS	MIN	AVG	FG	FGA	PCT	3FG	FGA	PCT	FT	FTA	PCT	OFF	DEF	TOT	AVG	PF	FO	A	AVG	T0	BLK	STL	PTS	AVG
2008-09	27	0	304	11.3	25	43	.581	0	0	.000	16	27	.593	25	38	63	2.3	43	0	7	0.3	14	15	6	66	2.4
Total	27	0	304	11.3	25	43	.581	0	0	.000	16	27	.593	25	38	63	2.3	43	0	7	0.3	14	15	6	66	2.4



CHRIS MILES 6-11 • 235 • senior • forward/center Provo. Utah

LAST OUTING: Scored 5 points, adding 3 rebounds and a block against San Francisco

SUMMARY: A two-time 4A State MVP out of Timpview High School in Provo, Miles returned from a mission for The Church of Jesus Christ of Latterday Saints and averaged 8.6 minutes per game in 34 contests in 2007-08. As a junior in 2008-09 he started all 33 games and averaged 7.1 points and 4.0 rebounds per game while shooting 57.0 percent from the field. He averaged 2.7 points and 2.3 rebounds in 13.6 minutes per game as a freshman for BYU in 2004-05, using his quickness and versatility to make an impact in his first season with the Cougars. An excellent shot-blocker and defender who runs the floor well, he was ranked as high as the No. 2 post player in the West out of high school.

TRACKING MILES IN 2009-10: Scored 5 points, adding 3 rebounds and a block against San Francisco ... scored 11 points, had 5 rebounds, 1 block and 1 assist ... against Weber State, scored 5 points and had 3 rebounds ... shot 6-of-8 for 14 points against Southern, adding 5 rebounds and 1 assist ... played 3 minutes, recording 1 rebound at Hawaii ... had 4 points, 4 rebounds and 1 block vs. Idaho State ... started at center, scoring 2 points and picking up 3 rebounds and 2 assists in 17 minutes against Bradley.

BEFORE BYU: (Timpview HS): Two-time 4A State MVP ... averaged 14.9 points, 8.0 rebounds and 4.5 blocks for the Thunderbirds as a senior ... also two-time Deseret News 4A MVP ... finished his career at Timpview with nearly 300 blocks, second all-time in the Utah High School record book to former BYU and NBA center Shawn Bradley ... led Timpview to the Region 6 title – the toughest league in 4A – in 2004 ... Region 6 MVP came up big in the final two games to clinch the league title, scoring 27 points against cross-town rival Provo and tossing in 24 in the region-clinching win at

Payson ... as a junior, the local standout averaged 11 points, eight rebounds and five blocks for a balanced Thunderbird team that won the state title ... named the 4A State Tournament MVP.

PERSONAL Payers are Don Miles and Julie Babba one of six children, wife's name is Ashley, they have a daughter named Taini, invited to the NBA Players Camp during the summer of

PERSONAL: Parents are Don Miles and Julie Babb ... one of six children ... wife's name is Ashley ... they have a daughter named Taimi ... invited to the NBA Players Camp during the summer of 2003, where he was rated No. 47 among the nation's top high school players ... ranked as high as the No. 2 post player in the West ... also recruited by Gonzaga, Utah State, Utah, Kansas, Oregon State, Connecticut, UCLA, Vanderbilt, Wyoming and Texas Tech.

Chris Miles -	- 2009-10 Gan	16-	by-	Ga	me																			
			_		DTAL		3	-PTS					REBO	DUNDS	3									
Opponent	Date	GS	Min	FG	FGA	Pct	3FG	FGA	Pct	FT	FTA	Pct	Off	Def	Tot	Avg	PF	FO	Α	TO	Blk	Stl	Pts	Avg
BRADLEY	11/13/09	*	17	1	2	.500	0	0	.000	0	0	.000	1	2	3	3.0	1	0	2	0	0	0	2	2.0
IDAHO STATE	11/17/09	*	15	1	4	.250	0	0	.000	2	2	1.000	2	2	4	3.5	1	0	0	0	1	0	4	3.0
at Hawai`i	11/20/09	*	3	0	0	.000	0	0	.000	0	0	.000	0	1	1	2.7	2	0	0	0	0	0	0	2.0
SOUTHERN	11/24/09	*	17	6	8	.750	0	0	.000	2	2	1.000	2	3	5	3.3	0	0	1	1	0	0	14	5.0
WEBER STATE	11/27/09	*	14	2	3	.667	0	0	.000	1	2	.500	1	2	3	3.2	2	0	0	1	0	0	5	5.0
at Utah State	12/02/09	*	22	5	9	.556	0	0	.000	1	1	1.000	1	4	5	3.5	4	0	1	0	1	0	11	6.0
vs San Francisco	12/05/09	*	15	2	4	.500	0	0	.000	1	1	1.000	1	2	3	3.4	4	0	0	0	1	0	5	5.9
Totals		7	103	17	30	.567	0	0	.000	7	8	.875	8	16	24	3.4	14	0	4	2	3	0	41	5.9

CAREER HIGHS

POINTS: 24 vs. Cal Poly (2008) FG MADE: 12 vs. Cal Poly (2008) FG ATT: 17 vs. Cal Poly (2008) FG %: .857 (6-7) vs. Portland (2008) FT MADE: 4 vs. Santa Clara (2005), at Pepperdine (2008) FT ATT: 11 vs. LBSU (2008) FT %: 1.000 (4-4) vs. Jackson St. (2008), vs. Santa Clara (2005), at AFA (2009) REB: 8 vs. Utah (2009), at Wyoming (2009) ASSISTS: 4 at Wake Forest (2008), vs. Portland (2008) STEALS: 3 at Utah (2009) BLOCKS: 4 vs. Colorado State (2005)MINUTES: 37 at Utah (2009)

SEASON-HIGH POINTS (09-10):

First Half: 9 vs. Southern Second Half: 7 at Utah State Game: 14 vs. Southern

MILES YEAR	-BY-\	/EAR	BYU S	STATS																						
YEAR	GP	GS	MIN	AVG	FG	FGA	PCT	3FG	FGA	PCT	FT	FTA	PCT	OFF	DEF	TOT	AVG	PF	FO	A	AVG	T0	BLK	STL	PTS	AVG
2004-05	28	6	382	13.6	29	81	.358	0	0	.000	17	24	.708	28	36	64	2.3	54	0	19	0.7	20	30	5	75	2.7
2007-08	34	0	291	8.6	31	72	.431	0	0	.000	22	51	.431	20	32	52	1.5	58	1	20	0.6	24	13	9	84	2.5
2008-09	33	33	725	22.0	94	165	.570	0	0	.000	47	91	.516	50	82	132	4.0	90	2	42	1.3	46	26	23	235	7.1
Total	95	39	1398	14.7	154	318	.484	0	0	.000	86	166	.518	98	150	248	2.6	202	3	81	0.9	90	69	37	394	4.1

5 PLAYERS SCORED IN DOUBLE FIGURES

11/24/09 vs. Southern, 107-51 W, Emery-16, Miles-14, Tavernari-14, Fredette-12, Abouo-11

6 PLAYERS SCORED IN DOUBLE FIGURES 12/22/06 vs. W. Oregon, 102-40 W, Tavernari-17, Cummard-14, Balderson-13, Young-10, Burgess-10, Ivanovic-10

NO PLAYERS SCORED IN DOUBLE FIGURES

2/21/05 at Air Force, 39-70 L

ONE PLAYER RECORD A DOUBLE-DOUBLE

11/24/09 vs. Southern
Jimmer Fredette, 12 points, 10 assists

TWO PLAYERS RECORD A DOUBLE-DOUBLE

at Wyoming Trent Plaisted, 17 points, 10 rebounds Jonathan Tavernari, 10 points, 10 rebounds

TWO DOUBLE-DIGIT REBOUNDERS

at Wyoming Trent Plaisted-10. Jonathan Tavernari-10

SIX PLAYERS HAD 5 OR MORE REBOUNDS

vs. San Diego State, Jensen-7, Hall-6, Rose-6 Meads-6, Ainge-6, Miles-5

FIVE PLAYERS HAD 6 OR MORE REBOUNDS

12/12/07 vs. Lamar, Cummard-10, Ivanovic-9, Tavernari-8 Plaisted-7, Collinsworth-6

FOUR PLAYERS HAD 9 OR MORE REBOUNDS

12/30/06 vs. Seton Hall, Cummard-12, Plaisted-9 Young-9, Ainge-9

TWO PLAYERS FOULED OUT

1/27/09 at Utah Lee Cummard, Jackson Emery

THREE OR MORE PLAYERS FOULED OUT

vs. Wake Forest Chris Miles, Gavin MacGregor, Charles Abouo

A BYLL PLAYER RECEIVED A TECHNICAL FOLL

AN OPPONENT PLAYER RECEIVED A TECHNICAL FOUL

A BYU COACH RECEIVED A TECHNICAL FOUL

AN OPPONENT COACH RECEIVED A TECHNICAL FOUL

3/4/09 at Wyoming - Heath Schroyer

A PLAYER EJECTED FROM THE GAME

1/23/02 vs. Kansas State Travis Hansen (2 technical fouls)

A COACH EJECTED FROM THE GAME

11/30/05 vs. Lamar (at Delta Center) Lamar coach Billy Tubbs (2 tech. fouls)

AT LEAST TWO PLAYERS SCORED 20+ POINTS

/27/09 at Utah Lee Cummard-23, Jimmer Fredette-21

THREE PLAYERS SCORED 20+ POINTS

1/16/03 vs. UNLV, Rafael Araujo-22, Mark Bigelow-21, Travis Hansen-20

FOUR PLAYERS SCORED 20+ POINTS
1/13/79 vs. UNM, D. Ainge-27, Scott Runia-25, Devin Durrant-20, Alan Taylor-20

TWO PLAYERS SCORED 25+ POINTS

1/12/08 Colorado State Trent Plaisted-25, Jonathan Tavernari-25

A PLAYER SCORED 30+ POINTS /3/08 at Weber State, Lee Cummard 30 points

A PLAYER ATTEMPTED 20 OR MORE FIELD GOALS

1/3/09 20, Lee Cummard vs. No. 6 Wake Forest

A PLAYER WITH 5 OR MORE STEALS

A PLAYER HAD DOUBLE-DIGIT ASSISTS

11/24/09 vs. Southern, Jimmer Fredette (10)

A PLAYER MADE DOUBLE-DIGIT FREE THROWS 1/27/09 vs. Weber State, Jimmer Fredette (10-10)

A PLAYER 100% AT FT LINE (MIN. 8 ATTS) 11/27/09 vs. Weber State, Jimmer Fredette (10-10)

A PLAYER 100% FROM FLOOR (MIN. 5 ATTS)

/17/09 at New Mexico, Gavin MacGregor (5-5)

A PLAYER 100% ON TREYS (MIN. 3 ATTS)

2/11/09 vs. Colorado State - Jonathan Tavernari (5-5)

DID NOT MAKE A TREY

1/22/96 vs. CS Fullerton (0-9)

LAST TIME OPPONENT DID NOT MAKE A TREY

BYU HAD SIX OR FEWER TURNOVERS

2/28/09 vs. Utah. 5

BYU COMMITTED 25-PLUS TURNOVERS 12/15/07 vs. Pepperdine, 86-67 W (29)

BYU COMMITTED 11 OR LESS TEAM FOULS IN A GAME

BYU SCORED 90 POINTS

11/24/09 vs. Southern 107-51 W

BYU SCORED 100 POINTS

24/09 vs. Southern 107-51 W

BYU SCORED 110 POINTS

11/05 vs. MSU-Billings 110-70 W

BYU SCORED LESS THAN 50 POINTS IN A GAME 1/15/08 at UNLV 41-70 L

HELD OPPONENT TO LESS THAN 50 POINTS IN A GAME

RVII SCORED LESS THAN 40 POINTS IN A GAME

HELD OPPONENT TO LESS THAN 40 POINTS IN A GAME

10/07 at Long Beach State 74-34 W

2/14/09 at TCU, (.600), 27-45

OPPONENT SHOT 60% FG 12/22/05 at Utah State, (.600), 36-60

SHOT 70% FG IN A HALF

11/09 vs. Colorado State, (.724), 21-29

DID NOT MISS A 2-POINT ATTEMPT IN A HALF

2/23/04 vs. Air Force, 13-13 inside the arc, (14-17, .824

SHOT LESS THAN 30% FG

2/21/05 at Air Force, (.280), 14-50

SHOT 100% FT

12/5/09 vs. San Francisco (12-12)

SHOT 90% FT (at least 10 attempts)

vs. San Francisco, (1.000), 12-12

SHOT LESS THAN 50% FT 11/20/08 vs. North Florida, (.400), 4-10

SHOT 60% THREE-POINTERS

11/09 vs. Colorado State, (.625), 10-16

SHOT 70% THREE-POINTERS

1/26/08 vs. New Mexico, (.813), 13-16 OPPONENT SCORED LESS THAN 20 POINTS IN FIRST HALF

1/20/08 vs. North Florida, 12 (BYU led 35-12)

OPPONENT SCORED LESS THAN 20 POINTS IN SECOND HALF

2/5/09 vs. San Francisco, 19 (24-19, BYU won 69-43)

BYU SCORED LESS THAN 20 POINTS IN THE FIRST HALF 2/21/05 at Air Force, 13 (BYU trailed 13-37)

BYU SCORED LESS THAN 20 POINTS IN THE SECOND HALF

OPPONENT SCORED 50 OR MORE POINTS IN A HALF

2/21/09 at UNLV, 52 (second half)

BYU SCORED 50 OR MORE POINTS IN FIRST HALF

11/24/09 vs. Southern, 57 BYU SCORED 50 OR MORE POINTS IN SECOND HALF

BYU SCORED 60 OR MORE POINTS IN FIRST HALF

BYU SCORED 60 OR MORE POINTS IN SECOND HALF

WON BY 50 OR MORE POINTS (largest margin ever) 12/22/06 vs. W. Oregon (62) 102-40 W

WON BY 50 OR MORE POINTS (VS. DIV. I OPPONENT) 11/24/09 vs. Southern (56) 107-51 W

WON BY 40 OR MORE POINTS

24/09 vs. Southern (56) 107-51 W

WON BY 30 OR MORE POINTS 11/24/09 vs. Southern (56) 107-51 W

WON BY 25 OR MORE POINTS

5/09 vs. San Francisco (26) 69-43 W

LOST BY 35-plus POINTS 2/04 vs. North Carolina (36) 86-50 L

LOST BY 30-plus POINTS

2/21/05 at Air Force (31) 39-70 L

LOST BY 25-plus POINTS

1/15/08 at UNLV (29) 70-41 L

PLAYED OVERTIME GAME 1/27/09 at Utah, 88-94 L

WON IN SINGLE OVERTIME

/26/08 at New Mexico, 70-69 W

LOST IN OVERTIME

1/27/09 at Utah, 88-94 L

PLAYED A DOUBLE OT GAME 3/5/88 vs. UTEP 80-83 L 20T

PLAYED A TRIPLE OT GAME

2/28/98 at UTEP 76-75 W 30T

WON 15 STRAIGHT GAMES

WON 10 STRAIGHT GAMES

WAN A STRAIGHT CAMES LBSU, at Pepperdine, North Florida, Rice, Cal Poly, at Idaho State, at WSU, vs. USU, vs. Boise State

WON 8 STRAIGHT GAMES LBSU, at Pepperdine, North Florida, Rice, Cal Poly, at Idaho State, at Weber State, vs. Utah State

LOST 3 STRAIGHT GAMES 2004-05 (three times)
last time - @ New Mexico, @ Air Force, @ Utah

LOST 4 STRAIGHT GAMES 2004-05 @ New Mexico, @ Air Force, @ Utah, UNLV

2004-05 @ UNM, @ AFA, @ Utah, UNLV, vs. UNM (at MWC)

LOST 9 STRAIGHT

LOST 10 STRAIGHT GAMES

1996-97 (21) - school record

PLAYED AN NCAA TOURNAMENT GAME

WON AN NCAA TOURNAMENT GAME

3/18/93 vs. SMU 80-71 W Then lost to Kansas 76-90 in second round

WON TWO NCAA TOURNAMENT GAMES

1980-81 Princeton 60-51, UCLA 78-55, Notre Dame 51-50 Then lost to Virginia 60-74 L

WON THREE NCAA TOURNAMENT GAMES 1980-81 Princeton 60-51, UCLA 78-55, Notre Dame 51-50 Then lost to Virginia 60-74 L

WON FOUR NCAA TOURNAMENT GAMES

PLAYED IN THE NIT 3/15/06 at Houston 67-77 L

WON AN NIT GAME 3/14/02 vs. UC Irvine 78-55 W

WON TWO NIT GAMES
1999-00 Bowling Green 81-54, So. Illinois 82-57
Then lost to Notre Dame in quarterfinals

WON THREE NIT GAMES

1965-66 NIT CHAMPIONS 1950-51 NIT CHAMPIONS **WON CONFERENCE TOURNEY**

WON CONFERENCE REGULAR SEASON **WON CONFERENCE REGULAR SEASON OUTRIGHT**

DEFEATED A RANKED TEAM 11/23/07 vs. Louisville (6/6), 78-76

DEFEATED A RANKED TEAM AT HOME vs. UNLV (NR/25), 90-63

DEFEATED A RANKED TEAM ON THE ROAD

at Air Force (20/25), 62-58 WAS RANKED IN THE TOP-25 AP POLL

WAS RANKED IN THE TOP-25 COACHES POLL

FINISHED SEASON RANKED IN THE AP TOP-25 POLL

11/13 VISITOR	3/09 7:30 RS: Bradley	p.m. at f Braves	Mar 0-1	riott , O-C tot	MV	ter, i	3-ot	Uta	h		mi	ound	de.						
02 Du 24 W 54 Sir 01 Mi 05 Mi 21 Eg 23 Rd 32 Sir 34 Kn 41 Th	ayer unson, Dod /arren, And ngh, Sam cCain, Edd aniscalco, jolf, Will oberts, Chr mms-Edwa nezevic, Mil nompson, A	ren Sam is rds, D.	f f c g	fg 0 4 1 2 3 3 5 0 0 0	fga 4 13 2 6 10 5 7 2 0 1	fg 0 2 0 3 0 1 0 0	fga 2 5 0 3 5 0 2 0 0	ft 0 3 0 2 6 0 5 0 0 2	fta 2 3 0 4 6 0 8 2 0 2	of 0 2 2 3 0 0 1 0 0 0 2	de 1 4 0 1 2 3 4 2 0 3 2	tot 1 6 2 4 2 3 5 2 0 3 4	pf 2 3 3 4 3 2 0 0	tp 0 13 2 6 15 6 16 0 2	a 1 3 1 1 2 0 2 0 0	to 0 3 2 1 2 3 2 2 0 0	blk 0 0 0 0 1 1	s 0 0 1 1 0 2 1 0	min 25 35 17 24 34 12 26 14 0
Totals				18	50	6	17	18	27			32	22	60	12	15	3	5	200
TOTAL 3-Pt. FO F Throv	3% 1s	t Half: 6- t Half: 3- st Half: 11	83	7.5	%	2n	d Half d Hal d Hal	f. 3-9	33.	3%		Gar	ne: 3	6.0% 5.3% 6.7%	ó		ADB/ BOUI		;
04 EN 24 TA 54 MI 01 AE 32 FR 00 DA 02 MI 10 LO 12 M 15 AN 23 HA 34 HA	ayer VERY, Jack VERNARI, ILES, Chris 30UO, Cha REDETTE, J AVIES, Brai ORGAN, J F DYD, JR., N AGNUSSO NDERSON, AWS, Tyler ARTSOCK, EAM	Jonatha rles immer ndon R., Lamor lichael N, Logan James	g g nt	fg 1 5 1 2 6 1 0 4 0 0 0 2	fga 4 18 2 7 14 1 0 4 1 0 2 2	fg 1 3 0 0 1 0 0 2 0 0 0	fga 3 8 0 1 5 0 0 2 0 0 0	ft 2 0 0 0 12 1 0 0 0 4 0	ta 2 0 0 0 14 4 0 1 0 0 6 0 27	of 0 0 1 3 1 3 0 0 1 0 2 2 1 14	de 6 4 2 2 4 0 0 4 1 0 5 0 2 0	tot 6 4 3 5 5 3 0 4 2 0 7 2 3	pf 4 3 1 2 1 4 0 1 0 2 3 3	tp 5 13 2 4 25 3 0 10 0 0 4 4	a 2 0 2 0 4 0 0 0 1 0 2 0	to 1 4 0 2 2 2 0 0 0 0 0 0	blk 0 0 0 1 0 1 0 0 0 0 0 1 3	s 1 1 0 2 0 0 0 1 0 0 0 0 5	min 22 33 17 18 37 10 3 22 2 19 15
TOTAL 3-Pt. FO F Throv	3% 1s	t Half: 12 t Half: 5- t Half: 3-	14	2 37	7%	21	19 nd Ha nd Ha nd Ha	lf: 10 lf: 2-l)-23 5 40	43.5	5%	Gar	ne: 4 ne: 3	70 40.09 86.89 70.4	% %		ADE BOU	ALL	
TOTAL 3-Pt. FO F Throv Officials Technic	3% 1s	t Half: 5- t Half: 3- eill, David	14 56	2 37 35.3 60.0	7.5% 7% % elly S	21 21 21 — elf	nd Ha nd Ha nd Ha	lf: 10 lf: 2-l lf: 16	0-23 5 40 3-22	43.5 .0% 72.7	5% 7%	Ga	ne: 4 ne: 3	40.0° 36.8°	% %	DE RE	ADB	ALL	
TOTAL 3-Pt. FG F Throw Officials Technic Attenda Score t BRADL BYU CC Points i 2nd che Bench Last FG Largest	1s N N 1s N N N N N N N N N N N N N N N	t Half: 5- t Half: 3- eill, Davic RADLEY 76 S t-BRAD-N s-BRAD-N S-BRAD-N D-M 24, 2nd-01:4 D-M by 2	14 5 6 1 Ha BR/ 1s 25 32 // 16 // 18 // 15	2 37 35.: 35.: 35.: 30.0 4 5,BY 21. 8 8 1,BY 21. 8 1,BY 21.	2nd 35 38 716. 715. Scon 2nd-0	2: 2: 2: 2: 2: 2: 2: 2: 2: 2: 2: 2: 2: 2	nd Ha nd Ha nd Ha nd Ha YU CC Total 60 70 ts off t brea 3-1 tin y 13:	If: 10 If: 2-1 If: 16 DUGA turn k poi ne. L 2nd-1	0-23 5-40 6-22 ARS-F	43.5 .0% 72.7 None s-BRAI chan	AD-N Jaged	Gai Gai Gai Gai	me: 4 me: 5 me: 7	10.0° 36.8° 70.4°	% %	DE RE	ADB	ALL	
TOTAL 3-Pt. FG F Throv Officials Technical BRADUI Co.	3% 1s x % 1s s: Tom O'N cal fouls: B ance: 162: by Periods EY BRAVE DUGARS in the paint ance point points-BRA B-BRAD-M t lead-BRA	tk Half: 5- tk Half: 5- tk Half: 3- eill, Davice eill, Davice eill, Davice RADLEY 76 S t: BRAD-N s: BRAD-	14 Ha BRA 1si 25 32 A 16 NA 1 Si 14, E 15 NA 1 Si 14, E 1	2 37 35.: 35.: 60.0° L KAVES t. 21. BY 221. BY 221. BY 33 3 0 3 4 0 0 0 1 0	2nd 35 38 716. 715. Scor 2nd-0 35 38 715. Scor 2nd-0	2: 2: 2: 2: 2: 2: 2: 2: 2: 2: 2: 2: 2: 2	nd Ha nd Ha nd Ha nd Ha YU CC Total 60 70 ts off t brea 3-1 tin y 13:	If: 10 If: 2: If: 16 UUG/ turn k poi ne. L 2nd-l 1 1 5 6 3 0 1 0 0 0 0	0-23 5-40 6-22 ARS-F	43.5 .0% 72.5 None 8-BRAI 9. 9. 9. 1 2 0 0 0 0 0 0 0 0 0 0 0 0 0 0 0 0 0 0	AD-N Jaged	Gai Gai Gai Gai	me: 4 me: 3 me: 3 nme: 1 nme: 4 nme: 3 nme: 1 nme:	10.0° 36.8° 70.4°	% % % a 1 0 2 3 1 0 0 0 1 0	DE RE	BOU blk 0 0 0 1 0 0 0 0 0 0 0 0	s 1 0 2 2 0 0 1 1 0 0	min 30 25 37 33 24 16 9 12 8

	tot-fg	3-pt	rebounds		
## Player 21 MONROE, Demetrius f 33 BUSMA, Deividas c 01 MORGAN, Amorrow g 02 GILCHREST, Broderickg 20 CARSON, Donnie g 04 LITTLE, Rolando 05 LACEY, Mike 12 BALDWIN, Sherrod 23 KLPATRICK, Austin 24 TATUM, Chron TEAM Totals	fg fga fg 3 11 0 3 7 0 3 13 1 0 6 0 3 8 1 4 5 0 0 0 0 1 4 1 0 2 0 17 56 3	fga ft fta of 0 1 1 1 6 6 0 3 6 7 0 1 3 4 1 1 1 0 0 0 0 0 0 0 0 0 0 0 0 0 0 0 0	de tot pf tp 5 11 1 7 7 0 0 3 11 1 3 4 5 2 3 2 4 1 7 7 2 2 3 3 9 0 1 1 1 1 1 0 1 1 1 1 3 1 1 1 3 0 2 1 33 18 53	1 3 0 0 1 0 2 4 0 3 3 0 1 0 1 0 0 0 0 2 0 0 2 0 1 1 0	0 25 0 2 37 0 2 33 0 24 0 0 16 0 1 6 0 1 9 0 0 12
TOTAL FG% 1st Half: 8-3 3-Pt. FG% 1st Half: 3-4 F Throw % 1st Half: 5-5	1 75.0%	2nd Half: 9-26 3 2nd Half: 0-5 0.0 2nd Half: 11-17		33.3% F	DEADBALL REBOUNDS
HOME TEAM: BYU COUGARS					
## Player 71 ABOUC, Charles 72 TAVERNARI, Jonathanf 74 MILES, Orns 75 MILES, Orns 76 MERY, Jackson 77 MERCHIT, Jammer 79 DAVIES, FROM 70 DAVIES, FROM 70 LOYD, JR, Lamont 71 LOYD, JR, Mchael 71 AMGNUSSON, Logan 72 YLSTRA Brook 73 HAVIS, Type 74 HARTSOCK, Noah 75 AMDERSON, James 75 HAVIS, Type 75 HAVIS, Type 76 HARTSOCK, Noah 76 MERCHIT, James 77 MERCHIT, James 77 MERCHIT, James 77 MERCHIT, James 78 HAVIS, Type 78 HAVIS,	tot-fg fg fga fg 2 12 0 1 4 0 6 9 5 7 13 2 0 1 0 1 2 0 2 6 1 1 2 0 0 0 0 1 1 0 4 7 0 2 3 0	3-pt fgs ft fts 0 ft 2 2 6 0 2 2 2 8 2 2 3 3 6 7 2 1 0 0 0 0 0 4 1 2 0 0 0 0 0 0 0 0 0 0 0 0 0 0 0 0 0 0	rebounds de tot. pf tp de tot. pf tp 4 6 1 8 4 6 2 4 2 2 4 7 4 1 3 0 22 3 4 2 2 0 6 3 3 0 2 2 2 2 0 6 3 3 0 2 0 0 0 0 0 0 0 0 0 0 0 0 0 0 0 0	a to b 1 1 1 1 2 0 0 1 3 2 0 2 3 0 1 0 1 0 0 0 0 0 0 0 0 0 0 0 0 0 2 0 0 2 0 0 2 0 0 2 0 0 2 0 0 2 0 0 2 0 0 3 0 0 3 0 0 4 0 0 5 0 0 6 0 0 7 0 0 7 0 0 7 0 0 8 0 0	0 1 21 0 15 0 3 26 0 3 30 0 14 0 0 10 0 0 17 0 0 6 0 0 4 2 1 24
Totals	11 27.3%	24 19 22 15 2nd Half: 17-34 2nd Half: 5-13 3 2nd Half: 5-7 71	B.5% Game: 3	16.9% E	DEADBALL REBOUNDS
Officials: Rueben Ramos, Mike Technical fouls: Idaho State-N					

Attendance: 8637

 Score by Periods
 1st
 2nd
 Total

 Idaho State
 24
 29
 53

 BYU COUGARS
 43
 44
 87

Points in the paint-ISU 16,BY 36. Points off turnovers-ISU 4,BY 25. 2nd chance points-ISU 12,BY 19. Fast break points-ISU 0,BY 10. Bench points-ISU 12,BY 30. Score tied-1 time. Lead changed-6 times. Last FG/SU 2nd-04:13, BY 2nd-00:16. Largest lead-ISU by 3 1st-16:37, BY by 35 2nd-00:16.

BYU at Hawaii – Game #3

11/20/09 7:05 p.m. a VISITORS: Brigham Your			eriff (Cent	er - Ho	onolu	ılu, H	I									
		tot	-fq		3-pt				reb	ound	s						
## Player		fg	fga	fg	fga	ft	fta	of	de	tot	pf	tp	а	to	blk	S	min
04 EMERY, Jackson	*	4	7	1	4	2	4	2	4	6	2	11	2	2	1	3	27
23 HAWS, Tyler	*	4	9	0	2	4	4	0	0	0	3	12	1	1	0	1	25
24 TAVERNÁRI, Jonath	nan*	7	14	3	7	0	0	0	5	5	2	17	1	0	0	2	29
32 FREDETTE, Jimmer	*	9	14	0	2	2	2	0	0	0	2	20	8	2	1	2	32
54 MILES, Chris	*	0	0	0	0	0	0	0	1	1	2	0	0	0	0	0	3
00 DAVIES, Brandon		3	3	0	0	0	0	0	1	1	1	6	1	1	0	0	10
01 ABOUO, Charles		1	3	0	0	0	0	1	0	1	2	2	0	1	0	1	14
02 MORGAN, JR., Lam	ont		1	2	0	0	0	0	1	0	1	0	2	2	1	0	17
10 LOYD, JR., Michael		2	3	2	2	0	0	0	0	0	0	6	0	0	0	0	14
12 MAGNUSSON, Loga	an	0	0	0	0	0	0	0	0	0	0	0	0	0	0	0	2
13 ZYLSTRA, Brock		1	1	0	0	0	0	0	0	0	0	2	0	0	0	0	1
15 ANDERSON, James	6	0	1	0	0	0	0	3	1	4	2	0	0	0	0	0	10
34 HARTSOCK, Noah		2	4	0	0	1	1	3	4	7	3	5	0	2	1	1	26
TEAM								1		1							
Totals		34	61	6	17	9	11	11	16	27	19	83	15	10	3	11	200

F Ihrow % 1st Half: 1-1 1UU% 2nd Half: 8-1U 8U.U% Game: 81.8% U,1	TOTAL FG%	1st Half: 18-33 54.5%	2nd Half: 16-28 57.1%	Game: 55.7%	DEADBALL
	3-Pt. FG%	1st Half: 4-11 36.4%	2nd Half: 2-6 33.3%	Game: 35.3%	REBOUNDS
	F Throw %	1st Half: 1-1 100%	2nd Half: 8-10 80.0%	Game: 81.8%	0,1

HOME TEAM: Hawai`i 2-2	
------------------------	--

н	IIUI	AIT LEWINI' LIGMON 15-5																	
ı				tot	-fg		3-pt				reb	ound	ls						
ı	##	Player		fg	fga	fg	fga	ft	fta	of	de	tot	pf	tр	а	to	blk	s	min
ı	01	Balocka, Petras	*	5	8	0	0	2	2	4	6	10	3	12	4	2	0	0	26
ı	02	Thompson, Hiram	*	3	6	2	3	7	7	1	5	6	1	15	5	6	0	0	34
ı	05	Williams, Dwain	*	0	5	0	3	0	0	1	2	3	2	0	1	1	0	0	26
ı	21	Campbell, Paul	*	1	7	0	0	3	5	4	0	4	1	5	0	0	1	1	20
ı	23	Flemings, Roderick	*	5	12	0	0	2	4	1	0	1	4	12	1	5	1	0	34
ı	12	Enos, Rykin		0	1	0	1	0	0	0	0	0	0	0	0	0	0	1	1
ı	15	Albrechtson, Beau		0	0	0	0	0	0	0	0	0	0	0	0	0	0	0	1
ı	20	Lay, Jeremy		1	4	1	3	5	7	1	2	3	3	8	1	1	0	1	23
ı	22	Lutu, Leroy		0	1	0	0	0	0	0	0	0	0	0	1	0	0	0	3
ı	24	Mayen, Adhar		5	7	1	2	0	0	0	3	3	3	11	2	2	0	1	23
ı	25	Xiang, Ji		1	2	0	0	0	2	2	0	2	0	2	0	0	0	0	1
ı	32	Adams, Brandon		0	0	0	0	0	0	0	0	0	0	0	0	2	0	0	8
ı		TEAM								5		5				1			
ı		Totals		21	53	4	12	19	27	19	18	37	17	65	15	20	2	4	200

TOTAL FG%	1st Half: 12-24 50.0%	2nd Half: 9-29 31.0%	Game: 39.6%	DEADBALL
3-Pt. FG%	1st Half: 2-6 33.3%	2nd Half: 2-6 33.3%	Game: 33.3%	REBOUNDS
F Throw %	1st Half: 5-9 55.6%	2nd Half: 14-18 77.8%	Game: 70.4%	4

Officials: David Hall, Larry Spaulding, Chris Rastatter Technical fouls: Brigham Young-None. Hawai i-None. Attendance: 5891 1st 2nd Total 41 42 83 31 34 65 BYU COUGARS

BYU COUGARS 41 42 83
Hewei'i 34 65
Points in the paint-BY 40,LH 2B. Points off turnovers-BY 32,UH B.
2nd chance points-BY 13,UH 10 fest break points-BY 2,UH 0.
Bench point-BY 23,UH 21. Score bied 2 times. Lead changed 3 times.
Last FGBY 20,0042, UH 2nd 2023.
Largest lead BY by 22 2nd 05:32, UH by 2 1st 19:47.

BYU vs. Southern – Game #4

11/24/09 7:05 p.m. at Marriott Center, Provo, Utah VISITORS: Southern 0-4

			tot	fg		3-pt				reb	ound	s						
##	Player		fg	fga	fg	fga	ft	fta	of	de	tot	pf	tp	а	to	blk	S	min
30	INGRAM, Julius	f	2	3	Ő	Ő	0	0	2	1	3	1	4	0	1	0	0	16
31	WILLIAMS, Jazz	f	6	17	2	7	0	1	1	4	5	2	14	0	3	1	2	32
50	DOGGETT,Quinton	f	1	6	0	0	3	4	0	3	3	3	5	0	0	2	1	24
54	JONES,Earnest	f	5	10	1	1	4	6	3	4	7	4	15	0	1	0	0	29
05	WALLS, Nick	g	1	4	0	0	0	2	1	1	2	0	2	7	6	0	0	26
02	WHITE,Brandon	-	0	1	0	0	0	0	1	0	1	1	0	0	0	0	1	5
10	NIXON,Jr.,Norm		0	2	0	1	0	0	0	0	0	0	0	0	2	0	0	1
23	WOLLMAN,McCall		1	2	0	0	0	0	1	0	1	0	2	0	1	0	1	14
32	GRACE, Jameel		1	2	0	0	0	0	0	0	0	0	2	1	4	0	1	14
33	SANFORD,Blake		0	0	0	0	0	0	0	1	1	0	0	0	0	0	0	3
35	DIXON,Horace		1	4	0	0	0	0	0	1	1	2	2	0	3	1	0	21
44	LEE,Bobby		2	4	1	3	0	0	0	1	1	0	5	0	1	1	2	8
53	MCGILVEARY, Tony		0	2	0	0	0	0	0	0	0	0	0	0	0	0	0	7
	TEAM								1	2	3							
	Totals		20	57	4	12	7	13	10	18	28	13	51	8	22	5	8	199

TOTAL FG%	1st Half: 10-26 38.5%	2nd Half: 10-31 32.3%	Game: 35.1%	DEADBALL
3-Pt. FG%	1st Half: 2-4 50.0%	2nd Half: 2-8 25.0%	Game: 33.3%	REBOUNDS
F Throw %	1st Half: 0-2 0.0%	2nd Half: 7-11 63.6%	Game: 53.8%	3

HOME TEAM: BYU Cougars 4-0

ı			LUU	19		July				I CD	uuiiu	15							
	##	Player	fg	fga	fg	fga	ft	fta	of	de	tot	pf	tp	а	to	blk	S	min	
ı	24	TAVERNARI, Jonathanf	6	12	2	7	0	0	2	2	4	0	14	1	0	1	2	15	
ı	54	MILES, Chris c	6	8	0	0	2	2	2	3	5	0	14	1	1	0	0	17	
ı	04	EMERY, Jackson g	5	10	4	6	2	2	0	3	3	2	16	2	1	0	5	23	
ı	23	HAWS, Tyler g	2	7	0	1	1	1	1	3	4	0	5	0	0	0	1	23	
ı	32	FREDETTE, Jimmer g	5	11	2	2	0	0	2	1	3	1	12	10	0	0	4	18	
ı	00	DAVIES, Brandon	4	7	0	0	0	0	2	6	8	3	8	0	2	1	1	18	
ı	01	ABOUO, Charles	3	5	2	2	3	4	1	2	3	0	11	3	1	1	1	17	
ı	02	MORGAN, JR., Lamont	2	3	0	0	0	0	0	2	2	0	4	7	2	0	1	22	
ı	10	LOYD, JR., Michael	2	2	2	2	0	0	0	1	1	1	6	2	1	0	0	11	
ı	12	MAGNUSSON, Logan	1	2	1	2	0	0	2	3	5	0	3	1	1	0	0	11	
ı	13	ZYLSTRA, Brock	1	3	0	1	0	0	0	1	1	0	2	0	0	0	0	5	
ı	15	ANDERSON, James	2	3	0	0	0	0	1	0	1	2	4	0	1	0	2	6	
ı	34	HARTSOCK, Neah	3	5	0	0	2	2	2	3	5	1	8	0	1	0	0	14	
ı		TEAM							3		3								
		Totals	42	78	13	23	10	11	18	30	48	10	107	27	11	3	17	200	

TOTAL FG%	1st Half: 22-41 53.7% 1st Half: 7-12 58.3%	2nd Half: 20-37 54.1% 2nd Half: 6-11 54.5%	Game: 53.8% Game: 56.5%	DEADBALL
F Throw %	1st Half: 6-6 100%	2nd Half: 4-5 80.0%	Game: 90.9%	

Officials: Bill Gracey, Rick Batsell, Frank Harvey, III Technical fouls: Southern-None. BYU Cougars-None. Attendance: 9596 Attendance: 9596
Score by Periods 1st 2nd Total
Southern 22 29 51
BYU Cougars 57 50 107 Southern 22 29 51
BYU Cougars 57 50 107
Prints in the paint-SU 22.BY 48. Points off turnover-SU 7.BY 40.
2nd chance points-SU 10.BY 25. Fast break points-SU 2.BY 12.
Bench points-SU 11.BY 46. Score teed 1 bine. Lead changed 4 times.
Last FGSU 2nd-002.8, BY 2nd-0011.
Largest lead-SU by 2 1st-17.57, BY by 56 2nd-0012.

RYII vs. Weher State - Game #5

	/27/09 7:32 p TORS: Weber S		arr	_		_				,,,,									
				tot	-fq		3-pt				reb	ound	s						
##	Player			fg	fga	fg	fga	ft	fta	of	de	tot	pf	tp	а	to	blk	S	min
01	LILLARD, Dami	ian	*	8	16	4	8	3	3	1	3	4	4	23	3	4	0	3	31
03	BULLINGER, K	vle	*	3	10	1	4	2		2		9	1	9	1	1	0	1	35
12	HANSEN, Nick		*	0	3	0	3	0	0	0	2	2	2	0	0	1	0	1	19
15	HUGHEY, Linds	sev	*	6	9	4	5	0	0	0	2	2	2	16	1	5	0	1	32
45	PANOS, Steve		*	0	5	0	0	2	2	0	1	1	4	2	0	0	0	0	9
21	NOBLE, Josh			0	0	0	0	0	0	0	0	0	0	0	0	0	0	0	1
23	SESSION, Fran	klin		2	6	0	1	3	6	3	1	4	4	7	4	4	0	2	31
33	WASHINGTON	l, Matt		2	2	0	0	2	2	2	2	4	2	6	0	2	1	0	10
55	MORRIS, Trevo	r		3	9	0	0	1	4	4	3	7	3	7	1	1	2	0	32
	TEAM									4		4							
	Totals			24	60	9	21	13	19	16	21	37	22	70	10	18	3	8	200
TOT	AL FG%	1st Ha	alf:	13-3	31 41	1.9%	2	nd H	alf: 1	1-29	37	.9%	G	ame:	40	.0%	DE	ADE	BALL
3-P	t. FG%	1st Ha	alf: i	2-9	22.2	36	2	nd H	alf: 7	-12	58.3	3%	G	ame:	42	9%	RE	BOL	JNDS
FTh	nrow %	1st Ha	alf:	6-8	75.0	%	2	nd H	alf: 7	-11	63.6	3%	G	ame:	68	4%	3		

HUIVIE I EA	NVI: BYU CUUG	AHS	2-0															
			tot	-fg		3-pt				reb	ound	s						
## Player	7		fg	fga	fg	fga	ft	fta	of	de	tot	pf	tp	а	to	blk	S	min
24 TAVE	RNARI, Jonatha	anf	5	10	1	2	3	4	0	7	7	4	14	1	1	0	2	32
54 MILES	6, Chris	С	2	3	0	0	1	2	1	2	3	2	5	0	1	0	0	14
04 EMEF	Y, Jackson	g	5	8	4	6	1	2	0	3	3	4	15	1	1	0	2	22
23 HAW	S, Tyler	g	1	5	0	0	3	4	2	1	3	0	5	1	2	0	2	23
32 FRED	ETTE, Jimmer	g	5	13	3	5	10	10	0	2	2	1	23	7	2	1	1	32
OD DAVIE	S, Brandon	-	3	3	0	0	4	4	2	2	4	1	10	0	0	0	1	11
01 ABOL	IO, Charles		0	4	0	2	5	6	2	1	3	1	5	1	0	1	1	13
02 MOR0	GAN, JR., Lamo	nt	0	0	0	0	0	0	0	0	0	2	0	0	1	0	0	11
10 LOYD	, JR., Michael		2	2	0	0	1	1	0	0	0	1	5	1	3	0	1	19
12 MAGI	NUSSON, Logar	n	0	0	0	0	0	0	0	0	0	0	0	0	0	0	0	1
13 ZYLS	TRA, Brock		0	0	0	0	0	0	0	0	0	0	0	0	0	0	0	1
15 ANDE	RSON, James		0	0	0	0	0	0	0	1	1	0	0	0	0	0	0	2
	SOCK, Noah		2	3	1	1	0	0	0	3	3	0	5	0	0	1	1	19
TEAN									1	1	2							
Totals	3		25	51	9	16	28	33	8	23	31	16	87	12	11	3	11	201
TOTAL DOL	% 1et Half	11.5	20 2	7 9%		2nd	Half	1/1.5	99 F	33 6	3/4	Gan	no· A	a no	6	DE/	MAR	ΛII

TOTAL FG%	1st Half: 11-29 37.9%	2nd Half: 14-22 63.6%	Game: 49.0%	DEADBALL
3-Pt. FG%	1st Half: 2-6 33.3%	2nd Half: 7-10 70.0%	Game: 56.3%	REBOUNDS
F Throw %	1st Half: 14-18 77.8%	2nd Half: 14-15 93.3%	Game: 84.8%	2

Officials: Chris Rastatter, Kevin Cutler, Jim Casas Technical fouls: Weber State-None. BYU COUGARS-None. Attendance: 11892 Attendance: 11892
Score by Periods 1st 2nd Total
Weber State 34 36 70
BYU COUGARS 38 49 87
Prints in the paint-WSU 26BY 24. Points off turnovers-WSU 18.BY 16.
2nd chance points-WSU 7.BY 14. Fast breek points-WSU 8.BY 8.
Bench points-WSU 20BY 25. Sore tier65 times. Lead changed 4 times.
Last FG-WSU 2nd 01:56, BY 2nd 02:18.

Largest lead-WSU by 3 2nd-18:18, BY by 18 2nd-02:18. **BYU vs. Utah State – Game #6**

Brigham Young vs Utah State 12-02-09 7:05 p.m. at Logan, Utah (Dee Glen Smith Spectrum)

VISITORS: BYU Cougars 5-1

		w	лy		- o-μι				LAF	ounc	15						
##	Player	fg	fga	fg	fga	ft	fta	of	de	tot	pf	tp	а	to	blk	S	min
24	TAVERNARI, Jonathanf	1	11	1	5	1	2	1	7	8	0	4	1	1	0	1	26
54	MILES, Chris c	5	9	0	0	1	1	1	4	5	4	11	1	0	1	0	22
04	EMERY, Jackson g	2	6	2	6	2	2	0	0	0	4	8	0	0	0	1	26
23	HAWS, Tyler g	4	7	0	1	0	1	2	1	3	2	8	0	1	0	1	26
32	FREDETTE, Jimmer g	5	15	3	6	6	6	2	5	7	1	19	2	3	0	1	35
00	DAVIES, Brandon	0	1	0	0	0	0	0	0	0	1	0	0	1	0	0	7
01	ABOUO, Charles	1	1	0	0	3	5	0	2	2	4	5	0	3	0	0	15
02	MORGAN, JR., Lamont	1	1	0	0	0	0	0	1	1	0	2	3	0	0	0	6
10	LOYD, JR., Michael	0	0	0	0	0	0	0	0	0	2	0	0	0	0	0	11
12	MAGNUSSON, Logan	0	0	0	0	0	0	0	1	1	0	0	0	0	0	0	1
13	ZYLSTRA, Brock	0	0	0	0	0	0	0	0	0	0	0	0	0	0	0	- 1
15	ANDERSON, James	0	0	0	0	0	0	0	0	0	1	0	0	0	0	0	2
34	HARTSOCK, Noah	2	3	0	0	0	0	0	4	4	2	4	1	0	2	0	22
	TEAM							1		1							
	Totals	21	54	6	18	13	17	7	25	32	21	61	8	9	3	4	200

TOTAL FG%	1st Half: 13-28 46.4%	2nd Half: 8-26 30.8%	Game: 38.9%	DEADBALL
3-Pt. FG%	1st Half: 5-10 50.0%	2nd Half: 1-8 12.5%	Game: 33.3%	REBOUNDS
F Throw %	1st Half: 4-5 80.0%	2nd Half: 9-12 75.0%	Game: 76.5%	2

##	Player		fg	fga	fg	fga	ft	fta	of	de	tot	pf	tp	а	to	blk	S	min
05	Williams, Pooh	f	1	5	Ő	2	2	2	1	1	2	4	4	5	1	1	0	32
42	Wesley, Tai	f	5	9	0	0	3	3	1	8	9	2	13	1	1	1	0	29
35	Bendall, Nate	С	5	10	0	0	4	4	5	5	10	5	14	0	3	1	1	29
21	Quayle, Jared	g	5	11	1	2	11	13	1	4	5	4	22	4	2	0	1	35
24	Newbold, Tyler	g	1	3	1	3	2	3	0	3	3	2	5	4	0	1	1	32
12	Green, Brian	-	0	3	0	2	0	0	0	0	0	0	0	0	0	0	0	7
13	Medlin, Preston		3	5	2	4	0	0	0	3	3	0	8	0	1	0	0	9
22	Jardine, Brady		0	1	0	0	0	0	0	1	1	0	0	0	0	0	2	5
25	Myaer, Jaxon		0	0	0	0	0	0	0	0	0	0	0	0	1	0	0	5
44	Formisano, Matt		2	5	0	0	1	3	1	3	4	2	5	1	0	0	0	17
	TEAM																	
	Totals		22	52	4	13	23	28	9	28	37	19	71	15	9	4	5	200

TOTAL FG%	1st Half: 12-31 38.7%	2nd Half: 10-21 47.6%	Game: 42.3%	DEADBALL
3-Pt. FG%	1st Half: 1-5 20.0%	2nd Half: 3-8 37.5%	Game: 30.8%	REBOUNDS
F Throw %	1st Half: 7-9 77.8%	2nd Half: 16-19 84.2%	Game: 82.1%	1

Officials: Verne Harris, Chris Restater, Michael Irving
Technical Rolls Brighem Young-Nathen. Utah State-Noine.
Attendance: (1270)
Score by Periods 1st 2nd Total
BYU COUGARS 35 26 61
Utah State 39 71
Points in the paint-BY 18,192 29, Points of the priorite-BY 18,192 19, Points in the paint-BY 18,192 19, Point-BY 19,192 19, Point-BY 19, Point-BY

BYU vs. San Francisco – Game #7 12/05/09 4:05 pm at Energy Solutions Arena, Salt Lake City VISITORS: San Francisco 2-6 tot/fg 3-pt rebot

			w	19		Juli				I CD	uuiiu	5							
##	Player		fg	fga	fg	fga	ft	fta	of	de	tot	pf	tp	а	to	blk	S	min	
22	BLACKWELL, Perris	f	3	11	Õ	Ő	2	8	5	3	8	1	8	1	2	0	0	29	
32	CALOIARO, Angelo	f	2	4	2	3	0	0	0	4	4	3	6	1	2	0	0	25	
12	BRUHA, Tomas	С	1	4	0	0	0	0	3	4	7	2	2	0	2	0	1	18	
01	VAUGHN, Kwame	g	4	8	0	2	2	3	0	2	2	1	10	1	1	0	0	30	
13	GREEN, Rashad	g	0	2	0	1	2	4	0	1	1	3	2	2	2	0	1	19	
05	WILLIAMS, Michael	-	1	4	0	2	0	0	0	1	1	2	2	2	1	0	0	20	
11	BRYANT, Dontae		0	3	0	1	0	0	0	0	0	1	0	2	3	0	2	24	
21	DIARRA, Moustapha		5	7	0	0	3	4	1	5	6	3	13	0	5	0	0	23	
31	STOJILJKOVIC, Nikola		0	3	0	2	0	0	0	0	0	0	0	0	1	0	0	12	
	TEAM								1	1	2								
	Totale		16	46	9	11	q	10	10	91	31	16	13	Q	10	Π	1	onn	

 TOTAL F6%
 1st Half: 10:23 43:9%
 2nd Half: 62:32 61:1%
 Game: 34.8%
 DEADBALL

 3-Pt: F6%
 1st Half: 25 40:0%
 2nd Half: 06:00.0%
 Game: 18:2%
 PEBOUNDS

 F Throw%
 1st Half: 25 40:0%
 2nd Half: 7:14 50:0%
 Game: 47:4%
 6

HOME TEAM: BYU COUGARS 6-1

			tot	-fg		3-pt				reb	ound	s						
##	Player		fg	fga	fg	fga	ft	fta	of	de	tot	pf	tp	а	to	blk	S	min
34	HARTSOCK, Noah	f	1	2	0	0	0	0	0	5	5	2	2	2	0	2	2	28
54	MILES, Chris	С	2	4	0	0	1	1	1	2	3	4	5	0	0	1	0	15
04	EMERY, Jackson	g	5	7	3	5	1	1	0	4	4	3	14	2	3	0	4	29
23	HAWS, Tyler	g	5	8	0	3	2	2	0	0	0	2	12	0	1	0	0	26
32	FREDETTE, Jimmer	g	4	8	1	2	4	4	0	3	3	1	13	6	5	0	2	28
00	DAVIES, Brandon		1	2	0	0	2	2	0	3	3	3	4	0	4	1	0	15
01	ABOUO, Charles		1	4	0	1	2	2	1	1	2	0	4	1	1	0	1	8
02	MORGAN, JR., Lamor	nt	2	2	1	1	0	0	0	0	0	0	5	3	0	0	1	12
10	LOYD, JR., Michael		0	0	0	0	0	0	0	0	0	0	0	0	0	0	0	5
12	MAGNUSSON, Logan		0	1	0	0	0	0	0	1	1	1	0	1	0	0	0	3
13	ZYLSTRA, Brock		0	0	0	0	0	0	0	0	0	0	0	0	0	0	0	2
15	ANDERSON, James		0	2	0	0	0	0	0	1	1	1	0	0	0	0	0	4
24	TAVERNARI, Jonatha	n	4	9	2	5	0	0	0	2	2	2	10	0	0	0	0	25
	TEAM								1	2	3							
	Totals		25	49	7	17	12	12	3	24	27	19	69	15	14	4	10	200

 TOTAL FG%
 1 st. Half: 14:26 53.8%
 2 nd Half: 11:23 47.8%
 Game: 51.0%
 DEADBALL ARRENT

 3-PL FG%
 1 st. Half: 4:11 36.4%
 2 nd Half: 36 50.0%
 Game: 41.2%
 PEBDUNDS

 FThrow %
 1 st. Half: 3-3 100%
 2nd Half: 39 100%
 Game: 100%
 0

Officials: Bob Staffen, Mike Reed, Bill Kennedy Technical fouls: San Francisco-None. BYU COUGARS-None. Attendance: 10106

Points in the paint-USF 22,BY 33. Points off turnovers-USF 7,BY 20. Talks in the painted Each St. 7 miles in than West 2017 April 20.

2nd chance points USF 5187 9. Fast break points USF 287 21.

Bench points USF 15.87 23. Soore tied 1 time. Lead changed 2 times.

Last FGUSF 2nd 0007, 87 4070225.

Largest lead USF by 1 1st-17.04, 87 by 32 2nd 02.25.

BYU vs.	Team	Record	RPI	Last 5 games					Next game
	BYU	5-0	123	W, @ Hawaii (83-65)	W, Southern (107-51)	W, Weber St. (71-60)	L, Utah State (71-61)	W, San Francisco (69-43)	Arizona State, 12/8
W. 70-60	Bradley	5-2	101	W, Wofford (56-54)	W, Presbyterian (71-58)	L, @ Oklahoma St (68-57)	W, Illinois (72-68)	W, Northern Illinois (63-49)	Western Carolina, 12/7
W, 87-53	Idaho State	2-6	180	W, CO Christian (77-60)	L, @ Utah State (77-44)	W, UMKC (68-65)	L, Notre Dame (80-70)	L, Utah (68-56)	Boise State, 12/9
W, 83-65	Hawaii	3-4	233	L, Northern Colorado (81-75)	L, BYU (83-65)	L, New Mexico (83-71)	L, UC Irvine (80-70)	W, Lamar (96-78)	Chaminade, 12/10
W, 107-51	Southern	0-8	323	L, @ BYU (107-51)	L, @ Wofford (81-66)	L, Presbyterian (71-69)	L, Stephen F. Austin (79-52)	L, Central Arkansas (79-63)	New Orleans, 12/12
W. 71-60	Weber State	3-4	192	L, @ Seattle (91-87)	W, Western State (89-62)	L, @ BYU (71-60)	W, Utah (83-76)	W, Sacramento State (80-65)	Montana Tech, 12/9
L, 61-71	Utah State	4-3	174	L, @ Northeastern (64-61)	W, Idaho State (77-44)	W, Southern Utah (89-49)	W, BYU (71-61)	L, St. Mary's (68-63)	Utah Valley, 12/12
W. 69-43	San Francisco	2-6	287	L, @ UCSB, 76-65	L, Montana State, 70-66	L, @ Colorado St (91-75)	L, Colorado (78-54)	L, BYU (69-43)	San Jose State, 12/8
12/8	Arizona State	6-2	117	W, San Francisco (104-65)	L, @ #7 Duke (64-53)	W, LSU (71-52)	W, Arkansas-Pine Bluff (74-57)	L, Baylor (64-61)	BYU, 12/8
12/12	Fresno State	3-4	218	L, @ Seattle (85-84)	L, SDSU (62-58)	L, @ Santa Clara (74-67)	L, Pacific (70-58)	W, San Diego (69-37)	Pepperdine 12/8
12/17	Wagner	0-6	347	L, Stony Brook (72-48)	L, NJIT (56-51)	L, Bucknell (85-61)	L, St. Francis (PA) (69-42)	L, Robert Morris (73-70)	Columbia, 12/8
12/19	Eastern Washington	2-4	257	W, @ Texas-Arlington (72-68)	L, Boise State (82-69)	L, @ Idaho (76-54)	W, Walla Walla (89-61)	L, Portland State (98-75)	Seattle, 12/12
12/22	Nevada	2-4	65	L, @ UNLV (88-75)	W, Houston (112-99)	L, @ VCU (85-76)	L, #11 UNC (80-73)	L, Pacific (61-58)	Fresno Pacific, 12/8
12/23	Tulsa or Nebraska	7-1, 5-2	14, 163						
12/28	Arizona	3-4	107	L, Wisconsin (65-61)	W, Colorado (91-87)	L, #24 Vanderbilt (84-72)	L, #21 UNLV (74-72)	L, Oklahoma (79-62)	Louisiana Tech 12/9
1/2	Eastern New Mexico	4-3	NA	W, Lubbock Christian, 69-54	W, Western State (65-55)	W, Texas of the Perm Basin (52-41)	L, Southeastern OK State (67-63)	L, East Central (109-98)	Cameron, 12/12
1/6, 2/6	#18/#21 UNLV	7-0	16	W, Southern Illinois (78-69)	W, Holy Cross (80-59)	W, #16 Louisville (76-61)	W, Arizona (74-72)	W, Santa Clara (66-63)	Kansas State, 12/12
1/9	UTEP	5-0	146	W, Texas Southern (89-70)	W, Arkansas-Pine Bluff (70-52)	W, Arkansas State (82-56)	W, North Carolina A&T (81-66)	W, New Mexico State (79-58)	New Mexico State, 12/13
1/13, 2/13	Air Force	4-2	184	W, Dickinson State (95-77)	L, Northern Colorado (70-46)	W, Charleston Southern (68-58)	W, North Carolina Central (61-49)	L, Missouri State (58-48)	Prairie View A&M, 12/8
1/16, 2/17	Colorado State	5-3	149	L, @ Indiana State (65-60)	W, Mayville State (79-42)	W, San Francisco (91-75)	L, Northern Colorado (70-63)	W, Denver (64-59)	Colorado, 12/10
1/20, 2/20	Wyoming	4-4	330	L, @ Denver (80-77)	L, Monmouth (75-73)	L, Hampton (78-67)	W, Pepperdine, (86-82)	W, Loyola Marymount (76-70)	Northern Colorado, 12/12
1/23, 2/24	San Diego State	6-2	46	W, @ Fresno State, 62-58	L, @ Pacific, 71-63	W, Northern Arizona (89-48)	W, San Diego (69-62)	W, UC Santa Barbara (69-61)	Cal State Fullerton, 12/9
1/27, 2/27	New Mexico	8-0	23	W, Louisiana Tech, 81-52	W, Miami (OH), 85-60	W, Hawaii (83-71)	W, #25 California (86-78)	W, New Mexico State (75-58)	San Diego, 12/9
1/30, 3/3	Utah	4-4	211	L, Seattle, 77-74	W, #21 Illinois (60-58)	L, OK State (77-55)	L, Weber State (83-76)	W, Idaho State (68-56)	Michigan, 12/9
2/2, 3/6	TCU	5-3	165	L, @ Nebraska, 90-77	W, Colgate, 76-63	W, Texas State, 108-99	L, Louisiana Tech (68-63)	W, Southern Methodist (60-53)	Texas Tech, 12/8

2009-10 SEASON STATISTICS BYU Cougars Combined Team Statistics (as of Dec 05, 2009) All games

RECORD:	OVERALL	HOME	AWAY	NEUTRAL
ALL GAMES	6-1	4-0	1-1	1-0
CONFERENCE	0-0	0-0	0-0	0-0
NON-CONFERENCE	6-1	4-0	1-1	1-0

					Total		3-Poi	nt	F-Thro	W	Rebounds		Rebounds		Rebounds		Rebounds									
##	Player	gp-gs	min	avg	fg-fga	fg%	3fg-fga	3fg%	ft-fta	ft%	off	def	tot	avg	pf	dq	а	to	blk	stl	pts	avg				
32	FREDETTE, Jimmer	7-7	212	30.3	41-88	.466	12-25	.480	40-43	.930	7	16	23	3.3	7	0	39	17	2	13	134	19.1				
04	EMERY, Jackson	7-7	175	25.0	28-51	.549	20-38	.526	12-15	.800	5	24	29	4.1	23	0	12	10	1	19	88	12.6				
24	TAVERNARI, Jonathan	7-6	181	25.9	30-86	.349	12-40	.300	4-6	.667	5	31	36	5.1	13	0	6	6	1	9	76	10.9				
23	HAWS, Tyler	7-5	166	23.7	20-45	.444	0-10	.000	15-19	.789	7	15	22	3.1	14	0	10	5	2	6	55	7.9				
54	MILES, Chris	7-7	103	14.7	17-30	.567	0-0	.000	7-8	.875	8	16	24	3.4	14	0	4	2	3	0	41	5.9				
01	ABOUO, Charles	7-2	95	13.6	11-28	.393	2-6	.333	15-19	.789	10	12	22	3.1	10	0	6	9	4	7	39	5.6				
34	HARTSOCK, Noah	7-1	145	20.7	14-22	.636	1-1	1.000	5-5	1.000	9	22	31	4.4	11	0	5	3	9	5	34	4.9				
10	LOYD, JR., Michael	7-0	99	14.1	12-17	.706	7-10	.700	2-4	.500	0	7	7	1.0	5	0	5	7	0	2	33	4.7				
00	DAVIES, Brandon	7-0	85	12.1	12-18	.667	0-0	.000	9-12	.750	8	15	23	3.3	15	0	2	10	4	2	33	4.7				
02	MORGAN, JR., Lamont	7-0	71	10.1	7-10	.700	1-1	1.000	0-0	.000	1	3	4	0.6	2	0	15	4	0	3	15	2.1				
15	ANDERSON, James	7-0	30	4.3	3-7	.429	0-0	.000	1-2	.500	5	4	9	1.3	8	0	0	1	0	2	7	1.0				
12	MAGNUSSON, Logan	7-0	26	3.7	2-6	.333	1-2	.500	0-0	.000	3	9	12	1.7	1	0	3	1	0	0	5	0.7				
13	ZYLSTRA, Brock	6-0	12	2.0	2-4	.500	0-1	.000	0-0	.000	0	1	1	0.2	1	0	0	0	0	0	4	0.7				
	Team										8	5	13													
	Total	7	1400		199-412	.483	56-134	.418	110-133	.827	76	180	256	36.6	124	0	107	75	26	68	564	80.6				
	Opponents	7	1400		138-374	.369	32-95	.337	105-155	.677	86	149	235	33.6	127	1	77	119	17	41	413	59.0				

BY	OPP
564	413
80.6	59.0
+21.6	-
199-412	138-374
.483	.369
56-134	32-95
.418	.337
8.0	4.6
110-133	105-155
.827	.677
15.7	15.0
256	235
36.6	33.6
+3.0	-
107	77
15.3	11.0
75	119
10.7	17.0
+6.3	-
1.4	0.6
68	41
9.7	5.9
26	17
3.7	2.4
46401	26267
4-11600	2-8080
-	1-10106
	564 80.6 +21.6 199-412 .483 56-134 .418 8.0 110-133 .827 15.7 256 36.6 +3.0 107 15.3 75 10.7 +6.3 1.4 68 9.7 26 3.7

Score by Periods	1st	2nd	Totals
BYU Cougars	281	283	564
Opponents	192	221	413

Date	Opponent		Score	Att.
11/13/09	BRADLEY BRAVES	W	70-60	16276
11/17/09	IDAHO STATE	W	87-53	8637
11/20/09	at Hawai`i	W	83-65	5891
11/24/09	SOUTHERN	W	107-51	9596
11/27/09	WEBER STATE	W	87-70	11892
12-02-09	at Utah State	L	61-71	10270
12/05/09	vs San Francisco	W	69-43	10106

^{* -} Conference game

2009-10 SEASON STATISTICS BYU Cougars Combined Team Statistics (as of Dec 05, 2009) Games won

RECORD:	OVERALL	HOME	AWAY	NEUTRAL
ALL GAMES	6-0	4-0	1-0	1-0
CONFERENCE	0-0	0-0	0-0	0-0
NON-CONFERENCE	6-0	4-0	1-0	1-0

					Total		3-Poi	nt	F-Thro	ow	Rebounds		Rebounds		Rebounds		Rebounds		Rebounds		Rebounds		Rebounds		Rebounds		Rebounds		Rebounds		Rebounds									
##	Player	gp-gs	min	avg	fg-fga	fg%	3fg-fga	3fg%	ft-fta	ft%	off	def	tot	avg	pf	dq	а	to	blk	stl	pts	avg																		
32	FREDETTE, Jimmer	6-6	177	29.5	36-73	.493	9-19	.474	34-37	.919	5	11	16	2.7	6	0	37	14	2	12	115	19.2																		
04	EMERY, Jackson	6-6	149	24.8	26-45	.578	18-32	.563	10-13	.769	5	24	29	4.8	19	0	12	10	1	18	80	13.3																		
24	TAVERNARI, Jonathan	6-5	155	25.8	29-75	.387	11-35	.314	3-4	.750	4	24	28	4.7	13	0	5	5	1	8	72	12.0																		
23	HAWS, Tyler	6-4	140	23.3	16-38	.421	0-9	.000	15-18	.833	5	14	19	3.2	12	0	10	4	2	5	47	7.8																		
01	ABOUO, Charles	6-2	80	13.3	10-27	.370	2-6	.333	12-14	.857	10	10	20	3.3	6	0	6	6	4	7	34	5.7																		
10	LOYD, JR., Michael	6-0	88	14.7	12-17	.706	7-10	.700	2-4	.500	0	7	7	1.2	3	0	5	7	0	2	33	5.5																		
00	DAVIES, Brandon	6-0	78	13.0	12-17	.706	0-0	.000	9-12	.750	8	15	23	3.8	14	0	2	9	4	2	33	5.5																		
54	MILES, Chris	6-6	81	13.5	12-21	.571	0-0	.000	6-7	.857	7	12	19	3.2	10	0	3	2	2	0	30	5.0																		
34	HARTSOCK, Noah	6-1	123	20.5	12-19	.632	1-1	1.000	5-5	1.000	9	18	27	4.5	9	0	4	3	7	5	30	5.0																		
02	MORGAN, JR., Lamont	6-0	65	10.8	6-9	.667	1-1	1.000	0-0	.000	1	2	3	0.5	2	0	12	4	0	3	13	2.2																		
15	ANDERSON, James	6-0	28	4.7	3-7	.429	0-0	.000	1-2	.500	5	4	9	1.5	7	0	0	1	0	2	7	1.2																		
12	MAGNUSSON, Logan	6-0	25	4.2	2-6	.333	1-2	.500	0-0	.000	3	8	11	1.8	1	0	3	1	0	0	5	0.8																		
13	ZYLSTRA, Brock	5-0	11	2.2	2-4	.500	0-1	.000	0-0	.000	0	1	1	0.2	1	0	0	0	0	0	4	0.8																		
	Team										7	5	12																											
	Total	6	1200		178-358	.497	50-116	.431	97-116	.836	69	155	224	37.3	103	0	99	66	23	64	503	83.8																		
	Opponents	6	1200		116-322	.360	28-82	.341	82-127	.646	77	121	198	33.0	108	0	62	110	13	36	342	57.0																		

TEAM STATISTICS	ВҮ	OPP
SCORING	503	342
Points per game	83.8	57.0
Scoring margin	+26.8	-
FIELD GOALS-ATT	178-358	116-322
Field goal pct	.497	.360
3 POINT FG-ATT	50-116	28-82
3-point FG pct	.431	.341
3-pt FG made per game	8.3	4.7
FREE THROWS-ATT	97-116	82-127
Free throw pct	.836	.646
F-Throws made per game	16.2	13.7
REBOUNDS	224	198
Rebounds per game	37.3	33.0
Rebounding margin	+4.3	-
ASSISTS	99	62
Assists per game	16.5	10.3
TURNOVERS	66	110
Turnovers per game	11.0	18.3
Turnover margin	+7.3	-
Assist/turnover ratio	1.5	0.6
STEALS	64	36
Steals per game	10.7	6.0
BLOCKS	23	13
Blocks per game	3.8	2.2
ATTENDANCE	46401	15997
Home games-Avg/Game	4-11600	1-5891
Neutral site-Avg/Game	-	1-10106

Score by Periods	1st	2nd	Totals
BYU Cougars	246	257	503
Opponents	160	182	342

Date	Opponent		Score	Att.
11/13/09	BRADLEY BRAVES	W	70-60	16276
11/17/09	IDAHO STATE	W	87-53	8637
11/20/09	at Hawai`i	W	83-65	5891
11/24/09	SOUTHERN	W	107-51	9596
11/27/09	WEBER STATE	W	87-70	11892
12/05/09	vs San Francisco	W	69-43	10106

^{* -} Conference game

2009-10 SEASON STATISTICS BYU Cougars Combined Team Statistics (as of Dec 02, 2009) Games lost

RECORD:	OVERALL	HOME	AWAY	NEUTRAL
ALL GAMES	0-1	0-0	0-1	0-0
CONFERENCE	0-0	0-0	0-0	0-0
NON-CONFERENCE	0-1	0-0	0-1	0-0

					Tota	I	3-Poi	nt	F-Thre	ow	Rebounds		Rebounds		Rebounds										
##	Player	gp-gs	min	avg	fg-fga	fg%	3fg-fga	3fg%	ft-fta	ft%	off	def	tot	avg	pf	dq	а	to	blk	stl	pts	avg			
32	FREDETTE, Jimmer	1-1	35	35.0	5-15	.333	3-6	.500	6-6	1.000	2	5	7	7.0	1	0	2	3	0	1	19	19.0			
54	MILES, Chris	1-1	22	22.0	5-9	.556	0-0	.000	1-1	1.000	1	4	5	5.0	4	0	1	0	1	0	11	11.0			
04	EMERY, Jackson	1-1	26	26.0	2-6	.333	2-6	.333	2-2	1.000	0	0	0	0.0	4	0	0	0	0	1	8	8.0			
23	HAWS, Tyler	1-1	26	26.0	4-7	.571	0-1	.000	0-1	.000	2	1	3	3.0	2	0	0	1	0	1	8	8.0			
01	ABOUO, Charles	1-0	15	15.0	1-1	1.000	0-0	.000	3-5	.600	0	2	2	2.0	4	0	0	3	0	0	5	5.0			
34	HARTSOCK, Noah	1-0	22	22.0	2-3	.667	0-0	.000	0-0	.000	0	4	4	4.0	2	0	1	0	2	0	4	4.0			
24	TAVERNARI, Jonathan	1-1	26	26.0	1-11	.091	1-5	.200	1-2	.500	1	7	8	8.0	0	0	1	1	0	1	4	4.0			
02	MORGAN, JR., Lamont	1-0	6	6.0	1-1	1.000	0-0	.000	0-0	.000	0	1	1	1.0	0	0	3	0	0	0	2	2.0			
15	ANDERSON, James	1-0	2	2.0	0-0	.000	0-0	.000	0-0	.000	0	0	0	0.0	1	0	0	0	0	0	0	0.0			
13	ZYLSTRA, Brock	1-0	1	1.0	0-0	.000	0-0	.000	0-0	.000	0	0	0	0.0	0	0	0	0	0	0	0	0.0			
12	MAGNUSSON, Logan	1-0	1	1.0	0-0	.000	0-0	.000	0-0	.000	0	1	1	1.0	0	0	0	0	0	0	0	0.0			
10	LOYD, JR., Michael	1-0	11	11.0	0-0	.000	0-0	.000	0-0	.000	0	0	0	0.0	2	0	0	0	0	0	0	0.0			
00	DAVIES, Brandon	1-0	7	7.0	0-1	.000	0-0	.000	0-0	.000	0	0	0	0.0	1	0	0	1	0	0	0	0.0			
	Team										1	0	1												
	Total	1	200		21-54	.389	6-18	.333	13-17	.765	7	25	32	32.0	21	0	8	9	3	4	61	61.0			
	Opponents	1	200		22-52	.423	4-13	.308	23-28	.821	9	28	37	37.0	19	1	15	9	4	5	71	71.0			

ВҮ	OPP
61	71
61.0	71.0
-10.0	-
21-54	22-52
.389	.423
6-18	4-13
.333	.308
6.0	4.0
13-17	23-28
.765	.821
13.0	23.0
32	37
32.0	37.0
-5.0	-
8	15
8.0	15.0
9	9
9.0	9.0
+0.0	-
0.9	1.7
4	5
4.0	5.0
3	4
3.0	4.0
0	10270
0-0	1-10270
-	0-0
	61 61.0 -10.0 21-54 .389 6-18 .333 6.0 13-17 .765 13.0 32 32.0 -5.0 8 8.0 9 9.0 +0.0 0.9 4 4.0 3

Score by Periods	1st	2nd	Totals
BYU Cougars	35	26	61
Opponents	32	39	71

Date	Opponent		Score	Att.
12-02-09	at Utah State	L	61-71	10270

^{* -} Conference game

2009-10 SEASON STATISTICS BYU Cougars Combined Team Statistics (as of Dec 02, 2009) Home games

RECORD:	OVERALL	HOME	AWAY	NEUTRAL
ALL GAMES	4-0	4-0	0-0	0-0
CONFERENCE	0-0	0-0	0-0	0-0
NON-CONFERENCE	4-0	4-0	0-0	0-0

					Total		3-Poi	nt	F-Thr	ow		Rebou	ınds									
##	Player	gp-gs	min	avg	fg-fga	fg%	3fg-fga	3fg%	ft-fta	ft%	off	def	tot	avg	pf	dq	а	to	blk	stl	pts	avg
32	FREDETTE, Jimmer	4-4	117	29.3	23-51	.451	8-15	.533	28-31	.903	5	8	13	3.3	3	0	23	7	1	8	82	20.5
04	EMERY, Jackson	4-4	93	23.3	17-31	.548	14-23	.609	7-8	.875	3	16	19	4.8	14	0	8	5	0	11	55	13.8
24	TAVERNARI, Jonathan	4-4	101	25.3	18-52	.346	6-23	.261	3-4	.750	4	17	21	5.3	9	0	4	5	1	6	45	11.3
01	ABOUO, Charles	4-2	58	14.5	8-20	.400	2-5	.400	10-12	.833	8	9	17	4.3	4	0	5	4	4	5	28	7.0
10	LOYD, JR., Michael	4-0	69	17.3	10-14	.714	5-8	.625	2-4	.500	0	7	7	1.8	3	0	5	7	0	2	27	6.8
54	MILES, Chris	4-4	63	15.8	10-17	.588	0-0	.000	5-6	.833	6	9	15	3.8	4	0	3	2	1	0	25	6.3
23	HAWS, Tyler	4-2	89	22.3	7-21	.333	0-4	.000	9-12	.750	5	14	19	4.8	7	0	9	2	2	4	23	5.8
34	HARTSOCK, Noah	4-0	69	17.3	9-13	.692	1-1	1.000	4-4	1.000	6	9	15	3.8	4	0	2	1	4	2	23	5.8
00	DAVIES, Brandon	4-0	53	13.3	8-12	.667	0-0	.000	7-10	.700	8	11	19	4.8	10	0	1	4	3	2	23	5.8
15	ANDERSON, James	4-0	14	3.5	3-4	.750	0-0	.000	1-2	.500	2	2	4	1.0	4	0	0	1	0	2	7	1.8
02	MORGAN, JR., Lamont	4-0	46	11.5	3-5	.600	0-0	.000	0-0	.000	0	2	2	0.5	2	0	7	3	0	1	6	1.5
12	MAGNUSSON, Logan	4-0	20	5.0	2-5	.400	1-2	.500	0-0	.000	3	7	10	2.5	0	0	2	1	0	0	5	1.3
13	ZYLSTRA, Brock	3-0	8	2.7	1-3	.333	0-1	.000	0-0	.000	0	1	1	0.3	1	0	0	0	0	0	2	0.7
	Team										5	3	8									
	Total	4	800		119-248	.480	37-82	.451	76-93	.817	55	115	170	42.5	65	0	69	42	16	43	351	87.8
	Opponents	4	800		79-223	.354	22-59	.373	54-81	.667	48	82	130	32.5	75	0	38	71	11	28	234	58.5

TEAM STATISTICS	BY	OPP
SCORING	351	234
Points per game	87.8	58.5
Scoring margin	+29.3	-
FIELD GOALS-ATT	119-248	79-223
Field goal pct	.480	.354
3 POINT FG-ATT	37-82	22-59
3-point FG pct	.451	.373
3-pt FG made per game	9.3	5.5
FREE THROWS-ATT	76-93	54-81
Free throw pct	.817	.667
F-Throws made per game	19.0	13.5
REBOUNDS	170	130
Rebounds per game	42.5	32.5
Rebounding margin	+10.0	-
ASSISTS	69	38
Assists per game	17.3	9.5
TURNOVERS	42	71
Turnovers per game	10.5	17.8
Turnover margin	+7.3	-
Assist/turnover ratio	1.6	0.5
STEALS	43	28
Steals per game	10.8	7.0
BLOCKS	16	11
Blocks per game	4.0	2.8
ATTENDANCE	46401	0
Home games-Avg/Game	4-11600	0-0
Neutral site-Avg/Game	-	0-0

Score by Periods	1st	2nd	Totals
BYU Cougars	170	181	351
Opponents	105	129	234

Date	Opponent		Score	Att.
11/13/09	BRADLEY BRAVES	W	70-60	16276
11/17/09	IDAHO STATE	W	87-53	8637
11/24/09	SOUTHERN	W	107-51	9596
11/27/09	WEBER STATE	W	87-70	11892

^{* -} Conference game

2009-10 SEASON STATISTICS BYU Cougars Combined Team Statistics (as of Dec 02, 2009) Away games

RECORD:	OVERALL	HOME	AWAY	NEUTRAL
ALL GAMES	1-1	0-0	1-1	0-0
CONFERENCE	0-0	0-0	0-0	0-0
NON-CONFERENCE	1-1	0-0	1-1	0-0

					Tota		3-Poi	nt	F-Thr	ow	F	Rebou	nds									
##	Player	gp-gs	min	avg	fg-fga	fg%	3fg-fga	3fg%	ft-fta	ft%	off	def	tot	avg	pf	dq	а	to	blk	stl	pts	avg
32	FREDETTE, Jimmer	2-2	67	33.5	14-29	.483	3-8	.375	8-8	1.000	2	5	7	3.5	3	0	10	5	1	3	39	19.5
24	TAVERNARI, Jonathan	2-2	55	27.5	8-25	.320	4-12	.333	1-2	.500	1	12	13	6.5	2	0	2	1	0	3	21	10.5
23	HAWS, Tyler	2-2	51	25.5	8-16	.500	0-3	.000	4-5	.800	2	1	3	1.5	5	0	1	2	0	2	20	10.0
04	EMERY, Jackson	2-2	53	26.5	6-13	.462	3-10	.300	4-6	.667	2	4	6	3.0	6	0	2	2	1	4	19	9.5
54	MILES, Chris	2-2	25	12.5	5-9	.556	0-0	.000	1-1	1.000	1	5	6	3.0	6	0	1	0	1	0	11	5.5
34	HARTSOCK, Noah	2-0	48	24.0	4-7	.571	0-0	.000	1-1	1.000	3	8	11	5.5	5	0	1	2	3	1	9	4.5
01	ABOUO, Charles	2-0	29	14.5	2-4	.500	0-0	.000	3-5	.600	1	2	3	1.5	6	0	0	4	0	1	7	3.5
00	DAVIES, Brandon	2-0	17	8.5	3-4	.750	0-0	.000	0-0	.000	0	1	1	0.5	2	0	1	2	0	0	6	3.0
10	LOYD, JR., Michael	2-0	25	12.5	2-3	.667	2-2	1.000	0-0	.000	0	0	0	0.0	2	0	0	0	0	0	6	3.0
02	MORGAN, JR., Lamont	2-0	13	6.5	2-3	.667	0-0	.000	0-0	.000	1	1	2	1.0	0	0	5	1	0	1	4	2.0
13	ZYLSTRA, Brock	2-0	2	1.0	1-1	1.000	0-0	.000	0-0	.000	0	0	0	0.0	0	0	0	0	0	0	2	1.0
12	MAGNUSSON, Logan	2-0	3	1.5	0-0	.000	0-0	.000	0-0	.000	0	1	1	0.5	0	0	0	0	0	0	0	0.0
15	ANDERSON, James	2-0	12	6.0	0-1	.000	0-0	.000	0-0	.000	3	1	4	2.0	3	0	0	0	0	0	0	0.0
	Team										2	0	2									
	Total	2	400		55-115	.478	12-35	.343	22-28	.786	18	41	59	29.5	40	0	23	19	6	15	144	72.0
	Opponents	2	400		43-105	.410	8-25	.320	42-55	.764	28	46	74	37.0	36	1	30	29	6	9	136	68.0

TEAM STATISTICS	ВҮ	OPP
SCORING	144	136
Points per game	72.0	68.0
Scoring margin	+4.0	-
FIELD GOALS-ATT	55-115	43-105
Field goal pct	.478	.410
3 POINT FG-ATT	12-35	8-25
3-point FG pct	.343	.320
3-pt FG made per game	6.0	4.0
FREE THROWS-ATT	22-28	42-55
Free throw pct	.786	.764
F-Throws made per game	11.0	21.0
REBOUNDS	59	74
Rebounds per game	29.5	37.0
Rebounding margin	-7.5	-
ASSISTS	23	30
Assists per game	11.5	15.0
TURNOVERS	19	29
Turnovers per game	9.5	14.5
Turnover margin	+5.0	-
Assist/turnover ratio	1.2	1.0
STEALS	15	9
Steals per game	7.5	4.5
BLOCKS	6	6
Blocks per game	3.0	3.0
ATTENDANCE	0	16161
Home games-Avg/Game	0-0	2-8080
Neutral site-Avg/Game	-	0-0

Score by Periods	1st	2nd	Totals
BYU Cougars	76	68	144
Opponents	63	73	136

Date	Opponent		Score	Att.
11/20/09	at Hawai`i	W	83-65	5891
12-02-09	at Utah State	L	61-71	10270

^{* -} Conference game

2009-10 SEASON STATISTICS BYU Cougars Combined Team Statistics (as of Dec 05, 2009) Neutral site games

RECORD:	OVERALL	HOME	AWAY	NEUTRAL
ALL GAMES	1-0	0-0	0-0	1-0
CONFERENCE	0-0	0-0	0-0	0-0
NON-CONFERENCE	1-0	0-0	0-0	1-0

					Tota	l	3-Poi	nt	F-Thr	ow	F	Rebou	nds									
##	Player	gp-gs	min	avg	fg-fga	fg%	3fg-fga	3fg%	ft-fta	ft%	off	def	tot	avg	pf	dq	а	to	blk	stl	pts	avg
04	EMERY, Jackson	1-1	29	29.0	5-7	.714	3-5	.600	1-1	1.000	0	4	4	4.0	3	0	2	3	0	4	14	14.0
32	FREDETTE, Jimmer	1-1	28	28.0	4-8	.500	1-2	.500	4-4	1.000	0	3	3	3.0	1	0	6	5	0	2	13	13.0
23	HAWS, Tyler	1-1	26	26.0	5-8	.625	0-3	.000	2-2	1.000	0	0	0	0.0	2	0	0	1	0	0	12	12.0
24	TAVERNARI, Jonathan	1-0	25	25.0	4-9	.444	2-5	.400	0-0	.000	0	2	2	2.0	2	0	0	0	0	0	10	10.0
02	MORGAN, JR., Lamont	1-0	12	12.0	2-2	1.000	1-1	1.000	0-0	.000	0	0	0	0.0	0	0	3	0	0	1	5	5.0
54	MILES, Chris	1-1	15	15.0	2-4	.500	0-0	.000	1-1	1.000	1	2	3	3.0	4	0	0	0	1	0	5	5.0
00	DAVIES, Brandon	1-0	15	15.0	1-2	.500	0-0	.000	2-2	1.000	0	3	3	3.0	3	0	0	4	1	0	4	4.0
01	ABOUO, Charles	1-0	8	8.0	1-4	.250	0-1	.000	2-2	1.000	1	1	2	2.0	0	0	1	1	0	1	4	4.0
34	HARTSOCK, Noah	1-1	28	28.0	1-2	.500	0-0	.000	0-0	.000	0	5	5	5.0	2	0	2	0	2	2	2	2.0
13	ZYLSTRA, Brock	1-0	2	2.0	0-0	.000	0-0	.000	0-0	.000	0	0	0	0.0	0	0	0	0	0	0	0	0.0
12	MAGNUSSON, Logan	1-0	3	3.0	0-1	.000	0-0	.000	0-0	.000	0	1	1	1.0	1	0	1	0	0	0	0	0.0
10	LOYD, JR., Michael	1-0	5	5.0	0-0	.000	0-0	.000	0-0	.000	0	0	0	0.0	0	0	0	0	0	0	0	0.0
15	ANDERSON, James	1-0	4	4.0	0-2	.000	0-0	.000	0-0	.000	0	1	1	1.0	1	0	0	0	0	0	0	0.0
	Team										1	2	3									
	Total	1	200		25-49	.510	7-17	.412	12-12	1.000	3	24	27	27.0	19	0	15	14	4	10	69	69.0
	Opponents	1	200		16-46	.348	2-11	.182	9-19	.474	10	21	31	31.0	16	0	9	19	0	4	43	43.0

TEAM STATISTICS	ВҮ	OPP
SCORING	69	43
Points per game	69.0	43.0
Scoring margin	+26.0	-
FIELD GOALS-ATT	25-49	16-46
Field goal pct	.510	.348
3 POINT FG-ATT	7-17	2-11
3-point FG pct	.412	.182
3-pt FG made per game	7.0	2.0
FREE THROWS-ATT	12-12	9-19
Free throw pct	1.000	.474
F-Throws made per game	12.0	9.0
REBOUNDS	27	31
Rebounds per game	27.0	31.0
Rebounding margin	-4.0	-
ASSISTS	15	9
Assists per game	15.0	9.0
TURNOVERS	14	19
Turnovers per game	14.0	19.0
Turnover margin	+5.0	-
Assist/turnover ratio	1.1	0.5
STEALS	10	4
Steals per game	10.0	4.0
BLOCKS	4	0
Blocks per game	4.0	0.0
ATTENDANCE	0	10106
Home games-Avg/Game	0-0	0-0
Neutral site-Avg/Game	-	1-10106

Score by Periods	1st	2nd	Totals
BYU Cougars	35	34	69
Opponents	24	19	43

Date	Opponent		Score	Att.
12/05/09	vs San Francisco	W	69-43	10106

^{* -} Conference game

2009-10 SEASON STATISTICS BYU Cougars Category Leaders (as of Dec 05, 2009) All games

Points	G	Pts	Pts/G	Scoring Average	G	Pts	Avg/G
FREDETTE, Jimmer	7	134	19.1	FREDETTE, Jimmer	7	134	19.1
EMERY, Jackson	7	88	12.6	EMERY, Jackson	7	88	12.6
TAVERNARI, Jonathan	7	76	10.9	TAVERNARI, Jonathan	7	76	10.9
HAWS, Tyler	7	55	7.9	HAWS, Tyler	7	55	7.9
MILES, Chris	7	41	5.9	MILES, Chris	7	41	5.9
ABOUO, Charles	7	39	5.6	ABOUO, Charles	7	39	5.6
HARTSOCK, Noah	7	34	4.9	HARTSOCK, Noah	7	34	4.9
LOYD, JR., Michael	7	33	4.7	DAVIES, Brandon	7	33	4.7
DAVIES, Brandon	7	33	4.7	LOYD, JR., Michael	7	33	4.7
MORGAN, JR., Lamont	7	15	2.1	MORGAN, JR., Lamont	7	15	2.1
ANDERSON, James	7	7	1.0	ANDERSON, James	7	7	1.0
MAGNUSSON, Logan	7	5	0.7	MAGNUSSON, Logan	7	5	0.7
FG Percentage	FG	Att	Pct	Field Goal Attempts	G	Att	Att/G
LOYD, JR., Michael	12	17	.706	FREDETTE, Jimmer	7	88	12.6
MORGAN, JR., Lamont	7	10	.700	TAVERNARI, Jonathan	7	86	12.3
DAVIES, Brandon	12	18	.667	EMERY, Jackson	7	51	7.3
HARTSOCK, Noah	14	22	.636	HAWS, Tyler	7	45	6.4
MILES, Chris	17	30	.567	MILES, Chris	7	30	4.3
EMERY, Jackson	28	51	.549	,			
ZYLSTRA, Brock	2	4	.500	Field Goals Made	G	Made	Made/G
FREDETTE, Jimmer	41	88	.466	FREDETTE, Jimmer	7	41	5.9
HAWS, Tyler	20	45	.444	TAVERNARI, Jonathan	7	30	4.3
ANDERSON, James	3	7	.429	EMERY, Jackson	7	28	4.0
ABOUO, Charles	11	28	.393	HAWS, Tyler	7	20	2.9
TAVERNARI, Jonathan	30	86	.349	MILES, Chris	7	17	2.4
3-Point Percentage	3FG	Att	Pct	3-Point FG Attempts	G	Att	Att/G
MORGAN, JR., Lamont	1	1	1.000	TAVERNARI, Jonathan	7	40	5.7
			1.000	EMERY, Jackson	7	00	5.4
HARTSOCK, Noah	1	1	1.000		,	38	
HARTSOCK, Noah LOYD, JR., Michael	1 7		.700	FREDETTE, Jimmer	, 7	38 25	3.6
LOYD, JR., Michael	7	10	.700	FREDETTE, Jimmer HAWS, Tyler			
LOYD, JR., Michael EMERY, Jackson				HAWS, Tyler	7	25	3.6
LOYD, JR., Michael	7 20	10 38 2	.700 .526		7 7	25 10	3.6 1.4
LOYD, JR., Michael EMERY, Jackson MAGNUSSON, Logan	7 20 1	10 38	.700 .526 .500	HAWS, Tyler	7 7	25 10	3.6 1.4 1.4
LOYD, JR., Michael EMERY, Jackson MAGNUSSON, Logan FREDETTE, Jimmer	7 20 1 12	10 38 2 25	.700 .526 .500 .480	HAWS, Tyler LOYD, JR., Michael 3-Point FG Made	7 7 7	25 10 10	3.6 1.4
LOYD, JR., Michael EMERY, Jackson MAGNUSSON, Logan FREDETTE, Jimmer ABOUO, Charles TAVERNARI, Jonathan	7 20 1 12 2	10 38 2 25 6 40	.700 .526 .500 .480 .333 .300	HAWS, Tyler LOYD, JR., Michael 3-Point FG Made EMERY, Jackson	7 7 7 G	25 10 10 Made 20	3.6 1.4 1.4 Made/G 2.9
LOYD, JR., Michael EMERY, Jackson MAGNUSSON, Logan FREDETTE, Jimmer ABOUO, Charles TAVERNARI, Jonathan HAWS, Tyler	7 20 1 12 2 12	10 38 2 25 6	.700 .526 .500 .480 .333	HAWS, Tyler LOYD, JR., Michael 3-Point FG Made	7 7 7 G	25 10 10 Made 20 12	3.6 1.4 1.4 Made/G 2.9 1.7
LOYD, JR., Michael EMERY, Jackson MAGNUSSON, Logan FREDETTE, Jimmer ABOUO, Charles TAVERNARI, Jonathan	7 20 1 12 2 12 0	10 38 2 25 6 40 10	.700 .526 .500 .480 .333 .300	HAWS, Tyler LOYD, JR., Michael 3-Point FG Made EMERY, Jackson FREDETTE, Jimmer	7 7 7 G 7 7	25 10 10 Made 20 12 12	3.6 1.4 1.4 Made/G 2.9 1.7 1.7
LOYD, JR., Michael EMERY, Jackson MAGNUSSON, Logan FREDETTE, Jimmer ABOUO, Charles TAVERNARI, Jonathan HAWS, Tyler	7 20 1 12 2 12 0	10 38 2 25 6 40 10	.700 .526 .500 .480 .333 .300	HAWS, Tyler LOYD, JR., Michael 3-Point FG Made EMERY, Jackson FREDETTE, Jimmer TAVERNARI, Jonathan	7 7 7 G 7 7	25 10 10 Made 20 12	3.6 1.4 1.4 Made/G 2.9 1.7
LOYD, JR., Michael EMERY, Jackson MAGNUSSON, Logan FREDETTE, Jimmer ABOUO, Charles TAVERNARI, Jonathan HAWS, Tyler	7 20 1 12 2 12 0	10 38 2 25 6 40 10	.700 .526 .500 .480 .333 .300	HAWS, Tyler LOYD, JR., Michael 3-Point FG Made EMERY, Jackson FREDETTE, Jimmer TAVERNARI, Jonathan LOYD, JR., Michael	7 7 7 G 7 7 7	25 10 10 Made 20 12 12 7	3.6 1.4 1.4 Made/G 2.9 1.7 1.7
LOYD, JR., Michael EMERY, Jackson MAGNUSSON, Logan FREDETTE, Jimmer ABOUO, Charles TAVERNARI, Jonathan HAWS, Tyler ZYLSTRA, Brock	7 20 1 12 2 12 0	10 38 2 25 6 40 10	.700 .526 .500 .480 .333 .300 .000	HAWS, Tyler LOYD, JR., Michael 3-Point FG Made EMERY, Jackson FREDETTE, Jimmer TAVERNARI, Jonathan LOYD, JR., Michael ABOUO, Charles	7 7 7 G 7 7 7	25 10 10 Made 20 12 12 7 2	3.6 1.4 1.4 Made/G 2.9 1.7 1.7 1.0 0.3
LOYD, JR., Michael EMERY, Jackson MAGNUSSON, Logan FREDETTE, Jimmer ABOUO, Charles TAVERNARI, Jonathan HAWS, Tyler ZYLSTRA, Brock	7 20 1 12 2 12 0 0	10 38 2 25 6 40 10 1	.700 .526 .500 .480 .333 .300 .000	HAWS, Tyler LOYD, JR., Michael 3-Point FG Made EMERY, Jackson FREDETTE, Jimmer TAVERNARI, Jonathan LOYD, JR., Michael ABOUO, Charles Free Throw Attempts	7 7 7 G 7 7 7 7	25 10 10 Made 20 12 12 7 2	3.6 1.4 1.4 Made/G 2.9 1.7 1.7 1.0 0.3 Att/G
LOYD, JR., Michael EMERY, Jackson MAGNUSSON, Logan FREDETTE, Jimmer ABOUO, Charles TAVERNARI, Jonathan HAWS, Tyler ZYLSTRA, Brock Free Throw Percent HARTSOCK, Noah	7 20 1 12 2 12 0 0	10 38 2 25 6 40 10 1	.700 .526 .500 .480 .333 .300 .000 .000	HAWS, Tyler LOYD, JR., Michael 3-Point FG Made EMERY, Jackson FREDETTE, Jimmer TAVERNARI, Jonathan LOYD, JR., Michael ABOUO, Charles Free Throw Attempts FREDETTE, Jimmer	7 7 7 G 7 7 7 7 7 7 7 7 7 7 7 7 7 7 7 7 7 7 7	25 10 10 Made 20 12 12 7 2 Att	3.6 1.4 1.4 Made/G 2.9 1.7 1.7 1.0 0.3 Att/G 6.1
LOYD, JR., Michael EMERY, Jackson MAGNUSSON, Logan FREDETTE, Jimmer ABOUO, Charles TAVERNARI, Jonathan HAWS, Tyler ZYLSTRA, Brock Free Throw Percent HARTSOCK, Noah FREDETTE, Jimmer MILES, Chris	7 20 1 12 2 12 0 0 0	10 38 2 25 6 40 10 1	.700 .526 .500 .480 .333 .300 .000 .000 .000	HAWS, Tyler LOYD, JR., Michael 3-Point FG Made EMERY, Jackson FREDETTE, Jimmer TAVERNARI, Jonathan LOYD, JR., Michael ABOUO, Charles Free Throw Attempts FREDETTE, Jimmer ABOUO, Charles	7 7 7 G 7 7 7 7 7 7 7 7 7	25 10 10 Made 20 12 12 7 2 Att 43 19	3.6 1.4 1.4 Made/G 2.9 1.7 1.7 1.0 0.3 Att/G 6.1 2.7 2.7
LOYD, JR., Michael EMERY, Jackson MAGNUSSON, Logan FREDETTE, Jimmer ABOUO, Charles TAVERNARI, Jonathan HAWS, Tyler ZYLSTRA, Brock Free Throw Percent HARTSOCK, Noah FREDETTE, Jimmer MILES, Chris EMERY, Jackson	7 20 1 12 2 12 0 0 0 FG 5 40 7	10 38 2 25 6 40 10 1 1 Att 5 43 8 15	.700 .526 .500 .480 .333 .300 .000 .000 .000	HAWS, Tyler LOYD, JR., Michael 3-Point FG Made EMERY, Jackson FREDETTE, Jimmer TAVERNARI, Jonathan LOYD, JR., Michael ABOUO, Charles Free Throw Attempts FREDETTE, Jimmer ABOUO, Charles HAWS, Tyler EMERY, Jackson	7 7 7 7 G 7 7 7 7 7 7 7 7 7	25 10 10 Made 20 12 12 7 2 Att 43 19 19	3.6 1.4 1.4 Made/G 2.9 1.7 1.7 1.0 0.3 Att/G 6.1 2.7 2.7 2.1
LOYD, JR., Michael EMERY, Jackson MAGNUSSON, Logan FREDETTE, Jimmer ABOUO, Charles TAVERNARI, Jonathan HAWS, Tyler ZYLSTRA, Brock Free Throw Percent HARTSOCK, Noah FREDETTE, Jimmer MILES, Chris	7 20 1 12 2 12 0 0 0	10 38 2 25 6 40 10 1 1 Att 5 43 8 15	.700 .526 .500 .480 .333 .300 .000 .000 .000	HAWS, Tyler LOYD, JR., Michael 3-Point FG Made EMERY, Jackson FREDETTE, Jimmer TAVERNARI, Jonathan LOYD, JR., Michael ABOUO, Charles Free Throw Attempts FREDETTE, Jimmer ABOUO, Charles HAWS, Tyler	7 7 7 7 G 7 7 7 7 7 7 7 7 7	25 10 10 Made 20 12 12 7 2 Att 43 19	3.6 1.4 1.4 Made/G 2.9 1.7 1.7 1.0 0.3 Att/G 6.1 2.7 2.7
LOYD, JR., Michael EMERY, Jackson MAGNUSSON, Logan FREDETTE, Jimmer ABOUO, Charles TAVERNARI, Jonathan HAWS, Tyler ZYLSTRA, Brock Free Throw Percent HARTSOCK, Noah FREDETTE, Jimmer MILES, Chris EMERY, Jackson HAWS, Tyler ABOUO, Charles	7 20 1 12 2 12 0 0 0 FG 5 40 7 12 15	10 38 2 25 6 40 10 1 1 Att 5 43 8 15 19	.700 .526 .500 .480 .333 .300 .000 .000 .000 Pct 1.000 .930 .875 .800 .789 .789	HAWS, Tyler LOYD, JR., Michael 3-Point FG Made EMERY, Jackson FREDETTE, Jimmer TAVERNARI, Jonathan LOYD, JR., Michael ABOUO, Charles Free Throw Attempts FREDETTE, Jimmer ABOUO, Charles HAWS, Tyler EMERY, Jackson DAVIES, Brandon	7 7 7 7 7 7 7 7 7 7 7 7 7 7	25 10 10 Made 20 12 12 7 2 Att 43 19 19 15 12	3.6 1.4 1.4 Made/G 2.9 1.7 1.7 1.0 0.3 Att/G 6.1 2.7 2.7 2.1 1.7
LOYD, JR., Michael EMERY, Jackson MAGNUSSON, Logan FREDETTE, Jimmer ABOUO, Charles TAVERNARI, Jonathan HAWS, Tyler ZYLSTRA, Brock Free Throw Percent HARTSOCK, Noah FREDETTE, Jimmer MILES, Chris EMERY, Jackson HAWS, Tyler ABOUO, Charles DAVIES, Brandon	7 20 1 12 2 12 0 0 0 FG 5 40 7 12 15 15	10 38 2 25 6 40 10 1 1 Att 5 43 8 15 19 19	.700 .526 .500 .480 .333 .300 .000 .000 .000 Pct 1.000 .930 .875 .800 .789 .789	HAWS, Tyler LOYD, JR., Michael 3-Point FG Made EMERY, Jackson FREDETTE, Jimmer TAVERNARI, Jonathan LOYD, JR., Michael ABOUO, Charles Free Throw Attempts FREDETTE, Jimmer ABOUO, Charles HAWS, Tyler EMERY, Jackson DAVIES, Brandon Free Throws Made	7 7 7 7 G 7 7 7 7 7 7 7 7 7	25 10 10 Made 20 12 12 7 2 Att 43 19 19	3.6 1.4 1.4 Made/G 2.9 1.7 1.7 1.0 0.3 Att/G 6.1 2.7 2.7 2.1 1.7
LOYD, JR., Michael EMERY, Jackson MAGNUSSON, Logan FREDETTE, Jimmer ABOUO, Charles TAVERNARI, Jonathan HAWS, Tyler ZYLSTRA, Brock Free Throw Percent HARTSOCK, Noah FREDETTE, Jimmer MILES, Chris EMERY, Jackson HAWS, Tyler ABOUO, Charles DAVIES, Brandon TAVERNARI, Jonathan	7 20 1 12 2 12 0 0 0 FG 5 40 7 12 15 15	10 38 2 25 6 40 10 1 1 Att 5 43 8 15 19 19 12 6	.700 .526 .500 .480 .333 .300 .000 .000 Pct 1.000 .930 .875 .800 .789 .789 .750 .667	HAWS, Tyler LOYD, JR., Michael 3-Point FG Made EMERY, Jackson FREDETTE, Jimmer TAVERNARI, Jonathan LOYD, JR., Michael ABOUO, Charles Free Throw Attempts FREDETTE, Jimmer ABOUO, Charles HAWS, Tyler EMERY, Jackson DAVIES, Brandon Free Throws Made FREDETTE, Jimmer	7 7 7 7 7 7 7 7 7 7 7 7 7 7 7 7 7 7 7	25 10 10 Made 20 12 12 7 2 Att 43 19 19 15 12 Made	3.6 1.4 1.4 Made/G 2.9 1.7 1.7 1.0 0.3 Att/G 6.1 2.7 2.7 2.1 1.7 Made/G 5.7
LOYD, JR., Michael EMERY, Jackson MAGNUSSON, Logan FREDETTE, Jimmer ABOUO, Charles TAVERNARI, Jonathan HAWS, Tyler ZYLSTRA, Brock Free Throw Percent HARTSOCK, Noah FREDETTE, Jimmer MILES, Chris EMERY, Jackson HAWS, Tyler ABOUO, Charles DAVIES, Brandon TAVERNARI, Jonathan LOYD, JR., Michael	7 20 1 12 2 12 0 0 0 FG 5 40 7 12 15 15 9 4	10 38 2 25 6 40 10 1 1 Att 5 43 8 15 19 19 12 6 4	.700 .526 .500 .480 .333 .300 .000 .000 Pct 1.000 .930 .875 .800 .789 .750 .667 .500	HAWS, Tyler LOYD, JR., Michael 3-Point FG Made EMERY, Jackson FREDETTE, Jimmer TAVERNARI, Jonathan LOYD, JR., Michael ABOUO, Charles Free Throw Attempts FREDETTE, Jimmer ABOUO, Charles HAWS, Tyler EMERY, Jackson DAVIES, Brandon Free Throws Made FREDETTE, Jimmer ABOUO, Charles	7 7 7 7 7 7 7 7 7 7 7 7 7 7 7 7 7 7 7	25 10 10 Made 20 12 12 7 2 Att 43 19 19 15 12 Made 40 15	3.6 1.4 1.4 Made/G 2.9 1.7 1.7 1.0 0.3 Att/G 6.1 2.7 2.7 2.1 1.7 Made/G 5.7 2.1
LOYD, JR., Michael EMERY, Jackson MAGNUSSON, Logan FREDETTE, Jimmer ABOUO, Charles TAVERNARI, Jonathan HAWS, Tyler ZYLSTRA, Brock Free Throw Percent HARTSOCK, Noah FREDETTE, Jimmer MILES, Chris EMERY, Jackson HAWS, Tyler ABOUO, Charles DAVIES, Brandon TAVERNARI, Jonathan	7 20 1 12 2 12 0 0 0 FG 5 40 7 12 15 15 9 4 2	10 38 2 25 6 40 10 1 1 Att 5 43 8 15 19 19 12 6	.700 .526 .500 .480 .333 .300 .000 .000 Pct 1.000 .930 .875 .800 .789 .789 .750 .667	HAWS, Tyler LOYD, JR., Michael 3-Point FG Made EMERY, Jackson FREDETTE, Jimmer TAVERNARI, Jonathan LOYD, JR., Michael ABOUO, Charles Free Throw Attempts FREDETTE, Jimmer ABOUO, Charles HAWS, Tyler EMERY, Jackson DAVIES, Brandon Free Throws Made FREDETTE, Jimmer	7 7 7 7 7 7 7 7 7 7 7 7 7 7 7 7 7 7 7	25 10 10 Made 20 12 12 7 2 Att 43 19 19 15 12 Made	3.6 1.4 1.4 Made/G 2.9 1.7 1.7 1.0 0.3 Att/G 6.1 2.7 2.7 2.1 1.7 Made/G 5.7

2009-10 SEASON STATISTICS BYU Cougars Category Leaders (as of Dec 05, 2009) All games

Rebounds	G	Reb	Reb/G	Assists	G	No.	Ast/G
TAVERNARI, Jonathan	7	36	5.1	FREDETTE, Jimmer	7	39	5.6
HARTSOCK, Noah	7	31	4.4	MORGAN, JR., Lamont	7	15	2.1
EMERY, Jackson	7	29	4.1	EMERY, Jackson	7	12	1.7
MILES, Chris	7	24	3.4	HAWS, Tyler	7	10	1.4
DAVIES, Brandon	7	23	3.3	ABOUO, Charles	7	6	0.9
FREDETTE, Jimmer	7	23	3.3	TAVERNARI, Jonathan	7	6	0.9
Rebound Average	G	Reb	Avg/G	Steals	G	No.	StI/G
TAVERNARI, Jonathan	7	36	5.1	EMERY, Jackson	7	19	2.7
HARTSOCK, Noah	7	31	4.4	FREDETTE, Jimmer	7	13	1.9
EMERY, Jackson	7	29	4.1	TAVERNARI, Jonathan	7	9	1.3
MILES, Chris	7	24	3.4	ABOUO, Charles	7	7	1.0
DAVIES, Brandon	7	23	3.3	HAWS, Tyler	7	6	0.9
FREDETTE, Jimmer	7	23	3.3	•			
Offensive Rebounds	G	No.	Avg/G	Blocked Shots	G	No.	Blk/G
ABOUO, Charles	7	10	1.4	HARTSOCK, Noah	7	9	1.3
HARTSOCK, Noah	7	9	1.3	DAVIES, Brandon	7	4	0.6
DAVIES, Brandon	7	8	1.1	ABOUO, Charles	7	4	0.6
MILES, Chris	7	8	1.1	MILES, Chris	7	3	0.4
HAWS, Tyler	7	7	1.0	HAWS, Tyler	7	2	0.3
FREDETTE, Jimmer	7	7	1.0	FREDETTE, Jimmer	7	2	0.3
Defensive Rebounds	G	No.	Avg/G	Minutes	G	No.	Min/G
TAVERNARI, Jonathan	7	31	4.4	FREDETTE, Jimmer	7	212	30.3
EMERY, Jackson	7	24	3.4	TAVERNARI, Jonathan	7	181	25.9
HARTSOCK, Noah	7	22	3.1	EMERY, Jackson	7	175	25.0
FREDETTE, Jimmer	7	16	2.3	HAWS, Tyler	7	166	23.7
MILES, Chris	7	16	2.3	HARTSOCK, Noah	7	145	20.7
Fouls	G	No.	Per/G	Turnovers	G	No.	TO/G
EMERY, Jackson	7	23	3.3	FREDETTE, Jimmer	7	17	2.4
DAVIES, Brandon	7	15	2.1	EMERY, Jackson	7	10	1.4
HAWS, Tyler	7	14	2.0	DAVIES, Brandon	7	10	1.4
MILES, Chris	7	14	2.0	ABOUO, Charles	7	9	1.3
TAVERNARI, Jonathan	7	13	1.9	LOYD, JR., Michael	7	7	1.0
Foulouts	G	No.					

2009-10 SEASON STATISTICS BYU Cougars Overall/Conference Statistics (as of Dec 05, 2009) All games

				Ov	erall Sta	tistics								Confe	erence	Statistics	•				
SUMMARY	gp-gs ı	min/g	fg%	3fg%	ft%	r/g	a/g	stl	blk	pts/g	gp-gs	min/g	fg%	3fg%	ft%	r/g	a/g	s	tl b	lk	pts/g
FREDETTE, Jimmer	7-7	30.3	.466	.480	.930	3.3	5.6	13	2	19.1	<u> </u>										
EMERY, Jackson	7-7	25.0	.549	.526	.800	4.1	1.7	19	1	12.6											
TAVERNARI, Jonathan	7-6	25.9	.349	.300	.667	5.1	0.9	9	1	10.9											
HAWS, Tyler	7-5	23.7	.444	.000	.789	3.1	1.4	6	2	7.9											
MILES, Chris	7-7	14.7	.567	.000	.875	3.4	0.6	0	3	5.9											
ABOUO, Charles	7-2	13.6	.393	.333	.789	3.1	0.9	7	4	5.6											
HARTSOCK, Noah	7-1	20.7	.636	1.000	1.000	4.4	0.7	5	9	4.9											
LOYD, JR., Michael	7-0	14.1	.706	.700	.500	1.0	0.7	2	0	4.7											
DAVIES, Brandon	7-0	12.1	.667	.000	.750	3.3	0.3	2	4	4.7											
MORGAN, JR., Lamont	7-0	10.1	.700	1.000	.000	0.6	2.1	3	0	2.1											
ANDERSON, James	7-0	4.3	.429	.000	.500	1.3	0.0	2	0	1.0											
MAGNUSSON, Logan	7-0	3.7	.333	.500	.000	1.7	0.4	0	0	0.7											
ZYLSTRA, Brock	6-0	2.0	.500	.000	.000	0.2	0.0	0	0	0.7											
Totals	7	2.0	.483	.418	.827		15.3	68	26	80.6	0		.000	.000	.000	0.0	0.0		0	0	0.0
Opponent	7		.369	.337	.677		11.0	41	17	59.0	0		.000	.000	.000	0.0	0.0		0	0	0.0
Оррополі	•		.000	.007	.011	00.0	11.0	71	"	00.0	Ū		.000	.000	.000	0.0	0.0		Ü	•	0.0
				Ov	erall Sta	tistics								Confe	erence	Statistics	 3				
SCORING	fg-fga	fg	j % 3	3fg-fga	3fg%	ft-fta	ft%	, 0	pts	pts/g	fg-fga	fg	1 %	3fg-fga	3fg%	ft-ft	a 1	ft%	pts	i	pts/g
FREDETTE, Jimmer	41-88	.4	66	12-25	.480	40-43	.930) .	134	19.1											
EMERY, Jackson	28-51	.5	49	20-38	.526	12-15	.800)	88	12.6											
TAVERNARI, Jonathan	30-86	.3	49	12-40	.300	4-6	.667	7	76	10.9											
HAWS, Tyler	20-45	.4	44	0-10	.000	15-19	.789)	55	7.9											
MILES, Chris	17-30	.5	67	0-0	.000	7-8	.875	5	41	5.9											
ABOUO, Charles	11-28	.3	93	2-6	.333	15-19	.789	9	39	5.6											
HARTSOCK, Noah	14-22	.6	36	1-1	1.000	5-5	1.000)	34	4.9											
LOYD, JR., Michael	12-17		06	7-10	.700	2-4	.500)	33	4.7											
DAVIES, Brandon	12-18		67	0-0	.000	9-12	.750)	33	4.7											
MORGAN, JR., Lamont	7-10	.7		1-1	1.000	0-0	.000		15	2.1											
ANDERSON, James	3-7		29	0-0	.000	1-2			7	1.0											
MAGNUSSON, Logan	2-6		33	1-2	.500	0-0			5	0.7											
ZYLSTRA, Brock	2-4		00	0-1	.000	0-0			4	0.7											
Totals	199-412			56-134	.418	110-133	.827		564	80.6	0-0	.0	00	0-0	.000	0-	0 .0	000	0		0.0
Opponent	138-374		69	32-95	.337	105-155			413	59.0	0-0		00	0-0	.000	0-		000	0		0.0
					erall Sta											Statistics	3				
TOTALS	o-reb	d-reb	tota				to		a/to	hi pts	o-reb	d-reb	tota	l pf	fo	o a	t	0	a/to		hi pts
FREDETTE, Jimmer	7	16	23				17		2.3	25											
EMERY, Jackson	5	24	29				10		1.2	19											
TAVERNARI, Jonathan	5	31	36				6		1.0	17											
HAWS, Tyler	7	15	22				5		2.0	12											
MILES, Chris	8	16	24		- 0	4	2		2.0	14											
ABOUO, Charles	10	12	22	2 10	0		9		0.7	11											
HARTSOCK, Noah	9	22	31			5	3		1.7	8											
LOYD, JR., Michael	0	7	7	7 5	0	5	7		0.7	10											
DAVIES, Brandon	8	15	23	3 15	0	2	10		0.2	10											
MORGAN, JR., Lamont	1	3	4	1 2	2 0	15	4		3.8	5											
ANDERSON, James	5	4	9	9 8	0	0	1		0.0	4											
MAGNUSSON, Logan	3	9	12	2 1	0	3	1		3.0	3											
ZYLSTRA, Brock	0	1	1	1	0		0		0.0	2											
Totals	76	180	256	124	0	107	75		1.4	107	0	0	(0	(0 0		0	0.0		0
Opponent	86	149	235	127	' 1	77	119		0.6	71	0	0	(0	(0 0		0	0.0		0

2009-10 SEASON STATISTICS BYU Cougars Team Game-by-Game (as of Dec 05, 2009) All games

TEAM STATISTICS

				Total		3-Point	ers	Free thi	rows		Rebou	ınds								
Opponent	Date	Score		fg-fga	pct	3fg-fga	pct	ft-fta	pct	off	def	tot	avg	pf	а	t/o	blk	stl	pts	avg
BRADLEY BRAVES	11/13/09	70-60	W	22-55	.400	7-19	.368	19-27	.704	14	30	44	44.0	24	11	11	3	5	70	70.0
IDAHO STATE	11/17/09	87-53	W	30-64	.469	8-24	.333	19-22	.864	15	32	47	45.5	15	19	9	7	10	87	78.5
at Hawai`i	11/20/09	83-65	W	34-61	.557	6-17	.353	9-11	.818	11	16	27	39.3	19	15	10	3	11	83	80.0
SOUTHERN	11/24/09	107-51	W	42-78	.538	13-23	.565	10-11	.909	18	30	48	41.5	10	27	11	3	17	107	86.8
WEBER STATE	11/27/09	87-70	W	25-51	.490	9-16	.563	28-33	.848	8	23	31	39.4	16	12	11	3	11	87	86.8
at Utah State	12-02-09	61-71	L	21-54	.389	6-18	.333	13-17	.765	7	25	32	38.2	21	8	9	3	4	61	82.5
vs San Francisco	12/05/09	69-43	W	25-49	.510	7-17	.412	12-12	1.000	3	24	27	36.6	19	15	14	4	10	69	80.6
BYU Cougars		564		199-412	.483	56-134	.418	110-133	.827	76	180	256	36.6	124	107	75	26	68	564	80.6
Opponents		413		138-374	.369	32-95	.337	105-155	.677	86	149	235	33.6	127	77	119	17	41	413	59.0

Games played: 7 Points/game: 80.6 FG Pct: 48.3 3FG Pct: 41.8 FT Pct: 82.7 Rebounds/game: 36.6 Assists/game: 15.3 Turnovers/game: 10.7 Assist/turnover ratio: 1.4 Steals/game: 9.7

Steals/game: 9.7 Blocks/game: 3.7

2009-10 SEASON STATISTICS BYU Cougars Opponent Game-by-Game (as of Dec 05, 2009) All games

OPPONENT STATISTICS

				Total		3-Point	ers	Free thr	ows		Rebou	ınds								
Opponent	Date	Score		fg-fga	pct	3fg-fga	pct	ft-fta	pct	off	def	tot	avg	pf	а	t/o	blk	stl	pts	avg
BRADLEY BRAVES	11/13/09	70-60	W	18-50	.360	6-17	.353	18-27	.667	10	22	32	32.0	22	12	15	2	5	60	60.0
IDAHO STATE	11/17/09	87-53	W	17-56	.304	3-9	.333	16-22	.727	12	21	33	32.5	18	8	16	1	7	53	56.5
at Hawai`i	11/20/09	83-65	W	21-53	.396	4-12	.333	19-27	.704	19	18	37	34.0	17	15	20	2	4	65	59.3
SOUTHERN	11/24/09	107-51	W	20-57	.351	4-12	.333	7-13	.538	10	18	28	32.5	13	8	22	5	8	51	57.2
WEBER STATE	11/27/09	87-70	W	24-60	.400	9-21	.429	13-19	.684	16	21	37	33.4	22	10	18	3	8	70	59.8
at Utah State	12-02-09	61-71	L	22-52	.423	4-13	.308	23-28	.821	9	28	37	34.0	19	15	9	4	5	71	61.7
vs San Francisco	12/05/09	69-43	W	16-46	.348	2-11	.182	9-19	.474	10	21	31	33.6	16	9	19	0	4	43	59.0
Opponents		413		138-374	.369	32-95	.337	105-155	.677	86	149	235	33.6	127	77	119	17	41	413	59.0
BYU Cougars		564		199-412	.483	56-134	.418	110-133	.827	76	180	256	36.6	124	107	75	26	68	564	80.6

Games played: 7 Points/game: 59.0 FG Pct: 36.9 3FG Pct: 33.7 FT Pct: 67.7 Rebounds/game: 33.6 Assists/game: 11.0 Turnovers/game: 17.0 Assist/turnover ratio: 0.6 Steals/game: 5.9

Blocks/game: 2.4

2009-10 SEASON STATISTICS BYU Cougars Points-Rebounds-Assists (as of Dec 05, 2009) All games

				00	01	02	04	10	12	13
Opponent	Date	Score		DAVIES,BRA	ABOUO,CHAR	MORGAN,JR,	EMERY,JACK	LOYD,JR, M	MAGNUSSON,	ZYLSTRA,BR
BRADLEY BRAVES	11/13/09	70-60	W	3-3-0	4-5-0	0-0-0	5-6-2	10-4-0	0-2-1	DNP
IDAHO STATE	11/17/09	87-53	W	2-4-1	8-6-1	2-0-0	19-7-3	6-2-2	2-3-0	0-0-0
at Hawai`i	11/20/09	83-65	W	6-1-1	2-1-0	2-1-2	11-6-2	6-0-0	0-0-0	2-0-0
SOUTHERN	11/24/09	107-51	W	8-8-0	11-3-3	4-2-7	16-3-2	6-1-2	3-5-1	2-1-0
WEBER STATE	11/27/09	87-70	W	10-4-0	5-3-1	0-0-0	15-3-1	5-0-1	0-0-0	0-0-0
at Utah State	12-02-09	61-71	L	0-0-0	5-2-0	2-1-3	8-0-0	0-0-0	0-1-0	0-0-0
vs San Francisco	12/05/09	69-43	W	4-3-0	4-2-1	5-0-3	14-4-2	0-0-0	0-1-1	0-0-0
				15	23	24	32	34	54	
Opponent	Date	Score		15 ANDERSON,J	23 HAWS,TYLER	24 TAVERNARI,	32 FREDETTE,J	34 HARTSOCK,N	54 MILES,CHRI	
Opponent BRADLEY BRAVES	Date 11/13/09	Score 70-60	W							
			W W	ANDERSON,J	HAWS,TYLER	TAVERNARI,	FREDETTE,J	HARTSOCK,N	MILES,CHRI	
BRADLEY BRAVES	11/13/09	70-60		ANDERSON,J 0-0-0	HAWS,TYLER 4-7-2	TAVERNARI, 13-4-0	FREDETTE,J 25-5-4	HARTSOCK,N 4-2-0	MILES,CHRI 2-3-2	
BRADLEY BRAVES IDAHO STATE	11/13/09 11/17/09	70-60 87-53	W	0-0-0 3-2-0	HAWS,TYLER 4-7-2 9-5-6	13-4-0 4-6-2	25-5-4 22-3-2	4-2-0 6-5-2	2-3-2 4-4-0	
BRADLEY BRAVES IDAHO STATE at Hawai'i	11/13/09 11/17/09 11/20/09	70-60 87-53 83-65	W W	0-0-0 3-2-0 0-4-0	4-7-2 9-5-6 12-0-1	13-4-0 4-6-2 17-5-1	25-5-4 22-3-2 20-0-8	HARTSOCK,N 4-2-0 6-5-2 5-7-0	2-3-2 4-4-0 0-1-0	
BRADLEY BRAVES IDAHO STATE at Hawai`i SOUTHERN	11/13/09 11/17/09 11/20/09 11/24/09	70-60 87-53 83-65 107-51	W W	0-0-0 3-2-0 0-4-0 4-1-0	4-7-2 9-5-6 12-0-1 5-4-0	13-4-0 4-6-2 17-5-1 14-4-1	25-5-4 22-3-2 20-0-8 12-3-10	4-2-0 6-5-2 5-7-0 8-5-0	2-3-2 4-4-0 0-1-0 14-5-1	

2009-10 SEASON STATISTICS BYU Cougars Game-by-Game Highs (as of Dec 05, 2009) All games

Opponent	Date	Score	Points	Rebounds	Assists	Steals	Blocked shots
BRADLEY BRAVES	11/13/09	70-60	25-FREDETTE, Jimm	7-HAWS, Tyler	4-FREDETTE, Jimme	2-ABOUO, Charles	1-DAVIES, Brandon
							ABOUO, Charles HARTSOCK, Noah
IDAHO STATE	11/17/09	87-53	22-FREDETTE, Jimm	7-EMERY Jackson	6-HAWS, Tyler	3-FREDETTE, Jimme	,
IB/IIIO OI/IIL	11/1//00	07 00	22 111232112, 0111111	7 LIVILITY, GUORGOTT	o in tivo, i yioi	EMERY, Jackson	HARTSOCK, Noah
at Hawai`i	11/20/09	83-65	20-FREDETTE, Jimm	7-HARTSOCK, Noah	8-FREDETTE, Jimme	•	1-EMERY, Jackson
							HARTSOCK, Noah
							FREDETTE, Jimmer
SOUTHERN	11/24/09	107-51	16-EMERY, Jackson	8-DAVIES, Brandon	10-FREDETTE, Jimm	5-EMERY, Jackson	1-TAVERNARI, Jonat
							ABOUO, Charles DAVIES, Brandon
WEBER STATE	11/27/09	87-70	23-FREDETTE .limm	7-TAVERNARI, Jonat	7-FREDETTE .limme	2-TAVERNARI, Jonat	1-HARTSOCK, Noah
WEBERTOTATE	11/2//00	01 10	20111252112,0111111	7 17(1) 21 (17) (11), 001(01)	7 TTLDETTE, OIIIIIIO	HAWS, Tyler	ABOUO, Charles
						EMERY, Jackson	FREDETTE, Jimmer
at Utah State	12-02-09	61-71	19-FREDETTE, Jimm	8-TAVERNARI, Jonat	3-MORGAN, JR., La	1-EMERY, Jackson	2-HARTSOCK, Noah
						FREDETTE, Jimmer	
						HAWS, Tyler	
0 5 .	40/05/00	00.40	44 EMEDY I I	F LIADTOOOK N	0 EDEDETTE !'	TAVERNARI, Jonat	O LIADTOOOK N
vs San Francisco	12/05/09	69-43	14-EMERY, Jackson	5-HARTSOCK, Noah	6-FREDETTE, Jimme	4-EMERY, Jackson	2-HARTSOCK, Noah

2009-10 SEASON STATISTICS BYU Cougars Team High/Low Analysis (as of Dec 05, 2009) All games

BYU Cougars - TEAM GAME HIGHS

POINTS	107		SOUTHERN (11/24/09)
	87		WEBER STATE (11/27/09)
	87		IDAHO STATE (11/17/09)
	83		at Hawai`i (11/20/09)
	70		BRADLEY BRAVES (11/13/09)
FIELD GOALS MADE	42		SOUTHERN (11/24/09)
	34		at Hawai`i (11/20/09)
FIELD GOAL ATTEMPTS	78		SOUTHERN (11/24/09)
	64		IDAHO STATE (11/17/09)
FIELD GOAL PERCENTAGE	.557	(34-61)	at Hawai`i (11/20/09)
	.538	(42-78)	SOUTHERN (11/24/09)
3 PT FIELD GOALS MADE	13	,	SOUTHERN (11/24/09)
	9		WEBER STATE (11/27/09)
3 PT FG ATTEMPTS	24		IDAHO STATE (11/17/09)
	23		SOUTHERN (11/24/09)
3 PT FG PERCENTAGE	.565	(13-23)	SOUTHERN (11/24/09)
	.563	(9-16)	WEBER STATE (11/27/09)
FREE THROWS MADE	28	, ,	WEBER STATE (11/27/09)
	19		IDAHO STATE (11/17/09)
	19		BRADLEY BRAVES (11/13/09)
FREE THROW ATTEMPTS	33		WEBER STATE (11/27/09)
	27		BRADLEY BRAVES (11/13/09)
FREE THROW PERCENTAGE	1.000	(12-12)	vs San Francisco (12/05/09)
	.909	(10-11)	SOUTHERN (11/24/09)
REBOUNDS	48	,	SOUTHERN (11/24/09)
	47		IDAHO STATE (11/17/09)
ASSISTS	27		SOUTHERN (11/24/09)
	19		IDAHO STATE (11/17/09)
STEALS	17		SOUTHERN (11/24/09)
	11		WEBER STATE (11/27/09)
	11		at Hawai`i (11/20/09)
BLOCKED SHOTS	7		IDAHO STATE (11/17/09)
	4		vs San Francisco (12/05/09)
TURNOVERS	14		vs San Francisco (12/05/09)
	11		WEBER STATE (11/27/09)
	11		SOUTHERN (11/24/09)
	11		BRADLEY BRAVES (11/13/09)
FOULS	24		BRADLEY BRAVES (11/13/09)
	21		at Utah State (12-02-09)

2009-10 SEASON STATISTICS BYU Cougars High/Low Analysis (as of Dec 05, 2009) All games

Opponent - GAME HIGHS

To Weber State (11/27/09)	POINTS	71		at Utah State (12-02-09)
65 at Hawai'i (11/20/09) 60 BRADLEY BRAVES (11/13/09) 53 IDAHO STATE (11/17/09) FIELD GOALS MADE 24 WEBER STATE (11/27/09) 22 at Utah State (12-02-09) FIELD GOAL ATTEMPTS 60 WEBER STATE (11/27/09) 57 SOUTHERN (11/24/09) FIELD GOAL PERCENTAGE 423 (22-52) at Utah State (12-02-09) FIELD GOAL PERCENTAGE 440 (24-60) WEBER STATE (11/27/09) 3 PT FIELD GOALS MADE 9 WEBER STATE (11/27/09) 3 PT FIG ATTEMPTS 10 WEBER STATE (11/27/09) 3 PT FG ATTEMPTS 11 WEBER STATE (11/27/09) 3 PT FG PERCENTAGE 429 (9-21) WEBER STATE (11/27/09) 5 PT FG PERCENTAGE 429 (9-21) WEBER STATE (11/27/09) FREE THROWS MADE 23 at Utah State (12-02-09) 41 Utah State (12-02-09) 42 Utah State (12-02-09) 43 Hawai'i (11/20/09) FREE THROW ATTEMPTS 48 at Utah State (12-02-09) 41 Hawai'i (11/20/09) FREE THROW PERCENTAGE 821 (23-28) at Utah State (12-02-09) 727 BRADLEY BRAVES (11/13/09) FREE THROW PERCENTAGE 821 (23-28) at Utah State (12-02-09) 727 BRADLEY BRAVES (11/13/09) FREE THROW PERCENTAGE 821 (23-28) at Utah State (12-02-09) 727 BRADLEY BRAVES (11/13/09) FREE THROW PERCENTAGE 821 (23-28) at Utah State (12-02-09) 727 WEBER STATE (11/27/09) ASSISTS 15 at Utah State (12-02-09) 37 WEBER STATE (11/27/09) STEALS 8 WEBER STATE (11/20/09)		70		
FIELD GOALS MADE		65		
FIELD GOALS MADE		60		,
FIELD GOALS MADE 24 WEBER STATE (11/27/09) FIELD GOAL ATTEMPTS 60 WEBER STATE (11/27/09) 57 SOUTHERN (11/24/09) FIELD GOAL PERCENTAGE 423 (22-52) at Utah State (12-02-09) 400 (24-60) WEBER STATE (11/27/09) 3 PT FIELD GOALS MADE 9 WEBER STATE (11/27/09) 6 BRADLEY BRAVES (11/13/09) 3 PT FG ATTEMPTS 21 WEBER STATE (11/27/09) 17 BRADLEY BRAVES (11/13/09) 3 PT FG PERCENTAGE 429 (9-21) WEBER STATE (11/27/09) 3 PT FG PERCENTAGE 429 (9-21) WEBER STATE (11/27/09) 3 FREE THROWS MADE 23 at Utah State (12-02-09) 4 Hawai'i (11/20/09) 41 Hawai'i (11/20/09) 5 FREE THROW ATTEMPTS 28 at Utah State (12-02-09) 4 Hawai'i (11/20/09) 41 Hawai'i (11/20/09) 5 FREE THROW PERCENTAGE 821 (23-28) at Utah State (12-02-09) 6 FREE THROW PERCENTAGE 10 41 Hawai'i (11/20/09) 41 Hawai'i (11/20/09) 727 (16-22) 10 DAHO STATE		53		,
Pield Goal Attempts	FIELD GOALS MADE	24		
FIELD GOAL ATTEMPTS 60 WEBER STATE (11/27/09) 57 SOUTHERN (11/24/09) FIELD GOAL PERCENTAGE .423 (22-52) at Utah State (12-02-09) .400 (24-60) WEBER STATE (11/27/09) 3 PT FIELD GOALS MADE 9 WEBER STATE (11/27/09) 6 BRADLEY BRAVES (11/13/09) 3 PT FG ATTEMPTS 21 WEBER STATE (11/27/09) 17 BRADLEY BRAVES (11/13/09) 3 PT FG PERCENTAGE .429 (9-21) WEBER STATE (11/27/09) 3 PT FG PERCENTAGE .429 (9-21) WEBER STATE (11/27/09) FREE THROWS MADE .23 at Utah State (12-02-09) 19 at Hawaiï (11/20/09) FREE THROW ATTEMPTS .28 at Utah State (12-02-09) 27 at Hawaiï (11/20/09) FREE THROW PERCENTAGE .821 (23-28) at Utah State (12-02-09) 777 (16-22) IDAHO STATE (11/17/09) REBOUNDS .37 at Utah State (12-02-09) 37 wEBER STATE (11/27/09) ASSISTS .15 at Utah State (12-02-09)		22		,
FIELD GOAL PERCENTAGE	FIELD GOAL ATTEMPTS	60		
FIELD GOAL PERCENTAGE		57		,
A00 (24-60) WEBER STATE (11/27/09)	FIELD GOAL PERCENTAGE	.423	(22-52)	` '
3 PT FIELD GOALS MADE 9 WEBER STATE (11/27/09) 6 BRADLEY BRAVES (11/13/09) 3 PT FG ATTEMPTS 21 WEBER STATE (11/27/09) 17 BRADLEY BRAVES (11/13/09) 3 PT FG PERCENTAGE .429 (9-21) WEBER STATE (11/27/09) 5 PREE THROWS MADE .353 (6-17) BRADLEY BRAVES (11/13/09) FREE THROWS MADE .23 at Utah State (12-02-09) 19 at Hawai'i (11/20/09) FREE THROW ATTEMPTS .28 at Utah State (12-02-09) 27 at Hawai'i (11/20/09) FREE THROW PERCENTAGE .821 (23-28) at Utah State (12-02-09) .727 (16-22) IDAHO STATE (11/17/09) REBOUNDS .37 at Utah State (12-02-09) 37 WEBER STATE (11/27/09) ASSISTS .15 at Utah State (12-02-09) ASSISTS .15 at Utah State (12-02-09) 5 TEALS .8 WEBER STATE (11/20/09)			, ,	,
8 BRADLEY BRAVES (11/13/09) 3 PT FG ATTEMPTS 21 WEBER STATE (11/27/09) 17 BRADLEY BRAVES (11/13/09) 3 PT FG PERCENTAGE 429 (9-21) WEBER STATE (11/27/09) 353 (6-17) BRADLEY BRAVES (11/13/09) FREE THROWS MADE 23 at Utah State (12-02-09) 19 at Hawai'i (11/20/09) FREE THROW ATTEMPTS 28 at Utah State (12-02-09) 27 at Hawai'i (11/20/09) FREE THROW PERCENTAGE 27 BRADLEY BRAVES (11/13/09) FREE THROW PERCENTAGE 37 BRADLEY BRAVES (11/13/09) FREE THROW PERCENTAGE 37 at Utah State (12-02-09) 37 at Utah State (12-02-09) 37 WEBER STATE (11/27/09) ASSISTS 15 at Utah State (12-02-09) 37 at Hawai'i (11/20/09) STEALS 8 WEBER STATE (11/27/09)	3 PT FIELD GOALS MADE		,	,
3 PT FG ATTEMPTS 17 BRADLEY BRAVES (11/13/09) 3 PT FG PERCENTAGE .429 (9-21) WEBER STATE (11/27/09) .353 (6-17) BRADLEY BRAVES (11/13/09) FREE THROWS MADE 23 at Utah State (12-02-09) 19 at Hawai'i (11/20/09) FREE THROW ATTEMPTS 28 at Utah State (12-02-09) 27 at Hawai'i (11/20/09) FREE THROW PERCENTAGE .821 (23-28) at Utah State (12-02-09) .727 (16-22) IDAHO STATE (11/17/09) REBOUNDS 37 at Utah State (12-02-09) 37 WEBER STATE (11/12/09) ASSISTS 15 at Utah State (12-02-09) 15 at Hawai'i (11/20/09) STEALS 8 WEBER STATE (11/27/09)		6		,
17 BRADLEY BRAVES (11/13/09) 3 PT FG PERCENTAGE .429 (9-21) WEBER STATE (11/27/09) .353 (6-17) BRADLEY BRAVES (11/13/09) FREE THROWS MADE .23 at Utah State (12-02-09) .19 at Hawai`i (11/20/09) FREE THROW ATTEMPTS .28 at Utah State (12-02-09) .27 at Hawai`i (11/20/09) FREE THROW PERCENTAGE .821 (23-28) at Utah State (12-02-09) .727 (16-22) IDAHO STATE (11/17/09) REBOUNDS .37 at Utah State (12-02-09) .37 WEBER STATE (11/27/09) .37 WEBER STATE (11/27/09) .38 ASSISTS .15 at Utah State (12-02-09) .15 at Hawai`i (11/20/09) STEALS .8 WEBER STATE (11/27/09)	3 PT FG ATTEMPTS	21		,
3 PT FG PERCENTAGE .429 (9-21) WEBER STATE (11/27/09) .353 (6-17) BRADLEY BRAVES (11/13/09) FREE THROWS MADE 23 at Utah State (12-02-09) .19 at Hawai`i (11/20/09) FREE THROW ATTEMPTS 28 at Utah State (12-02-09) .27 at Hawai`i (11/20/09) FREE THROW PERCENTAGE .821 (23-28) at Utah State (12-02-09) .727 (16-22) IDAHO STATE (11/17/09) REBOUNDS 37 at Utah State (12-02-09) .727 WEBER STATE (11/27/09) .37 at Hawai`i (11/20/09) ASSISTS 15 at Utah State (12-02-09) .75 at Utah State (12-02-09) .75 at Utah State (12-02-09) .75 at Utah State (11/27/09) .77 at Hawai`i (11/20/09) .78 ASSISTS 15 at Utah State (12-02-09) .79 ASSISTS 15 at Utah State (12-02-09) .70 ASSISTS 15 at Utah State (11/20/09) .70 ASSISTS 15 at Utah State (11/20/09)		17		` ,
Second State Seco	3 PT FG PERCENTAGE	.429	(9-21)	WEBER STATE (11/27/09)
FREE THROWS MADE 23		.353	, ,	` ,
19 at Hawai`i (11/20/09) FREE THROW ATTEMPTS 28 at Utah State (12-02-09) 27 at Hawai`i (11/20/09) ERADLEY BRAVES (11/13/09) FREE THROW PERCENTAGE 821 (23-28) at Utah State (12-02-09) 727 (16-22) IDAHO STATE (11/17/09) REBOUNDS 37 at Utah State (12-02-09) 37 WEBER STATE (11/27/09) 37 at Hawai`i (11/20/09) ASSISTS 15 at Utah State (12-02-09) 15 at Hawai`i (11/20/09) STEALS 8 WEBER STATE (11/27/09)	FREE THROWS MADE	23	,	
27 at Hawai`i (11/20/09) 27 BRADLEY BRAVES (11/13/09) FREE THROW PERCENTAGE .821 (23-28) at Utah State (12-02-09) .727 (16-22) IDAHO STATE (11/17/09) REBOUNDS .37 at Utah State (12-02-09) .37 WEBER STATE (11/27/09) .37 at Hawai`i (11/20/09) ASSISTS .15 at Utah State (12-02-09) .15 at Hawai`i (11/20/09) STEALS .8 WEBER STATE (11/27/09)		19		
27 BRADLEY BRAVES (11/13/09) FREE THROW PERCENTAGE	FREE THROW ATTEMPTS	28		at Utah State (12-02-09)
27 BRADLEY BRAVES (11/13/09) FREE THROW PERCENTAGE		27		at Hawai`i (11/20/09)
1.727 (16-22) IDAHO STATE (11/17/09) REBOUNDS		27		
REBOUNDS 37 at Utah State (12-02-09) 37 WEBER STATE (11/27/09) 37 at Hawai`i (11/20/09) ASSISTS 15 at Utah State (12-02-09) 15 at Hawai`i (11/20/09) STEALS 8 WEBER STATE (11/27/09)	FREE THROW PERCENTAGE	.821	(23-28)	at Utah State (12-02-09)
37 WEBER STATE (11/27/09) 37 at Hawai`i (11/20/09) ASSISTS 15 at Utah State (12-02-09) 15 at Hawai`i (11/20/09) STEALS 8 WEBER STATE (11/27/09)		.727	(16-22)	IDAHO STATE (11/17/09)
37 at Hawai`i (11/20/09) ASSISTS 15 at Utah State (12-02-09) 15 at Hawai`i (11/20/09) STEALS 8 WEBER STATE (11/27/09)	REBOUNDS	37		at Utah State (12-02-09)
ASSISTS 15 at Utah State (12-02-09) 15 at Hawai`i (11/20/09) STEALS 8 WEBER STATE (11/27/09)		37		WEBER STATE (11/27/09)
15 at Hawai`i (11/20/09) STEALS 8 WEBER STATE (11/27/09)		37		at Hawai`i (11/20/09)
STEALS 8 WEBER STATE (11/27/09)	ASSISTS	15		at Utah State (12-02-09)
		15		at Hawai`i (11/20/09)
8 SOUTHERN (11/24/09)	STEALS	8		WEBER STATE (11/27/09)
0 000 TILLIN (TI/27/00)		8		SOUTHERN (11/24/09)
BLOCKED SHOTS 5 SOUTHERN (11/24/09)	BLOCKED SHOTS	5		SOUTHERN (11/24/09)
4 at Utah State (12-02-09)		4		at Utah State (12-02-09)
TURNOVERS 22 SOUTHERN (11/24/09)	TURNOVERS	22		
20 at Hawai'i (11/20/09)		20		at Hawai`i (11/20/09)
FOULS 22 WEBER STATE (11/27/09)	FOULS			,
22 BRADLEY BRAVES (11/13/09)		22		BRADLEY BRAVES (11/13/09)

2009-10 SEASON STATISTICS BYU Cougars High/Low Analysis (as of Dec 05, 2009) All games

BYU Cougars - GAME LOWS

POINTS	61		at Utah State (12-02-09)
	69		vs San Francisco (12/05/09)
	70		BRADLEY BRAVES (11/13/09)
	83		at Hawai`i (11/20/09)
	87		IDAHO STATE (11/17/09)
	87		WEBER STATE (11/27/09)
FIELD GOALS MADE	21		at Utah State (12-02-09)
	22		BRADLEY BRAVES (11/13/09)
FIELD GOAL ATTEMPTS	49		vs San Francisco (12/05/09)
	51		WEBER STATE (11/27/09)
FIELD GOAL PERCENTAGE	.389	(21-54)	at Utah State (12-02-09)
	.400	(22-55)	BRADLEY BRAVES (11/13/09)
3 PT FIELD GOALS MADE	6		at Hawai`i (11/20/09)
	6		at Utah State (12-02-09)
3 PT FG ATTEMPTS	16		WEBER STATE (11/27/09)
	17		at Hawai`i (11/20/09)
	17		vs San Francisco (12/05/09)
3 PT FG PERCENTAGE	.333	(6-18)	at Utah State (12-02-09)
	.333	(8-24)	IDAHO STATE (11/17/09)
FREE THROWS MADE	9		at Hawai`i (11/20/09)
	10		SOUTHERN (11/24/09)
FREE THROW ATTEMPTS	11		at Hawai`i (11/20/09)
	11		SOUTHERN (11/24/09)
FREE THROW PERCENTAGE	.704	(19-27)	BRADLEY BRAVES (11/13/09)
	.765	(13-17)	at Utah State (12-02-09)
REBOUNDS	27	, ,	at Hawai`i (11/20/09)
	27		vs San Francisco (12/05/09)
ASSISTS	8		at Utah State (12-02-09)
	11		BRADLEY BRAVES (11/13/09)
STEALS	4		at Utah State (12-02-09)
	5		BRADLEY BRAVES (11/13/09)
BLOCKED SHOTS	3		BRADLEY BRAVES (11/13/09)
	3		at Hawai`i (11/20/09)
	3		SOUTHERN (11/24/09)
	3		WEBER STATE (11/27/09)
	3		at Utah State (12-02-09)
TURNOVERS	9		IDAHO STATE (11/17/09)
	9		at Utah State (12-02-09)
FOULS	10		SOUTHERN (11/24/09)
. 5.23	15		IDAHO STATE (11/17/09)
	.0		(.,,,,,,,,,,,,,,,,,,,,,,,,,,,,,,,

2009-10 SEASON STATISTICS BYU Cougars High/Low Analysis (as of Dec 05, 2009) All games

Opponent - GAME LOWS

POINTS	43		vs San Francisco (12/05/09)
	51		SOUTHERN (11/24/09)
	53		IDAHO STATE (11/17/09)
	60		BRADLEY BRAVES (11/13/09)
	65		at Hawai`i (11/20/09)
FIELD GOALS MADE	16		vs San Francisco (12/05/09)
	17		IDAHO STATE (11/17/09)
FIELD GOAL ATTEMPTS	46		vs San Francisco (12/05/09)
	50		BRADLEY BRAVES (11/13/09)
FIELD GOAL PERCENTAGE	.304	(17-56)	IDAHO STATE (11/17/09)
	.348	(16-46)	vs San Francisco (12/05/09)
3 PT FIELD GOALS MADE	2		vs San Francisco (12/05/09)
	3		IDAHO STATE (11/17/09)
3 PT FG ATTEMPTS	9		IDAHO STATE (11/17/09)
	11		vs San Francisco (12/05/09)
3 PT FG PERCENTAGE	.182	(2-11)	vs San Francisco (12/05/09)
	.308	(4-13)	at Utah State (12-02-09)
FREE THROWS MADE	7		SOUTHERN (11/24/09)
	9		vs San Francisco (12/05/09)
FREE THROW ATTEMPTS	13		SOUTHERN (11/24/09)
	19		WEBER STATE (11/27/09)
	19		vs San Francisco (12/05/09)
FREE THROW PERCENTAGE	.474	(9-19)	vs San Francisco (12/05/09)
	.538	(7-13)	SOUTHERN (11/24/09)
REBOUNDS	28		SOUTHERN (11/24/09)
	31		vs San Francisco (12/05/09)
ASSISTS	8		IDAHO STATE (11/17/09)
	8		SOUTHERN (11/24/09)
STEALS	4		at Hawai`i (11/20/09)
	4		vs San Francisco (12/05/09)
BLOCKED SHOTS	0		vs San Francisco (12/05/09)
	1		IDAHO STATE (11/17/09)
TURNOVERS	9		at Utah State (12-02-09)
	15		BRADLEY BRAVES (11/13/09)
FOULS	13		SOUTHERN (11/24/09)
	16		vs San Francisco (12/05/09)

2009-10 SEASON STATISTICS BYU Cougars Player High/Low Analysis (as of Dec 05, 2009) All games

BYU Cougars - INDIVIDUAL GAME HIGHS

Points	25		FREDETTE, Jimmer vs BRADLEY BRAVES (11/13/09)
	23		FREDETTE, Jimmer vs Weber State (11/27/09)
	22		FREDETTE, Jimmer vs Idaho State (11/17/09)
	20		FREDETTE, Jimmer at Hawai'i (11/20/09)
	19		FREDETTE, Jimmer at Utah State (12-02-09)
	19		EMERY, Jackson vs Idaho State (11/17/09)
Field Goals Made	9		FREDETTE, Jimmer at Hawai'i (11/20/09)
	7		TAVERNARI, Jonathan at Hawai'i (11/20/09)
	7		FREDETTE, Jimmer vs Idaho State (11/17/09)
Field Goal Att.	18		TAVERNARI, Jonathan vs BRADLEY BRAVES (11/13/09)
	15		FREDETTE, Jimmer at Utah State (12-02-09)
FG Pct (min 5 made)	.750	(6-8)	MILES, Chris vs Southern (11/24/09)
	.714	(5-7)	EMERY, Jackson vs San Francisco (12/05/09)
3-Point FG Made	5		EMERY, Jackson vs Idaho State (11/17/09)
	4		EMERY, Jackson vs Weber State (11/27/09)
	4		EMERY, Jackson vs Southern (11/24/09)
3-Point FG Att.	8		EMERY, Jackson vs Idaho State (11/17/09)
	8		TAVERNARI, Jonathan vs BRADLEY BRAVES (11/13/09)
3-Pt FG Pct (min 2 made)	1.000	(2-2)	LOYD, JR., Michael vs Southern (11/24/09)
	1.000	(2-2)	ABOUO, Charles vs Southern (11/24/09)
	1.000	(2-2)	FREDETTE, Jimmer vs Southern (11/24/09)
	1.000	(2-2)	LOYD, JR., Michael at Hawai`i (11/20/09)
	1.000	(2-2)	LOYD, JR., Michael vs BRADLEY BRAVES (11/13/09)
Free Throws Made	12		FREDETTE, Jimmer vs BRADLEY BRAVES (11/13/09)
	10		FREDETTE, Jimmer vs Weber State (11/27/09)
Free Throw Att.	14		FREDETTE, Jimmer vs BRADLEY BRAVES (11/13/09)
	10		FREDETTE, Jimmer vs Weber State (11/27/09)
FT Pct (min 3 made)	1.000	(10-10)	FREDETTE, Jimmer vs Weber State (11/27/09)
	1.000	(6-6)	FREDETTE, Jimmer at Utah State (12-02-09)
	1.000	(4-4)	FREDETTE, Jimmer vs San Francisco (12/05/09)
	1.000	(4-4)	DAVIES, Brandon vs Weber State (11/27/09)
	1.000	(4-4)	HAWS, Tyler at Hawai`i (11/20/09)
Rebounds	8		TAVERNARI, Jonathan at Utah State (12-02-09)
	8		DAVIES, Brandon vs Southern (11/24/09)
Assists	10		FREDETTE, Jimmer vs Southern (11/24/09)
	8		FREDETTE, Jimmer at Hawai`i (11/20/09)
Steals	5		EMERY, Jackson vs Southern (11/24/09)
	4		EMERY, Jackson vs San Francisco (12/05/09)
	4		FREDETTE, Jimmer vs Southern (11/24/09)
Blocked Shots	2		HARTSOCK, Noah vs San Francisco (12/05/09)
	2		HARTSOCK, Noah at Utah State (12-02-09)
	2		HARTSOCK, Noah vs Idaho State (11/17/09)
	2		HAWS, Tyler vs Idaho State (11/17/09)
Turnovers	5		FREDETTE, Jimmer vs San Francisco (12/05/09)
	4		DAVIES, Brandon vs San Francisco (12/05/09)
	4		TAVERNARI, Jonathan vs BRADLEY BRAVES (11/13/09)
Fouls	4		MILES, Chris vs San Francisco (12/05/09)
	4		EMERY, Jackson at Utah State (12-02-09)
	4		MILES, Chris at Utah State (12-02-09)
	4		ABOUO, Charles at Utah State (12-02-09)
	4		EMERY, Jackson vs Weber State (11/27/09)
	4		TAVERNARI, Jonathan vs Weber State (11/27/09)
	4		HAWS, Tyler vs Idaho State (11/17/09)

Δ	EMERY, Jackson vs Idaho State (11/17/09)
4	DAVIES, Brandon vs BRADLEY BRAVES (11/13/09)
4	EMERY, Jackson vs BRADLEY BRAVES (11/13/09)

2009-10 SEASON STATISTICS BYU Cougars Opponent High/Low Analysis (as of Dec 05, 2009) All games

OPPONENT INDIVIDUAL GAME HIGHS

Points	23		LILLARD, Damian vs Weber State (11/27/09)
	22		Quayle, Jared at Utah State (12-02-09)
	16		HUGHEY, Lindsey vs Weber State (11/27/09)
	16		Roberts, Chris vs BRADLEY BRAVES (11/13/09)
	15		JONES, Earnest vs Southern (11/24/09)
	15		Thompson, Hiram at Hawaiii (11/20/09)
	15		Maniscalco, Sam vs BRADLEY BRAVES (11/13/09)
Field Goals Made	8		LILLARD, Damian vs Weber State (11/27/09)
	6		HUGHEY, Lindsey vs Weber State (11/27/09)
	6		WILLIAMS, Jazz vs Southern (11/24/09)
Field Goal Att.	17		WILLIAMS, Jazz vs Southern (11/24/09)
	16		LILLARD, Damian vs Weber State (11/27/09)
FG Pct (min 5 made)	.714	(5-7)	DIARRA, Moustapha vs San Francisco (12/05/09)
,	.714	(5-7)	Mayen, Adhar at Hawai'i (11/20/09)
	.714	(5-7)	Roberts, Chris vs BRADLEY BRAVES (11/13/09)
3-Point FG Made	4	,	HUGHEY, Lindsey vs Weber State (11/27/09)
	4		LILLARD, Damian vs Weber State (11/27/09)
3-Point FG Att.	8		LILLARD, Damian vs Weber State (11/27/09)
	7		WILLIAMS, Jazz vs Southern (11/24/09)
3-Pt FG Pct (min 2 made)	.800	(4-5)	HUGHEY, Lindsey vs Weber State (11/27/09)
,	.667	(2-3)	CALOIARO, Angelo vs San Francisco (12/05/09)
	.667	(2-3)	Thompson, Hiram at Hawai i (11/20/09)
Free Throws Made	11	,	Quayle, Jared at Utah State (12-02-09)
	7		Thompson, Hiram at Hawai i (11/20/09)
Free Throw Att.	13		Quayle, Jared at Utah State (12-02-09)
	8		BLACKWELL, Perris vs San Francisco (12/05/09)
	8		Roberts, Chris vs BRADLEY BRAVES (11/13/09)
FT Pct (min 3 made)	1.000	(7-7)	Thompson, Hiram at Hawai'i (11/20/09)
,	1.000	(6-6)	Maniscalco, Sam vs BRADLEY BRAVES (11/13/09)
	1.000	(4-4)	Bendall, Nate at Utah State (12-02-09)
	1.000	(3-3)	Wesley, Tai at Utah State (12-02-09)
	1.000	(3-3)	LILLARD, Damian vs Weber State (11/27/09)
	1.000	(3-3)	Warren, Andrew vs BRADLEY BRAVES (11/13/09)
Rebounds	11	,	MONROE, Demetrius vs Idaho State (11/17/09)
	10		Bendall, Nate at Utah State (12-02-09)
	10		Balocka, Petras at Hawai`i (11/20/09)
Assists	7		WALLS, Nick vs Southern (11/24/09)
	5		Williams, Pooh at Utah State (12-02-09)
	5		Thompson, Hiram at Hawai'i (11/20/09)
Steals	3		LILLARD, Damian vs Weber State (11/27/09)
	2		BRYANT, Dontae vs San Francisco (12/05/09)
	2		Jardine, Brady at Utah State (12-02-09)
	2		SESSION, Franklin vs Weber State (11/27/09)
	2		WILLIAMS, Jazz vs Southern (11/24/09)
	2		LEE,Bobby vs Southern (11/24/09)
	2		MORGAN, Amorrow vs Idaho State (11/17/09)
	2		GILCHREST, Broderick vs Idaho State (11/17/09)
	2		Roberts, Chris vs BRADLEY BRAVES (11/13/09)
Blocked Shots	2		MORRIS, Trevor vs Weber State (11/27/09)
	2		DOGGETT, Quinton vs Southern (11/24/09)
Turnovers	6		WALLS,Nick vs Southern (11/24/09)
	6		Thompson, Hiram at Hawai`i (11/20/09)
Fouls	5		Bendall, Nate at Utah State (12-02-09)

4	1	Williams, Pooh at Utah State (12-02-09)
4	1	Quayle, Jared at Utah State (12-02-09)
4	1	LILLARD, Damian vs Weber State (11/27/09)
4	1	SESSION, Franklin vs Weber State (11/27/09)
4	1	PANOS, Steve vs Weber State (11/27/09)
4	1	JONES, Earnest vs Southern (11/24/09)
4	1	Flemings, Roderick at Hawai`i (11/20/09)
4	1	Maniscalco, Sam vs BRADLEY BRAVES (11/13/09)