

BYU COUGAR BASKETBALL

Game 11 — BYU vs. Eastern Washington

2009-10 SCHEDULE

NO	WE	M	D	ED
ΠU	V.	ш	D	EN

HOTEINDEN		
5 (Thu.)	Trinity Western (Exh-BYUTV)	W, 74-56
10 (Tue.)	Central Wash. (Exh-BYUTV)	W, 82-46
13 (Fri.)	Bradley^ (The Mtn.)	W, 70-60
17 (Tue.)	Idaho State	W, 87-53
20 (Fri.)	@ Hawai'i (KFVE - TV)	W, 83-65
24 (Tue.)	Southern	W, 107-51
27 (Fri.)	Weber State (The Mtn.)	W, 87-70

DECEMBER

2	(Wed.)	@ Utah State (The CW30)	L, 61-71
5	(Sat.)	vs. San Francisco (BYUTV/KJZZ)	W, 69-43
	(Energy	Solutions Arena)	
8	(Tue.)	Arizona State (The Mtn.)	W, 81-68
12	(Sat.)	@ Fresno State (KJZZ)	W, 72-67
17	(Thu.)	Wagner* (BYUTV)	W, 77-61
19	(Sat.)	Eastern Washington* (BYUTV)	7 p.m.
22	(Tue.)	vs. Nevada~ (BYUTV)	12 p.m.
23	(Wed.)	vs. Nebraska or Tulsa~ (BYUTV)	5 or 7:30 p.
28	(Mon)	Δrizona# (FCS)	7 n m

JANUARY

2	(Sat.)	Eastern New Mexico	7 p.m.
		UNLV (The Mtn.)	8 p.m.
9	(Sat.)	@ UTEP	7 p.m.
13	(Wed.)	@ Air Force (The Mtn.)	6 p.m.
16	(Sat.)	Colorado State (The Mtn.)	4 p.m.
20	(Wed.)	Wyoming (The Mtn.)	6 p.m.
23	(Sat.)	@ San Diego State (The Mtn.)	7 p.m.
27	(Wed.)	New Mexico (The Mtn.)	8 p.m.
ാറ	(Cat)	Litab (The Mtn.)	7 n m

FEBRUARY

2	(Tue.)	TCU (The Mtn.)	7 p.m.
6	(Sat.)	@ UNLV (VERSUS)	1 p.m.
13	(Sat.)	Air Force (The Mtn.)	4 p.m.
17	(Wed.)	@ Colorado State (The Mtn.)	6 p.m.
20	(Sat.)	@ Wyoming (The Mtn.)	4 p.m.
24	(Wed.)	San Diego State (CBS C)	7 p.m.
27	(Sat.)	New Mexico (VERSUS)	2 p.m.

MARCH

3 (Wed.)	@ Utah (CBS C)	7 p.m.
6 (Sat.)	@ TCU (The Mtn.)	5 p.m.
10-13	@ MWC Basketball Tournament	TBA
	(The Mtn./CBS C/VERSUS)	

^ Mountain West-Missouri Valley Challenge

- * Las Vegas Classic Marriott Center
- ~ Las Vegas Classic Orleans Arena
- # Fiesta Bowl Classic

COUGARS WELCOME EASTERN WASHINGTON FOR SECOND GAME OF HOOPTV LAS VEGAS CLASSIC

BYU men's basketball (9-1) will host Eastern Washington on Saturday for its second home game of the HoopTV Las Vegas Classic. The Cougars defeated Wagner 77-61 on Thursday in its Las Vegas Classic opener while Eastern Washington fell 73-70 at Nevada. The matchup with Eastern Washington is scheduled to tip at 7 p.m. MST and will be televised live on BYU TV. Saturday's game can be heard live on KSL Newsradio beginning with the pregame show at 6 p.m. MST on 102.7 FM and 1160 AM or via the Internet at KSL.com.

UP NEX

The Cougars travel to Las Vegas for a matchup with Nevada as part of the HoopTV Las Vegas Classic on Tuesday, Dec. 22, at 12 p.m. PST at the Orleans Arena. Listen to the game live on the radio beginning with the pregame show at 11 a.m. PST on KSL Newsradio 102.7 FM and 1160 AM or via the Internet at KSL.com. The game will be televised live on BYU TV and ESPN Full Court and online at BYU.tv, ESPN360.com and HoopTV.net.

COUGAR OUICK HITS

- Jimmer Fredette is shooting .919 from the free throw line to lead the Mountain West Conference. He had hit 57-of-60 since missing his first two attempts this season and hit 39-straight at one point, a BYU record.
- Fredette's streak of double figure scoring ended when he netted nine points against Wagner. He continues to lead the MWC in scoring at 17.7 points per game.
- Since Rose took over as head coach of BYU basketball, the Cougars are 67-3 (.957) in the Marriott Center, including a 53-game winning streak from 2005 to 2008 the longest in school history. With the win over Wagner, the Cougars have an 12-game home winning streak.
- Two-time MWC Coach of the Year Dave Rose has guided BYU to three-straight MWC regular season titles and three-straight trips to the NCAA Tournament. Under Rose, BYU also has four-straight 20-win seasons and four-straight postseason appearances. At 106-35 (.752) overall, he reached 100 wins faster than any other coach in BYU history. Roger Reid held the previous record, reaching 100 wins in 143 games.
- Senior forward Jonathan Tavernari became BYU's all-time leader in three-pointers with two treys vs. San Francisco to give him 214. He is now at 217 after hitting two at Fresno State. He is also climbing the lists for points (20th with 1,266) and steals (T6th with 128).



BYU GAME #11 FAST FACTS

BYU (9-1)

ve

Eastern Washington (4-6)

Saturday, Dec. 19, 2009 Marriott Center (22,700) Provo, Utah 7 p.m. MST

Coaches..... BYU, Dave Rose (106-35 in fifth season; same overall)

Eastern Washington, Kirk Earlywine (27-43 in third season; 48-51 in fourth season overall)

Series...... BYU leads the all-time series 2-0, including a 97-66 win in Provo in 2005

TV......Live on BYU TV (Dave McCann, play-by-play, Andy Toolson, game analysis; Jarom Jordan, courtside reporter) Radio......KSL Newsradio (102.7 FM/1160 AM and online at KSL.com) and the Cougar Sports Network

(6 p.m. MST pregame show — Greg Wrubell, play-by-play, Mark Durrant, game analysis)

Web Live stats links are available on the basketball schedule page at

www.byucougars.com/basketball_m/

BYU'S PROBABLE STARTERS				
DOC # NAME	UT	WIT	VD	ш

POS.	#	NAME	HT.	WT.	YR.	HOMETOWN / LAST TEAM	PPG	RPG	NOTE
G	32	Jimmer Fredette	6-2	195	Jr.	Glens Falls, N.Y. / Glens Falls HS	17.7	3.1	Had 24 points, 7 assists and 2 steals at Fresno State
G	4	Jackson Emery	6-3	185	Jr.	Alpine, Utah / Lone Peak HS	11.1	3.7	Posted a season-high 5 assists against Wagner
G	23	Tyler Haws	6-5	200	Fr.	Alpine, Utah / Lone Peak HS	10.5	4.2	Scored 16 points on 6-of-11 shooting against Wagner
F	34	Noah Hartsock	6-8	215	So.	Bartlesville, Okla. / Bartlesville HS	6.8	5.4	Had 12 points, 8 boards, 4 assists and 3 blocks vs. Wagner
F/C	54	Chris Miles	6-11	235	Sr.	Provo, Utah / Timpview HS	5.3	3.6	Tied his career high with 8 boards at Fresno State
OFF T	HE B	ENCH							
F	0	Brandon Davies	6-9	230	Fr.	Provo, Utah / Provo HS	3.6	3.1	Is shooting .591 from the field and has 6 blocks
G/F	1	Charles Abouo	6-5	210	So.	Abidjan, Cote d'Ivoire/ Brewster Academy	4.6	2.7	Had 3 assists and 5 boards vs. Wagner
G	2	Lamont Morgan, Jr.	5-10	170	Sr.	Pomona, Calif. / Saddleback CC	2.3	0.6	Had 5 points, 2 assists and 2 boards vs. Wagner
G	10	Michael Loyd, Jr.	6-1	170	So.	Las Vegas, Nev. / Palo Verde HS	4.3	0.9	Posted 4 points, a career-high 4 assists and 2 steals vs. Wagner
F	12	Logan Magnusson	6-6	210	Jr.	Heber City, Utah / Salt Lake CC	0.6	1.5	Made a three and had a career-best 5 boards vs. Southern
G/F	13	Brock Zylstra	6-6	205	Fr.	La Verne, CA / Bonita HS	0.6	0.1	Had a block vs. Wagner
F/C	15	James Anderson	6-10	230	So.	Page, Ariz. / Page HS	1.6	1.6	Posted season highs of 7 points and 5 boards vs. Wagner
F	45	Jonathan Tavernari	6-6	215	Sr.	Sao Bernardo, Brazil / Bishop Gorman HS	10.9	4.9	Had 14 points, 4 boards and a steal vs. Wagner

BYU SERIES RECORD VS. EASTERN WASHINGTON

Overall Series Record: BYU leads 2-0
BYU Record in Provo: 2-0
BYU Record at Eastern Washington: N/A
BYU Record at Neutral Sites: N/A
BYU Record under Dave Rose: 1-0
BYU Record in Overtime Games: N/A
Longest BYU Win Streak: 2 (1989-2005)
Longest Eastern Washington Win Streak: N/A
Largest BYU Margin of Victory: 31, 97-66 in 2005
Largest Eastern Washington Margin of Victory: N/A
Most Points Scored by BYU: 97 in 2005
Most Points Scored by Eastern Washington: 84 in 1989

11-25-89	Eastern Washington	96-84	W
12-27-05	Eastern Washington	97-66	W

LOOKING AT EASTERN WASHINGTON

Eastern Washington has started the 2009-10 season with a 4-6 record, including 3-2 at home and 1-4 on the road. The Eagles are coming off a 73-70 loss at Nevada as part of the HoopTV Las Vegas Classic. Prior to the loss at Nevada Eastern Washington won 100-97 at home over Seattle in overtime. Forward Mark Dunn leads the team in scoring (13.3 ppg) while shooting a team-best .576 from the field. He also averages 5.0 boards per game, second on the team. Center Brandon Moore is second on the team in scoring (12.4 ppg) and leads the Eagles in rebounding (8.9). Their starting guards Glen Dean and Jeffrey Forbes are both 5-10 and average 10.1 points and 9.0 points per game, respectively. Dean leads the team in assists at 4.3 dimes per game and three-point shooting with 17 makes with a .486 percentage. Benny Valentine provides a boost off the bench, averaging 10.4 points and 3.8 assists. Eastern Washington averages 74.8 points per game while shooting .431 from the field. Opponents average 77.4 points and shoot .461 against the Eagles. Kirk Earlywine is in his third season at Eastern Washington where he is 27-43.

EASTERN WASHINGTON'S PROBABLE STARTERS

Pos.	#	Name	Ht.	Wt.	Yr.	PPG	RPG
G	1	Glen Dean	5-10	170	Fr.	10.1	1.6
G	2	Jeffrey Forbes	5-10	170	Fr.	9.0	2.2
G	10	Alden Gibbs	6-3	185	Jr.	3.3	5.0
F	42	Mark Dunn	6-8	260	Sr.	13.3	5.0
C/F	45	Brandon Moore	6-9	250	Sr.	12.4	8.9

EASTERN WASHINGTON'S LAST OUTING — EAGLES LOSE NIP-AND-TUCK GAME 73-70

In a game that featured 15 ties and seven lead changes, one shot with 4.3 seconds left determined the winner. Nevada's Brandon Fields nailed a three-pointer with 4.3 seconds to play to defeat Eastern Washington University 73-70 Thursday (Dec. 17) in Reno, Nev., as the Eagles began a stretch of four games in a span of just seven days. Freshman guard Glen Dean missed a desperation three-pointer at the buzzer as the Eagles fell to 4-6 for the season. Eastern missed four of its last five shots, including three with the game knotted at 70, as Nevada improved to 5-4. It was EWU's third loss this season against a Western Athletic Conference opponent. Eastern head coach Kirk Earlywine was disappointed with Eastern's defense on the game-winning shot, as well as EWU's possession just before that that yielded a pair of misses. Fields, who finished with 1 points and eight rebounds, had missed his last five three-pointers until making his game-winner. Nevada's Luke Babbitt, who entered the game averaging 18.1 points and 10.5 rebounds per game, made 10-of-18 shots to finish with 29 points and nine rebounds. Dean finished with a double-double for the Eagles with 13 points on 5-of-7 shooting from the field and had 10 assists with only two turnovers. He equaled the 14th-best recorded assists total in school history, and was the most since Rodney Stuckey had 10 versus Idaho State on Feb. 22, 2007. Freshman Kevin Winford added 14 points, hitting four three-pointers in the second half as he made 5-of-8 shots from the field. Senior forward Mark Dunn, who scored EWU's first six points of the game, finished with 15 points and a team-high five rebounds. Although the Eagles were out-rebounded 33-29 and had 12 turnovers to Nevada's nine, Earlywine was pleased with the improved performance against the WAC foe. Eastern lost to Idaho by 22 points and Boise State by 13.

SERIES NOTES

Saturday's game will be the third meeting between BYU and Eastern Washington — with all three being played at the Marriott Center. The Cougars defeated Eastern Washington 97-66 on Dec. 27, 2005, in Dave Roses's first season as head coach at BYU. The other meeting came in 1989 and ended with a 96-84 BYU victory.

COMPARING THE STATS — BYU VS. EASTERN WASHINGTON

Season Averages Overall	BYU	EWU
Points Scored/Game	79.4	74.8
Points Allowed/Game	60.9	77.4
Rebounds/Game	37.1	37.7
Assists/Game	16.5	17.3
Steals/Game	9.2	6.7
Blocks/Game	3.9	2.7
Turnovers	11.2	16.0
FG Percentage	.474	.431
FG Percentage Defense	.375	.461
3FG Percentage	.388	.320
3FG/Game	7.6	5.6
3FG Percentage Defense	.318	.356
FT Percentage	.792	.709

HOOPTV LAS VEGAS CLASSIC SCHEDULE

Dec. 22 (All Times Pacific)

12 p.m. Nevada vs. BYU
2:30 p.m. Nebraska vs. Tulsa
5 p.m. Jackson State vs. Wagner

7:30 p.m. Eastern Washington vs. Chicago State

Dec. 23

12 p.m. Loser Jackson State/Wagner vs. Loser Eastern Wash./Chicago State
2:30 p.m. Winner Jackson State/Wagner vs. Winner Eastern Wash./Chicago State

5 p.m. Loser Nevada/BYU vs. Loser Nebraska/Tulsa 7:30 p.m. Winner Nevada/BYU vs. Winner Nebraska/Tulsa



BYU vs. Eastern Washington • Dec. 27, 2005 Eastern Washington Eagles vs BYU Cougars 12/27/05 7:05 p.m. at Marriott Center, Provo, Utah VISITORS: Eastern Washington Eagles 5-6, 0-0 3-pt pf tp a to blk s 4 7 0 4 1 0 0 15 3 1 0 1 0 19 4 2 0 3 2 0 1 2 0 0 0 12 0 1 0 2 1 1 0 1 1 1 3 3 1 0 3 tot/g 3-pt ret fig figs fig figs fit fits of 3 4 0 1 1 2 2 1 6 11 1 1 2 2 1 6 11 1 5 6 10 1 0 4 0 3 0 0 0 0 4 11 0 2 4 4 2 0 1 0 0 1 2 0 1 3 0 2 0 0 0 2 5 1 3 2 2 0 1 2 0 0 1 2 1 fg fga fg f 3 4 0 f 6 11 1 g 6 21 1 g 0 4 0 fta of de tot 2 2 3 5 2 1 3 4 10 1 3 4 0 0 2 2 BEITINGER, Jake WILLIAMS, Kellen STUCKEY, Rodney PENONCELLO, Matt PENONCELLO, Matt SMITH, Deuce BEKKERING, Henry HUMPHREY, Rhett ZUMWALT, Neal RISPER, Derek TEAM Totals...... 23 62 3 17 17 24 10 19 29 14 66 15 14 2 12199 TOTAL F6% 1 st. Half: 14-33 42.4% 2nd Half: 9-29 31.0% Garne: 37.1% 3-Pc F6% 1 st. Half: 2-7 28.6% 2nd Half: 1-10 10.0% Garne: 17.6% F Throw% 1 st. Half: 4-6 66.7% 2nd Half: 13-18 72.2% Garne: 70.8% HOME TEAM: BYU Cougars 7-3,0-0 pt rebounds figs ft fia of de tot pf tp a to blk s 2 1 1 1 1 4 5 4 14 2 2 1 1 1 1 0 0 0 1 1 2 0 5 5 4 11 0 1 0 0 0 2 2 1 1 0 3 3 1 7 7 9 2 0 0 2 2 2 2 2 0 2 2 2 1 12 6 3 0 0 0 12 6 3 0 12 3 1 0 15 0 1 1 2 2 2 1 1 4 2 0 11 1 1 1 02 ROSE, Mike 03 YOUNG, Keena 04 EMERY, Jackson 0 2 1 1 11 21 10 13 18 2 6 13 AINGE Austin 13 AINGE, Austin 23 BALDERSON, Jimmy 41 ODJEGBA, Jermaine 43 DAWES, Derek TEAM Totals....... 4 6 6 2 8 16 9 13 7 31 38 20 97 29 18 4 8 200 TOTAL F6% 1st Half: 23-32 71.9% 2nd Half: 17-30 56.7% Game: 64.5% DEADBALL 3-Pt: F6% 1st Half: 47-57.1% 2nd Half: 49-44.4% Game: 50.0% REBOUNDS F Throw% 1st Half: 35-60.0% 2nd Half: 68-75.0% Game: 69.2% 1 Officials: Bill Gracey, Rick Batsell, Martin Cota Technical fouls: Eastern Washington Eagles-None. BYU Cougars-None. Attendance: 9870 Score by Periods Eastern Washington 34 32 66 53 44 97 BYU Cougars Points in the paint-EWI J 20 BY 53. Points off turnovers-EWI J 17 BY 18. Points in the paints-EWO 20,61 do. Points on univolens-EWO 17,61 fo. 2nd chance points-EWU 8,BY 6. Fast break points-EWU 10,BY 21. Bench points-EWU 13,BY 45. Score tied-2 times. Lead changed-0 times. Last FG-EWU 2nd-01:00, BY 2nd-01:29. Largest lead-EWU None, BY by 36 2nd-06:00.

LAST TIME VS. EASTERN WASHINGTON: COUGARS RACE TO WIN OVER EASTERN WASHINGTON

PROVO, Utah (Dec. 27, 2005) - BYU's fast-break offense and hot shooting were too much for Eastern Washington as the Cougars earned a 97-66 victory over the Eagles Tuesday. Six players scored in double figures for BYU, improving the team to 7-3 on the season while Eastern Washington fell to 5-6, "We want all our players to play at the highest level," BYU coach Dave Rose said. "The strength of this team is in the team itself and how we played showed that." Keena Young had a career-high 15 points off the bench to lead BYU. Fernando Malaman had 14, Brock Reichner and Mike Rose had 12 each and Trent Plaisted and Jimmy Balderson had 11 apiece. As a team BYU shot 64.5 percent (40-62), a season high, led by Plaisted's perfect 5-of-5 and Malaman hitting 6-of-8. The Cougars made 8-of-16 three pointers, including Rose hitting 4-of-4 and Balderson 3-of-4. The 97 points scored by the Cougars tied a season high, set in a win over Lamar in the Delta Center. BYU outscored Eastern Washington 21-10 on fast break points and had 45 bench points compared to just 13 for the Eagles. "Shooting percentage is indicative of effort," Eastern Washington coach Mike Burns said. "BYU showed tremendous effort and it showed in their shooting." Rashaun Broadus engineered the offense, dishing out nine assists, which tied his career high. Reichner shared the ball as well, setting a career high with six assists. As a team, the Cougars had 29 assists, a season high, Young had a team-high eight rebounds, while Malaman, Balderson and Plaisted each had five. Rodney Stuckey led Eastern Washington with 19 points, despite hitting just 6-of-21 shot attempts. Kellen Williams and Deuce Smith were the other Eagles in double figures with 15 and 12 points, respectively. BYU started the game out on fire, hitting 11 of their first 12 shot attempts, including eight in a row at one point. With the game tied at four, the Cougars outscored the Eagles 17-1 to go up 21-5, including a string of 14-consecutive points. The Cougars extended the lead to 18 at 28-10, but Eastern Washington trimmed the lead back down to eight at 38-30 led by eight points from Stuckey. Just when the Eagles seemed to have slowed the BYU offense, the Cougars went on a 15-4 run to end the half and lead by 19, 53-34. The 19-point lead marked BYU's biggest halftime lead of the year and the 53 points were the most scored in a half this season. Malaman and Reichner had the hot hands in the first period, combining to hit 10-of-12 shots for 22 points. Malaman had 14 points and Reichner eight, including BYU's first four of the game. The Cougars continued their strong play in the second half, extending their lead to as many as 36 at 91-55. BYU outscored Eastern Washington 44-32 in the second period. BYU will play its final nonconference game against Tulsa at home on Friday at 7 p.m. The Cougars begin Mountain West Conference action Jan. 5 against Air Force in Colorado Springs, Colo.

MEDIA RELATIONS INFORMATION

Basketball Media Relations Director: Kyle Chilton Office: (801) 422-4909; Cell: (801) 372-2080 Email: kyle chilton@byu.edu

Assistant Basketball Media Belations: Jordan Christiansen Office: (801) 422-8999; Cell: (801) 717-5217 Email: mtrack_sid@byu.edu

Associate AD/Communications: Duff Tittle Office: (801) 422-8948; Cell: (801) 372-4401 Email: duff_tittle@byu.edu

Athletic Communications Fax: (801) 422-0633 Mailing Address: 30 SFH, Provo, UT 84602-2239 Marriott Center Pressrow Phone: (801) 422-3675

2009-10 BYU QUICK FACTS

BYU - UNIVERSITY INFO

Location: Provo, Utah 84602 Elevation: 4,553 feet Enrollment: 29,854 (Daytime) Founded: October 15, 1875

Owned: The Church of Jesus Christ of Latter-day Saints

Nickname: Cougars Mascot: Cosmo Colors: Blue & White

Arena (capacity): Marriott Center (22,700)

Conference: Mountain West

President: Cecil O. Samuelson (Utah, 1966) Athletic Director: Tom Holmoe (BYU, 1983)

Athletic Website: byucougars.com Tickets: 422-BYU1 or 1-800-322-BYU1

BYU COACHING STAFF

Head Coach: Dave Rose Alma Mater (year): Houston (1983) Record at School (years): 106-35 (5th year) Career Div. I Record (years): same Office phone for head coach: Call SID Best time/day to reach coach: Call SID Basketball Office Fax: (801) 422-5965 Associate Head Coach (Alma Mater, year) Dave Rice (UNLV, 1991)

Assistant Coaches (Alma Mater, year) John Wardenburg (BYU, 1986)

Terry Nashif (BYU, 2005)

Dir. of Basketball Operations: Tim LaComb (Utah, 2006)

2008-09 Overall Record: 25-8 Conference Record/Finish: 12-4 (T1st Mountain West) 2009 Postseason: NCAA, O-1, lost vs. Texas A&M, 66-79 2009 Final National Ranking: NR Starters Returning/Lost: 4/1

Lettermen Returning/Lost: 9*/4

Newcomers: 3

*Includes one letterwinner returning who did not play in games last year

First Year of Basketball: 1903 Overall All-Time Record: 1587-995 (.614) Winning Seasons: 86 (last 2009) Conference Championships: 28 (last 2009) Postseason Appearances (record): 34 (23-35)

Total NCAA Appearances (record): 24 (11-27)

Last NCAA Appearance: 2009

Result: (0-1) Lost, NCAA First Round (Philadelphia)

vs. Texas A&M. 66-79

Total NIT Appearances (Record): 10 (12-8) Last NIT Appearance: 2006

Result: (0-1) lost at Houston, 77-67 In the Marriott Center: 439-118 (.788)

BYU'S LAST OUTING — BYU WINS FIRST GAME OF VEGAS CLASSIC; DEFEATS WAGNER

PROVO, Utah (Dec. 17, 2009) - BYU stayed perfect at home on the season, winning its sixth on the year after defeating the Wagner at the Marriott Center, 77-61, on Thursday. Freshman Tyler Haws led the Cougars with 16 points on the night, adding five rebounds while senior Jonathan Tavernari finished off the night with 14 points and four rebounds for BYU (9-1). It was a career night for Cougar assists with Michael Loyd, Jr., and Noah Hartsock both of whom posted career-highs of four assists each. Hartsock led BYU with eight rebounds and added 12 points. Three Cougars had five rebounds each including Haws, Charles Abouo and James Anderson who grabbed his five rebounds in only six minutes of play. After trading baskets, the Cougars posted a 20-2 run, including a 14-0 streak with scores from Tavernari, Miles, Jimmer Fredette, Haws and Abouo. Tavernari had back-to-back-to-back baskets, the first coming from a reverse layup on a fast break. Cutting down into the lane after another BYU steal, Tavernari posted the 24th point of the game off a layup, bringing the score to 24.9. Both teams continued to trade baskets for the remainder of the half, with BYU's Lamont Morgan, Jr., and Haws hitting a three-pointer each for the Cougars, sending the game into halftime, 41-23. Tavernari led BYU with 10 points at half, hitting 5-of-7 from the field. Haws followed with nine points, making 3-of-4 field goals and 2-of-2 from the charity stripe. Emery's unselfish play earned him five assists out of 13 for BYU in the first half. Hartsock led the team on the boards with four rebounds, also adding four points. BYU came out of the locker room trading points with Wagner. Haws tallied a three-point play at the 16:37 mark to bring the score to 48-27. The Seahawks tried to gradually chip away at the score, but couldn't match the unselfish play BYU as the Cougars had ten players score and all thirteen players see minutes. The Cougars finished off the game with a dunk by Anderson with 19 seconds left, leading the Seahawks by 16 with a final score of 77-61.

WHAT WAS SAID AFTER THE GAME ...

BYU Head Coach Dave Rose

- "We got a lot out of this win. It was competitive and we

got a chance to play a lot of our players. We had good energy and attacked well. We didn't shoot as well as I would have liked seeing as how we never really got into a rhythm."

- "Early on in the game we struggled a little, but as it went on we got better at challenging their threes. On some possessions we really made it tough on them."
- "Of those 19 offensive rebounds we're concerned with about half of them because they took the ball away from us and really muscled us out."
- "You try to play and execute every possession a certain way. I think we were engaged, but not perfect. We never had a good offensive showing, but we did a good job guarding."

Wagner Head Coach Mike Deane

- "It was a bit disappointing that we didn't give our best effort. We need to be more competitive on defense and more patient with the ball on offense.
- "BYU is a very good team. They don't play a pressure defense but are solid and play contained basketball. Although we are young and inexperienced, we need to take better shots, make better decisions, rebound the ball and play with more patience."
- "It was a good opportunity for us to come out to a first-class arena and play against a good team. Hopefully this experience will help us in the future.'

BYU NOTES FROM LAST OUTING

- Dating back to last season, with 9 points against Wagner, Jimmer Fredette ends his double-digit scoring streak at 23 consecutive games. It was the longest streak in double-digits since Russell Larsen put together 44 consecutive games scoring at least 10 points during the 1993-94 and 1994-95 seasons.
- Jimmer Fredette went 5-6 tonight from the free throw line, his 8th game this season missing one foul shot or less. He has made 57 of his last 60 free throws and leads the MWC in FT%.
- Jackson Emery had a season-high 5 assists. His career high is nine.
- Noah Hartsock dished out 4 assists, a new career-high. He added 12 points, 8 rebounds, 3 blocks (tied for career high) and 1 steal
- Tyler Haws led the Cougars in scoring for the second time this season, finishing with 16 points, one shy of his career high.
- Michael Loyd, Jr., had a career-high 4 assists, surpassing his previous high of 3, accomplished seven times.
- James Anderson's 7 points and 5 rebounds are both season highs.

Team Notes

- The win for BYU is its 12th in a row at home, 4th win in a row overall.
- The game was the first BYU has led from start to finish this season.
- Wagner's 23 first half points ties for second-fewest allowed by BYU this season. The Cougars have kept 8 of 10 points to less than 30 points in the first half.
- Wagner shot 26.5% from the field in the first half, the lowest of any BYU opponent this season.
- Wagner shot 31.4% for the game, second-lowest of any BYU opponent this season (Idaho State shot
- BYU had 13 assists on 15 field goals in the first half.
- After Brock Zylstra's first career block, BYU's 8 team swats is the Cougar high for the season.

- With 1 steal tonight, Jonathan Tavernari is tied with Lee Cummard for 6th place on the all-time steals list with 128. He is now three away from tying Russell Larson at 131.

- BYU went on a 20-2 (including one 14-0 spurt), improving an 8-7 lead into 28-9 over the course of 7:30 in the first half. Tavernari scored 8 points in that span.

NATIONAL RANKINGS

AP Top 25 (12/14)

- 1. Kansas (61)
- 2. Texas (1)
- 3. Kentucky (1)
- 4. Purdue
- 5. Syracuse (2)
- 6. West Virginia
- 7. Duke
- 8. Villanova
- 9. Tennessee
- 10. North Carolina
- 11. Georgetown
- 12. Michigan State
- 13. Florida
- 14. Connecticut
- 15. Gonzaga
- 16. Texas Tech 17. Kansas State
- 18. Ohio State
- 19. New Mexico
- 20. Mississippi
- 21. Butler
- 22. Georgia Tech
- 23. Texas A&M
- 24. Washington
- 25 Cincinnati

Others Receiving Votes:

Memphis 129, Wisconsin 110, UNLV 96, Clemson 84, Temple 83, Northwestern 59, Illinois 44 Miami (FL) 40 St. John's 30 Oklahoma State 29, Dayton 24, Charlotte 24, Seton Hall 24, Florida State 23,

Missouri State 20, Brigham Young 14, Mississippi State 9, Virginia Tech 7, Baylor 6. Minnesota 5, North Carolina

State 3, Cornell 3, Rhode Island 3, Tulsa 3, Wake Forest 2, Western Carolina 2, Northern Iowa 2. Pittsburgh 2. Army 1. William & Mary 1.

RPI (12/18/09)

- 1. Kansas State
- 2. Duke
- 3. West Virginia
- 4. Temple
- 5. St. John's 6 Purdue
- 7. Syracuse
- 8. Southern Miss
- 9. Connecticut
- 10. California 11. Georgetown
- 12. Villanova
- 13. Texas
- 14. Texas A&M
- 15. Kansas 16. New Mexico
- 17. Washington
- 18. Western Carolina
- 19. William & Mary
- 20. Dayton
- 21. VCÚ
- 22. Cornell
- 23. Kentucky 24. Mississippi
- 25. Missouri State
- 85. BYU

USA Today/ESPN (12/14)

- 1. Kansas (30)
- 2. Texas
- 3. Kentucky (1)
- 4. Purdue
- 5. Syracuse 6. West Virginia
- 7. Duke
- 8. Tennessee
- 9. Villanova
- 10. North Carolina
- 11. Georgetown
- 12. Michigan State
- 13. Florida
- 14. Connecticut
- 15. Georgia Tech 15. Gonzaga
- 17. Butler
- 18. Ohio State
- 19. New Mexico
- 20. Texas Tech
- 21. Washington 22. Kansas State
- 23. UNLV
- 24. Clemson
- 25 Mississinni

Others Receiving Votes: Cincinnati 76, Texas A&M 58, Wisconsin 58, Illinois 25, Temple 24, Memphis 21, Florida State 20, Brigham Young 17, Saint Mary's 17. Oklahoma State 15. Wake Forest 15, St. John's 14, Charlotte 14, Northwestern 13, Seton Hall 9, Dayton 9, Tulsa 9, Washington State 9, William & Mary 9 California 7 Missouri State 3, Western Carolina 3,

Mississippi State 2, Northern

Iowa 1, Baylor 1, Coastal

Carolina 1.

39-STRAIGHT FREE THROWS

Junior guard Jimmer Fredette set a BYU record with 39-consecutive free throws without missing. Fredette broke the record when he hit his 33rd-consecutive free throw with 16:56 remaining in the second half against Arizona State. The streak started in the second game of the season when he made his last five attempts against Idaho State. For the season he is shooting .919 from the line and has hit 57-of-60 after missing his first two attempts of the season. His career percentage is .867. The previous record was 32 by Michael Smith in 1989.

100 VICTORIES AND COUNTING

With BYU's 83-65 win over Hawai'i, Dave Rose earned his 100th career victory in his 134th game as BYU's head coach. He reached the 100-win plateau faster than any coach in BYU history. Roger Reid previously held the record, achieving the mark in 143 games. Below is a list of the BYU head coaches who won at least 100 games, their career record, how many games it took them to reach the milestone and who they defeated for victory number 100.

			No. Games			
Coach	Years	Career Record	to 100 wins	100th Win		
G. Ott Romney	1928-35	139-71 (.662)	148	2/25/33 vs. Utah State, 48-36		
Floyd Millett	1941-49	104-77 (.575)	174	2/12/48 at Utah State, 67-54		
Stan Watts	1949-72	371-254 (.594)	144	1/29/54 at Washington, 89-79		
Frank Arnold	1975-83	137-94 (.593)	165	2/21/81 vs. New Mexico, 78-72		
Ladell Andersen	1983-89	114-71 (.616)	155	3/17/88 vs. UNC-Charlotte, 98-92*		
Roger Reid	1989-96	152-77 (.664)	143	2/17/94 at Air Force, 94-82		
Steve Cleveland	1997-2005	138-108 (.561)	174	2/3/03 vs. Air Force, 65-33		
Dave Rose	2005-present	106-35 (.752)	134	11/20/09 at Hawai'i, 83-65		
*1988 NCAA Tournament (Atlanta)						

1.000-POINT SCORERS

With 14 points vs. Wagner, Jonathan Tavernari has 1,266 career points and is ranked 20th all-time in scoring at BYU. He is 19 points from passing Alan Taylor for 19th all-time.

20. Jonathan Tavernari (2006-present)	1.266
19. Alan Taylor (1976-80)	1,284
18. Dick Nemelka (1962-66)	1,299
17. Joe Nelson (1947-50)	1,317

DOWNTOWN RECORD WATCH

Jonathan Tavernari hit two threes vs. San Francisco to become BYU's all-time leader in career threes, passing Mark Bigelow who had 213 for his career. He is also the leader for career attempts. Tavernari owns the record for threes in a season with 88 in 2007-08. He now has 217 makes and 586 attempts.

Career Leaders - Threes	Made	Career Leaders - Threes	s Attempted
1. Jonathan Tavernari	217	1. Jonathan Tavernari	586
2. Mark Bigelow	213	2. Mark Bigelow	559

TOP-10 PICK POCKETS

Senior forward Jonathan Tavernari had one steals vs. Wagner to give him 128 for his career. He is tied for sixth all-time in BYU history with former teammate Lee Cummard.

Career Steal Leaders

1. Danny Ainge	195	T6. Lee Cummard	128
2. Marty Haws	182	T6. Jonathan Tavernari	128
3. Scott Sinek	140		
4. Nate Call	138		
5 Russell Larson	131		

WHEN JIMMER SCORES 20...

Jimmer Fredette had 24 points in BYU's 72-67 win at Fresno State, his fifth 20-point game this season and 13th of his career. BYU is 11-2 when Fredette scores 20 or more and has won the last 10 games in which he has reached the 20-point mark. With three-straight 20-point games to start 2009-10, he matched his longest streak for consecutive games with 20 or more points. The first streak came last season when he had 21 at Utah (Jan. 27, 2009), 28 at home against Wyoming (Jan. 31) and 20 at Air Force (Feb. 3).

FIRST CAREER START

Freshman Tyler Haws started for the first time in his young career at Hawai'i, helping the Cougars to an 83-65 win over the Rainbow Warriors. He chipped in 12 points, one assist and one steal in the victory while playing 25 minutes. He has now started eight-straight games for the Cougars. Noah Hartsock made his first career start vs. San Francisco and turned in five points, two assists, two blocks, two steals and two points in 28 minutes of action. Hartsock has started the last four games for the Cougars.

FRESHMAN DOUBLE-DOUBLE

Freshman Tyler Haws recorded his first career double-double with 17 points and 11 rebounds against Arizona State, an 81-68 home win for the Cougars. He also had career highs of six free throw attempts, six free throw makes and 10 field goal attempts while tying a career high with five makes from the field. His double-double marks the first double-double by a Cougar freshman since Trent Plaisted had 18 points and 13 rebounds against Houston in the NIT on March 15, 2006. Plaisted had six double-doubles his freshman year. Jimmer Fredette has BYU's other double-double this season, a 12-point, 10-rebound effort vs. Southern.

WHAT OTHERS HAVE SAID

In 2009-10

Jim Les, Bradley

"Jimmer Fredette is a very special player. He is special in his demeanor on the floor and is special in his skill on the floor so it's not surprising that BYU has been so successful during his tenure here."

In 2008-09

Dino Gaudio, Wake Forest

"That environment parallels anything we'd see on the road in the ACC. I told my team that wasn't a good win; it was a great win. BYU is very well-coached, the kids play hard and they are a handful in transition."

"It was an incredible environment, just incredible. We came in for the shoot-around today and there were 2,000 students in line waiting to get in. We got in here two hours before the game and the place was just packed. It was a great, great win for our kids. You couldn't hear yourself."

"Cameron is Cameron (Duke's Cameron Indoor Stadium), but this was like Cameron with 23,000 people. You couldn't hear the refs' whistles. There were a few stoppage of plays where I was dumbfounded because I couldn't hear the whistles."

Stew Morrill, Utah State

"BYU is a good team. Even though the style was to our liking and the pace of the game was to our liking, they just played along. They had a cushion the whole way and we couldn't quite get ahead in the game."

Herb Sendek, Arizona State

"They are the real deal. They are difficult to guard and they get it up the court and in the basket. I was mesmerized when I watched them on film, but now after seeing them in person I'm even more impressed."

Doug Wojcik, Tulsa

"Fredette is very strong and handles the ball, and is very clever. I told the guys, they may laugh at me because he's not at this level, but he's a poor-man's Deron Williams. He doesn't look very fast, he isn't real sleek. But he knows how to pass it, knows how to play, knows where everybody is."

Steve Fisher, San Diego State

"Tonight, BYU was the team that their fans are used to seeing. They made difficult shots. They went 11-for-22 from 3-point range, made their free throws and they run like crazv."

"When they had to make a free throw, they made it. When they had to make a play, they made it. When you deliver like that, you win. They did, and they did ... They were opportunistic. Every time we had a ball that looked like we were going to get that we didn't get, they made us pay for it. That's what good teams do. All that being said, we fought back."

On Jimmer Fredette:

"He's a really good player. They have three guys that can do on any night what did. He did it tonight. He was obviously the answer. They ran that high ball screen seven times in the first half and scored five times on it. We talked about it and we need to do a better job defending it. He's clever and he's got strength about him. He never misses a free throw and he was a guy that came in with a big, big rep as a scorer."

Heath Schroyer, Wyoming

"It's like playing the Yankees. They're good and they're good every year."

BY THE NUMBERS

f 1St Where BYU was picked to finish in the MWC in the 2009-10 preseason media poll.

2 The number of BYU players — Jonathan Tavernari and Jimmer Fredette — named Preseason All-MWC. Fredette was also named the preseason player of the year.

The number of games Jackson Emery has hit at least three treys. He hit three against San Francisco, four against Southern and Weber State and five against Idaho State and Arizona State. Five is also the number of games in which Emery has at least three steals, including three against Idaho State and Hawai'i, four vs. San Francisco and Fresno State and five against Southern.

The number of rebounds by Tyler Haws in BYU's 81-68 victory over Arizona State — a career high. He added a career-best 17 points for his first career double-double.

1 BYU's single-game record for steals in a game, a total the Cougars tied against Southern. Jackson Emery led the effort with five thefts in the first half. Jimmer Fredette added four, Jonathan Tavernari and James Anderson had two apiece and four other players had one each.

23 The number of consecutive games in which Jimmer Fredette scored in double figures before posting nine points vs. Wagner. His is the longest such streak since Russell Larson scored in double figures in 44-straight games from 1993-95.

Jimmer Fredette's BYU record streak of consecutive free throws without a miss. The streak started with five straight vs. Idaho State after missing his second attempt that game. He then hit 2-of-2 at Hawai'i, 10-of-10 vs. Weber State, 6-of-6 at Utah State, 4-of-4 vs. San Francisco, 8-of-8 vs. Arizona State and his first four at Fresno State. The streak ended when he missed his final attempt against Fresno State with 13 seconds remaining. The previous BYU record for consecutive made free throws was 32 by Michael Smith in 1989. Prior to the miss against Idaho State, Fredette had hit 13 in a row. His previous career-best streak of 19 came in 2008-09. His is a career .867 (208-240) shooter from the line — second all-time at BYU. He is shooting .919 from the line this season.

56 BYU's margin of victory against Southern, the third biggest margin in team history and the largest against an NCAA Division I team.

68.2 Noah Hartsock's field goal percentage over the last three games. During that stretch he is 15-of-22 from the field and is averaging 11.3 points, 7.7 rebounds and 1.3 blocks per game. Hartsock is shooting .659 for the season and has shot .600 or better eight times.

95.7 BYU's winning percentage in the Marriott Center under Head Coach Dave Rose. After losing his first home game as BYU's head coach, Rose led the Cougars on a 53-game home win streak from 2005 to 2008. BYU is currently on an 12-game home winning streak and is 66-3 overall at the Marriott Center under Rose.

100.0 BYU's free throw percentage (12-12) vs. San Francisco. The Cougars lead the NCAA and MWC in free throw percentage (.820) and have shot .800 or better in six of nine games this season.

217 The number of career three-pointers for senior Jonathan Tavernari, ranked first all-time in school history. He became the all-time leader by hitting two against San Francisco to pass Mark Bigelow (213 treys). Tavernari set a BYU single season record with 88 threes as a sophomore and nearly matched that effort with 85 as a junior. He also owns the single-season record for consecutive games with a made three (22) set in 2008-09.

957The number of career points for junior guard Jimmer Fredette. He is on pace to reach the 1,000-point club this season and join teammate Jonathan Tavernari, who is currently 20th all-time at BYU in scoring with 1,266 points. Fredette would be the 41st* member of the 1,000-point club at BYU.

*Bruce Burton scored 1,089 career points for the Cougars from 1960-63. He was recently added to the 1,000-point scorers list after previously being left off.

MULTIPLE NCAA TOURNAMENTS, LAST FIVE DECADES

BYU is one of 20 schools to have appeared in multiple NCAA Tournaments during each of the past five decades.

Team	60s	70s	80s	90s	00s	Team	60s	70s	80s	90s	00s
Arizona State	4	2	2	2	2	Princeton	7	2	4	6	2
BYU	2	3	5	5	6	Providence	3	5	2	3	2
Creighton	2	3	2	2	6	Temple	2	3	5	10	4
DePaul	2	3	9	2	2	Texas Tech	2	2	2	2	4
Duke	4	2	7	9	10	UCLA	7	10	5	10	8
Kansas	3	4	6	10	10	Utah	3	3	3	7	6
Kentucky	6	7	9	8	9	UTEP	4	2	6	2	2
Louisville	4	6	8	7	7	Villanova	3	4	8	6	2
Marquette	3	9	3	4	6	Weber State	2	6	2	2	2
North Carolina	3	6	10	10	8	Western Kentucky	4	4	4	3	5

BYU'S 2009-10 RECORD WHEN...

At home
LED IN SCORING BY: 09-10 CONF Jimmer Fredette 5-1 0-0 Jackson Emery 3-0 0-0 Tyler Haws 2-0 0-0
Scoring in Double Figures: 09-10 Construction Jimmer Fredette 8-1 0-0 Jackson Emery 6-0 0-0 Jonathan Tavernari 7-0 0-0 Tyler Haws 5-0 0-0 Noah Hartsock 2-0 0-0 Chris Miles 1-1 0-0 Charles Abouo. 1-0 0-0 Michael Loyd, Jr. 1-0 0-0 Brandon Davies 1-0 0-0
OF PLAYERS IN DOUBLE FIGURES: 09-10 CONF. One Player 0-0 0-0 Two Players 1-1 0-0 Three Players 3-0 0-0 Four Players 4-0 0-0 Five Players 1-0 0-0 Six Players 0-0 0-0

2009-10 HONORS CANDIDATES

Jimmer Fredette • Jr. • G • 6-2 • 195 • All-Conference, All-District, All-America Candidate

- Leads the MWC in scoring (17.7) and free throw percentage (.919), is second in assists (5.4), ninth in field goal percentage (.426), sixth in steals (1.8), assist/turnover ratio (2.0) and minutes per game (31.3)
- Has scored 20-plus points in five of 10 games this season and double figures in nine games
- Had a double-double against Southern (12 points and 10 assists) in just 17 minutes
- \bullet Made 39-straight free throws a school record before missing at Fresno State and has hit 57 of his last 60 attempts
- Named Nov. 16 MWC Player of the Week for his 25-point effort in a 70-60 win over Bradley
- Named MWC Preseason Player of the Year
- Named first-team All-MWC and MWC All-Tournament in 2008-09
- Is the only returning player in the MWC that earned first-team all-conference honors in 2008-09
- · Also named a CollegeHoops.net High-Major All-America Honorable Mention and to USBWA All-District team

Jonathan Tavernari • Sr. • 6-6 • 215 • All-Conference, All-District Candidate

- Third on the team in scoring (10.9) and second in rebounding (4.9)
- Is first all-time at BYU in threes (217)
- Is tied for sixth all-time at BYU in steals (128) and is 20th in points (1.266)
- Named to preseason All-MWC Team
- Named third-team All-MWC in 2008-09

Jackson Emery • Jr. • 6-3 • 185 • All-Conference Candidate, All-District Candidate

- Is first in the MWC in steals (2.4), second in three-point field goal percentage (.455) and threes per game (2.5) and tied for 19th in scoring (11.1)
- Has multiple steals in six games, including two in one game, three in two games, four in two games and five in another
- Hit 4-of-6 threes vs. Southern and Weber State, 5-of-9 vs. Arizona State, 5-of-8 vs. Idaho State and 3-of-5 vs. San Francisco
- Tied his career high with 19 points and had a career best seven boards vs. Idaho State
- Named to MWC All-Defensive Team in 2008-09.

TEAM/PLAYER NOTEBOOK

- At 12-4 in the MWC in 2008-09, BYU shared the regular season title with Utah and New Mexico and became the first team to win three-straight league titles after winning the championship outright in 2007 and 2008. The titles mark the first stretch of three-straight titles for the Cougars since 1932-34. BYU is tied for seventh among all NCAA Division I programs for most regular-season titles won or shared with 28. BYU's 99 MWC wins in the 10-year history of the league leads all MWC teams.

— BYU won its first six home games in 2008-09 to extend its program record home winning streak to 53 games. The streak ended on Jan. 3, 2009 with a 94-87 loss to then-No. 6 Wake Forest. BYU finished 14-2 at home and is 439-118 (.788) all-time in the Marriott Center. Cougar head coach Dave Rose is 67-3 (.957) all-time in the Marriott Center. BYU is currently on a 12-game home win streak.

— Senior forward Jonathan Tavernari is BYU's 20th all-time leading scorer with 1,266 points. He joined the 1,000-point club on Feb. 3, 2009 when he scored 17 points at Air Force. He climbed to 25th by the end of the 2008-09 season and is currently 20th all-time. With 217 threes Tavernari is first all-time in school history in career threes.

- Junior guard Jimmer Fredette earned first-team All-MWC honors in 2008-09 and was the only sophomore to receive first, second or third-team honors. He also became BYU's first point guard to earn all-conference honors since Marty Haws in 1990. Fredette has 957 career points he is on pace to become BYU's 41st member of the 1,000-point club. He is the owner of an .867 (208-240) career free throw shooting percentage, currently second all-time on BYU's career list, and owns the school record for consecutive free throws without a miss - 39.

HOME OPENERS

BYU is 84-24 (.778) all-time in home openers, including a 28-11 (.718) mark in the Marriott Center. The Cougars won their home opener in 2008-09, 75-65 over Long Beach State, and this season BYU defeated Bradley 70-60 in their home opener behind 25 points from Jimmer Fredette.

STATISTICAL LEADERS

ROAD SUCCESS

In 2008-09, BYU set an MWC record for road wins in a season with nine. The Cougars were 9-3 overall in road games, their best record in road games since 1987-88 when they were 9-3. Nine road wins is tied for second most in a season at BYU behind the 1949-50 and 1979-80 teams that won 10 road games. In the 2007-08 and 2008-09 seasons combined, BYU is 17-8 on the road, including 11-5 in MWC games. The 17 road victories are the most in a two-year span since the Cougars won 18 in the 1986-87 and 1987-88 seasons. BYU is 2-1 on the road this season with wins at Hawai'i and Fresno State and a loss at Utah State.

BYU MARGIN OF VICTORY/DEFEAT 2009-10 1 point..... 2 points. 3 points. 4 points. 5 points. 1 <u>6</u> points..... 7 points..... points..... 10 points 1 11 points 1 12 points 1 13 points 1 14 points 1 15 points 1 15 points 1 16-19 points 3 16-19 points 2 20-24 points 2 25-29 points 1 266 3 30-plus points 2 2 (34, 56) BYU STREAKS ... 09-10 **OVERALL** Current won/loss streak At home 4 wins 6 wins same 12 wins On the road 1 win same On a neutral floor At home vs. Nonconference At home vs. MWC same 6 wins At nome vs. MWC On the road vs. Nonconference On the road vs. MWC On a neutral floor vs. Nonconference On a neutral floor vs. MWC at regular-season tournament at MWC Tournament 1 win same 2 wins 1 win same 1 loss 3 wins 1 loss at NCAA Tournament 8 losses at NIT Games With a Three-Point Make 2 losses 412 10 INDIVIDUAL SUPERLATIVES DOUBLE-FIGURE SCORING 09-10 08-09 CAREER Jonathan Tavernari Jimmer Fredette 26 29 65 49 Jackson Emery 9 17 12 5 4 4 3 2 2 Chris Miles 9 Tyler Haws 4 2 2 Lamont Morgan, Jr. Noah Hartsock Charles Abouo Michael Loyd, Jr. James Anderson 2 Brandon Davies DOUBLE-FIGURE REBOUNDING 8 11 Jonathan Tavernari Tyler Haws 20+ POINTS Jonathan Tavernari Jimmer Fredette Chris Miles 10 15 12 DOUBLE-DOUBLES Jonathan Tavernari 9 Jimmer Fredette Tyler Haws DIINKS 12 Chris Miles 997442 Jonathan Tavernari 984422 Jackson Emery Jimmer Fredette James Anderson Charles Abouo Brandon Davies -41 Opponents 3-POINTERS MADE 15 16 217 111 Jonathan Tavernari 52 Jimmer Fredette Jackson Emery 40 14 Lamont Morgan, Jr. Michael Loyd, Jr. Tyler Haws Charles Abouo Logan Magnusson Noah Hartsock BYU N/A 15 5 9 Opponents LATE FREE THROWS 5:00-2:00 2:00-0:00 Jimmer Fredette Brandon Davies 6-6 (1.000) 1-2 (.500) 4-5 (.800) 7-8 (.875) 6-7 (.857) 4-4 (1.000) 1-4 (.250) Jackson Emery Charles Aboun James Anderson 6-6 (1.000) 2-2 (1.000) Tyler Haws Jonathan Tavernari 4-4 (1.000) Michael Loyd, Jr. 1-2 (.500) Lamont Morgan, Jr. Team 2-2 (1.000) 27-33 (.818) 19-23 (.826)

BROADCAST PLANS FOR HOOPTV LAS VEGAS CLASSIC ANNOUNCED

PROVO, Utah (Dec. 17, 2009) - BYU basketball fans hoping to follow the Cougars during the HoopTV Las Vegas Classic will have several options.

BYU opens the Las Vegas Classic with Wagner and Eastern Washington on Dec. 17 and 19, respectively. Both games are scheduled to tip at 7 p.m. MT and will be televised live on BYU TV and BYU.tv.

The Cougars will then travel to Las Vegas and play Nevada at noon PT on Dec. 22 at the Orleans Arena. The winner of the BYU vs. Nevada game will face the winner of Tulsa vs. Nebraska on Dec. 23 at 7:30 p.m. PT. The losing teams will play on Dec. 23 at 5 p.m. PT.

Both BYU games in Las Vegas will be televised live on BYU TV and BYU.tv. The Nevada game will also be broadcast on ESPN360.com and the ESPN Full Court Package. The entire Classic will be broadcast live on www.HoopTV.net.

BYU STARTING LINE	IPS				
BYU STARTING LINE Opponent BRADLEY IDAHO STATE at Hawaii SOUTHERN WEBER STATE at Utah State vs. San Francisco ARIZONA STATE Fresno State WAGNER EASTERN WASHINGTO vs. Nevada vs. Nebraska/Tulsa at Arizona EASTERN NEW MEXIC UNLV at UTEP at Air Force COLORADO STATE WYOMING at San Diego State at New Mexico UTAH TCU at UNLV AIR FORCE at Colorado State at Wyoming SAN DIEGO STATE NEW MEXICO at Utah at TCU	Fredette	(2) Emery	(3) Abouo Abouo Haws Haws Haws Haws Haws Haws Haws	(4) Tavernari Tavernari Tavernari Tavernari Tavernari Tavernari Hartsock Hartsock Hartsock	(5) Miles
WON-LOSS RECORDS	S/STARTING LII	NEUPS			
RECORD 2-0 3-1 4-0	(1) Fredette Fredette Fredette	(2) Emery Emery Emery	(3) Abouo Haws Haws	(4) Tavernari Tavernari Hartsock	(5) Miles Miles Miles

COUGAR ROSTER BREAKDOWN

STARTERS RETURNING (4)

Name	Pos.	CI.	2008-09 Stats
Jackson Emery	G	Jr.	(7.8 ppg, 3.8 rpg, 3.0 apg)
Jimmer Fredette	G	Jr.	(16.2 ppg, 3.0 rpg, 4.1 apg)
Chris Miles	С	Sr.	(7.1 ppg, 4.0 rpg, 1.3 apg)
Jonathan Taverna	ri F	Sr.	(15.7 ppg, 7.2 rpg, 1.8 apg)

STARTERS LOST (1)

G/F Sr. (16.8 ppg, 6.2 rpg, 3.4 apg) Lee Cummard

OTHER LETTERWINNERS RETURNING (5)

Charles Abouo	G	So. (2.9 ppg, 1.9 rpg, 0.4 apg)
James Anderson	С	So. (2.5 ppg, 1.6 rpg, 0.6 bpg)
Noah Hartsock	F	So. (2.4 ppg, 2.3 rpg, 0.6 bpg)
Michael Loyd, Jr.*	G	So. (2.0 ppg, 0.9 rpg, 1.2 apg)
Lamont Morgan, Jr	. G	Sr. (3.6 ppg, 1.4 rpg, 1.8 apg)
* Did not play last y	ear	due to redshirt; stats from 2007-08

OTHER LETTERWINNERS LOST (3)

Gavin MacGregor C Sr. (2.6 ppg, 2.3 rpg)
Matt Pinegar G Fr. (0.2 ppg, 0.2 rpg) G/F Sr. (2.4 ppg, 1.4 rpg) Archie Rose

OTHER REDSHIRTS RETURNING (1)

Name	Pos.	Ht.	VVt.	GI.
Brock Zylstra*	G/F	6-6	205	Fr.
*Redshirted in 2006-03	7 prior to	serving	a Church	mission

NEWCOMERS (3)

Brandon Davies	F	6-9	230	Fr.
Tyler Haws	G	6-5	200	Fr.
Logan Magnusson	F	6-6	210	Jr.

RV POSITION

DITOUTION		
POINT GUARD		
Jimmer Fredette	6-2	Jr.
Michael Loyd, Jr.	6-1	So.
Lamont Morgan, Jr.	5-10	Sr.
WING		
Charles Abouo	6-5	So.
Jackson Emery	6-3	Jr.
Jimmer Fredette	6-2	Jr.
Tyler Haws	6-5	Fr.
Michael Loyd, Jr.	6-2	So.
Logan Magnusson	6-6	Jr.
Jonathan Tavernari	6-6	Sr.
Brock Zylstra	6-6	Fr.
POST		
James Anderson	6-11	So.
Brandon Davies	6-9	Fr.
Noah Hartsock	6-8	So.
Chris Miles	6-11	Sr.
Jonathan Tavernari	6-6	Sr.

F/C

G/F

6-11 5-10

BY CLASS

SENIO	RS (3)
Chris	Miles

Lamont Morgan, Jr.

Jonathan Tavernari

JUNIORS (3)		
Jackson Emery	6-3	G
Jimmer Fredette	6-2	G
Logan Magnusson	6-6	F
CODUCHODES (4)		

Charles Abouo	6-5	G/I
James Anderson	6-11	С
Michael Loyd, Jr.	6-2	G
Noah Hartsock	6-8	F

FRESHMEN (3)

Brandon Davies	6-9	F
Tyler Haws	6-5	G
Brock Zylstra	6-6	G/F

FREDETTE NAMED MWC PLAYER OF THE WEEK (NOV. 16)

COLORADO SPRINGS, Colo. (Nov. 16, 2009) - BYU junior Jimmer Fredette has been named the Mountain West Conference Men's Basketball Player of the Week for games through November 15. This is the third weekly accolade of his career. A 6-2 guard from Glen Falls, N.Y., Fredette led the Cougars to a seasonopening win over Bradley (70-60) last Friday, Nov. 13. He scored a game-high 25 points on 6-of-14 shooting, while also recording five rebounds and four assists in 37 minutes. Fredette scored 16 of his 25 points in the second half, while also dishing out three assists. He also went 12-of-14 from the charity stripe in the second half, including hitting his last 12 attempts, six of which came in the final five minutes of the contest. Fredette has 805 career points and earned first-team all-MWC honors in 2008-09. He averaged 16.2 points and 4.1 assists while shooting .382 from downtown and .847 from the free throw line. Fredette was voted the MWC Preseason Player of the Year by the media for the 2009-10 season.

ROSE SIGNS NEW CONTRACT

PROVO, Utah (Nov. 13, 2009) - BYU Director of Athletics Tom Holmoe announced today that head men's basketball coach Dave Rose has signed a new five-year contract that will take him through the 2013-14 season. The current deal replaces the contract Rose signed in 2007. "I'm grateful to the university administration as well as Tom Holmoe and the athletic department for the opportunity they have provided for me and my family," Rose said. "BYU is a wonderful place to coach and I look forward to continued success. I have a great staff and players who are committed to this program." Since being named head coach on April 11, 2005, Rose has led the Cougars to at least 20 wins and a trip to the postseason in each of his four seasons. In the past three seasons Rose has guided the Cougars to three-consecutive Mountain West Conference regular season titles, three-straight trips to the NCAA Tournament and 25-plus wins each year. At 97-34 and a .740 winning percentage, Rose is off to the best four-year start of any coach in BYU basketball history. His win total places him tied for 12th all-time for best career starts in NCAA history behind the likes of Roy Williams, Jim Boeheim, Mark Few and Jamie Dixon. In MWC play Rose has set a new standard with a career record of 51-13 (.797) that places him third all-time in conference victories and first in winning percentage. Rose was named MWC Coach of the Year in 2006 and 2007 to become the first coach in BYU history to earn the annual league honor in back-to-back seasons. In his four seasons at the helm, Rose has helped BYU establish one of the best home court advantages in the nation. After dropping his first home game as a head coach, Rose led the Cougars to a school record 53-game winning streak in the Marriot Center. His overall home record stands at 61-3 (.953) and includes two undefeated seasons - 16-0 in 2007-08 and 17-0 in 2006-07

ROSE ANNOUNCES 2010-11 RECRUITING CLASS

PROVO, Utah (Nov. 12, 2009) - BYU men's basketball coach Dave Rose has announced the commitment of four players who will join the Cougars for the 2010-11 season. Kyle Collinsworth of Provo High School and Anson Winder of Bishop Gorman in Las Vegas have signed national letters of intent while Chris Collinsworth and Nick Martineau will return to BYU after completing two-year missions for The Church of Jesus Christ of Latter-day Saints. Kyle Collinsworth, is a 6-foot-6 guard and a gifted ball handler and passer, will join the threetime defending Mountain West conference champions for the 2010-11 season. Last season, Collinsworth led Provo to a 24-1 record while averaging 18.4 points, 7.0 assists and 5.4 rebounds per game as a junior. After leading the Bulldogs to a second-place finish in the state tournament he was named the 4A MVP by the Deseret News and Salt Lake Tribune. Collinsworth also earned 4A tournament MVP honors and All-Valley honors from the Daily Herald. Collinsworth helped lead Provo to state titles his freshman and sophomore seasons. As a sophomore Collinsworth averaged 14.7 points, 3.0 assists and 4.8 rebounds and earned first-team all-state honors from the Deseret News and All-Valley honors from the Daily Herald. Winder, a 6-foot-3 combo quard follows senior Jonathan Tayernari as the second player to join BYLI from Bishon Gorman. Under the direction of Rice, Winder helped lead Bishop Gorman to a 28-5 record, the 4A Nevada state title, the Sunset Regional title and the Sunset Southwest League title his junior season. He posted averaged of 13.8 points, 8.2 rebounds and 3.0 assists and earned all-Southwest Sunset League honors and Bishop Gorman's 2009 Sportsmanship Award. At the High Energy Classic in Gillette, Wyo., Winder earned all-tournament honors. Winder plays for the Triple Double Elite AAU team. Nevada, Portland, UC Riverside and Idaho also recruited Winder. This past summer he posted games with 40 and 36 points, A 6-foot-9 forward with the skills to play at both the small and power forward positions, Chris Collinsworth helped lead BYU to 27-8 record and an outright regular season MWC title while averaging 3.2 points and 4.8 rebounds and chipping in 14 blocks, 19 assists and nine steals. He led the Cougars in rebounding seven times while posting double-digit boards on three occasions. Martineau, a 5-11 point guard out of Fruit Heights, Utah, played in 20 games as a true freshman. He averaged 5.8 minutes per game and totaled 13 points, 14 assists and eight rebounds. Martineau posted career highs of six points and four assists against Loyola Marymount.

EMERY AND MORGAN NAMED TEAM CAPTAINS

PROVO, Utah (Oct. 20, 2009) - BYU men's basketball coach Dave Rose announced Tuesday that senior Lamont Morgan, Jr., and junior Jackson Emery have been named captains for this year's team. "Jackson and Lamont are team players," Rose said. "They are proven leaders and have the respect of their teammates. They are willing to do whatever it takes to make this team better. Their teammates voted them as captains and I couldn't ask for better leaders." Morgan enters his third year in the program after redshirting in 2007-08 and playing a key role off the bench last season. The 5-foot-10 senior guard averaged 3.6 points, 1.4 rebounds and 1.8 assists while shooting .461 from the field and .412 from downtown. In his first season back from a two-year mission for The Church of Jesus Christ of Latter-day Saints in Mexico, Emery started 32 of 33 games while posting averages of 7.8 points, 3.8 rebounds and 3.0 assists. He was third on the team with 47 steals and shot .480 from the field. .377 from downtown and .738 from the free throw line. Known for his hustle and defensive play, Emery earned a spot on the 2009 MWC All-Defensive Team.

2009-	10 COUGAR GA	ME LEA	DERS
POINTS			
Name	# of Times	High	Game
Jimmer Fredette	6	25	Bradley
Jackson Emery	3	19	Idaho State
Tyler Haws	2	17	Arizona State
REBOUNDS			
Name	# of Times	High	Game
Noah Hartsock	4	11	at Fresno State
Jonathan Tavernari	2	8	at Utah State
Tyler Haws	2	11	Arizona State
Jackson Emery	1	7	Idaho State
Brandon Davies	1	8	Southern
ASSISTS			
Name	# of Times	High	Game
Jimmer Fredette	7	10	Southern
Tyler Haws	1	6	Idaho State
Lamont Morgan, Jr	. 1	3	at Utah State
Jackson Emery	1	5	Wagner
2009-1	O OPPONENT G	AME LE	ADERS
POINTS			
Name	School	Total	
Damian Lillard	Weber State	23	
REBOUNDS			
Name	School	Total	
Demetrius Monroe	Idaho State	11	
ASSISTS			
Name	School	Total	
Nick Walls	Southern	7	
THOR TYCHO	Coduncin	,	
BLOCKS	0.1.1	.	
Name	School	Total	
Quinton Doggett	Southern Weber State	5	
Trevor Morris	vveber State	2	
STEALS			
Name	School	Total	
Paul George	Fresno State	6	

HOME OPENER ATTENDANCE MARKS

The 16,276 on hand to witness BYU's 70-60 season-opening win over Bradley in the Marriott Center was the largest crowd for a home opener since 1994-95 when there were 17,654 in the stands for BYU's 96-80 win over Nevada. The attendance for home openers has increased each year since 2006-07, when 8,854 were on hand to see BYU outlast Idaho State 84-78 in overtime. In 2007-08 the Cougars got the best of Idaho State again, winning 90-69 with 12,153 in the Marriott Center. Last season 15,753 seats were full as BYU defeated Long Beach State 75-65 in the season/home opener.

INTERNATIONAL PLAYERS AT BYU

- Including sophomore Charles Abouo and senior Jonathan Tavernari, 28 international players have played basketball at BYU.
- · The Cougars have had an international player on their varsity roster in 38 of the past 58 years.
- Foreign players at BYU have received 10 all-conference citations, two conference player of the year awards (Timo Saarelainen 1985, Rafael Araujo 2004), one conference freshman of the year award (Jonathan Tavernari 2007) and eight All-America citations (Kresimir Cosic 1972 and 1973, Rafael Araujo 2004).
- According to a book about basketball in Finland by Mikko Simon, BYU has the distinction of being the first NCAA Division I school to have an overseas player on its roster when Timo Lampen, a native of Lahti, Finland, took the court for the Cougars in 1960-61.
- BYU also boasts the first foreign All-American in Kresimir Cosic, whose BYU jersey was retired on March 4, 2006. The Zadar, Yugoslavia, native played on the Cougar varsity team from 1971-73 and earned six All-America citations and three first-team All-Western Athletic Conference awards. He is the only BYU player to be inducted into the Basketball Hall of Fame. Cosic passed away in 1995.
- During the 2005 NCAA Men's Basketball Tournament, CBS Television analyst Billy Packer singled out Cosic during a discussion of the quality of international players now playing college basketball. Said Packer, "Kresimir Cosic, who played for BYU, was really the first great international player to play basketball in the United States."

NATIONAL TEAM EXPERIENCE

Senior Jonathan Tavernari (Brazil) and Charles Abouo (Cote d'Ivoire) gained valuble experience during the summer of 2009 playing for their respective country's national team. Tavernari helped Brazil win the 2009 FIBA Americas Championship to claim a spot in the 2010 World Championships. Abouo and Cote d'Ivoire booked their tickets to the World Championships by taking second at the FIBA Afrobasket Tournament.

FIRST HALF LEADS. MARGIN OF VICTORY

BYU has led at the half in every game this season and has held double-digit halftime leads in six games. The Cougars led by 19 vs. Idaho State, 10 at Hawai'i, 35 vs. Southern, 11 vs. San Francisco, 16 vs. Arizona State and 18 vs. Wagner. BYU has won by at least 10 points in eight of the team's nine wins and 20-plus three times.

2009-10 SCORING BY	HALF (BYU-0	PPONENT)							
	FIRST HALF	(Margin)	FIELD GOAL %	SECOND HALF	(Margin)	FIELD GOAL %	FINAL	(Margin)	FIELD GOAL %
BRADLEY	32-25	(+7)	37.5-27.3	38-35	(+3)	43.5-42.9	70-60	(+10)	40.0-36.0
IDAHO STATE	43-24	(+19)	43.3-26.7	44-29	(+15)	50.0-34.6	87-53	(+34)	46.9 -30.4
at Hawai'i	41-31	(+10)	54.5 -50.0	42-34	(+8)	57.1-31.0	83-65	(+18)	55.7 -39.6
SOUTHERN	57 -22	(+35)	53.7-38.5	50 -29	(+21)	54.1-32.3	107 -51	(+56)	53.8-35.1
WEBER STATE	38-34	(+4)	37.9-41.9	49-36	(+13)	63.6- 37.9	87-70	(+17)	49.0-40.0
at Utah State	35-32	(+3)	46.4-38.7	26-39	(-13)	30.8-47.6	61-71	(-10)	38.9-42.3
vs. San Francisco	35-24	(+11)	53.8-43.5	34-19	(+15)	47.8 -26.1	69- 43	(+26)	51.0-34.8
ARIZONA STATE	39- 23	(+16)	43.3-40.0	42-45	(-3)	44.4-48.1	81-68	(+13)	43.9-44.7
Fresno State	35-29	(+6)	43.8-38.5	37-38	(-1)	46.4-46.7	72-67	(+5)	45.0-42.9
WAGNER	41- 23	(+18)	53.6- 26.5	36-38	(-2)	41.9-36.1	77-61	(+16)	47.5-31.4
EASTERN WASHINGTON									
vs. Nevada									
vs. Nebraska/Tulsa									
at Arizona									
EASTERN NEW MEXICO									
UNLV									
at UTEP									
at Air Force									
COLORADO STATE									
WYOMING									
at San Diego State									
at New Mexico									
UTAH									
TCU									
at UNLV									
AIR FORCE									
at Colorado State									
at Wyoming									
SAN DIEGO STATE									
NEW MEXICO									
at Utah									
at TCU									
SEASON TOTALS (avg. marg	gin) 396-267	(+12.9)	46.9-36.7	398-342	(+5.6)	48.0-38.2	794-609	(+18.5)	47.4-37.5

BYU BASKETBALL ON KSL NEWSRADIO (102.7 FM and 1160 AM)

The "Voice of the Cougars" is KSL Newsradio's Greg Wrubell, in his 14th season as the play-by-play broadcaster for BYU Basketball. Joining Wrubell on the broadcasts is former Cougar letterman Mark Durrant, in his 13th year as game analyst. In addition to live coverage of every Cougar game, the following programs can be heard each week on KSL Newsradio:



COACH ROSE ON KSL NEWSRADIO ...

- Coach's Corner with Dave Rose
- Mondays at 8:45 a.m. (beginning Dec. 7)
- The Dave Rose Show
 Mondays from 7-8 p.m. (beginning Nov. 30)

OTHER WAYS TO LISTEN

Fans in the Marriott Center can listen to home game broadcasts by tuning their portable/headset radios to KSL's delayfree and static-free in-arena translator at 1100 AM.

NETWORK AFFILIATES

KMGR 95.9 FM - Manti, UT KUNF 1210 AM - St. George, UT KTHK 105.5 FM - Blackfoot, Idaho Falls, Pocatello, ID

THE DAVE ROSE SHOW ON KSL-TV

BYU coach Dave Rose's weekly television show airs on Sunday evenings beginning Dec. 6 at 11 p.m. on KSL-TV, channel 5 in Salt Lake City and will be rebroadcast on The Mtn. (check weekly listings for scheduled air times).

NONCONFERENCE HOOPS SCHEDULE ANNOUNCED

PROVO, Utah (July 16, 2009) - BYU men's basketball coach Dave Rose announced the 2009-10 nonconference schedule Thursday, which features matchups with Arizona, Arizona State and Utah State as well as a trip to the Las Vegas Classic. The 16-game nonconference slate includes teams from nine different conferences and nine teams that qualified for postseason play in 2009. The Mountain West Conference schedule will be announced at a later date. On Nov. 17 BYU will host Idaho State, a team the Cougars have defeated in fivestraight contests including 85-65 in 2008. Three days later BYU will head to the Aloha State to play Western Athletic Conference member Hawai'i. The two teams last played in 1999, the Cougars' final season as members of the WAC. After the Hawai'i game the blue and white will host Southern University (Nov. 24) and Weber State (Nov. 27). BYU will look to protect its unbeaten home record (17-0) against the Wildcats. The Cougars will open the month of December with instate rival Utah State. BYU owns a 135-90 record against the Aggies but has lost four-straight in Logan. The game is scheduled for Dec. 2. On Dec. 5 the Cougars will play at Energy Solutions Arena for the fifth time since 2003 when they host San Francisco. BYU defeated Utah State 68-63 in 2008 at Energy Solutions where the Cougars are 2-2 all-time. BYU will remain in Utah and host Arizona State on Dec. 8 at the Marriott Center. The Cougars will be looking to avenge last season's one-point loss at the Stadium Shootout at the University of Phoenix Stadium. BYU will head to southern California to take on Fresno State at the Galen Center in Los Angeles on Dec. 12. Former Cougar head coach Steve Cleveland is at the helm of the Bulldog program. BYU returns to the Marriott Center following the neutral tilt at the Galen Center to host Wagner (Dec. 17) and Eastern Washington (Dec. 19) for its first two games of the Las Vegas Classic. The final two games of the Classic will be at the Orleans Arena in Las Vegas on Dec. 22 and 23. Nebraska, Nevada and Tulsa will also compete in the Classic. Matchups will be announced at a later date. BYU's last game of the 2009 calendar year will be at Arizona on Dec. 28. The Cougars and Wildcats were conference rivals in the 1960s and 70s when both teams were members of the WAC. The final home nonconference game will be against Eastern New Mexico on Jan. 2 and the nonconference schedule will conclude at UTEP on Jan. 9.

IMPROVED DEPTH

BYU's bench has scored at least 21 points seven times and in double figures in all 10 games this season, including 21 against Bradley, 30 vs. Idaho State, 23 at Hawai'i, a season-high of 46 vs. Southern, 25 vs. Weber State, 23 vs. San Francisco and 32 vs. Wagner. Last season the BYU bench scored 20-plus points just eight times all season. The 46 bench points vs. Southern are the most bench points by a BYU team since the reserves scored 59 vs. Western Oregon on Dec. 22, 2006.

2009-10 OFFENSIVE T												
			PTS OFF T.O		2ND CHANCE PT					,	BIG RUN	BIG LEAD
BRADLEY	16-16	(0)	19-12	(+7)	15-11	(+4)	0-2	(-2)	21-24	(-3)	8-0/8-0	13/2
IDAHO STATE	36-16	(+20)	25-4	(+21)	19-12	(+7)	10-0	(+10)	30-12	(+18)	15-0 /6-0	35/3
at Hawai'i	40-28	(+12)	32-8	(+24)	13-10	(+3)	2-0	(+2)	23-21	(+2)	13-0/5-0	22/2
SOUTHERN	48 -22	(+26)	40 -7	(+33)	25 -10	(+15)	12-2	(+10)	46 -11	(+35)	14-0/5-0	56 /2
WEBER STATE	24-26	(-2)	16-18	(-2)	14-7	(+7)	8-8	(0)	25-20	(+5)	13-0/8-0	18/3
at Utah State	16-26	(-10)	5-4	(+1)	5-13	(-8)	0-0	(0)	11-13	(-2)	9-0/8-0	8/15
vs. San Francisco	33-22	(+11)	20-7	(+13)	9-5	(+4)	21 -2	(+19)	23-15	(+8)	10-0/6-0	32/1
ARIZONA STATE	24-26	(-2)	8-4	(+4)	16-2	(+14)	6-8	(-2)	18-19	(-1)	7-0/9-0	20/3
Fresno State	22-38	(-16)	22-22	(0)	14-9	(+5)	19-6	(+13)	18-12	(+6)	7-0/10-0	17/5
WAGNER	36-28	(+8)	11-12	(-1)	12-18	(-6)	12-2	(+10)	32-34	(-2)	14-0/5-0	22/ 0
EASTERN WASHINGTON	N											
vs. Nevada												
vs. Nebraska/Tulsa												
at Arizona												
EASTERN NEW MEXICO)											
UNLV												
at UTEP												
at Air Force												
COLORADO STATE												
WYOMING												
at San Diego State												
at New Mexico												
UTAH												
TCU												
at UNLV												
AIR FORCE												
at Colorado State												
at Wyoming												
SAN DIEGO STATE												
NEW MEXICO												
at Utah												
at TCU												
TIMES LED (BYU/OPP/TIE	295/248 5/4/1 5-0/3-1/1-(` '	198-98 7/2/1 6-1/2-0/1-0	(+100))	142-97 8/2/0 8-0/1-1/0-0	(+45)	90-30 6/2/2 6-0/2-0/1-1	(+60)	247-181 6/4/0 6-0/3-1/0-0	` '		



2009-10 MWC STANDINGS (AS OF 12/14/09)

	MWC	Overall	Streak
New Mexico	0-0	11-0	W11
BYU	0-0	9-1	W4
UNLV	0-0	9-1	W2
San Diego State	0-0	8-2	W5
Colorado State	0-0	7-3	W3
Air Force	0-0	5-3	L1
TCU	0-0	5-5	L2
Utah	0-0	5-5	L1
Wyoming	0-0	5-5	L1

2009-10 MWC PLAYERS OF THE WEEK

Nov. 16	Jimmer Fredette, Jr., G, BYU
Nov. 23	Darington Hobson, Jr. ,G/F, New Mexico
Nov. 30	Grant Parker, Sr., F, Air Force
Dec. 7	Roman Martinez, Sr., F, New Mexico
Dec. 14	Roman Martinez, Sr., F, New Mexico
	Kawhi Leonard, Fr., F, San Diego State

PRESEASON MWC MEDIA POLL

School (First-place votes) Points

- 1. BYU (23)-215
- 2. San Diego State (1)-166
- 3. UNLV-161 4. Utah-143
- 4. Utah-143
- 5. New Mexico-141
- 6. Wyoming-89
- 7. TCU-82
- 8. Colorado State-58
- 9. Air Force-25

Preseason All-MWC

Jimmer Fredette, Jr., G, BYU Jonathan Tavernari, Sr., G/F, BYU Billy White, Jr., F, San Diego State

Zvonko Buljan, Sr., F, TCU Tre'Von Willis, Jr., G, UNLV

Preseason Co-Players of the Year Jimmer Fredette, Jr., G, BYU

Preseason Newcomer of the Year Derrick Jasper, Jr., G, UNLV

Preseason Freshman of the Year Kawhi Leonard, F, San Diego State

IN THE 10 YEARS OF THE MWC ...

- BYU has had eight 20-win seasons, leading all MWC schools. Utah has had six, UNLV six, San Diego State five and Air Force, Wyoming and New Mexico three.
- BYU has had the league's top RPI three times, been second three times and third on four occasions. The Cougars were third in 2008-09 (37) behind Utah (14) and San Diego State (31).
- BYU has the most overall wins (214).
- BYU also has the most conference wins (99).
- BYU is tied for the most MWC regular-season titles (five).
- BYU is one of six MWC teams to win the MWC Tournament title.

PRESEASON MWC POL

Mountain West Conference media members overwhelmingly selected three-time defending conference champion BYU as the preseason favorite to win the 2009-10 MWC regular season championship at the conference's annual media day in Denver on Tuesday. The Cougars took 23 of the 24 first place votes to finish with 215 points in the poll. BYU returns four starters this season after finishing 12-4 in MWC play and 25-8 overall, including a third consecutive NCAA Tournament appearance. This is the second year BYU has been tabbed the top conference team in the preseason poll. Two years ago the Cougars were also placed first and would eventually win the MWC title, going 14-2 in conference play. BYU junior guard Jimmer Fredette was also named Preseason Player of the Year in addition to joining senior forward Jonathan Tavernari in representing BYU on the Preseason All-Conference Team. The Cougars are the only team to have two players on the preseason squad. Fredette was a first-team all-MWC and MWC All-Tournament Team selection in 2008-09 while also being named to the USBWA All-District team. The junior is the returning leader in scoring (16.2 ppg) and assists (135) for the Cougars, having scored in double digits 29 times in 2008-09, including eight games with 20 or more points. Tavernari returns for his final season after earning MWC Freshman of the Year honors in 2006-07 and garnering two All-Conference selections. He is the Cougars' top returning rebounder (7.2 rpg) and ranked among league leaders in 3-point field goals (2nd/85), steals (3rd/49), rebounding (4th), scoring (6th/15.7 ppg) and 3-point percentage (8th/.381) last season. San Diego State collected the remaining firstplace vote and 166 points to finish in second in the poll, followed closely by UNLV in third with 161 points. Utah and New Mexico landed in the fourth- and fifth-place spots, respectively, with the Utes tallying 143 points to the Lobos' 141 points. Wyoming received 89 points to finish sixth, followed by TCU (82 points) in seventh, Colorado State (58 points) in eighth and Air Force (25 points) in ninth. San Diego State junior Billy White, TCU senior Zvonko Buljan and UNLV junior Tre'Von Willis were also selected to the All-Conference Team.

TEAM			INDIVIDUAL			
MWC STATS (THRU 12/17/09)	ALL	CONF	MWC (THRU 12/17/09)	TOP BYU PLAY	ER - ALL	TOP BYU PLAYER - CONF.
Scoring Offense	2nd	_	Scoring	Jimmer Fred	ette - 1st	_
Scoring Defense	3rd	_	Rebounding	Noah Hartsoo	k - T13th	_
Scoring Margin	1st	_	FG Percentage	Jimmer Fred	ette - 9th	_
FT Percentage	1st	_	Assists	Jimmer Fred	ette - 2nd	_
FG Percentage	2nd	_	FT Percentage	Jimmer Fred	ette - 1st	_
FG Percentage Defense	1st	_	Steals	Jackson Eme	ry - 1st	_
3FG Percentage	2nd	_	3FG Percentage	Jackson Eme	ry - 2nd	_
3FG Percentage Defense	4th	_	3FG Made/Game	Jackson Eme	ry - 2nd	_
Rebounding Average	4th	_	Blocked Shots	Noah Hartson	ck - T4th	_
Rebounds Allowed	5th	_	Assist/TO Ratio	Jimmer Fred	ette - 6th	_
Rebounding Margin	4th	_	Offensive Rebounds	N/A		_
Blocked Shots	5th	_	Defensive Rebounds	Jonathan Tav	ernari - T7th	_
Assists	3rd	_	Minutes Played	Jimmer Fred	ette - 6th	_
Steals	2nd	_				
Turnover Margin	2nd	_	MWC TEAM HIGHS	BYU RANK	ACTUAL	
Assist/Turnover Ratio	3rd	_	Margin	1st	56 vs. Southern	
Offensive Rebounds	8th	_	Field Goals Made	2nd	42 vs. Southern	
Defensive Rebounds	1st	_	Field Goal Attempts	2nd	78 vs. Southern	
Defensive Reb Pct	4th	_	3-Pt FGs %	2nd	.565 (13-23) vs	Southern
Offensive Reb Pct	5th	_	Free Throw Pct	1st	1.000 (12-12) v	s. San Francisco
3-FG Made	3rd	_	Assists	T1st	27 vs. Southern	
			Steals	2nd	17 vs. Southern	
NCAA STATS (THRU 12/13/09)) RANK	ACTUAL				
Won-Lost Percentage	17	88.9	MWC PLAYER HIGHS	BYU PLAYER - I	RANK	ACTUAL
Scoring Offense	40	79.7	Free Throws Made	Jimmer Fred		12 vs. Bradley
Scoring Defense	51	60.9	Free Throw Attempts	Jimmer Fred	ette - T2nd	14 vs. Bradley
Scoring Margin	17	18.8	Free Throw %	Jimmer Fred		1.000 vs. Weber State
Field-Goal Percentage	45	47.4	Steals	Jackson Eme	ry - T1st	5 vs. Southern
Field-Goal Pct Defense	39	38.4				
3-Point Field Goals/Game	37	8.2	NCAA (THRU 12/13/09)	BYU PLAYER - F		ACTUAL
3-Point Field-Goal Pct	38	40.2	Points Per Game	Jimmer Fred		18.7
Three Pt FG Defense	166	33.8	3-Point Field Goals/Game	Jackson Eme		2.8
Free-Throw Percentage	1	82.0	3-Point Field-Goal Pct	Jackson Eme		48.1
Rebound Margin	105	3.3	Free-Throw Pct	Jimmer Fred		92.9
Assists Per Game	43	15.9	Assists Per Game	Jimmer Fred		5.8
Assist Turnover Ratio	15	1.44	Blocked Shots Per Game			1.1
Blocked Shots Per Game	154	3.4	Steals Per Game	Jackson Eme		2.7
Steals Per Game	30	9.3		Jimmer Fred		1.8
Turnovers Per Game	17	11.0	Assist Turnover Ratio	Jimmer Fred	ette - 89	2.17
Turnover Margin	10	5.9				
Personal Fouls Per Game	119	18.0				

2009-10 NUMERICAL ROSTER

NO.	NAME	POS.	HT.	WT.	YR.	EXP.	HOMETOWN (PREVIOUS SCHOOL)
0	Brandon Davies	F	6-9	230	Fr.	HS	Provo, Utah (Provo HS)
1	Charles Abouo	G/F	6-5	210	So.	1L	Abidjan, Cote d'Ivoire (Brewster Academy)
2	Lamont Morgan, Jr.	G	5-10	170	Sr.	1L	Pomona, Calif. (Saddleback CC)
4	Jackson Emery	G	6-3	185	Jr.	2L	Alpine, Utah (Lone Peak HS)
10	Michael Loyd, Jr.	G	6-1	170	So.	1L	Las Vegas, Nev. (Palo Verde HS)
12	Logan Magnusson	F	6-6	210	Jr.	TR	Heber City, Utah (Salt Lake CC)
13	Brock Zylstra	G/F	6-6	205	Fr.	RS	La Verne, Calif. (Bonita HS)
15	James Anderson	F/C	6-10	230	So.	1L	Page, Ariz. (Page HS)
23	Tyler Haws	G	6-5	200	Fr.	HS	Alpine, Utah (Lone Peak HS)
32	Jimmer Fredette	G	6-2	195	Jr.	2L	Glens Falls, N.Y. (Glens Falls HS)
34	Noah Hartsock	F	6-8	215	So.	1L	Bartlesville, Okla. (Bartlesville HS)
45	Jonathan Tavernari	F	6-6	215	Sr.	3L	Sao Bernardo, Brazil (Bishop Gorman HS)
54	Chris Miles	F/C	6-11	235	Sr.	ЗL	Provo, Utah (Timpview HS)

Head Coach: Dave Rose, 5th year (Houston, 1983) Associate Head Coach: Dave Rice (UNLV, 1991)

Assistant Coaches: John Wardenburg (BYU, 1986); Terry Nashif (BYU, 2005)

Director of Basketball Operations: Tim LaComb (Utah, 2006)

Team Trainer: Robert Ramos (BYU, 1995)

PRONUNCIATION GUIDE

CHARLES ABOUO a-BOO-oh

JIMMER FREDETTE Frah-debt

LOGAN MAGNUSSON MAHG-nuh-sun

JONATHAN TAVERNARI tah-ver-NAHR-ee

BROCK ZYLSTRA ZIL-stra

TERRY NASHIF NASH-if

ROBERT RAMOS RAY-mus

		2009-10 SEAS	ON / CAREER HIGHS	
#	PLAYER	POINTS	REBOUNDS	ASSISTS
0	DAVIES, Brandon	10 vs. Weber State	8 vs. Southern	1 vs. Idaho State, at Hawaii, vs. Arizona St
	Career:	same	same	same
1	ABOUO, Charles Career:	11 vs. Southern 11 vs. CSU (08-09), Southern [09-10]	6 vs. Idaho State 6 3 times, last vs. Idaho St (09-10)	3 vs. Southern, vs. Wagner same
2	MORGAN, JR., Lamont	5 vs. San Fran, vs. Wagner	2 vs. Southern, vs. Wagner	7 vs. Southern
	Career:	12 vs. Western Oregon, vs. SDSU (08-09)	5 vs. TCU (08-09)	same
4	EMERY, Jackson	19 vs. Idaho State	7 vs. Idaho State	5 vs. Wagner
	Career:	19 vs. UNM (08-09), Idaho St (09-10)	same	9 vs. Pepperdine (08-09)
10	LOYD, JR., Michael	10 vs. Bradley 15 vs. Jackson State (07-08)	4 vs. Bradley 4, 3 times, last vs. Bradley (09-10)	4 vs. Wagner same
12	MAGNUSSON, Logan Career:	3 vs. Southern same	5 vs. Southern same	1, thrice, last vs. San Fran same
13	ZYLSTRA, Brock	2 at Hawaii, vs. Southern	1 vs. Southern	none
	Career:	same	same	same
15	ANDERSON, James	7 vs. Wagner	5 vs. Wagner	none
	Career:	16 vs. CSU (08-09)	7 vs. Boise State, vs. CSU (08-09)	2 vs. Boise State (08-09)
23	HAWS, Tyler	17 vs. Arizona State, at Fresno State	11 vs. Arizona State	6 vs. Idaho State
	Career:	same	same	same
32	FREDETTE, Jimmer	25 vs. Bradley	7 at Utah State	10 vs. Southern
	Career:	28 vs. Wyoming, at SDSU (08-09)	8 at Wyoming (08-09)	10 at Utah (08-09), vs. Southern (09-10)
34	HARTSOCK, Noah	13 vs. Arizona State	11 at Fresno State	4 vs. Wagner
	Career:	same	same	same
45	TAVERNARI, Jonathan	17 at Hawaii	8 at Utah State	4 vs. Arizona State
	Career:	29 vs. No. 6 Louisville (07-08)	13 vs. UNLV (08-09)	6 at Weber State (08-09)
54	MILES, Chris	14 vs. Southern	8 at Fresno State	3 at Fresno State
	Career:	24 vs. Cal Poly (08-09)	8 thrice, last at Fresno State (09-10)	4, twice, last vs. Portland (08-09)



Since becoming head coach of the BYU men's basketball program on April 11, 2005, Dave Rose has guided the Cougars to an impressive array of on-the-court awards and accolades while his unassuming approach to service and the community has been recognized at the top of his profession.

Cougar fans have had plenty to "Rise and Shout" about with Rose at the helm. He has produced a four-year resume that is nearly unmatched. His 97 victories place him tied for 12th for best career starts by wins in NCAA history, behind the likes of Mark Few, Jamie Dixon, Roy Williams and Jim Boeheim. Rose has returned BYU to the

national stage with three-straight appearances in the top-25 polls and three-straight NCAA Tournament berths. Under his tutelage, Rose's teams have not only broken into the top-25 rankings but also achieved the MWC's first-ever two-time outright league championships while adding a third in 2009 (shared with Utah and New Mexico). Rose is the only BYU men's basketball coach to win conference coach-of-the-year honors in back-to-back seasons. He has also received district coach of the year accolades and honorable mention for national coach of the year. Another evidence of Rose's commitment to excellence is that his basketball program ranks in the top 10 percent nationally in multi-year NCAA Academic Progress Rate scores. As a result, the NCAA has honored BYU with Public Recognition awards in each of the past three seasons for their high academic achievement.

Rose first came to BYU as an assistant in 1997 to help newly hired head coach Steve Cleveland rebuild the Cougar program. Rose served eight seasons with Cleveland, including the last five as associate head coach, before being promoted to BYU's head job. Rose played a vital role in rebuilding BYU's program from an inherited 1-25 team into a regular NCAA Tournament participant and 20-game winner. BYU has qualified for postseason play in nine of the past 10 seasons, including six NCAA bids, while claiming five MWC titles. A strong evaluator of talent with a vast network of coaching connections across the country, Rose has a proven record as a top recruiter. He has been recognized as one of college basketball's top-25 recruiters as BYU has had multiple top-20 recruiting classes with Rose overseeing or coordinating its efforts. Ten recruits have earned conference newcomer honors or a major league award in their first season as a Cougar in the 12 years Rose has been in Provo.

- Jonathan Tavernari (2006-07 MWC Freshman of the Year)
- Trent Plaisted (2005-06 MWC Freshman of the Year, 2nd-team All-MWC)
- Mike Hall (2003-04 MWC Defensive Player of the Year, 3rd-team All-MWC)
- Rafael Araujo (2002-03 Newcomer of the Year, MWC media poll, 3rd-team All-MWC)
- Jared Jensen (2001-02 MWC Co-Freshman of the Year)
- Trent Whiting (2000-01 MWC Newcomer Team, 2nd-team All-MWC)
- Terrell Lyday (1999-2000 MWC Newcomer of the Year, All-Tournament Team)
- Mark Bigelow (1998-99 WAC Freshman of the Year, Newcomer Team, 2nd-team All-WAC)
- Mekeli Wesley (1997-98 WAC Newcomer Team)
- Ron Selleaze (1997-98 WAC Newcomer of the Year, Newcomer Team, 2nd-team All-WAC)

With 26 years of coaching experience—including 14 seasons as a head coach at the Division I, junior college and high school levels—Rose has a proven record of constant success. Prior to coming to BYU as an assistant in 1997, Rose compiled a 167-57 record at Dixie State College (St. George, Utah). Before being promoted to the head coaching position at Dixie, Rose served as a Rebel assistant coach under Ken Wagner for three seasons. Rose coached multiple sports at Millard and Pine View high schools in Utah before joining the staff at Dixie.

Rose excelled in both baseball and basketball as a two-sport athlete at Dixie State College in St. George, Utah, before serving a full-time mission for The Church of Jesus Christ of Latter-day Saints in Manchester, England, from 1977-79. Upon returning home, he transferred to the University of Houston where he completed his degree and was a shooting guard and co-captain of the famous "Phi Slamma Jamma" team featuring Hakeem Olajuwon and Clyde Drexler. In 1983 his Houston team was ranked No. 1 nationally and finished as the national runner-up.

A native of Houston, Texas, Rose and his wife Cheryl have three children and two grandchildren. Currently the Honorary Chairman of the Children with Cancer Christmas

Foundation, Rose works with his wife, Cheryl, and the team to annually serve and comfort local families who endure the challenges of raising a child who has cancer. Dave and Cheryl are also actively involved in a variety of other service and community initiatives. In 2008, Rose was honored by the National Association of Basketball Coaches with its Game Pillar Award for Service, one of only four Pillar Awards (Education, Leadership, Service and Advocacy) that the Association annually bestows on the most deserving among its vast membership. In 2008, Rose also became the 63rd recipient of the Dale Rex Memorial Award given annually to the person who has done the most for amateur athletics in the state of Utah.

COMMENTING ON ROSE

"Dave Rose is one of the best coaches I have ever known. He is not only the best at preparing you to succeed against your opponent by preparing game plans but also the greatest motivator I have ever been around. He has a special way to communicate with the players and instill confidence that enables you to play at the highest level every game. When my career at BYU came to an end, he continued to help me choose an agent, go to NBA camps and NBA workouts and begin my professional career. He never stopped supporting and believing in me. I will always be grateful for what he has done for me and continues to do for me now."

- Travis Hansen, Former BYU Cougar and Atlanta Hawk, playing professionally in

"I have never been around a coach who had a feel for what makes each player tick like Coach Rose. The game plans he prepared were usually right on, and if we executed them we won the game. He is a coach that you not only want to play for but also would sacrifice almost anything for. He has been one of the most influential people in my basketball career, and I will forever benefit from his lessons on basketball and life. I've never seen any other coach like him."

- Mark Bigelow, Former BYU Cougar, playing professionally in Spain

"Dave Rose has done an outstanding job of establishing BYU as one of the premier programs in the Western United States. He's an outstanding teacher of the game, and equally important, is an outstanding person who demands the most out of his players both on and off the court. He's a credit to the coaching profession, and BYU is very fortunate to have him as its coach."

- UCLA Head Coach Ben Howland

"I'm impressed with the preparation of BYU and the poise they demonstrate. That's definitely a credit to Dave Rose and his coaching staff. Rose looks young, but he's got a lot of experience. He's done a nice job as a head coach ... He has experience at the highest levels of college basketball, both as a player and a coach."

- ESPN Game Analyst Steve Lavin

WORTH NOTING

- Dave Rose has a .748 winning percentage as a college head coach (273-92), including a 25-8 (.758) record in 2008-09, a 27-8 (.771) mark in 2007-08 and a 167-57 (.747) record in seven seasons at Dixie State College.
- Dave Rose was named the Mountain West Conference Coach of the Year each of his first two seasons, becoming the first-ever BYU men's basketball coach to win back-to-back league coach-of-the-year honors.
- With a record of 51-13 in MWC games, Rose has the highest league winning percentage f.797 in conference history.
- By winning a share of the MWC regular season title in 2008-09, Rose is tied for the most titles in league history and is the only coach to have two outright regular season titles.
- BYU was the second-most improved team in the nation in 2005-06 under Rose and his coaching staff in their first season.
- The BYU coaching staff has more than 60 years of combined coaching experience.
- The BYU coaching staff has playing experience in NCAA Final Fours, including a National Championship.
- The BYU coaching staff has played with or coached 27 NBA players

ROSEI	DIVISION I COA	CHING LEDGER			
Schoo	ol Season	Overall	MWC	MWC Tourney	NCAA/NIT
BYU	2005-06	20-9	12-4	0-1	O-1 NIT
BYU	2006-07	25-9	13-3	2-1	O-1 NCAA
BYU	2007-08	27-8	14-2	2-1	O-1 NCAA
BYU	2008-09	25-8	12-4	1-1	O-1 NCAA
BYU	2009-10	9-1	0-0	0-0	0-0
DIVISI	ON I TOTAL	106-35 (.752)	51-13 (.797)	5-4 (.556)	0-4

DAVE RICE ASSOCIATE HEAD COACH

5th Year (UNLV, 1991)

Dave Rice joined the BYU coaching staff as an assistant in May 2005 and was promoted to Associate Head Coach in April 2008. Rice has 18 years of coaching experience, including 16 seasons at the Division I level at BYU, UNLV and Utah State. As a player, Rice was a member



of UNLVs 1989-90 National Championship and 1990-91 Final Four teams that won a school-record 45 consecutive games. During his time as both a player and a coach, he has played with or helped guide 13 players who went on to play in the National Basketball Association, eight of whom were drafted in the first round, including six lottery picks.

An excellent recruiter and on-the-floor coach, Rice coordinates the teams offense and recruiting efforts. In his four se coordinating the Cougar offense, BYU has generated the Mountain West Conferences top attack three years and ranked second once. This past season the Cougars ranked among the top 20 nationally in numerous offensive categories, including scoring margin (9th, 11.9), field goal percentage (8th, 48.4), assists per game (16th, 16.3) and assist to turnover ratio (7th, 1.43). In 2007-08 BYU ranked 21st in assists per game (16.8) and 22nd in scoring margin (+10.5) while also setting a school record for assist-to-field goal ratio at 64.8 percent. In 2006-07, the Cougars ranked among the top 30 in the nation in three-point field-goal percentage (5th, 415), scoring (24th, 78.1 ppg) and scoring margin (25th, +9.0). In his first season at BYU, Rice helped the Cougars become the nations second-most improved team with a 20-9 overall record.

Rice has helped BYU earn four straight 20-win seasons and a 97-34 overall record while recording back-to-back outright Mountain West Conference Championships in 2007 and 2008 and sharing the title in 2009 the programs first string of three-straight titles since 1932-34. The Cougars have also appeared in the national top-25 polls and reached the NCAA Tournament in each of the last three seasons. The last time BYU was ranked in three-consecutive seasons was in 1980, 1981 and 1982.

Rice came to BYU from Utah State University where he helped Coach Stew Morrill and the Aggies earn a 24-8 record, Big West Conference Tournament title and an NCAA Tournament bid in 2004-05. In his one season at Utah State, Rices coaching duties included working with the offense and coaching the guards. In 2004-05, the Aggies led the nation in field-goal percentage (school-record .525) and ranked fourth nationally in scoring margin (+14.6), 10th in assists (17.2) and 20th in three-point field goal percentage (.391).

Rice spent 11 seasons as an assistant coach at UNLV, which is the second-longest tenure ever for an assistant in that program. While in Las Vegas, Rice worked under four head coaches including Jerry Tarkanian, Tim Grgurich, Bill Bayno and Charlie Spoonhour. In his last eight seasons at UNLV, the Runnin Rebels received seven postseason invitations and averaged 20 wins per year.

In addition to his Division I experience, Rice served as an ant coach for one season at Chaffey (Calif.) College in 1994. helping the Panthers to a 32-6 record and an appear ance in the California State Final Four. He also spent one season at Claremont (Calif.) High School, where he was an assistant coach under his father Lowell, a long-time high school coach. That team went 21-7, winning the Baseline League Championship and reaching the CIF quarterfinals. Rice earned his bachelors degree in political science from UNLV in 1991 and his MBA in 1993. He was also a two-time UNLV Scholar-Athlete of the Year and a Rhodes Scholar candidate

Prior to playing at UNLV. Rice began his college career at Mt. San Antonio College in Walnut, Calif., where he earned All-South Coast Conference honors as a sophomore and was chosen from among more than 13,000 student-athletes as the 1989 California Junior College Scholar-Athlete of the Year. He graduated from Claremont High School. A native of Claremont, Calif., Rice and his wife Mindy have two sons, Travis and Dylan.

DAVE RICE COACHING EXPERIENCE

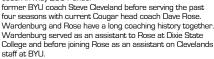
- BYU, Associate Head Coach 2008-present
- BYU, Assistant Coach, 2005-2008
- Utah State, Assistant Coach, 2005
- UNLV, Assistant Coach, 1992, 1995-2004
- Chaffey (Calif.) College, Assistant Coach, 1994
- · Claremont (Calif.) High School, Assistant Coach, 1993

JOHN WARDENBURG ASSISTANT COACH

9th Year (BYU, 1986)

Boasting a 20-year, championship-filled coaching resume, John Wardenburg has been a key part of BYUs success since first coming to Provo in 2001.

Wardenburg joined the Cougar coaching staff as an assistant coach in May 2001 under



On Roses staff the past four seasons. Wardenburg has helped the Cougars earn four-straight 20 wins seasons and a 97-34 overall record while recording back-to-back outright Mountain West Conference Championships in 2007 and 2008 and shar ing the title in 2009 the programs first string of three-straight titles since 1932-34. BYU has also appeared in the national top-25 polls and reached the NCAA Tournament in each of the last three seasons. The last time the Cougars were ranked in three-consecutive seasons was in 1980, 1981 and 1982 and the previous Cougar team to be ranked was in 1993. During their first season with Rose at the helm in 2005-06, BYU became the nations second-most improved team with a 20-9

Wardenburg's primary responsibilities on the staff have included defensive skill development, game film preparation, defensive game plan preparation, summer basketball camp director and recruiting. His efforts on the defensive end helped the Cougars finish the 2008-09 season ranked first in the MWC and 11th in the nation in three-point field goal percentage defense. BYU was also second in the league in steals and rebounding margin In 2007-08 the Cougars were the 11th-ranked team in the nation in field-goal percentage defense, holding opponents to a combined 38.9 percent on the year. In addition to field-goal percentage defense in 2007-08, the Cougars were also the MWCs top team in three-point field-goal percentage defense (.300) and had the largest margin on the boards, grabbing 4.3 more rebounds per game than their opponents.

Prior to coming to BYU, Wardenburg had 13 years of coaching experience at the high school and junior college levels. He compiled a 105-62 record in seven years as a head coach at Payson High School (1988-93) and Pine View High School (1999-01) while guiding his teams to five league titles and seven state tournament berths. In those seven years, his teams earned three fifth-place state tournament finishes, one thirdplace finish and a 3A Utah State Championship with his 2001 Pine View team.

After Wardenburg's Payson teams claimed three league titles and posted a 76-43 overall record, he served as an assistant coach from 1993-97 at Dixie State College under current BYU head coach Dave Rose and helped the Rebels to a 95-31 record and a national ranking as high as No. 2. Wardenburg left coaching for two years to serve as Dixies Director of Athletics. He returned to coaching as the head coach at Pine View High School in St. George where he recorded two highly successful seasons before joining BYUs staff in 2001.

Wardenbura's Pine View teams won the league title both seasons he was the coach while achieving a 29-19 record Wardenburg earned 3A Coach of the Year honors in 2000 after coaching his team to a third-place state finish and was named Championship Coach of the Year in 2001 after guiding his team to the state title.

Born in Cedar Rapids, Iowa, Wardenburg was a multi-sport athlete at Kiel High School in Kiel, Wis. He served a mission for The Church of Jesus Christ of Latter-day Saints to The Netherlands from 1977-79 and earned a BA in political science from BYU in 1986 and an MA in health, physical education and recreation from Utah State in 1992.

Wardenburg and his wife, Pam, have four sons, Scott (Laura). Jonathan (Natalie), Adam and Barrett, and two granddaugh-

JOHN WARDENBURG COACHING EXPERIENCE

- BYU, Assistant Coach, 2001-present
- Pine View (Utah) High School, Head Coach, 1999-2001
- Dixie College, Assistant Coach, 1993-97
- Payson (Utah) High School, Head Coach, 1988-93
- Pleasant Grove (Utah) High School, Assistant Coach, 1986-88

TERRY NASHIF ASSISTANT COACH

3rd Year (BYU, 2005)

A former BYU point guard, Terry Nashif was hired as an assistant coach in June 2007 after serving two seasons on Dave Rose's staff as the Cougars' Director of Basketball Operations from 2005-07



In his first season as an assis-

tant coach, Nashif helped the Cougars achieve the second most wins in school history with a 27-8 record and become the only team in Mountain West Conference history to win two outright league titles. The 2007-08 Cougars won their second-straight outright regular-season MWC Championship with a 14-2. In Nashif's second season as an assistant BYU went 25-8 and earned a third-straight league title at 12-4 — the program's first string of three-straight titles since 1932-34. BYU has also appeared in the national top-25 polls and reached the NCAA Tournament in each of the last three seasons. The last time the Cougars were ranked in three-consecutive seasons was in 1980, 1981 and 1982 and the previous Cougar team to be ranked was in 1993.

his four years overall on Rose's staff, Nashif has been a part of four straight 20-win seasons and a 97-34 overall record.

Nashif's efforts in 2008-09 assisting with game film and defensive game plan preparation helped the Cougars finish ranked first in the MWC and 11th in the nation in three-point field goal percentage defense. BYU was also second in the league in steals and rebounding margin. In 2007-08 the Cougars were 11th in the nation in field-goal percentage defense, holding opponents to a combined 38.9 percent on the year. In addition to field-goal percentage defense in 2007-08, the Cougars were also the MWC's top team in three-point field-goal percentage defense (.300) and had the largest margin on the boards, grabbing 4.3 more rebounds per game than their opponents.

A native of Vancouver, Wash., Nashif first came to BYU in 2001 as a walk-on point guard and eventually earned a scholarship. A smart floor leader, Nashif appeared in 103 games for the Cougars, including 14 starts, as a member of two NCAA Tournament teams. As a sophomore in 2002-03. Nashif helped the Cougars claim a share of the Mountain West Conference regular-season title by ranking first among MWC players in assist, turnover ratio during league games. That season he played in every game, including six starts, and led BYU in assists (3.0) while averaging 2.2 points, his highest scoring average of his four-year career. He posted a career-high 11 points on 3-for-3 three-point shooting in 30 minutes at San Diego State and had one of the best games of his career against UNLV, tallying seven assists, four rebounds and two blocks while matching up against future NBA first-round draft pick Marcus Banks

As a junior, Nashif played in 23 of 30 games despite missing a month due to illness, averaging 1.1 assists and 1.0 points per game. During his senior campaign in 2004-05, Nashif achieved a career-high eight rebounds against California and dished out a career-best 10 assists at USC while averaging 1.7 assists per game. He led the team in assists six times in 27 appearances


After graduating from BYU in 2005 with a bachelor's degree in physical education. Nashif was hired as the Director of Basketball Operations in Rose's first season at the helm. Nashif's primary responsibilities included coordinating team travel and providing support for academics, marketing and recruiting. He also organized team banquets and golf tournaments and provided assistance with all team-related activities.

Prior to coming to BYU. Nashif prepped at Evergreen High School in Vancouver, Wash., where he was the KVAN Radio Athlete of the Year, Columbian Player of the Year and Evergreen Defensive Player of the Year

Nashif served a two-year mission for The Church of Jesus Christ of Latter-day Saints in Columbia, S.C. from 1999-2001. He and his wife Katie have one daughter, Macie.

TERRY NASHIF COACHING EXPERIENCE

BYU, Assistant Coach, 2007-present



Brandon Davies
6-9 • 230 • freshman • forward
Provo. Utah / Provo HS

LAST OUTING: Had 3 rebounds, an assist and a block against Wagner

SUMMARY: An athletic big man and excellent low post scorer, Davies helped lead Provo High School to back-to-back 4A state titles as a sophomore and junior and a second-place finish as a senior. Known for his ability to run the floor and his soft hands, Davies earned first-team all-state honors his senior year.

TRACKING DAVIES IN 2009-10: Had 3 rebounds, an assist and a block against Wagner ... collected 2 rebounds, 1 point, 1 assist and 1 block in six minutes against Fresno State ... against Arizona State, had 3 rebounds, 1 assist, and two points off a one-handed dunk ... scored 4 points along with 3 rebounds and 1 block against San Francisco ... saw 7 minutes of action at Utah State ... upped his career high to 10 points, all in the first half (3-3 FG, 4-4 FT), adding 4 rebounds and 1 steal versus Weber State ... snagged a career-high 8 rebounds and scored 8 points to go with 1 block and 1 steal against Southern ... at Hawaii, recorded a new career-high 6 points (3-3), 1 rebound and 1 assist ... posted 2 points, 4 rebounds, 1 assist and 1 block vs. Idaho State ... came off the bench to score 3 points, grab 3 rebounds and block one shot in 10 minutes against Bradley.

BEFORE BYU: PROVO HIGH SCHOOL: Played for Craig Drury at Provo High School ... helped lead the Bulldogs to state titles as a sophomore and junior and a second-place finish as a senior ... named first-team all-state by the Salt Lake Tribune and Deseret News as a senior ... averaged 14.0 points and 6.0 rebounds while leading Provo to a 17-1 record, including 10-0 in region place ... named to Long Beach Press-Telegram Best in the West Second Team played in Utah Valley All-Star Classic and earned MVP honors ... played in UBCA All-Star game ... played for Mike OConnor, Todd

Phillips and John Palica for Utah Pump-N-Run club team.

PERSONAL: Mother is Linda Kathleen Davies ... has one brother and one sister ... lists Dwight Howard as his sports hero ... also recruited by Utah, Gonzaga, Utah State, Cal Berkeley, Washington State, Penn State and Santa Clara.

Brandon Davies -	- 2009-10	Game	-by	-G	ame																		
			TOT	ΓAL		3	-PTS					REBO	DUNDS	3									
Opponent	Date	GS Min	FG F	GΑ	Pct	3FG I	FGA	Pct	FT	FTA	Pct	Off	Def	Tot	Avg	PF	FO	Α	TO	Blk	Stl	Pts	Avg
BRADLEY	11/13/09	10	1	1	1.000	0	0	.000	1	4	.250	3	0	3	3.0	4	0	0	2	1	0	3	3.0
IDAHO STATE	11/17/09	14	0	1	.000	0	0	.000	2	2	1.000	1	3	4	3.5	2	0	1	0	1	0	2	2.5
at Hawai`i	11/20/09	10	3	3	1.000	0	0	.000	0	0	.000	0	1	1	2.7	1	0	1	1	0	0	6	3.7
SOUTHERN	11/24/09	18	4	7	.571	0	0	.000	0	0	.000	2	6	8	4.0	3	0	0	2	1	1	8	4.8
WEBER STATE	11/27/09	11	3	3	1.000	0	0	.000	4	4	1.000	2	2	4	4.0	1	0	0	0	0	1	10	5.8
at Utah State	12/02/09	7	0	1	.000	0	0	.000	0	0	.000	0	0	0	3.3	1	0	0	1	0	0	0	4.8
vs San Francisco	12/05/09	15	1	2	.500	0	0	.000	2	2	1.000	0	3	3	3.3	3	0	0	4	1	0	4	4.7
ARIZONA STATE	12/08/09	17	1	1	1.000	0	0	.000	0	0	.000	1	2	3	3.3	3	0	1	1	0	0	2	4.4
at Fresno State	12/12/09	6	0	0	.000	0	0	.000	1	4	.250	1	1	2	3.1	3	0	1	0	1	0	1	4.0
WAGNER	12/17/09	15	0	3	.000	0	0	.000	0	2	.000	1	2	3	3.1	1	0	1	2	1	0	0	3.6
Totals		0 123	13	22	.591	0	0	.000	10	18	.556	11	20	31	3.1	22	0	5	13	6	2	36	3.6

CAREER HIGHS

POINTS: - 10 vs. Weber St. (2009) FG MADE: - 4 vs. Southern (2009) FG ATT: - 7 vs. Southern (2009) FG %: - .571 (4-7) vs. Southern (2009) FT MADE: - 4 vs. Weber St (2009) FT ATT: - 4 vs. Weber St (2009), vs. Fresno St (2009) FT %: - 1.000 (4-4) vs. Weber St (2009) REB: - 8 vs. Southern (2009) ASSISTS: - 1 five times (2009)

STEALS: – 1 vs. Southern, vs. Weber St (2009) BLOCKS: – 1 six times (2009) MINUTES: – 18 vs. Southern (2009)

SEASON-HIGH POINTS (09-10):

First Half: - 10 vs. Weber State Second Half: - 6 vs. Southern Game: - 10 vs. Weber State

Percentage Minimums - 4 FG, 2 3FG, 3 FT Made



CHARLES ABOUO 6-5 · 210 · sophomore · guard/forward Abidjan, Cote D'Ivoire

LAST OUTING: Against Wagner, posted 5 rebounds, 3 assists, 2 points and 1 steal

SUMMARY: A versatile player, Abouo was the Utah 3A Player of the Year in 2007 out of Logan High School before playing for Brewster Academy in 2007-08, where he helped his team earn a 31-4 record. Abouo played in all 33 games as a freshman in 2008-09 and helped the Cougars finish 25-8, win a share of the MWC regular season title and make a trip to the NCAA Tournament. He averaged 2.9 points and 1.9 rebounds while shooting 42.9 percent from downtown. Played with the Cote d'Ivoire (Ivory Coast) National Team during the summer of 2009 that finished second in the FIBA Africa Championships and qualified for the 2010 World Championships. Abouo is a good defender with a solid mid-range game and the ability to drive to the hoop or pull up and hit the three. He has excellent length and athleticism.

TRACKING ABOUO IN 2009-10: Against Wagner, posted 5 rebounds, 3 assists, 2 points and 1 steal ... played 3 minutes at Fresno State ... netted 5 points in 10 minutes against Arizona State ... against San Francisco scored 4 points to add to 2 rebounds, 1 assist and 1 steal in 8 minutes .. scored 5 points and had 2 rebounds at Utah State ... scored 5 points, all from the free throw line, adding 3 rebounds, 1 assist, 1 block and 1 steal against Weber State ... tied a career high with 11 points, a career-high 3 assists, 3 rebounds, 1 block and 1 steal in 17 minutes against Southern ... scored 2 points and had 1 rebound against Hawaii ... scored 8 points on 3-of-4 shooting to go with a career-high tying 6 rebounds, 1 block and 1 assist vs. Idaho State ... started against Bradley, submitting 4 points, 5 rebounds 2 steals and 1 block.

BEFORE BYU: BREWSTER ACADEMY: Helped Brewster Academy (Wolfeboro, N.H.) set a school record with 31 wins while compiling a 31-4 overall record in 2007-08 ... team won the New England Preparatory School Athletic Conference (NEPSAC) Class A Championship ... advanced to the National Prep School Championship Final Four where Abouo scored 19 points in a semifinal loss ... team also won the Maine Central Institute Invitational, Brewster Invitational and New Hampton School Invitational titles ... defeated the China Junior All-Star Team, 111-47 ... coached by Jason Smith.

PERSONAL: Parents are Ernest and Yvonne Abouo ... enjoys cooking, drawing, playing soccer, eating, sleeping and watching movies ... favorite food is his mom's African cooking ... favorite book is Into Thin Air and favorite movie is Blue Streak ... played for the Utah Pump and Run AAU team with former BYU players Chris Collinsworth and Nick Martineau (both played in 2007-08 and are now serving two-year missions) ... also recruited by San Diego State, Wichita State, Utah State, Loyola, Montana, Tulsa and Virginia Commonwealth.

Charles Abouo -	- 2009-10 (am	1 e-l	by-(Ga	me																		
				TOT			3	PTS					REBO	DUNDS	3									
Opponent	Date	GS 1	Vlin	FG F	GΑ	Pct	3FG I	FGA	Pct	FT	FTA	Pct	Off	Def	Tot	Avg	PF	FO	Α	TO	Blk	Stl	Pts	Avg
BRADLEY	11/13/09	*	18	2	7	.286	0	1	.000	0	0	.000	3	2	5	5.0	2	0	0	2	1	2	4	4.0
IDAHO STATE	11/17/09	*	10	3	4	.750	0	0	.000	2	2	1.000	2	4	6	5.5	1	0	1	1	1	1	8	6.0
at Hawai`i	11/20/09		14	1	3	.333	0	0	.000	0	0	.000	1	0	1	4.0	2	0	0	1	0	1	2	4.7
SOUTHERN	11/24/09		17	3	5	.600	2	2	1.000	3	4	.750	1	2	3	3.8	0	0	3	1	1	1	11	6.3
WEBER STATE	11/27/09		13	0	4	.000	0	2	.000	5	6	.833	2	1	3	3.6	1	0	1	0	1	1	5	6.0
at Utah State	12/02/09		15	1	1	1.000	0	0	.000	3	5	.600	0	2	2	3.3	4	0	0	3	0	0	5	5.8
vs San Francisco	12/05/09		8	1	4	.250	0	1	.000	2	2	1.000	1	1	2	3.1	0	0	1	1	0	1	4	5.6
ARIZONA STATE	12/08/09		10	2	2	1.000	1	1	1.000	0	0	.000	0	0	0	2.8	3	0	0	0	0	0	5	5.5
at Fresno State	12/12/09		3	0	1	.000	0	0	.000	0	0	.000	0	0	0	2.4	2	0	0	0	0	0	0	4.9
WAGNER	12/17/09		19	1	4	.250	0	1	.000	0	2	.000	3	2	5	2.7	3	0	3	3	0	1	2	4.6
Totals		2 1	27	14	35	.400	3	8	.375	15	21	.714	13	14	27	2.7	18	0	9	12	4	8	46	4.6

CARFER HIGHS:

POINTS: 11 vs. CSU (2009), vs. Southern [2009] FG MADE: 4 vs. UNF (2008) FG ATT: 8 vs. Wake Forest (2009) FG %: .667 (4-6) vs. UNF (2008) 3FG MADE: 2 at CSU (2009), vs. CSU (2009) 3FG ATT: 3 at CSU (2009) 3FG %: 1.000 (2-2) vs. CSU (2009) FT MADE: 6 at Pepperdine (2008) FT ATT: 6 at Pepperdine (2008), vs. CSU (2009) FT %: 1.000 (6/6) at Pepperdine (2008) REB: 6 vs. Tulsa (2008), vs. Idaho St (20091

ASSISTS: 3 vs. Southern (2009). vs. Wagner (2009) BLOCKS: 1, 6 times, last vs. Weber

State (2009) STEALS: 2 vs. SDSU (2009), vs.

Bradley (2009) MINUTES: 25 vs. Tulsa (2008)

SEASON-HIGH POINTS (09-10):

First Half: 4 vs. Bradley Second Half: 8 vs. Idaho State, Southern Game: 11 vs. Southern Percentage Minimums -

4 FG, 2 3FG, 3 FT Made

ABOUO YEAR-BY-YEAR BYU STATS

YEAR	GP	GS	MIN	AVG	FG	FGA	PCT	3FG	FGA	PCT	FT	FTA	PCT	OFF	DEF	TOT	AVG	PF	FO	A	AVG	TO	BLK	STL	PTS	AVG
2008-09	33	1	354	10.7	30	75	.400	9	21	.429	27	42	.643	13	49	62	1.9	33	1	13	0.4	22	3	9	96	2.9
Total	33	1	354	10.7	30	75	.400	9	21	.429	27	42	.643	13	49	62	1.9	33	1	13	0.4	22	3	9	96	2.9



LAMONT MORGAN, JR. 5-10 • 170 • senior • guard Pomona. Calif.

LAST OUTING: Against Wagner, added 5 points, 2 rebounds, 2 assists and 1 steal

SUMMARY: A lightning quick point guard, Lamont Morgan, Jr., was a key contributor for the Cougars in 2008-09 as they won a share of the MWC regular season title and earned a spot in the NCAA Tournament. Morgan, Jr., averaged 3.6 points and 1.8 assists off the bench while shooting 41.4 percent on threes. He brings excellent ball-handling, court vision and an uptempo style to the court. Morgan, Jr., redshirted in 07-08 after transferring from Saddleback Community College in Mission Viejo, Calif. A highly successful junior college program, SCC advanced to the state semifinal game in 2007 behind the play of Morgan, who started every game at the point and averaged 4.4 assists per contest.

TRACKING MORGAN, JR. IN 2009-10: Against Wagner, added 5 points, 2 rebounds, 2 assists and 1 steal ... at Fresno State, hit one three-pointer and had 1 assist ... recorded 1 assist in six minutes of play against Anizona State ... shot 2-of-2 from the field and 1-of-1 from the free-throw line for 5 points, 3 assists and 1 steal against San Francisco ... at Utah State, notched a team-high 3 assists, 2 points and 1 board ... played 11 minutes against Weber State ... against Southern, served up a career-high 7 assists, adding 4 points, 2 rebounds and 1 steal ... compiled 2 points, 2 assists, 1 rebound and 1 steal at Hawaii ... had 2 points in 10 minutes of action against Idaho State ... played 3 minutes against Bradley.

BEFORE BYU: SADDLEBACK CC: Helped his team advance to the 2007 state semifinals with a 24-8 overall record and a 10-2 mark in the Orange Empire Conference ... named Orange Empire All-Conference ... started every game at the point, averaging 7.3 points and 4.4 assists per game ... led the team in assists 17 times on the year ... played in all 31 games for the Gauchos in 2005-06, helping his team to a 22-9 overall record ...

averaged 3.2 points, 2.7 assists and 2.1 rebounds in his freshman campaign while shooting 80.8 percent from the free-throw line ... led the team in assists 11 times ... season highs of 13 points and seven rebounds ... named a Scholar Baller ... coached by Bill Brummel.

PERSONAL: Has one brother and one sister ... enjoys listening to music, dancing and poetry ... favorite actor is Denzel Washington ... favorite movie is Love and Basketball ... favorite food is Italian ... sports hero is Michael Jordan and non-sports hero is his mom.

Lamont Morgan, Jr.	-2009	-10 G a	me-	by-Ga	me																	
			TOTA			-PTS					REBO	UNDS	3									
Opponent	Date	GS Min	FG FG	A Pct	3FG I	FGA	Pct	FT	FTA	Pct	Off	Def	Tot	Avg	PF F	-0	Α	TO	Blk	Stl	Pts	Avg
BRADLEY	11/13/09	3	0	.000	0	0	.000	0	0	.000	0	0	0	0.0	0	0	0	0	0	0	0	0.0
IDAHO STATE	11/17/09	10	1	2 .500	0	0	.000	0	0	.000	0	0	0	0.0	0	0	0	0	0	0	2	1.0
at Hawai`i	11/20/09	7	1	2 .500	0	0	.000	0	0	.000	1	0	1	0.3	0	0	2	1	0	1	2	1.3
SOUTHERN	11/24/09	22	2	3 .667	0	0	.000	0	0	.000	0	2	2	0.8	0	0	7	2	0	1	4	2.0
WEBER STATE	11/27/09	11	0	.000	0	0	.000	0	0	.000	0	0	0	0.6	2	0	0	1	0	0	0	1.6
at Utah State	12/02/09	6	1	1 1.000	0	0	.000	0	0	.000	0	1	1	0.7	0	0	3	0	0	0	2	1.7
vs San Francisco	12/05/09	12	2	2 1.000	1	1	1.000	0	0	.000	0	0	0	0.6	0	0	3	0	0	1	5	2.1
ARIZONA STATE	12/08/09	6	0	.000	0	0	.000	0	0	.000	0	0	0	0.5	0	0	1	0	0	0	0	1.9
at Fresno State	12/12/09	10	1	2 .500	1	2	.500	0	0	.000	0	0	0	0.4	0	0	1	1	0	0	3	2.0
WAGNER	12/17/09	18	1	1 1.000	1	1	1.000	2	2	1.000	0	2	2	0.6	0	0	2	2	0	1	5	2.3
Totals		0 105	9 1	3 .692	3	4	.750	2	2	1.000	1	5	6	0.6	2	0	19	7	0	4	23	2.3

CAREER HIGHS:

POINTS: 12 vs. WOU (2009), vs. SDSU (2009)
FG MADE: 5 at CSU (2009)
FG %: 800 (4-5) vs. WOU (2009), vs. SDSU (2009)
vs. SDSU (2009)
vs. SDSU (2009), vs. Boise State (2008), vs. WOU (2009), vs. SDSU (2009)
FG ATT: 3 vs. LBSU (2008), vs. UNF (2008), at Weber State (2008)
FG ATT: 3 vs. LBSU (2008), vs. UNF (2008), at Weber State (2008)
FG ATT: 4 vs. LBSU (2009)
FT MADE: 4 at Weber State (2008) vs. AFA-MWC (2009)
FT ATT: 4 at Weber State (2008), vs. WOU (2009), vs. AFA-MWC (2009)
FT %: 1.000 (4/4) at Weber State (2008) vs. AFA-MWC (2009)

MWC (2009) REB: 5 vs. TCU (2009) ASSISTS: 7 vs. Southern (2009) BLOCKS: 1 vs. CSU (2009), at SDSU (2009)

STEALS: 2 vs. Rice (2008) MINUTES: 28 vs. SDSU (2009)

SEASON-HIGH POINTS (09-10):

First Half: 3 at Fresno State Second Half: 2 vs. Southern, at USU Game: 5 vs. San Francisco, vs. Wagner Percentage Minimums -4 FG, 2 3 FG, 3 FT Made

MORGAN, JR. YEAR-BY-YEAR BYU STATS

YEAR	GP	GS	MIN	AVG	FG	FGA	PCT	3FG	FGA	PCT	FT	FTA	PCT	OFF	DEF	TOT	AVG	PF	FO	A	AVG	T0	BLK	STL	PTS	AVG
2008-09	33	1	534	16.2	41	89	.461	14	34	.412	23	36	.639	8	37	45	1.4	43	0	60	1.8	45	2	15	119	3.6
Total	33	1	534	16.2	41	89	.461	14	34	.412	23	36	.639	8	37	45	1.4	43	0	60	1.8	45	2	15	119	3.6



JACKSON EMERY 6-3 • 185 • junior • guard Alpine. Utah

LAST OUTING: Had a season-high 5 assists, all in the first half, in addition to 3 rebounds, 2 points and 2 blocks against Wagner

SUMMARY: Known for his competitiveness and clutch play, Jackson Emery is a quick player and solid defender with outstanding leaping ability. A good shooter from long range, he also has the athleticism and creativity to convert inside when going to the basket. He was a solid contributor as a freshman prior to leaving for a two-year Church mission. In 2008-09 as a sophomore, Emery started 32 of 33 games and was named to the MWC All-Defensive Team. He averaged 7.8 points, 3.8 rebounds and 3.0 assists while adding 49 steals. Emery helped BYU win a share of the MWC regular season title and a spot in the NCAA Tournament. Emery was the top player in Class 4A from the state of Utah as a senior and was named Utah's Mr. Basketball.

TRACKING EMERY IN 2009-10: Had a career high 5 assists, all in the first half, in addition to 3 rebounds, 2 points and 2 blocks against Wagner ... at Fresno State, posted 4 steals and 4 points ... tied a career-high with 5 three-pointers, attempting a career-high 9 to score 17 points and adding 5 rebounds, 2 assists and 1 steal in a win against Arizona State ... led the team with 14 points, adding 4 rebounds, 4 steals and 2 assists in a team-high 29 minutes against San Francisco ... played 26 minutes with an injured foot at Utah State, scoring 8 points with 1 steal ... ignited a second half run from the three-point line, finishing 4-of-6 from behind the arc for 15 points, 3 rebounds, 2 steals and 1 assist ... against Southern, scored a team-high 16 points, shooting 4-of-6 from long distance, adding 5 steals, 3 rebounds and 2 assists ... scored 11 points and added 6 rebounds, 3 steals, 2 assists, and 1 block at Hawaii ... tied his career high with 19 points vs. laho State while hitting a career-best 5 threes (5-of-8) and adding a career-best 7 rebounds, 3 assists and 3 steals ... scored 5 points and added 6 rebounds, 2 assists and 1 steal against Bradley.

BEFORE BYU: (Lone Peak HS): All-American nominee ... named the 2005 Mr. Basketball (Deseret Morning News), 4A-MVP (Salt Lake Tribune) and All-Valley (Daily Herald) while leading the Knights to the Class 4A State Championship his senior year ... averaged 20.8 points, 8.7 rebounds and 3.6 assists while recording 86 steals, nearly four a game, and 40 blocks during the season ... scored 24.8 points per game during the state tournament to earn MVP honors, finishing with 27 points on 7-of-11 shooting, 4-of-6 from three-point range, 9-of-10 free throws, 8 rebounds, 6 assists, 5 steals and 1 block in the title game against Box Elder ... knocked down a 40-foot shot at the first-period buzzer, and followed that with another clutch three-pointer just before the halftime horn ... all-time Lone Peak steals leader and second all-time in scoring ... career highlights of 11 steals, 30 points and one triple-double ... graduated with honors (3.957 GPA) ... involved in Operation Smile ... also played for the Salt Lake Metro basketball club.

PERSONAL: Born in June 1987 in Salt Lake City, Utah ... parents are Derek and Patti Emery ... has two brothers, Nick and Alex, and one sister, Annie ... married Cherese Creer in fall 2008 ... served a mission for The Church of Jesus Christ of Latter-day Saints in Mexico ... sports hero Michael Jordan ... began playing basketball with his dad as a child ... enjoys March Madness and reading Harry Potter ... recruited by Utah, Princeton, Air Force, Utah State, Weber State, Snow College, Westminster, UVSC and Dixie State College.

Jackson Emery – 2009-10 Game-by-Game

				TC	ITAL		3	3-PTS					REBO	DUNDS	3									
Opponent	Date	GS	Min	FG	FGA	Pct	3FG	FGA	Pct	FT	FTA	Pct	Off	Def	Tot	Avg	PF	FO	Α	TO	Blk	Stl	Pts	Avg
BRADLEY	11/13/09	*	22	1	4	.250	1	3	.333	2	2	1.000	0	6	6	6.0	4	0	2	1	0	1	5	5.0
IDAHO STATE	11/17/09	*	26	6	9	.667	5	8	.625	2	2	1.000	3	4	7	6.5	4	0	3	2	0	3	19	12.0
at Hawai`i	11/20/09	*	27	4	7	.571	1	4	.250	2	4	.500	2	4	6	6.3	2	0	2	2	1	3	11	11.7
SOUTHERN	11/24/09	*	23	5	10	.500	4	6	.667	2	2	1.000	0	3	3	5.5	2	0	2	1	0	5	16	12.8
WEBER STATE	11/27/09	*	22	5	8	.625	4	6	.667	1	2	.500	0	3	3	5.0	4	0	1	1	0	2	15	13.2
at Utah State	12/02/09	*	26	2	6	.333	2	6	.333	2	2	1.000	0	0	0	4.2	4	0	0	0	0	1	8	12.3
vs San Francisco	12/05/09	*	29	5	7	.714	3	5	.600	1	1	1.000	0	4	4	4.1	3	0	2	3	0	4	14	12.6
ARIZONA STATE	12/08/09	*	26	5	9	.556	5	9	.556	2	3	.667	0	5	5	4.3	3	0	2	1	0	1	17	13.1
at Fresno State	12/12/09	*	15	1	8	.125	0	5	.000	2	2	1.000	0	0	0	3.8	2	0	0	0	0	4	4	12.1
WAGNER	12/17/09	*	16	1	4	.250	0	3	.000	0	0	.000	0	3	3	3.7	3	0	5	2	2	0	2	11.1
Totals		10	232	35	72	.486	25	55	.455	16	20	.800	5	32	37	3.7	31	0	19	13	3	24	111	11.1

EMERY'S CAREER HONORS

2009 MWC All-Defensive Team

CAREER HIGHS:

POINTS: 19 vs. UNM (2009), Idaho St [2009] FG MADE: 7 vs. UNM (2009) FG ATT: 10 vs. WF (2009), Southern [2009] FG %: .778 (7-9) vs. UNM (2009) 3FG MADE: 5 vs. Idaho St (2009), vs. Arizona St (2009) 3FG ATT: 9 vs. Arizona St (2009) 3FG %: 1.000 (3-3) vs. UNM (2009) FT MADE: 7 vs. Air Force (2009) FT ATT: 9 vs. Air Force (2009) FT %: 1.000 (4-4) vs. UNLV (2009) REB: 7 vs. Idaho St (2009) ASSISTS: 9 at Pepperdine BLOCKS: 2 at AFA (2009), vs. Wagner [2009] STEALS: 6 vs. Air Force (2009)

SEASON-HIGH POINTS (09-10):


First Half: 13 vs. Southern Second Half: 9 vs. Idaho St, Weber St. Game: 19 vs. Idaho St

MINUTES: 40 vs. Air Force (2009)

Percentage Minimums -4 FG, 2 3FG, 3 FT Made

EMERY YEAR-BY-YEAR BYU STATS

YEAR	GP	GS	MIN	AVG	FG	FGA	PCT	3FG	FGA	PCT	FT	FTA	PCT	OFF	DEF	TOT	AVG	PF	FO	A	AVG	TO	BLK	STL	PTS	AVG
2005-06	29	6	279	9.6	28	70	.400	13	43	.302	10	13	.769	14	27	41	1.5	38	1	19	0.7	19	7	10	79	2.8
2008-09	33	32	942	28.5	85	177	.480	40	106	.377	48	65	.738	16	109	125	3.8	88	5	100	3.0	36	10	47	258	7.8
Total	61	38	1221	20.0	113	247	.457	53	149	.356	58	78	.744	30	136	166	2.7	126	6	119	2.0	55	17	57	337	5.5



MICHAEL LOYD, JR. 6-1 • 170 • sophomore • guard Las Vegas. Nevada

LAST OUTING: Had a career-high 4 assists, had 4 points, 2 steals and 2 rebounds in 12 minutes versus Wagner

SUMMARY: A 6-foot-1 sophomore out of Las Vegas, Nev., Michael Loyd is an athletic player who can contribute at either guard position. He appeared in all but three games as a true freshman in 2007-08, mostly playing back-up point guard, while averaging 8.8 minutes, 2.2 points, 1.2 assists and 0.9 rebounds per game. Loyd redshirted in 2008-09. In addition to his shooting touch, he is also known as a defensive stopper who excels in the open court as he ranked in the top 10 in steals, top 20 in scoring and top 25 in assists among all players in Nevada his senior year of high school.

TRACKING LOYD, JR. IN 2009-10: Had a career-high 4 assists, had 4 points, 2 steals and 2 rebounds in 12 minutes versus Wagner ... scored 4 points, had 4 assists, 2 steals and 2 rebounds in 12 minutes versus Wagner ... had a season-high 3 assists and four points in 15 minutes at Fresno State ... posted 2 points and 2 assists in 4 minutes against Arizona State ... played 5 minutes against San Francisco ... played 11 minutes against Utah State ... against Weber State scored 5 points, handed out 1 assist and grabbed 1 steal in 19 minutes ... hit 2-of-2 three-pointers for 6 points plus 2 assists and 1 rebound against Southern ... notched 6 points in 14 minutes against Hawaii ... had 6 points, 2 rebounds and 2 assists vs. Idaho State ... scored 10 points, setting career-highs in field goal percentage (1.000, 4-of-4) and 3-point percentage (2-of-2), adding 4 rebounds and 1 steal against Bradley.

BEFORE BYU: PALO VERDE HIGH SCHOOL: Led Palo Verde High School to a share of the Sunset Northwest League title and a 21-5 overall record as a senior ... earned Sunset Northwest First Team and All-Sunset Region Second Team accolades ... averaged 16.2 points, 4.0 rebounds, 3.3 assists and 2.4 steals while helping the Panthers advance to the Sunset Regional semifinals ... led the Sunset Northwest League in steals and assists, ranked second in scoring and three-pointers made, finished third in blocks and was fifth in rebounds ... ranked in the top 10 in steals, top 20 in scoring and top 25 in assists among all players in Nevada ... played for the Las Vegas Prospects AAU team under head coach Anthony Brown.

PERSONAL: Parents are Michael and Pamela Loyd ... has two brothers ... father played at UNLV from 1978-81 ... enjoys ping-pong, bowling and pool ... favorite actor is Denzel Washington ... sports hero is Kobe Bryant ... attended BYU summer camps since junior high school ... also recruited by Santa Clara, Northern lowa, Northern Arizona and Idaho.

Michael Loyd, Jr.	- 2009-10	Gam	e-by	-Gar	10																
			TOT	AL		3-PTS	3				REBO	DUNDS	3								
Opponent	Date	GS Min	FG F	GA F	ct 3F	G FGA	Pct	FT	FTA	Pct	Off	Def	Tot	Avg	PF FO	Α	TO	Blk	Stl	Pts	Avg
BRADLEY	11/13/09	22	4	4 1.0	00	2 2	1.000	0	1	.000	0	4	4	4.0	1 0	0	0	0	1	10	10.0
IDAHO STATE	11/17/09	17	2	6 .3	33	1 4	.250	1	2	.500	0	2	2	3.0	0 0	2	3	0	0	6	8.0
at Hawai`i	11/20/09	14	2	3 .6	37	2 2	1.000	0	0	.000	0	0	0	2.0	0 0	0	0	0	0	6	7.3
SOUTHERN	11/24/09	11	2	2 1.0	00	2 2	1.000	0	0	.000	0	1	1	1.8	1 0	2	1	0	0	6	7.0
WEBER STATE	11/27/09	19	2	2 1.0	00 (0 0	.000	1	1	1.000	0	0	0	1.4	1 0	1	3	0	1	5	6.6
at Utah State	12/02/09	11	0	00	00	0 0	.000	0	0	.000	0	0	0	1.2	2 0	0	0	0	0	0	5.5
vs San Francisco	12/05/09	5	0	00	00	0 0	.000	0	0	.000	0	0	0	1.0	0 0	0	0	0	0	0	4.7
ARIZONA STATE	12/08/09	4	1	3 .3	33	0 2	.000	0	0	.000	0	0	0	0.9	1 0	2	0	0	1	2	4.4
at Fresno State	12/12/09	15	2	4 .5	00	0 1	.000	0	0	.000	0	0	0	0.8	0 0	3	2	0	0	4	4.3
WAGNER	12/17/09	12	0	1 .0	00	0 0	.000	4	6	.667	0	2	2	0.9	0 0	4	0	0	2	4	4.3
Totals		0 130	15	25 .6	00	7 13	.538	6	10	.600	0	9	9	0.9	6 0	14	9	0	5	43	4.3

CAREER HIGHS:

POINTS: 15 vs. Jackson St. (2008) FG MADE: 6 vs. Jackson St. (2008) FG ATT: 9 vs. Jackson St. (2008) FG%: 1.000 (4-4) vs. Bradley (2009) 3FG MADE: 2, three times, last vs. Southern [2009] 3FG ATT: 3 vs. JSU, AFA (2008) 3FG%: 1.000 (2-2) vs. Bradley (2009), vs. Southern [2009] FT MADE: 4 vs. Wagner [2009] FT ATT: 6 vs. Wagner [2009] FT %: .750 vs. Pepperdine (2008) REB: 4, 3 times, last vs. Bradley (2009) ASSISTS: 4 vs. Wagner (2009) BLOCKS: 1 vs. Pep., at Utah (2008) STEALS: 2 vs. Jackson St., at TCU (2008), vs. Wagner [2009] MINUTES: 22 vs. Bradley (2009)

SEASON-HIGH POINTS (09-10):

First Half: 6 at Hawaii Second Half: 5 vs. Bradley, Weber St. Game: 10 vs. Bradley Percentage Minimums -4 FG, 2 3FG, 3 FT Made

LOYD, JR. YEAR-BY-YEAR BYU STATS

YEAR	GP	GS	MIN	AVG	FG	FGA	PCT	3FG	FGA	PCT	FT	FTA	PCT	OFF	DEF	TOT	AVG	PF	FO	A	AVG	TO	BLK	STL	PTS	AVG
2007-08	32	0	282	8.8	23	53	.434	8	21	.381	10	15	.667	5	23	28	0.9	17	0	37	1.2	33	2	9	64	2.0
Total	32	0	282	8.8	23	53	.434	8	21	.381	10	15	.667	5	23	28	0.9	17	0	37	1.2	33	2	9	64	2.0



Logan Magnusson 6-6 • 210 • junior • forward Heber City, Utah / Salt Lake CC

LAST OUTING: Played 4 minutes versus Wagner

SUMMARY: Logan Magnusson, known for his versatility and toughness, comes to BYU after achieving great success at Wasatch High School, Dixie State and Salt Lake Community College. At Wasatch he won two state titles and was twice named first-team all-state. At Dixie State his freshman year he helped lead the Rebels to the Region 18 championship game. Last season he did it all for SLCC, averaging 8.3 points, 5.6 rebounds and 3.5 assists while helping lead the Bruins to the NJCAA Division I National Title.

TRACKING MAGNUSSON IN 2009-10: Played 4 minutes versus Wagner ... played 3 minutes against San Francisco, recording 1 rebound and 1 assist ... had 1 rebound in 1 minute at Utah State ... played 1 minute against Weber State ... hit a three and had a carer-high 5 boards and one assist against Southern ... saw 2 minutes of playing time at Hawaii ... scored 2 points — his first points as a Cougar — and had 3 boards against Idaho State ... against Bradley, collected 2 rebounds and 1 assist in just 2 minutes of play.

BEFORE BYU: SALT LAKE COMMUNITY COLLEGE: Started for Norm Parrish at SLCC in 2008-09 ... helped lead the Bruins to the 2009 NJCAA Division I National Title, the first in program history, and a 31-6 overall record ... SLCC defeated 4 top 10 opponents in the NJCAA National Tournament ... started in 31 of 34 games ... averaged 8.3 points, 5.6 rebounds and a team-best 3.5 assists ... shot .530 from the field, .464 from downtown and .794 from the free throw line ... named honorable mention all-region. DIXIE STATE COLLEGE: Averaged 8.8 points, 6.5 rebounds and 2.8 assists at Dixie State College while playing for Jon Judkins ... helped the Rebels to a 21-12 record and a trip to the Region 18 championship

game. WASATCH HIGH SCHOOL: Played for his father, Lonnie Magnusson ... named first team all-state by the Deseret News as a senior while averaging 15 points, 8 rebounds and 4 assists ... as a junior earned first team all-state honors from the Deseret News while averaging 11.2 points and 6.4 rebounds ... named honorable mention all-state by the Deseret News as a sophomore ... helped lead Wasatch High School to back-to-back state titles in 2003 and 2004 ... also played for Chris Jones for the Utah Heat and for Todd Phillips for the Utah Pump-N-Run club teams.

PERSONAL: Parents are Lonnie and Lori Magnusson ... has two brothers and one sister ... older brothers Lance and Luke played basketball at Snow College ... served a mission for The Church of Jesus Christ of Latter-day Saints in Vancouver, British Columbia.

Logan Magnusson	- 2009-	10	Ga	me	-by	-Gar	ne																	
					TAL_			PTS					REBO	DUNDS	3									
Opponent	Date	GS	Min	FG	FGA	Pct	3FG	FGA	Pct	FT	FTA	Pct	Off	Def	Tot	Avg	PF	FO	Α	TO	Blk	Stl	Pts	Avg
BRADLEY	11/13/09		2	0	1	.000	0	0	.000	0	0	.000	1	1	2	2.0	0	0	1	0	0	0	0	0.0
IDAHO STATE	11/17/09		6	1	2	.500	0	0	.000	0	0	.000	0	3	3	2.5	0	0	0	0	0	0	2	1.0
at Hawai`i	11/20/09		2	0	0	.000	0	0	.000	0	0	.000	0	0	0	1.7	0	0	0	0	0	0	0	0.7
SOUTHERN	11/24/09		11	1	2	.500	1	2	.500	0	0	.000	2	3	5	2.5	0	0	1	1	0	0	3	1.3
WEBER STATE	11/27/09		1	0	0	.000	0	0	.000	0	0	.000	0	0	0	2.0	0	0	0	0	0	0	0	1.0
at Utah State	12/02/09		1	0	0	.000	0	0	.000	0	0	.000	0	1	1	1.8	0	0	0	0	0	0	0	0.8
vs San Francisco	12/05/09		3	0	1	.000	0	0	.000	0	0	.000	0	1	1	1.7	1	0	1	0	0	0	0	0.7
ARIZONA STATE	DNP																							
at Fresno State	DNP																							
WAGNER	12/17/09		4	0	0	.000	0	0	.000	0	0	.000	0	0	0	1.5	0	0	0	0	0	0	0	0.6
Totals		0	30	2	6	.333	1	2	.500	0	0	.000	3	9	12	1.5	1	0	3	1	0	0	5	0.6

CAREER HIGHS

POINTS: - 3 vs. Southern [2009] FG MADE: - 1 vs. Idaho St [2009], vs. Southern [2009]

FG ATT: - 2 vs. Idaho St (2009), vs. Southern [2009]

FG %: -FT MADE: -

FT ATT: -FT %: -

REB: - 5 vs. Southern

ASSISTS: - 1, three times [2009]

STEALS: -

MINUTES: – 11 vs. Southern

SEASON-HIGH POINTS (09-10):

First Half: -

Second Half: - 3 vs. Southern Game: - 3 vs. Southern

Percentage Minimums – 4 FG, 2 3FG, 3 FT Made



Brock Zylstra 6-6 • 210 • freshman • guard/forward La Verne. Calif. / Bonita HS

LAST OUTING: Recorded his first career block in four minutes against Wagner

SUMMARY: Brock Zylstra is part of a competitive group of young wing players on the Cougar roster. The freshman has good size and is a proven all-around player out of Bonita High School in La Verne, Calif., where he averaged 22 points, 12 rebounds three steals and one block as a senior while earning his second Miramonte League MVP award.

TRACKING ZYLSTRA IN 2009-10: Recorded his first career block in four minutes against Wagner ... played 2 minutes against San Francisco ... played 1 minute against Utah State ... played 1 minute against Weber State ... scored one field goal on a fast break layup and added 1 rebound against Southern ... scored his first points as a Cougar on a field goal against Hawaii ... played 2 minutes against Idaho State.

BEFORE BYU: BONITA HIGH SCHOOL: Averaged 22 points, 12 rebounds, three steals and one block per game as a senior at Bonita HS ... named first-team All-CIF as both a junior and a senior ... selected as the Most Valuable Player of the Miramonte League for the second year in a row and the league Player of the Year by the San Gabriel Valley Tribune in addition to being named first-team All-League by the Inland Valley Daily Bulletin as a senior ... also named the team MVP and school Athlete of the Year after breaking school records in scoring, three-pointers made and steals ... jersey retired following the 2005-06 season ... Miramonte League MVP as a junior ... also earned first-team All-San Gabriel Valley (Tribune) and second-team All-Inland Valley (Daily Bulletin) recognition ... multiple tournament MVP and all-tournament citations ... coached by Greg Eckler ... also named alleague twice in off ... active in choir. Boy's Athletic Association and Letterman's Club ... named to the Principal's Honor Roll all four years

... received the Order of Merit for students above a 4.0 GPA and the President's Award for Educational Excellence ... Exemplary and Life member of the California Scholastic Federation.

PERSONAL: Parents are Dave and Maxine Zylstra ... served a mission for The Church of Jesus Christ of Latter-day Saints in New Zealand ... dad played football and basketball in college ... began playing basketball at the age of five ... enjoys golf ... sports hero is Tiger Woods because no athlete in recent memory has dominated a sport like he has ... recruited by Yale, Harvard, UC Davis, UC Irvine, UC Santa Barbara and Dartmouth ... pre-business management major.

Brock Zylstra –	2009-10 Ga	m	e-by	v-G	an	1e																		
_					TAL		3	-PTS					REBO	DUNDS	3									
Opponent	Date	GS	Min	FG I	FGA	Pct	3FG	FGA	Pct	FT	FTA	Pct	Off	Def	Tot	Avg	PF	FO	Α	TO	Blk	Stl	Pts	Avg
BRADLEY	Did Not Play																							
IDAHO STATE	11/17/09		2	0	0	.000	0	0	.000	0	0	.000	0	0	0	0.0	1	0	0	0	0	0	0	0.0
at Hawai`i	11/20/09		1	1	1	1.000	0	0	.000	0	0	.000	0	0	0	0.0	0	0	0	0	0	0	2	1.0
SOUTHERN	11/24/09		5	1	3	.333	0	1	.000	0	0	.000	0	1	1	0.3	0	0	0	0	0	0	2	1.3
WEBER STATE	11/27/09		1	0	0	.000	0	0	.000	0	0	.000	0	0	0	0.3	0	0	0	0	0	0	0	1.0
at Utah State	12/02/09		1	0	0	.000	0	0	.000	0	0	.000	0	0	0	0.2	0	0	0	0	0	0	0	0.8
vs San Francisco	12/05/09		2	0	0	.000	0	0	.000	0	0	.000	0	0	0	0.2	0	0	0	0	0	0	0	0.7
ARIZONA STATE	DNP																							
at Fresno State	DNP																							
WAGNER	12/17/09		4	0	1	.000	0	1	.000	0	0	.000	0	0	0	0.1	1	0	0	0	1	0	0	0.6
Totals		0	16	2	5	.400	0	2	.000	0	0	.000	0	1	1	0.1	2	0	0	0	1	0	4	0.6

CAREER HIGHS

POINTS: 2 at Hawaii [2009], vs. Southern [2009] FG MADE: 1 at Hawaii [2009], vs. Southern [2009]

FG ATT: 3 vs. Southern [2009]

FG %: -FT MADE: -FT ATT: -

FT %: -

REB: 1 vs. Southern [2009]

ASSISTS: -STEALS: -

BLOCKS: 1 vs. Wagner [2009] MINUTES: – 5 vs. Southern [2009]

SEASON-HIGH POINTS (09-10):

First Half: -

Second Half. – 2 at Hawaii, vs. Southern Game: – 2 at Hawaii, vs. Southern

Percentage Minimums – 4 FG, 2 3FG, 3 FT Made



JAMES ANDERSON 6-10 • 230 • sophomore • forward/center Page, Ariz.

LAST OUTING: Scored 7 points and grabbed 5 rebounds, both season highs, in only 6 minutes against Wagner

SUMMARY: A 6-foot-10 forward/center from Page, Ariz., Anderson is known for his athleticism, hard work and ability to run the floor. The McDonald's High School All-America nominee redshirted in 2007-08 after returning from a two-year mission for The Church of Jesus Christ of Latter-day Saints to Guatemala City. In 2008-09 he developed into a consistent post player off the bench, averaging 2.5 points and 1.6 rebounds. Anderson developed as a shot blocker, turning back 15 shots and blocking more than one shot in five games.

TRACKING ANDERSON IN 2009-10: Scored 7 points and grabbed 5 rebounds, both season highs, in only 6 minutes against Wagner ... played 3 minutes at Fresno State ... against San Francisco, grabbed 1 rebound in 4 minutes of action ... played 2 minutes at Utah State ... had 1 rebound in 2 minutes of action against Weber State ... against Southern, scored 4 points, had 2 blocks, 1 rebound and a career-high 2 steals ... nabbed 4 rebounds in 10 minutes at Hawaii ... scored 3 points and had 2 rebounds against Idaho State ... saw 2 minutes of action against Bradley.

BEFOR BYU: PAGE HIGH SCHOOL: McDonald's All-America nominee ... named first-team all-state as a senior after leading his team to a 25-4 overall record and the Grand Canyon Region Championship for the fourth straight year ... also named the Grand Canyon Region Player of the Year and the Navajo Times Four Corners All-Area Player of the Year ... averaged 17 points, nine rebounds and six blocks per game ... set a state record with 14 blocks in a game ... Elite Eight in the state tournament ... averaged 14 points, eight rebounds and five blocks as a junior while pacing his team to a 26-3 overall record, Grand Canyon Region Championship and Elite Eight state tournament appearance ... named first-team all-state, Grand Canyon All-Region First Team and Navajo Times Four Corners All-Area First Team ... father Aaron Anderson was also his high school coach ... graduated in the top 10 in his class with a 3.8 GPA.

PERSONAL: Parents are Aaron and Julie Anderson ... has three sisters ... wife's name is Stephanie ... served a two-year mission for The Church of Jesus Christ of Latter-day Saints in the

PERSONAL: Parents are Aaron and Julie Anderson ... has three sisters ... wife's name is Stephanie ... served a two-year mission for The Church of Jesus Christ of Latter-day Saints in the Guatemala City North Mission from May 2005 to May 2007 ... favorite food is lasagna ... enjoys March Madness, boating and playing the guitar ... sports hero is Michael Jordan ... also recruited by Oregon State and Wyoming.

James Anderson -	- 2009-10	Gam	e-b	y-(amo	B																	
				TAL			-PTS					REBO	UNDS	3									
Opponent	Date	GS Min	FG F	FGA	Pct	3FG I	FGA	Pct	FT	FTA	Pct	Off	Def	Tot	Avg	PF F	FO	Α	TO	Blk	Stl	Pts	Avg
BRADLEY	11/13/09	2	0	0	.000	0	0	.000	0	0	.000	0	0	0	0.0	2	0	0	0	0	0	0	0.0
IDAHO STATE	11/17/09	4	1	1	1.000	0	0	.000	1	2	.500	1	1	2	1.0	0	0	0	0	0	0	3	1.5
at Hawai`i	11/20/09	10	0	1	.000	0	0	.000	0	0	.000	3	1	4	2.0	2	0	0	0	0	0	0	1.0
SOUTHERN	11/24/09	6	2	3	.667	0	0	.000	0	0	.000	1	0	1	1.8	2	0	0	1	0	2	4	1.8
WEBER STATE	11/27/09	2	0	0	.000	0	0	.000	0	0	.000	0	1	1	1.6	0	0	0	0	0	0	0	1.4
at Utah State	12/02/09	2	0	0	.000	0	0	.000	0	0	.000	0	0	0	1.3	1	0	0	0	0	0	0	1.2
vs San Francisco	12/05/09	4	0	2	.000	0	0	.000	0	0	.000	0	1	1	1.3	1	0	0	0	0	0	0	1.0
ARIZONA STATE	DiNP																						
at Fresno State	12/12/09	3	0	0	.000	0	0	.000	0	0	.000	0	0	0	1.1	1	0	0	1	0	0	0	0.9
WAGNER	12/17/09	6	2	2	1.000	0	0	.000	3	4	.750	1	4	5	1.6	2	0	0	0	0	0	7	1.6
Totals		0 39	5	9	.556	0	0	.000	4	6	.667	6	8	14	1.6	11	0	0	2	0	2	14	1.6

CAREER HIGHS:

FG MADE: 8 vs CSU (2009)
FG ATT: 11 vs CSU (2009)
FG %: .727 (8-11) vs CSU (2009)
FG %: .727 (8-11) vs CSU (2009)
FG MADE: 3FG MATT: 3FG %: FT MADE: 3 vs Wagner [2009]
FT ATT: 5 vs Boise State (2008)
FT %: .750 [3-4] vs Wagner
[2009]
REB: 7 vs Boise State (2008), vs
CSU (2009)
ASSISTS: 2 vs Boise State (2008)
STEALS: 2 vs Boise State (2008)

POINTS: 16 vs CSU (2009)

SEASON-HIGH POINTS (09-10):

First Half: Second Half: 7 vs. Wagner Game: 7 vs. Wagner

Southern (2009) MINUTES: 27 vs Boise State

(5008)

Percentage Minimums -4 FG, 2 3FG, 3 FT Made

ANDERSON	VFAR.	.RV.VFAR	RVII	2TAT2
ANUENOUN	I EAN	-DT-TEAN	DIU	DIMID

YEAR	GP	GS	MIN	AVG	FG	FGA	PCT	3FG	FGA	PCT	FT	FTA	PCT	OFF	DEF	TOT	AVG	PF	FO	A	AVG	TO	BLK	STL	PTS	AVG
2008-09	27	0	204	7.6	31	55	.564	0	0	.000	6	18	.333	18	25	43	1.6	51	1	5	0.2	6	15	6	68	2.5
Total	27	0	204	7.6	31	55	.564	0	0	.000	6	18	.333	18	25	43	1.6	51	1	5	0.2	6	15	6	68	2.5



Tyler Haws 6-5 • 200 • freshman • guard Alpine, Utah / Lone Peak HS

LAST OUTING: Shot 6-for-12 from the field to lead all scorers against Wagner with 16 points, added 5 rebounds and 1 assist

SUMMARY: One of the most successful high school basketball players in the state of Utah, Tyler Haws is a versatile and high-energy wing player. Known for his shooting ability, Haws is only the second player in state history to be named Mr. Basketball twice. He led Lone Peak High School to two state titles and a runnerup finish and concluded his career at Lone Peak as the all-time leading scorer with 1,772 points.

TRACK HAWS IN 2009-10: Shot 6-for-12 from the field to lead all scorers against Wagner with 16 points, added 5 rebounds and 1 assist ... set new career highs with 7 field goals and 11 field goal attempts, tying his career best with 17 points, adding 4 rebounds and 1 assist in 36 minutes against Fresno State ... had a career night against Arizona State, setting new personal highs in minutes (37), rebounds (11), points (17), field goals made and attempted (5-for-10), free throws made and attempted (6-for-6) in addition to 3 assists. ... shot 5-of-8 to tie his career high of 12 points against San Francisco ... had totals of 8 points, 3 rebounds, and 1 steal at Utah State ... against Weber State, had 5 points, 3 rebounds, 2 steals, and 1 assist ... added 5 points, 4 rebounds and a steal in a win over Southern ... upped his scoring total for the third straight game, scoring 12 points with 1 assist and 1 steal as a starter against Hawaii ... against Idaho State hit 4-of-7 from the field for 9 points to go with 5 rebounds and career highs of 6 assists, 2 blocks and 1 steal ... in inaugural collegiate contest, took in a team-high 7 rebounds against Bradley, adding 4 points and 2 assists in 19 minutes

BEFORE BYU: LONE PEAK HIGH SCHOOL: Played for Quincy Lewis at Lone Peak High School where he was the all-time leading scorer [1,772 points] ... named Deseret News Mr. Basketball as a junior and senior, only the second in the history of the state to earn the honor in back-to-back years ... named 5A state MVP as a junior and senior by the Salt Lake Tribune and as a sophomore by the Deseret News ... led Lone Peak to state titles as a sophomore and junior and a second-place finish as a senior ... named Daily Herald All-Valley Player of the Year as a junior and senior ... averaged 23.4 points, 8.3 rebounds and 2.7 assists as a senior (22-3 record), 20.6 points, 4.6 rebounds and 3.1 assists as a junior (23-2 record) and 18.8 points as a sophomore (24-1 record) ... participated in the NBA Top 100 camp in Charlottesville, Va., and the Reebok All-America camp in Philadelphia in summer of 2008 ... named to Long Beach Press-Telegram Best in the West Second Team ... played in Academic All-American Classic ... played for Dave Hammer for Salt Lake Metro club team.

PERSONAL: Father Marty Haws played point guard for BYU from 1986-90 ... also recruited by Stanford, Wake Forest, Utah, Cal-Berkeley, Davidson, Harvard, Yale, and Penn.

Tyler Haws – 2009	9-10 Gam	e-l	by-(Gan	1e																			
_				TC	TAL		3	PTS					REBO	DUNDS	3									
Opponent	Date	GS	Min	FG	FGA	Pct	3FG	FGA	Pct	FT	FTA	Pct	Off	Def	Tot	Avg	PF	FO	Α	TO	Blk	Stl	Pts	Avg
BRADLEY	11/13/09		19	0	2	.000	0	0	.000	4	6	.667	2	5	7	7.0	3	0	2	0	0	0	4	4.0
IDAHO STATE	11/17/09		24	4	7	.571	0	3	.000	1	1	1.000	0	5	5	6.0	4	0	6	0	2	1	9	6.5
at Hawai`i	11/20/09	*	25	4	9	.444	0	2	.000	4	4	1.000	0	0	0	4.0	3	0	1	1	0	1	12	8.3
SOUTHERN	11/24/09	*	23	2	7	.286	0	1	.000	1	1	1.000	1	3	4	4.0	0	0	0	0	0	1	5	7.5
WEBER STATE	11/27/09	*	23	1	5	.200	0	0	.000	3	4	.750	2	1	3	3.8	0	0	1	2	0	2	5	7.0
at Utah State	12/02/09	*	26	4	7	.571	0	1	.000	0	1	.000	2	1	3	3.7	2	0	0	1	0	1	8	7.2
vs San Francisco	12/05/09	*	26	5	8	.625	0	3	.000	2	2	1.000	0	0	0	3.1	2	0	0	1	0	0	12	7.9
ARIZONA STATE	12/08/09	*	37	5	10	.500	1	3	.333	6	6	1.000	5	6	11	4.1	1	0	3	2	0	0	17	9.0
at Fresno State	12/12/09	*	36	7	11	.636	3	5	.600	0	0	.000	1	3	4	4.1	3	0	1	3	0	0	17	9.9
WAGNER	12/17/09	*	22	6	12	.500	1	3	.333	3	3	1.000	1	4	5	4.2	2	0	1	1	0	0	16	10.5
Totals	, ,	8	261	38	78	.487	5	21	.238	24	28	.857	14	28	42	4.2	20	0	15	11	2	6	105	10.5

CAREER HIGHS

POINTS: 17 vs. Arizona St [2009], at Fresno St (2009)
FG MADE: 7 at Fresno St [2009)
FG ATT: 12 vs. Wagner [2009)
FG %: .636 [7-11] at Fresno St [2009]
FT MADE: 6 vs. Arizona St [2009]
FT ATT: 6 vs. Bradley (2009),
Arizona St [2009]
FT %: 1.000 [6-6] vs. Arizona St [2009]
REB: 11 vs. Arizona St (2009)
ASSISTS: 6 vs. Idaho St [2009]
BLOCKS: 2 vs. Idaho St [2009]

SEASON-HIGH POINTS (09-10):

MINUTES: 37 vs. Arizona St

(2009)

First Half: 10 at Fresno State Second Half: 8 at Hawaii, vs Arizona St Game: 17 vs. Arizona St, at Fresno St

Percentage Minimums - 4 FG, 2 3FG, 3 FT Made



at Fresno State

WAGNER

Totals

JIMMER FREDETTE 6-2 • 190 • junior • guard Glens Falls, N.Y.

LAST OUTING: Stopped his streak of double-digit scoring games at 23 with 9 points, adding 2 steals, 2 assists and 1 rebound vs. Wagner

SUMMARY: A prolific scorer, guard Jimmer Fredette is a tough, hard-nosed competitor who was ranked by ESPN.com among the nation's top 75 high school shooting guards. Known for his shooting touch, Fredette set the league scoring record at Glens Falls High School (Glens Falls, N.Y.) with 2,404 career points. He was a significant contributor as a freshman, averaging 7.0 points off the bench. In 2008-09 he became BYU's first point guard to earn first-team all-conference honors since Marty Haws in 1990. Fredette averaged 16.2 points and 4.1 assists while contributing a team-best 50 steals. He also shot 48.0 percent from the field, 38.2 percent on threes and 84.7 percent from the free throw line. Fredette was inducted into the Capital District Basketball Hall of Fame in the summer of 2009.

TRACKING FREDETTE IN 2009-10: Stopped his streak of double-digit scoring games at 23 with 9 points, adding 2 steals, 2 assists and 1 rebound vs. Wagner ... at Fresno State, scored a team-high 24 points, including 18 in the second half, adding 7 assists, 3 rebounds and 2 steals ... ended his BYU-record consecutive free throw streak at 39 against the Bulldogs ... broke Michael Smith's BYU record for consecutive free throws made, hitting his 33rd in a row in the second half against Arizona State ... made 8-for-8 for the free-throw line on the night, pushing the streak to 35 in a row . finished with 10 points, 6 assists, 4 rebounds, 1 steal and no turnovers in 38 minutes against the Sun Devils ... posted 13 points, 6 assists, 3 rebounds and 2 steals against San Francisco ... scored 19 points, grabbed 7 rebounds and had 2 assists and 1 steal at Utah State ... shot 10-of-10 from the free throw line, scoring a team-high 23 points to go with 7 assists, 2 rebounds, 1 block and 1 steal ... had his second career doubledouble, scoring 12 points and a tying his career-high 10 assists, adding 4 steals and 3 rebounds with no turnovers ... scored 20-plus points for the

third straight game, shooting 9-of-14 for 20 points and a team-high 8 assists with 2 steals and 1 block ... scored a game-high 22 points vs. Idaho State while shooting 7-of-13 from the field, 2-of-3 from downtown and 6-of-7 from the line while adding 3 boards, 2 assists and 3 steals ... had team-highs of 25 points and 4 assists, adding 5 rebounds in 37 minutes against Bradley ... set a new career-high at the free throw line in makes and attempts, shooting 12-of-14, including 12 straight makes

BEFORE BYU: GLEN FALLS HIGH SCHOOL: Ranked among the nation's top 75 shooting guards by ESPN.com ... Section II and GFHS all-time leading scorer, ranking sixth on New York's all-time scoring list, with 2,404 points ... named first-team all-state by the New York State Sportswriters Association and the Times Union as a junior and senior ... honored as the 2007 Player of the Year by the channel 7 and 10 News while being named a Number 1 All-Star by channel 13 ... averaged 28.8 points per game while making 81 three-pointers and shooting .920 from the free-throw line as

a senior ... season-high 46 points while scoring more than 30 points in 12 games ... led his team to a 25-2 record and the Class A State Championship game ... 2006 Times Union and Post-Star Chronicle Player of the Year ... averaged 29.3 ppg, making 76 three-pointers and shooting .830 from the freethrow line, while helping his team earn a 21-2 record as a junior ... season-high 43 points while scoring more than 30 points in 12 of 23 games ... led the Indians to the Section II Class A championship game, scoring 33 points, including nine in the final 1:36 to get his team to within one point before falling 54-51 ... averaged 30.1 ppg for a Glen Falls summer team that won the Stellar "Catch A Rising Star" Basketball Showcase in Allentown, Penn., in July, earning MVP honors ... NYSSWA fifth-team all-state as a sophomore ... also an all-state wide receiver as a junior ... named a Student-Athlete Scholar all

PERSONAL: Has one brother and one sister ... enjoys computer games ... favorite actor is Denzel Washington ... sports hero is John Stockton ... attended BYU summer camps since junior high school ... also recruited by Utah, Syracuse, Wake Forest, Seton Hall, Marshall, Fordham, Siena, George Mason, West Virginia, Virginia Tech, Penn St. and N.C. State ... American studies major.

Jimmer Fredette – 2009-10 Game-by-Game 3-PTS REBOLINDS Pct FT FTA Pct Off Def Tot Opponent Date GS Min FG FGA 3FG FGA PF FO 11/13/09 11/17/09 37 30 .429 .538 14 25 22 6 14 7 13 .200 12 6 4 0 BDVDI EA 5 3 857 5 3 IDAHO STATE .667 .857 4.0 ò 23.5 at Hawai`i SOUTHERN 11/20/09 32 18 9 5 14 11 .643 .455 0 .000 1.000 0 0 0 3 2.7 Ω 20 12 1.000 11/24/09 WERER STATE 32 35 11/27/09 13 385 3 5 .600 10 10 1.000 0 2 2 7 2.6 Π 23 5 4 1 5 3 4 19 12/02/09 15 .333 6 .500 6 1.000 0 at Utah State 6 3.3 12/05/09 vs San Francisco ARIZONA STATE 28 8 13 .500 1 0 4 2 5 .500 4 1.000 Ω 3 3.3 Π 2 0 2 0 .077 .000 8 4 5 8 1.000 4 3.4 0 0 10 12/08/09 38 6

8 500

.000

410 57 62

Ö

16 39

5 6 800

.833

3 33

22 31

Π

0

0

2 24

35 28

10 313

12/12/09

12/17/09

16

500

.400

8

52 122

FREDETTE'S CAREER HONORS

2010 MWC Player of the Week 2009 CollegeHoops.net High-Major All-America Honorable Mention 2009 USBWA All-District VIII 2009 MWC First Team 2009 MWC All-Tournament 2009 MWC Player of the Week (two times)

CAREER HIGHS:

POINTS: 28 vs. Wyoming (2009), at SDSU (2009) FG MADE: 11 vs. Wyoming (2009) FG ATT: 19 at SDSU (2009) FG%: .857 (6-7) vs. Hartford (2008), vs. Portland (2008) 3FG MADE: 4, six times, last vs. Fresno State (2009) 3FG ATT: 9 at Wake Forest (2008) 3FG%: .800 (4-5) vs. Hartford (2008), at AFA (2009) FT MADE: 12 vs. Bradley (2009) FT ATT: 14 vs. Bradley (2009) FT %: 1.000 (10-10) vs. Weber State (2009)

REB: 8 at Wyoming (2009) ASSISTS: 10 at Utah (2009), vs. Southern [2009] BLOCKS: 1 (eight times) STEALS: 5 at SDSU (2009) MINUTES: 40 vs. Air Force (2009)

SEASON-HIGH POINTS (09-10):

First Half: 9 vs. Bradlev. at USU Second Half: 18 vs. Fresno State Game: 25 vs. Bradley Percentage Minimums 4 FG, 2 3FG, 3 FT Made

FREDETTE YI	EAR-E	3Y-Y	EAR B	YU ST	ATS																					
YEAR	GP	GS	MIN	AVG	FG	FGA	PCT	3FG	FGA	PCT	FT	FTA	PCT	OFF	DEF	TOT	AVG	PF	FO	A	AVG	TO	BLK	STL	PTS	AVG
2007-08	35	0	647	18.5	83	204	.407	43	128	.336	35	41	.854	8	29	37	1.1	44	0	61	1.7	41	3	27	244	7.0
2008-09	33	32	1090	33.0	184	383	.480	52	136	.382	116	137	.847	18	80	98	3.0	43	0	135	4.1	85	3	50	536	16.2
Total	68	39	1737	25.5	267	587	/155	05	26/	360	151	178	2/12	26	100	135	20	87	Λ	aa	20	126	6	77	720	115



NOAH HARTSOCK 6-8 • 215 • sophomore • forward Bartlesville, Okla.

LAST OUTING: Shot 5-of-8 for 12 points, 8 rebounds, a career-high 4 assists, 3 blocks and 1 steal in 24 minutes against Wagner

SUMMARY: A highly skilled offensive player with strong post moves, Hartsock has a soft touch from midrange and a solid stroke behind the threepoint arc. He has excellent quickness and strength to complement his size. After suffering through an injury early in his freshman campaign, Hartsock stepped up his game late in the season and posted strong performances in the postseason. He finished the year averaging 2.4 points and 2.3 rebounds while shooting 58.1 percent from the field. Hartsock prepped at Bartlesville High School in Oklahoma where he averaged 27.6 points per game, third in the state, as a senior in 2005-06 and was an all-state selection.

TRACKING HARTSOCK IN 2009-10: Shot 5-of-8 for 12 points, 8 rebounds, a career-high 4 assists, 3 blocks and 1 steal in 24 minutes against Wagner ... had a career-high 11 rebounds and scored 9 points in 26 minutes at Fresno State ... set a new career-high with 13 points on 6-of-9 shooting, adding 4 rebounds and 1 steal in 25 minutes against Arizona State ... made his first career start against San Francisco, recording a career high 28 minutes to post 5 rebounds, 2 steals, 2 blocks, 2 assists and 2 points ... at Utah State, had 4 points, 4 rebounds, 2 blocks and 1 assist ... played 19 minutes to score 5 points, 3 rebounds, 1 block and 1 steal against Weber State ... recorded 8 points, and 5 rebounds against Southern ... at Hawaii, tied career-highs of 7 rebounds and 26 minutes of playing time, adding 5 points, 1 block and 1 steal ... posted 6 points, 5 rebounds, 2 assists, 2 blocks and 1 steal against Idaho State ... had 4 points (2-of-2) and 2 rebounds in 15 minutes of play against Bradley.

BEFORE BYU: BARTLESVILLE HIGH SCHOOL: McDonalds High School All-America nominee ... averaged 27.6 points per game as a senior at Bartlesville High School and was the third-highest scorer in the state of Oklahoma and the highest in the 6A division ... led the Bruins in rebounds with 8.0 per game while recording 100 blocks in 27 outings ... named all-state by the Tulsa World ... recipient of the KTUL-TV Elite 8 Champions Award as the best boys basketball player in his area of the state ... Oklahoma Tipoff Magazine Fab 5 pick ... scored 32 points and pulled down 10 rebounds in BHS loss to Union in the Frontier Conference title game ... went 10-for-13 from the field and 11-of-12 from the free-throw line to score 31 points while playing ill in the area consolation playoffs, leading BHS to a 50-37 win over Memorial and a berth in the state championships ... scored 36 of the Bruins 49 points in a state quarter-final loss to eventual-champion Putnam City ... selected to play on the Large East team in the Oklahoma Coaches Association All-State game ... averaged 19.9 points and 9.9 rebounds per game as a junior, helping the Bruins finish 25-3 and advance to the state championship game ... named the Frontier Conference Player of the Year and first-team all-state ... also went to the state championships as a sophomore, his first year with the varsity team ... received several tournament MVP awards for his play with the Oklahoma Adidas Pump and Run team.

PERSONAL: Parents are David and Leslie Hartsock ... served a mission for The Church of Jesus Christ of Latter-day Saints in Salt Lake City ... has four older brothers ... brother Nate played two seasons at Oklahoma Wesleyan University and brother Jeremiah played one season at the University of Missouri-Kansas City before leaving to serve a mission for The Church of Jesus Christ of Latter-day Saints ... two other older brothers both attended BYU ... sister-in-law Lindsy Hartsock was a middle blocker for the BYU womens volleyball team and was the MWC Player of the Year in 2006 ... also recruited by Utah State and Oklahoma State.

Noah Hartsock -	2009-10 G	ame-	by-Ga	me																		
			TOTAL		3-	PTS					REBO	DUNDS	3									
Opponent	Date	GS Min	FG FGA	Pct	3FG F	FGA	Pct	FT	FTA	Pct	Off	Def	Tot	Avg	PF I	FO	Α	TO	Blk	Stl	Pts	Avg
BRADLEY	11/13/09	15	2 2	1.000	0	0	.000	0	0	.000	2	0	2	2.0	3	0	0	0	0	0	4	4.0
IDAHO STATE	11/17/09	21	2 3	.667	0	0	.000	2	2	1.000	2	3	5	3.5	0	0	2	0	2	1	6	5.0
at Hawai`i	11/20/09	26	2 4	.500	0	0	.000	1	1	1.000	3	4	7	4.7	3	0	0	2	1	1	5	5.0
SOUTHERN	11/24/09	14	3 5	.600	0	0	.000	2	2	1.000	2	3	5	4.8	1	0	0	1	0	0	8	5.8
WEBER STATE	11/27/09	19	2 3	.667	1	1	1.000	0	0	.000	0	3	3	4.4	0	0	0	0	1	1	5	5.6
at Utah State	12/02/09	22	2 3	.667	0	0	.000	0	0	.000	0	4	4	4.3	2	0	1	0	2	0	4	5.3
vs San Francisco	12/05/09	* 28	1 2	.500	0	0	.000	0	0	.000	0	5	5	4.4	2	0	2	0	2	2	2	4.9
ARIZONA STATE	12/08/09	* 25	6 9	.667	0	0	.000	1	1	1.000	1	3	4	4.4	1	0	0	0	0	1	13	5.9
at Fresno State	12/12/09	* 26	4 5	.800	0	0	.000	1	3	.333	1	10	11	5.1	2	0	0	0	1	0	9	6.2
WAGNER	12/17/09	* 24	5 8	.625	0	0	.000	2	3	.667	3	5	8	5.4	4	0	4	0	3	1	12	6.8
Totals		4 220	29 44	.659	1	1	1.000	9	12	.750	14	40	54	5.4	18	0	9	3	13	7	68	6.8

CAREER HIGHS:

POINTS: 13 vs. Arizona St (2009)
FG MADE: 6 vs. Arizona St (2009)
FG ATT: 9 vs. Arizona St (2009)
FG %: .800 (4-5) vs. Wyoming
(2009), vs. Texas A&M*NCAA (2009)
3FG MADE: 1 vs. Weber St (2009)
3FG ATT: 1 vs. Weber St (2009)
3FG %: –
FT MADE: 3 vs. WO (2009),
vs. Wyoming (2009)

vs. Wyoming (2009)
FT ATT: 5 vs. Wyoming (2009)
FT %: .750 (3-4) vs. Western
Oregon (2009)
REB: 11 vs. Fresno State (2009)
ASSISTS: 4 vs. Wagner [2009]
BLOCKS: 3 vs. W0 (2009), vs.
Wagner (2009)
STEALS: 2 at SDSU (2009), vs.
San Francisco [2009]
MINUTES: 28 vs. San Francisco
[2009]

SEASON-HIGH POINTS (09-10):

First Half: 7 vs. Arizona State Second Half: 6 vs. Arizona State Game: 13 vs. Arizona State

Percentage Minimums – 4 FG, 2 3FG, 3 FT Made

HARTSOCK Y	/EAR	-BY-1	/EAR	BYU S	TATS																					
YEAR	GP	GS	MIN	AVG	FG	FGA	PCT	3FG	FGA	PCT	FT	FTA	PCT	OFF	DEF	TOT	AVG	PF	FO	A	AVG	TO	BLK	STL	PTS	AVG
2008-09	27	0	304	11.3	25	43	.581	0	0	.000	16	27	.593	25	38	63	2.3	43	0	7	0.3	14	15	6	66	2.4
Total	27	0	304	11.3	25	43	.581	0	0	.000	16	27	.593	25	38	63	2.3	43	0	1	0.3	14	15	6	66	2.4



JONATHAN TAVERNARI 6-6 • 215 • senior • forward Sao Bernardo, Brazil

LAST OUTING: Scored 14 points on 7-of-12 shooting against Wagner in addition to 4 rebounds and 1 steal

SUMMARY: The 2007 Mountain West Conference Freshman of the Year, Jonathan Tavernari followed a standout season in his first year with the Cougars with a record-setting sophomore campaign. He earned All-MWC Third Team honors and set the BYU single-season and sophomore MWC three-point record with 88 triples. Tavernari repeated as a third-team selection in 2009 and posted averages of 15.7 points and 7.2 rebounds per game. The 6-foot-6 forward was the lone non-professional to earn a spot on the 2008 Brazilian Senior National Team, playing in the Olympic Qualifying Tournament in Athens. He is participating with the team in the summer of 2009 and trying to help Brazil earn a spot in the 2010 World Championships in Turkey. He is a skilled perimeter player with great physical presence who has deep range and an excellent shooting touch. He led the state of Nevada in scoring as a senior at Bishop Gorman High School at 23.1 points per game.

TRACKING TAVERNARI IN 2009-10: Scored 14 points on 7-of-12 shooting against Wagner in addition to 4 rebounds and 1 steal ... scored 10 points with 4 rebounds, 2 steals and 1 assist at Fresno State ... had 9 points, 5 rebounds, 4 assists, 1 block and 1 steal against Arizona State ... broke the school record for most three-pointers in a career, making his 214th midway through the second half, finishing with 10 points and nabbing 2 boards against San Francisco ... had a team-high 8 rebounds, adding 4 points, 1 assist and 1 steal at Utah State ... scored 14 points, grabbed 7 rebounds, and added 2 steals and 1 assist in 32 minutes versus Weber State ... broke the school record for three-pointers attempted in a career, shooting 7 treys on the way to 14 points, 4 rebounds, 2 steals, 1 block and 1 assist ... netted 17 points on 7-of-14 shooting, adding 5 boards, 2 steals and an assist at Hawaii ... totaled 4 points, 6 rebounds, 2 assists and 1 steal against Idaho State ... had 13 points, 4 rebounds and 1 steal against Bradley.

BEFORE BYU: BISHOP GORMAN HIGH SCHOOL: Averaged 23.1 points per game, leading the state of Nevada, and 10.2 rebounds per game as a senior at Bishop Gorman High School ... joined the team in mid-December after being forced to sit out the first five games due to eligibility concerns ... led his team to the Sunset Southwest Division (11-1 record) and Sunset Las Vegas Zone titles while advancing to the semifinals of the Nevada State Tournament with a 28-5 overall record ... McDonald's High School All-America nominee ... named second-team all-state by the Las Vegas Review-Journal and the Reno-Gazette Journal ... also named a Review-Journal third-team All-Star ... named All-Tournament at both the Maldonado Tournament and the Energy Classic ... topped the 20-point mark 16 times during the season, including five games over 30 points and a career-high 42 points against Spring Valley ... scored 32 points in the Sunset Regional championship game while hitting nine free throws in the final 1:19 to seal the victory ... coached by Grant Rice ... played at Timpview High School his junior year before transferring to Bishop Gorman ... named second-team Region 6 by the coaches and second-team All-Valley by the Deseret Morning News while at Timpview ... averaged almost 13 ppg ... earned High Honor Roll in both semesters of his senior year

PERSONAL: Parents are Roberto and Thelma Tavernari ... got started playing basketball with his Mom, who is a basketball coach in Brazil ... enjoys cooking, playing with his Sidekick and text messaging friends ... also recruited by Pittsburgh, Virginia Tech, Washington State, Washington, Oregon State and Mississippi State ... leisure services manage-

ment major.

TAVERNARI'S CAREER HONORS

POINTS: 29 vs. Louisville (2008)

2009 MWC Third Team 2009 Team Captain 2008 MWC Third Team 2007 MWC Freshman of the Year

Jonathan Tavern	nari – 2009	-10 6	ame-b	y-Ga	ame																	
			TOTAL		3-	PTS					REBO	UNDS	3									
Opponent	Date	GS Min	FG FGA	Pct	3FG F	GΑ	Pct	FT	FTA	Pct	Off	Def	Tot	Avg	PF	FO	Α	TO	Blk	Stl	Pts	Avg
BRADLEY	11/13/09	* 33	5 18	.278	3	8	.375	0	0	.000	0	4	4	4.0	3	0	0	4	0	1	13	13.0
IDAHO STATE	11/17/09	* 21	2 12	.167	0	6	.000	0	0	.000	2	4	6	5.0	2	0	2	0	0	1	4	8.5
at Hawai`i	11/20/09	* 29	7 14	.500	3	7	.429	0	0	.000	0	5	5	5.0	2	0	1	0	0	2	17	11.3
SOUTHERN	11/24/09	* 15	6 12	.500	2	7	.286	0	0	.000	2	2	4	4.8	0	0	1	0	1	2	14	12.0
WEBER STATE	11/27/09	* 32	5 10	.500	1	2	.500	3	4	.750	0	7	7	5.2	4	0	1	1	0	2	14	12.4
at Utah State	12/02/09	* 26	1 11	.091	1	5	.200	1	2	.500	1	7	8	5.7	0	0	1	1	0	1	4	11.0
vs San Francisco	12/05/09	25	4 9	.444	2	5	.400	0	0	.000	0	2	2	5.1	2	0	0	0	0	0	10	10.9
ARIZONA STATE	12/08/09	25	2 8	.250	1	3	.333	4	4	1.000	0	5	5	5.1	2	0	4	1	1	1	9	10.6
at Fresno State	12/12/09	23	4 11	.364	2	6	.333	0	0	.000	0	4	4	5.0	3	0	1	3	0	2	10	10.6
WAGNER	12/17/09	19	7 12	.583	0	2	.000	0	0	.000	0	4	4	4.9	1	0	0	0	0	1	14	10.9
Totals		6 248	43 117	.368	15	51	.294	8	10	.800	5	44	49	4.9	19	0	11	10	2	13	109	10.9

CAREER HIGHS:

FG MADE: 10 vs. Louisville (2008), vs. North Florida (2008), at ISU (2008), vs. ASU (2008) FG ATT: 22 vs. Louisville (2008), vs. UNLV (2009) FG%: .875 (7-8) vs. WOU (2007) 3FG MADE: 6 vs. UNC (2008), TCU (2007) 3FG ATT: 16 vs. UNC (2008) 3FG%: 1.000 (5-5) vs. CSU (2009) FT MADE: 7 vs. Utah State (2008) FT ATT: 8 vs. Utah State (2008), vs. Bradley (2009) FT %: 1.000 (6-6) at Wyoming (2007), vs. Portland (2008) REB: 13 vs. UNLV (2009) ASSISTS: 6 at Weber State (2008) STEALS: 5 vs. Wyoming (2008), vs. UNLV (2009) BLOCKS: 3 vs. Wyoming-MWC (2007) MINUTES: 39 at ISU (2008), vs.

SEASON-HIGH POINTS (09-10):

USU (2008), at Utah (2009)

First Half: 11 vs. Southern Second Half: 10 at Hawaii Game: 17 at Hawaii **Percentage Minimums -**

4 FG, 2 3FG, 3 FT Made

YEAH	I-BY-	YEAR	BYU S	TATS	i																				
															PTS	AVG									
28	0	343	12.3	68	143	.476	29	78	.372	16	23	.696	24	56	80	2.9	33	1	17	0.6	17	8	18	181	6.5
35	29	966	27.6	166	420	.395	88	234	.376	39	45	.867	34	150	184	5.3	70	1	53	0.8	59	16	48	459	13.1
33	33	1042	31.6	195	451	.432	85	223	.381	42	55	.764	34	205	239	7.2	77	1	58	1.8	44	11	49	517	15.7
96	62	2351	24.0	429	1014	.423	202	535	.378	97	123	.789	92	411	503	5.1	180	3	128	1.3	120	35	115	1157	11.8
	GP 28 35 33	GP GS 28 0 35 29 33 33	GP GS MIN 28 0 343 35 29 966 33 33 1042	GP GS MIN AVG 28 0 343 12.3 35 29 966 27.6 33 33 1042 31.6	GP GS MIN AVG FG 28 0 343 12.3 68 35 29 966 27.6 166 33 33 1042 31.6 195	28 0 343 12.3 68 143 35 29 966 27.6 166 420 33 33 1042 31.6 195 451	GP GS MIN AVG FG FGA PCT 28 0 343 12.3 68 143 .476 35 29 966 27.6 166 420 .395 33 33 1042 31.6 195 451 .432	GP GS MIN AVG FG FGA PCT 3FG 28 0 343 12.3 68 143 .476 29 35 29 966 27.6 166 420 .395 88 33 33 1042 31.6 195 451 .432 85	GP GS MIN AVG FG FGA PCT 3FG FGA 28 0 343 12.3 68 143 .476 29 78 35 29 966 27.6 166 420 .395 88 234 33 33 1042 31.6 195 451 .432 85 223	GP GS MIN AVG FG FGA PCT 3FG FGA PCT 28 0 343 12.3 68 143 .476 29 78 .372 35 29 966 27.6 166 420 .395 88 234 .376 33 33 1042 31.6 195 451 .432 85 223 .381	GP GS MIN AVG FG FGA PCT 3FG FGA PCT FT 28 0 343 12.3 68 143 .476 29 78 .372 16 35 29 966 27.6 166 420 .395 88 234 .376 39 33 33 1042 31.6 195 451 .432 85 223 .381 42	GP GS MIN AVG FG FGA PCT 3FG FGA PCT FT FTA 28 0 343 12.3 68 143 .476 29 78 .372 16 23 35 29 966 27.6 166 420 .395 88 234 .376 39 45 33 33 1042 31.6 195 451 .432 85 223 .381 42 55	GP GS MIN AVG FG FGA PCT 3FG FGA PCT FT FTA PCT 28 0 343 12.3 68 143 .476 29 78 .372 16 23 .696 35 29 966 27.6 166 420 .395 88 234 .376 39 45 .867 33 33 1042 31.6 195 451 .432 85 223 .381 42 55 .764	GP GS MIN AVG FG FGA PCT 3FG FGA PCT FT FTA PCT OFF 28 0 343 12.3 68 143 .476 29 78 .372 16 23 .696 24 35 29 966 27.6 166 420 .395 88 234 .376 39 45 .867 34 33 33 1042 31.6 195 451 .432 85 223 .381 42 55 .764 34	GP GS MIN AVG FG FGA PCT 3FG FGA PCT FT FTA PCT OFF DEF 28 0 343 12.3 68 143 .476 29 78 .372 16 23 .696 24 56 35 29 966 27.6 166 420 .395 88 234 .376 39 45 .867 34 150 33 33 1042 31.6 195 451 .432 85 223 .381 42 55 .764 34 205	GP GS MIN AVG FG FGA PCT 3FG FGA PCT FT FTA PCT OFF DEF TOT 28 0 343 12.3 68 143 .476 29 78 .372 16 23 .696 24 56 80 35 29 966 27.6 166 420 .395 88 234 .376 39 45 .867 34 150 184 33 33 1042 31.6 195 451 .432 85 223 .381 42 55 .764 34 205 239	GP GS MIN AVG FG FGA PCT 3FG FGA PCT FT FTA PCT OFF DEF TOT AVG 28 0 343 12.3 68 143 .476 29 78 .372 16 23 .696 24 56 80 2.9 35 29 966 27.6 166 420 .395 88 234 .376 39 45 .867 34 150 184 5.3 33 33 1042 31.6 195 451 .432 85 223 .381 42 55 .764 34 205 239 7.2	GP GS MIN AVG FG FGA PCT 3FG FGA PCT FT FTA PCT OFF DEF TOT AVG PF 28 0 343 12.3 68 143 .476 29 78 .372 16 23 .696 24 56 80 2.9 33 35 29 966 27.6 166 420 .395 88 234 .376 39 45 .867 34 150 184 5.3 70 33 33 1042 31.6 195 451 .432 85 223 .381 42 55 .764 34 205 239 7.2 77	GP GS MIN AVG FG FGA PCT 3FG FGA PCT FT FTA PCT OFF DEF TOT AVG PF FO 28 0 343 12.3 68 143 .476 29 78 .372 16 23 .696 24 56 80 2.9 33 1 35 29 966 27.6 166 420 .395 88 234 .376 39 45 .867 34 150 184 5.3 70 1 33 33 1042 31.6 195 451 .432 85 223 .381 42 55 .764 34 205 239 7.2 77 1	GP GS MIN AVG FG FGA PCT 3FG PGA PCT FT FTA PCT OFF DEF TOT AVG PF FO A 28 0 343 12.3 68 143 .476 29 78 .372 16 23 .696 24 56 80 2.9 33 1 17 35 29 966 27.6 166 420 .395 88 234 .376 39 45 .867 34 150 184 5.3 70 1 53 33 33 1042 31.6 195 451 .432 85 223 .381 42 55 .764 34 205 239 7.2 77 1 58	GP GS MIN AVG FG FGA PCT 3FG PGA PCT FT FTA PCT OFF DEF TOT AVG PF FO A AVG 28 0 343 12.3 68 143 .476 29 78 .372 16 23 .696 24 56 80 2.9 33 1 17 .06 35 29 966 27.6 166 420 .395 88 234 .376 39 45 .867 34 150 184 5.3 70 1 53 .08 33 33 1042 31.6 195 451 .432 85 223 .381 42 55 .764 34 205 239 7.2 77 1 58 1.8	GP GS MIN AVG FG FGA PCT 3FG FGA PCT FT FTA PCT OFF DEF TOT AVG PF FO A AVG TO 28 0 343 12.3 68 143 .476 29 78 .372 16 23 .696 24 56 80 2.9 33 1 17 0.6 17 35 29 966 27.6 166 420 .395 88 234 .376 39 45 .867 34 150 184 5.3 70 1 53 0.8 59 33 33 1042 31.6 195 451 .432 85 223 .381 42 55 .764 34 205 239 7.2 77 1 58 1.8 44	GP GS MIN AVG FG FGA PCT SFA PCT FT FTA PCT OFF DEF TOT AVG PF FO A AVG TO BLK 28 0 343 12.3 68 143 .476 29 78 .372 16 23 .696 24 56 80 2.9 33 1 17 0.6 17 8 35 29 966 27.6 166 420 .395 88 234 .376 39 45 .867 34 150 184 5.3 70 1 53 0.8 59 16 33 33 1042 31.6 195 451 .432 85 223 .381 42 55 .764 34 205 239 7.2 77 1 58 1.8 44 11	GP GS MIN AVG FG FGA PCT 3FG PGA PCT FTA PCT OFF DEF TOT AVG PF FO A AVG TO BLK STL 28 0 343 12.3 68 143 .476 29 78 .372 16 23 .696 24 56 80 2.9 33 1 17 .06 17 8 18 35 29 966 27.6 166 420 .395 88 234 .376 39 45 .867 34 150 184 5.3 70 1 53 0.8 59 16 48 33 33 1042 31.6 195 451 .432 85 223 .381 42 55 .764 34 205 239 7.2 77 1 58 1.8 44 11 49	GP GS MIN AVG FG FG PCT 3FG PG PCT FT FTA PCT OFF DEF TOT AVG PF FO A AVG TO BLK STL PTS 28 0 343 12.3 68 143 .476 29 78 .372 16 23 .696 24 56 80 2.9 33 1 17 0.6 17 8 18 181 35 29 966 27.6 166 420 .395 88 234 .376 39 45 .867 34 150 184 5.3 70 1 53 0.8 59 16 48 459 33 33 1042 31.6 451 .432 85 223 .381 42 55 .764 34 205 239 7.2 77 1 58 1.8 41



CHRIS MILES 6-11 • 235 • senior • forward/center Provo. Utah

LAST OUTING: Against Wagner, scored 6 points to go with 2 rebounds and 1 blocked shot

SUMMARY: A two-time 4A State MVP out of Timpview High School in Provo, Miles returned from a mission for The Church of Jesus Christ of Latterday Saints and averaged 8.6 minutes per game in 34 contests in 2007-08. As a junior in 2008-09 he started all 33 games and averaged 7.1 points and 4.0 rebounds per game while shooting 57.0 percent from the field. He averaged 2.7 points and 2.3 rebounds in 13.6 minutes per game as a freshman for BYU in 2004-05, using his quickness and versatility to make an impact in his first season with the Cougars. An excellent shot-blocker and defender who runs the floor well, he was ranked as high as the No. 2 post player in the West out of high school.

TRACKING MILES IN 2009-10: Against Wagner, scored 6 points to go with 2 rebounds and 1 blocked shot ... tied his career high with 8 rebounds and added season-highs of 28 minutes and 3 assists to go with 2 blocks and 2 steals at Fresno State ... had 6 points, 2 rebounds and 1 steal in 12 minutes versus Arizona State ... scored 5 points, adding 3 rebounds and a block against San Francisco ... scored 11 points, had 5 rebounds, 1 block and 1 assist ... against Weber State, scored 5 points and had 3 rebounds ... shot 6-of-8 for 14 points against Southern, adding 5 rebounds and 1 assist ... played 3 minutes, recording 1 rebound at Hawaii ... had 4 points, 4 rebounds and 1 block vs. Idaho State ... started at center, scoring 2 points and picking up 3 rebounds and 2 assists in 17 minutes against Bradley.

BEFORE BYU: (Timpview HS): Two-time 4A State MVP ... averaged 14.9 points, 8.0 rebounds and 4.5 blocks for the Thunderbirds as a senior ... also two-time Deseret News 4A MVP ... finished his career at Timpview with nearly 300 blocks, second all-time in the Utah High School record book to former BYU and NBA center Shawn Bradley ... led Timpview to the Region 6 title - the toughest league in 4A - in 2004 ... Region 6 MVP came up big in the final two games to clinch the league title, scoring 27 points against cross-town rival Provo and tossing in 24 in the region-clinching win at Payson ... as a junior, the local standout averaged 11 points, eight rebounds and five blocks for a balanced Thunderbird team that won the state title ... named the 4A State Tournament MVP.

PERSONAL: Parents are Don Miles and Julie Babb ... one of six children ... wife's name is Ashley ... they have a daughter named Taimi ... invited to the NBA Players Camp during the summer of 2003, where he was rated No. 47 among the nation's top high school players ... ranked as high as the No. 2 post player in the West ... also recruited by Gonzaga, Utah State, Utah, Kansas, Oregon State, Connecticut, UCLA, Vanderbilt, Wyoming and Texas Tech.

Chris Miles –	2009-10 Gan	10-	by-	Gai	ne																			
				TC	TAL		3	-PTS					REBO	DUNDS	3									
Opponent	Date	GS	Min	FG	FGA	Pct	3FG	FGA	Pct	FT	FTA	Pct	Off	Def	Tot	Avg	PF	FO	Α	TO	Blk	Stl	Pts	Avg
BRADLEY	11/13/09	*	17	1	2	.500	0	0	.000	0	0	.000	1	2	3	3.0	1	0	2	0	0	0	2	2.0
IDAHO STATE	11/17/09	*	15	1	4	.250	0	0	.000	2	2	1.000	2	2	4	3.5	1	0	0	0	1	0	4	3.0
at Hawai`i	11/20/09	*	3	0	0	.000	0	0	.000	0	0	.000	0	1	1	2.7	2	0	0	0	0	0	0	2.0
SOUTHERN	11/24/09	*	17	6	8	.750	0	0	.000	2	2	1.000	2	3	5	3.3	0	0	1	1	0	0	14	5.0
WEBER STATE	11/27/09	*	14	2	3	.667	0	0	.000	1	2	.500	1	2	3	3.2	2	0	0	1	0	0	5	5.0
at Utah State	12/02/09	*	22	5	9	.556	0	0	.000	1	1	1.000	1	4	5	3.5	4	0	1	0	1	0	11	6.0
vs San Francisco	12/05/09	*	15	2	4	.500	0	0	.000	1	1	1.000	1	2	3	3.4	4	0	0	0	1	0	5	5.9
ARIZONA STATE	12/08/09	*	12	2	2	1.000	0	0	.000	2	3	.667	1	1	2	3.3	4	0	0	1	0	1	6	5.9
at Fresno State	12/12/09	*	28	0	2	.000	0	0	.000	0	0	.000	3	5	8	3.8	2	0	3	1	2	2	0	5.2
WAGNER	12/17/09	*	13	3	6	.500	0	0	.000	0	2	.000	0	2	2	3.6	0	0	0	0	1	0	6	5.3
Totals		10	156	22	40	.550	0	0	.000	9	13	.692	12	24	36	3.6	20	0	7	4	6	3	53	5.3

CAREER HIGHS

POINTS: 24 vs. Cal Poly (2008) FG MADE: 12 vs. Cal Poly (2008) FG ATT: 17 vs. Cal Poly (2008) FG %: .857 (6-7) vs. Portland (2008) FT MADE: 4 vs. Santa Clara (2005), at Pepperdine (2008)

FT ATT: 11 vs. LBSU (2008) FT %: 1.000 (4-4) vs. Jackson St. (2008), vs. Santa Clara (2005), at AFA (2009)

REB: 8 vs. Utah (2009), at Wyoming (2009), Fresno State (2009)

ASSISTS: 4 at Wake Forest (2008), vs. Portland (2008) STEALS: 3 at Utah (2009) BLOCKS: 4 vs. Colorado State (2005) MINUTES: 37 at Utah (2009)

SEASON-HIGH POINTS (09-10):

First Half: 9 vs. Southern Second Half: 7 at Utah State Game: 14 vs. Southern

Percentage Minimums - 4 FG, 2 3FG, 3 FT Made

MILES YEAR	-BY-1	/EAR	BYU S	STATS																						
YEAR	GP	GS	MIN	AVG	FG	FGA	PCT	3FG	FGA	PCT	FT	FTA	PCT	OFF	DEF	TOT	AVG	PF	FO	A	AVG	TO	BLK	STL	PTS	AVG
2004-05	28	6	382	13.6	29	81	.358	0	0	.000	17	24	.708	28	36	64	2.3	54	0	19	0.7	20	30	5	75	2.7
2007-08	34	0	291	8.6	31	72	.431	0	0	.000	22	51	.431	20	32	52	1.5	58	1	20	0.6	24	13	9	84	2.5
2008-09	33	33	725	22.0	94	165	.570	0	0	.000	47	91	.516	50	82	132	4.0	90	2	42	1.3	46	26	23	235	7.1
Total	95	39	1398	14.7	154	318	.484	0	0	.000	86	166	.518	98	150	248	2.6	202	3	81	0.9	90	69	37	394	4.1

5 PLAYERS SCORED IN DOUBLE FIGURES

11/24/09 vs. Southern, 107-51 W, Emery-16, Miles-14, Tavernari-14, Fredette-12, Abouo-11

6 PLAYERS SCORED IN DOUBLE FIGURES 12/22/06 vs. W. Oregon, 102-40 W, Tavernari-17, Cummard-14, Balderson-13, Young-10, Burgess-10, Ivanovic-10

NO PLAYERS SCORED IN DOUBLE FIGURES

2/21/05 at Air Force, 39-70 L

ONE PLAYER RECORD A DOUBLE-DOUBLE

12/8/09 vs. Arizona State Tyler Haws, 17 points, 11 rebounds

TWO PLAYERS RECORD A DOUBLE-DOUBLE

at Wyoming Trent Plaisted, 17 points, 10 rebounds Jonathan Tavernari, 10 points, 10 rebounds

TWO DOUBLE-DIGIT REBOUNDERS

at Wyoming Trent Plaisted-10. Jonathan Tavernari-10

SIX PLAYERS HAD 5 OR MORE REBOUNDS

vs. San Diego State, Jensen-7, Hall-6, Rose-6 Meads-6, Ainge-6, Miles-5

FIVE PLAYERS HAD 6 OR MORE REBOUNDS

12/12/07 vs. Lamar, Cummard-10, Ivanovic-9, Tavernari-8 Plaisted-7, Collinsworth-6

FOUR PLAYERS HAD 9 OR MORE REBOUNDS

12/30/06 vs. Seton Hall, Cummard-12, Plaisted-9 Young-9, Ainge-9

TWO PLAYERS FOULED OUT

1/27/09 at Utah Lee Cummard, Jackson Emery

THREE OR MORE PLAYERS FOULED OUT

vs. Wake Forest Chris Miles, Gavin MacGregor, Charles Abouo

A BYLL PLAYER RECEIVED A TECHNICAL FOLL

AN OPPONENT PLAYER RECEIVED A TECHNICAL FOUL

A BYU COACH RECEIVED A TECHNICAL FOUL

AN OPPONENT COACH RECEIVED A TECHNICAL FOUL

3/4/09 at Wyoming - Heath Schroyer

A PLAYER EJECTED FROM THE GAME

1/23/02 vs. Kansas State Travis Hansen (2 technical fouls)

A COACH EJECTED FROM THE GAME

11/30/05 vs. Lamar (at Delta Center) Lamar coach Billy Tubbs (2 tech. fouls)

AT LEAST TWO PLAYERS SCORED 20+ POINTS

/27/09 at Utah Lee Cummard-23, Jimmer Fredette-21

THREE PLAYERS SCORED 20+ POINTS

1/16/03 vs. UNLV, Rafael Araujo-22, Mark Bigelow-21, Travis Hansen-20

FOUR PLAYERS SCORED 20+ POINTS
1/13/79 vs. UNM, D. Ainge-27, Scott Runia-25, Devin Durrant-20, Alan Taylor-20

TWO PLAYERS SCORED 25+ POINTS

1/12/08 Colorado State Trent Plaisted-25, Jonathan Tavernari-25

A PLAYER SCORED 30+ POINTS

/3/08 at Weber State, Lee Cummard 30 points

A PLAYER ATTEMPTED 20 OR MORE FIELD GOALS

1/3/09 20, Lee Cummard vs. No. 6 Wake Forest

A PLAYER WITH 5 OR MORE STEALS

A PLAYER HAD DOUBLE-DIGIT ASSISTS

11/24/09 vs. Southern, Jimmer Fredette (10)

A PLAYER MADE DOUBLE-DIGIT FREE THROWS

1/27/09 vs. Weber State, Jimmer Fredette (10-10)

A PLAYER 100% AT FT LINE (MIN. 8 ATTS)

A PLAYER 100% FROM FLOOR (MIN. 5 ATTS) /17/09 at New Mexico, Gavin MacGregor (5-5)

A PLAYER 100% ON TREYS (MIN. 3 ATTS)

2/11/09 vs. Colorado State - Jonathan Tavernari (5-5)

DID NOT MAKE A TREY

1/22/96 vs. CS Fullerton (0-9)

LAST TIME OPPONENT DID NOT MAKE A TREY

BYU HAD SIX OR FEWER TURNOVERS

12/8/09 vs. Arizona State, 6

BYU COMMITTED 25-PLUS TURNOVERS 12/15/07 vs. Pepperdine, 86-67 W (29)

BYU COMMITTED 11 OR LESS TEAM FOULS IN A GAME

BYU SCORED 90 POINTS

11/24/09 vs. Southern 107-51 W

BYU SCORED 100 POINTS

24/09 vs. Southern 107-51 W

BYU SCORED 110 POINTS

11/05 vs. MSU-Billings 110-70 W

BYU SCORED LESS THAN 50 POINTS IN A GAME 1/15/08 at UNLV 41-70 L

HELD OPPONENT TO LESS THAN 50 POINTS IN A GAME

RVII SCORED LESS THAN 40 POINTS IN A GAME

HELD OPPONENT TO LESS THAN 40 POINTS IN A GAME

10/07 at Long Beach State 74-34 W

2/14/09 at TCU, (.600), 27-45

OPPONENT SHOT 60% FG 12/22/05 at Utah State, (.600), 36-60

SHOT 70% FG IN A HALF

11/09 vs. Colorado State, (.724), 21-29

DID NOT MISS A 2-POINT ATTEMPT IN A HALF

2/23/04 vs. Air Force, 13-13 inside the arc, (14-17, .824

SHOT LESS THAN 30% FG

2/21/05 at Air Force, (.280), 14-50

SHOT 100% FT

12/5/09 vs. San Francisco (12-12)

SHOT 90% FT (at least 10 attempts)

vs. Arizona State, (92%), 23-25

SHOT LESS THAN 50% FT 11/20/08 vs. North Florida, (.400), 4-10

SHOT 60% THREE-POINTERS

11/09 vs. Colorado State, (.625), 10-16

SHOT 70% THREE-POINTERS 1/26/08 vs. New Mexico, (.813), 13-16

OPPONENT SCORED LESS THAN 20 POINTS IN FIRST HALF 1/20/08 vs. North Florida, 12 (BYU led 35-12)

OPPONENT SCORED LESS THAN 20 POINTS IN SECOND HALF

2/5/09 vs. San Francisco, 19 (24-19, BYU won 69-43)

BYU SCORED LESS THAN 20 POINTS IN THE FIRST HALF 2/21/05 at Air Force, 13 (BYU trailed 13-37)

BYIL SCORED LESS THAN 20 POINTS IN THE SECOND HALF

OPPONENT SCORED 50 OR MORE POINTS IN A HALF 2/21/09 at UNLV, 52 (second half)

BYU SCORED 50 OR MORE POINTS IN FIRST HALF

11/24/09 vs. Southern, 57

BYU SCORED 50 OR MORE POINTS IN SECOND HALF

BYU SCORED 60 OR MORE POINTS IN FIRST HALF

BYU SCORED 60 OR MORE POINTS IN SECOND HALF

WON BY 50 OR MORE POINTS (largest margin ever) 12/22/06 vs. W. Oregon (62) 102-40 W

WON BY 50 OR MORE POINTS (VS. DIV. I OPPONENT)

11/24/09 vs. Southern (56) 107-51 W **WON BY 40 OR MORE POINTS**

24/09 vs. Southern (56) 107-51 W

WON BY 30 OR MORE POINTS 11/24/09 vs. Southern (56) 107-51 W

WON BY 25 OR MORE POINTS 5/09 vs. San Francisco (26) 69-43 W

LOST BY 35-plus POINTS

2/04 vs. North Carolina (36) 86-50 L

LOST BY 30-plus POINTS

2/21/05 at Air Force (31) 39-70 L

LOST BY 25-plus POINTS

1/15/08 at UNLV (29) 70-41 L

PLAYED OVERTIME GAME 1/27/09 at Utah, 88-94 L

WON IN SINGLE OVERTIME

/26/08 at New Mexico, 70-69 W

LOST IN OVERTIME

1/27/09 at Utah, 88-94 L

PLAYED A DOUBLE OT GAME

3/5/88 vs. UTEP 80-83 L 20T

PLAYED A TRIPLE OT GAME

2/28/98 at UTEP 76-75 W 30T

WON 15 STRAIGHT GAMES

WON 10 STRAIGHT GAMES

WAN A STRAIGHT CAMES

LBSU, at Pepperdine, North Florida, Rice, Cal Poly, at Idaho State, at WSU, vs. USU, vs. Boise State

WON 8 STRAIGHT GAMES

LBSU, at Pepperdine, North Florida, Rice, Cal Poly, at Idaho State, at Weber State, vs. Utah State

LOST 3 STRAIGHT GAMES

2004-05 (three times)
last time - @ New Mexico, @ Air Force, @ Utah

LOST 4 STRAIGHT GAMES

2004-05 @ New Mexico, @ Air Force, @ Utah, UNLV

2004-05 @ UNM, @ AFA, @ Utah, UNLV, vs. UNM (at MWC)

LOST 9 STRAIGHT

LOST 10 STRAIGHT GAMES

1996-97 (21) - school record

PLAYED AN NCAA TOURNAMENT GAME

WON AN NCAA TOURNAMENT GAME

3/18/93 vs. SMU 80-71 W Then lost to Kansas 76-90 in second round

WON TWO NCAA TOURNAMENT GAMES

1980-81 Princeton 60-51, UCLA 78-55, Notre Dame 51-50 Then lost to Virginia 60-74 L

WON THREE NCAA TOURNAMENT GAMES 1980-81 Princeton 60-51, UCLA 78-55, Notre Dame 51-50 Then lost to Virginia 60-74 L

WON FOUR NOAA TOURNAMENT GAMES

PLAYED IN THE NIT 3/15/06 at Houston 67-77 L

WON AN NIT GAME

WON TWO NIT GAMES
1999-00 Bowling Green 81-54, So. Illinois 82-57
Then lost to Notre Dame in quarterfinals

3/14/02 vs. UC Irvine 78-55 W

WON THREE NIT GAMES

1965-66 NIT CHAMPIONS 1950-51 NIT CHAMPIONS

WON CONFERENCE TOURNEY

WON CONFERENCE REGULAR SEASON

WON CONFERENCE REGULAR SEASON OUTRIGHT

DEFEATED A RANKED TEAM

11/23/07 vs. Louisville (6/6), 78-76

DEFEATED A RANKED TEAM AT HOME vs. UNLV (NR/25), 90-63

DEFEATED A RANKED TEAM ON THE ROAD at Air Force (20/25), 62-58

WAS RANKED IN THE TOP-25 AP POLL

WAS RANKED IN THE TOP-25 COACHES POLL

FINISHED SEASON RANKED IN THE AP TOP-25 POLL

BYU vs. Bradley – Game #1

 TOTAL F6%
 1st Half: 622 27.3%
 2nd Half: 1228 42.9%
 Game: 36.0%
 DEADBALL

 3PE F6%
 1st Half: 39 37.5%
 2nd Half: 39 33.3%
 Game: 35.3%
 REBOUNDS

 F Throw%
 1st Half: 10-12 83.3%
 2nd Half: 8-15 53.3%
 Game: 66.7%
 2

HOME TEAM: BYU COUGARS 1-0; MWC 0-0

			tot-	tg	3-pt	5			reb	oung	1S							
##	Player		fg	fga	fg	fga	ft	fta	of	de	tot	pf	tp	а	to	blk	S	min
04	EMERY, Jackson	f	1	4	1	3	2	2	0	6	6	4	5	2	1	0	1	22
24	TAVERNARI, Jonathan	nf	5	18	3	8	0	0	0	4	4	3	13	0	4	0	1	33
54	MILES, Chris	С	1	2	0	0	0	0	1	2	3	1	2	2	0	0	0	17
01	ABOUO, Charles	g	2	7	0	1	0	0	3	2	5	2	4	0	2	1	2	18
32	FREDETTE, Jimmer	g	6	14	1	5	12	14	1	4	5	1	25	4	2	0	0	37
00	DAVIES, Brandon		1	1	0	0	1	4	3	0	3	4	3	0	2	1	0	10
02	MORGAN, JR., Lamon	nt	0	0	0	0	0	0	0	0	0	0	0	0	0	0	0	3
10	LOYD, JR., Michael		4	4	2	2	0	1	0	4	4	1	10	0	0	0	1	22
12	MAGNUSSON, Logan		0	1	0	0	0	0	1	1	2	0	0	1	0	0	0	2
15	ANDERSON, James		0	0	0	0	0	0	0	0	0	2	0	0	0	0	0	2
23	HAWS, Tyler		0	2	0	0	4	6	2	5	7	3	4	2	0	0	0	19
34	HARTSOCK, Noah		2	2	0	0	0	0	2	0	2	3	4	0	0	1	0	15
	TEAM								1	2	3							
Tota	als		22	55	7	19	19	27	14	30	44	24	70	11	11	3	5	200

 TOTAL F6%
 1st Half: 12:32 37.5%
 2nd Half: 10:23 43.5%
 Game: 40.0%
 DEADBALL

 3-Pt: F6%
 1st Half: 51:4 35.7%
 2nd Half: 25:40.0%
 Game: 36.8%
 REBOUNDS

 F Throw%
 1st Half: 35:60.0%
 2nd Half: 16:22 72.7%
 Game: 70.4%
 4

Officials: Tom O'Neill, David Hall, Kelly Self Technical fouls: BRADLEY BRAVES-None. BYU COUGARS-None. Attendance: 16276

 Score by Periods
 1st
 2nd
 Total

 BRADLEY BRAVES
 25
 35
 60

 BYU COUGARS
 32
 38
 70

Points in the paint-BRADM 18.BY 16. Points off turnovers-BRADM 12.BY 19. 2nd chance points-BRADM 11.BY 15. Fast break points-BRADM 2.BY 0. Bench points-BRADM 2.BY 21. Soore teef: time. Lead changed-1 time. Least FGBRDM 74.BY 21. Soore teef: time. Lead changed-1 time. Least FGBRDM 74.0114.BY 27.040509. Largest lead-BRADM by 2 1st-19:30, BY by 13 2nd-05:09.

BYU vs. Idaho State – Game #2 11/17/09 7:30 p.m. at Marriott Center, Provo, Utah

VIOI	TONO. Idalio otate 0-0, t	J	Dig	uky														
			tot-	fg	3-pt				reb	oun	ds							
##	Player		fg	fga	fg	fga	ft	fta	of	de	tot	pf	tp	а	to	blk	S	min
21	MONROE, Demetrius f	f	3	11	0	0	1	1	6	5	11	1	7	1	3	0	1	30
33	BUSMA, Deividas	С	3	7	0	0	5	6	0	0	0	3	11	0	1	0	0	25
01	MORGAN, Amorrow	g	3	13	1	3	6	7	0	3	3	1	13	2	4	0	2	37
02	GILCHREST, Brodericks	g	0	6	0	1	3	4	1	4	5	2	3	3	3	0	2	33
20	CARSON, Donnie	g	3	8	1	1	0	0	2	2	4	1	7	1	0	1	0	24
04	LITTLE, Rolando		4	5	0	0	1	4	0	2	2	3	9	0	0	0	0	16
05	LACEY, Mike		0	0	0	0	0	0	0	0	0	2	0	0	2	0	1	6
12	BALDWIN, Sherrod		0	0	0	0	0	0	0	1	1	1	0	0	2	0	1	9
23	KILPATRICK, Austin		1	4	1	4	0	0	0	1	1	1	3	1	1	0	0	12
25	TATUM, Chron		0	2	0	0	0	0	0	1	1	3	0	0	0	0	0	8
	TEAM								3	2	5							

HOME TEAM: BYU COUGARS 2-0 ; MWC 0-0 tot-fg 3-pt

##	Player		fg	fga	fg	fga	ft	fta	of	de	tot	pf	tp	а	to	blk	S	min
01	ABOUO, Charles	f	3	4	Õ	Ő	2	2	2	4	6	1	8	1	1	1	1	10
24	TAVERNARI, Jonatha	nf	2	12	0	6	0	0	2	4	6	2	4	2	0	0	1	21
54	MILES, Chris	С	1	4	0	0	2	2	2	2	4	1	4	0	0	1	0	15
04	EMERY, Jackson	g	6	9	5	8	2	2	3	4	7	4	19	3	2	0	3	26
32		g	7	13	2	3	6	7	2	1	3	0	22	2	3	0	3	30
00	DAVIES, Brandon		0	1	0	0	2	2	1	3	4	2	2	1	0	1	0	14
02	MORGAN, JR., Lamor	nt	1	2	0	0	0	0	0	0	0	0	2	0	0	0	0	10
10	LOYD, JR., Michael		2	6	1	4	1	2	0	2	2	0	6	2	3	0	0	17
	MAGNUSSON, Logan		1	2	0	0	0	0	0	3	3	0	2	0	0	0	0	6
13	ZYLSTRA, Brock		0	0	0	0	0	0	0	0	0	1	0	0	0	0	0	2
15	ANDERSON, James		1	1	0	0	1	2	1	1	2	0	3	0	0	0	0	4
23	HAWS, Tyler		4	7	0	3	1	1	0	5	5	4	9	6	0	2	1	24
34	HARTSOCK, Noah		2	3	0	0	2	2	2	3	5	0	6	2	0	2	1	21
	TEAM																	
	Totals		30	64	8	24	19	22	15	32	47	15	87	19	19	7	10	1200

 TOTAL F6%
 1st Half: 13:30 43.3%
 2nd Half: 17:34 50.0%
 Game: 46.9%
 DEADBAL

 3-Pt: F6%
 1st Half: 3-11 27.3%
 2nd Half: 5-13 38.5%
 Game: 33.3%
 REDOUND

 F Throw%
 1st Half: 14-15 93.3%
 2nd Half: 5-7 71.4%
 Game: 86.4%
 1

Officials: Rueben Ramos, Mike Irving, Jimmy Casas Technical fouls: Idaho State-None. BYU COUGARS-None. Attendance: 8637

 Score by Periods
 1st
 2nd
 Total

 Idaho State
 24
 29
 53

 BYU COUGARS
 43
 44
 87

Points in the paint-ISU 16,BY 36, Points off turnovers-ISU 4,BY 25. 2nd chance points-ISU 12BY 19. Fast break points-ISU 0,BY 10. Bench points-ISU 12BY 30. Sover bed-1 time. Lead changed 6 times. Last F0,BU 2nd-04.13, BY 2nd-00.16. Largest lead/SU y 3 1s-163.7 By by 35 2nd-00.16.

BYU at Hawaii - Game #3

11/20/09 7:05 p.m. at Stan Sheriff Center - Honolulu, H VISITORS: Brigham Young 3-0

		ror-	·rg	pi-ك	5			rea	oun	JS							
##	Player	fg	fga	fg	fga	ft	fta	of	de	tot	pf	tp	а	to	blk	S	min
04	EMERY, Jackson *	4	7	1	4	2	4	2	4	6	2	11	2	2	1	3	27
23	HAWS, Tyler *	4	9	0	2	4	4	0	0	0	3	12	1	1	0	1	25
24	TAVERNARI, Jonathan *	7	14	3	7	0	0	0	5	5	2	17	1	0	0	2	29
32	FREDETTE, Jimmer *	9	14	0	2	2	2	0	0	0	2	20	8	2	1	2	32
54	MILES, Chris *	0	0	0	0	0	0	0	1	1	2	0	0	0	0	0	3
00	DAVIES, Brandon	3	3	0	0	0	0	0	1	1	1	6	1	1	0	0	10
01	ABOUO, Charles	1	3	0	0	0	0	1	0	1	2	2	0	1	0	1	14
02	MORGAN, JR., Lamont		1	2	0	0	0	0	1	0	1	0	2	2	1	0	17
10	LOYD, JR., Michael	2	3	2	2	0	0	0	0	0	0	6	0	0	0	0	14
12	MAGNUSSON, Logan	0	0	0	0	0	0	0	0	0	0	0	0	0	0	0	2
13	ZYLSTRA, Brock	1	1	0	0	0	0	0	0	0	0	2	0	0	0	0	1
15	ANDERSON, James	0	1	0	0	0	0	3	1	4	2	0	0	0	0	0	10
34	HARTSOCK, Noah	2	4	0	0	1	1	3	4	7	3	5	0	2	1	1	26
	TEAM							1		1							

 TOTAL F6%
 1st Half: 18-33 54.5%
 2nd Half: 16-28 57.1%
 Game: 55.7%
 DEADBALL

 3Pr. F6%
 1st Half: 411 36.4%
 2nd Half: 26 33.3%
 Game: 35.3%
 REBOUNDS

 F Throw %
 1st Half: 1-1 100%
 2nd Half: 8-10 80.0%
 Game: 81.8%
 0,1

HOME TEAM: Hawai'i 2-2

				000	19	OP				100	ourn	10								
ı	##	Player		fg	fga	fg	fga	ft	fta	of	de	tot	pf	tp	а	to	blk	S	min	
ı	01	Balocka, Petras	*	5	8	Õ	Ő	2	2	4	6	10	3	12	4	2	0	0	26	
ı	02	Thompson, Hiram	*	3	6	2	3	7	7	1	5	6	1	15	5	6	0	0	34	
ı	05	Williams, Dwain	*	0	5	0	3	0	0	1	2	3	2	0	1	1	0	0	26	
ı	21	Campbell, Paul	*	1	7	0	0	3	5	4	0	4	1	5	0	0	1	1	20	
ı	23	Flemings, Roderick	*	5	12	0	0	2	4	1	0	1	4	12	1	5	1	0	34	
ı		Enos, Rykin		0	1	0	1	0	0	0	0	0	0	0	0	0	0	1	1	
ı	15	Albrechtson, Beau		0	0	0	0	0	0	0	0	0	0	0	0	0	0	0	1	
ı	20	Lay, Jeremy		1	4	1	3	5	7	1	2	3	3	8	1	1	0	1	23	
ı	22	Lutu, Leroy		0	1	0	0	0	0	0	0	0	0	0	1	0	0	0	3	
ı	24	Mayen, Adhar		5	7	1	2	0	0	0	3	3	3	11	2	2	0	1	23	
ı	25	Xiang, Ji		1	2	0	0	0	2	2	0	2	0	2	0	0	0	0	1	
ı	32	Adams, Brandon		0	0	0	0	0	0	0	0	0	0	0	0	2	0	0	8	
ı		TEAM								5		5				1				
		T-s-I-		0.4	E0		40	40	07	40	40	07	47	O.E.	45	0.0	0	4	000	

 TOTAL F6%
 1st Half: 12:24 50.0%
 2nd Half: 9:29 31.0%
 Genre: 39.6%
 DEADRALL 3Pt. F6%

 3-Pt. F6%
 1st Half: 59 53.6%
 2nd Half: 26 33.3%
 Genre: 33.3%
 REBOUNDS

 F Throw %
 1st Half: 59 55.6%
 2nd Half: 14:18 77.8%
 Genre: 70.4%
 4

Officials: David Hall, Larry Spaulding, Chris Rastatter Technical fouls: Brigham Young-None. Hawai `i-None Attendance: 5891

Points in the paint-BY 40,UH 28. Points off turnovers-BY 32,UH 8. 2nd chance points-BY 13,UH 10. Fast break points-BY 2,UH 0. Bench points-BY 23,UH 21. Score tied2 times. Lead changed-3 times Last FGBY 2-040042, UH 2-040023. Largest lead-BY by 22 2nd-05.32, UH by 2 1st-19.47.

BYU vs. Southern - Game #4

11/24/09 7:05 p.m. at Marriott Center, Provo, Utah VISITORS: Southern 0-4

##	Player		fg	fga	fg	fga	ft	fta	of	de	tot	pf	tp	а	to	blk	S	min	
30	INGRAM, Julius	f	2	3	0	0	0	0	2	1	3	1	4	0	1	0	0	16	
31	WILLIAMS, Jazz	f	6	17	2	7	0	1	1	4	5	2	14	0	3	1	2	32	
50	DOGGETT, Quinton	f	1	6	0	0	3	4	0	3	3	3	5	0	0	2	1	24	
54	JONES,Earnest	f	5	10	1	1	4	6	3	4	7	4	15	0	1	0	0	29	
05	WALLS, Nick	g	1	4	0	0	0	2	1	1	2	0	2	7	6	0	0	26	
02	WHITE,Brandon		0	1	0	0	0	0	1	0	1	1	0	0	0	0	1	5	
10	NIXON,Jr.,Norm		0	2	0	1	0	0	0	0	0	0	0	0	2	0	0	1	
23	WOLLMAN,McCall		1	2	0	0	0	0	1	0	1	0	2	0	1	0	1	14	
32	GRACE, Jameel		1	2	0	0	0	0	0	0	0	0	2	1	4	0	1	14	
33	SANFORD,Blake		0	0	0	0	0	0	0	1	1	0	0	0	0	0	0	3	
35	DIXON,Horace		1	4	0	0	0	0	0	1	1	2	2	0	3	1	0	21	
44	LEE Dalaha		0	4	4	9		0	0	4	4	0	=		4	4	0	0	

 TOTAL FG%
 1st Half: 10:26:38.5%
 2nd Half: 10:31:32.3%
 Game: 35.1%
 DEADBALL OF BEAUTY

 3-PL FG%
 1st Half: 24:50.0%
 2nd Half: 24:50.5%
 Game: 33.3%
 REBOUNDS

 F Throw%
 1st Half: 02:0.0%
 2nd Half: 7-11:63.9%
 Game: 53.9%
 30.0%

HOME TEAM: BYU Cougars 4-0

			tor	тg	J-pi	5			rec	oun	OS								
##	Player		fg	fga	fg	fga	ft	fta	of	de	tot	pf	tр	а	to	blk	S	min	
24	TAVERNARI, Jonatha	nf	6	12	2	7	0	0	2	2	4	0	14	1	0	1	2	15	
54	MILES, Chris	С	6	8	0	0	2	2	2	3	5	0	14	1	1	0	0	17	
04	EMERY, Jackson	g	5	10	4	6	2	2	0	3	3	2	16	2	1	0	5	23	
23	HAWS, Tyler	g	2	7	0	1	1	1	1	3	4	0	5	0	0	0	1	23	
32	FREDETTE, Jimmer	g	5	11	2	2	0	0	2	1	3	1	12	10	0	0	4	18	
00	DAVIES, Brandon		4	7	0	0	0	0	2	6	8	3	8	0	2	1	1	18	
01	ABOUO, Charles		3	5	2	2	3	4	1	2	3	0	11	3	1	1	1	17	
02	MORGAN, JR., Lamor	nt	2	3	0	0	0	0	0	2	2	0	4	7	2	0	1	22	
10	LOYD, JR., Michael		2	2	2	2	0	0	0	1	1	1	6	2	1	0	0	11	
12	MAGNUSSON, Logan		1	2	1	2	0	0	2	3	5	0	3	1	1	0	0	11	
13	ZYLSTRA, Brock		1	3	0	1	0	0	0	1	1	0	2	0	0	0	0	5	
15	ANDERSON, James		2	3	0	0	0	0	1	0	1	2	4	0	1	0	2	6	
34	HARTSOCK, Noah		3	5	0	0	2	2	2	3	5	1	8	0	1	0	0	14	
	TEAM								3		3								
	Totals		42	78	13	23	10	11	18	30	48	10	107	7 27	11	3	17	200	

 TOTAL FG%
 1st Half: 2241 53.7%
 2nd Half: 2037 54.1%
 Game: 53.8%
 DEADBALL

 3-Pt. FG%
 1st Half: 7-12 58.3%
 2nd Half: 6-11 54.5%
 Game: 56.5%
 REBOUNDS

 F Throw %
 1st Half: 6-6 100%
 2nd Half: 4-5 80.0%
 Game: 90.9%
 1

Officials: Bill Gracey, Rick Batsell, Frank Harvey, III
Technical fouls: Southern-None. BYU Cougars-None.
Attendance: 9596
Score by Periods 1st 2nd Total
Southern 22 29 51

Southern ezez est to 1
BYU Cougers 75 00 107
Points in the paint-SU 22, BY 48, Points off turnovers-SU 7, BY 40, 2nd chance point-SU 10, BY 25, Fast break point-SU 2, BY 12.
Bench point-SU 11, BY 46, Score tied-1 time. Lead changed-4 times.

Last FG-SU 2nd-00:29, BY 2nd-00:12. Largest lead-SU by 2 1st-17:57, BY by 56 2nd-00:12.

BYU vs. Weber State – Game #5

11/27/09 7:32 pm at Marriott Center, Provo, Utah VISITORS: Weber State 1-4

			tot	-fg	3-pt				reb	oun	ds							
##	Player		fg	fga	fg	fga	ft	fta	of	de	tot	pf	tp	а	to	blk	S	min
01	LILLARD, Damian	*	8	16	4	8	3	3	1	3	4	4	23	3	4	0	3	31
03	BULLINGER, Kyle	*	3	10	1	4	2	2	2	7	9	1	9	1	1	0	1	35
12	HANSEN, Nick	*	0	3	0	3	0	0	0	2	2	2	0	0	1	0	1	19
15	HUGHEY, Lindsey	*	6	9	4	5	0	0	0	2	2	2	16	1	5	0	1	32
45	PANOS, Steve	*	0	5	0	0	2	2	0	1	1	4	2	0	0	0	0	9
21	NOBLE, Josh		0	0	0	0	0	0	0	0	0	0	0	0	0	0	0	1
23	SESSION, Franklin		2	6	0	1	3	6	3	1	4	4	7	4	4	0	2	31
33	WASHINGTON, Matt		2	2	0	0	2	2	2	2	4	2	6	0	2	1	0	10
55	MORRIS,Trevor		3	9	0	0	1	4	4	3	7	3	7	1	1	2	0	32
	TEAM								4		4							
	Totals		24	60	9	21	13	19	16	21	37	22	70	10	18	3	8	200

 TOTAL F6%
 1st Half: 1331 41.9%
 2nd Half: 11.29 37.9%
 Garne: 40.0%
 DEADBALL

 3-Pt. F6%
 1st Half: 29 22.2%
 2nd Half: 7-12 58.3%
 Garne: 42.9%
 FEBDUNDS

 F Throw %
 1st Half: 6-8 75.0%
 2nd Half: 7-11 63.6%
 Garne: 68.4%
 3

HOME TEAM: BYU COUGARS 5-0

			tot	-rg	3-pt				rec	oun	IS							
##	Player		fg	fga	fg	fga	ft	fta	of	de	tot	pf	tp	а	to	blk	S	min
24	TAVERNARI, Jonatha	nf	5	10	1	2	3	4	0	7	7	4	14	1	1	0	2	32
54	MILES, Chris	С	2	3	0	0	1	2	1	2	3	2	5	0	1	0	0	14
04	EMERY, Jackson	g	5	8	4	6	1	2	0	3	3	4	15	1	1	0	2	22
23	HAWS, Tyler	g	1	5	0	0	3	4	2	1	3	0	5	1	2	0	2	23
32	FREDETTE, Jimmer	g	5	13	3	5	10	10	0	2	2	1	23	7	2	1	1	32
00	DAVIES, Brandon	-	3	3	0	0	4	4	2	2	4	1	10	0	0	0	1	11
01	ABOUO, Charles		0	4	0	2	5	6	2	1	3	1	5	1	0	1	1	13
02	MORGAN, JR., Lamor	nt	0	0	0	0	0	0	0	0	0	2	0	0	1	0	0	11
10	LOYD, JR., Michael		2	2	0	0	1	1	0	0	0	1	5	1	3	0	1	19
12	MAGNUSSON, Logan		0	0	0	0	0	0	0	0	0	0	0	0	0	0	0	1
13	ZYLSTRA, Brock		0	0	0	0	0	0	0	0	0	0	0	0	0	0	0	1
15	ANDERSON, James		0	0	0	0	0	0	0	1	1	0	0	0	0	0	0	2
34	HARTSOCK, Noah		2	3	1	1	0	0	0	3	3	0	5	0	0	1	1	19
	TEAM								1	1	2							
	Totals		25	51	9	16	28	33	8	23	31	16	87	12	11	3	11	201

 TOTAL FG%
 1 st. Half. 11-29 37.9%
 2nd Half. 14-22 63.6%
 Game: 49.0%
 DEADBALL

 3-Pt. FG%
 1 st. Half. 2-6 33.3%
 2nd Half. 7-10 70.0%
 Game: 56.3%
 FEBOUNDS

 F Throw%
 1 st. Half. 14-18 77.8%
 2nd Half. 14-15 93.3%
 Game: 84.8%
 2

Officials: Chris Rastatter, Kevin Cutler, Jim Casas Technical fouls: Weber State-None. BYU COUGARS-None. Attendance: 11892

 Score by Periods
 1st
 2nd
 Total

 Weber State
 34
 36
 70

 BYU COUGARS
 38
 49
 87

Points in the paint-WSU JEBY 24. Points off turnovers-WSU 18,BY 16. 2nd chance points-WSU J.BY 14. Fast break points-WSU 8,BY 8. Bench points-WSU 20,BY 25. Score bar6 5 innes. Lead changed-4 times. Last F2-WSU 2nd-01-56. BY 2nd-02-18. Largest lead-WSU by 3 2nd-61-18, BY by 18 2nd-02-18.

BYU vs. Utah State - Game #6

Brigham Young vs Utah State 12-02-09 7:05 p.m. at Logan, Utah (Dee Glen Smith Spectrum)

VISITORS: BYU Cougars 5-1

ı	VIOI	TUMO. DTU GUUYAIS 3-																	
l				tot	-fg	3-pt				reb	ooun	ds							
l	##	Player		fg	fga	fg	fga	ft	fta	of	de	tot	pf	tp	а	to	blk	S	mir
l	24	TAVERNARI, Jonathan	nf	1	11	1	5	1	2	1	7	8	0	4	1	1	0	1	26
l	54	MILES, Chris	С	5	9	0	0	1	1	1	4	5	4	11	1	0	1	0	22
l	04	EMERY, Jackson	g	2	6	2	6	2	2	0	0	0	4	8	0	0	0	1	26
l	23	HAWS, Tyler	g	4	7	0	1	0	1	2	1	3	2	8	0	1	0	1	26
l	32	FREDETTE, Jimmer	g	5	15	3	6	6	6	2	5	7	1	19	2	3	0	1	35
l	00	DAVIES, Brandon		0	1	0	0	0	0	0	0	0	1	0	0	1	0	0	7
l	01	ABOUO, Charles		1	1	0	0	3	5	0	2	2	4	5	0	3	0	0	15
l	02	MORGAN, JR., Lamon	t	1	1	0	0	0	0	0	1	1	0	2	3	0	0	0	Е
l	10	LOYD, JR., Michael		0	0	0	0	0	0	0	0	0	2	0	0	0	0	0	11
l	12			0	0	0	0	0	0	0	1	1	0	0	0	0	0	0	- 1
l	13	ZYLSTRA, Brock		0	0	0	0	0	0	0	0	0	0	0	0	0	0	0	- 1
l	15	ANDERSON, James		0	0	0	0	0	0	0	0	0	1	0	0	0	0	0	2
l	34	HARTSOCK, Noah		2	3	0	0	0	0	0	4	4	2	4	1	0	2	0	22
l		TEAM								1		1							
l		Totals		21	54	6	18	13	17	7	25	32	21	61	8	9	3	4	200

 TOTAL F6%
 1st Half: 13:28 46.4%
 2nd Half: 926 30.9%
 Game: 38.9%
 DEADBALL

 3-Pt. F6%
 1st Half: 5:10 50.0%
 2nd Half: 9:12 75.0%
 Game: 38.3%
 REBOUNDS

 F Throw%
 1st Half: 45 80.0%
 2nd Half: 9:12 75.0%
 Game: 76.5%
 2

HOME TEAM: Utah State 4-2

##	Player		fg	fga	fg	fga	ft	fta	of	de	tot	pf	tp	а	to	blk	S	m
05	Williams, Pooh	f	1	5	Ő	2	2	2	1	1	2	4	4	5	1	1	0	3
42	Wesley, Tai	f	5	9	0	0	3	3	1	8	9	2	13	1	1	1	0	2
35	Bendall, Nate	С	5	10	0	0	4	4	5	5	10	5	14	0	3	1	1	2
21	Quayle, Jared	g	5	11	1	2	11	13	1	4	5	4	22	4	2	0	1	3
24	Newbold, Tyler	q	1	3	1	3	2	3	0	3	3	2	5	4	0	1	1	3
12	Green, Brian		0	3	0	2	0	0	0	0	0	0	0	0	0	0	0	
13	Medlin, Preston		3	5	2	4	0	0	0	3	3	0	8	0	1	0	0	
22	Jardine, Brady		0	1	0	0	0	0	0	1	1	0	0	0	0	0	2	
25	Myaer, Jaxon		0	0	0	0	0	0	0	0	0	0	0	0	1	0	0	
44	Formisano, Matt		2	5	0	0	1	3	1	3	4	2	5	1	0	0	0	1
	TEAM																	
	Totals		22	52	4	13	23	28	9	28	37	19	71	15	9	4	5	20

TOTAL F9% 1st. Half: 12-31 38.7% 2nd Half: 10-21 47.6% Game: 42.3% DEADBALL 3-Px. F5% 1st. Half: 15-20.0% 2nd Half: 38 37.5% Game: 30.8% REBOUNDS F Throw % 1st. Half: 7-9 77.9% 2nd Half: 16-19 84.2% Game: 82.1% 1

Officials: Verne Harris, Chris Rastatter, Michael Inving Technical fouls: Brigham Young-None. Utah State-None. Attendance: 10270
Sorre by Periods 1st 2nd Total BYU COUGARS 35 26 61

Solve by Persous 1ss. 210 total
PM CDUGARS 35 26 61
Usah State 32 39 71
Points in the paint-BY SLUSU Se Points off turnovers-BY SLUSU 4.
2nd chance points-BY SLUSU 13. Fast break points-BY OLUSU 0.
Bench point-BY 11.USU 13. Sore bed 3 times. Lead changed-5 times.
Last F69Y 2nd/0.004, USU 2nd-0.639.
Last F69Y 2nd/0.004, USU 2nd-0.639.
Lancest lead FV by 81 sc/0.645, USU by 15 2nd-0.055.

## Player fg fga fg fga 22 BLACKWELL, Perris f 3 11 0 0	rebounds
32 CALCIAFIC, Angelo f 2 2 3 12 BRUHA Tomas c 1 4 0 12 BRUHA Tomas c 1 4 0 13 GREEN, Reshad g 0 2 13 GREEN, Reshad g 0 2 14 GREEN, Reshad c 1 4 0 2 15 HYANT, Dortae c 3 0 1 15 DIARIAK, Moustaphe c 7 0 0 15 TOULLIKOVIC, Nikole c 3 0 2 TEAM c 3 0 2	to the off de tot of up a to bks and to be and to bks and to be and to bks and to be and
3-Pt. FG% 1st Half: 2-5 40.0% 2nd He F Throw % 1st Half: 2-5 40.0% 2nd He	: 6-23 26.1% Game: 34.8% DEADBALI : 0-6 0.0% Game: 18.2% REBOUND : 7-14 50.0% Game: 47.4% 6
54 MILES Chris c 2 4 0 0 0 MERFY, Jackson g 5 7 3 5 28 HANNS Tyler g 5 8 0 3 28 HANNS Tyler g 4 8 1 2 2 0 0 DAVES, Brendon 1 2 0 0 0 0 DAVES, Brendon 1 2 0 0 0 1 ABCDUC, Charles 1 4 0 1 10 LUYO, JR. Michael 0 0 0 0 1 10 LUYO, JR. Michael 0 0 0 0 1 3 ZYLSTRA, Brook 0 0 0 0 1 3 ZYLSTRA, Brook 0 0 0 0 0 13 ZYLSTRA, Brook 0 0 0 0 0 15 ANDERSON, James 0 2 0 0	rebounds : fits of de tot ft p a to blk s min do do do do do do do d
TOTAL FG% 1st Half: 14-26 53.8% 2nd H 3-Pt. FG% 1st Half: 4-11 36.4% 2nd H	olf. 11-23 47.8% Game: 51.0% DEADBALI olf. 3-6 50.0% Game: 41.2% REBOUND olf. 9-9 100% Game: 100% O

1st 2nd Total 24 19 43 35 34 69 Score by Periods San Francisco BYU COUGARS

Tavernari (#24) sets BYU record for most 3-pointers in career (214).

Points in the paint-USF 22.BY 33. Points off turnovers-USF 7,BY 20. 2nd chance points-USF 5,BY 9. Fast break points-USF 2,BY 21. Bench points-USF 137-23. Score tied-1 time. Lead changed-2 times. Last FG-USF 2nd-0007, BY 2

BYU vs. Arizona State – Game #8

12/08/09 8:02 pm at Marriott Center, Provo, Utah

VISI	TOHS: Arizona State 6	-3																
			tot	-fg	3-pt	t			reb	oun	ds							
##	Player		fg	fga	fg	fga	ft	fta	of	de	tot	pf	tp	а	to	blk	S	min
30	Kuksiks, Rihards	f	4	10	4	8	1	2	0	3	3	4	13	1	0	1	0	29
02	Boateng, Eric	С	2	6	0	0	2	2	0	4	4	1	6	0	5	0	1	24
03	Abbott, Ty	g	2	7	0	3	0	0	1	3	4	5	4	1	0	1	0	26
10	McMillan, Jamelle	g	2	3	0	1	0	0	0	6	6	4	4	2	0	1	0	33
12	Glasser, Derek	g	6	11	3	5	7	8	0	1	1	0	22	5	3	0	1	36
11	Thompson, Brandon	-	0	0	0	0	0	0	0	0	0	0	0	0	0	0	0	1
22	Rudd, Victor		0	2	0	2	0	0	0	1	1	2	0	0	0	0	0	3
24	Lockett, Trent		2	3	0	0	3	4	0	2	2	2	7	1	2	0	0	22
32	Rohde, Taylor		2	3	0	0	4	5	1	1	2	0	8	0	0	0	0	14
40	Walker, Demetrius		1	2	1	1	1	2	0	2	2	0	4	0	0	0	0	4
44	Shipp, Jerren		0	0	0	0	0	0	0	1	1	1	0	0	2	0	0	8
	TEAM									1	1							
	Totals		21	47	8	20	18	23	2	25	27	19	68	10	112	3	2	200
			40	007	_				40		_			707		-		

TOTAL FG%	1st Half: 8-20 40.0%	2nd Half: 13-27 48.1%	Game: 44.7%	DEADBALL
3-Pt. FG%	1st Half: 0-5 0.0%	2nd Half: 8-15 53.3%	Game: 40.0%	REBOUNDS
F Throw %	1st Half: 7-8 87.5%	2nd Half: 11-15 73.3%	Game: 78.3%	3

HO	vie team: Byu coug <i>i</i>	RS	7-1															
			tot	-fg	3-pt				reb	ound	ds							
##	Player		fg	fga	fg	fga	ft	fta	of	de	tot	pf	tp	а	to	blk	S	min
34	HARTSOCK, Noah	f	6	9	0	0	1	1	1	3	4	1	13	0	0	0	1	25
54	MILES, Chris	С	2	2	0	0	2	3	1	1	2	4	6	0	1	0	1	12
04	EMERY, Jackson	g	5	9	5	9	2	3	0	5	5	3	17	2	1	0	1	26
23	HAWS, Tyler	g	5	10	1	3	6	6	5	6	11	1	17	3	2	0	0	37
32	FREDETTE, Jimmer	g	1	13	0	5	8	8	0	4	4	0	10	6	0	0	1	38
00	DAVIES, Brandon		1	1	0	0	0	0	1	2	3	3	2	1	1	0	0	17
01	ABOUO, Charles		2	2	1	1	0	0	0	0	0	3	5	0	0	0	0	10
02	MORGAN, JR., Lamor	nt	0	0	0	0	0	0	0	0	0	0	0	1	0	0	0	6
10	LOYD, JR., Michael		1	3	0	2	0	0	0	0	0	1	2	2	0	0	1	4
24	TAVERNARI, Jonatha	n	2	8	1	3	4	4	0	5	5	2	9	4	1	1	1	25
	TEAM								1		1							
	Totals		25	57	8	23	23	25	9	26	35	18	81	19	6	1	6	200

3-Pt. FG% 1st Half: 5-11 45.5% 2	2nd Half: 3-12 25.0%	Game: 43.9% Game: 34.8% Game: 92.0%	DEADBALL REBOUNDS 0
----------------------------------	----------------------	---	---------------------------

Officials: David Hall, Scott Thornley, Randal McCall Technical fouls: Arizona State-None. BYU COUGARS-None. Attendance: 11587

1st 2nd Total 23 45 68 39 42 81 Score by Periods

Points in the paint-ASU 26,BY 24. Points off turnovers-ASU 4,BY 8. 2nd chance points-ASU 2,BY 16. Fast break points-ASU 8,BY 6. Bench points-ASU 19,BY 18. Score tied 4 times. Lead changed-1 time. Last FG-ASU 2nd-01:07, BY 2nd-02:39. Largest lead-ASU by 3 1st-16:19, BY by 20 2nd-16:55...

| BYU vs. Fresno State – Game #9

12/12/09 7 pm at Save VISITORS: BYU 8-1	Mart Center, Fr	esno, California		
## Player 34 HARTSOCK, Noah 34 MILES, Chris 04 EMERY, Jackson 23 HAWS, Tyler 25 FRDETTE, Jimmer 00 DAVES, Brendon 01 ABOUQ, Charles 02 MORGAN, JR., Lemon 10 LDYD, JR, Michael 15 ANDERSON, Jemes 45 TAVERNARI, Joneths 45 TAVERNARI, Joneths	c 0 2 0 g 1 8 0 g 7 11 3 g 8 16 4 0 0 0 1 0 1 1 2 1 2 4 0 0 0 0	fga ft fta of 1 0 1 3 1 0 0 0 3 5 5 2 2 0 1 5 0 0 1 1 8 4 5 2 0 1 4 1 0 0 0 0 0 1 0 0 0 0	10 11 2 9 0 1	
TEAM Totals	27 60 10		1 3 25 35 20 72 17	18 4 10 200
	-1 100%	2nd Half: 13-28 46. 2nd Half: 4-12 33.3 2nd Half: 7-13 53.8	% Game: 37.0%	
	tot-fg		rebounds	
32 Sperling, Brandon O1 Ladd, Mike O3 Kelly, Taylor 11 Brown, Jerry 42 Webster, Brandon TEAM	f 6 13 2 c 8 16 0 g 0 4 0 g 1 3 0 0 0 0 0 0 0 0 0 0	3 5 5 3 4 5 5 3 4 5 5 5 5 3 4 5 5 5 5 5	4 7 5 14 5 1 6 7 2 16 3 1 6 8 2 21 0 3 1 3 4 3 0 3 1 3 4 1 4 4 1 0 1 0 8 0 0 0 0 0 0 0 0 1 1 1 2 4 0 0 0 0 0 0 0 0 0	3 1 1 35 2 0 3 36 2 0 3 26 1 0 0 21 0 0 0 3 1 0 0 8 0 0 0 4
Totals	24 56 4	15 15 20 9	25 34 15 67 15 3	21 2 14 200
TOTAL FG% 1st Half: 1: 3-Pt. FG% 1st Half: 1: F Throw % 1st Half: 8	0-26 38.5% -7 14.3% I-12 66.7%	2nd Half: 14-30 46. 2nd Half: 3-8 37.5% 2nd Half: 7-8 87.5%	Game: 26.7%	DEADBALL REBOUNDS 3,1

Officials: Larry Spaulding, Bobby McRoy, Jimmy Casas Technical fouls: BYU-None. Fresno State-None.

1st 2nd Total 35 37 72 29 38 67 Score by Periods BYU Fresno State

Attendance: 4144

Points in the paint-BY 22.FS 38. Points off turnovers-BY 22.FS 22. 2nd chance points BY 14,F9 9. Fast break points BY 19,F9 6. Bench points BY 19,F9 12. Score tied 2 times. Lead changed 6 times. Last FGBY 2nd/129, F3 2nd/0005. Largest lead-BY by 17 2nd-09:10, F5 by 5 1st-10:20.

BYU vs. Wagner – Game #10

 TOTAL FG%
 1st Half: 9:34 26.5%
 2nd Half: 13:36 36.1%
 Game: 31.4%

 3Pc FG%
 1st Half: 2:15 13.3%
 2nd Half: 3:9 33.3%
 Game: 20.8%

 F Throw%
 1st Half: 3:4 75.0%
 2nd Half: 9:16 56.3%
 Game: 60.0%

22 70 5 24 12 20 19 26 45 22 61 10 14 3 7 200

HOME TEAM: BYU COUGARS 9-1, 0-0 MWC totfg 3-pt

##	Player		fg	fga	fg	fga	ft	fta	of	de	tot	pf	tp	а	to	blk	S	min
23	HAWS, Tyler	f	6	12	1	3	3	3	1	4	5	2	16	1	1	0	0	22
34	HARTSOCK, Noah	f	5	8	0	0	2	3	3	5	8	4	12	4	0	3	1	24
54	MILES, Chris	С	3	6	0	0	0	2	0	2	2	0	6	0	0	1	0	13
04	EMERY, Jackson	g	1	4	0	3	0	0	0	3	3	3	2	5	2	2	0	16
32	FREDETTE, Jimmer	g	2	5	0	1	5	6	0	1	1	0	9	2	3	0	2	28
00	DAVIES, Brandon	-	0	3	0	0	0	2	1	2	3	1	0	1	2	1	0	15
01	ABOUO, Charles		1	4	0	1	0	2	3	2	5	3	2	3	3	0	1	19
02	MORGAN, JR., Lamor	nt	1	1	1	1	2	2	0	2	2	0	5	2	2	0	1	18
10	LOYD, JR., Michael		0	1	0	0	4	6	0	2	2	0	4	4	0	0	2	12
12	MAGNUSSON, Logan		0	0	0	0	0	0	0	0	0	0	0	0	0	0	0	4
13	ZYLSTRA, Brock		0	1	0	1	0	0	0	0	0	1	0	0	0	1	0	4
15	ANDERSON, James		2	2	0	0	3	4	1	4	5	2	7	0	0	0	0	6
45	TAVERNARI, Jonatha	n	7	12	0	2	0	0	0	4	4	1	14	0	0	0	1	19
	TEAM								2	3	5							
	Totals		28	59	2	12	19	30	11	34	45	17	77	22	13	8	8	200

 TOTAL FG%
 1st Half: 15:28 53:6%
 2nd Half: 13:31 41.9%
 Game: 47.5%

 3-Pt. FG%
 1st Half: 26:33.3%
 2nd Half: 06:0.0%
 Game: 16.7%

 F Throw%
 1st Half: 9:10:90.0%
 2nd Half: 10:20:50.0%
 Game: 63.3%
 ΠΕΔΠΒΔΙΙ

Officials: Verne Harris, Mark Whitehead, Kelly Self Technical fouls: Wagner-None. BYU COUGARS-None. Attendance: 8031

Score by Periods Wagner BYU COUGARS 1st 2nd Total 23 38 61 41 36 77

Points in the paint-WAGNER 28,BY 36. Points off turnovers-WAGNER 12,BY 11. 2nd chance points-WAGNER 18,BY 12. Fast break points-WAGNER 2,BY 12. Bench points-WAGNER 34,BY 32. Score tied-0 times. Lead changed 0 times. Last FG-WAGNER 2nd-01:44, BY 2nd-00:19. Largest lead-WAGNER None, BY by 22 2nd-11:25.

BYU vs.	Team	Record	RPI	Last 5 games					Next game
210 10.	BYU	9-1	85	L. Utah State . 71-61	W. San Francisco, 69-43	W. Arizona State. 81-68	W. Fresno State, 72-67	W. Waaner. 77-61	Eastern Wash. 12/19
W, 70-60	Bradley	5-4	110	L, @ Oklahoma St, 68-57	W, Illinois, 72-68	W, Northern Illinois, 63-49	L, Western Carolina, 75-67	L, Loyola (IL), 68-65	Iowa State, 12/20
W. 87-53	Idaho State	2-8	227	W, UMKC, 68-65	L, Notre Dame, 80-70	L, Utah, 68-56	L, Boise State, 79-67	L, USC, 59-53	Sacramento State 12/19
W. 83-65	Hawaii	5-4	255	L, New Mexico, 83-71	L, UC Irvine, 80-70	W, Lamar, 96-78	W, Chaminade, 70-61	W, Chicago State, 83-58	Charleston, 12/23
W, 107-51	Southern	1-9	295	L, Presbyterian, 71-69	L, Stephen F. Austin, 79-52	L, Central Arkansas, 79-63	W, New Orleans, 78-73	L, SE Louisiana, 94-48	Chicago State, 12/30
W, 71-60	Weber State	5-5	176	W, Utah, 83-76	W, Sacramento State, 80-65	W, Montana Tech, 73-70	W, Southern Utah, 84-66	L, #23 UNLV, 72-63	CS Fullerton, 12/21
L. 61-71	Utah State	6-3	169	W, Southern Utah, 89-49	W, BYU, 71-61	L, St. Mary's, 68-63	W, Utah Valley, 87-56	W, CS Bakersfield, 68-51	Long Beach State, 12/18
W. 69-43	San Francisco	3-7	251	L, @ Colorado St, 91-75	L, Colorado, 78-54	L, BYU, 69-43	W, San Jose State, 76-71	L, Loyola (IL), 66-63	South Florida 12/19
W, 81-68	Arizona State	7-3	139	W, LSU, 71-52	W, Arkansas-Pine Bluff, 74-57	L, Baylor, 64-61	L, BYU, 81-68	W, Delaware St, 76-34	San Diego State 12/19
W. 72-67	Fresno State	5-5	196	L, Pacific, 70-58	W, San Diego, 69-37	W, Pepperdine, 80-72	L, BYU, 72-67	W, UC Davis, 68-57	North Dakota St, 12/19
W. 77-61	Wagner	1-8	329	L, St. Francis (PA), 69-42	L, Robert Morris, 73-70	L, Columbia, 102-91	W, St. Peter's, 59-58	L, BYU, 77-61	Nevada, 12/19
12/19	Eastern Washington	3-5	239	L, @ Idaho, 76-54	W, Walla Walla, 89-61	L, Portland State, 98-75	W, Seattle 100-97	L, Nevada, 73-70	BYU, 12/19
12/22	Nevada	4-4	86	L, #11 UNC, 80-73	L, Pacific, 61-58	W, Fresno Pacific, 89-67	W, South Dakota State, 92-72	W, Eastern Wash, 73-70	Wagner, 12/19
12/23	Tulsa or Nebraska	8-1, 7-2	33, 152						
12/28	Arizona	4-5	90	L, #24 Vanderbilt, 84-72	L, #21 UNLV, 74-72	L, Oklahoma, 79-62	W, Louisiana Tech, 83-67	L, San Diego State, 63-46	Lipscomb, 12/21
1/2	Eastern New Mexico	5-4	NA	W, Texas of the Perm Basin, 52-41	L, Southeastern OK State, 67-63	L, East Central, 109-98	L, Cameron, 54-55	W, SW Oklahoma State, 82-71	TX A&M Commerce 12/19
1/6, 2/6	#23 UNLV	9-1	27	W, Arizona, 74-72	W, Santa Clara, 66-63	L, Kansas State, 95-80	W, Southern Utah, 77-59	W, Weber State, 72-63	S. Carolina-Upstate 12/19
1/9	UTEP	5-2	242	W, Arkansas State, 82-56	W, North Carolina A&T, 81-66	W, New Mexico State, 79-58	L, New Mexico State, 87-80	L, #20/#25 Mississippi, 91-81	Alcorn State, 12/19
1/13, 2/13	Air Force	5-3	226	W, Charleston Southern, 68-58	W, North Carolina Central, 61-49	L, Missouri State, 58-48	W, Prairie View A&M, 75-41	L, Washington State, 75-68	Northern Arizona 12/19
1/16, 2/17	Colorado State	7-3	108	W, San Francisco, 91-75	L, Northern Colorado, 70-63	W, Denver, 64-59	W, Colorado, 77-62	W, Montana, 62-61	Northern Arizona, 12/20
1/20, 2/20	Wyoming	5-5	277	L, Hampton, 78-67	W, Pepperdine, 86-82	W, Loyola Marymount, 76-70	W, Northern Colorado, 76-70	L, #8 Tennessee, 77-58	South Dakota, 12/20
1/23, 2/24	San Diego State	7-2	26	W, Northern Arizona, 89-48	W, San Diego, 69-62	W, UC Santa Barbara, 69-61	W, Cal State Fullerton, 82-68	W, Arizona, 63-46	Arizona State, 12/19
1/27, 2/27	#19 New Mexico	10-0	16	W, #25 California, 86-78	W, New Mexico State, 75-58	W, San Diego, 82-78	W, #18 Texas A&M, 84-81	W, Northern Arizona, 96-57	Creighton, 12/19
1/30, 3/3	Utah	5-5	202	L, OK State, 77-55	L, Weber State, 83-76	W, Idaho State, 68-56	W, Michigan, 68-52	L, Oklahoma, 78-73	Illinois State, 12/19
2/2, 3/6	TCU	5-5	145	W, Texas State, 108-99	L, Louisiana Tech, 68-63	W, Southern Methodist, 60-53	L, Texas Tech, 80-70	L, Wichita State, 80-68	Houston, 12/23

2009-10 SEASON STATISTICS BYU Cougars Combined Team Statistics (as of Dec 17, 2009) All games

RECORD:	OVERALL	HOME	AWAY	NEUTRAL
ALL GAMES	9-1	6-0	2-1	1-0
CONFERENCE	0-0	0-0	0-0	0-0
NON-CONFERENCE	9-1	6-0	2-1	1-0

					Total		3-Poi	nt	F-Thro	W		Rebou	nds									
##	Player	gp-gs	min	avg	fg-fga	fg%	3fg-fga	3fg%	ft-fta	ft%	off	def	tot	avg	pf	dq	а	to	blk	stl	pts	avg
32	FREDETTE, Jimmer	10-10	313	31.3	52-122	.426	16-39	.410	57-62	.919	9	22	31	3.1	9	0	54	27	2	18	177	17.7
04	EMERY, Jackson	10-10	232	23.2	35-72	.486	25-55	.455	16-20	.800	5	32	37	3.7	31	0	19	13	3	24	111	11.1
45	TAVERNARI, Jonathan	10-6	248	24.8	43-117	.368	15-51	.294	8-10	.800	5	44	49	4.9	19	0	11	10	2	13	109	10.9
23	HAWS, Tyler	10-8	261	26.1	38-78	.487	5-21	.238	24-28	.857	14	28	42	4.2	20	0	15	11	2	6	105	10.5
34	HARTSOCK, Noah	10-4	220	22.0	29-44	.659	1-1	1.000	9-12	.750	14	40	54	5.4	18	0	9	3	13	7	68	6.8
54	MILES, Chris	10-10	156	15.6	22-40	.550	0-0	.000	9-13	.692	12	24	36	3.6	20	0	7	4	6	3	53	5.3
01	ABOUO, Charles	10-2	127	12.7	14-35	.400	3-8	.375	15-21	.714	13	14	27	2.7	18	0	9	12	4	8	46	4.6
10	LOYD, JR., Michael	10-0	130	13.0	15-25	.600	7-13	.538	6-10	.600	0	9	9	0.9	6	0	14	9	0	5	43	4.3
00	DAVIES, Brandon	10-0	123	12.3	13-22	.591	0-0	.000	10-18	.556	11	20	31	3.1	22	0	5	13	6	2	36	3.6
02	MORGAN, JR., Lamont	10-0	105	10.5	9-13	.692	3-4	.750	2-2	1.000	1	5	6	0.6	2	0	19	7	0	4	23	2.3
15	ANDERSON, James	9-0	39	4.3	5-9	.556	0-0	.000	4-6	.667	6	8	14	1.6	11	0	0	2	0	2	14	1.6
12	MAGNUSSON, Logan	8-0	30	3.8	2-6	.333	1-2	.500	0-0	.000	3	9	12	1.5	1	0	3	1	0	0	5	0.6
13	ZYLSTRA, Brock	7-0	16	2.3	2-5	.400	0-2	.000	0-0	.000	0	1	1	0.1	2	0	0	0	1	0	4	0.6
	Team										13	9	22									
	Total	10	2000		279-588	.474	76-196	.388	160-202	.792	106	265	371	37.1	179	0	165	112	39	92	794	79.4
	Opponents	10	2000		205-547	.375	49-154	.318	150-218	.688	116	225	341	34.1	183	3	112	166	25	64	609	60.9

TEAM STATISTICS	ВҮ	OPP
SCORING	794	609
Points per game	79.4	60.9
Scoring margin	+18.5	-
FIELD GOALS-ATT	279-588	205-547
Field goal pct	.474	.375
3 POINT FG-ATT	76-196	49-154
3-point FG pct	.388	.318
3-pt FG made per game	7.6	4.9
FREE THROWS-ATT	160-202	150-218
Free throw pct	.792	.688
F-Throws made per game	16.0	15.0
REBOUNDS	371	341
Rebounds per game	37.1	34.1
Rebounding margin	+3.0	-
ASSISTS	165	112
Assists per game	16.5	11.2
TURNOVERS	112	166
Turnovers per game	11.2	16.6
Turnover margin	+5.4	-
Assist/turnover ratio	1.5	0.7
STEALS	92	64
Steals per game	9.2	6.4
BLOCKS	39	25
Blocks per game	3.9	2.5
ATTENDANCE	66019	31120
Home games-Avg/Game	6-11003	3-7005
Neutral site-Avg/Game	-	1-10106

Score by Periods	1st	2nd	Totals
BYU Cougars	396	398	794
Opponents	267	342	609

Date	Opponent		Score	Att.
11/13/09	BRADLEY BRAVES	W	70-60	16276
11/17/09	IDAHO STATE	W	87-53	8637
11/20/09	at Hawai`i	W	83-65	5891
11/24/09	SOUTHERN	W	107-51	9596
11/27/09	WEBER STATE	W	87-70	11892
12-02-09	at Utah State	L	61-71	10270
12/05/09	vs San Francisco	W	69-43	10106
12/08/09	ARIZONA STATE	W	81-68	11587
12/12/09	at Fresno State	W	72-67	4853
12/17/09	WAGNER	W	77-61	8031

^{* -} Conference game

2009-10 SEASON STATISTICS BYU Cougars Combined Team Statistics (as of Dec 17, 2009) Games won

RECORD:	OVERALL	HOME	AWAY	NEUTRAL
ALL GAMES	9-0	6-0	2-0	1-0
CONFERENCE	0-0	0-0	0-0	0-0
NON-CONFERENCE	9-0	6-0	2-0	1-0

					Total		3-Poi	nt	F-Thro	Throw Rebounds		nds										
##	Player	gp-gs	min	avg	fg-fga	fg%	3fg-fga	3fg%	ft-fta	ft%	off	def	tot	avg	pf	dq	а	to	blk	stl	pts	avg
32	FREDETTE, Jimmer	9-9	278	30.9	47-107	.439	13-33	.394	51-56	.911	7	17	24	2.7	8	0	52	24	2	17	158	17.6
45	TAVERNARI, Jonathan	9-5	222	24.7	42-106	.396	14-46	.304	7-8	.875	4	37	41	4.6	19	0	10	9	2	12	105	11.7
04	EMERY, Jackson	9-9	206	22.9	33-66	.500	23-49	.469	14-18	.778	5	32	37	4.1	27	0	19	13	3	23	103	11.4
23	HAWS, Tyler	9-7	235	26.1	34-71	.479	5-20	.250	24-27	.889	12	27	39	4.3	18	0	15	10	2	5	97	10.8
34	HARTSOCK, Noah	9-4	198	22.0	27-41	.659	1-1	1.000	9-12	.750	14	36	50	5.6	16	0	8	3	11	7	64	7.1
10	LOYD, JR., Michael	9-0	119	13.2	15-25	.600	7-13	.538	6-10	.600	0	9	9	1.0	4	0	14	9	0	5	43	4.8
54	MILES, Chris	9-9	134	14.9	17-31	.548	0-0	.000	8-12	.667	11	20	31	3.4	16	0	6	4	5	3	42	4.7
01	ABOUO, Charles	9-2	112	12.4	13-34	.382	3-8	.375	12-16	.750	13	12	25	2.8	14	0	9	9	4	8	41	4.6
00	DAVIES, Brandon	9-0	116	12.9	13-21	.619	0-0	.000	10-18	.556	11	20	31	3.4	21	0	5	12	6	2	36	4.0
02	MORGAN, JR., Lamont	9-0	99	11.0	8-12	.667	3-4	.750	2-2	1.000	1	4	5	0.6	2	0	16	7	0	4	21	2.3
15	ANDERSON, James	8-0	37	4.6	5-9	.556	0-0	.000	4-6	.667	6	8	14	1.8	10	0	0	2	0	2	14	1.8
12	MAGNUSSON, Logan	7-0	29	4.1	2-6	.333	1-2	.500	0-0	.000	3	8	11	1.6	1	0	3	1	0	0	5	0.7
13	ZYLSTRA, Brock	6-0	15	2.5	2-5	.400	0-2	.000	0-0	.000	0	1	1	0.2	2	0	0	0	1	0	4	0.7
	Team										12	9	21									
	Total	9	1800		258-534	.483	70-178	.393	147-185	.795	99	240	339	37.7	158	0	157	103	36	88	733	81.4
	Opponents	9	1800		183-495	.370	45-141	.319	127-190	.668	107	197	304	33.8	164	2	97	157	21	59	538	59.8

TEAM STATISTICS	BY	OPP
SCORING	733	538
Points per game	81.4	59.8
Scoring margin	+21.7	-
FIELD GOALS-ATT	258-534	183-495
Field goal pct	.483	.370
3 POINT FG-ATT	70-178	45-141
3-point FG pct	.393	.319
3-pt FG made per game	7.8	5.0
FREE THROWS-ATT	147-185	127-190
Free throw pct	.795	.668
F-Throws made per game	16.3	14.1
REBOUNDS	339	304
Rebounds per game	37.7	33.8
Rebounding margin	+3.9	-
ASSISTS	157	97
Assists per game	17.4	10.8
TURNOVERS	103	157
Turnovers per game	11.4	17.4
Turnover margin	+6.0	-
Assist/turnover ratio	1.5	0.6
STEALS	88	59
Steals per game	9.8	6.6
BLOCKS	36	21
Blocks per game	4.0	2.3
ATTENDANCE	66019	20850
Home games-Avg/Game	6-11003	2-5372
Neutral site-Avg/Game	-	1-10106

Score by Periods	1st	2nd	Totals
BYU Cougars	361	372	733
Opponents	235	303	538

Date	Opponent		Score	Att.
11/13/09	BRADLEY BRAVES	W	70-60	16276
11/17/09	IDAHO STATE	W	87-53	8637
11/20/09	at Hawai`i	W	83-65	5891
11/24/09	SOUTHERN	W	107-51	9596
11/27/09	WEBER STATE	W	87-70	11892
12/05/09	vs San Francisco	W	69-43	10106
12/08/09	ARIZONA STATE	W	81-68	11587
12/12/09	at Fresno State	W	72-67	4853
12/17/09	WAGNER	W	77-61	8031

^{* -} Conference game

2009-10 SEASON STATISTICS BYU Cougars Combined Team Statistics (as of Dec 02, 2009) Games lost

RECORD:	OVERALL	HOME	AWAY	NEUTRAL
ALL GAMES	0-1	0-0	0-1	0-0
CONFERENCE	0-0	0-0	0-0	0-0
NON-CONFERENCE	0-1	0-0	0-1	0-0

					Tota	I	3-Poi	nt	F-Thre	ow	Rebounds		Rebounds										
##	Player	gp-gs	min	avg	fg-fga	fg%	3fg-fga	3fg%	ft-fta	ft%	off	def	tot	avg	pf	dq	а	to	blk	stl	pts	avg	
32	FREDETTE, Jimmer	1-1	35	35.0	5-15	.333	3-6	.500	6-6	1.000	2	5	7	7.0	1	0	2	3	0	1	19	19.0	
54	MILES, Chris	1-1	22	22.0	5-9	.556	0-0	.000	1-1	1.000	1	4	5	5.0	4	0	1	0	1	0	11	11.0	
04	EMERY, Jackson	1-1	26	26.0	2-6	.333	2-6	.333	2-2	1.000	0	0	0	0.0	4	0	0	0	0	1	8	8.0	
23	HAWS, Tyler	1-1	26	26.0	4-7	.571	0-1	.000	0-1	.000	2	1	3	3.0	2	0	0	1	0	1	8	8.0	
01	ABOUO, Charles	1-0	15	15.0	1-1	1.000	0-0	.000	3-5	.600	0	2	2	2.0	4	0	0	3	0	0	5	5.0	
34	HARTSOCK, Noah	1-0	22	22.0	2-3	.667	0-0	.000	0-0	.000	0	4	4	4.0	2	0	1	0	2	0	4	4.0	
24	TAVERNARI, Jonathan	1-1	26	26.0	1-11	.091	1-5	.200	1-2	.500	1	7	8	8.0	0	0	1	1	0	1	4	4.0	
02	MORGAN, JR., Lamont	1-0	6	6.0	1-1	1.000	0-0	.000	0-0	.000	0	1	1	1.0	0	0	3	0	0	0	2	2.0	
15	ANDERSON, James	1-0	2	2.0	0-0	.000	0-0	.000	0-0	.000	0	0	0	0.0	1	0	0	0	0	0	0	0.0	
13	ZYLSTRA, Brock	1-0	1	1.0	0-0	.000	0-0	.000	0-0	.000	0	0	0	0.0	0	0	0	0	0	0	0	0.0	
12	MAGNUSSON, Logan	1-0	1	1.0	0-0	.000	0-0	.000	0-0	.000	0	1	1	1.0	0	0	0	0	0	0	0	0.0	
10	LOYD, JR., Michael	1-0	11	11.0	0-0	.000	0-0	.000	0-0	.000	0	0	0	0.0	2	0	0	0	0	0	0	0.0	
00	DAVIES, Brandon	1-0	7	7.0	0-1	.000	0-0	.000	0-0	.000	0	0	0	0.0	1	0	0	1	0	0	0	0.0	
	Team										1	0	1										
	Total	1	200		21-54	.389	6-18	.333	13-17	.765	7	25	32	32.0	21	0	8	9	3	4	61	61.0	
	Opponents	1	200		22-52	.423	4-13	.308	23-28	.821	9	28	37	37.0	19	1	15	9	4	5	71	71.0	

ВҮ	OPP
61	71
61.0	71.0
-10.0	-
21-54	22-52
.389	.423
6-18	4-13
.333	.308
6.0	4.0
13-17	23-28
.765	.821
13.0	23.0
32	37
32.0	37.0
-5.0	-
8	15
8.0	15.0
9	9
9.0	9.0
+0.0	-
0.9	1.7
4	5
4.0	5.0
3	4
3.0	4.0
0	10270
0-0	1-10270
-	0-0
	61 61.0 -10.0 21-54 .389 6-18 .333 6.0 13-17 .765 13.0 32 32.0 -5.0 8 8.0 9 9.0 +0.0 0.9 4 4.0 3

Score by Periods	1st	2nd	Totals
BYU Cougars	35	26	61
Opponents	32	39	71

Date	Opponent		Score	Att.
12-02-09	at Utah State	L	61-71	10270

^{* -} Conference game

2009-10 SEASON STATISTICS BYU Cougars Combined Team Statistics (as of Dec 17, 2009) Home games

RECORD:	OVERALL	HOME	AWAY	NEUTRAL
ALL GAMES	6-0	6-0	0-0	0-0
CONFERENCE	0-0	0-0	0-0	0-0
NON-CONFERENCE	6-0	6-0	0-0	0-0

					Total		3-Poi	nt	F-Throw		- 1	Rebou	ınds									
##	Player	gp-gs	min	avg	fg-fga	fg%	3fg-fga	3fg%	ft-fta	ft%	off	def	tot	avg	pf	dq	а	to	blk	stl	pts	avg
32	FREDETTE, Jimmer	6-6	183	30.5	26-69	.377	8-21	.381	41-45	.911	5	13	18	3.0	3	0	31	10	1	11	101	16.8
04	EMERY, Jackson	6-6	135	22.5	23-44	.523	19-35	.543	9-11	.818	3	24	27	4.5	20	0	15	8	2	12	74	12.3
45	TAVERNARI, Jonathan	6-4	145	24.2	27-72	.375	7-28	.250	7-8	.875	4	26	30	5.0	12	0	8	6	2	8	68	11.3
23	HAWS, Tyler	6-4	148	24.7	18-43	.419	2-10	.200	18-21	.857	11	24	35	5.8	10	0	13	5	2	4	56	9.3
34	HARTSOCK, Noah	6-2	118	19.7	20-30	.667	1-1	1.000	7-8	.875	10	17	27	4.5	9	0	6	1	7	4	48	8.0
54	MILES, Chris	6-6	88	14.7	15-25	.600	0-0	.000	7-11	.636	7	12	19	3.2	8	0	3	3	2	1	37	6.2
01	ABOUO, Charles	6-2	87	14.5	11-26	.423	3-7	.429	10-14	.714	11	11	22	3.7	10	0	8	7	4	6	35	5.8
10	LOYD, JR., Michael	6-0	85	14.2	11-18	.611	5-10	.500	6-10	.600	0	9	9	1.5	4	0	11	7	0	5	33	5.5
00	DAVIES, Brandon	6-0	85	14.2	9-16	.563	0-0	.000	7-12	.583	10	15	25	4.2	14	0	3	7	4	2	25	4.2
15	ANDERSON, James	5-0	20	4.0	5-6	.833	0-0	.000	4-6	.667	3	6	9	1.8	6	0	0	1	0	2	14	2.8
02	MORGAN, JR., Lamont	6-0	70	11.7	4-6	.667	1-1	1.000	2-2	1.000	0	4	4	0.7	2	0	10	5	0	2	11	1.8
12	MAGNUSSON, Logan	5-0	24	4.8	2-5	.400	1-2	.500	0-0	.000	3	7	10	2.0	0	0	2	1	0	0	5	1.0
13	ZYLSTRA, Brock	4-0	12	3.0	1-4	.250	0-2	.000	0-0	.000	0	1	1	0.3	2	0	0	0	1	0	2	0.5
	Team										8	6	14									
	Total	6	1200		172-364	.473	47-117	.402	118-148	.797	75	175	250	41.7	100	0	110	61	25	57	509	84.8
	Opponents	6	1200		122-340	.359	35-103	.340	84-124	.677	69	133	202	33.7	116	1	58	97	17	37	363	60.5

TEAM STATISTICS	ВҮ	OPP
SCORING	509	363
Points per game	84.8	60.5
Scoring margin	+24.3	-
FIELD GOALS-ATT	172-364	122-340
Field goal pct	.473	.359
3 POINT FG-ATT	47-117	35-103
3-point FG pct	.402	.340
3-pt FG made per game	7.8	5.8
FREE THROWS-ATT	118-148	84-124
Free throw pct	.797	.677
F-Throws made per game	19.7	14.0
REBOUNDS	250	202
Rebounds per game	41.7	33.7
Rebounding margin	+8.0	-
ASSISTS	110	58
Assists per game	18.3	9.7
TURNOVERS	61	97
Turnovers per game	10.2	16.2
Turnover margin	+6.0	-
Assist/turnover ratio	1.8	0.6
STEALS	57	37
Steals per game	9.5	6.2
BLOCKS	25	17
Blocks per game	4.2	2.8
ATTENDANCE	66019	0
Home games-Avg/Game	6-11003	0-0
Neutral site-Avg/Game	-	0-0

Score by Periods	1st	2nd	Totals
BYU Cougars	250	259	509
Opponents	151	212	363

Date	Opponent		Score	Att.
11/13/09	BRADLEY BRAVES	W	70-60	16276
11/17/09	IDAHO STATE	W	87-53	8637
11/24/09	SOUTHERN	W	107-51	9596
11/27/09	WEBER STATE	W	87-70	11892
12/08/09	ARIZONA STATE	W	81-68	11587
12/17/09	WAGNER	W	77-61	8031

^{* -} Conference game

2009-10 SEASON STATISTICS BYU Cougars Combined Team Statistics (as of Dec 12, 2009) Away games

RECORD:	OVERALL	HOME	AWAY	NEUTRAL
ALL GAMES	2-1	0-0	2-1	0-0
CONFERENCE	0-0	0-0	0-0	0-0
NON-CONFERENCE	2-1	0-0	2-1	0-0

					Tota		3-Poi	nt	F-Thr	ow	ı	Rebou	ınds									
##	Player	gp-gs	min	avg	fg-fga	fg%	3fg-fga	3fg%	ft-fta	ft%	off	def	tot	avg	pf	dq	а	to	blk	stl	pts	avg
32	FREDETTE, Jimmer	3-3	102	34.0	22-45	.489	7-16	.438	12-13	.923	4	6	10	3.3	5	0	17	12	1	5	63	21.0
23	HAWS, Tyler	3-3	87	29.0	15-27	.556	3-8	.375	4-5	.800	3	4	7	2.3	8	0	2	5	0	2	37	12.3
45	TAVERNARI, Jonathan	3-2	78	26.0	12-36	.333	6-18	.333	1-2	.500	1	16	17	5.7	5	0	3	4	0	5	31	10.3
04	EMERY, Jackson	3-3	68	22.7	7-21	.333	3-15	.200	6-8	.750	2	4	6	2.0	8	0	2	2	1	8	23	7.7
34	HARTSOCK, Noah	3-1	74	24.7	8-12	.667	0-0	.000	2-4	.500	4	18	22	7.3	7	0	1	2	4	1	18	6.0
54	MILES, Chris	3-3	53	17.7	5-11	.455	0-0	.000	1-1	1.000	4	10	14	4.7	8	0	4	1	3	2	11	3.7
10	LOYD, JR., Michael	3-0	40	13.3	4-7	.571	2-3	.667	0-0	.000	0	0	0	0.0	2	0	3	2	0	0	10	3.3
00	DAVIES, Brandon	3-0	23	7.7	3-4	.750	0-0	.000	1-4	.250	1	2	3	1.0	5	0	2	2	1	0	7	2.3
02	MORGAN, JR., Lamont	3-0	23	7.7	3-5	.600	1-2	.500	0-0	.000	1	1	2	0.7	0	0	6	2	0	1	7	2.3
01	ABOUO, Charles	3-0	32	10.7	2-5	.400	0-0	.000	3-5	.600	1	2	3	1.0	8	0	0	4	0	1	7	2.3
13	ZYLSTRA, Brock	2-0	2	1.0	1-1	1.000	0-0	.000	0-0	.000	0	0	0	0.0	0	0	0	0	0	0	2	1.0
12	MAGNUSSON, Logan	2-0	3	1.5	0-0	.000	0-0	.000	0-0	.000	0	1	1	0.5	0	0	0	0	0	0	0	0.0
15	ANDERSON, James	3-0	15	5.0	0-1	.000	0-0	.000	0-0	.000	3	1	4	1.3	4	0	0	1	0	0	0	0.0
	Team										4	1	5									
	Total	3	600		82-175	.469	22-62	.355	30-42	.714	28	66	94	31.3	60	0	40	37	10	25	216	72.0
	Opponents	3	600		67-161	.416	12-40	.300	57-75	.760	37	71	108	36.0	51	2	45	50	8	23	203	67.7

BY	OPP
216	203
72.0	67.7
+4.3	-
82-175	67-161
.469	.416
22-62	12-40
.355	.300
7.3	4.0
30-42	57-75
.714	.760
10.0	19.0
94	108
31.3	36.0
-4.7	-
40	45
13.3	15.0
37	50
12.3	16.7
+4.3	-
1.1	0.9
25	23
8.3	7.7
10	8
3.3	2.7
0	20305
0-0	3-6768
-	0-0
	216 72.0 +4.3 82-175 .469 22-62 .355 7.3 30-42 .714 10.0 94 31.3 -4.7 40 13.3 37 12.3 +4.3 1.1 25 8.3 10 3.3

Score by Periods	1st	2nd	Totals
BYU Cougars	111	105	216
Opponents	92	111	203

Date	Opponent		Score	Att.
11/20/09	at Hawai`i	W	83-65	5891
12-02-09	at Utah State	L	61-71	10270
12/12/09	at Fresno State	W	72-67	4144

^{* -} Conference game

2009-10 SEASON STATISTICS BYU Cougars Combined Team Statistics (as of Dec 05, 2009) Neutral site games

RECORD:	OVERALL	HOME	AWAY	NEUTRAL
ALL GAMES	1-0	0-0	0-0	1-0
CONFERENCE	0-0	0-0	0-0	0-0
NON-CONFERENCE	1-0	0-0	0-0	1-0

					Tota	l	3-Poi	nt	F-Thr	ow	F	Rebou	nds									
##	Player	gp-gs	min	avg	fg-fga	fg%	3fg-fga	3fg%	ft-fta	ft%	off	def	tot	avg	pf	dq	а	to	blk	stl	pts	avg
04	EMERY, Jackson	1-1	29	29.0	5-7	.714	3-5	.600	1-1	1.000	0	4	4	4.0	3	0	2	3	0	4	14	14.0
32	FREDETTE, Jimmer	1-1	28	28.0	4-8	.500	1-2	.500	4-4	1.000	0	3	3	3.0	1	0	6	5	0	2	13	13.0
23	HAWS, Tyler	1-1	26	26.0	5-8	.625	0-3	.000	2-2	1.000	0	0	0	0.0	2	0	0	1	0	0	12	12.0
24	TAVERNARI, Jonathan	1-0	25	25.0	4-9	.444	2-5	.400	0-0	.000	0	2	2	2.0	2	0	0	0	0	0	10	10.0
02	MORGAN, JR., Lamont	1-0	12	12.0	2-2	1.000	1-1	1.000	0-0	.000	0	0	0	0.0	0	0	3	0	0	1	5	5.0
54	MILES, Chris	1-1	15	15.0	2-4	.500	0-0	.000	1-1	1.000	1	2	3	3.0	4	0	0	0	1	0	5	5.0
00	DAVIES, Brandon	1-0	15	15.0	1-2	.500	0-0	.000	2-2	1.000	0	3	3	3.0	3	0	0	4	1	0	4	4.0
01	ABOUO, Charles	1-0	8	8.0	1-4	.250	0-1	.000	2-2	1.000	1	1	2	2.0	0	0	1	1	0	1	4	4.0
34	HARTSOCK, Noah	1-1	28	28.0	1-2	.500	0-0	.000	0-0	.000	0	5	5	5.0	2	0	2	0	2	2	2	2.0
13	ZYLSTRA, Brock	1-0	2	2.0	0-0	.000	0-0	.000	0-0	.000	0	0	0	0.0	0	0	0	0	0	0	0	0.0
12	MAGNUSSON, Logan	1-0	3	3.0	0-1	.000	0-0	.000	0-0	.000	0	1	1	1.0	1	0	1	0	0	0	0	0.0
10	LOYD, JR., Michael	1-0	5	5.0	0-0	.000	0-0	.000	0-0	.000	0	0	0	0.0	0	0	0	0	0	0	0	0.0
15	ANDERSON, James	1-0	4	4.0	0-2	.000	0-0	.000	0-0	.000	0	1	1	1.0	1	0	0	0	0	0	0	0.0
	Team										1	2	3									
	Total	1	200		25-49	.510	7-17	.412	12-12	1.000	3	24	27	27.0	19	0	15	14	4	10	69	69.0
	Opponents	1	200		16-46	.348	2-11	.182	9-19	.474	10	21	31	31.0	16	0	9	19	0	4	43	43.0

TEAM STATISTICS	ВҮ	OPP
SCORING	69	43
Points per game	69.0	43.0
Scoring margin	+26.0	-
FIELD GOALS-ATT	25-49	16-46
Field goal pct	.510	.348
3 POINT FG-ATT	7-17	2-11
3-point FG pct	.412	.182
3-pt FG made per game	7.0	2.0
FREE THROWS-ATT	12-12	9-19
Free throw pct	1.000	.474
F-Throws made per game	12.0	9.0
REBOUNDS	27	31
Rebounds per game	27.0	31.0
Rebounding margin	-4.0	-
ASSISTS	15	9
Assists per game	15.0	9.0
TURNOVERS	14	19
Turnovers per game	14.0	19.0
Turnover margin	+5.0	-
Assist/turnover ratio	1.1	0.5
STEALS	10	4
Steals per game	10.0	4.0
BLOCKS	4	0
Blocks per game	4.0	0.0
ATTENDANCE	0	10106
Home games-Avg/Game	0-0	0-0
Neutral site-Avg/Game	-	1-10106

Score by Periods	1st	2nd	Totals
BYU Cougars	35	34	69
Opponents	24	19	43

Date	Opponent		Score	Att.
12/05/09	vs San Francisco	W	69-43	10106

^{* -} Conference game

2009-10 SEASON STATISTICS BYU Cougars Category Leaders (as of Dec 17, 2009) All games

Points	G	Pts	Pts/G	Scoring Average	G	Pts	Avg/G
FREDETTE, Jimmer	10	177	17.7	FREDETTE, Jimmer	10	177	17.7
EMERY, Jackson	10	111	11.1	EMERY, Jackson	10	111	11.1
TAVERNARI, Jonathan	10	109	10.9	TAVERNARI, Jonathan	10	109	10.9
HAWS, Tyler	10	105	10.5	HAWS, Tyler	10	105	10.5
HARTSOCK, Noah	10	68	6.8	HARTSOCK, Noah	10	68	6.8
MILES, Chris	10	53	5.3	MILES, Chris	10	53	5.3
ABOUO, Charles	10	46	4.6	ABOUO, Charles	10	46	4.6
LOYD, JR., Michael	10	43	4.3	LOYD, JR., Michael	10	43	4.3
DAVIES, Brandon	10	36	3.6	DAVIES, Brandon	10	36	3.6
MORGAN, JR., Lamont	10	23	2.3	MORGAN, JR., Lamont	10	23	2.3
ANDERSON, James	9	14	1.6	ANDERSON, James	9	14	1.6
MAGNUSSON, Logan	8	5	0.6	MAGNUSSON, Logan	8	5	0.6
FG Percentage	FG	Att	Pct	Field Goal Attempts	G	Att	Att/G
MORGAN, JR., Lamont	9	13	.692	FREDETTE, Jimmer	10	122	12.2
HARTSOCK, Noah	29	44	.659	TAVERNARI, Jonathan	10	117	11.7
LOYD, JR., Michael	15	25	.600	HAWS, Tyler	10	78	7.8
DAVIES, Brandon	13	22	.591	EMERY, Jackson	10	72	7.2
ANDERSON, James	5	9	.556	HARTSOCK, Noah	10	44	4.4
MILES, Chris	22	40	.550	,			
HAWS, Tyler	38	78	.487	Field Goals Made	G	Made	Made/G
EMERY, Jackson	35	72	.486	FREDETTE, Jimmer	10	52	5.2
FREDETTE, Jimmer	52	122	.426	TAVERNARI, Jonathan	10	43	4.3
ABOUO, Charles	14	35	.400	HAWS, Tyler	10	38	3.8
ZYLSTRA, Brock	2	5	.400	EMERY, Jackson	10	35	3.5
TAVERNARI, Jonathan	43	117	.368	HARTSOCK, Noah	10	29	2.9
3-Point Percentage	3FG	Att	Pct	3-Point FG Attempts	G	Att	Att/G
3-Point Percentage HARTSOCK, Noah	3FG	Att 1	Pct 1.000	3-Point FG Attempts EMERY, Jackson	G 10	Att 55	Att/G 5.5
				•			
HARTSOCK, Noah	1	1	1.000	EMERY, Jackson	10	55	5.5
HARTSOCK, Noah MORGAN, JR., Lamont	1 3	1 4	1.000 .750	EMERY, Jackson TAVERNARI, Jonathan	10 10	55 51	5.5 5.1
HARTSOCK, Noah MORGAN, JR., Lamont LOYD, JR., Michael	1 3 7	1 4 13	1.000 .750 .538	EMERY, Jackson TAVERNARI, Jonathan FREDETTE, Jimmer	10 10 10	55 51 39	5.5 5.1 3.9
HARTSOCK, Noah MORGAN, JR., Lamont LOYD, JR., Michael MAGNUSSON, Logan	1 3 7 1	1 4 13 2	1.000 .750 .538 .500	EMERY, Jackson TAVERNARI, Jonathan FREDETTE, Jimmer HAWS, Tyler	10 10 10 10	55 51 39 21	5.5 5.1 3.9 2.1
HARTSOCK, Noah MORGAN, JR., Lamont LOYD, JR., Michael MAGNUSSON, Logan EMERY, Jackson	1 3 7 1 25	1 4 13 2 55	1.000 .750 .538 .500 .455	EMERY, Jackson TAVERNARI, Jonathan FREDETTE, Jimmer HAWS, Tyler	10 10 10 10	55 51 39 21	5.5 5.1 3.9 2.1
HARTSOCK, Noah MORGAN, JR., Lamont LOYD, JR., Michael MAGNUSSON, Logan EMERY, Jackson FREDETTE, Jimmer	1 3 7 1 25 16	1 4 13 2 55 39	1.000 .750 .538 .500 .455	EMERY, Jackson TAVERNARI, Jonathan FREDETTE, Jimmer HAWS, Tyler LOYD, JR., Michael	10 10 10 10 10	55 51 39 21 13	5.5 5.1 3.9 2.1 1.3
HARTSOCK, Noah MORGAN, JR., Lamont LOYD, JR., Michael MAGNUSSON, Logan EMERY, Jackson FREDETTE, Jimmer ABOUO, Charles	1 3 7 1 25 16 3	1 4 13 2 55 39 8	1.000 .750 .538 .500 .455 .410	EMERY, Jackson TAVERNARI, Jonathan FREDETTE, Jimmer HAWS, Tyler LOYD, JR., Michael 3-Point FG Made	10 10 10 10 10	55 51 39 21 13	5.5 5.1 3.9 2.1 1.3
HARTSOCK, Noah MORGAN, JR., Lamont LOYD, JR., Michael MAGNUSSON, Logan EMERY, Jackson FREDETTE, Jimmer ABOUO, Charles TAVERNARI, Jonathan	1 3 7 1 25 16 3 15	1 4 13 2 55 39 8 51	1.000 .750 .538 .500 .455 .410 .375	EMERY, Jackson TAVERNARI, Jonathan FREDETTE, Jimmer HAWS, Tyler LOYD, JR., Michael 3-Point FG Made EMERY, Jackson	10 10 10 10 10 10	55 51 39 21 13 Made 25	5.5 5.1 3.9 2.1 1.3 Made/G 2.5
HARTSOCK, Noah MORGAN, JR., Lamont LOYD, JR., Michael MAGNUSSON, Logan EMERY, Jackson FREDETTE, Jimmer ABOUO, Charles TAVERNARI, Jonathan HAWS, Tyler	1 3 7 1 25 16 3 15 5	1 4 13 2 55 39 8 51 21	1.000 .750 .538 .500 .455 .410 .375 .294	EMERY, Jackson TAVERNARI, Jonathan FREDETTE, Jimmer HAWS, Tyler LOYD, JR., Michael 3-Point FG Made EMERY, Jackson FREDETTE, Jimmer	10 10 10 10 10 10 G	55 51 39 21 13 Made 25 16	5.5 5.1 3.9 2.1 1.3 Made/G 2.5 1.6
HARTSOCK, Noah MORGAN, JR., Lamont LOYD, JR., Michael MAGNUSSON, Logan EMERY, Jackson FREDETTE, Jimmer ABOUO, Charles TAVERNARI, Jonathan HAWS, Tyler	1 3 7 1 25 16 3 15 5	1 4 13 2 55 39 8 51 21	1.000 .750 .538 .500 .455 .410 .375 .294	EMERY, Jackson TAVERNARI, Jonathan FREDETTE, Jimmer HAWS, Tyler LOYD, JR., Michael 3-Point FG Made EMERY, Jackson FREDETTE, Jimmer TAVERNARI, Jonathan	10 10 10 10 10 10 G 10 10	55 51 39 21 13 Made 25 16 15	5.5 5.1 3.9 2.1 1.3 Made/G 2.5 1.6 1.5
HARTSOCK, Noah MORGAN, JR., Lamont LOYD, JR., Michael MAGNUSSON, Logan EMERY, Jackson FREDETTE, Jimmer ABOUO, Charles TAVERNARI, Jonathan HAWS, Tyler	1 3 7 1 25 16 3 15 5	1 4 13 2 55 39 8 51 21	1.000 .750 .538 .500 .455 .410 .375 .294	EMERY, Jackson TAVERNARI, Jonathan FREDETTE, Jimmer HAWS, Tyler LOYD, JR., Michael 3-Point FG Made EMERY, Jackson FREDETTE, Jimmer TAVERNARI, Jonathan LOYD, JR., Michael	10 10 10 10 10 10 G 10 10	55 51 39 21 13 Made 25 16 15 7	5.5 5.1 3.9 2.1 1.3 Made/G 2.5 1.6 1.5 0.7
HARTSOCK, Noah MORGAN, JR., Lamont LOYD, JR., Michael MAGNUSSON, Logan EMERY, Jackson FREDETTE, Jimmer ABOUO, Charles TAVERNARI, Jonathan HAWS, Tyler ZYLSTRA, Brock	1 3 7 1 25 16 3 15 5	1 4 13 2 55 39 8 51 21 2	1.000 .750 .538 .500 .455 .410 .375 .294 .238	EMERY, Jackson TAVERNARI, Jonathan FREDETTE, Jimmer HAWS, Tyler LOYD, JR., Michael 3-Point FG Made EMERY, Jackson FREDETTE, Jimmer TAVERNARI, Jonathan LOYD, JR., Michael HAWS, Tyler	10 10 10 10 10 10 10 10 10	55 51 39 21 13 Made 25 16 15 7	5.5 5.1 3.9 2.1 1.3 Made/G 2.5 1.6 1.5 0.7 0.5
HARTSOCK, Noah MORGAN, JR., Lamont LOYD, JR., Michael MAGNUSSON, Logan EMERY, Jackson FREDETTE, Jimmer ABOUO, Charles TAVERNARI, Jonathan HAWS, Tyler ZYLSTRA, Brock	1 3 7 1 25 16 3 15 5 0	1 4 13 2 55 39 8 51 21 2	1.000 .750 .538 .500 .455 .410 .375 .294 .238	EMERY, Jackson TAVERNARI, Jonathan FREDETTE, Jimmer HAWS, Tyler LOYD, JR., Michael 3-Point FG Made EMERY, Jackson FREDETTE, Jimmer TAVERNARI, Jonathan LOYD, JR., Michael HAWS, Tyler Free Throw Attempts	10 10 10 10 10 10 10 10 10 10	55 51 39 21 13 Made 25 16 15 7 5	5.5 5.1 3.9 2.1 1.3 Made/G 2.5 1.6 1.5 0.7 0.5
HARTSOCK, Noah MORGAN, JR., Lamont LOYD, JR., Michael MAGNUSSON, Logan EMERY, Jackson FREDETTE, Jimmer ABOUO, Charles TAVERNARI, Jonathan HAWS, Tyler ZYLSTRA, Brock Free Throw Percent MORGAN, JR., Lamont	1 3 7 1 25 16 3 15 5 0	1 4 13 2 55 39 8 51 21 2	1.000 .750 .538 .500 .455 .410 .375 .294 .238 .000	EMERY, Jackson TAVERNARI, Jonathan FREDETTE, Jimmer HAWS, Tyler LOYD, JR., Michael 3-Point FG Made EMERY, Jackson FREDETTE, Jimmer TAVERNARI, Jonathan LOYD, JR., Michael HAWS, Tyler Free Throw Attempts FREDETTE, Jimmer	10 10 10 10 10 10 10 10 10 10	55 51 39 21 13 Made 25 16 15 7 5	5.5 5.1 3.9 2.1 1.3 Made/G 2.5 1.6 1.5 0.7 0.5 Att/G 6.2
HARTSOCK, Noah MORGAN, JR., Lamont LOYD, JR., Michael MAGNUSSON, Logan EMERY, Jackson FREDETTE, Jimmer ABOUO, Charles TAVERNARI, Jonathan HAWS, Tyler ZYLSTRA, Brock Free Throw Percent MORGAN, JR., Lamont FREDETTE, Jimmer	1 3 7 1 25 16 3 15 5 0	1 4 13 2 55 39 8 51 21 2	1.000 .750 .538 .500 .455 .410 .375 .294 .238 .000	EMERY, Jackson TAVERNARI, Jonathan FREDETTE, Jimmer HAWS, Tyler LOYD, JR., Michael 3-Point FG Made EMERY, Jackson FREDETTE, Jimmer TAVERNARI, Jonathan LOYD, JR., Michael HAWS, Tyler Free Throw Attempts FREDETTE, Jimmer HAWS, Tyler	10 10 10 10 10 10 10 10 10 10 10	55 51 39 21 13 Made 25 16 15 7 5 Att	5.5 5.1 3.9 2.1 1.3 Made/G 2.5 1.6 1.5 0.7 0.5 Att/G 6.2 2.8
HARTSOCK, Noah MORGAN, JR., Lamont LOYD, JR., Michael MAGNUSSON, Logan EMERY, Jackson FREDETTE, Jimmer ABOUO, Charles TAVERNARI, Jonathan HAWS, Tyler ZYLSTRA, Brock Free Throw Percent MORGAN, JR., Lamont FREDETTE, Jimmer HAWS, Tyler	1 3 7 1 25 16 3 15 5 0	1 4 13 2 55 39 8 51 21 2 Att	1.000 .750 .538 .500 .455 .410 .375 .294 .238 .000 Pct 1.000 .919 .857	EMERY, Jackson TAVERNARI, Jonathan FREDETTE, Jimmer HAWS, Tyler LOYD, JR., Michael 3-Point FG Made EMERY, Jackson FREDETTE, Jimmer TAVERNARI, Jonathan LOYD, JR., Michael HAWS, Tyler Free Throw Attempts FREDETTE, Jimmer HAWS, Tyler ABOUO, Charles	10 10 10 10 10 10 10 10 10 10 10 10	55 51 39 21 13 Made 25 16 15 7 5 Att 62 28 21	5.5 5.1 3.9 2.1 1.3 Made/G 2.5 1.6 1.5 0.7 0.5 Att/G 6.2 2.8 2.1
HARTSOCK, Noah MORGAN, JR., Lamont LOYD, JR., Michael MAGNUSSON, Logan EMERY, Jackson FREDETTE, Jimmer ABOUO, Charles TAVERNARI, Jonathan HAWS, Tyler ZYLSTRA, Brock Free Throw Percent MORGAN, JR., Lamont FREDETTE, Jimmer HAWS, Tyler TAVERNARI, Jonathan	1 3 7 1 25 16 3 15 5 0	1 4 13 2 55 39 8 51 21 2 2 Att 2 62 28 10	1.000 .750 .538 .500 .455 .410 .375 .294 .238 .000 Pct 1.000 .919 .857	EMERY, Jackson TAVERNARI, Jonathan FREDETTE, Jimmer HAWS, Tyler LOYD, JR., Michael 3-Point FG Made EMERY, Jackson FREDETTE, Jimmer TAVERNARI, Jonathan LOYD, JR., Michael HAWS, Tyler Free Throw Attempts FREDETTE, Jimmer HAWS, Tyler ABOUO, Charles EMERY, Jackson	10 10 10 10 10 10 10 10 10 10 10 10 10	55 51 39 21 13 Made 25 16 15 7 5 Att 62 28 21 20	5.5 5.1 3.9 2.1 1.3 Made/G 2.5 1.6 1.5 0.7 0.5 Att/G 6.2 2.8 2.1 2.0
HARTSOCK, Noah MORGAN, JR., Lamont LOYD, JR., Michael MAGNUSSON, Logan EMERY, Jackson FREDETTE, Jimmer ABOUO, Charles TAVERNARI, Jonathan HAWS, Tyler ZYLSTRA, Brock Free Throw Percent MORGAN, JR., Lamont FREDETTE, Jimmer HAWS, Tyler TAVERNARI, Jonathan EMERY, Jackson	1 3 7 1 25 16 3 15 5 0 0 FG 2 57 24 8 16	1 4 13 2 55 39 8 51 21 2 Att 2 62 28 10 20	1.000 .750 .538 .500 .455 .410 .375 .294 .238 .000 Pct 1.000 .919 .857 .800	EMERY, Jackson TAVERNARI, Jonathan FREDETTE, Jimmer HAWS, Tyler LOYD, JR., Michael 3-Point FG Made EMERY, Jackson FREDETTE, Jimmer TAVERNARI, Jonathan LOYD, JR., Michael HAWS, Tyler Free Throw Attempts FREDETTE, Jimmer HAWS, Tyler ABOUO, Charles EMERY, Jackson	10 10 10 10 10 10 10 10 10 10 10 10 10	55 51 39 21 13 Made 25 16 15 7 5 Att 62 28 21 20	5.5 5.1 3.9 2.1 1.3 Made/G 2.5 1.6 1.5 0.7 0.5 Att/G 6.2 2.8 2.1 2.0
HARTSOCK, Noah MORGAN, JR., Lamont LOYD, JR., Michael MAGNUSSON, Logan EMERY, Jackson FREDETTE, Jimmer ABOUO, Charles TAVERNARI, Jonathan HAWS, Tyler ZYLSTRA, Brock Free Throw Percent MORGAN, JR., Lamont FREDETTE, Jimmer HAWS, Tyler TAVERNARI, Jonathan EMERY, Jackson HARTSOCK, Noah	1 3 7 1 25 16 3 15 5 0	1 4 13 2 55 39 8 51 21 2 2 Att 2 62 28 10 20 12	1.000 .750 .538 .500 .455 .410 .375 .294 .238 .000 Pct 1.000 .919 .857 .800 .800	EMERY, Jackson TAVERNARI, Jonathan FREDETTE, Jimmer HAWS, Tyler LOYD, JR., Michael 3-Point FG Made EMERY, Jackson FREDETTE, Jimmer TAVERNARI, Jonathan LOYD, JR., Michael HAWS, Tyler Free Throw Attempts FREDETTE, Jimmer HAWS, Tyler ABOUO, Charles EMERY, Jackson DAVIES, Brandon	10 10 10 10 10 10 10 10 10 10 10 10 10 1	55 51 39 21 13 Made 25 16 15 7 5 Att 62 28 21 20 18	5.5 5.1 3.9 2.1 1.3 Made/G 2.5 1.6 1.5 0.7 0.5 Att/G 6.2 2.8 2.1 2.0 1.8
HARTSOCK, Noah MORGAN, JR., Lamont LOYD, JR., Michael MAGNUSSON, Logan EMERY, Jackson FREDETTE, Jimmer ABOUO, Charles TAVERNARI, Jonathan HAWS, Tyler ZYLSTRA, Brock Free Throw Percent MORGAN, JR., Lamont FREDETTE, Jimmer HAWS, Tyler TAVERNARI, Jonathan EMERY, Jackson HARTSOCK, Noah ABOUO, Charles	1 3 7 1 25 16 3 15 5 0 FG 2 57 24 8 16 9 15	1 4 13 2 55 39 8 51 21 2 2 Att 2 62 28 10 20 12 21	1.000 .750 .538 .500 .455 .410 .375 .294 .238 .000 Pct 1.000 .919 .857 .800 .800 .750	EMERY, Jackson TAVERNARI, Jonathan FREDETTE, Jimmer HAWS, Tyler LOYD, JR., Michael 3-Point FG Made EMERY, Jackson FREDETTE, Jimmer TAVERNARI, Jonathan LOYD, JR., Michael HAWS, Tyler Free Throw Attempts FREDETTE, Jimmer HAWS, Tyler ABOUO, Charles EMERY, Jackson DAVIES, Brandon Free Throws Made	10 10 10 10 10 10 10 10 10 10 10 10 10 1	55 51 39 21 13 Made 25 16 15 7 5 Att 62 28 21 20 18	5.5 5.1 3.9 2.1 1.3 Made/G 2.5 1.6 1.5 0.7 0.5 Att/G 6.2 2.8 2.1 2.0 1.8 Made/G
HARTSOCK, Noah MORGAN, JR., Lamont LOYD, JR., Michael MAGNUSSON, Logan EMERY, Jackson FREDETTE, Jimmer ABOUO, Charles TAVERNARI, Jonathan HAWS, Tyler ZYLSTRA, Brock Free Throw Percent MORGAN, JR., Lamont FREDETTE, Jimmer HAWS, Tyler TAVERNARI, Jonathan EMERY, Jackson HARTSOCK, Noah ABOUO, Charles MILES, Chris	1 3 7 1 25 16 3 15 5 0 FG 2 57 24 8 16 9 15 9	1 4 13 2 55 39 8 51 21 2 Att 2 62 28 10 20 12 21 13	1.000 .750 .538 .500 .455 .410 .375 .294 .238 .000 Pct 1.000 .919 .857 .800 .800 .750 .714	EMERY, Jackson TAVERNARI, Jonathan FREDETTE, Jimmer HAWS, Tyler LOYD, JR., Michael 3-Point FG Made EMERY, Jackson FREDETTE, Jimmer TAVERNARI, Jonathan LOYD, JR., Michael HAWS, Tyler Free Throw Attempts FREDETTE, Jimmer HAWS, Tyler ABOUO, Charles EMERY, Jackson DAVIES, Brandon Free Throws Made FREDETTE, Jimmer	10 10 10 10 10 10 10 10 10 10 10 10 10 1	55 51 39 21 13 Made 25 16 15 7 5 Att 62 28 21 20 18 Made	5.5 5.1 3.9 2.1 1.3 Made/G 2.5 1.6 1.5 0.7 0.5 Att/G 6.2 2.8 2.1 2.0 1.8 Made/G
HARTSOCK, Noah MORGAN, JR., Lamont LOYD, JR., Michael MAGNUSSON, Logan EMERY, Jackson FREDETTE, Jimmer ABOUO, Charles TAVERNARI, Jonathan HAWS, Tyler ZYLSTRA, Brock Free Throw Percent MORGAN, JR., Lamont FREDETTE, Jimmer HAWS, Tyler TAVERNARI, Jonathan EMERY, Jackson HARTSOCK, Noah ABOUO, Charles MILES, Chris ANDERSON, James	1 3 7 1 25 16 3 15 5 0	1 4 13 2 55 39 8 51 21 2 Att 2 62 28 10 20 12 21 13 6	1.000 .750 .538 .500 .455 .410 .375 .294 .238 .000 Pct 1.000 .919 .857 .800 .800 .750 .714	EMERY, Jackson TAVERNARI, Jonathan FREDETTE, Jimmer HAWS, Tyler LOYD, JR., Michael 3-Point FG Made EMERY, Jackson FREDETTE, Jimmer TAVERNARI, Jonathan LOYD, JR., Michael HAWS, Tyler Free Throw Attempts FREDETTE, Jimmer HAWS, Tyler ABOUO, Charles EMERY, Jackson DAVIES, Brandon Free Throws Made FREDETTE, Jimmer HAWS, Tyler	10 10 10 10 10 10 10 10 10 10 10 10 10 1	55 51 39 21 13 Made 25 16 15 7 5 Att 62 28 21 20 18 Made	5.5 5.1 3.9 2.1 1.3 Made/G 2.5 1.6 1.5 0.7 0.5 Att/G 6.2 2.8 2.1 2.0 1.8 Made/G 5.7 2.4

2009-10 SEASON STATISTICS BYU Cougars Category Leaders (as of Dec 17, 2009) All games

Rebounds	G	Reb	Reb/G	Assists	G	No.	Ast/G
HARTSOCK, Noah	10	54	5.4	FREDETTE, Jimmer	10	54	5.4
TAVERNARI, Jonathan	10	49	4.9	EMERY, Jackson	10	19	1.9
HAWS, Tyler	10	42	4.2	MORGAN, JR., Lamont	10	19	1.9
EMERY, Jackson	10	37	3.7	HAWS, Tyler	10	15	1.5
MILES, Chris	10	36	3.6	LOYD, JR., Michael	10	14	1.4
Rebound Average	G	Reb	Avg/G	Steals	G	No.	StI/G
HARTSOCK, Noah	10	54	5.4	EMERY, Jackson	10	24	2.4
TAVERNARI, Jonathan	10	49	4.9	FREDETTE, Jimmer	10	18	1.8
HAWS, Tyler	10	42	4.2	TAVERNARI, Jonathan	10	13	1.3
EMERY, Jackson	10	37	3.7	ABOUO, Charles	10	8	8.0
MILES, Chris	10	36	3.6	HARTSOCK, Noah	10	7	0.7
Offensive Rebounds	G	No.	Avg/G	Blocked Shots	G	No.	Blk/G
HAWS, Tyler	10	14	1.4	HARTSOCK, Noah	10	13	1.3
HARTSOCK, Noah	10	14	1.4	DAVIES, Brandon	10	6	0.6
ABOUO, Charles	10	13	1.3	MILES, Chris	10	6	0.6
MILES, Chris	10	12	1.2	ABOUO, Charles	10	4	0.4
DAVIES, Brandon	10	11	1.1	EMERY, Jackson	10	3	0.3
Defensive Rebounds	G	No.	Avg/G	Minutes	G	No.	Min/G
TAVERNARI, Jonathan	10	44	4.4	FREDETTE, Jimmer	10	313	31.3
HARTSOCK, Noah	10	40	4.0	HAWS, Tyler	10	261	26.1
EMERY, Jackson	10	32	3.2	TAVERNARI, Jonathan	10	248	24.8
HAWS, Tyler	10	28	2.8	EMERY, Jackson	10	232	23.2
MILES, Chris	10	24	2.4	HARTSOCK, Noah	10	220	22.0
Fouls	G	No.	Per/G	Turnovers	G	No.	TO/G
EMERY, Jackson	10	31	3.1	FREDETTE, Jimmer	<u>G</u> 10	27	2.7
	10		3.1 2.2		10	13	1.3
DAVIES, Brandon		22		EMERY, Jackson			
MILES, Chris	10	20	2.0	DAVIES, Brandon	10	13	1.3
HAWS, Tyler	10	20	2.0	ABOUO, Charles	10	12	1.2
TAVERNARI, Jonathan	10	19	1.9	HAWS, Tyler	10	11	1.1
Foulouts	G	No.					

2009-10 SEASON STATISTICS BYU Cougars Overall/Conference Statistics (as of Dec 17, 2009) All games

				Ov	erall Sta	tistics								Confe	erence	Statistics				
SUMMARY	gp-gs	min/g	fg%	3fg%	ft%	r/g	a/g	stl b	olk	pts/g	gp-gs i	min/g	fg%	3fg%	ft%	r/g	a/g	stl	blk	pts/g
FREDETTE, Jimmer	10-10	31.3	.426	.410	.919	3.1	5.4	18	2	17.7						•				
EMERY, Jackson	10-10	23.2	.486	.455	.800	3.7	1.9	24	3	11.1										
TAVERNARI, Jonathan	10-6	24.8	.368	.294	.800	4.9	1.1	13	2	10.9										
HAWS, Tyler	10-8	26.1	.487	.238	.857	4.2	1.5	6	2	10.5										
HARTSOCK, Noah	10-4	22.0	.659	1.000	.750	5.4	0.9		13	6.8										
MILES, Chris	10-10	15.6	.550	.000	.692	3.6	0.7	3	6	5.3										
ABOUO, Charles	10-2	12.7	.400	.375	.714	2.7	0.9	8	4	4.6										
LOYD, JR., Michael	10-0	13.0	.600	.538	.600	0.9	1.4	5	0	4.3										
DAVIES, Brandon	10-0	12.3	.591	.000	.556	3.1	0.5	2	6	3.6										
MORGAN, JR., Lamont	10-0	10.5	.692	.750	1.000	0.6	1.9	4	0	2.3										
ANDERSON, James	9-0	4.3	.556	.000	.667	1.6	0.0	2	0	1.6										
MAGNUSSON, Logan	8-0	3.8	.333	.500	.000	1.5	0.4	0	0	0.6										
									1											
ZYLSTRA, Brock	7-0	2.3	.400	.000	.000	0.1	0.0	0		0.6	0		000	000	000	0.0	0.0		^	0.0
Totals	10		.474	.388	.792		16.5		39	79.4	0		.000	.000	.000	0.0	0.0	0	0	0.0
Opponent	10		.375	.318	.688	34.1	11.2	64	25	60.9	0		.000	.000	.000	0.0	0.0	0	0	0.0
	Overall Statistics									Confe	aronco (Statistics								
SCORING	fg-fga	fc	1% 3	3fg-fga	3fg%	ft-fta	ft%	pts	s	pts/g	fg-fga	fo	ı% 3	Sfg-fga	3fg%	ft-fta		%	pts	pts/g
FREDETTE, Jimmer	52-122		26	16-39	.410	57-62	.919			17.7	.5 .5		,,,	<u>g</u> .g	0.970			,,,	P. •	p 10, g
EMERY, Jackson	35-72		86	25-55	.455	16-20	.800			11.1										
TAVERNARI, Jonathan	43-117		68	15-51	.294	8-10	.800			10.9										
HAWS, Tyler	38-78		87	5-21	.238	24-28	.857	105		10.5										
HARTSOCK, Noah	29-44				1.000	9-12	.750			6.8										
MILES, Chris			59 50	1-1																
	22-40		50	0-0	.000	9-13	.692			5.3										
ABOUO, Charles	14-35		00	3-8	.375	15-21	.714			4.6										
LOYD, JR., Michael	15-25		00	7-13	.538	6-10	.600			4.3										
DAVIES, Brandon	13-22		91	0-0	.000	10-18	.556			3.6										
MORGAN, JR., Lamont	9-13		92	3-4	.750	2-2	1.000			2.3										
ANDERSON, James	5-9		56	0-0	.000	4-6	.667			1.6										
MAGNUSSON, Logan	2-6		33	1-2	.500	0-0	.000		5	0.6										
ZYLSTRA, Brock	2-5		00	0-2	.000	0-0	.000		4	0.6										
Totals	279-58	8 .4	74	76-196	.388	160-202	.792		4	79.4	0-0		00	0-0	.000	0-0			0	0.0
Opponent	205-54	7 .3	75	49-154	.318	150-218	.688	609	9	60.9	0-0	.0	00	0-0	.000	0-0	00.	00	0	0.0
TOTALS	o-reb	d-reb	total		erall Sta f fo		to	a/to	•	hi pts	o-reb	d-reb	total			Statistics	to		a/to	hi pts
FREDETTE, Jimmer	9	22	31				27	2.0		25	0-160	u-ieb	lula	ı pı	- 10	<u> </u>	10		a/lU	III pts
,																				
EMERY, Jackson	5	32	37				13	1.5		19										
TAVERNARI, Jonathan	5	44	49				10	1.1		17										
HAWS, Tyler	14	28	42				11	1.4		17										
HARTSOCK, Noah	14	40	54	18	3 0	9	3	3.0		13										
MILES, Chris	12	24	36				4	1.8		14										
ABOUO, Charles	13	14	27				12	9.0		11										
LOYD, JR., Michael	0	9	9			14	9	1.6	6	10										
DAVIES, Brandon	11	20	31	22	2 0	5	13	0.4	4	10										
MORGAN, JR., Lamont	1	5	6	5 2	2 0	19	7	2.7	7	5										
ANDERSON, James	6	8	14	11	0	0	2	0.0	0	7										
MAGNUSSON, Logan	3	9	12	2 1	0	3	1	3.0	0	3										
ZYLSTRA, Brock	0	1	1	2	2 0	0	0	0.0	0	2										
Totals	106	265	371			165	112	1.5		107	0	0	C	0	(0	0)	0.0	0
Opponent	116	225	341		3		166	0.7		71	0	0	0	0	(0	0)	0.0	0
• •																				

2009-10 SEASON STATISTICS BYU Cougars Team Game-by-Game (as of Dec 17, 2009) All games

TEAM STATISTICS

				Total		3-Point	ers	Free thi	rows		Rebou	nds								
Opponent	Date	Score		fg-fga	pct	3fg-fga	pct	ft-fta	pct	off	def	tot	avg	pf	а	t/o	blk	stl	pts	avg
BRADLEY BRAVES	11/13/09	70-60	W	22-55	.400	7-19	.368	19-27	.704	14	30	44	44.0	24	11	11	3	5	70	70.0
IDAHO STATE	11/17/09	87-53	W	30-64	.469	8-24	.333	19-22	.864	15	32	47	45.5	15	19	9	7	10	87	78.5
at Hawai`i	11/20/09	83-65	W	34-61	.557	6-17	.353	9-11	.818	11	16	27	39.3	19	15	10	3	11	83	80.0
SOUTHERN	11/24/09	107-51	W	42-78	.538	13-23	.565	10-11	.909	18	30	48	41.5	10	27	11	3	17	107	86.8
WEBER STATE	11/27/09	87-70	W	25-51	.490	9-16	.563	28-33	.848	8	23	31	39.4	16	12	11	3	11	87	86.8
at Utah State	12-02-09	61-71	L	21-54	.389	6-18	.333	13-17	.765	7	25	32	38.2	21	8	9	3	4	61	82.5
vs San Francisco	12/05/09	69-43	W	25-49	.510	7-17	.412	12-12	1.000	3	24	27	36.6	19	15	14	4	10	69	80.6
ARIZONA STATE	12/08/09	81-68	W	25-57	.439	8-23	.348	23-25	.920	9	26	35	36.4	18	19	6	1	6	81	80.6
at Fresno State	12/12/09	72-67	W	27-60	.450	10-27	.370	8-14	.571	10	25	35	36.2	20	17	18	4	10	72	79.7
WAGNER	12/17/09	77-61	W	28-59	.475	2-12	.167	19-30	.633	11	34	45	37.1	17	22	13	8	8	77	79.4
BYU Cougars		794		279-588	.474	76-196	.388	160-202	.792	106	265	371	37.1	179	165	112	39	92	794	79.4
Opponents		609		205-547	.375	49-154	.318	150-218	.688	116	225	341	34.1	183	112	166	25	64	609	60.9

Games played: 10 Points/game: 79.4 FG Pct: 47.4 3FG Pct: 38.8 FT Pct: 79.2 Rebounds/game: 37.1 Assists/game: 16.5 Turnovers/game: 11.2 Assist/turnover ratio: 1.5 Steals/game: 9.2 Blocks/game: 3.9

2009-10 SEASON STATISTICS BYU Cougars Opponent Game-by-Game (as of Dec 17, 2009) All games

OPPONENT STATISTICS

				Total		3-Point	ers	Free thre	ows		Rebou	nds								
Opponent	Date	Score		fg-fga	pct	3fg-fga	pct	ft-fta	pct	off	def	tot	avg	pf	а	t/o	blk	stl	pts	avg
BRADLEY BRAVES	11/13/09	70-60	W	18-50	.360	6-17	.353	18-27	.667	10	22	32	32.0	22	12	15	2	5	60	60.0
IDAHO STATE	11/17/09	87-53	W	17-56	.304	3-9	.333	16-22	.727	12	21	33	32.5	18	8	16	1	7	53	56.5
at Hawai`i	11/20/09	83-65	W	21-53	.396	4-12	.333	19-27	.704	19	18	37	34.0	17	15	20	2	4	65	59.3
SOUTHERN	11/24/09	107-51	W	20-57	.351	4-12	.333	7-13	.538	10	18	28	32.5	13	8	22	5	8	51	57.2
WEBER STATE	11/27/09	87-70	W	24-60	.400	9-21	.429	13-19	.684	16	21	37	33.4	22	10	18	3	8	70	59.8
at Utah State	12-02-09	61-71	L	22-52	.423	4-13	.308	23-28	.821	9	28	37	34.0	19	15	9	4	5	71	61.7
vs San Francisco	12/05/09	69-43	W	16-46	.348	2-11	.182	9-19	.474	10	21	31	33.6	16	9	19	0	4	43	59.0
ARIZONA STATE	12/08/09	81-68	W	21-47	.447	8-20	.400	18-23	.783	2	25	27	32.8	19	10	12	3	2	68	60.1
at Fresno State	12/12/09	72-67	W	24-56	.429	4-15	.267	15-20	.750	9	25	34	32.9	15	15	21	2	14	67	60.9
WAGNER	12/17/09	77-61	W	22-70	.314	5-24	.208	12-20	.600	19	26	45	34.1	22	10	14	3	7	61	60.9
Opponents		609		205-547	.375	49-154	.318	150-218	.688	116	225	341	34.1	183	112	166	25	64	609	60.9
BYU Cougars		794		279-588	.474	76-196	.388	160-202	.792	106	265	371	37.1	179	165	112	39	92	794	79.4

Games played: 10 Points/game: 60.9 FG Pct: 37.5 3FG Pct: 31.8 FT Pct: 68.8 Rebounds/game: 34.1 Assists/game: 11.2 Turnovers/game: 16.6 Assist/turnover ratio: 0.7 Steals/game: 6.4 Blocks/game: 2.5

2009-10 SEASON STATISTICS BYU Cougars Points-Rebounds-Assists (as of Dec 17, 2009) All games

				00	01	02	04	10	12	13
Opponent	Date	Score		DAVIES,BRA	ABOUO,CHAR	MORGAN,JR,	EMERY,JACK	LOYD,JR, M	MAGNUSSON,	ZYLSTRA,BR
BRADLEY BRAVES	11/13/09	70-60	W	3-3-0	4-5-0	0-0-0	5-6-2	10-4-0	0-2-1	DNP
IDAHO STATE	11/17/09	87-53	W	2-4-1	8-6-1	2-0-0	19-7-3	6-2-2	2-3-0	0-0-0
at Hawai`i	11/20/09	83-65	W	6-1-1	2-1-0	2-1-2	11-6-2	6-0-0	0-0-0	2-0-0
SOUTHERN	11/24/09	107-51	W	8-8-0	11-3-3	4-2-7	16-3-2	6-1-2	3-5-1	2-1-0
WEBER STATE	11/27/09	87-70	W	10-4-0	5-3-1	0-0-0	15-3-1	5-0-1	0-0-0	0-0-0
at Utah State	12-02-09	61-71	L	0-0-0	5-2-0	2-1-3	8-0-0	0-0-0	0-1-0	0-0-0
vs San Francisco	12/05/09	69-43	W	4-3-0	4-2-1	5-0-3	14-4-2	0-0-0	0-1-1	0-0-0
ARIZONA STATE	12/08/09	81-68	W	2-3-1	5-0-0	0-0-1	17-5-2	2-0-2	DNP	DNP
at Fresno State	12/12/09	72-67	W	1-2-1	0-0-0	3-0-1	4-0-0	4-0-3	DNP	DNP
WAGNER	12/17/09	77-61	W	0-3-1	2-5-3	5-2-2	2-3-5	4-2-4	0-0-0	0-0-0
				15	23	32	34	45	54	
Opponent	Date	Score		ANDERSON,J	HAWS,TYLER	FREDETTE,J	HARTSOCK,N	TAVERNARI,	MILES,CHRI	
BRADLEY BRAVES	11/13/09	70-60	W	0-0-0	470		400	40.40		
IDAHO STATE	4.4.4.7.10.0		•••	000	4-7-2	25-5-4	4-2-0	13-4-0	2-3-2	
	11/17/09	87-53	W	3-2-0	9-5-6	25-5-4 22-3-2	4-2-0 6-5-2	4-6-2	2-3-2 4-4-0	
at Hawai`i	11/1//09 11/20/09	87-53 83-65								
at Hawai`i SOUTHERN			W W	3-2-0	9-5-6	22-3-2	6-5-2	4-6-2	4-4-0	
	11/20/09	83-65	W W	3-2-0 0-4-0	9-5-6 12-0-1	22-3-2 20-0-8	6-5-2 5-7-0	4-6-2 17-5-1	4-4-0 0-1-0	
SOUTHERN	11/20/09 11/24/09	83-65 107-51	W W	3-2-0 0-4-0 4-1-0	9-5-6 12-0-1 5-4-0	22-3-2 20-0-8 12-3-10	6-5-2 5-7-0 8-5-0	4-6-2 17-5-1 14-4-1	4-4-0 0-1-0 14-5-1	
SOUTHERN WEBER STATE	11/20/09 11/24/09 11/27/09	83-65 107-51 87-70	W W W	3-2-0 0-4-0 4-1-0 0-1-0	9-5-6 12-0-1 5-4-0 5-3-1	22-3-2 20-0-8 12-3-10 23-2-7	6-5-2 5-7-0 8-5-0 5-3-0	4-6-2 17-5-1 14-4-1 14-7-1	4-4-0 0-1-0 14-5-1 5-3-0	
SOUTHERN WEBER STATE at Utah State	11/20/09 11/24/09 11/27/09 12-02-09	83-65 107-51 87-70 61-71	W W W L	3-2-0 0-4-0 4-1-0 0-1-0 0-0-0	9-5-6 12-0-1 5-4-0 5-3-1 8-3-0	22-3-2 20-0-8 12-3-10 23-2-7 19-7-2	6-5-2 5-7-0 8-5-0 5-3-0 4-4-1	4-6-2 17-5-1 14-4-1 14-7-1 4-8-1	4-4-0 0-1-0 14-5-1 5-3-0 11-5-1	
SOUTHERN WEBER STATE at Utah State vs San Francisco	11/20/09 11/24/09 11/27/09 12-02-09 12/05/09	83-65 107-51 87-70 61-71 69-43	W W W L	3-2-0 0-4-0 4-1-0 0-1-0 0-0-0 0-1-0	9-5-6 12-0-1 5-4-0 5-3-1 8-3-0 12-0-0	22-3-2 20-0-8 12-3-10 23-2-7 19-7-2 13-3-6	6-5-2 5-7-0 8-5-0 5-3-0 4-4-1 2-5-2	4-6-2 17-5-1 14-4-1 14-7-1 4-8-1 10-2-0	4-4-0 0-1-0 14-5-1 5-3-0 11-5-1 5-3-0	

2009-10 SEASON STATISTICS BYU Cougars Game-by-Game Highs (as of Dec 17, 2009) All games

Opponent	Date	Score	Points	Rebounds	Assists	Steals	Blocked shots
BRADLEY BRAVES	11/13/09	70-60	25-FREDETTE, Jimm	7-HAWS, Tyler	4-FREDETTE, Jimme	2-ABOUO, Charles	1-DAVIES, Brandon ABOUO, Charles HARTSOCK, Noah
IDAHO STATE	11/17/09	87-53	22-FREDETTE, Jimm	7-EMERY, Jackson	6-HAWS, Tyler	3-FREDETTE, Jimme EMERY, Jackson	2-HAWS, Tyler HARTSOCK, Noah
at Hawai`i	11/20/09	83-65	20-FREDETTE, Jimm	7-HARTSOCK, Noah	8-FREDETTE, Jimme	3-EMERY, Jackson	1-EMERY, Jackson HARTSOCK, Noah FREDETTE, Jimmer
SOUTHERN	11/24/09	107-51	16-EMERY, Jackson	8-DAVIES, Brandon	10-FREDETTE, Jimm	5-EMERY, Jackson	1-TAVERNARI, Jonat ABOUO, Charles DAVIES, Brandon
WEBER STATE	11/27/09	87-70	23-FREDETTE, Jimm	7-TAVERNARI, Jonat	7-FREDETTE, Jimme	2-TAVERNARI, Jonat HAWS, Tyler EMERY, Jackson	1-HARTSOCK, Noah ABOUO, Charles FREDETTE, Jimmer
at Utah State	12-02-09	61-71	19-FREDETTE, Jimm	8-TAVERNARI, Jonat	3-MORGAN, JR., La	1-EMERY, Jackson FREDETTE, Jimmer HAWS, Tyler TAVERNARI, Jonat	2-HARTSOCK, Noah
vs San Francisco ARIZONA STATE	12/05/09 12/08/09	69-43 81-68	14-EMERY, Jackson 17-HAWS, Tyler EMERY, Jackson	5-HARTSOCK, Noah 11-HAWS, Tyler	6-FREDETTE, Jimme 6-FREDETTE, Jimme	4-EMERY, Jackson 1-EMERY, Jackson LOYD, JR., Michael TAVERNARI, Jonat MILES, Chris HARTSOCK, Noah FREDETTE, Jimmer	2-HARTSOCK, Noah 1-TAVERNARI, Jonat
at Fresno State	12/12/09	72-67	24-FREDETTE, Jimm	11-HARTSOCK, Noah	7-FREDETTE, Jimme	4-EMERY, Jackson	2-MILES, Chris
WAGNER	12/17/09	77-61	16-HAWS, Tyler	8-HARTSOCK, Noah	5-EMERY, Jackson	2-LOYD, JR., Michael FREDETTE, Jimmer	3-HARTSOCK, Noah

2009-10 SEASON STATISTICS BYU Cougars Team High/Low Analysis (as of Dec 17, 2009) All games

BYU Cougars - TEAM GAME HIGHS

POINTS	107		SOUTHERN (11/24/09)
	87		WEBER STATE (11/27/09)
	87		IDAHO STATE (11/17/09)
	83		at Hawai`i (11/20/09)
	81		ARIZONA STATE (12/08/09)
FIELD GOALS MADE	42		SOUTHERN (11/24/09)
	34		at Hawai`i (11/20/09)
FIELD GOAL ATTEMPTS	78		SOUTHERN (11/24/09)
	64		IDAHO STATE (11/17/09)
FIELD GOAL PERCENTAGE	.557	(34-61)	at Hawai`i (11/20/09)
	.538	(42-78)	SOUTHERN (11/24/09)
3 PT FIELD GOALS MADE	13		SOUTHERN (11/24/09)
	10		at Fresno State (12/12/09)
3 PT FG ATTEMPTS	27		at Fresno State (12/12/09)
	24		IDAHO STATE (11/17/09)
3 PT FG PERCENTAGE	.565	(13-23)	SOUTHERN (11/24/09)
	.563	(9-16)	WEBER STATE (11/27/09)
FREE THROWS MADE	28		WEBER STATE (11/27/09)
	23		ARIZONA STATE (12/08/09)
FREE THROW ATTEMPTS	33		WEBER STATE (11/27/09)
	30		WAGNER (12/17/09)
FREE THROW PERCENTAGE	1.000	(12-12)	vs San Francisco (12/05/09)
	.920	(23-25)	ARIZONA STATE (12/08/09)
REBOUNDS	48		SOUTHERN (11/24/09)
	47		IDAHO STATE (11/17/09)
ASSISTS	27		SOUTHERN (11/24/09)
	22		WAGNER (12/17/09)
STEALS	17		SOUTHERN (11/24/09)
	11		WEBER STATE (11/27/09)
	11		at Hawai`i (11/20/09)
BLOCKED SHOTS	8		WAGNER (12/17/09)
	7		IDAHO STATE (11/17/09)
TURNOVERS	18		at Fresno State (12/12/09)
	14		vs San Francisco (12/05/09)
FOULS	24		BRADLEY BRAVES (11/13/09)
	21		at Utah State (12-02-09)

2009-10 SEASON STATISTICS BYU Cougars High/Low Analysis (as of Dec 17, 2009) All games

Opponent - GAME HIGHS

POINTS	71		at Utah State (12-02-09)
	70		WEBER STATE (11/27/09)
	68		ARIZONA STATE (12/08/09)
	67		at Fresno State (12/12/09)
	65		at Hawai`i (11/20/09)
FIELD GOALS MADE	24		at Fresno State (12/12/09)
	24		WEBER STATE (11/27/09)
FIELD GOAL ATTEMPTS	70		WAGNER (12/17/09)
	60		WEBER STATE (11/27/09)
FIELD GOAL PERCENTAGE	.447	(21-47)	ARIZONA STATE (12/08/09)
	.429	(24-56)	at Fresno State (12/12/09)
3 PT FIELD GOALS MADE	9		WEBER STATE (11/27/09)
	8		ARIZONA STATE (12/08/09)
3 PT FG ATTEMPTS	24		WAGNER (12/17/09)
	21		WEBER STATE (11/27/09)
3 PT FG PERCENTAGE	.429	(9-21)	WEBER STATE (11/27/09)
	.400	(8-20)	ARIZONA STATE (12/08/09)
FREE THROWS MADE	23		at Utah State (12-02-09)
	19		at Hawai`i (11/20/09)
FREE THROW ATTEMPTS	28		at Utah State (12-02-09)
	27		at Hawai`i (11/20/09)
	27		BRADLEY BRAVES (11/13/09)
FREE THROW PERCENTAGE	.821	(23-28)	at Utah State (12-02-09)
	.783	(18-23)	ARIZONA STATE (12/08/09)
REBOUNDS	45		WAGNER (12/17/09)
	37		at Utah State (12-02-09)
	37		WEBER STATE (11/27/09)
	37		at Hawai`i (11/20/09)
ASSISTS	15		at Fresno State (12/12/09)
	15		at Utah State (12-02-09)
	15		at Hawai`i (11/20/09)
STEALS	14		at Fresno State (12/12/09)
	8		WEBER STATE (11/27/09)
	8		SOUTHERN (11/24/09)
BLOCKED SHOTS	5		SOUTHERN (11/24/09)
	4		at Utah State (12-02-09)
TURNOVERS	22		SOUTHERN (11/24/09)
	21		at Fresno State (12/12/09)
FOULS	22		WAGNER (12/17/09)
	22		WEBER STATE (11/27/09)
	22		BRADLEY BRAVES (11/13/09)

2009-10 SEASON STATISTICS BYU Cougars High/Low Analysis (as of Dec 17, 2009) All games

BYU Cougars - GAME LOWS

POINTS	61		at Utah State (12-02-09)
	69		vs San Francisco (12/05/09)
	70		BRADLEY BRAVES (11/13/09)
	72		at Fresno State (12/12/09)
	77		WAGNER (12/17/09)
FIELD GOALS MADE	21		at Utah State (12-02-09)
	22		BRADLEY BRAVES (11/13/09)
FIELD GOAL ATTEMPTS	49		vs San Francisco (12/05/09)
	51		WEBER STATE (11/27/09)
FIELD GOAL PERCENTAGE	.389	(21-54)	at Utah State (12-02-09)
	.400	(22-55)	BRADLEY BRAVES (11/13/09)
3 PT FIELD GOALS MADE	2	,	WAGNER (12/17/09)
	6		at Hawai`i (11/20/09)
	6		at Utah State (12-02-09)
3 PT FG ATTEMPTS	12		WAGNER (12/17/09)
	16		WEBER STATE (11/27/09)
3 PT FG PERCENTAGE	.167	(2-12)	WAGNER (12/17/09)
	.333	(6-18)	at Utah State (12-02-09)
	.333	(8-24)	IDAHO STATE (11/17/09)
FREE THROWS MADE	8	, ,	at Fresno State (12/12/09)
	9		at Hawai`i (11/20/09)
FREE THROW ATTEMPTS	11		at Hawai`i (11/20/09)
	11		SOUTHERN (11/24/09)
FREE THROW PERCENTAGE	.571	(8-14)	at Fresno State (12/12/09)
	.633	(19-30)	WAGNER (12/17/09)
REBOUNDS	27		at Hawai`i (11/20/09)
	27		vs San Francisco (12/05/09)
ASSISTS	8		at Utah State (12-02-09)
	11		BRADLEY BRAVES (11/13/09)
STEALS	4		at Utah State (12-02-09)
	5		BRADLEY BRAVES (11/13/09)
BLOCKED SHOTS	1		ARIZONA STATE (12/08/09)
	3		BRADLEY BRAVES (11/13/09)
	3		at Hawai`i (11/20/09)
	3		SOUTHERN (11/24/09)
	3		WEBER STATE (11/27/09)
	3		at Utah State (12-02-09)
TURNOVERS	6		ARIZONA STATE (12/08/09)
	9		IDAHO STATE (11/17/09)
	9		at Utah State (12-02-09)
FOULS	10		SOUTHERN (11/24/09)
	15		IDAHO STATE (11/17/09)

2009-10 SEASON STATISTICS BYU Cougars High/Low Analysis (as of Dec 17, 2009) All games

Opponent - GAME LOWS

POINTS	43		vs San Francisco (12/05/09)
	51		SOUTHERN (11/24/09)
	53		IDAHO STATE (11/17/09)
	60		BRADLEY BRAVES (11/13/09)
	61		WAGNER (12/17/09)
FIELD GOALS MADE	16		vs San Francisco (12/05/09)
	17		IDAHO STATE (11/17/09)
FIELD GOAL ATTEMPTS	46		vs San Francisco (12/05/09)
	47		ARIZONA STATE (12/08/09)
FIELD GOAL PERCENTAGE	.304	(17-56)	IDAHO STATE (11/17/09)
	.314	(22-70)	WAGNER (12/17/09)
3 PT FIELD GOALS MADE	2		vs San Francisco (12/05/09)
	3		IDAHO STATE (11/17/09)
3 PT FG ATTEMPTS	9		IDAHO STATE (11/17/09)
	11		vs San Francisco (12/05/09)
3 PT FG PERCENTAGE	.182	(2-11)	vs San Francisco (12/05/09)
	.208	(5-24)	WAGNER (12/17/09)
FREE THROWS MADE	7		SOUTHERN (11/24/09)
	9		vs San Francisco (12/05/09)
FREE THROW ATTEMPTS	13		SOUTHERN (11/24/09)
	19		WEBER STATE (11/27/09)
	19		vs San Francisco (12/05/09)
FREE THROW PERCENTAGE	.474	(9-19)	vs San Francisco (12/05/09)
	.538	(7-13)	SOUTHERN (11/24/09)
REBOUNDS	27		ARIZONA STATE (12/08/09)
	28		SOUTHERN (11/24/09)
ASSISTS	8		IDAHO STATE (11/17/09)
	8		SOUTHERN (11/24/09)
STEALS	2		ARIZONA STATE (12/08/09)
	4		at Hawai`i (11/20/09)
	4		vs San Francisco (12/05/09)
BLOCKED SHOTS	0		vs San Francisco (12/05/09)
	1		IDAHO STATE (11/17/09)
TURNOVERS	9		at Utah State (12-02-09)
	12		ARIZONA STATE (12/08/09)
FOULS	13		SOUTHERN (11/24/09)
	15		at Fresno State (12/12/09)

2009-10 SEASON STATISTICS BYU Cougars Player High/Low Analysis (as of Dec 17, 2009) All games

BYU Cougars - INDIVIDUAL GAME HIGHS

PREDETTE, Jammer as Person State (1212/09)	Points	25		FREDETTE, Jimmer vs BRADLEY BRAVES (11/13/09)
PREDETTE, Jimmer vs Idaho State (1117/09)		24		•
FREDETTE, Jimmer at Hawa*I (11/2009)		23		· · · · · · · · · · · · · · · · · · ·
FREDETTE, Jimmer at Hawa*I (11/2009)		22		FREDETTE, Jimmer vs Idaho State (11/17/09)
FREDETTE, Jimmer at Fresno State (12/12/09)		20		·
FREDETTE, Jimmer at Fresno State (12/12/09)	Field Goals Made	9		FREDETTE, Jimmer at Hawai'i (11/20/09)
FREDETTE, Jimmer at Fresno State (12/12/09)		8		FREDETTE, Jimmer at Fresno State (12/12/09)
FG Pct (min 5 made)	Field Goal Att.	18		TAVERNARI, Jonathan vs BRADLEY BRAVES (11/13/09)
3-Point FG Made		16		FREDETTE, Jimmer at Fresno State (12/12/09)
3-Point FG Made 5 EMERY, Jackson vs Arizona State (1208/09) 3-Point FG Att. 9 EMERY, Jackson vs Idaho State (11/17/09) 3-Point FG Att. 9 EMERY, Jackson vs Idaho State (11/17/09) 8 FREDETTE, Jimmer at Fresno State (12/12/09) 8 EMERY, Jackson vs Idaho State (11/17/09) 1000 (2-2) EMERY, Jackson vs Idaho State (11/17/09) 1	FG Pct (min 5 made)	.750	(6-8)	MILES, Chris vs Southern (11/24/09)
Semantic		.714	(5-7)	EMERY, Jackson vs San Francisco (12/05/09)
3-Point FG Att. 9 EMERY, Jackson vs Arizona State (12/08/09) 8 FREDETTE, Jimmer at Fresso State (12/10/09) 8 EMERY, Jackson vs Gabo State (12/10/09) 8 TAVERNARI, Jonathan vs BRADLEY BRAVES (11/13/09) 3-Pt FG Pct (min 2 made) 1.000 (2-2) LOYD, JR., Michael vs Southern (11/24/09) 1.000 (2-2) ABOUO, Charles vs Southern (11/24/09) 1.000 (2-2) LOYD, JR., Michael vs Southern (11/24/09) 1.000 (2-2) LOYD, JR., Michael vs Southern (11/24/09) 1.000 (2-2) LOYD, JR., Michael vs BRADLEY BRAVES (11/13/09) Free Throws Made 12 FREDETTE, Jimmer vs BerbaDLEY BRAVES (11/13/09) Free Throw Att. 14 FREDETTE, Jimmer vs Weber State (11/27/09) Free Throw Att. 14 FREDETTE, Jimmer vs Weber State (11/27/09) FT Pct (min 3 made) 1.000 (10-10) FREDETTE, Jimmer vs Weber State (11/27/09) FT Pct (min 3 made) 1.000 (6-6) HAWS, Tyler vs Arizona State (12/08/09) 1.000 (6-6) HAWS, Tyler vs Arizona State (12/08/09) 1.000 (6-6) HAWS, Tyler vs Arizona State (12/08/09) 1.000 (4-4) TAVERNARI, Jonathan vs Arizona State (12/08/09) 1.000 (4-4) TAVERNARI, Jonathan vs Arizona State (12/08/09) 1.000 (4-4) HAWS, Tyler vs Hawaii (11/20/09) 1.000 (4-4) HAWS, Tyler vs Hawaii (11/20/09) 1.000 (4-4) HAWS, Tyler vs Arizona State (12/08/09) 1.000 (4-4) HAWS, Tyler vs Hawaii (11/20/09) 1.000 (4-4) HAWS, Tyler vs Arizona State (12/08/09) 1.000 (4-4) HAWS, Tyler vs Hawaii (11/20/09) 1.000 (4-4) HAWS, Tyler vs Arizona State (12/12/09) 1.000 (4-5) HARTSOOK, Noah vs Wagner (12/17/09) 1.000 (4-6) HAWS, Tyler vs Arizona State (12/12/09) 1.000 (4-7) HAWS, Tyler vs Arizona State (12/12/09) 1.000 (4-8) HAWS, Tyler vs Arizona State (12/12/09) 1.000 (4-8) HAWS, Tyler vs Arizona State (12/12/09) 1.000 (4-9) HEDETTE, Jimmer	3-Point FG Made	5		EMERY, Jackson vs Arizona State (12/08/09)
Section Sect		5		EMERY, Jackson vs Idaho State (11/17/09)
B	3-Point FG Att.	9		EMERY, Jackson vs Arizona State (12/08/09)
TAVERNARI, Jonathan vs BRADLEY BRAVES (11/13/09)		8		FREDETTE, Jimmer at Fresno State (12/12/09)
3-Pt FG Pct (min 2 made)		8		EMERY, Jackson vs Idaho State (11/17/09)
1,000		8		TAVERNARI, Jonathan vs BRADLEY BRAVES (11/13/09)
1,000	3-Pt FG Pct (min 2 made)	1.000	(2-2)	LOYD, JR., Michael vs Southern (11/24/09)
1,000	·	1.000		
1.000 (2-2) LOYD, JR., Michael at Hawai'i (11/20/09)		1.000		
1.000 (2-2) LOYD, JR., Michael vs BRADLEY BRAVES (11/13/09)		1.000		
Free Throws Made 12 FREDETTE, Jimmer vs BRADLEY BRAVES (11/13/09) Free Throw Att. 14 FREDETTE, Jimmer vs Weber State (11/27/09) Free Throw Att. 14 FREDETTE, Jimmer vs Weber State (11/27/09) Free Throw Att. 10 FREDETTE, Jimmer vs Weber State (11/27/09) FP Ct (min 3 made) 1.000 (10-10) FREDETTE, Jimmer vs Weber State (11/27/09) FT Pct (min 3 made) 1.000 (8-8) FREDETTE, Jimmer vs Weber State (12/08/09) 1.000 (6-6) HAWS, Tyler vs Arizona State (12/08/09) 1.000 (6-6) FREDETTE, Jimmer at Utah State (12-02-09) 1.000 (4-4) TAVERNARI, Jonathan vs Arizona State (12/08/09) 1.000 (4-4) TAVERNARI, Jonathan vs Arizona State (12/08/09) 1.000 (4-4) DAVIES, Brandon vs Weber State (11/27/09) 1.000 (4-4) DAVIES, Brandon vs Weber State (11/27/09) 1.000 (4-4) HAWS, Tyler vs Mazona State (12/12/09) 1.000 (4-4) HAWS, Tyler vs Arizona State (12/12/09) 1.000 (3-3) HAWS, Tyler vs Arizona State (12/12/09) 2.000 HAWS, Tyler vs Arizona S		1.000		
Free Throw Att. 14 FREDETTE, Jimmer vs BRADLEY BRAVES (11/13/09) FT Pct (min 3 made) 1.000 (10-10) FREDETTE, Jimmer vs Weber State (11/27/09) FT Pct (min 3 made) 1.000 (8-8) FREDETTE, Jimmer vs Arizona State (12/08/09) 1.000 (6-6) HAWS, Tyler vs Arizona State (12/08/09) 1.000 (4-4) FREDETTE, Jimmer at Utah State (12-02-09) 1.000 (4-4) FREDETTE, Jimmer vs San Francisco (12/05/09) 1.000 (4-4) PREDETTE, Jimmer vs San Francisco (12/05/09) 1.000 (4-4) PARDETTE, Jimmer vs San Francisco (12/05/09) 1.000 (4-4) DAVIES, Brandon vs Weber State (11/27/09) Rebounds 11 HARTSOCK, Noah at Fresno State (12/12/09) Rebounds 11 HARTSOCK, Noah at Fresno State (12/12/09) Assists 10 FREDETTE, Jimmer vs Southern (11/24/09) Steals 5 EMERY, Jackson vs Southern (11/24/09) Steals 5 EMERY, Jackson vs Southern (11/24/09) Blocked Shots 3 HARTSOCK, Noah vs Wagner (12/17/09) Blocked Shots 3 HARTSOCK, Noah vs Wagner (12/17/09	Free Throws Made	12	, ,	
Free Throw Att. 14 FREDETTE, Jimmer vs BRADLEY BRAVES (11/13/09) FT Pct (min 3 made) 1.000 (10-10) FREDETTE, Jimmer vs Weber State (11/27/09) FT Pct (min 3 made) 1.000 (8-8) FREDETTE, Jimmer vs Arizona State (12/08/09) 1.000 (6-6) HAWS, Tyler vs Arizona State (12/08/09) 1.000 (4-4) FREDETTE, Jimmer at Utah State (12-02-09) 1.000 (4-4) FREDETTE, Jimmer vs San Francisco (12/05/09) 1.000 (4-4) FREDETTE, Jimmer vs San Francisco (12/05/09) 1.000 (4-4) PARDETTE, Jimmer vs San Francisco (12/05/09) 1.000 (4-4) PARDETTE, Jimmer vs San Francisco (12/05/09) 1.000 (4-4) PARDETTE, Jimmer vs San Francisco (12/05/09) Rebounds 11 HARTSOCK, Noah vs Wagner (12/17/09) Assists 10 FREDETTE, Jimmer vs Southern (11/24/09) Assists 10 FREDETTE, Jimmer vs Southern (11/24/09) Steals 5 EMERY, Jackson vs Southern (11/24/09) Steals 4 EMERY, Jackson vs Southern (11/24/09) Blocked Shots 3 HARTSOCK, Noah vs Wagner (12/17/09)		10		,
TP Ct (min 3 made)	Free Throw Att.	14		
FT Pct (min 3 made)		10		
1.000 (8-8) FREDETTE, Jimmer vs Arizona State (12/08/09) 1.000 (6-6) HAWS, Tyler vs Arizona State (12/08/09) 1.000 (6-6) FREDETTE, Jimmer at Utah State (12-02-09) 1.000 (4-4) TAVERNARI, Jonathan vs Arizona State (12/08/09) 1.000 (4-4) FREDETTE, Jimmer vs San Francisco (12/05/09) 1.000 (4-4) DAVIES, Brandon vs Weber State (11/27/09) 1.000 (4-4) HAWS, Tyler at Hawaii (11/20/09) 1.000 (3-3) HAWS, Tyler vs Wagner (12/17/09) 1.000 (3-3) HAWS, Tyler vs Arizona State (12/08/09) Assists	FT Pct (min 3 made)	1.000	(10-10)	
1.000	, ,	1.000	(8-8)	· · · · ·
1.000 (6-6) FREDETTE, Jimmer at Utah State (12-02-09)		1.000	(6-6)	
1.000		1.000		FREDETTE, Jimmer at Utah State (12-02-09)
1.000		1.000		
1.000		1.000		
1.000		1.000		
1.000 (3-3) HAWS, Tyler vs Wagner (12/17/09)		1.000		
Rebounds 11 HARTSOCK, Noah at Fresno State (12/12/09) Assists 10 FREDETTE, Jimmer vs Southern (11/24/09) Steals 8 FREDETTE, Jimmer at Hawai'i (11/20/09) Steals 5 EMERY, Jackson vs Southern (11/24/09) 4 EMERY, Jackson vs San Francisco (12/05/09) 4 EMERY, Jackson vs San Francisco (12/05/09) 4 FREDETTE, Jimmer vs Southern (11/24/09) Blocked Shots 3 HARTSOCK, Noah vs Wagner (12/17/09) 2 EMERY, Jackson vs Wagner (12/17/09) 2 EMERY, Jackson vs Wagner (12/17/09) 2 MILES, Chris at Fresno State (12/12/09) 2 HARTSOCK, Noah vs San Francisco (12/05/09) 2 HARTSOCK, Noah at Utah State (12-02-09) 2 HAWS, Tyler vs Idaho State (11/17/09) 3 HARTSOCK, Noah vs Idaho State (11/17/09) 4 HARTSOCK, Noah vs Idaho State (11/17/09) 5 FREDETTE, Jimmer at Fresno State (12/12/09)		1.000		·
11	Rebounds	11	` ,	
Assists 10 FREDETTE, Jimmer vs Southern (11/24/09) 8 FREDETTE, Jimmer at Hawai'i (11/20/09) Steals 5 EMERY, Jackson vs Southern (11/24/09) 4 EMERY, Jackson at Fresno State (12/12/09) 4 EMERY, Jackson vs San Francisco (12/05/09) 4 FREDETTE, Jimmer vs Southern (11/24/09) Blocked Shots 3 HARTSOCK, Noah vs Wagner (12/17/09) 2 EMERY, Jackson vs Wagner (12/17/09) 2 EMERY, Jackson vs Wagner (12/17/09) 4 FREDETTE, Jimmer vs Southern (11/24/09) 4 FREDETTE, Jimmer vs Southern (11/24/09) 4 HARTSOCK, Noah vs Wagner (12/17/09) 4 HARTSOCK, Noah vs Ban Francisco (12/05/09) 4 HARTSOCK, Noah at Utah State (12-02-09) 4 HAWS, Tyler vs Idaho State (11/17/09) Turnovers 7 FREDETTE, Jimmer at Fresno State (12/12/09) 5 FREDETTE, Jimmer vs San Francisco (12/05/09)		11		
Steals 5 EMERY, Jackson vs Southern (11/24/09) 4 EMERY, Jackson at Fresno State (12/12/09) 4 EMERY, Jackson vs San Francisco (12/05/09) 4 EMERY, Jackson vs Southern (11/24/09) Blocked Shots 3 HARTSOCK, Noah vs Wagner (12/17/09) 2 EMERY, Jackson vs Wagner (12/17/09) 2 MILES, Chris at Fresno State (12/12/09) 2 HARTSOCK, Noah vs San Francisco (12/05/09) 2 HARTSOCK, Noah at Utah State (12-02-09) 4 HARTSOCK, Noah vs Idaho State (11/17/09) 5 FREDETTE, Jimmer at Fresno State (12/12/09) 6 FREDETTE, Jimmer vs San Francisco (12/05/09)	Assists	10		
Steals 5 EMERY, Jackson vs Southern (11/24/09) 4 EMERY, Jackson vs San Francisco (12/05/09) 4 EMERY, Jackson vs Southern (11/24/09) Blocked Shots 3 HARTSOCK, Noah vs Wagner (12/17/09) 2 EMERY, Jackson vs Wagner (12/17/09) 2 MILES, Chris at Fresno State (12/12/09) 2 HARTSOCK, Noah vs San Francisco (12/05/09) 2 HARTSOCK, Noah at Utah State (12-02-09) 4 HAWS, Tyler vs Idaho State (11/17/09) 2 HARTSOCK, Noah vs Idaho State (11/17/09) 5 FREDETTE, Jimmer at Fresno State (12/12/09) 5 FREDETTE, Jimmer vs San Francisco (12/05/09)				
4 EMERY, Jackson at Fresno State (12/12/09) 4 EMERY, Jackson vs San Francisco (12/05/09) 4 FREDETTE, Jimmer vs Southern (11/24/09) Blocked Shots 3 HARTSOCK, Noah vs Wagner (12/17/09) 2 EMERY, Jackson vs Wagner (12/17/09) 2 MILES, Chris at Fresno State (12/12/09) 2 MARTSOCK, Noah vs San Francisco (12/05/09) 4 HARTSOCK, Noah at Utah State (12-02-09) 4 HAWS, Tyler vs Idaho State (11/17/09) 5 FREDETTE, Jimmer at Fresno State (12/12/09) 5 FREDETTE, Jimmer vs San Francisco (12/05/09)	Steals			
4 EMERY, Jackson vs San Francisco (12/05/09) 4 FREDETTE, Jimmer vs Southern (11/24/09) Blocked Shots 3 HARTSOCK, Noah vs Wagner (12/17/09) 2 EMERY, Jackson vs Wagner (12/17/09) 2 MILES, Chris at Fresno State (12/12/09) 2 HARTSOCK, Noah vs San Francisco (12/05/09) 4 HARTSOCK, Noah at Utah State (12-02-09) 5 HARTSOCK, Noah vs Idaho State (11/17/09) 4 Turnovers 7 FREDETTE, Jimmer at Fresno State (12/12/09) 5 FREDETTE, Jimmer vs San Francisco (12/05/09)		4		
Blocked Shots 3		4		
Blocked Shots 3		4		
2 EMERY, Jackson vs Wagner (12/17/09) 2 MILES, Chris at Fresno State (12/12/09) 2 HARTSOCK, Noah vs San Francisco (12/05/09) 2 HARTSOCK, Noah at Utah State (12-02-09) 2 HAWS, Tyler vs Idaho State (11/17/09) 2 HARTSOCK, Noah vs Idaho State (11/17/09) Turnovers 7 FREDETTE, Jimmer at Fresno State (12/12/09) 5 FREDETTE, Jimmer vs San Francisco (12/05/09)	Blocked Shots	3		
2 MILES, Chris at Fresno State (12/12/09) 2 HARTSOCK, Noah vs San Francisco (12/05/09) 2 HARTSOCK, Noah at Utah State (12-02-09) 2 HAWS, Tyler vs Idaho State (11/17/09) 2 HARTSOCK, Noah vs Idaho State (11/17/09) Turnovers 7 FREDETTE, Jimmer at Fresno State (12/12/09) 5 FREDETTE, Jimmer vs San Francisco (12/05/09)		2		
2 HARTSOCK, Noah vs San Francisco (12/05/09) 2 HARTSOCK, Noah at Utah State (12-02-09) 2 HAWS, Tyler vs Idaho State (11/17/09) 2 HARTSOCK, Noah vs Idaho State (11/17/09) Turnovers 7 FREDETTE, Jimmer at Fresno State (12/12/09) 5 FREDETTE, Jimmer vs San Francisco (12/05/09)				
2 HARTSOCK, Noah at Utah State (12-02-09) 2 HAWS, Tyler vs Idaho State (11/17/09) 2 HARTSOCK, Noah vs Idaho State (11/17/09) Turnovers 7 FREDETTE, Jimmer at Fresno State (12/12/09) 5 FREDETTE, Jimmer vs San Francisco (12/05/09)				· · · · · · · · · · · · · · · · · · ·
HAWS, Tyler vs Idaho State (11/17/09) HARTSOCK, Noah vs Idaho State (11/17/09) Turnovers 7 FREDETTE, Jimmer at Fresno State (12/12/09) FREDETTE, Jimmer vs San Francisco (12/05/09)				
HARTSOCK, Noah vs Idaho State (11/17/09) Turnovers 7 FREDETTE, Jimmer at Fresno State (12/12/09) 5 FREDETTE, Jimmer vs San Francisco (12/05/09)				
Turnovers 7 FREDETTE, Jimmer at Fresno State (12/12/09) 5 FREDETTE, Jimmer vs San Francisco (12/05/09)				
5 FREDETTE, Jimmer vs San Francisco (12/05/09)	Turnovers			·
				·
	Fouls			·

4	MILES, Chris vs Arizona State (12/08/09)
4	MILES, Chris vs San Francisco (12/05/09)
4	ABOUO, Charles at Utah State (12-02-09)
4	EMERY, Jackson at Utah State (12-02-09)
4	MILES, Chris at Utah State (12-02-09)
4	EMERY, Jackson vs Weber State (11/27/09)
4	TAVERNARI, Jonathan vs Weber State (11/27/09)
4	HAWS, Tyler vs Idaho State (11/17/09)
4	EMERY, Jackson vs Idaho State (11/17/09)
4	DAVIES, Brandon vs BRADLEY BRAVES (11/13/09)
4	EMERY, Jackson vs BRADLEY BRAVES (11/13/09)

2009-10 SEASON STATISTICS BYU Cougars Opponent High/Low Analysis (as of Dec 17, 2009) All games

OPPONENT INDIVIDUAL GAME HIGHS

Points	23		LILLARD, Damian vs Weber State (11/27/09)
	22		Glasser, Derek vs Arizona State (12/08/09)
	22		Quayle, Jared at Utah State (12-02-09)
	21		Smith, Greg at Fresno State (12/12/09)
	16		Seay, Sylvester at Fresno State (12/12/09)
	16		HUGHEY, Lindsey vs Weber State (11/27/09)
	16		Roberts, Chris vs BRADLEY BRAVES (11/13/09)
Field Goals Made	8		Smith, Greg at Fresno State (12/12/09)
	8		LILLARD, Damian vs Weber State (11/27/09)
Field Goal Att.	17		WILLIAMS, Jazz vs Southern (11/24/09)
	16		Smith, Greg at Fresno State (12/12/09)
	16		LILLARD, Damian vs Weber State (11/27/09)
FG Pct (min 5 made)	.714	(5-7)	DIARRA, Moustapha vs San Francisco (12/05/09)
	.714	(5-7)	Mayen, Adhar at Hawai`i (11/20/09)
	.714	(5-7)	Roberts, Chris vs BRADLEY BRAVES (11/13/09)
3-Point FG Made	4	(/	Kuksiks, Rihards vs Arizona State (12/08/09)
o i omiti di mado	4		LILLARD, Damian vs Weber State (11/27/09)
	4		HUGHEY, Lindsey vs Weber State (11/27/09)
3-Point FG Att.	8		CONRAD, Ryan vs Wagner (12/17/09)
5 · 5 · · · · · · · · · · · · · · · · ·	8		Kuksiks, Rihards vs Arizona State (12/08/09)
	8		LILLARD, Damian vs Weber State (11/27/09)
3-Pt FG Pct (min 2 made)	.800	(4-5)	HUGHEY, Lindsey vs Weber State (11/27/09)
5 · · · · 5 · · 6 · (······ 2 · · · · · · · ·)	.667	(2-3)	CALOIARO, Angelo vs San Francisco (12/05/09)
	.667	(2-3)	Thompson, Hiram at Hawai'i (11/20/09)
Free Throws Made	11	(= 0)	Quayle, Jared at Utah State (12-02-09)
	7		Glasser, Derek vs Arizona State (12/08/09)
	7		Thompson, Hiram at Hawai'i (11/20/09)
Free Throw Att.	13		Quayle, Jared at Utah State (12-02-09)
	8		Glasser, Derek vs Arizona State (12/08/09)
	8		BLACKWELL, Perris vs San Francisco (12/05/09)
	8		Roberts, Chris vs BRADLEY BRAVES (11/13/09)
FT Pct (min 3 made)	1.000	(7-7)	Thompson, Hiram at Hawai'i (11/20/09)
,	1.000	(6-6)	Maniscalco, Sam vs BRADLEY BRAVES (11/13/09)
	1.000	(5-5)	George, Paul at Fresno State (12/12/09)
	1.000	(4-4)	Bendall, Nate at Utah State (12-02-09)
	1.000	(3-3)	Wesley, Tai at Utah State (12-02-09)
	1.000	(3-3)	LILLARD, Damian vs Weber State (11/27/09)
	1.000	(3-3)	Warren, Andrew vs BRADLEY BRAVES (11/13/09)
Rebounds	11	(/	MONROE, Demetrius vs Idaho State (11/17/09)
	10		Bendall, Nate at Utah State (12-02-09)
	10		Balocka, Petras at Hawai'i (11/20/09)
Assists	7		WALLS, Nick vs Southern (11/24/09)
	5		George, Paul at Fresno State (12/12/09)
	5		Glasser, Derek vs Arizona State (12/08/09)
	5		Williams, Pooh at Utah State (12-02-09)
	5		Thompson, Hiram at Hawaii (11/20/09)
Steals	6		George, Paul at Fresno State (12/12/09)
	3		Shepp, Steven at Fresno State (12/12/09)
	3		Sperling, Brandon at Fresno State (12/12/09)
	3		LILLARD, Damian vs Weber State (11/27/09)
Blocked Shots	2		MORRIS, Trevor vs Weber State (11/27/09)
	2		DOGGETT,Quinton vs Southern (11/24/09)
Turnovers	7		Seay, Sylvester at Fresno State (12/12/09)
			:

	6	WALLS, Nick vs Southern (11/24/09)
	6	Thompson, Hiram at Hawai'i (11/20/09)
Fouls	5	George, Paul at Fresno State (12/12/09)
	5	Abbott, Ty vs Arizona State (12/08/09)
	5	Bendall, Nate at Utah State (12-02-09)