

# BYU COUGAR BASKETBALL

# **Game 12 — BYU vs. Nevada**

#### **2009-10 SCHEDULE**

NOVEMBER		
5 (Thu.)	Trinity Western (Exh-BYUTV)	W, 74-56
10 (Tue.)	Central Wash. (Exh-BYUTV)	W, 82-46
13 (Fri.)	Bradley^ (The Mtn.)	W, 70-60
17 (Tue.)	Idaho State	W, 87-53
20 (Fri.)	@ Hawai'i (KFVE - TV)	W, 83-65
24 (Tue.)	Southern	W, 107-51
27 (Fri )	Weber State (The Mtn.)	W. 87-70

#### DECEMBER

2	[VVed.]	@ Utah State (The CW3U)	L, 61-/1
5	(Sat.)	vs. San Francisco (BYUTV/KJZZ)	W, 69-43
	(Energy	Solutions Arena)	
8	(Tue.)	Arizona State (The Mtn.)	W, 81-68
12	(Sat.)	@ Fresno State (KJZZ)	W, 72-67
17	(Thu.)	Wagner* (BYUTV)	W, 77-61
19	(Sat.)	Eastern Washington* (BYUTV)	W, 91-34
22	(Tue.)	vs. Nevada~ (BYUTV)	12 p.m.
23	(Wed.)	vs. Nebraska or Tulsa~ (BYUTV)	5 or 7:30 p.m.
28	(Mon )	@ Arizona# (FCS)	7 n m

#### JANUARY

2	(Sat.)	Eastern New Mexico	7 p.m.
6	(Wed.)	UNLV (The Mtn.)	8 p.m.
9	(Sat.)	@ UTEP	7 p.m.
13	(Wed.)	@ Air Force (The Mtn.)	6 p.m.
16	(Sat.)	Colorado State (The Mtn.)	4 p.m.
20	(Wed.)	Wyoming (The Mtn.)	6 p.m.
23	(Sat.)	@ San Diego State (The Mtn.)	7 p.m.
27	(Wed.)	New Mexico (The Mtn.)	8 p.m.
30	(Sat.)	Utah (The Mtn.)	7 p.m.

#### FEBRUARY

2	(Tue.)	TCU (The Mtn.)	7 p.m.
		@ UNLV (VERSUS)	1 p.m.
13	(Sat.)	Air Force (The Mtn.)	4 p.m.
17	(Wed.)	@ Colorado State (The Mtn.)	6 p.m.
20	(Sat.)	@ Wyoming (The Mtn.)	4 p.m.
24	(Wed.)	San Diego State (CBS C)	7 p.m.
27	(Sat.)	New Mexico (VERSUS)	2 p.m.

#### MARCH

3 (Wed.)	@ Utah (CBS C)	7 p.m.
6 (Sat.)	@ TCU (The Mtn.)	5 p.m.
10-13	@ MWC Basketball Tournament	TBA
	(The Mtn /CBS C /VEDSUS)	

- ^ Mountain West-Missouri Valley Challenge
- \* Las Vegas Classic Marriott Center
- ~ Las Vegas Classic Orleans Arena
- # Fiesta Bowl Classic

#### **HOOPTV LAS VEGAS CLASSIC: BYU TO TAKE ON NEVADA**

BYU men's basketball [10-1] will look to extend its five-game winning streak when it faces Nevada [6-4] in the HoopTV Las Vegas Classic on Tuesday, Dec. 22, at noon PST at the Orleans Arena in Las Vegas. Tuesday's game can be heard live on KSL Newsradio beginning with the pregame show at 11 a.m. PST on 102.7 FM and 1160 AM or via the Internet at KSL.com. The game will be televised live on BYU TV and ESPN Full Court, and broadcast live online at BYU.tv, ESPN360.com and HoopTV.net.

#### **UP NEX**

The Cougars play their second game of the Las Vegas Classic on Wednesday, Dec. 23, against Tulsa or Nebraska. A BYU win and the Cougars play at 7:30 p.m. PST. A loss puts the Cougars in the 5 p.m. game. Listen to the game live on the radio beginning with the pregame show an hour before tipoff on KSL Newsradio 102.7 FM and 1160 AM or via the Internet at KSL.com. The game will be broadcast live on BYU TV and online at BYU.tv and HoopTV.net.

#### **COUGAR OUICK HITS**

- Jimmer Fredette is shooting .925 from the free throw line to lead the Mountain West Conference. He has hit 62-of-65 since missing his first two attempts this season and hit 39-straight at one point, a BYU record.
- Fredette's streak of double figure scoring ended when he netted nine points against Wagner. He continues to lead the MWC in scoring at 17.9 points per game.
- Since Rose took over as head coach of BYU basketball, the Cougars are 68-3 (.958) in the Marriott Center, including a 53-game winning streak from 2005 to 2008 the longest in school history. With the win over Eastern Washington, the Cougars have a 13-game home winning streak.
- Two-time MWC Coach of the Year Dave Rose has guided BYU to three-straight MWC regular season titles and three-straight trips to the NCAA Tournament. Under Rose, BYU also has four-straight 20-win seasons and four-straight postseason appearances. At 107-35 (.753) overall, he reached 100 wins faster than any other coach in BYU history. Roger Reid held the previous record, reaching 100 wins in 143 games.
- Senior forward Jonathan Tavernari became BYU's all-time leader in three-pointers with two treys vs. San Francisco to give him 214. He is now at 218 after hitting one vs. Eastern Washington. He is also climbing the lists for points (20th with 1,271) and steals (T6th with 128).

# BYU GAME #12 FAST FACTS BYU (10-1)



# vs. Nevada (6-4)

Tuesday, Dec. 22, 2009 Orleans Arena (9,500) Las Vegas 12 p.m. PST



Coaches..... BYU, Dave Rose (107-35 in fifth season; same overall)

Nevada, David Carter (6-4 in first season; same overall)

Series...... BYU leads the all-time series 11-6, with Nevada winning the last meeting 79-77 in 1995

TV.....Live on BYU TV

Radio . . . . . . KSL Newsradio (102.7 FM/1160 AM and online at KSL.com) and the Cougar Sports Network

[11 a.m. PST pregame show — Greg Wrubell, play-by-play; Mark Durrant, game analysis]

Web . . . . . Live stats links are available on the basketball schedule page at

www.byucougars.com/basketball\_m/

ı	3YU'S	YU'S PROBABLE STARTERS								
ı	POS.	#	NAME	HT.	WT.	YR.	HOMETOWN / LAST TEAM	PPG	RPG	NOTE
C	3	32	Jimmer Fredette	6-2	195	Jr.	Glens Falls, N.Y. / Glens Falls HS	17.9	3.0	Had 20 points, 6 assists and 2 steals vs. Eastern Washington
C	3	4	Jackson Emery	6-3	185	Jr.	Alpine, Utah / Lone Peak HS	11.5	4.0	Totaled 15 points, 7 boards, 4 assists and 3 steals vs. Eastern Wash.
C	3	23	Tyler Haws	6-5	200	Fr.	Alpine, Utah / Lone Peak HS	10.8	4.5	Scored 14 points to go with 7 boards and 3 steals vs. Eastern Wash.
F	=	34	Noah Hartsock	6-8	215	So.	Bartlesville, Okla. / Bartlesville HS	6.4	5.1	Had 12 points, 8 boards, 4 assists and 3 blocks vs. Wagner
F	-/C	54	Chris Miles	6-11	235	Sr.	Provo, Utah / Timpview HS	5.4	3.5	Had 6 points, 3 boards, 2 blocks and 2 steals vs. Eastern Washington
(	)FF T	HE B	ENCH							
F	=	0	Brandon Davies	6-9	230	Fr.	Provo, Utah / Provo HS	4.4	2.8	Had a career-high 12 points on 5-of-5 shooting vs. Eastern Washington
C	3/F	1	Charles Abouo	6-5	210	So.	Abidjan, Cote d'Ivoire/ Brewster Academy	5.0	2.6	Posted 9 points, 2 boards and 2 assists vs. Eastern Washington
C	3	2	Lamont Morgan, Jr.	5-10	170	Sr.	Pomona, Calif. / Saddleback CC	2.2	0.6	Had 5 points, 2 assists and 2 boards vs. Wagner
C	3	10	Michael Loyd, Jr.	6-1	170	So.	Las Vegas, Nev. / Palo Verde HS	4.2	1.3	Had a career-best 5 boards and 4 assists vs. Eastern Washington
F	=	12	Logan Magnusson	6-6	210	Jr.	Heber City, Utah / Salt Lake CC	0.6	1.6	Made a three and had a career-best 5 boards vs. Southern
C	3/F	13	Brock Zylstra	6-6	205	Fr.	La Verne, CA / Bonita HS	8.0	0.6	Had a career-high 4 boards vs. Eastern Washington
F	-/C	15	James Anderson	6-10	230	So.	Page, Ariz. / Page HS	1.6	1.8	Posted season highs of 7 points and 5 boards vs. Wagner
F	=	45	Jonathan Tavernari	6-6	215	Sr.	Sao Bernardo, Brazil / Bishop Gorman HS	10.4	4.5	Had 14 points, 4 boards and a steal vs. Wagner

#### **BYU SERIES RECORD VS. NEVADA**

Overall Series Record: BYU leads 11-6
BYU Record in Provo: 5-1
BYU Record at Nevada: 2-5
BYU Record at Nevada: 2-5
BYU Record at Nevada: 2-5
BYU Record Under Dave Rose: 0-0
BYU Record in Overtime Games: N/A
Longest BYU Win Streak: 5 [1930-37]
Longest Nevada Win Streak: 3 [1946-48]
Largest BYU Margin of Victory: 32, 76-44 in 1942
Largest Nevada Margin of Victory: 34, 100-66 in 1977
Most Points Scored by BYU: 96 in 1994
Most Points Scored by Nevada: 100 in 1977

1-10-30	Nevada-Reno	44-26	W
1-11-30	Nevada-Reno	46-35	W
1-8-37	at Nevada	42-38	W
1-9-37	at Nevada	36-24	W
12-30-37	Nevada	49-45	Ŵ
1-7-38	Nevada	42-44	L
1-2-42	vs. Nevada	65-31	W
1-3-42	vs. Nevada	76-44	W
12-21-46	at Nevada+	32-50	L
1-2-48	at Nevada	44-45	ī
1-3-48	at Nevada	57-64	ī
1-3-49	vs. Nevada*	59-56	w
1-4-49	vs. Nevada*	61-57	W
12-19-75	Nevada-Reno	85-76	W
11-29-77	at Nevada-Reno	66-100	L
12-3-94	Nevada-Reno	96-80	W
11-28-95	at Nevada-Reno	77-79	i
	+Reno Tournament	,,,,	_
	THEND LUURNAMENT		

<sup>\*</sup>Los Angeles Invitational

#### **LOOKING AT NEVADA**

Nevada is 6-4 on the season and has won its last four games, including victories over Fresno Pacific, South Dakota State, Eastern Washington and Wagner. The Wolfpack have defeated Eastern Washington and Wagner as part of the HoopTV Las Vegas Classic. Prior to the four-game streak Nevada had lost three-straight at VCU, at North Carolina and at Pacific. Forward Luke Babbitt leads the Wolfpack, averaging a double-double with 19.1 points and 10.0 boards. Three others average double-figure scoring, including Armon Johnson (15.8), Brandon Fields (14.4) and Joey Shaw (11.9). Johnson also leads the team in assists at 5.3 per game. Dario Hunt is the fifth starter and he averages 7.6 boards and 2.4 blocks per game. The starters account for 83.4 percent of the team's scoring. Nevada averages 79.7 points per game as a team while shooting 48.2 percent from the field. Wolfpack opponents average 74.4 points and shoot .432 from the field. Nevada holds a +7.1 rebounding edge (41.4-34.3) over its opponents. Head coach David Carter is in his first season as an NCAA Division I head coach.

#### **NEVADA'S PROBABLE STARTERS**

Pos.	#	Name	Ht.	Wt.	Yr.	PPG	RPG
G	23	Armon Johnson	6-3	195	Jr.	15.8	3.6
G	0	Brandon Fields	6-4	190	Sr.	14.4	5.0
F	3	Joey Shaw	6-6	210	Sr.	11.9	5.7
F	44	Dario Hunt	6-8	230	So.	5.3	7.6
F	5	Luke Babbitt	6-9	225	So.	19.1	10.0

#### NEVADA'S LAST OUTING — NEVADA DOWNS WAGNER 74-61

RENO, Nev. (AP) - Sophomore Luke Babbitt scored 17 points to lead Nevada past Wagner 74-61 on Saturday. Junior Armon Johnson added 12 points and seniors Brandon Fields and Joey Shaw added 11 each for the Wolf Pack (6-4). Chris Martin had 21 points and Michael Orock 15 for the Seahawks (1-9). Nevada led 34-32 with 19 minutes to play before Babbitt sparked a 20-8 run over the next eight minutes. His 3-pointer gave the Wolf Pack a 54-40 lead with 10:43 left. The Wolf Pack's largest lead was 18 points, 63-45, with 6:56 left. Wagner rallied against Nevada's reserves in the final three minutes, but could get no closer than eight points at 69-61 on a steal and layup by Martin with 1:52 left.

#### **SERIES NOTES**

Tuesday's game will be the 18th meeting between BYU and Nevada with the Cougars leading the series 11-6, including 4-0 at neutral sites. The game will be the first meeting since Nov. 28, 1995, a game Nevada won 79-77.

#### COMPARING THE STATS — BYU VS. NEVADA

Season Averages Overall	BYU	NEVADA
Points Scored/Game	80.5	79.7
Points Allowed/Game	58.5	74.4
Rebounds/Game	37.8	41.4
Assists/Game	16.6	14.5
Steals/Game	9.3	5.3
Blocks/Game	4.0	5.0
Turnovers	11.4	13.4
FG Percentage	.488	.482
FG Percentage Defense	.366	.432
3FG Percentage	.399	.308
3FG/Game	7.5	5.2
3FG Percentage Defense	.311	.329
FT Percentage	.786	.718

#### **HOOPTV LAS VEGAS CLASSIC SCHEDULE**

#### Dec. 22 (All Times Pacific)

12 p.m. Nevada vs. BYU
2:30 p.m. Nebraska vs. Tulsa
5 p.m. Jackson State vs. Wagner

7:30 p.m. Eastern Washington vs. Chicago State



12 p.m. Loser Jackson State/Wagner vs. Loser Eastern Wash./Chicago State
2:30 p.m. Winner Jackson State/Wagner vs. Winner Eastern Wash./Chicago State

5 p.m. Loser Nevada/BYU vs. Loser Nebraska/Tulsa 7:30 p.m. Winner Nevada/BYU vs. Winner Nebraska/Tulsa



#### **MEDIA RELATIONS INFORMATION**

Basketball Media Relations Director: Kyle Chilton Office: (801) 422-4909; Cell: (801) 372-2080 Email: kyle\_chilton@byu.edu

Assistant Basketball Media Relations: Jordan Christiansen Office: (801) 422-8999; Cell: (801) 717-5217 Email: mtrack\_sid@byu.edu

Associate AD/Communications: Duff Tittle Office: (801) 422-8948; Cell: (801) 372-4401 Email: duff\_tittle@byu.edu

Athletic Communications Fax: (801) 422-0633 Mailing Address: 30 SFH, Provo, UT 84602-2239 Marriott Center Pressrow Phone: (801) 422-3675

#### 2009-10 BYU QUICK FACTS

#### **BYU - UNIVERSITY INFO**

Location: Provo, Utah 84602 Elevation: 4,553 feet Enrollment: 29,854 (Daytime) Founded: October 15, 1875

Owned: The Church of Jesus Christ of Latter-day Saints

Nickname: Cougars Mascot: Cosmo Colors: Blue & White

Arena (capacity): Marriott Center (22,700)

Conference: Mountain West

President: Cecil O. Samuelson (Utah, 1966) Athletic Director: Tom Holmoe (BYU, 1983)

Athletic Website: byucougars.com Tickets: 422-BYU1 or 1-800-322-BYU1

#### **BYU COACHING STAFF**

Head Coach: Dave Rose
Alma Mater (year): Houston [1983]
Record at School (years): 107-35 [5th year]
Career Div. I Record (years): same
Office phone for head coach: Call SID
Best time/day to reach coach: Call SID
Basketball Office Fax: (801) 422-5965
Associate Head Coach (Alma Mater, year)
Dave Rice (UNLV, 1991)

Assistant Coaches (Alma Mater, year)
John Wardenburg (BYU, 1986)

Terry Nashif (BYU, 2005)

Dir. of Basketball Operations: Tim LaComb (Utah, 2006)

#### BYU TEAM INFO

2008-09 Overall Record: 25-8 Conference Record/Finish: 12-4 (T1st Mountain West) 2009 Postseason: NCAA, 0-1, lost vs. Texas A&M, 66-79 2009 Final National Ranking: NR Starters Returning/Lost: 4/1

Lettermen Returning/Lost: 9\*/4

Newcomers: 3

\*Includes one letterwinner returning who did not play in games last year

#### **BYU HISTORY**

First Year of Basketball: 1903
Overall All-Time Record: 1588-995 (.614)
Winning Seasons: 86 (last 2009)
Conference Championships: 28 (last 2009)
Postseason Appearances (record): 34 (23-35)
Total NCAA Appearances (record): 24 (11-27)
Last NCAA Appearance: 2009
Result: (0-1) Lost, NCAA First Round (Philadelphia)
vs. Texas A&M, 66-79
Total NIT Appearances (Record): 10 (12-8)
Last NIT Appearance: 2006

Result: (0-1) lost at Houston, 77-67

In the Marriott Center: 440-118 (.789)

#### BYU'S LAST OUTING — COUGARS RACE PAST EASTERN WASHINGTON

PROVO, Utah (Dec. 19, 2009) - Thanks to a record-setting first half and explosive playing on both ends of the court, BYU beat Eastern Washington 91-34, the biggest win over a Division I opponent in school history. The fact that this victory comes on BYU head coach Dave Rose's birthday makes it all that much sweeter. "I was extremely proud at how we kept progressively getting better throughout the first half, and through the whole game in general," said BYU Head Coach Dave Rose. "Our first half was one of the best halves I have seen this team play in a long time. This is definitely the best this team has played on my birthday." It took the Cougars literally only a few seconds to find their groove in the beginning, but once they settled in, everything seemed to fall into place and in the basket. After Eastern Washington [4-7] scored the first two points of the game, BYU (10-1) answered back with 33 unanswered points over a span of 10:02 and ended after a pair of Eagle free throws. This 33-0 scoring run is the largest run the Cougars have had under Coach Rose. After the Cougars' scoring drive went dry, the game went back and forth for the remainder of the first half, but BYU still outscored the Eagles 22-12. BYU shot 68.8 percent from the field, 62.5 percent from behind the arc, and 75 percent from the line in the first period. The first half ended with BYU ahead by 41 points, 55-14. All told 11 BYU players saw minutes in the first half and seven scored. The Cougars were lead by Jimmer Fredette and Tyler Haws with 16 and 12 points, respectively. BYU also came away with seven steals in the half with Jackson Emery taking two and Haws with three. The second half showed more of the same Cougar team as they dominated on the boards, defense and scoring. BYU played selfless basketball as 13 out of 14 players scored and four Cougars finished in double figures. Fredette ended with 20, Emery with 15, Haws, 14, and Brandon Davies with a career-high 12. "We played a united game today and did a great job at taking them out of their rhythm," Rose said. "This is just one of those games where we were just really dialed in as a team."

#### WHAT WAS SAID AFTER THE GAME ...

#### BYU Head Coach Dave Rose

- "This is definitely the best this team has played on my birthday."
- "I was really pleased with how we came out to start the game. We played well defensively and played focused throughout the whole game. We played relaxed and confident, which are two crucial components to playing a solid game."
- "We played united and did a great job at taking them out of their game plan. We stuck to our game plan and held them to one shot per possession."
- "I was extremely proud at how we kept progressively getting better throughout the first half, and through the game in general. This has to be one of the best halfes I have seen this team play yet."
- "We covered our defense well and helped out where help was needed. We also had some really big offensive plays, and were fortunate to get our own rebound at times."
- "Eastern Washington is a great team, and I don't feel that the numbers from the final box really tell this story. This was just one of those games where we were just really dialed in as a team."

#### Eastern Washington Head Coach Kirk Earlywine

- "In most games where you don't play well you can at least take something and make a positive spin, but I can't think of one thing."
- "They looked pretty good to me. They were much crisper, much sharper and we knew they'd play well."

#### **BYU NOTES FROM LAST OUTING**

#### Player Notes

- Tyler Haws began the game 5-of-5, including 2-of-2 from downtown, scoring 12 points early in the first half.
   He finished the game with 14 points, seven rebounds and three steals.
- Brandon Davies had a career high 12 points, shooting a perfect 5-of-5. Brock Zylstra had a career high 4 rehounds
- Tyler Haws set a new career high with 3 steals. Jackson Emery tied a career high with 7 rebounds.
- Michael Loyd, Jr., had a career-high 5 rebounds and tied his career high of 4 assists.

#### Team Notes

- $-\,\mbox{The}$  win for BYU is its 13th in a row at home, 5th win in a row overall.
- BYU's 68.8% shooting from the field in the first half is a season high and the best percentage in a half since shooting 72.4% against Colorado State in February 2009.
- BYU's 64.2% shooting for the game is the best since shooting 60.0% at TCU in February 2009.
- The 34 points allowed is fewest allowed by BYU since a 74-34 win over Long Beach State to open the 2007-08 season.
- Eastern Washington's 27.1 FG% is the lowest allowed by BYU this year.
- BYU did not allow a single 2nd chance point.
- BYU out-rebounded the Eagles 45-17.
- $-\,\mbox{No}$  player for Eastern Washington scored more than 8 points. Only one Eagle had more than two field goals.

#### Record Watch

- BYU's 41-point halftime lead surpasses a 35-point halftime lead earlier in the year against Southern. BYU led by 33 at half the last time the two teams met in 2005.
- Eastern Washington's 14 first half points were 4 off of the all-time low by a BYU opponent set by Air Force with 10 points in 2003.
- BYU's 33-0 run is the longest in Dave Rose's tenure and the longest since 2005-06 since runs began to be tracked. In BYU's biggest win ever over Western Oregon, a Division II team, the Cougars' largest run was 25-0.

#### Game Trends

- After an initial Eagle basket, BYU went on a 33-0 run, not allowing a point for 10:02. Haws had 12 points (5-of-5), 4 rebounds and 2 steals on three jumpers (two treys) while Fredette had 11 points and 4 assists during the stretch. BYU shot 14-of-19 (.737) against Eastern Washington's 1-of-14 (.071). Jimmer Fredette shot 5-of-9 while four other players went 9-of-10 from the field.
- Fredette scored 20 points on 7-of-14 shooting, his sixth 20-point game this season and 14th of his career. BYU is 12-2 when Fredette scores 20 or more and has won the last 11 games in which he has reached that milestone.

#### **NATIONAL RANKINGS**

#### AP Top 25 (12/21)

- 1. Kansas (55)
- 2. Texas (7)
- 3. Kentucky (1)
- 4. Purdue
- 5. Syracuse (2)
- 6. West Virginia
- 7. Duke
- 8. Villanova
- 9. Michigan State
- 10. North Carolina
- 11 Connecticut
- 12. Kansas State
- 13. New Mexico
- 14. Georgetown
- 15. Mississippi 16. Tennessee
- 17. Ohio State
- 18. Florida
- 19. Texas A&M
- 20. Butler
- 21. Temple
- 22. Washington
- 23. Texas Tech
- 24. Clemson
- 25 Gonzada

#### Others Receiving Votes:

Florida State 127, UNLV 126, Wisconsin 96, Northwestern 89, Georgia Tech 76, St. John's 53. Miami (FL) 50. Missouri State 45, Dayton 39, UAB 29,

Oklahoma State 29, Charlotte 29, Saint Mary's 21, **Brigham** Young 20, Wichita State 18, Memphis 16, Tulsa 12, North Carolina State 11 Cincinnati 9, Mississippi State 8, Baylor 6, Wake Forest 4, William & Mary 3, Virginia Tech 3, California 3, Richmond 2, Western Carolina 2, Army 1, Northern Iowa 1, Pittsburgh 1, Rhode

## RPI (12/21/09)

- 1. Kansas State
- 2. Duke

Island 1.

- 3. Temple
- 4. Southern Miss.
- 5. St. John's
- 6. Texas
- 7. West Virginia
- 8. Connecticut
- 9. Syracuse
- 10. Purdue 11. California
- 12. Villanova 13. Kentucky
- 14. William & Mary
- 15. New Mexico
- 16. Western Carolina
- 17. Washington
- 18 VCII
- 19. Texas A&M
- 20. Kansas 21. St. Mary's
- 22. Richmond
- 23. Mississippi 24. Rhode Island
- 25. Missouri State
- 94. BYU

#### USA Today/ESPN (12/21)

- 1. Kansas (31)
- 2. Texas
- 3. Kentucky
- 4. Purdue
- 5. Syracuse 6. West Virginia
- 7. Duke
- 8. Villanova
- 9. Michigan State
- 10. North Carolina 11 Connecticut
- 12. New Mexico
- 13. Georgetown
- 14. Tennessee
- 15 Kansas State
- 16 Butler
- 17. Ohio State
- 18. Florida 19. Washington
- 20. UNLV
- 21. Mississippi
- 22. Georgia Tech
- 23. Clemson
- 24. Gonzaga
- 25 Temple

#### Others Receiving Votes:

Texas A&M 54, Texas Tech 49, Florida State 41, St. John's

33, Saint Mary's 31, Brigham Young 28. Wisconsin 28. Northwestern 21. Wake Forest

20, Oklahoma State 16, Charlotte 16, Cincinnati 12, Illinois 12, Virginia Tech 12, William & Mary 11, Tulsa 11, Dayton 10, California 10 Missouri State 8 Washington State 6, Western Carolina 6, Miami (FL) 3, Mississippi State 3, Richmond 2, Northern Iowa 1, Old Dominion 1, Louisville 1.

#### **39-STRAIGHT FREE THROWS**

Junior guard Jimmer Fredette set a BYU record with 39-consecutive free throws without missing. Fredette broke the record when he hit his 33rd-consecutive free throw with 16:56 remaining in the second half against Arizona State. The streak started in the second game of the season when he made his last five attempts against Idaho State. For the season he is shooting .925 from the line and has hit 62-of-65 after missing his first two attempts of the season. His career percentage is .869 - second in Cougar history.

#### **100 VICTORIES AND COUNTING**

With BYU's 83-65 win over Hawai'i, Dave Rose earned his 100th career victory in his 134th game as BYU's head coach. He reached the 100-win plateau faster than any coach in BYU history. Roger Reid previously held the record, achieving the mark in 143 games. Below is a list of the BYU head coaches who won at least 100 games, their career record, how many games it took them to reach the milestone and who they defeated for victory number 100.

			No. Games	
Coach	Years	Career Record	to 100 wins	100th Win
G. Ott Romney	1928-35	139-71 (.662)	148	2/25/33 vs. Utah State, 48-36
Floyd Millett	1941-49	104-77 (.575)	174	2/12/48 at Utah State, 67-54
Stan Watts	1949-72	371-254 (.594)	144	1/29/54 at Washington, 89-79
Frank Arnold	1975-83	137-94 (.593)	165	2/21/81 vs. New Mexico, 78-72
Ladell Andersen	1983-89	114-71 (.616)	155	3/17/88 vs. UNC-Charlotte, 98-92*
Roger Reid	1989-96	152-77 (.664)	143	2/17/94 at Air Force, 94-82
Steve Cleveland	1997-2005	138-108 (.561)	174	2/3/03 vs. Air Force, 65-33
Dave Rose	2005-present	107-35 (.753)	134	11/20/09 at Hawai'i, 83-65
*1988 NCAA Tou	rnament (Atlanta)			

#### 1.000-POINT SCORERS

With five points vs. Eastern Washington, Jonathan Tavernari has 1,271 career points and is ranked 20th all-time in scoring at BYU. He is 14 points from passing Alan Taylor for 19th all-time.

20. Jonathan Tavernari (2006-present) 1,	271
19. Alan Taylor (1976-80) 1,	284
18. Dick Nemelka (1962-66) 1,	299
17. Joe Nelson (1947-50) 1,	317

#### **DOWNTOWN RECORD WATCH**

Jonathan Tavernari hit two threes vs. San Francisco to become BYU's all-time leader in career threes, passing Mark Bigelow who had 213 for his career. He is also the leader for career attempts. Tavernari owns the record for threes in a season with 88 in 2007-08. He now has 218 makes and 588 attempts.

Career Leaders - Threes	Made	Career Leaders - Threes Attempted		
1. Jonathan Tavernari	218	1. Jonathan Tavernari	588	
2. Mark Bigelow	213	2. Mark Bigelow	559	

#### **TOP-10 PICK POCKETS**

Senior forward Jonathan Tavernari had one steal vs. Wagner to give him 128 for his career. He is tied for sixth all-time in BYU history with former teammate Lee Cummard.

Car cor Occar Ecauci a			
<ol> <li>Danny Ainge</li> </ol>	195	T6. Lee Cummard	128
2. Marty Haws	182	T6. Jonathan Tavernari	128
3. Scott Sinek	140		
4. Nate Call	138		
5 Russell Larson	131		

#### WHEN JIMMER SCORES 20...

Jimmer Fredette had 20 points in BYU's 91-34 win vs. Eastern Washington, his sixth 20-point game this season and 14th of his career. BYU is 12-2 when Fredette scores 20 or more and has won the last 11 games in which he has reached the 20-point mark. With three-straight 20-point games to start 2009-10, he matched his longest streak for consecutive games with 20 or more points. The first streak came last season when he had 21 at Utah (Jan. 27, 2009), 28 at home against Wyoming (Jan. 31) and 20 at Air Force (Feb. 3).

## **FIRST CAREER START**

Freshman Tyler Haws started for the first time in his young career at Hawai'i, helping the Cougars to an 83-65 win over the Rainbow Warriors. He chipped in 12 points, one assist and one steal in the victory while playing 25 minutes. He has now started nine-straight games for the Cougars. Noah Hartsock made his first career start vs. San Francisco and turned in five points, two assists, two blocks, two steals and two points in 28 minutes of action. Hartsock has started the last five games for the Cougars.

#### FRESHMAN DOUBLE-DOUBLE

Freshman Tyler Haws recorded his first career double-double with 17 points and 11 rebounds against Arizona State, an 81-68 home win for the Cougars. He also had career highs of six free throw attempts, six free throw makes and 10 field goal attempts while tying a career high with five makes from the field. His double-double marks the first double-double by a Cougar freshman since Trent Plaisted had 18 points and 13 rebounds against Houston in the NIT on March 15, 2006. Plaisted had six double-doubles his freshman year. Jimmer Fredette has BYU's other double-double this season, a 12-point, 10-rebound effort vs. Southern.

#### **WHAT OTHERS HAVE SAID**

#### In 2009-10

#### Jim Les, Bradley

"Jimmer Fredette is a very special player. He is special in his demeanor on the floor and is special in his skill on the floor so it's not surprising that BYU has been so successful during his tenure here."

#### In 2008-09

#### Dino Gaudio, Wake Forest

"That environment parallels anything we'd see on the road in the ACC. I told my team that wasn't a good win; it was a great win. BYU is very well-coached, the kids play hard and they are a handful in transition."

"It was an incredible environment, just incredible. We came in for the shoot-around today and there were 2,000 students in line waiting to get in. We got in here two hours before the game and the place was just packed. It was a great, great win for our kids. You couldn't hear yourself."

"Cameron is Cameron (Duke's Cameron Indoor Stadium), but this was like Cameron with 23,000 people. You couldn't hear the refs' whistles. There were a few stoppage of plays where I was dumbfounded because I couldn't hear the whistles."

#### Stew Morrill, Utah State

"BYU is a good team. Even though the style was to our liking and the pace of the game was to our liking, they just played along. They had a cushion the whole way and we couldn't quite get ahead in the game."

#### Herb Sendek, Arizona State

"They are the real deal. They are difficult to guard and they get it up the court and in the basket. I was mesmerized when I watched them on film, but now after seeing them in person I'm even more impressed."

#### Doug Wojcik, Tulsa

"Fredette is very strong and handles the ball, and is very clever. I told the guys, they may laugh at me because he's not at this level, but he's a poor-man's Deron Williams. He doesn't look very fast, he isn't real sleek. But he knows how to pass it, knows how to play, knows where everybody is."

#### Steve Fisher, San Diego State

"Tonight, BYU was the team that their fans are used to seeing. They made difficult shots. They went 11-for-22 from 3-point range, made their free throws and they run like crazy."

"When they had to make a free throw, they made it. When they had to make a play, they made it. When you deliver like that, you win. They did, and they did ... They were opportunistic. Every time we had a ball that looked like we were going to get that we didn't get, they made us pay for it. That's what good teams do. All that being said, we fought back."

#### On Jimmer Fredette:

"He's a really good player. They have three guys that can do on any night what did. He did it tonight. He was obviously the answer. They ran that high ball screen seven times in the first half and scored five times on it. We talked about it and we need to do a better job defending it. He's clever and he's got strength about him. He never misses a free throw and he was a guy that came in with a big, big rep as a scorer."

## Heath Schroyer, Wyoming

"It's like playing the Yankees. They're good and they're good every year."  $\,$ 

#### BY THE NUMBERS

f 1St Where BYU was picked to finish in the MWC in the 2009-10 preseason media poll.

The number of BYU players — Jonathan Tavernari and Jimmer Fredette — named Preseason All-MWC. Fredette was also named the preseason player of the year.

The number of games in which Noah Hartsock has posted two blocks or more. He had two vs. Idaho State, Utah State, San Francisco and Eastern Washington and he added a career-best tying three rejections vs, Wagner. Hartsock has recorded five blocks in the last two games.

The number of games in which Jackson Emery has at least three steals, including three against Idaho State, Hawai'i and Eastern Washington, four vs. San Francisco and Fresno State and five against Southern.

11 The number of rebounds by Tyler Haws in BYU's 81-68 victory over Arizona State — a career high. He added a career-best 17 points for his first career double-double.

17 BYU's single-game record for steals in a game, a total the Cougars tied against Southern. Jackson Emery led the effort with five thefts in the first half. Jimmer Fredette added four, Jonathan Tavernari and James Anderson had two apiece and four other players had one each.

33 The number of points BYU scored without allowing Eastern Washington to score. After the Eagles scored the first basket of the game the Cougars when on a 33-0 run over the next 10 minutes. BYU won the game 91-34.

Jimmer Fredette's BYU record streak of consecutive free throws without a miss. The streak started with five straight vs. Idaho State after missing his second attempt that game. He then hit 2-of-2 at Hawai'i, 10-of-10 vs. Weber State, 6-of-6 at Utah State, 4-of-4 vs. San Francisco, 8-of-8 vs. Arizona State and his first four at Fresno State. The streak ended when he missed his final attempt against Fresno State with 13 seconds remaining. The previous BYU record for consecutive made free throws was 32 by Michael Smith in 1989. Prior to the miss against Idaho State, Fredette had hit 13 in a row. His previous career-best streak of 19 came in 2008-09. His is a career .869 (213-245) shooter from the line — second all-time at BYU. He is shooting .925 from the line this season.

**57** BYU's margin of victory against Eastern Washington, the third biggest margin in team history and the largest against an NCAA Division I team. The Cougars defeated Southern by 56 earlier this season.

**95.8** BYU's winning percentage in the Marriott Center under Head Coach Dave Rose. After losing his first home game as BYU's head coach, Rose led the Cougars on a 53-game home win streak from 2005 to 2008. BYU is currently on an 13-game home winning streak and is 68-3 overall at the Marriott Center under Rose.

**100.0** BYU's free throw percentage (12-12) vs. San Francisco. The Cougars lead the MWC in free throw percentage (.786) and have shot .800 or better in six of 11 games this season.

The number of career three-pointers for senior Jonathan Tavernari, ranked first all-time in school history. He became the all-time leader by hitting two against San Francisco to pass Mark Bigelow (213 treys). Tavernari set a BYU single season record with 88 threes as a sophomore and nearly matched that effort with 85 as a junior. He also owns the single-season record for consecutive games with a made three (22) set in 2008-09.

**977** The number of career points for junior guard Jimmer Fredette. He is on pace to reach the 1,000-point club this season and join teammate Jonathan Tavernari, who is currently 20th all-time at BYU in scoring with 1,271 points. Fredette would be the 41st\* member of the 1,000-point club at BYU.

\*Bruce Burton scored 1,089 career points for the Cougars from 1960-63. He was recently added to the 1,000-point scorers

#### **MULTIPLE NCAA TOURNAMENTS, LAST FIVE DECADES**

list after previously being left off

BYU is one of 20 schools to have appeared in multiple NCAA Tournaments during each of the past five decades.

Team	60s	70s	80s	90s	00s	Team	60s	70s	80s	90s	00s	
Arizona State	4	2	2	2	2	Princeton	7	2	4	6	2	
BYU	2	3	5	5	6	Providence	3	5	2	3	2	
Creighton	2	3	2	2	6	Temple	2	3	5	10	4	
DePaul	2	3	9	2	2	Texas Tech	2	2	2	2	4	
Duke	4	2	7	9	10	UCLA	7	10	5	10	8	
Kansas	3	4	6	10	10	Utah	3	3	3	7	6	
Kentucky	6	7	9	8	9	UTEP	4	2	6	2	2	
Louisville	4	6	8	7	7	Villanova	3	4	8	6	2	
Marquette	3	9	3	4	6	Weber State	2	6	2	2	2	
North Carolina	3	6	10	10	8	Western Kentucky	4	4	4	3	5	

#### BYU'S 2009-10 RECORD WHEN...

At home
LED IN SCORING BY:         09-10         CONF           Jimmer Fredette         6-1         .0-0           Jackson Emery         3-0         .0-0           Tyler Haws         2-0         .0-0
SCORING IN DOUBLE FIGURES:         09-10         CONF           Jimmer Fredette         9-1         .0-0           Jackson Emery         7-0         .0-0           Jonathan Tavernari         7-0         .0-0           Tyler Haws         6-0         .0-0           Noah Hartsock         2-0         .0-0           Brandon Davies         2-0         .0-0           Chris Miles         1-1         .0-0           Charles Abouo         1-0         .0-0           Michael Loyd, Jr.         1-0         .0-0
# 0F PLAYERS IN DOUBLE FIGURES: 09-10 CONF. One Player

#### **2009-10 HONORS CANDIDATES**

#### Jimmer Fredette • Jr. • G • 6-2 • 195 • All-Conference, All-District, All-America Candidate

- Leads the MWC in scoring (17.9) and free throw percentage (.925), is second in assists (5.5), ninth in field goal percentage (.434), fourth in steals (1.8), sixth in three-point field goal percentage (.395), fifth in assist/turnover ratio (2.1) and ninth in minutes per game (30.5)
- Has scored 20-plus points in six of 11 games this season and double figures in 10 games
- Had a double-double against Southern (12 points and 10 assists) in just 17 minutes
- · Posted 20 points, six assists and two steals in just 22 minutes against Washington State
- Made 39-straight free throws a school record before missing at Fresno State and has hit 62 of his last 65 attempts
- Named Nov. 16 MWC Player of the Week for his 25-point effort in a 70-60 win over Bradley
- Named MWC Preseason Player of the Year

#### Jonathan Tavernari • Sr. • 6-6 • 215 • All-Conference, All-District Candidate

- Fourth on the team in scoring (10.4) and second in rebounding (4.5)
- Is first all-time at BYU in threes (218)
- Is tied for sixth all-time at BYU in steals (128) and is 20th in points (1,271)
- Named to preseason All-MWC Team

#### Jackson Emery • Jr. • 6-3 • 185 • All-Conference Candidate, All-District Candidate

- Is first in the MWC in steals (2.5), third in three-point field goal percentage (.466) and threes per game (2.5) and 18th in scoring (11.5)
- Has multiple steals in seven games, including two in one game, three in three games, four in two games and five in another
- Hit 4-of-6 threes vs. Southern and Weber State, 5-of-9 vs. Arizona State, 5-of-8 vs. Idaho State and 3-of-5 vs. San Francisco
- Tied his career high with 19 points and had a career best seven boards vs. Idaho State

#### Tyler Haws • Fr. • 6-5 • 200 • All-Conference Candidate, MWC Freshman of the Year Candidate

- $\bullet$  Averaging 10.8 points and 4.5 rebounds third on the team in both categories while shooting .512 from the field and .867 from the free throw line
- Has scored in double figures in five-straight games, posting averages of 15.2 points and 5.4 rebounds while shooting .596 from the field, .438 from three and 1.000 from the free throw line during that stretch
- Had a double-double with 17 points and 11 rebounds vs. Arizona State

#### TEAM/PLAYER NOTEBOOK

- At 12-4 in the MWC in 2008-09, BYU shared the regular season title with Utah and New Mexico and became the first team to win three-straight league titles after winning the championship outright in 2007

and 2008. The titles mark the first stretch of three-straight titles for the Cougars since 1932-34. BYU is tied for seventh among all NCAA Division I programs for most regular-season titles won or shared with 28. BYU's 99 MWC wins in the 10-year history of the league leads all MWC teams.

— BYU won its first six home games in 2008-09 to extend its program record home winning streak to 53 games. The streak ended on Jan. 3, 2009 with a 94-87 loss to then-No. 6 Wake Forest. BYU is 440-118 (.789) all-time in the Marriott Center. Cougar head coach Dave Rose is 68-3 (.958) all-time in the Marriott Center. BYU is currently on a 13-game home win streak.

— Senior forward Jonathan Tavernari is BYU's 20th all-time leading scorer with 1,271 points. He joined the 1,000-point club on Feb. 3, 2009 when he scored 17 points at Air Force. He climbed to 25th by the end of the 2008-09 season and is currently 20th all-time. With 218 threes Tavernari is first all-time in school history in career threes.

— Junior guard Jimmer Fredette earned first-team All-MWC honors in 2008-09 and was the only sophomore to receive first, second or third-team honors. He also became BYU's first point guard to earn all-conference honors since Marty Haws in 1990. Fredette has 977 career points and is on pace to become BYU's 41st member of the 1,000-point club. He is the owner of an .869 (213-245) career free throw shooting percentage, currently second all-time on BYU's career list, and owns the school record for consecutive free throws without a miss — 39.

#### STATISTICAL LEADERS

OTATIOTIONE LEADER	U
Scoring	ppg
Jimmer Fredette	17.9
Jackson Emery	11.5
Tyler Haws	10.8
Jonathan Tavernari	10.4
Noah Hartsock	6.4
Chris Miles	5.4
Rebounding	rpg
Noah Hartsock	5.1
Jonathan Tavernari	4.5
Tyler Haws	4.5
Jackson Emery	4.0
Chris Miles	3.5
Assists	apg
Jimmer Fredette	5.5
Jackson Emery	2.1
Lamont Morgan, Jr.	1.9
Michael Loyd, Jr.	1.6
Steals	spg
Jackson Emery	2.5
Jimmer Fredette	1.8
Jonathan Tavernari	1.2

#### ROAD SUCCESS

In 2008-09, BYU set an MWC record for road wins in a season with

nine. The Cougars were 9-3 overall in road games, their best record in road games since 1987-88 when they were 9-3. Nine road wins is tied for second most in a season at BYU behind the 1949-50 and 1979-80 teams that won 10 road games. In the 2007-08 and 2008-09 seasons combined, BYU is 17-8 on the road, including 11-5 in MWC games. The 17 road victories are the most in a two-year span since the Cougars won 18 in the 1986-87 and 1987-88 seasons. BYU is 2-1 on the road this season with wins at Hawai'i and Fresno State and a loss at Utah State.

#### **BYU MARGIN OF VICTORY/DEFEAT 2009-10** 1 point..... 2 points. 3 points. 4 points. 5 points. 1 <u>6</u> points..... 7 points..... points..... 8 points. 9 points. 10 points. 11 points. 12 points. 13 points. 14 points. 15 points. 16 19 points. 16-19 points. 16-29 points. 17 points. 18 points. 19 points. 190-24 points. 190-24 points. 190-24 points. 190-25-29 points. 190-29 points. BYU STREAKS ... 09-10 **OVERALL** Current won/loss streak At home 5 wins 7 wins same 13 wins On the road 1 win 1 win same On a neutral floor At home vs. Nonconference At home vs. MWC same 6 wins At nome vs. MWC On the road vs. Nonconference On the road vs. MWC On a neutral floor vs. Nonconference On a neutral floor vs. MWC at regular-season tournament at MWC Tournament 1 win same 2 wins 1 win same 1 loss 3 wins 1 loss at NCAA Tournament 8 losses at NIT Games With a Three-Point Make 2 losses 413 INDIVIDUAL SUPERLATIVES DOUBLE-FIGURE SCORING 09-10 08-09 CAREER 65 50 18 Jonathan Tavernari Jimmer Fredette 26 29 10 Jackson Emery 9 12 6 4 4 3 2 2 2 Chris Miles 9 Tyler Haws 4 2 2 Lamont Morgan, Jr. Noah Hartsock Charles Abouo Michael Loyd, Jr. James Anderson 2 Brandon Davies DOUBLE-FIGURE REBOUNDING 8 11 Jonathan Tavernari Tyler Haws 20+ POINTS Jonathan Tavernari Jimmer Fredette Chris Miles 10 15 DOUBLE-DOUBLES Jonathan Tavernari 9 Jimmer Fredette Tyler Haws DIINKS 12 Chris Miles 997442 Jonathan Tavernari 984422 Jackson Emery Jimmer Fredette James Anderson Charles Abouo Brandon Davies -41 Opponents 3-POINTERS MADE 218 112 Jonathan Tavernari 52 Jimmer Fredette 80 17 15 7 Jackson Emery 40 14 Lamont Morgan, Jr. Michael Loyd, Jr. Tyler Haws Charles Abouo Logan Magnusson Noah Hartsock BYU N/A 9 13 Opponents LATE FREE THROWS 5:00-2:00 2:00-0:00 Jimmer Fredette Brandon Davies 6-6 (1.000) 1-2 (.500) 6-7 (.800) 9-10 (.900) 6-7 (.857) 0-1 (.000) 1-4 (.250) Jackson Emery Charles Aboun James Anderson 2-2 (1.000) 6-6 (1.000) Tyler Haws Jonathan Tavernari 4-4 (1.000) Michael Loyd, Jr. 2-4 (.500) Lamont Morgan, Jr. Team 1-2 (.500) 18-24 (.750) 2-2 (1.000) 32-39 (.821)

#### **BROADCAST PLANS FOR HOOPTV LAS VEGAS CLASSIC ANNOUNCED**

PROVO, Utah (Dec. 17, 2009) - BYU basketball fans hoping to follow the Cougars during the HoopTV Las Vegas Classic will have several options.

BYU opens the Las Vegas Classic with Wagner and Eastern Washington on Dec. 17 and 19, respectively. Both games are scheduled to tip at 7 p.m. MT and will be televised live on BYU TV and BYU.tv.

The Cougars will then travel to Las Vegas and play Nevada at noon PT on Dec. 22 at the Orleans Arena. The winner of the BYU vs. Nevada game will face the winner of Tulsa vs. Nebraska on Dec. 23 at 7:30 p.m. PT. The losing teams will play on Dec. 23 at 5 p.m. PT.

Both BYU games in Las Vegas will be televised live on BYU TV and BYU.tv. The Nevada game will also be broadcast on ESPN360.com and the ESPN Full Court Package. The entire Classic will be broadcast live on www.HoopTV.net.

BYU STARTING LINEUP	S				
BYU STARTING LINEUP Opponent BRADLEY IDAHO STATE at Hawai'i SOUTHERN WEBER STATE at Utah State vs. San Francisco ARIZONA STATE Fresno State WAGNER EASTERN WASHINGTON vs. Nevada at Arizona EASTERN NEW MEXICO UNLV at UTEP at Air Force COLORADO STATE WYOMING at San Diego State at New Mexico UTAH TCU at UNLV AIR FORCE at Colorado State at Wyoming SAN DIEGO STATE NEW MEXICO at UBGO STATE	(1) Fredette	Emery	(3) Abouo Abouo Haws Haws Haws Haws Haws Haws Haws Haws	(4) Tavernari Tavernari Tavernari Tavernari Tavernari Hartsock Hartsock Hartsock Hartsock Hartsock Hartsock	(5) Miles
at TCU					
WON-LOSS RECORDS/S			(0)	400	(5)
<b>RECORD</b> 2-0 3-1 5-0	(1) Fredette Fredette	(2) Emery Emery	(3) Abouo Haws	(4) Tavernari Tavernari	(5) Miles Miles
1 3-0	Fredette	Emery	Haws	Hartsock	Miles

#### **COUGAR ROSTER BREAKDOWN**

#### STARTERS RETURNING (4)

ivame	Pos.	UI.	2006-09 Stats
Jackson Emery	G	Jr.	(7.8 ppg, 3.8 rpg, 3.0 apg)
Jimmer Fredette	G	Jr.	(16.2 ppg, 3.0 rpg, 4.1 apg)
Chris Miles	С	Sr.	(7.1 ppg, 4.0 rpg, 1.3 apg)
Jonathan Taverna	ri F	Sr.	(15.7 ppg, 7.2 rpg, 1.8 apg)

#### STARTERS LOST (1)

Lee Cummard G/F Sr. (16.8 ppg, 6.2 rpg, 3.4 apg)

#### OTHER LETTERWINNERS RETURNING (5)

Charles Abouo	G	50.	[2.9 ppg, 1.9 rpg, 0.4 apg]
James Anderson	С	So.	(2.5 ppg, 1.6 rpg, 0.6 bpg)
Noah Hartsock	F	So.	(2.4 ppg, 2.3 rpg, 0.6 bpg)
Michael Loyd, Jr.*	G	So.	(2.0 ppg, 0.9 rpg, 1.2 apg)
Lamont Morgan, Jr.	G	Sr.	(3.6 ppg, 1.4 rpg, 1.8 apg)
* Did not play last y	ear d	ue to	redshirt; stats from 2007-08

#### OTHER LETTERWINNERS LOST (3)

Gavin MacGregor	С	Sr.	(2.6 ppg, 2.3 rpg)
Matt Pinegar	G	Fr.	(0.2 ppg, 0.2 rpg)
Archie Rose	G/F	Sr.	(2.4 ppg, 1.4 rpg)

#### OTHER REDSHIRTS RETURNING (1)

Name	Pos.	Ht.	Wt.	CI.
Brock Zylstra*	G/F	6-6	205	Fr.
*Redshirted in 2006-0	7 prior t	o servina	a Church	mission

#### NEWCOMERS (3)

Brandon Davies	F	6-9	230	Fr.
Tyler Haws	G	6-5	200	Fr.
Logan Magnusson	F	6-6	210	Jr.

# BY POSITION

POINT GUARD			
Jimmer Fredette	6-2	Jr.	
Michael Loyd, Jr.	6-1	So.	
Lamont Morgan, Jr.	5-10	Sr.	
WING			
	CE	C-	
Charles Abouo	6-5	So.	
Jackson Emery	6-3	Jr.	
Jimmer Fredette	6-2	Jr.	
Tyler Haws	6-5	Fr.	
Michael Loyd, Jr.	6-2	So.	
Logan Magnusson	6-6	Jr.	
Jonathan Tavernari	6-6	Sr.	
Brock Zylstra	6-6	Fr.	
POST			
James Anderson	6-11	So.	
Brandon Davies	6-9	Fr.	
Noah Hartsock	6-8	So.	
Chris Miles	6-11	Sr.	
Jonathan Tavernari	6-6	Sr.	
conduitan ravornan		O	

#### BY CLASS SENIORS (3)

Chris Miles	6-11	F/C
Lamont Morgan, Jr.	5-10	G
Jonathan Tavernari	6-6	G/F

## JUNIORS (3)

Jackson Emery	6-3	G
Jimmer Fredette	6-2	G
Logan Magnusson	6-6	F

# SOPHOMORES (4)

Charles Abouo	6-5	G/
James Anderson	6-11	С
Michael Loyd, Jr.	6-2	G
Noah Hartsock	6-8	F

#### FRESHMEN (3)

Brandon Davies	6-9	F
Tyler Haws	6-5	G
Brock Zylstra	6-6	G/F

#### FREDETTE NAMED MWC PLAYER OF THE WEEK (NOV. 16)

COLORADO SPRINGS, Colo. (Nov. 16, 2009) – BYU junior Jimmer Fredette has been named the Mountain West Conference Men's Basketball Player of the Week for games through November 15. This is the third weekly accolade of his career. A 6-2 guard from Glen Falls, N.Y., Fredette led the Cougars to a season-pening win over Bradley (70-60) last Friday, Nov. 13. He scored a game-high 25 points on 6-of-14 shooting, while also recording five rebounds and four assists in 37 minutes. Fredette scored 16 of his 25 points in the second half, while also dishing out three assists. He also went 12-of-14 from the charity stripe in the second half, including hitting his last 12 attempts, six of which came in the final five minutes of the contest. Fredette has 805 career points and earned first-team all-MWC honors in 2008-09. He averaged 16.2 points and 4.1 assists while shooting .382 from downtown and .847 from the free throw line. Fredette was voted the MWC Preseason Player of the Year by the media for the 2009-10 season.

#### **ROSE SIGNS NEW CONTRACT**

PROVO, Utah (Nov. 13, 2009) - BYU Director of Athletics Tom Holmoe announced today that head men's basketball coach Dave Rose has signed a new five-year contract that will take him through the 2013-14 season. The current deal replaces the contract Rose signed in 2007. "I'm grateful to the university administration as well as Tom Holmoe and the athletic department for the opportunity they have provided for me and my family," Rose said. "BYU is a wonderful place to coach and I look forward to continued success. I have a great staff and players who are committed to this program." Since being named head coach on April 11. 2005. Rose has led the Cougars to at least 20 wins and a trip to the postseason in each of his four seasons. In the past three seasons Rose has guided the Cougars to three-consecutive Mountain West Conference regular season titles, three-straight trips to the NCAA Tournament and 25-plus wins each year. At 97-34 and a .740 winning percentage, Rose is off to the best four-year start of any coach in BYU basketball history. His win total places him tied for 12th all-time for best career starts in NCAA history behind the likes of Roy Williams, Jim Boeheim, Mark Few and Jamie Dixon. In MWC play Rose has set a new standard with a career record of 51-13 (.797) that places him third all-time in conference victories and first in winning percentage. Rose was named MWC Coach of the Year in 2006 and 2007 to become the first coach in BYU history to earn the annual league honor in back-to-back seasons. In his four seasons at the helm, Rose has helped BYU establish one of the best home court advantages in the nation. After dropping his first home game as a head coach, Rose led the Cougars to a school record 53-game winning streak in the Marriot Center. His overall home record stands at 61-3 (.953) and includes two undefeated seasons - 16-0 in 2007-08 and 17-0 in 2006-07

#### **ROSE ANNOUNCES 2010-11 RECRUITING CLASS**

PROVO, Utah (Nov. 12, 2009) - BYU men's basketball coach Dave Rose has announced the commitment of four players who will join the Cougars for the 2010-11 season. Kyle Collinsworth of Provo High School and Anson Winder of Bishop Gorman in Las Vegas have signed national letters of intent while Chris Collinsworth and Nick Martineau will return to BYU after completing two-year missions for The Church of Jesus Christ of Latter-day Saints. Kyle Collinsworth, is a 6-foot-6 guard and a gifted ball handler and passer, will join the threetime defending Mountain West conference champions for the 2010-11 season. Last season, Collinsworth led Provo to a 24-1 record while averaging 18.4 points, 7.0 assists and 5.4 rebounds per game as a junior. After leading the Bulldogs to a second-place finish in the state tournament he was named the 4A MVP by the Deseret News and Salt Lake Tribune. Collinsworth also earned 4A tournament MVP honors and All-Valley honors from the Daily Herald. Collinsworth helped lead Provo to state titles his freshman and sophomore seasons. As a sophomore Collinsworth averaged 14.7 points, 3.0 assists and 4.8 rebounds and earned first-team all-state honors from the Deseret News and All-Valley honors from the Daily Herald. Winder, a 6-foot-3 combo quard follows senior Jonathan Tayernari as the second player to join BYLI from Bishon Gorman. Under the direction of Rice. Winder helped lead Bishop Gorman to a 28-5 record, the 4A Nevada state title, the Sunset Regional title and the Sunset Southwest League title his junior season. He posted averaged of 13.8 points, 8.2 rebounds and 3.0 assists and earned all-Southwest Sunset League honors and Bishop Gorman's 2009 Sportsmanship Award. At the High Energy Classic in Gillette, Wyo., Winder earned all-tournament honors. Winder plays for the Triple Double Elite AAU team. Nevada, Portland, UC Riverside and Idaho also recruited Winder. This past summer he posted games with 40 and 36 points. A 6-foot-9 forward with the skills to play at both the small and power forward positions, Chris Collinsworth helped lead BYU to 27-8 record and an outright regular season MWC title while averaging 3.2 points and 4.8 rebounds and chipping in 14 blocks, 19 assists and nine steals. He led the Cougars in rebounding seven times while posting double-digit boards on three occasions. Martineau, a 5-11 point guard out of Fruit Heights, Utah, played in 20 games as a true freshman. He averaged 5.8 minutes per game and totaled 13 points, 14 assists and eight rebounds. Martineau posted career highs of six points and four assists against Loyola Marymount.

#### **EMERY AND MORGAN NAMED TEAM CAPTAINS**

PROVO, Utah (Oct. 20, 2009) – BYU men's basketball coach Dave Rose announced Tuesday that senior Lamont Morgan, Jr., and junior Jackson Emery have been named captains for this year's team. "Jackson and Lamont are team players," Rose said. "They are proven leaders and have the respect of their teammates. They are willing to do whatever it takes to make this team better. Their teammates voted them as captains and I couldn't ask for better leaders." Morgan enters his third year in the program after redshirting in 2007-08 and playing a key role off the bench last season. The 5-foot-10 senior guard averaged 3.6 points, 1.4 rebounds and 1.8 assists while shooting .461 from the field and .412 from downtown. In his first season back from a two-year mission for The Church of Jesus Christ of Latter-day Saints in Mexico, Emery started 32 of 33 games while posting averages of 7.8 points, 3.8 rebounds and 3.0 assists. He was third on the team with 47 steals and shot .480 from the field, .377 from downtown and .738 from the free throw line. Known for his hustle and defensive play, Emery earned a spot on the 2009 MWC All-Defensive Team.

2009-	10 COUGAR GA	ME LEA	DERS
POINTS Name Jimmer Fredette Jackson Emery	# of Times 7 3	<b>High</b> 25 19	<b>Game</b> Bradley Idaho State
Tyler Haws	2	17	
REBOUNDS			
Name Noah Hartsock Tyler Haws Jonathan Tavernari Jackson Emery Brandon Davies	# of Times 4 3 i 2 2 1	High 11 11 8 7 8	Game at Fresno State Arizona State at Utah State Idaho State Southern
ASSISTS Name Jimmer Fredette Tyler Haws Lamont Morgan, Jr Jackson Emery	# of Times 8 1 1 1	<b>High</b> 10 6 3 5	Game Southern Idaho State at Utah State Wagner
2009-1	O OPPONENT G	AME LE	ADERS
<b>POINTS</b> <b>Name</b> Damian Lillard	<b>School</b> Weber State	<b>Total</b> 23	
REBOUNDS Name Demetrius Monroe	<b>School</b> Idaho State	Total 11	
<b>ASSISTS Name</b> Nick Walls	<b>School</b> Southern	<b>Total</b> 7	
<b>BLOCKS</b> Name Quinton Doggett Trevor Morris	<b>School</b> Southern Weber State	Total 2 2	
<b>STEALS</b> Name Paul George	School Fresno State	<b>Total</b> 6	

#### **HOME OPENER ATTENDANCE MARKS**

The 16,276 on hand to witness BYU's 70-60 season-opening win over Bradley in the Marriott Center was the largest crowd for a home opener since 1994-95 when there were 17,654 in the stands for BYU's 96-80 win over Nevada. The attendance for home openers has increased each year since 2006-07, when 8,854 were on hand to see BYU outlast Idaho State 84-78 in overtime. In 2007-08 the Cougars got the best of Idaho State again, winning 90-69 with 12,153 in the Marriott Center. Last season 15,753 seats were full as BYU defeated Long Beach State 75-65 in the season/home opener.

#### **INTERNATIONAL PLAYERS AT BYU**

- Including sophomore Charles Abouo and senior Jonathan Tavernari, 28 international players have played basketball at BYU.
- · The Cougars have had an international player on their varsity roster in 38 of the past 58 years.
- Foreign players at BYU have received 10 all-conference citations, two conference player of the year awards (Timo Saarelainen 1985, Rafael Araujo 2004), one conference freshman of the year award (Jonathan Tavernari 2007) and eight All-America citations (Kresimir Cosic 1972 and 1973, Rafael Araujo 2004).
- According to a book about basketball in Finland by Mikko Simon, BYU has the distinction of being the first NCAA Division I school to have an overseas player on its roster when Timo Lampen, a native of Lahti, Finland, took the court for the Cougars in 1960-61.
- BYU also boasts the first foreign All-American in Kresimir Cosic, whose BYU jersey was retired on March 4, 2006. The Zadar, Yugoslavia, native played on the Cougar varsity team from 1971-73 and earned six All-America citations and three first-team All-Western Athletic Conference awards. He is the only BYU player to be inducted into the Basketball Hall of Fame. Cosic passed away in 1995.
- During the 2005 NCAA Men's Basketball Tournament, CBS Television analyst Billy Packer singled out Cosic during a discussion of the quality of international players now playing college basketball. Said Packer, "Kresimir Cosic, who played for BYU, was really the first great international player to play basketball in the United States."

#### **NATIONAL TEAM EXPERIENCE**

Senior Jonathan Tavernari (Brazil) and Charles Abouo (Cote d'Ivoire) gained valuble experience during the summer of 2009 playing for their respective country's national team. Tavernari helped Brazil win the 2009 FIBA Americas Championship to claim a spot in the 2010 World Championships. Abouo and Cote d'Ivoire booked their tickets to the World Championships by taking second at the FIBA Afrobasket Tournament.

#### FIRST HALF LEADS. MARGIN OF VICTORY

BYU has led at the half in every game this season and has held double-digit halftime leads in seven games. The Cougars led by 19 vs. Idaho State, 10 at Hawai'i, 35 vs. Southern, 11 vs. San Francisco, 16 vs. Arizona State, 18 vs. Wagner and 41 vs. Eastern Washington. BYU has won by at least 10 points in nine of the team's 10 wins and 20-plus four times.

2009-10 SCORING BY	HALF (BYU-0	PPONENT)							
	FIRST HALF	(Margin)	FIELD GOAL %	SECOND HALF	(Margin)	FIELD GOAL %	FINAL	(Margin)	FIELD GOAL %
BRADLEY	32-25	(+7)	37.5-27.3	38-35	(+3)	43.5-42.9	70-60	(+10)	40.0-36.0
IDAHO STATE	43-24	(+19)	43.3-26.7	44-29	(+15)	50.0-34.6	87-53	(+34)	46.9-30.4
at Hawai'i	41-31	(+10)	54.5-50.0	42-34	(+8)	57.1-31.0	83-65	(+18)	55.7-39.6
SOUTHERN	<b>57</b> -22	(+35)	53.7-38.5	<b>50</b> -29	(+21)	54.1-32.3	<b>107</b> -51	(+56)	53.8-35.1
WEBER STATE	38-34	(+4)	37.9-41.9	49-36	(+13)	<b>63.6-</b> 37.9	87-70	(+17)	49.0-40.0
at Utah State	35-32	(+3)	46.4-38.7	26-39	(-13)	30.8-47.6	61-71	(-10)	38.9-42.3
vs. San Francisco	35-24	(+11)	53.8-43.5	34- <b>19</b>	(+15)	47.8 <b>-26.1</b>	69-43	(+26)	51.0-34.8
ARIZONA STATE	39 <b>-23</b>	(+16)	43.3-40.0	42-45	(-3)	44.4-48.1	81-68	(+13)	43.9-44.7
Fresno State	35-29	(+6)	43.8-38.5	37-38	[-1]	46.4-46.7	72-67	(+5)	45.0-42.9
WAGNER	41-23	(+18)	53.6 <b>-26.5</b>	36-38	(-2)	41.9-36.1	77-61	(+16)	47.5-31.4
EASTERN WASHINGTON	55- <b>14</b>	(+41)	<b>68.8</b> -24.0	36-20	(+16)	57.1-30.4	91- <b>34</b>	(+57)	64.2-27.1
vs. Nevada									
vs. Nebraska/Tulsa									
at Arizona									
EASTERN NEW MEXICO									
UNLV									
at UTEP									
at Air Force									
COLORADO STATE									
WYOMING									
at San Diego State									
at New Mexico									
UTAH									
TCU									
at UNLV									
AIR FORCE									
at Colorado State									
at Wyoming									
SAN DIEGO STATE									
NEW MEXICO									
at Utah									
at TCU									
SEASON TOTALS (avg. mar	gin) 451-281	(+15.5)	49.0-35.6	434-362	(+6.5)	48.7-37.6	885-643	(+22.0)	48.8-36.6

# BYU BASKETBALL ON KSL NEWSRADIO (102.7 FM and 1160 AM)

The "Voice of the Cougars" is KSL Newsradio's Greg Wrubell, in his 14th season as the play-by-play broadcaster for BYU Basketball. Joining Wrubell on the broadcasts is former Cougar letterman Mark Durrant, in his 13th year as game analyst. In addition to live coverage of every Cougar game, the following programs can be heard each week on KSL Newsradio:



#### COACH ROSE ON KSL NEWSRADIO

- Coach's Corner with Dave Rose
- Mondays at 8:45 a.m. (beginning Dec. 7)
- The Dave Rose Show Mondays from 7-8 p.m. (beginning Nov. 30)

#### OTHER WAYS TO LISTEN

Fans in the Marriott Center can listen to home game broadcasts by tuning their portable/headset radios to KSL's delayfree and static-free in-arena translator at 1100 AM.

#### **NETWORK AFFILIATES**

KMGR 95.9 FM - Manti, UT KUNF 1210 AM - St. George, UT KTHK 105.5 FM - Blackfoot, Idaho Falls, Pocatello, ID

#### THE DAVE ROSE SHOW ON KSL-TV

BYU coach Dave Rose's weekly television show airs on Sunday evenings beginning Dec. 6 at 11 p.m. on KSL-TV, channel 5 in Salt Lake City and will be rebroadcast on The Mtn. (check weekly listings for scheduled air times).

#### **NONCONFERENCE HOOPS SCHEDULE ANNOUNCED**

PROVO, Utah (July 16, 2009) - BYU men's basketball coach Dave Rose announced the 2009-10 nonconference schedule Thursday, which features matchups with Arizona, Arizona State and Utah State as well as a trip to the Las Vegas Classic. The 16-game nonconference slate includes teams from nine different conferences and nine teams that qualified for postseason play in 2009. The Mountain West Conference schedule will be announced at a later date. On Nov. 17 BYU will host Idaho State, a team the Cougars have defeated in fivestraight contests including 85-65 in 2008. Three days later BYU will head to the Aloha State to play Western Athletic Conference member Hawai'i. The two teams last played in 1999, the Cougars' final season as members of the WAC. After the Hawai'i game the blue and white will host Southern University (Nov. 24) and Weber State (Nov. 27). BYU will look to protect its unbeaten home record (17-0) against the Wildcats. The Cougars will open the month of December with instate rival Utah State. BYU owns a 135-90 record against the Aggies but has lost four-straight in Logan. The game is scheduled for Dec. 2. On Dec. 5 the Cougars will play at Energy Solutions Arena for the fifth time since 2003 when they host San Francisco. BYU defeated Utah State 68-63 in 2008 at Energy Solutions where the Cougars are 2-2 all-time. BYU will remain in Utah and host Arizona State on Dec. 8 at the Marriott Center. The Cougars will be looking to avenge last season's one-point loss at the Stadium Shootout at the University of Phoenix Stadium. BYU will head to southern California to take on Fresno State at the Galen Center in Los Angeles on Dec. 12. Former Cougar head coach Steve Cleveland is at the helm of the Bulldog program. BYU returns to the Marriott Center following the neutral tilt at the Galen Center to host Wagner (Dec. 17) and Eastern Washington (Dec. 19) for its first two games of the Las Vegas Classic. The final two games of the Classic will be at the Orleans Arena in Las Vegas on Dec. 22 and 23. Nebraska, Nevada and Tulsa will also compete in the Classic. Matchups will be announced at a later date. BYU's last game of the 2009 calendar year will be at Arizona on Dec. 28. The Cougars and Wildcats were conference rivals in the 1960s and 70s when both teams were members of the WAC. The final home nonconference game will be against Eastern New Mexico on Jan. 2 and the nonconference schedule will conclude at UTEP on Jan. 9.

#### **IMPROVED DEPTH**

BYU's bench has scored at least 21 points eight times and in double figures in all 11 games this season, including 21 against Bradley, 30 vs. Idaho State, 23 at Hawai'i, a season-high of 46 vs. Southern, 25 vs. Weber State, 23 vs. San Francisco, 32 vs. Wagner and 34 vs. Eastern Washington. Last season the BYU bench scored 20-plus points just eight times all season. The 46 bench points vs. Southern are the most bench points by a BYU team since the reserves scored 59 vs. Western Oregon on Dec. 22, 2006.

2009-10 OFFENSIVE	TRENDS (B)	YU-OPPON	ENT)									
	PTS/PAINT	Γ (Margin)	PTS OFF T.O	. (Margin)	2ND CHANCE PT	S (Margin)	FASTBREAK PTS	(Margin)	BENCH PTS	(Margin)	BIG RUN	BIG LEAD
BRADLEY	16-16	(O)	19-12	(+7)	15-11	(+4)	0-2	(-2)		(-3)	8-0/8-0	13/2
IDAHO STATE	36-16	(+20)	25-4	(+21)	19-12	(+7)	10-0	(+10)		(+18)	15-0/6-0	35/3
at Hawai'i	40-28	(+12)	32-8	(+24)	13-10	(+3)	2-0	(+2)		(+2)	13-0/5-0	22/2
SOUTHERN	<b>48</b> -22	(+26)	<b>40</b> -7	(+33)	<b>25</b> -10	(+15)	12-2	(+10)		(+35)	14-0/5-0	56/2
WEBER STATE	24-26	(-2)	16-18	(-2)	14-7	(+7)	8-8	(0)		(+5)	13-0/8-0	18/3
at Utah State	16-26	(-10)	5-4	(+1)	5-13	(-8)	0-0	(0)		(-2)	9-0/8-0	8/15
vs. San Francisco	33-22	(+11)	20-7	(+13)	9-5	(+4)	<b>21</b> -2	(+19)		(+8)	10-0/6-0	32/1
ARIZONA STATE	24-26	(-2)	8-4	(+4)	16-2	(+14)	6-8	(-2)		(-1)	7-0/9-0	20/3
Fresno State	22-38	(-16)	22-22	(0)	14-9	(+5)	19-6	(+13)		(+6)	7-0/10-0	17/5
WAGNER	36-28	(+8)	11-12	(-1)	12-18	(-6)	12-2	(+10)		(-2)	14-0/5-0	22/ <b>0</b>
EASTERN WASHINGTO	N 46-18	(+28)	20-4	(+16)	19-0	(+19)	8-4	(+4)	34-9	(+25)	<b>33-0</b> /5-0	<b>58</b> /2
vs. Nevada												
vs. Nebraska/Tulsa												
at Arizona												
EASTERN NEW MEXICO	0											
UNLV												
at UTEP												
at Air Force												
COLORADO STATE												
WYOMING												
at San Diego State												
at New Mexico												
UTAH												
TCU												
at UNLV												
AIR FORCE												
at Colorado State												
at Wyoming												
SAN DIEGO STATE												
NEW MEXICO												
at Utah at TCU												
SEASON TOTALS	244 /200	(175)	040 400	(1440)	161-97	(+64)	98-34	(104)	204 400	(104)		
TIMES LED (BYU/OPP/T	341/266 IE) 6/4/1	(+/5)	218-102 8/2/1	(+116)	9/2/0	(+64)	98-34 7/2/2	(+64)	281-190 7/4/0	(ופדן		
RECORD (W/L/T)	6-0/3-1/1-0	0	7-1/2-0/1-0	כ	9-0/1-1/0-0		7-0/2-0/1-1		7-0/3-1/0-0			



#### 2009-10 MWC STANDINGS (AS OF 12/20/09)

	MWC	Overall	Streak
New Mexico	0-0	12-0	W12
BYU	0-0	10-1	W5
UNLV	0-0	10-1	W3
Colorado State	0-0	8-3	W4
San Diego State	0-0	8-3	L1
Air Force	0-0	5-4	L2
TCU	0-0	6-5	W1
Wyoming	0-0	6-5	W1
Utah	0-0	5-6	L2

#### 2009-10 MWC PLAYERS OF THE WEEK

Nov. 16	Jimmer Fredette, Jr., G, BYU
Nov. 23	Darington Hobson, Jr. ,G/F, New Mexico
Nov. 30	Grant Parker, Sr., F, Air Force
Dec. 7	Roman Martinez, Sr., F, New Mexico
Dec. 14	Roman Martinez, Sr., F, New Mexico
	Kawhi Leonard, Fr., F, San Diego State
Dec. 21	Edvinas Ruzgas, Sr., G, TCU

#### PRESEASON MWC MEDIA POLL

School (First-place votes) Points

- 1. BYU (23)-215
- 2. San Diego State (1)-166
- 3. UNLV-161
- 4. Utah-143
- 5. New Mexico-141
- 6. Wyoming-89
- 7. TCU-82
- 8. Colorado State-58
- 9. Air Force-25

Preseason All-MWC

Jimmer Fredette, Jr., G, BYU Jonathan Tavernari, Sr., G/F, BYU Billy White, Jr., F, San Diego State Zvonko Buljan, Sr., F, TCU Tre'Von Willis, Jr., G, UNLV

Preseason Co-Players of the Year Jimmer Fredette, Jr., G, BYU

Preseason Newcomer of the Year Derrick Jasper, Jr., G, UNLV

Preseason Freshman of the Year Kawhi Leonard, F, San Diego State

#### IN THE 10 YEARS OF THE MWC ...

- BYU has had eight 20-win seasons, leading all MWC schools. Utah has had six, UNLV six, San Diego State five and Air Force, Wyoming and New Mexico three.
- BYU has had the league's top RPI three times, been second three times and third on four occasions. The Cougars were third in 2008-09 (37) behind Utah (14) and San Diego State (31).
- BYU has the most overall wins (214).
- BYU also has the most conference wins (99).
- BYU is tied for the most MWC regular-season titles (five).
- BYU is one of six MWC teams to win the MWC Tournament title.

#### PRESEASON MWC POLL

Mountain West Conference media members overwhelmingly selected three-time defending conference champion BYU as the preseason favorite to win the 2009-10 MWC regular season championship at the conference's annual media day in Denver on Tuesday. The Cougars took 23 of the 24 first place votes to finish with 215 points in the poll. BYU returns four starters this season after finishing 12-4 in MWC play and 25-8 overall, including a third consecutive NCAA Tournament appearance. This is the second year BYU has been tabbed the top conference team in the preseason poll. Two years ago the Cougars were also placed first and would eventually win the MWC title, going 14-2 in conference play. BYU junior guard Jimmer Fredette was also named Preseason Player of the Year in addition to joining senior forward Jonathan Tavernari in representing BYU on the Preseason All-Conference Team. The Cougars are the only team to have two players on the preseason squad. Fredette was a first-team all-MWC and MWC All-Tournament Team selection in 2008-09 while also being named to the USBWA All-District team. The junior is the returning leader in scoring (16.2 ppg) and assists (135) for the Cougars, having scored in double digits 29 times in 2008-09, including eight games with 20 or more points. Tavernari returns for his final season after earning MWC Freshman of the Year honors in 2006-07 and garnering two All-Conference selections. He is the Cougars' top returning rebounder (7.2 rpg) and ranked among league leaders in 3-point field goals (2nd/85), steals (3rd/49), rebounding (4th), scoring (6th/15.7 ppg) and 3-point percentage (8th/.381) last season. San Diego State collected the remaining firstplace vote and 166 points to finish in second in the poll, followed closely by UNLV in third with 161 points. Utah and New Mexico landed in the fourth- and fifth-place spots, respectively, with the Utes tallying 143 points to the Lobos' 141 points. Wyoming received 89 points to finish sixth, followed by TCU (82 points) in seventh, Colorado State (58 points) in eighth and Air Force (25 points) in ninth. San Diego State junior Billy White, TCU senior Zvonko Buljan and UNLV junior Tre'Von Willis were also selected to the All-Conference Team.

TEAM			INDIVIDUAL			
MWC STATS (THRU 12/20/09		CONF	MWC (THRU 12/20/09)	TOP BYU PLAY		TOP BYU PLAYER - CONF.
Scoring Offense	2nd	_	Scoring	Jimmer Fred		_
Scoring Defense	2nd	_	Rebounding	Noah Hartso		_
Scoring Margin	1st	_	FG Percentage	Jimmer Fred		_
FT Percentage	1st	_	Assists	Jimmer Fred		_
FG Percentage	1st	_	FT Percentage	Jimmer Fred		_
FG Percentage Defense	1st	_	Steals	Jackson Eme		_
3FG Percentage	2nd	_	3FG Percentage	Jackson Eme		_
3FG Percentage Defense	3rd	_	3FG Made/Game	Jackson Eme		_
Rebounding Average	T3rd	_	Blocked Shots	Noah Hartso		_
Rebounds Allowed	4th	_	Assist/TO Ratio	Jimmer Fred	lette - 5th	_
Rebounding Margin	3rd	_	Offensive Rebounds	N/A		_
Blocked Shots	4th	_	Defensive Rebounds	N/A		_
Assists	2nd	_	Minutes Played	Jimmer Fred	lette - 9th	_
Steals	T2nd	_				
Turnover Margin	3rd	_	MWC TEAM HIGHS	BYU RANK	ACTUAL	
Assist/Turnover Ratio	3rd	_	Margin	T1st	57 vs. Eastern \	
Offensive Rebounds	8th	_		T1st	56 vs. Southern	
Defensive Rebounds	1st	_	Field Goals Made	2nd	42 vs. Southern	
Defensive Reb Pct	4th	_	Field Goal Attempts	2nd	78 vs. Southern	
Offensive Reb Pct	4th	_	Field Goal %	1st	.642 (34-53) vs	. Eastern Washington
3-FG Made	3rd	_	3-Pt FGs %	2nd	.565 (13-23) vs	. Southern
			Free Throw Pct	1st		s. San Francisco
NCAA STATS (THRU 12/13/09	) RANK	ACTUAL	Assists	T1st	27 vs. Southern	
Won-Lost Percentage	17	88.9	Steals	2nd	17 vs. Southern	
Scoring Offense	40	79.7				
Scoring Defense	51	60.9	MWC PLAYER HIGHS	BYU PLAYER -		ACTUAL
Scoring Margin	17	18.8	Free Throws Made	Jimmer Fred		12 vs. Bradley
Field-Goal Percentage	45	47.4	Free Throw Attempts	Jimmer Fred	lette - T2nd	14 vs. Bradley
Field-Goal Pct Defense	39	38.4	Free Throw %	Jimmer Fred		1.000 vs. Weber State
3-Point Field Goals/Game	37	8.2	Steals	Jackson Eme	ery - T1st	5 vs. Southern
3-Point Field-Goal Pct	38	40.2				
Three Pt FG Defense	166	33.8	NCAA (THRU 12/13/09)	BYU PLAYER -		ACTUAL
Free-Throw Percentage	1	82.0	Points Per Game	Jimmer Fred		18.7
Rebound Margin	105	3.3	3-Point Field Goals/Game	Jackson Eme	ery - 52	2.8
Assists Per Game	43	15.9	3-Point Field-Goal Pct	Jackson Eme		48.1
Assist Turnover Ratio	15	1.44	Free-Throw Pct	Jimmer Fred		92.9
Blocked Shots Per Game	154	3.4	Assists Per Game	Jimmer Fred		5.8
Steals Per Game	30	9.3	Blocked Shots Per Game	Noah Hartso	ick - 244	1.1
Turnovers Per Game	17	11.0	Steals Per Game	Jackson Eme		2.7
Turnover Margin	10	5.9		Jimmer Fred		1.8
Personal Fouls Per Game	119	18.0	Assist Turnover Ratio	Jimmer Fred	lette - 89	2.17

# **2009-10 NUMERICAL ROSTER**

O Brandon Davies F 6-9 230 Fr. HS Provo, Utah (Provo HS)	
1 Charles Abouo G/F 6-5 210 So. 1L Abidjan, Cote d'Ivoire (Br	ewster Academy)
2 Lamont Morgan, Jr. G 5-10 170 Sr. 1L Pomona, Calif. (Saddleba	ick CC)
4 Jackson Emery G 6-3 185 Jr. 2L Alpine, Utah (Lone Peak l	HS)
10 Michael Loyd, Jr. G 6-1 170 So. 1L Las Vegas, Nev. (Palo Ve	erde HS)
12 Logan Magnusson F 6-6 210 Jr. TR Heber City, Utah (Salt La	ke CC)
13 Brock Zylstra G/F 6-6 205 Fr. RS La Verne, Calif. (Bonita H	IS)
15 James Anderson F/C 6-10 230 So. 1L Page, Ariz. (Page HS)	
23 Tyler Haws G 6-5 200 Fr. HS Alpine, Utah (Lone Peak I	HS)
32 Jimmer Fredette G 6-2 195 Jr. 2L Glens Falls, N.Y. (Glens Fa	alls HS)
34 Noah Hartsock F 6-8 215 So. 1L Bartlesville, Okla. (Bartles	sville HS)
45 Jonathan Tavernari F 6-6 215 Sr. 3L Sao Bernardo, Brazil (Bis	shop Gorman HS)
54 Chris Miles F/C 6-11 235 Sr. 3L Provo, Utah (Timpview H	S)

Head Coach: Dave Rose, 5th year (Houston, 1983) Associate Head Coach: Dave Rice (UNLV, 1991)

Assistant Coaches: John Wardenburg (BYU, 1986); Terry Nashif (BYU, 2005)

Director of Basketball Operations: Tim LaComb (Utah, 2006)

Team Trainer: Robert Ramos (BYU, 1995)

		GIIIN

CHARLES ABOUO a-BOO-oh

JIMMER FREDETTE Frah-debt

LOGAN MAGNUSSON MAHG-nuh-sun

JONATHAN TAVERNARI tah-ver-NAHR-ee

BROCK ZYLSTRA ZIL-stra

TERRY NASHIF NASH-if

ROBERT RAMOS RAY-mus

2009-10 SEASON / CAREER HIGHS							
#	PLAYER	POINTS	REBOUNDS	ASSISTS			
0	DAVIES, Brandon Career:	12 vs. Eastern Washington same	8 vs. Southern same	1 vs. Idaho State, at Hawaii, vs. Arizona St same			
1	ABOUO, Charles Career:	11 vs. Southern 11 vs. CSU (08-09), Southern [09-10]	6 vs. Idaho State 6 3 times, last vs. Idaho St (09-10)	3 vs. Southern, vs. Wagner same			
2	MORGAN, JR., Lamont Career:	5 vs. San Fran, vs. Wagner 12 vs. Western Oregon, vs. SDSU (08-09)	2 vs. Southern, vs. Wagner 5 vs. TCU (08-09)	7 vs. Southern same			
4	EMERY, Jackson Career:	19 vs. Idaho State 19 vs. UNM (08-09), Idaho St (09-10)	7 vs. Idaho State, vs. Eastern Washington same	5 vs. Wagner 9 vs. Pepperdine (08-09)			
10	LOYD, JR., Michael	10 vs. Bradley 15 vs. Jackson State (07-08)	5 vs. Eastern Washington same	4 vs. Wagner, vs. Eastern Washington same			
12	MAGNUSSON, Logan Career:	3 vs. Southern same	5 vs. Southern same	1, thrice, last vs. San Fran same			
13	ZYLSTRA, Brock Career:	2 at Hawaii, vs. Southern same	4 vs. Eastern Washington same	none same			
15	ANDERSON, James Career:	7 vs. Wagner 16 vs. CSU (08-09)	5 vs. Wagner 7 vs. Boise State, vs. CSU (08-09)	none 2 vs. Boise State (08-09)			
23	HAWS, Tyler Career:	17 vs. Arizona State, at Fresno State same	11 vs. Arizona State same	6 vs. Idaho State same			
32	FREDETTE, Jimmer Career:	25 vs. Bradley 28 vs. Wyoming, at SDSU (08-09)	7 at Utah State 8 at Wyoming (08-09)	10 vs. Southern 10 at Utah (08-09), vs. Southern [09-10]			
34	HARTSOCK, Noah Career:	13 vs. Arizona State same	11 at Fresno State same	4 vs. Wagner same			
45	TAVERNARI, Jonathan Career:	17 at Hawaii 29 vs. No. 6 Louisville (07-08)	8 at Utah State 13 vs. UNLV (08-09)	4 vs. Arizona State 6 at Weber State (08-09)			
54	MILES, Chris Career:	14 vs. Southern 24 vs. Cal Poly (08-09)	8 at Fresno State 8 thrice, last at Fresno State (09-10)	3 at Fresno State 4, twice, last vs. Portland (08-09)			



Since becoming head coach of the BYU men's basketball program on April 11, 2005, Dave Rose has guided the Cougars to an impressive array of on-the-court awards and accolades while his unassuming approach to service and the community has been recognized at the top of his profession.

Cougar fans have had plenty to "Rise and Shout" about with Rose at the helm. He has produced a four-year resume that is nearly unmatched. His 97 victories place him tied for 12th for best career starts by wins in NCAA history, behind the likes of Mark Few, Jamie Dixon, Roy Williams and Jim Boeheim. Rose has returned BYU to the

national stage with three-straight appearances in the top-25 polls and three-straight NCAA Tournament berths. Under his tutelage, Rose's teams have not only broken into the top-25 rankings but also achieved the MWC's first-ever two-time outright league championships while adding a third in 2009 (shared with Utah and New Mexico). Rose is the only BYU men's basketball coach to win conference coach-of-the-year honors in back-to-back seasons. He has also received district coach of the year accolades and honorable mention for national coach of the year. Another evidence of Rose's commitment to excellence is that his basketball program ranks in the top 10 percent nationally in multi-year NCAA Academic Progress Rate scores. As a result, the NCAA has honored BYU with Public Recognition awards in each of the past three seasons for their high academic achievement.

Rose first came to BYU as an assistant in 1997 to help newly hired head coach Steve Cleveland rebuild the Cougar program. Rose served eight seasons with Cleveland, including the last five as associate head coach, before being promoted to BYU's head job. Rose played a vital role in rebuilding BYU's program from an inherited 1-25 team into a regular NCAA Tournament participant and 20-game winner. BYU has qualified for postseason play in nine of the past 10 seasons, including six NCAA bids, while claiming five MWC titles. A strong evaluator of talent with a vast network of coaching connections across the country, Rose has a proven record as a top recruiter. He has been recognized as one of college basketball's top-25 recruiters as BYU has had multiple top-20 recruiting classes with Rose overseeing or coordinating its efforts. Ten recruits have earned conference newcomer honors or a major league award in their first season as a Cougar in the 12 years Rose has been in Provo.

- Jonathan Tavernari (2006-07 MWC Freshman of the Year)
- Trent Plaisted (2005-06 MWC Freshman of the Year, 2nd-team All-MWC)
- Mike Hall (2003-04 MWC Defensive Player of the Year, 3rd-team All-MWC)
- Rafael Araujo (2002-03 Newcomer of the Year, MWC media poll, 3rd-team All-MWC)
- Jared Jensen (2001-02 MWC Co-Freshman of the Year)
- Trent Whiting (2000-01 MWC Newcomer Team, 2nd-team All-MWC)
- Terrell Lyday (1999-2000 MWC Newcomer of the Year, All-Tournament Team)
- Mark Bigelow (1998-99 WAC Freshman of the Year, Newcomer Team, 2nd-team All-WAC)
- Mekeli Wesley (1997-98 WAC Newcomer Team)
- Ron Selleaze (1997-98 WAC Newcomer of the Year, Newcomer Team, 2nd-team All-WAC)

With 26 years of coaching experience—including 14 seasons as a head coach at the Division I, junior college and high school levels—Rose has a proven record of constant success. Prior to coming to BYU as an assistant in 1997, Rose compiled a 167-57 record at Dixie State College (St. George, Utah). Before being promoted to the head coaching position at Dixie, Rose served as a Rebel assistant coach under Ken Wagner for three seasons. Rose coached multiple sports at Millard and Pine View high schools in Utah before joining the staff at Dixie.

Rose excelled in both baseball and basketball as a two-sport athlete at Dixie State College in St. George, Utah, before serving a full-time mission for The Church of Jesus Christ of Latter-day Saints in Manchester, England, from 1977-79. Upon returning home, he transferred to the University of Houston where he completed his degree and was a shooting guard and co-captain of the famous "Phi Slamma Jamma" team featuring Hakeem Olajuwon and Clyde Drexler. In 1983 his Houston team was ranked No. 1 nationally and finished as the national runner-up.

A native of Houston, Texas, Rose and his wife Cheryl have three children and two grandchildren. Currently the Honorary Chairman of the Children with Cancer Christmas

Foundation, Rose works with his wife, Cheryl, and the team to annually serve and comfort local families who endure the challenges of raising a child who has cancer. Dave and Cheryl are also actively involved in a variety of other service and community initiatives. In 2008, Rose was honored by the National Association of Basketball Coaches with its Game Pillar Award for Service, one of only four Pillar Awards (Education, Leadership, Service and Advocacy) that the Association annually bestows on the most deserving among its vast membership. In 2008, Rose also became the 63rd recipient of the Dale Rex Memorial Award given annually to the person who has done the most for amateur athletics in the state of Utah.

#### COMMENTING ON ROSE

"Dave Rose is one of the best coaches I have ever known. He is not only the best at preparing you to succeed against your opponent by preparing game plans but also the greatest motivator I have ever been around. He has a special way to communicate with the players and instill confidence that enables you to play at the highest level every game. When my career at BYU came to an end, he continued to help me choose an agent, go to NBA camps and NBA workouts and begin my professional career. He never stopped supporting and believing in me. I will always be grateful for what he has done for me and continues to do for me now."

- Travis Hansen, Former BYU Cougar and Atlanta Hawk, playing professionally in Russia

"I have never been around a coach who had a feel for what makes each player tick like Coach Rose. The game plans he prepared were usually right on, and if we executed them we won the game. He is a coach that you not only want to play for but also would sacrifice almost anything for. He has been one of the most influential people in my basketball career, and I will forever benefit from his lessons on basketball and life. I've never seen any other coach like him."

- Mark Bigelow, Former BYU Cougar, playing professionally in Spain

"Dave Rose has done an outstanding job of establishing BYU as one of the premier programs in the Western United States. He's an outstanding teacher of the game, and equally important, is an outstanding person who demands the most out of his players both on and off the court. He's a credit to the coaching profession, and BYU is very fortunate to have him as its coach."

- UCLA Head Coach Ben Howland

"I'm impressed with the preparation of BYU and the poise they demonstrate. That's definitely a credit to Dave Rose and his coaching staff. Rose looks young, but he's got a lot of experience. He's done a nice job as a head coach ... He has experience at the highest levels of college basketball, both as a player and a coach."

- ESPN Game Analyst Steve Lavin

#### **WORTH NOTING**

- Dave Rose has a .749 winning percentage as a college head coach (274-92), including a 25-8 (.758) record in 2008-09, a 27-8 (.771) mark in 2007-08 and a 167-57 (.747) record in seven seasons at Dixie State College.
- Dave Rose was named the Mountain West Conference Coach of the Year each of his first two seasons, becoming the first-ever BYU men's basketball coach to win back-to-back league coach-of-the-year honors.
- With a record of 51-13 in MWC games, Rose has the highest league winning percentage f.797 in conference history.
- By winning a share of the MWC regular season title in 2008-09, Rose is tied for the most titles in league history and is the only coach to have two outright regular season titles.
- BYU was the second-most improved team in the nation in 2005-06 under Rose and his coaching staff in their first season.
- The BYU coaching staff has more than 60 years of combined coaching experience.
- The BYU coaching staff has playing experience in NCAA Final Fours, including a National Championship.
- The BYU coaching staff has played with or coached 27 NBA players

ROSE DIVISION I COA	CHING LEDGER			
School Season	Overall	MWC	MWC Tourney	NCAA/NIT
BYU 2005-06	20-9	12-4	0-1	O-1 NIT
BYU 2006-07	25-9	13-3	2-1	O-1 NCAA
BYU 2007-08	27-8	14-2	2-1	O-1 NCAA
BYU 2008-09	25-8	12-4	1-1	O-1 NCAA
BYU 2009-10	10-1	0-0	0-0	0-0
DIVISION I TOTAL	107-35 (.754)	51-13 (.797)	5-4 (.556)	0-4

#### **DAVE RICE ASSOCIATE HEAD COACH**

5th Year (UNLV, 1991)

Dave Rice joined the BYU coaching staff as an assistant in May 2005 and was promoted to Associate Head Coach in April 2008. Rice has 18 years of coaching experience, including 16 seasons at the Division I level at BYU, UNLV and Utah State. As a player, Rice was a member



of UNLVs 1989-90 National Championship and 1990-91 Final Four teams that won a school-record 45 consecutive games. During his time as both a player and a coach, he has played with or helped guide 13 players who went on to play in the National Basketball Association, eight of whom were drafted in the first round, including six lottery picks.

An excellent recruiter and on-the-floor coach, Rice coordinates the teams offense and recruiting efforts. In his four se coordinating the Cougar offense, BYU has generated the Mountain West Conferences top attack three years and ranked second once. This past season the Cougars ranked among the top 20 nationally in numerous offensive categories, including scoring margin (9th, 11.9), field goal percentage (8th, 48.4), assists per game (16th, 16.3) and assist to turnover ratio (7th, 1.43). In 2007-08 BYU ranked 21st in assists per game (16.8) and 22nd in scoring margin (+10.5) while also setting a school record for assist-to-field goal ratio at 64.8 percent. In 2006-07, the Cougars ranked among the top 30 in the nation in three-point field-goal percentage (5th, 415), scoring (24th, 78.1 ppg) and scoring margin (25th, +9.0). In his first season at BYU, Rice helped the Cougars become the nations second-most improved team with a 20-9 overall record.

Rice has helped BYU earn four straight 20-win seasons and a 97-34 overall record while recording back-to-back outright Mountain West Conference Championships in 2007 and 2008 and sharing the title in 2009 the programs first string of three-straight titles since 1932-34. The Cougars have also appeared in the national top-25 polls and reached the NCAA Tournament in each of the last three seasons. The last time BYU was ranked in three-consecutive seasons was in 1980, 1981 and 1982.

Rice came to BYU from Utah State University where he helped Coach Stew Morrill and the Aggies earn a 24-8 record, Big West Conference Tournament title and an NCAA Tournament bid in 2004-05. In his one season at Utah State, Rices coaching duties included working with the offense and coaching the guards. In 2004-05, the Aggies led the nation in field-goal percentage (school-record .525) and ranked fourth nationally in scoring margin (+14.6), 10th in assists (17.2) and 20th in three-point field goal percentage (.391).

Rice spent 11 seasons as an assistant coach at UNLV, which is the second-longest tenure ever for an assistant in that program. While in Las Vegas, Rice worked under four head coaches including Jerry Tarkanian, Tim Grgurich, Bill Bayno and Charlie Spoonhour. In his last eight seasons at UNLV, the Runnin Rebels received seven postseason invitations and averaged 20 wins per year.

In addition to his Division I experience, Rice served as an ant coach for one season at Chaffey (Calif.) College in 1994. helping the Panthers to a 32-6 record and an appear ance in the California State Final Four. He also spent one season at Claremont (Calif.) High School, where he was an assistant coach under his father Lowell, a long-time high school coach. That team went 21-7, winning the Baseline League Championship and reaching the CIF quarterfinals. Rice earned his bachelors degree in political science from UNLV in 1991 and his MBA in 1993. He was also a two-time UNLV Scholar-Athlete of the Year and a Rhodes Scholar candidate

Prior to playing at UNLV. Rice began his college career at Mt. San Antonio College in Walnut, Calif., where he earned All-South Coast Conference honors as a sophomore and was chosen from among more than 13,000 student-athletes as the 1989 California Junior College Scholar-Athlete of the Year. He graduated from Claremont High School. A native of Claremont, Calif., Rice and his wife Mindy have two sons, Travis and Dylan.

#### DAVE RICE COACHING EXPERIENCE

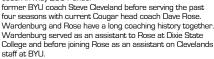
- BYU, Associate Head Coach 2008-present
- BYU, Assistant Coach, 2005-2008
- Utah State, Assistant Coach, 2005
- UNLV, Assistant Coach, 1992, 1995-2004
- Chaffey (Calif.) College, Assistant Coach, 1994
- · Claremont (Calif.) High School, Assistant Coach, 1993

#### **JOHN WARDENBURG ASSISTANT COACH**

9th Year (BYU, 1986)

Boasting a 20-year, championship-filled coaching resume, John Wardenburg has been a key part of BYUs success since first coming to Provo in 2001.

Wardenburg joined the Cougar coaching staff as an assistant coach in May 2001 under



On Roses staff the past four seasons. Wardenburg has helped the Cougars earn four-straight 20 wins seasons and a 97-34 overall record while recording back-to-back outright Mountain West Conference Championships in 2007 and 2008 and shar ing the title in 2009 the programs first string of three-straight titles since 1932-34. BYU has also appeared in the national top-25 polls and reached the NCAA Tournament in each of the last three seasons. The last time the Cougars were ranked in three-consecutive seasons was in 1980, 1981 and 1982 and the previous Cougar team to be ranked was in 1993. During their first season with Rose at the helm in 2005-06, BYU became the nations second-most improved team with a 20-9

Wardenburg's primary responsibilities on the staff have included defensive skill development, game film preparation, defensive game plan preparation, summer basketball camp director and recruiting. His efforts on the defensive end helped the Cougars finish the 2008-09 season ranked first in the MWC and 11th in the nation in three-point field goal percentage defense. BYU was also second in the league in steals and rebounding margin In 2007-08 the Cougars were the 11th-ranked team in the nation in field-goal percentage defense, holding opponents to a combined 38.9 percent on the year. In addition to field-goal percentage defense in 2007-08, the Cougars were also the MWCs top team in three-point field-goal percentage defense (.300) and had the largest margin on the boards, grabbing 4.3 more rebounds per game than their opponents.

Prior to coming to BYU, Wardenburg had 13 years of coaching experience at the high school and junior college levels. He compiled a 105-62 record in seven years as a head coach at Payson High School (1988-93) and Pine View High School (1999-01) while guiding his teams to five league titles and seven state tournament berths. In those seven years, his teams earned three fifth-place state tournament finishes, one thirdplace finish and a 3A Utah State Championship with his 2001 Pine View team.

After Wardenburg's Payson teams claimed three league titles and posted a 76-43 overall record, he served as an assistant coach from 1993-97 at Dixie State College under current BYU head coach Dave Rose and helped the Rebels to a 95-31 record and a national ranking as high as No. 2. Wardenburg left coaching for two years to serve as Dixies Director of Athletics. He returned to coaching as the head coach at Pine View High School in St. George where he recorded two highly successful seasons before joining BYUs staff in 2001.

Wardenbura's Pine View teams won the league title both seasons he was the coach while achieving a 29-19 record Wardenburg earned 3A Coach of the Year honors in 2000 after coaching his team to a third-place state finish and was named Championship Coach of the Year in 2001 after guiding his team to the state title.

Born in Cedar Rapids, Iowa, Wardenburg was a multi-sport athlete at Kiel High School in Kiel, Wis. He served a mission for The Church of Jesus Christ of Latter-day Saints to The Netherlands from 1977-79 and earned a BA in political science from BYU in 1986 and an MA in health, physical education and recreation from Utah State in 1992.

Wardenburg and his wife, Pam, have four sons, Scott (Laura). Jonathan (Natalie), Adam and Barrett, and two granddaugh-

#### **JOHN WARDENBURG COACHING EXPERIENCE**

- BYU, Assistant Coach, 2001-present
- Pine View (Utah) High School, Head Coach, 1999-2001
- Dixie College, Assistant Coach, 1993-97
- Payson (Utah) High School, Head Coach, 1988-93
- Pleasant Grove (Utah) High School, Assistant Coach, 1986-88

# **TERRY NASHIF ASSISTANT COACH**

3rd Year (BYU, 2005)

A former BYU point guard, Terry Nashif was hired as an assistant coach in June 2007 after serving two seasons on Dave Rose's staff as the Cougars' Director of Basketball Operations from 2005-07



In his first season as an assis-

tant coach, Nashif helped the Cougars achieve the second most wins in school history with a 27-8 record and become the only team in Mountain West Conference history to win two outright league titles. The 2007-08 Cougars won their second-straight outright regular-season MWC Championship with a 14-2. In Nashif's second season as an assistant BYU went 25-8 and earned a third-straight league title at 12-4 — the program's first string of three-straight titles since 1932-34. BYU has also appeared in the national top-25 polls and reached the NCAA Tournament in each of the last three seasons. The last time the Cougars were ranked in three-consecutive seasons was in 1980, 1981 and 1982 and the previous Cougar team to be ranked was in 1993.

his four years overall on Rose's staff, Nashif has been a part of four straight 20-win seasons and a 97-34 overall record.

Nashif's efforts in 2008-09 assisting with game film and defensive game plan preparation helped the Cougars finish ranked first in the MWC and 11th in the nation in three-point field goal percentage defense. BYU was also second in the league in steals and rebounding margin. In 2007-08 the Cougars were 11th in the nation in field-goal percentage defense, holding opponents to a combined 38.9 percent on the year. In addition to field-goal percentage defense in 2007-08, the Cougars were also the MWC's top team in three-point field-goal percentage defense (.300) and had the largest margin on the boards, grabbing 4.3 more rebounds per game than their opponents.

A native of Vancouver, Wash., Nashif first came to BYU in 2001 as a walk-on point guard and eventually earned a scholarship. A smart floor leader, Nashif appeared in 103 games for the Cougars, including 14 starts, as a member of two NCAA Tournament teams. As a sophomore in 2002-03. Nashif helped the Cougars claim a share of the Mountain West Conference regular-season title by ranking first among MWC players in assist, turnover ratio during league games. That season he played in every game, including six starts, and led BYU in assists (3.0) while averaging 2.2 points, his highest scoring average of his four-year career. He posted a career-high 11 points on 3-for-3 three-point shooting in 30 minutes at San Diego State and had one of the best games of his career against UNLV, tallying seven assists, four rebounds and two blocks while matching up against future NBA first-round draft pick Marcus Banks

As a junior, Nashif played in 23 of 30 games despite missing a month due to illness, averaging 1.1 assists and 1.0 points per game. During his senior campaign in 2004-05, Nashif achieved a career-high eight rebounds against California and dished out a career-best 10 assists at USC while averaging 1.7 assists per game. He led the team in assists six times in 27 appearances


After graduating from BYU in 2005 with a bachelor's degree in physical education. Nashif was hired as the Director of Basketball Operations in Rose's first season at the helm. Nashif's primary responsibilities included coordinating team travel and providing support for academics, marketing and recruiting. He also organized team banquets and golf tournaments and provided assistance with all team-related activities.

Prior to coming to BYU. Nashif prepped at Evergreen High School in Vancouver, Wash., where he was the KVAN Radio Athlete of the Year, Columbian Player of the Year and Evergreen Defensive Player of the Year

Nashif served a two-year mission for The Church of Jesus Christ of Latter-day Saints in Columbia, S.C. from 1999-2001. He and his wife Katie have one daughter, Macie.

#### TERRY NASHIF COACHING EXPERIENCE

BYU, Assistant Coach, 2007-present



Brandon Davies
6-9 • 230 • freshman • forward
Provo, Utah / Provo HS

LAST OUTING: Set a new career high with 12 points on 5-of-5 shooting, adding 1 block

**SUMMARY:** An athletic big man and excellent low post scorer, Davies helped lead Provo High School to back-to-back 4A state titles as a sophomore and junior and a second-place finish as a senior. Known for his ability to run the floor and his soft hands, Davies earned first-team all-state honors his senior year.

**TRACKING DAVIES IN 2009-10:** Set a new career high with 12 points on 5-of-5 shooting, adding 1 block ... had 3 rebounds, an assist and a block against Wagner ... collected 2 rebounds, 1 point, 1 assist and 1 block in six minutes against Fresno State ... against Arizona State, had 3 rebounds, 1 assist, and two points off a one-handed dunk ... scored 4 points along with 3 rebounds and 1 block against San Francisco ... saw 7 minutes of action at Utah State ... upped his career high to 10 points, all in the first half (3-3 FG, 4-4 FT), adding 4 rebounds and 1 steal versus Weber State ... snagged a career-high 8 rebounds and scored 8 points to go with 1 block and 1 steal against Southern ... at Hawaii, recorded a new career-high 6 points (3-3), 1 rebound and 1 assist ... posted 2 points, 4 rebounds, 1 assist and 1 block vs. Idaho State ... came off the bench to score 3 points, grab 3 rebounds and block one shot in 10 minutes against Bradley.

**BEFORE BYU:** PROVO HIGH SCHOOL: Played for Craig Drury at Provo High School ... helped lead the Bulldogs to state titles as a sophomore and junior and a second-place finish as a senior ... named first-team all-state by the Salt Lake Tribune and Deseret News as a senior ... averaged 14.0 points and 6.0 rebounds while leading Provo to a 17-1 record, including 10-0 in region place ... named to Long Beach Press-Telegram Best in the

West Second Team played in Utah Valley All-Star Classic and earned MVP honors ... played in UBCA All-Star game ... played for Mike OConnor, Todd Phillips and John Palica for Utah Pump-N-Run club team.

PERSONAL: Mother is Linda Kathleen Davies ... has one brother and one sister ... lists Dwight Howard as his sports hero ... also recruited by Utah, Gonzaga, Utah State, Cal Berkeley, Washington State, Penn State and Santa Clara.

<b>Brandon Davies -</b>	- 2009-10	Game	e-by	v-G	ame	)																	
				TAL			-PTS					REBO	DUNDS	3									
Opponent	Date	GS Min	FG	FGA	Pct	3FG	FGA	Pct	FT	FTA	Pct	Off	Def	Tot	Avg	PF	FO	Α	TO	Blk	Stl	Pts	Avg
BRADLEY	11/13/09	10	1	1	1.000	0	0	.000	1	4	.250	3	0	3	3.0	4	0	0	2	1	0	3	3.0
IDAHO STATE	11/17/09	14	0	1	.000	0	0	.000	2	2	1.000	1	3	4	3.5	2	0	1	0	1	0	2	2.5
at Hawai`i	11/20/09	10	3	3	1.000	0	0	.000	0	0	.000	0	1	1	2.7	1	0	1	1	0	0	6	3.7
SOUTHERN	11/24/09	18	4	7	.571	0	0	.000	0	0	.000	2	6	8	4.0	3	0	0	2	1	1	8	4.8
WEBER STATE	11/27/09	11	3	3	1.000	0	0	.000	4	4	1.000	2	2	4	4.0	1	0	0	0	0	1	10	5.8
at Utah State	12/02/09	7	0	1	.000	0	0	.000	0	0	.000	0	0	0	3.3	1	0	0	1	0	0	0	4.8
vs San Francisco	12/05/09	15	1	2	.500	0	0	.000	2	2	1.000	0	3	3	3.3	3	0	0	4	1	0	4	4.7
ARIZONA STATE	12/08/09	17	1	1	1.000	0	0	.000	0	0	.000	1	2	3	3.3	3	0	1	1	0	0	2	4.4
at Fresno State	12/12/09	6	0	0	.000	0	0	.000	1	4	.250	1	1	2	3.1	3	0	1	0	1	0	1	4.0
WAGNER	12/17/09	15	0	3	.000	0	0	.000	0	2	.000	1	2	3	3.1	1	0	1	2	1	0	0	3.6
EASTERN WASHINGTON	12/19/09	17	5	5	1.000	0	0	.000	2	2	1.000	0	0	0	2.8	2	0	0	0	1	0	12	4.4
Totals		0 140	18	27	.667	0	0	.000	12	20	.600	11	20	31	2.8	24	0	5	13	7	2	48	4.4

#### **CAREER HIGHS**

POINTS: - 12 vs. Eastern

Washington (2009) FG MADE: - 5 vs. Eastern Washington (2009) FG ATT: - 7 vs. Southern (2009) FG %: - 1.000 (5-5) vs. Eastern Washington (2009) FT MADE: - 4 vs. Weber St (2009) FT ATT: - 4 vs. Weber St (2009), vs. Fresno St (2009) FT %: - 1.000 (4-4) vs. Weber St (2009) REB: - 8 vs. Southern (2009) ASSISTS: - 1 five times [2009] STEALS: - 1 vs. Southern, vs. Weber St (2009) BLOCKS: - 1 seven times (2009) MINI ITES: - 18 vs. Southern

#### SEASON-HIGH POINTS (09-10):

[2009]

First Half: - 10 vs. Weber State Second Half: - 8 vs. Eastern Wash. Game: - 12 vs. Eastern Washington



### CHARLES ABOUO 6-5 • 210 • sophomore • guard/forward Abidjan, Cote D'Ivoire

LAST OUTING: Scored 9 points, grabbed 2 rebounds and had 2 assists against Eastern Washington

SUMMARY: A versatile player, Abouo was the Utah 3A Player of the Year in 2007 out of Logan High School before playing for Brewster Academy in 2007-08, where he helped his team earn a 31-4 record. Abouo played in all 33 games as a freshman in 2008-09 and helped the Cougars finish 25-8, win a share of the MWC regular season title and make a trip to the NCAA Tournament. He averaged 2.9 points and 1.9 rebounds while shooting 42.9 percent from downtown. Played with the Cote d'Ivoire (Ivory Coast) National Team during the summer of 2009 that finished second in the FIBA Africa Championships and qualified for the 2010 World Championships. Abouo is a good defender with a solid mid-range game and the ability to drive to the hoop or pull up and hit the three. He has excellent length and athleticism.

**TRACKING ABOUG IN 2009-10:** Scored 9 points, grabbed 2 rebounds and had 2 assists against Eastern Washington ... against Wagner, posted 5 rebounds, 3 assists, 2 points and 1 steal ... played 3 minutes at Fresno State ... netted 5 points in 10 minutes against Arizona State ... against San Francisco scored 4 points to add to 2 rebounds, 1 assist and 1 steal in 8 minutes ... scored 5 points and had 2 rebounds at Utah State ... scored 5 points, all from the free throw line, adding 3 rebounds, 1 assist, 1 block and 1 steal against Weber State ... tied a career high with 11 points, a career-high 3 assists, 3 rebounds, 1 block and 1 steal in 17 minutes against Southern ... scored 2 points and had 1 rebound against Hawaii ... scored 8 points on 3-of-4 shooting to go with a career-high tying 6 rebounds, 1 block and 1 assist vs. Idaho State ... started against Bradley, submitting 4 points, 5 rebounds 2 steals and 1 block.

**BEFORE BYU:** BREWSTER ACADEMY: Helped Brewster Academy (Wolfeboro, N.H.) set a school record with 31 wins while compiling a 31-4 overall record in 2007-08 ... team won the New England Preparatory School Athletic Conference (NEPSAC) Class A Championship ... advanced to the National Prep School Championship Final Four where Abouo scored 19 points in a semifinal loss ... team also won the Maine Central Institute Invitational, Brewster Invitational and New Hampton School Invitational titles ... defeated the China Junior All-Star Team, 111-47 ... coached by Jason Smith.

**PERSONAL:** Parents are Ernest and Yvonne Abouo ... enjoys cooking, drawing, playing soccer, eating, sleeping and watching movies ... favorite food is his mom's African cooking ... favorite book is Into Thin Air and favorite movie is Blue Streak ... played for the Utah Pump and Run AAU team with former BYU players Chris Collinsworth and Nick Martineau (both played in 2007-08 and are now serving two-year missions) ... also recruited by San Diego State, Wichita State, Utah State, Loyola, Montana, Tulsa and Virginia Commonwealth.

Charles Abouo –	2009-10 6	aı	me-	by-	Ga	me																		
					ITAL		3	PTS					REBO	DUNDS	3									
Opponent	Date	GS	Min	FG	FGA	Pct	3FG I	FGA	Pct	FT	FTA	Pct	Off	Def	Tot	Avg	PF I	FO	Α	TO	Blk	Stl	Pts	Avg
BRADLEY	11/13/09	*	18	2	7	.286	0	1	.000	0	0	.000	3	2	5	5.0	2	0	0	2	1	2	4	4.0
IDAHO STATE	11/17/09	*	10	3	4	.750	0	0	.000	2	2	1.000	2	4	6	5.5	1	0	1	1	1	1	8	6.0
at Hawai`i	11/20/09		14	1	3	.333	0	0	.000	0	0	.000	1	0	1	4.0	2	0	0	1	0	1	2	4.7
SOUTHERN	11/24/09		17	3	5	.600	2	2	1.000	3	4	.750	1	2	3	3.8	0	0	3	1	1	1	11	6.3
WEBER STATE	11/27/09		13	0	4	.000	0	2	.000	5	6	.833	2	1	3	3.6	1	0	1	0	1	1	5	6.0
at Utah State	12/02/09		15	1	1	1.000	0	0	.000	3	5	.600	0	2	2	3.3	4	0	0	3	0	0	5	5.8
vs San Francisco	12/05/09		8	1	4	.250	0	1	.000	2	2	1.000	1	1	2	3.1	0	0	1	1	0	1	4	5.6
ARIZONA STATE	12/08/09		10	2	2	1.000	1	1	1.000	0	0	.000	0	0	0	2.8	3	0	0	0	0	0	5	5.5
at Fresno State	12/12/09		3	0	1	.000	0	0	.000	0	0	.000	0	0	0	2.4	2	0	0	0	0	0	0	4.9
WAGNER	12/17/09		19	1	4	.250	0	1	.000	0	2	.000	3	2	5	2.7	3	0	3	3	0	1	2	4.6
EASTERN WASHINGTON	12/19/09		17	2	3	.667	1	1	1.000	4	6	.667	1	1	2	2.6	2	0	2	0	0	0	9	5.0
Totals		2	144	16	38	.421	4	9	.444	19	27	.704	14	15	29	2.6	20	0	11	12	4	8	55	5.0

#### **CAREER HIGHS:**

Southern [2009] FG MADE: 4 vs. UNF (2008) FG ATT: 8 vs. Wake Forest (2009) FG %: .667 (4-6) vs. UNF (2008) 3FG MADE: 2 at CSU (2009), vs. CSU (2009) 3FG ATT: 3 at CSU (2009) 3FG %: 1.000 (2-2) vs. CSU (2009) FT MADE: 6 at Pepperdine (2008) FT ATT: 6 at Pepperdine (2008), vs. CSU (2009), vs. Eastern Washington (2009) FT %: 1.000 (6/6) at Pepperdine (2008) REB: 6 vs. Tulsa (2008), vs. Idaho St (2009) ASSISTS: 3 vs. Southern (2009), vs. Wagner (2009) BLOCKS: 1, 6 times, last vs. Weber State (2009)

POINTS: 11 vs. CSU (2009), vs.

# MINUTES: 25 vs. Tulsa (2008) **SEASON-HIGH POINTS (09-10):**

Bradley (2009)

First Half: 5 vs. Eastern Washington Second Half: 8 vs. Idaho State, Southern Game: 11 vs. Southern

STEALS: 2 vs. SDSU (2009), vs.

YEAR	GP	GS	MIN	AVG	FG	FGA	PCT	3FG	FGA	PCT	FT	FTA	PCT	OFF	DEF	TOT	AVG	PF	FO	A	AVG	TO	BLK	STL	PTS	AVG
2008-09	33	1	354	10.7	30	75	.400	9	21	.429	27	42	.643	13	49	62	1.9	33	1	13	0.4	22	3	9	96	2.9
Total	33	1	354	10.7	30	75	.400	9	21	.429	27	42	.643	13	49	62	1.9	33	1	13	0.4	22	3	9	96	2.9



LAMONT MORGAN, JR. 5-10 • 170 • senior • guard Pomona. Calif.

LAST OUTING: Posted 2 assists, 1 point and 1 rebound against Eastern Washington

SUMMARY: A lightning quick point guard, Lamont Morgan, Jr., was a key contributor for the Cougars in 2008-09 as they won a share of the MWC regular season title and earned a spot in the NCAA Tournament. Morgan, Jr., averaged 3.6 points and 1.8 assists off the bench while shooting 41.4 percent on threes. He brings excellent ball-handling, court vision and an uptempo style to the court. Morgan, Jr., redshirted in 07-08 after transferring from Saddleback Community College in Mission Viejo, Calif. A highly successful junior college program, SCC advanced to the state semifinal game in 2007 behind the play of Morgan, who started every game at the point and averaged 4.4 assists per contest.

**TRACKING MORGAN, JR. IN 2009-10:** Posted 2 assists, 1 point and 1 rebound against Eastern Washington ... against Wagner, added 5 points, 2 rebounds, 2 assists and 1 steal ... at Fresno State, hit one three-pointer and had 1 assist ... recorded 1 assist in six minutes of play against Arizona State ... shot 2-of-2 from the field and 1-of-1 from the free-throw line for 5 points, 3 assists and 1 steal against San Francisco ... at Utah State, notched a team-high 3 assists, 2 points and 1 board ... played 11 minutes against Weber State ... against Southern, served up a career-high 7 assists, adding 4 points, 2 rebounds and 1 steal ... compiled 2 points, 2 assists, 1 rebound and 1 steal at Hawaii ... had 2 points in 10 minutes of action against Idaho State ... played 3 minutes against Bradley.

BEFORE BYU: SADDLEBACK CC: Helped his team advance to the 2007 state semifinals with a 24-8 overall record and a 10-2 mark in the Orange Empire Conference ... named Orange Empire All-Conference ... started every game at the point, averaging 7.3 points and 4.4 assists per game ... led the team in assists 17 times on the year ... played in all 31 games for the Gauchos in 2005-06, helping his team to a 22-9 overall record ... averaged 3.2 points, 2.7 assists and 2.1 rebounds in his freshman campaign while shooting 80.8 percent from the free-throw line ... led the team in assists 11 times ... season highs of 13 points and seven rebounds ... named a Scholar Baller ... coached by Bill Brummel.

PERSONAL: Has one brother and one sister ... enjoys listening to music, dancing and poetry ... favorite actor is Denzel Washington ... favorite movie is Love and Basketball ... favorite food is Italian ... sports here is Michael Jordan and non-sports here is his mom.

Lamont Morgan, Jr.	<b>-2009</b>	-10 G	ame	<b>;-b</b> ;	y-Ga	me																
				DTAL.			-PTS					REBO	UNDS	;								
Opponent	Date	GS Min	FG	FGA	Pct	3FG	FGA	Pct	FT	FTA	Pct	Off	Def	Tot	Avg	PF FC	) A	TO	Blk	Stl	Pts	Avg
BRADLEY	11/13/09	3	0	0	.000	0	0	.000	0	0	.000	0	0	0	0.0	0 0	0	0	0	0	0	0.0
IDAHO STATE	11/17/09	10	1	2	.500	0	0	.000	0	0	.000	0	0	0	0.0	0 0	0	0	0	0	2	1.0
at Hawai`i	11/20/09	7	1	2	.500	0	0	.000	0	0	.000	1	0	1	0.3	0 0	) 2	1	0	1	2	1.3
SOUTHERN	11/24/09	22	2	3	.667	0	0	.000	0	0	.000	0	2	2	0.8	0 0	7	2	0	1	4	2.0
WEBER STATE	11/27/09	11	0	0	.000	0	0	.000	0	0	.000	0	0	0	0.6	2 0	0	1	0	0	0	1.6
at Utah State	12/02/09	6	1	1	1.000	0	0	.000	0	0	.000	0	1	1	0.7	0 0	3	0	0	0	2	1.7
vs San Francisco	12/05/09	12	2	2	1.000	1	1	1.000	0	0	.000	0	0	0	0.6	0 0	3	0	0	1	5	2.1
ARIZONA STATE	12/08/09	6	0	0	.000	0	0	.000	0	0	.000	0	0	0	0.5	0 0	) 1	0	0	0	0	1.9
at Fresno State	12/12/09	10	1	2	.500	1	2	.500	0	0	.000	0	0	0	0.4	0 0	) 1	1	0	0	3	2.0
WAGNER	12/17/09	18	1	1	1.000	1	1	1.000	2	2	1.000	0	2	2	0.6	0 0	) 2	2	0	1	5	2.3
EASTERN WASHINGTON	12/19/09	16	0	0	.000	0	0	.000	1	2	.500	0	1	1	0.6	1 0	) 2	2	0	0	1	2.2
Totals		0 121	9	13	.692	3	4	.750	3	4	.750	1	6	7	0.6	3 0	21	9	0	4	24	2.2

#### **CAREER HIGHS:**

POINTS: 12 vs. WOU (2009), vs. SDSU (2009)
FG MADE: 5 at CSU (2009)
FG %: 800 (4-5) vs. WOU (2009), vs. SDSU (2009)
SFG MADE: 2 vs. Rice (2008), vs. Boise State (2008), vs. WOU (2009), vs. SDSU (2009)
SFG ATT: 3 vs. LBSU (2008), vs. UNF (2008), vs. WOU (2009), vs. SDSU (2009)
SFG ATT: 3 vs. LBSU (2008), vs. UNF (2008), at Weber State (2008)
SFG ST: 1.000 (2/2) 4 times, last vs. SDSU (2009)
FT MADE: 4 at Weber State (2008) vs. AFA-MWC (2009)
FT ATT: 4 at Weber State (2008), vs. WOU (2009), vs. AFA-MWC (2009)
FT %: 1.000 (4/4) at Weber State (2008) vs. AFA-MWC (2009)

MWC (2009)
REB: 5 vs. TCU (2009)
ASSISTS: 7 vs. Southern (2009)
BLOCKS: 1 vs. CSU (2009), at
SDSU (2009)

STEALS: 2 vs. Rice (2008) MINUTES: 28 vs. SDSU (2009)

#### **SEASON-HIGH POINTS (09-10):**

First Half: 3 at Fresno State Second Half: 2 vs. Southern, at USU Game: 5 vs. San Francisco, vs. Wagner Percentage Minimums -4 FG, 2 3 FG, 3 FT Made

#### MORGAN, JR. YEAR-BY-YEAR BYU STATS

YEAR	GF	. 6	GS	MIN	AVG	FG	FGA	PCT	3FG	FGA	PCT	FT	FTA	PCT	OFF	DEF	TOT	AVG	PF	FO	A	AVG	TO	BLK	STL	PTS	AVG
2008-09	33	}	1	534	16.2	41	89	.461	14	34	.412	23	36	.639	8	37	45	1.4	43	0	60	1.8	45	2	15	119	3.6
Total	33	}	1	534	16.2	41	89	.461	14	34	.412	23	36	.639	8	37	45	1.4	43	0	60	1.8	45	2	15	119	3.6



JACKSON EMERY 6-3 • 185 • junior • guard Alvine, Utah

LAST OUTING: Shot 6-of-7 for 15 points, 7 rebounds, 4 assists and 3 steals at home against Eastern Washington

SUMMARY: Known for his competitiveness and clutch play, Jackson Emery is a quick player and solid defender with outstanding leaping ability. A good shooter from long range, he also has the athleticism and creativity to convert inside when going to the basket. He was a solid contributor as a freshman prior to leaving for a two-year Church mission. In 2008-09 as a sophomore, Emery started 32 of 33 games and was named to the MWC All-Defensive Team. He averaged 7.8 points, 3.8 rebounds and 3.0 assists while adding 49 steals. Emery helped BYU win a share of the MWC regular season title and a spot in the NCAA Tournament. Emery was the top player in Class 4A from the state of Utah as a senior and was named Utah's Mr. Basketball.

**TRACKING EMERY IN 2009-10:** Shot 6-of-7 for 15 points, 7 rebounds, 4 assists and 3 steals at home against Eastern Washington ... had a career high 5 assists, all in the first half, in addition to 3 rebounds, 2 points and 2 blocks against Wagner ... at Fresno State, posted 4 steals and 4 points ... tied a career-high with 5 three-pointers, attempting a career-high 9 to score 17 points and adding 5 rebounds, 2 assists and 1 steal in a win against Arizona State ... led the team with 14 points, adding 4 rebounds, 4 steals and 2 assists in a team-high 29 minutes against San Francisco ... played 26 minutes with an injured foot at Utah State, scoring 8 points with 1 steal ... ignited a second half run from the three-point line, finishing 4-of-6 from behind the arc for 15 points, 3 rebounds, 2 steals and 1 assist ... against Southern, scored a team-high 16 points, shooting 4-of-6 from long distance, adding 5 steals, 3 rebounds and 2 assists ... scored 11 points and added 6 rebounds, 3 steals, 2 assists, and 1 block at Hawaii ... tied his career high with 19 points vs. Idaho State while hitting a career-best 5 threes (5-of-8) and adding a career-best 7 rebounds, 3 assists and 3

steals ... scored 5 points and added 6 rebounds, 2 assists and 1 steal against Bradley.

**BEFORE BYU:** (Lone Peak HS): All-American nominee ... named the 2005 Mr. Basketball (Deseret Morning News), 4A-MVP (Salt Lake Tribune) and All-Valley (Daily Herald) while leading the Knights to the Class 4A State Championship his senior year ... averaged 20.8 points, 8.7 rebounds and 3.6 assists while recording 86 steals, nearly four a game, and 40 blocks during the season ... scored 24.8 points per game during the state tournament to earn MVP honors, finishing with 27 points on 7-of-11 shooting, 4-of-6 from three-point range, 9-of-10 free throws, 8 rebounds, 6 assists, 5 steals and 1 block in the title game against Box Elder ... knocked down a 40-foot shot at the first-period buzzer, and followed that with another clutch three-pointer just before the halftime horn ... all-time Lone Peak steals leader and second all-time in scoring ... career highlights of 11 steals, 30 points and one triple-double ... graduated with honors (3.957 GPA) ... involved in Operation Smile ... also played for the Salt Lake Metro basketball club.

**PERSONAL:** Born in June 1987 in Salt Lake City, Utah ... parents are Derek and Patti Emery ... has two brothers, Nick and Alex, and one sister, Annie ... married Cherese Creer in fall 2008 ... served a mission for The Church of Jesus Christ of Latter-day Saints in Mexico ... sports hero Michael Jordan ... began playing basketball with his dad as a child ... enjoys March Madness and reading Harry Potter ... recruited by Utah, Princeton, Air Force, Utah State, Weber State, Snow College, Westminster, UVSC and Dixie State College.

# Jackson Emery – 2009-10 Game-by-Game

				10	JIAL		- 3	3-115					HEBU	JUNUS	o i									
Opponent	Date	GS	Min	FG	FGA	Pct	3FG	FGA	Pct	FT	FTA	Pct	Off	Def	Tot	Avg	PF	FO	Α	TO	Blk	Stl	Pts	Avg
BRADLEY	11/13/09	*	22	1	4	.250	1	3	.333	2	2	1.000	0	6	6	6.0	4	0	2	1	0	1	5	5.0
IDAHO STATE	11/17/09	*	26	6	9	.667	5	8	.625	2	2	1.000	3	4	7	6.5	4	0	3	2	0	3	19	12.0
at Hawai`i	11/20/09	*	27	4	7	.571	1	4	.250	2	4	.500	2	4	6	6.3	2	0	2	2	1	3	11	11.7
SOUTHERN	11/24/09	*	23	5	10	.500	4	6	.667	2	2	1.000	0	3	3	5.5	2	0	2	1	0	5	16	12.8
WEBER STATE	11/27/09	*	22	5	8	.625	4	6	.667	1	2	.500	0	3	3	5.0	4	0	1	1	0	2	15	13.2
at Utah State	12/02/09	*	26	2	6	.333	2	6	.333	2	2	1.000	0	0	0	4.2	4	0	0	0	0	1	8	12.3
vs San Francisco	12/05/09	*	29	5	7	.714	3	5	.600	1	1	1.000	0	4	4	4.1	3	0	2	3	0	4	14	12.6
ARIZONA STATE	12/08/09	*	26	5	9	.556	5	9	.556	2	3	.667	0	5	5	4.3	3	0	2	1	0	1	17	13.1
at Fresno State	12/12/09	*	15	1	8	.125	0	5	.000	2	2	1.000	0	0	0	3.8	2	0	0	0	0	4	4	12.1
WAGNER	12/17/09	*	16	1	4	.250	0	3	.000	0	0	.000	0	3	3	3.7	3	0	5	2	2	0	2	11.1
EASTERN WASHINGTON	12/19/09	*	23	6	7	.857	2	3	.667	1	3	.333	2	5	7	4.0	0	0	4	1	0	3	15	11.5
Totals		11	255	41	79	.519	27	58	.466	17	23	.739	7	37	44	4.0	31	0	23	14	3	27	126	11.5

#### **EMERY'S CAREER HONORS**

2009 MWC All-Defensive Team

#### **CAREER HIGHS:**

POINTS: 19 vs. UNM (2009), Idaho St [2009] FG MADE: 7 vs. UNM (2009) FG ATT: 10 vs. WF (2009), Southern [2009] FG %: .857 (6-7) vs. EWU (2009) 3FG MADE: 5 vs. Idaho St (2009), vs. Arizona St (2009) 3FG ATT: 9 vs. Arizona St (2009) 3FG %: 1.000 (3-3) vs. UNM (2009) FT MADE: 7 vs. Air Force (2009) FT ATT: 9 vs. Air Force (2009) FT %: 1.000 (4-4) vs. UNLV (2009) REB: 7 vs. Idaho St (2009), vs. Eastern Washington [2009] ASSISTS: 9 at Pepperdine BLOCKS: 2 at AFA (2009), vs. Wagner [2009] STEALS: 6 vs. Air Force (2009) MINUTES: 40 vs. Air Force (2009)


#### SEASON-HIGH POINTS (09-10):

First Half: 13 vs. Southern Second Half: 9 vs. Idaho St, Weber St. Game: 19 vs. Idaho St

Percentage Minimums - 4 FG, 2 3FG, 3 FT Made

#### **EMERY YEAR-BY-YEAR BYU STATS**

YEAR	GP	GS	MIN	AVG	FG	FGA	PCT	3FG	FGA	PCT	FT	FTA	PCT	OFF	DEF	TOT	AVG	PF	FO	A	AVG	TO	BLK	STL	PTS	AVG
2005-06	29	6	279	9.6	28	70	.400	13	43	.302	10	13	.769	14	27	41	1.5	38	1	19	0.7	19	7	10	79	2.8
2008-09	33	32	942	28.5	85	177	.480	40	106	.377	48	65	.738	16	109	125	3.8	88	5	100	3.0	36	10	47	258	7.8
Total	61	38	1221	20.0	113	247	.457	53	149	.356	58	78	.744	30	136	166	2.7	126	6	119	2.0	55	17	57	337	5.5



MICHAEL LOYD, JR. 6-1 • 170 • sophomore • guard Las Vegas. Nevada

LAST OUTING: Had his second-straight game with 4 assists, setting a career-high 5 rebounds and scoring 3 points against Eastern Washington

**SUMMARY:** A 6-foot-1 sophomore out of Las Vegas, Nev., Michael Loyd is an athletic player who can contribute at either guard position. He appeared in all but three games as a true freshman in 2007-08, mostly playing back-up point guard, while averaging 8.8 minutes, 2.2 points, 1.2 assists and 0.9 rebounds per game. Loyd redshirted in 2008-09. In addition to his shooting touch, he is also known as a defensive stopper who excels in the open court as he ranked in the top 10 in steals, top 20 in scoring and top 25 in assists among all players in Nevada his senior year of high school.

TRACKING LOYD, JR. IN 2009-10: Had his second-straight game with 4 assists, setting a career-high 5 rebounds and scoring 3 points against Eastern Washington ... had a career-high 4 assists, had 4 points, 2 steals and 2 rebounds in 12 minutes versus Wagner ... scored 4 points, had 4 assists, 2 steals and 2 rebounds in 12 minutes versus Wagner ... had a season-high 3 assists and four points in 15 minutes at Fresno State ... posted 2 points and 2 assists in 4 minutes against Arizona State ... played 5 minutes against San Francisco ... played 11 minutes against Utah State ... against Weber State scored 5 points, handed out 1 assist and grabbed 1 steal in 19 minutes ... hit 2-of-2 three-pointers for 6 points plus 2 assists and 1 rebound against Southern ... notched 6 points in 14 minutes against Hawaii ... had 6 points, 2 rebounds and 2 assists vs. Idaho State ... scored 10 points, setting career-highs in field goal percentage (1.000, 4-of-4) and 3-point percentage (2-of-2), adding 4 rebounds and 1 steal against Bradlev.

**BEFORE BYU:** PALO VERDE HIGH SCHOOL: Led Palo Verde High School to a share of the Sunset Northwest League title and a 21-5 overall record as a senior ... earned Sunset Northwest First Team and All-Sunset Region Second Team accolades ... averaged 16.2 points, 4.0 rebounds, 3.3 assists and 2.4 steals while helping the Panthers advance to the Sunset Regional semifinals ... led the Sunset Northwest League in steals and assists, ranked second in scoring and three-pointers made, finished third in blocks and was fifth in rebounds ... ranked in the top 10 in steals, top 20 in scoring and top 25 in assists among all players in Nevada ... played for the Las Vegas Prospects AAU team under head coach Anthony Brown.

PERSONAL: Parents are Michael and Pamela Loyd ... has two brothers ... father played at UNLV from 1978-81 ... enjoys ping-pong, bowling and pool ... favorite actor is Denzel Washington ... sports hero is Kobe Bryant ... attended BYU summer camps since junior high school ... also recruited by Santa Clara, Northern lowa, Northern Arizona and Idaho.

Michael Loyd, Jr	- 2009-10	Gam	e-by	y-G	ame	)																	
			TO	ITAL		3	-PTS					REBO	OUNDS	3									
Opponent	Date	GS Min	FG I	FGA	Pct	3FG	FGA	Pct	FT	FTA	Pct	Off	Def	Tot	Avg	PF I	FO	Α	TO	Blk	Stl	Pts	Avg
BRADLEY	11/13/09	22	4	4	1.000	2	2	1.000	0	1	.000	0	4	4	4.0	1	0	0	0	0	1	10	10.0
IDAHO STATE	11/17/09	17	2	6	.333	1	4	.250	1	2	.500	0	2	2	3.0	0	0	2	3	0	0	6	8.0
at Hawai`i	11/20/09	14	2	3	.667	2	2	1.000	0	0	.000	0	0	0	2.0	0	0	0	0	0	0	6	7.3
SOUTHERN	11/24/09	11	2	2	1.000	2	2	1.000	0	0	.000	0	1	1	1.8	1	0	2	1	0	0	6	7.0
WEBER STATE	11/27/09	19	2	2	1.000	0	0	.000	1	1	1.000	0	0	0	1.4	1	0	1	3	0	1	5	6.6
at Utah State	12/02/09	11	0	0	.000	0	0	.000	0	0	.000	0	0	0	1.2	2	0	0	0	0	0	0	5.5
vs San Francisco	12/05/09	5	0	0	.000	0	0	.000	0	0	.000	0	0	0	1.0	0	0	0	0	0	0	0	4.7
ARIZONA STATE	12/08/09	4	1	3	.333	0	2	.000	0	0	.000	0	0	0	0.9	1	0	2	0	0	1	2	4.4
at Fresno State	12/12/09	15	2	4	.500	0	1	.000	0	0	.000	0	0	0	0.8	0	0	3	2	0	0	4	4.3
WAGNER	12/17/09	12	0	1	.000	0	0	.000	4	6	.667	0	2	2	0.9	0	0	4	0	0	2	4	4.3
EASTERN WASHINGTON	12/19/09	19	1	3	.333	0	0	.000	1	2	.500	0	5	5	1.3	0	0	4	2	0	0	3	4.2
Totals		0 149	16	28	.571	7	13	.538	7	12	.583	0	14	14	1.3	6	0	18	11	0	5	46	4.2

#### **CAREER HIGHS:**

POINTS: 15 vs. Jackson St. (2008) FG MADE: 6 vs. Jackson St. (2008) FG ATT: 9 vs. Jackson St. (2008) FG%: 1.000 (4-4) vs. Bradley (2009) 3FG MADE: 2, three times, last vs. Southern [2009] 3FG ATT: 3 vs. JSU, AFA (2008) 3FG%: 1.000 (2-2) vs. Bradley (2009), vs. Southern [2009] FT MADE: 4 vs. Wagner [2009] FT ATT: 6 vs. Wagner [2009] FT %: .750 vs. Pepperdine (2008) REB: 5 vs. Eastern Washington [2009] ASSISTS: 4 vs. Wagner (2009), vs. Eastern Washington [2009] BLOCKS: 1 vs. Pep., at Utah (2008) STEALS: 2 vs. Jackson St., at TCU (2008), vs. Wagner [2009] MINUTES: 22 vs. Bradley (2009)

#### SEASON-HIGH POINTS (09-10):

First Half: 6 at Hawaii Second Half: 5 vs. Bradley, Weber St. Game: 10 vs. Bradley Percentage Minimums -4 FG, 2 3FG, 3 FT Made

#### LOYD, JR. YEAR-BY-YEAR BYU STATS

YEAR	GP	GS	MIN	AVG	FG	FGA	PCT	3FG	FGA	PCT	FT	FTA	PCT	OFF	DEF	TOT	AVG	PF	FO	A	AVG	TO	BLK	STL	PTS	AVG
2007-08	32	0	282	8.8	23	53	.434	8	21	.381	10	15	.667	5	23	28	0.9	17	0	37	1.2	33	2	9	64	2.0
Total	32	0	282	8.8	23	53	.434	8	21	.381	10	15	.667	5	23	28	0.9	17	0	37	1.2	33	2	9	64	2.0



Logan Magnusson 6-6 • 210 • junior • forward Heber City, Utah / Salt Lake CC

LAST OUTING: Had 2 rebounds against Eastern Washington

SUMMARY: Logan Magnusson, known for his versatility and toughness, comes to BYU after achieving great success at Wasatch High School, Dixie State and Salt Lake Community College. At Wasatch he won two state titles and was twice named first team all-state. At Dixie State his freshman year he helped lead the Rebels to the Region 18 championship game. Last season he did it all for SLCC, averaging 8.3 points, 5.6 rebounds and 3.5 assists while helping lead the Bruins to the NJCAA Division I National Title.

**TRACKING MAGNUSSON IN 2009-10:** Had 2 rebounds against Eastern Washington ... played 4 minutes versus Wagner ... played 3 minutes against San Francisco, recording 1 rebound and 1 assist ... had 1 rebound in 1 minute at Utah State ... played 1 minute against Weber State ... hit a three and had a carer-high 5 boards and one assist against Southern ... saw 2 minutes of playing time at Hawaii ... scored 2 points — his first points as a Cougar — and had 3 boards against Idaho State ... against Bradley, collected 2 rebounds and 1 assist in just 2 minutes of play.

**BEFORE BYU:** SALT LAKE COMMUNITY COLLEGE: Started for Norm Parrish at SLCC in 2008-09 ... helped lead the Bruins to the 2009 NJCAA Division I National Title, the first in program history, and a 31-6 overall record ... SLCC defeated 4 top 10 opponents in the NJCAA National Tournament ... started in 31 of 34 games ... averaged 8.3 points, 5.6 rebounds and a team-best 3.5 assists ... shot .530 from the field, .464 from downtown and .794 from the free throw line ... named honorable mention all-region. DIXIE STATE COLLEGE: Averaged 8.8 points, 6.5 rebounds and 2.8 assists at Dixie State College while playing for Jon Judkins ... helped the Rebels to a 21-12 record and a trip to the Region 18 championship

game. WASATCH HIGH SCHOOL: Played for his father, Lonnie Magnusson ... named first-team all-state by the Deseret News as a senior while averaging 15 points, 8 rebounds and 4 assists ... as a junior earned first-team all-state honors from the Deseret News while averaging 11.2 points and 6.4 rebounds ... named honorable mention all-state by the Deseret News as a sophomore ... helped lead Wasatch High School to back-to-back state titles in 2003 and 2004 ... also played for Chris Jones for the Utah Heat and for Todd Phillips for the Utah Pump-N-Run club teams.

**PERSONAL:** Parents are Lonnie and Lori Magnusson ... has two brothers and one sister ... older brothers Lance and Luke played basketball at Snow College ... served a mission for The Church of Jesus Christ of Latter-day Saints in Vancouver, British Columbia.

Logan Magnusson -	<del>-</del> 2009-	10	Gai	me	-by	-Gar	ne																	
				TC	TAL		3	-PTS					REBO	DUNDS	3									
Opponent	Date	GS	Min	FG	FGA	Pct	3FG	FGA	Pct	FT	FTA	Pct	Off	Def	Tot	Avg	PF R	ם	Α	TO	Blk	Stl	Pts	Avg
BRADLEY	11/13/09		2	0	1	.000	0	0	.000	0	0	.000	1	1	2	2.0	0 1	D	1	0	0	0	0	0.0
IDAHO STATE	11/17/09		6	1	2	.500	0	0	.000	0	0	.000	0	3	3	2.5	0	0	0	0	0	0	2	1.0
at Hawai`i	11/20/09		2	0	0	.000	0	0	.000	0	0	.000	0	0	0	1.7	0 1	D	0	0	0	0	0	0.7
SOUTHERN	11/24/09		11	1	2	.500	1	2	.500	0	0	.000	2	3	5	2.5	0	0	1	1	0	0	3	1.3
WEBER STATE	11/27/09		1	0	0	.000	0	0	.000	0	0	.000	0	0	0	2.0	0	0	0	0	0	0	0	1.0
at Utah State	12/02/09		1	0	0	.000	0	0	.000	0	0	.000	0	1	1	1.8	0 1	D	0	0	0	0	0	0.8
vs San Francisco ARIZONA STATE	12/05/09 DNP		3	0	1	.000	0	0	.000	0	0	.000	0	1	1	1.7	1	D	1	0	0	0	0	0.7
at Fresno State	DNP																							
WAGNER	12/17/09		4	0	0	.000	0	0	.000	0	0	.000	0	0	0	1.5	0 1	D	0	0	0	0	0	0.6
EASTERN WASHINGTON	12/19/09		12	0	0	.000	0	0	.000	0	0	.000	0	2	2	1.6	0	0	0	0	0	0	0	0.6
Totals		0	42	2	6	.333	1	2	.500	0	0	.000	3	11	14	1.6	1	D	3	1	0	0	5	0.6

# **CAREER HIGHS**

POINTS: - 3 vs. Southern [2009] FG MADE: - 1 vs. Idaho St [2009], vs. Southern [2009]

FG ATT: - 2 vs. Idaho St (2009), vs.

Southern [2009]

FG %: -FT MADE: -

FT ATT: -

FT %: -

REB: - 5 vs. Southern

ASSISTS: - 1, three times [2009]

STEALS: -

BLOCKS: -

MINUTES: - 12 vs. Eastern Washington (2009)

#### SEASON-HIGH POINTS (09-10):

First Half -

Second Half: - 3 vs. Southern Game: - 3 vs. Southern



Brock Zylstra 6-6 • 210 • freshman • guard/forward La Verne. Calif. / Bonita HS

LAST OUTING: Grabbed a new career-high 4 rebounds and scored 2 points against Eastern Washington

**SUMMARY:** Brock Zylstra is part of a competitive group of young wing players on the Cougar roster. The freshman has good size and is a proven all-around player out of Bonita High School in La Verne, Calif., where he averaged 22 points, 12 rebounds three steals and one block as a senior while earning his second Miramonte League MVP award.

TRACKING ZYLSTRA IN 2009-10: Grabbed a new career-high 4 rebounds and scored 2 points against Eastern Washington ... recorded his first career block in four minutes against Wagner ... played 2 minutes against San Francisco ... played 1 minute against Utah State ... played 1 minute against Weber State ... scored one field goal on a fast break layup and added 1 rebound against Southern ... scored his first points as a Cougar on a field goal against Hawaii ... played 2 minutes against Idaho State.

**BEFORE BYU:** BONITA HIGH SCHOOL: Averaged 22 points, 12 rebounds, three steals and one block per game as a senior at Bonita HS ... named first-team All-CIF as both a junior and a senior ... selected as the Most Valuable Player of the Miramonte League for the second year in a row and the league Player of the Year by the San Gabriel Valley Tribune in addition to being named first-team All-League by the Inland Valley Daily Bulletin as a senior ... also named the team MVP and school Athlete of the Year after breaking school records in scoring, three-pointers made and steals ... jersey retired following the 2005-06 season ... Miramonte League MVP as a junior ... also earned first-team All-San Gabriel Valley (Tribune) and second-team All-Inland Valley (Daily Bulletin) recognition ... multiple tournament MVP and all-tournament citations ... coached by Greg Eckler ... also

named all-league twice in golf ... active in choir, Boy's Athletic Association and Letterman's Club ... named to the Principal's Honor Roll all four years ... received the Order of Merit for students above a 4.0 GPA and the President's Award for Educational Excellence ... Exemplary and Life member of the California Scholastic Federation.

**PERSONAL:** Parents are Dave and Maxine Zylstra ... served a mission for The Church of Jesus Christ of Latter-day Saints in New Zealand ... dad played football and basketball in college ... began playing basketball at the age of five ... enjoys golf ... sports hero is Tiger Woods because no athlete in recent memory has dominated a sport like he has ... recruited by Yale, Harvard, UC Davis, UC Irvine, UC Santa Barbara and Dartmouth ... pre-business management major.

Brock Zylstra -	- 2009-10 <b>G</b> a	m	e-b	v-G	an	1 <b>e</b>																		
-					ITAL		3	-PTS					REBO	DUNDS	3									
Opponent	Date	GS	Min	FG	FGA	Pct	3FG	FGA	Pct	FT	FTA	Pct	Off	Def	Tot	Avg	PF	FO	Α	TO	Blk	Stl	Pts	Avg
BRADLEY	Did Not Play															-								_
IDAHO STATE	11/17/09		2	0	0	.000	0	0	.000	0	0	.000	0	0	0	0.0	1	0	0	0	0	0	0	0.0
at Hawai`i	11/20/09		1	1	1	1.000	0	0	.000	0	0	.000	0	0	0	0.0	0	0	0	0	0	0	2	1.0
SOUTHERN	11/24/09		5	1	3	.333	0	1	.000	0	0	.000	0	1	1	0.3	0	0	0	0	0	0	2	1.3
WEBER STATE	11/27/09		1	0	0	.000	0	0	.000	0	0	.000	0	0	0	0.3	0	0	0	0	0	0	0	1.0
at Utah State	12/02/09		1	0	0	.000	0	0	.000	0	0	.000	0	0	0	0.2	0	0	0	0	0	0	0	0.8
vs San Francisco	12/05/09		2	0	0	.000	0	0	.000	0	0	.000	0	0	0	0.2	0	0	0	0	0	0	0	0.7
ARIZONA STATE	DNP																							
at Fresno State	DNP																							
WAGNER	12/17/09		4	0	1	.000	0	1	.000	0	0	.000	0	0	0	0.1	1	0	0	0	1	0	0	0.6
EASTERN WASHINGTON	12/19/09		6	1	3	.333	0	0	.000	0	0	.000	1	3	4	0.6	0	0	0	1	0	0	2	0.8
Totals		0	22	3	8	.375	0	2	.000	0	0	.000	1	4	5	0.6	2	0	0	1	1	0	6	0.8

#### **CAREER HIGHS**

POINTS: 2 at Hawaii [2009], vs. Southern [2009], vs. EWU [2009] FG MADE: 1 at Hawaii [2009], vs. Southern [2009], vs. EWU [2009] FG ATT: 3 vs. Southern [2009], vs. Eastern Washington [2009]

FG %: -FT MADE: -

FT ATT: -

REB: 4 vs. Eastern Washington [2009]

ASSISTS: -STEALS: -

BLOCKS: 1 vs. Wagner [2009] MINUTES: - 6 vs. Eastern Washington [2009]

#### **SEASON-HIGH POINTS (09-10):**

First Half: -

Second Half: - 2 at Hawaii, vs. Southem, vs. Eastern Washington Game: - 2 at Hawaii, vs. Southem, vs. Eastern Washington



### JAMES ANDERSON 6-10 • 230 • sophomore • forward/center Page, Ariz.

LAST OUTING: Against Eastern Washington, had 4 rebounds and 2 points

SUMMARY: A 6-foot-10 forward/center from Page, Ariz., Anderson is known for his athleticism, hard work and ability to run the floor. The McDonald's High School All-America nominee redshirted in 2007-08 after returning from a two-year mission for The Church of Jesus Christ of Latter-day Saints to Guatemala City. In 2008-09 he developed into a consistent post player off the bench, averaging 2.5 points and 1.6 rebounds. Anderson developed as a shot blocker, turning back 15 shots and blocking more than one shot in five games.

TRACKING ANDERSON IN 2009-10: Against Eastern Washington, had 4 rebounds and 2 points ... scored 7 points and grabbed 5 rebounds, both season highs, in only 6 minutes against Wagner ... played 3 minutes at Fresno State ... against San Francisco, grabbed 1 rebound in 4 minutes of action ... played 2 minutes at Utah State ... had 1 rebound in 2 minutes of action against Weber State ... against Southern, scored 4 points, had 2 blocks, 1 rebound and a career-high 2 steals ... nabbed 4 rebounds in 10 minutes at Hawaii ... scored 3 points and had 2 rebounds against Idaho State ... saw 2 minutes of action against Bradley.

BEFOR BYU: PAGE HIGH SCHOOL: McDonald's All-America nominee ... named first-team all-state as a senior after leading his team to a 25-4 overall record and the Grand Canyon Region Championship for the fourth streight year ... also named the Grand Canyon Region Player of the Year and the Navajo Times Four Corners All-Area Player of the Year ... averaged 17 points, nine rebounds and six blocks per game ... set a state record with 14 blocks in a game ... Elite Eight in the state tournament ... averaged 14 points, eight rebounds and five blocks as a junior while pacing his team to a 26-3 overall record, Grand Canyon Region Championship and Elite Eight state tournament appearance ... named first-team all-state, Grand Canyon All-Region First Team and Navajo Times Four

Corners All-Area First Team ... father Aaron Anderson was also his high school coach ... graduated in the top 10 in his class with a 3.8 GPA.

**PERSONAL:** Parents are Aaron and Julie Anderson ... has three sisters ... wife's name is Stephanie ... served a two-year mission for The Church of Jesus Christ of Latter-day Saints in the Guatemala City North Mission from May 2005 to May 2007 ... favorite food is lasagna ... enjoys March Madness, boating and playing the guitar ... sports hero is Michael Jordan ... also recruited by Oregon State and Wyoming.

James Anderson	n _ 2000_1(	) C	om.	o_h	v_ſ	2om																		
Jailies Milaei sui	i – 2009-id	u	aiii		JTAL	Jailiy		-PTS					REBO	OUNDS	3									
Opponent	Date	GS	Min	FG	FGA	Pct	3FG	FGA	Pct	FT	FTA	Pct	Off	Def	Tot	Avg	PF	FO	Α	TO	Blk	Stl	Pts	Avg
BRADLEY	11/13/09		2	0	0	.000	0	0	.000	0	0	.000	0	0	0	0.0	2	0	0	0	0	0	0	0.0
IDAHO STATE	11/17/09		4	1	1	1.000	0	0	.000	1	2	.500	1	1	2	1.0	0	0	0	0	0	0	3	1.5
at Hawai`i	11/20/09		10	0	1	.000	0	0	.000	0	0	.000	3	1	4	2.0	2	0	0	0	0	0	0	1.0
SOUTHERN	11/24/09		6	2	3	.667	0	0	.000	0	0	.000	1	0	1	1.8	2	0	0	1	0	2	4	1.8
WEBER STATE	11/27/09		2	0	0	.000	0	0	.000	0	0	.000	0	1	1	1.6	0	0	0	0	0	0	0	1.4
at Utah State	12/02/09		2	0	0	.000	0	0	.000	0	0	.000	0	0	0	1.3	1	0	0	0	0	0	0	1.2
vs San Francisco	12/05/09		4	0	2	.000	0	0	.000	0	0	.000	0	1	1	1.3	1	0	0	0	0	0	0	1.0
ARIZONA STATE	DiNP																							
at Fresno State	12/12/09		3	0	0	.000	0	0	.000	0	0	.000	0	0	0	1.1	1	0	0	1	0	0	0	0.9
WAGNER	12/17/09		6	2	2	1.000	0	0	.000	3	4	.750	1	4	5	1.6	2	0	0	0	0	0	7	1.6
EASTERN WASHINGTON	12/19/09		8	1	1	1.000	0	0	.000	0	0	.000	1	3	4	1.8	3	0	0	1	0	0	2	1.6
Totals	, ,	0	47	6	10	.600	0	0	.000	4	6	.667	7	11	18	1.8	14	0	0	3	0	2	16	1.6

#### **CAREER HIGHS:**

FG MADE: 8 vs CSU (2009) FG ATT: 11 vs CSU (2009) FG %: .727 (8-11) vs CSU (2009) 3FG MADE: -3FG ATT: -3FG %: -FT MADE: 3 vs Wagner [2009] FT ATT: 5 vs Boise State (2008) FT %: .750 [3-4] vs Wagner [2009] REB: 7 vs Boise State (2008), vs CSU (2009) ASSISTS: 2 vs Boise State (2008) BLOCKS: 5 vs Boise State (2008) STEALS: 2 vs Boise State (2008), Southern (2009)

POINTS: 16 vs CSU (2009)

#### SEASON-HIGH POINTS (09-10):

MINUTES: 27 vs Boise State

First Half: Second Half: 7 vs. Wagner Game: 7 vs. Wagner

(5008)

ANDERSON YEAR-BY-YEAR BYI	I STATS	LSTATS	VII STATS

YEAR		GP	GS	MIN	AVG	FG	FGA	PCT	3FG	FGA	PCT	FT	FTA	PCT	OFF	DEF	TOT	AVG	PF	FO	A	AVG	TO	BLK	STL	PTS	AVG
2008-0	09	27	0	204	7.6	31	55	.564	0	0	.000	6	18	.333	18	25	43	1.6	51	1	5	0.2	6	15	6	68	2.5
Total		27	0	204	7.6	31	55	.564	0	0	.000	6	18	.333	18	25	43	1.6	51	1	5	0.2	6	15	6	68	2.5



Tyler Haws 6-5 • 200 • freshman • guard Alpine, Utah / Lone Peak HS

LAST OUTING: Scored 14 points (5-of-6), adding 7 rebounds and 3 steals against Eastern Washington

**SUMMARY:** One of the most successful high school basketball players in the state of Utah, Tyler Haws is a versatile and high-energy wing player. Known for his shooting ability, Haws is only the second player in state history to be named Mr. Basketball twice. He led Lone Peak High School to two state titles and a runnerup finish and concluded his career at Lone Peak as the all-time leading scorer with 1,772 points.

TRACK HAWS IN 2009-10: Scored 14 points (5-of-6), adding 7 rebounds and 3 steals against Eastern Washington ... shot 6-for-12 from the field to lead all scorers against Wagner with 16 points, added 5 rebounds and 1 assist ... set new career highs with 7 field goals and 11 field goal attempts, tying his career best with 17 points, adding 4 rebounds and 1 assist in 36 minutes against Fresno State ... had a career night against Arizona State, setting new personal highs in minutes (37), rebounds (11), points (17), field goals made and attempted (5-for-10), free throws made and attempted (6-for-6) in addition to 3 assists ... shot 5-of-8 to tie his career high of 12 points against San Francisco ... had totals of 8 points, 3 rebounds, and 1 steal at Utah State ... against Weber State, had 5 points, 3 rebounds, 2 steals, and 1 assist ... added 5 points, 4 rebounds and a steal in a win over Southern ... upped his scoring total for the third straight game, scoring 12 points with 1 assist and 1 steal as a starter against Hawaii ... against Idaho State hit 4-of-7 from the field for 9 points to go with 5 rebounds and career highs of 6 assists, 2 blocks and 1 steal ... in inaugural collegiate contest, took in a team-high 7 rebounds against Bradley, adding 4 points and 2 assists in 19 minutes

BEFORE BYU: LONE PEAK HIGH SCHOOL: Played for Quincy Lewis at Lone Peak High School where he was the all-time leading scorer [1,772 points] ... named Deseret News Mr. Basketball as a junior and senior, only the second in the history of the state to earn the honor in back-to-back years ... named 5A state MVP as a junior and senior by the Salt Lake Tribune and as a sophomore by the Deseret News ... led Lone Peak to state titles as a sophomore and junior and a second-place finish as a senior ... named Daily Herald All-Valley Player of the Year as a junior and senior ... named a datorade Utah Boys Basketball Player of the Year as a junior and senior ... averaged 23.4 points, 8.3 rebounds and 2.7 assists as a senior (22-3 record), 20.6 points, 4.6 rebounds and 3.1 assists as a junior (23-2 record) and 18.8 points as a sophomore (24-1 record) ... participated in the NBA Top 100 camp in Charlottesville, Va., and the Reebok All-America camp in Philadelphia in summer of 2008 ... named to Long Beach Press-Telegram Best in the West Second Team ... played in Academic All-American Classic ... played for Dave Hammer for Salt Lake Metro club team.

PERSONAL: Father Marty Haws played point guard for BYU from 1986-90 ... also recruited by Stanford, Wake Forest, Utah, Cal-Berkeley, Davidson, Harvard, Yale, and Penn.

Tyler Haws - 2009	-10 Gam	e-l	by-(	Gan	ne																			
				TC	TAL		3	3-PTS					REBO	DUNDS	3									
Opponent	Date	GS	Min	FG	FGA	Pct	3FG	FGA	Pct	FT	FTA	Pct	Off	Def	Tot	Avg	PF	FO	Α	TO	Blk	Stl	Pts	Avg
BRADLEY	11/13/09		19	0	2	.000	0	0	.000	4	6	.667	2	5	7	7.0	3	0	2	0	0	0	4	4.0
IDAHO STATE	11/17/09		24	4	7	.571	0	3	.000	1	1	1.000	0	5	5	6.0	4	0	6	0	2	1	9	6.5
at Hawai`i	11/20/09	*	25	4	9	.444	0	2	.000	4	4	1.000	0	0	0	4.0	3	0	1	1	0	1	12	8.3
SOUTHERN	11/24/09	*	23	2	7	.286	0	1	.000	1	1	1.000	1	3	4	4.0	0	0	0	0	0	1	5	7.5
WEBER STATE	11/27/09	*	23	1	5	.200	0	0	.000	3	4	.750	2	1	3	3.8	0	0	1	2	0	2	5	7.0
at Utah State	12/02/09	*	26	4	7	.571	0	1	.000	0	1	.000	2	1	3	3.7	2	0	0	1	0	1	8	7.2
vs San Francisco	12/05/09	*	26	5	8	.625	0	3	.000	2	2	1.000	0	0	0	3.1	2	0	0	1	0	0	12	7.9
ARIZONA STATE	12/08/09	*	37	5	10	.500	1	3	.333	6	6	1.000	5	6	11	4.1	1	0	3	2	0	0	17	9.0
at Fresno State	12/12/09	*	36	7	11	.636	3	5	.600	0	0	.000	1	3	4	4.1	3	0	1	3	0	0	17	9.9
WAGNER	12/17/09	*	22	6	12	.500	1	3	.333	3	3	1.000	1	4	5	4.2	2	0	1	1	0	0	16	10.5
EASTERN WASHINGTON	12/19/09	*	19	5	6	.833	2	2	1.000	2	2	1.000	3	4	7	4.5	0	0	0	2	0	3	14	10.8
Totals		9	280	43	84	.512	7	23	.304	26	30	.867	17	32	49	4.5	20	0	15	13	2	9	119	10.8

#### **CAREER HIGHS**

POINTS: 17 vs. Arizona St (2009), at Fresno St (2009) FG MADE: 7 at Fresno St (2009) FG ATT: 12 vs. Wagner (2009) FG %: .833 [5-6] vs. Eastern Washington [2009] FT MADE: 6 vs. Arizona St [2009] FT ATT: 6 vs. Bradley (2009), Arizona St [2009] FT %: 1.000 (6-6) vs. Arizona St (2009) REB: 11 vs. Arizona St (2009) ASSISTS: 6 vs. Idaho St (2009) STEALS: 3 vs. Eastern Washington [2009] BLOCKS: 2 vs. Idaho St [2009] MINUTES: 37 vs. Arizona St ເຣບບຣາ

#### SEASON-HIGH POINTS (09-10):

First Half: 12 vs. Eastern Washington Second Half: 8 at Hawaii, vs Arizona St Game: 17 vs. Arizona St, at Fresno St



JIMMER FREDETTE 6-2 • 190 • junior • guard Glens Falls. N.Y.

LAST OUTING: Scored 20 points and added 6 assists, 2 rebounds and 2 steals in just 20 minutes against Eastern Washington

**SUMMARY:** A prolific scorer, guard Jimmer Fredette is a tough, hard-nosed competitor who was ranked by ESPN.com among the nation's top 75 high school shooting guards. Known for his shooting touch, Fredette set the league scoring record at Glens Falls High School [Glens Falls, N.Y.] with 2,404 career points. He was a significant contributor as a freshman, averaging 7.0 points off the bench. In 2008-09 he became BYU's first point guard to earn first-team all-conference honors since Marty Haws in 1990. Fredette averaged 16.2 points and 4.1 assists while contributing a team-best 50 steals. He also shot 48.0 percent from the field, 38.2 percent on threes and 84.7 percent from the free throw line. Fredette was inducted into the Capital District Basketball Hall of Fame in the summer of 2009.

**TRACKING FREDETTE IN 2009-10:** Scored 20 points and added 6 assists, 2 rebounds and 2 steals in just 20 minutes against Eastern Washington ... stopped his streak of double-digit scoring games at 23 with 9 points, adding 2 steals, 2 assists and 1 rebound vs. Wagner ... at Fresno State, scored a team-high 24 points, including 18 in the second half, adding 7 assists, 3 rebounds and 2 steals ... ended his BYU-record consecutive free throw streak at 39 against the Bulldogs ... broke Michael Smith's BYU record for consecutive free throws made, hitting his 33rd in a row in the second half against. Arizona State ... made 8-for-8 for the free-throw line on the night, pushing the streak to 35 in a row ... finished with 10 points, 6 assists, 4 rebounds, 1 steal and no turnovers in 38 minutes against the Sun Devils ... posted 13 points, 6 assists, 3 rebounds and 2 steals against San Francisco ... scored 19 points, grabbed 7 rebounds and had 2 assists and 1 steal at Utah State ... shot 10-of-10 from the free throw line, scoring a team-high 23 points to go with 7 assists, 2 rebounds, 1 block and 1 steal ... had his second career double-double, scoring 12 points and a tying his career-high 10 assists, adding 4 steals and 3 rebounds with no turnovers ... scored 20-plus points for the third straight game, shooting 9-of-14 for 20 points and a team-high 8 assists

with 2 steals and 1 block ... scored a game-high 22 points vs. Idaho State while shooting 7-of-13 from the field, 2-of-3 from downtown and 6-of-7 from the line while adding 3 boards, 2 assists and 3 steals ... had team-highs of 25 points and 4 assists, adding 5 rebounds in 37 minutes against Bradley ... set a new career-high at the free throw line in makes and attempts, shooting 12-of-14, including 12 straight makes.

**BEFORE BYU:** GLEN FALLS HIGH SCHOOL: Ranked among the nation's top 75 shooting guards by ESPN.com ... Section II and GFHS all-time leading scorer, ranking sixth on New York's all-time scoring list, with 2,404 points ... named first-team all-state by the New York State Sportswriters Association and the Times Union as a junior and senior ... honored as the 2007 Player of the Year by the channel 7 and 10 News while being named a Number 1 All-Star by channel 13 ... averaged 28.8 points per game while making 81 three-pointers and shooting .920 from

and 10 News write being framed a Number 1 Alisator by channer 13 ... averaged 25.5 points per game while making 81 three-pointers and shooting 320 from the free-throw line as a senior ... season-high 46 points while scoring more than 30 points in 12 games ... led his team to a 25-2 record and the Class A State Championship game ... 2006 Times Union and Post-Star Chronicle Player of the Year ... averaged 29.3 ppg, making 76 three-pointers and shooting .830 from the free-throw line, while helping his team earn a 21-2 record as a junior ... season-high 43 points while scoring more than 30 points in 12 of 23 games ... led the Indians to the Section II Class A championship game, scoring 33 points, including nine in the final 1:36 to get his team to within one point before falling 54-51 ... averaged 30.1 ppg for a Glen Falls summer team that won the Stellar "Catch A Rising Star" Basketball Showcase in Allentown, Penn., in July, earning MVP honors ... NYSSWA fifth-team all-state as a sophomore ... also an all-state wide receiver as a junior ... named a Student-Athlete Scholar all four years.

PERSONAL: Has one brother and one sister ... enjoys computer games ... favorite actor is Denzel Washington ... sports hero is John Stockton ... attended BYU summer camps since junior high school ... also recruited by Utah, Syracuse, Wake Forest, Seton Hall, Marshall, Fordham, Siena, George Mason, West Virginia, Virginia Tech, Penn St. and N.C. State ... American studies major.

#### FREDETTE'S CAREER HONORS

2010 MWC Player of the Week 2009 CollegeHoops.net High-Major All-America Honorable Mention 2009 USBWA All-District VIII 2009 MWC First Team 2009 MWC All-Tournament 2009 MWC Player of the Week (two times)

# Jimmer Fredette – 2009-10 Game-by-Game

				IL	JIAL		3	3412					HEBU	JUNUS	o i									- 1
Opponent	Date	GS	Min	FG	FGA	Pct	3FG	FGA	Pct	FT	FTA	Pct	Off	Def	Tot	Avg	PF	FO	Α	TO	Blk	Stl	Pts	Avg
BRADLEY	11/13/09	*	37	6	14	.429	1	5	.200	12	14	.857	1	4	5	5.0	1	0	4	2	0	0	25	25.0
IDAHO STATE	11/17/09	*	30	7	13	.538	2	3	.667	6	7	.857	2	1	3	4.0	0	0	2	3	0	3	22	23.5
at Hawai`i	11/20/09	*	32	9	14	.643	0	2	.000	2	2	1.000	0	0	0	2.7	2	0	8	2	1	2	20	22.3
SOUTHERN	11/24/09	*	18	5	11	.455	2	2	1.000	0	0	.000	2	1	3	2.8	1	0	10	0	0	4	12	19.8
WEBER STATE	11/27/09	*	32	5	13	.385	3	5	.600	10	10	1.000	0	2	2	2.6	1	0	7	2	1	1	23	20.4
at Utah State	12/02/09	*	35	5	15	.333	3	6	.500	6	6	1.000	2	5	7	3.3	1	0	2	3	0	1	19	20.2
vs San Francisco	12/05/09	*	28	4	8	.500	1	2	.500	4	4	1.000	0	3	3	3.3	1	0	6	5	0	2	13	19.1
ARIZONA STATE	12/08/09	*	38	1	13	.077	0	5	.000	8	8	1.000	0	4	4	3.4	0	0	6	0	0	1	10	18.0
at Fresno State	12/12/09	*	35	8	16	.500	4	8	.500	4	5	.800	2	1	3	3.3	2	0	7	7	0	2	24	18.7
WAGNER	12/17/09	*	28	2	5	.400	0	1	.000	5	6	.833	0	1	1	3.1	0	0	2	3	0	2	9	17.7
EASTERN WASHINGTON	12/19/09	*	22	7	14	.500	1	4	.250	5	5	1.000	1	1	2	3.0	0	0	6	2	0	2	20	17.9
Totals		11	335	59	136	.434	17	43	.395	62	67	.925	10	23	33	3.0	9	0	60	29	2	20	197	17.9

#### **CAREER HIGHS:**

POINTS: 28 vs. Wyoming (2009), at SDSU (2009)
FG MADE: 11 vs. Wyoming (2009)
FG ATT: 19 at SDSU (2009)
FG%: 857 (6-7) vs. Hartford (2008), vs. Portland (2008)
3FG MADE: 4, six times, last vs. Fresno State (2009)
3FG ATT: 9 at Wake Forest (2008)
3FG%: 800 (4-5) vs. Hartford (2008), at AFA (2009)
FT MADE: 12 vs. Bradley (2009)
FT ATT: 14 vs. Bradley (2009)
FT %: 1.000 (10-10) vs. Weber State (2009)

REB: 8 at Wyoming (2009)
ASSISTS: 10 at Utah (2009), vs.
Southern (2009)
BLOCKS: 1 (eight times)
STEALS: 5 at SDSU (2009)
MINUTES: 40 vs. Air Force (2009)

#### SEASON-HIGH POINTS (09-10):

First Half: 16 vs. Eastern Washington Second Half: 18 vs. Fresno State Game: 25 vs. Bradley Percentage Minimums – 4 FG, 2 3FG, 3 FT Made

#### FREDETTE YEAR-BY-YEAR BYU STATS

YEAR	GP	GS	MIN	AVG	FG	FGA	PCT	3FG	FGA	PCT	FT	FTA	PCT	OFF	DEF	TOT	AVG	PF	FO	A	AVG	TO	BLK	STL	PTS	AVG
2007-08	35	0	647	18.5	83	204	.407	43	128	.336	35	41	.854	8	29	37	1.1	44	0	61	1.7	41	3	27	244	7.0
2008-09	33	32	1090	33.0	184	383	.480	52	136	.382	116	137	.847	18	80	98	3.0	43	0	135	4.1	85	3	50	536	16.2
Total	68	32	1737	25.5	267	587	.455	95	264	.360	151	178	.848	26	109	135	2.0	87	0	96	2.9	126	6	П	780	11.5



NOAH HARTSOCK 6-8 • 215 • sophomore • forward Bartlesville, Okla,

LAST OUTING: Against Eastern Washington, had 2 blocks, 2 points and 2 rebounds

**SUMMARY:** A highly skilled offensive player with strong post moves, Hartsock has a soft touch from midrange and a solid stroke behind the threepoint arc. He has excellent quickness and strength to complement his size. After suffering through an injury early in his freshman campaign, Hartsock stepped up his game late in the season and posted strong performances in the postseason. He finished the year averaging 2.4 points and 2.3 rebounds while shooting 58.1 percent from the field. Hartsock prepped at Bartlesville High School in Oklahoma where he averaged 27.6 points per game, third in the state, as a senior in 2005-06 and was an all-state selection.

TRACKING HARTSOCK IN 2009-10: Against Eastern Washington, had 2 blocks, 2 points and 2 rebounds ... shot 5-of-8 for 12 points, 8 rebounds, a career-high 4 assists, 3 blocks and 1 steal in 24 minutes against Wagner ... had a career-high 11 rebounds and scored 9 points in 26 minutes at Fresno State ... set a new career-high with 13 points on 6-of-9 shooting, adding 4 rebounds and 1 steal in 25 minutes against Arizona State ... made his first career start against San Francisco, recording a career high 28 minutes to post 5 rebounds, 2 steals, 2 blocks, 2 assists and 2 points ... at Utah State, had 4 points, 4 rebounds, 2 blocks and 1 assist ... played 19 minutes to score 5 points, 3 rebounds, 1 block and 1 steal against Weber State ... recorded 8 points, and 5 rebounds against Southern ... at Hawaii, tied career-highs of 7 rebounds and 26 minutes of playing time, adding 5 points, 1 block and 1 steal ... posted 6 points, 5 rebounds, 2 assists, 2 blocks and 1 steal against Idaho State ... had 4 points (2-of-2) and 2 rebounds in 15 minutes of play against Bradlev.

**BEFORE BYU:** BARTLESVILLE HIGH SCHOOL: McDonalds High School All-America nominee ... averaged 27.6 points per game as a senior at Bartlesville High School and was the third-highest scorer in the state of Oklahoma and the highest in the 6A division ... led the Bruins in rebounds with 8.0 per game while recording 100 blocks in 27 outings ... named all-state by the Tulsa World ... recipient of the KTUL-TV Elite 8 Champions Award as the best boys basketball player in his area of the state ... Oklahoma Tipoff Magazine Fab 5 pick ... scored 32 points and pulled down 10 rebounds in BHS loss to Union in the Frontier Conference title game ... went 10-for-13 from the field and 11-of-12 from the free-throw line to score 31 points while playing ill in the area consolation playoffs, leading BHS to a 50-37 win over Memorial and a berth in the state championships ... scored 36 of the Bruins 49 points in a state quarterfinal loss to eventual-champion Putnam City ... selected to play on the Large East team in the Oklahoma Coaches Association All-State game ... averaged 19.9 points and 9.9 rebounds per game as a junior, helping the Bruins finish 25-3 and advance to the state championship game ... named the Frontier Conference Player of the Year and first-team all-state ... also went to the state championships as a sophomore, his first year with the varsity team ... received several tournament MVP awards for his play with the Oklahoma Adidas Pump and Run team.

PERSONAL Parents are David and Leslie Hartsock ... served a mission for The Church of Jesus Christ of Latter-day Saints in Salt Lake City ... has four older brothers ... brother Nate played two seasons at Oklahoma Wesleyan University and brother Jeremiah played one season at the University of Missouri-Kansas City before leaving to serve a mission for The Church of Jesus Christ of Latter-day Saints ... two other older brothers both attended BYU ... sister-in-law Lindsy Hartsock was a middle blocker for the BYU womens volleyball team and was the MWC Player of the Year in 2006 ... also recruited by Utah State and Oklahoma State.

Noah Hartsock –	2009-10 G	am	e-l	by-	Ga	me																		
				TO	TAL		3	PTS					REBO	DUNDS	3									
Opponent	Date	GS N	∕lin	FG F	-GΑ	Pct	3FG I	FGA	Pct	FT	FTA	Pct	Off	Def	Tot	Avg	PF	FO	Α	TO	Blk	Stl	Pts	Avg
BRADLEY	11/13/09		15	2	2	1.000	0	0	.000	0	0	.000	2	0	2	2.0	3	0	0	0	0	0	4	4.0
IDAHO STATE	11/17/09	2	21	2	3	.667	0	0	.000	2	2	1.000	2	3	5	3.5	0	0	2	0	2	1	6	5.0
at Hawai`i	11/20/09	2	26	2	4	.500	0	0	.000	1	1	1.000	3	4	7	4.7	3	0	0	2	1	1	5	5.0
SOUTHERN	11/24/09		14	3	5	.600	0	0	.000	2	2	1.000	2	3	5	4.8	1	0	0	1	0	0	8	5.8
WEBER STATE	11/27/09		19	2	3	.667	1	1	1.000	0	0	.000	0	3	3	4.4	0	0	0	0	1	1	5	5.6
at Utah State	12/02/09	2	22	2	3	.667	0	0	.000	0	0	.000	0	4	4	4.3	2	0	1	0	2	0	4	5.3
vs San Francisco	12/05/09	* 2	28	1	2	.500	0	0	.000	0	0	.000	0	5	5	4.4	2	0	2	0	2	2	2	4.9
ARIZONA STATE	12/08/09	* 2	25	6	9	.667	0	0	.000	1	1	1.000	1	3	4	4.4	1	0	0	0	0	1	13	5.9
at Fresno State	12/12/09	* 2	26	4	5	.800	0	0	.000	1	3	.333	1	10	11	5.1	2	0	0	0	1	0	9	6.2
WAGNER	12/17/09	* 2	24	5	8	.625	0	0	.000	2	3	.667	3	5	8	5.4	4	0	4	0	3	1	12	6.8
EASTERN WASHINGTON	12/19/09	* 2	20	1	3	.333	0	0	.000	0	0	.000	0	2	2	5.1	2	0	0	1	2	0	2	6.4
Totals		5 2	40	30	47	.638	1	1	1.000	9	12	.750	14	42	56	5.1	20	0	9	4	15	7	70	6.4

#### **CAREER HIGHS:**

POINTS: 13 vs. Arizona St (2009)
FG MADE: 6 vs. Arizona St (2009)
FG ATT: 9 vs. Arizona St (2009)
FG %: .800 (4-5) vs. Wyoming
(2009), vs. Texas A&MNCAA (2009)
3FG MADE: 1 vs. Weber St (2009)
3FG ATT: 1 vs. Weber St (2009)
3FG %: FT MADE: 3 vs. WO (2009),
vs. Wyoming (2009)
FT ATT: 5 vs. Wyoming (2009)
FT %: .750 (3-4) vs. Wastern

FT %: .750 [3-4] vs. Western
Oregon (2009)
REB: 11 vs. Fresno State (2009)
ASSISTS: 4 vs. Wagner [2009]
BLOCKS: 3 vs. W0 (2009), vs.
Wagner [2009]
STEALS: 2 at SDSU (2009), vs.
San Francisco [2009]
MINUTES: 28 vs. San Francisco
[2009]

#### SEASON-HIGH POINTS (09-10):

First Half: 7 vs. Arizona State Second Half: 6 vs. Arizona State Game: 13 vs. Arizona State

HARTSOCK	YEAR	-BY-	<b>YEAR</b>	BYU S	TATS																					
YEAR	GP	GS	MIN	AVG	FG	FGA	PCT	3FG	FGA	PCT	FT	FTA	PCT	OFF	DEF	TOT	AVG	PF	FO	A	AVG	TO	BLK	STL	PTS	AVG
2008-09	27	0	304	11.3	25	43	.581	0	0	.000	16	27	.593	25	38	63	2.3	43	0	7	0.3	14	15	6	66	2.4
Total	27	0	304	11.3	25	43	.581	0	0	.000	16	27	.593	25	38	63	2.3	43	0	1	0.3	14	15	6	66	2.4

## **Player Profiles**



JONATHAN TAVERNARI 6-6 • 215 • senior • forward Sao Bernardo, Brazil

LAST OUTING: Scored 5 points and had 1 rebound against Eastern Washington

**SUMMARY:** The 2007 Mountain West Conference Freshman of the Year, Jonathan Tavernari followed a standout season in his first year with the Cougars with a record-setting sophomore campaign. He earned All-MWC Third Team honors and set the BYU single-season and sophomore MWC three-point record with 88 triples. Tavernari repeated as a third-team selection in 2009 and posted averages of 15.7 points and 7.2 rebounds per game. The 6-foot-6 forward was the lone non-professional to earn a spot on the 2008 Brazilian Senior National Team, playing in the Olympic Qualifying Tournament in Athens. He is participating with the team in the summer of 2009 and trying to help Brazil earn a spot in the 2010 World Championships in Turkey. He is a skilled perimeter player with great physical presence who has deep range and an excellent shooting touch. He led the state of Nevada in scoring as a senior at Bishop Gorman High School at 23.1 points per game.

**TRACKING TAVERNARI IN 2009-10:** Scored 5 points and had 1 rebound against Eastern Washington ... scored 14 points on 7-of-12 shooting against Wagner in addition to 4 rebounds and 1 steal ... scored 10 points with 4 rebounds, 2 steals and 1 assist at Fresno State ... had 9 points, 5 rebounds, 4 assists, 1 block and 1 steal against Arizona State ... broke the school record for most three-pointers in a career, making his 214th midway through the second half, finishing with 10 points and nabbing 2 boards against San Francisco ... had a team-high 8 rebounds, adding 4 points, 1 assist and 1 steal at Utah State ... scored 14 points, grabbed 7 rebounds, and added 2 steals and 1 assist in 32 minutes versus Weber State ... broke the school record for three-pointers attempted in a career, shooting 7 treys on the way to 14 points, 4 rebounds, 2 steals, 1 block and 1 assist ... netted 17 points on 7-of-14 shooting, adding 5 boards, 2 steals and an assist at Hawaii ... totaled 4 points, 6 rebounds, 2 assists and 1 steal against Idaho State ... had 13 points, 4

rebounds and 1 steal against Bradley

**BEFORE BYU:** BISHOP GORMAN HIGH SCHOOL: Averaged 23.1 points per game, leading the state of Nevada, and 10.2 rebounds per game as a senior at Bishop Gorman High School ... joined the team in mid-December after being forced to sit out the first five games due to eligibility concerns ... led his team to the Sunset Southwest Division (11-1 record) and Sunset Las Vegas Zone titles while advancing to the semifinals of the Nevada State Tournament with a 28-5 overall record ... McDonald's High School All-America nominee ... named second-team all-state by the Las Vegas Review-Journal and the Reno-Gazette Journal ... also named a Review-Journal third-team All-Star ... named All-Tournament at both the Maldonado Tournament and the Energy Classic ... topped the 20-point mark 16 times during the season, including five games over 30 points and a career-high 42 points against Spring Valley ... scored 32 points in the Sunset Regional championship game while hitting nine free throws in the final 1:19 to seal the victory ... coached by Grant Rice ... played at Timpview High School his junior year before transferring to Bishop Gorman ... named second-team Region 6 by the coaches and second-team All-Valley by the Deseret Morning News while at Timpview ... averaged almost 13 ppg ... earned High Honor Roll in both semesters of his senior year

**PERSONAL:** Parents are Roberto and Thelma Tavernari ... got started playing basketball with his Mom, who is a basketball coach in Brazil ... enjoys cooking, playing with his Sidekick and text messaging friends ... also recruited by Pittsburgh, Virginia Tech, Washington State, Washington, Oregon State and Mississippi State ... leisure services management major.

# TAVERNARI'S CAREER HONORS

2009 MWC Third Team 2009 Team Captain 2008 MWC Third Team 2007 MWC Freshman of the Year

# Jonathan Tavernari – 2009-10 Game-by-Game

			IUIAL		- 3	3P15					HEBU	JUNUS	j .									
Opponent	Date	GS Min	FG FGA	Pct	3FG	FGA	Pct	FT	FTA	Pct	Off	Def	Tot	Avg	PF	FO	Α	TO	Blk	Stl	Pts	Avg
BRADLEY	11/13/09	* 33	5 18	.278	3	8	.375	0	0	.000	0	4	4	4.0	3	0	0	4	0	1	13	13.0
IDAHO STATE	11/17/09	* 21	2 12	.167	0	6	.000	0	0	.000	2	4	6	5.0	2	0	2	0	0	1	4	8.5
at Hawai`i	11/20/09	* 29	7 14	.500	3	7	.429	0	0	.000	0	5	5	5.0	2	0	1	0	0	2	17	11.3
SOUTHERN	11/24/09	* 15	6 12	.500	2	7	.286	0	0	.000	2	2	4	4.8	0	0	1	0	1	2	14	12.0
WEBER STATE	11/27/09	* 32	5 10	.500	1	2	.500	3	4	.750	0	7	7	5.2	4	0	1	1	0	2	14	12.4
at Utah State	12/02/09	* 26	1 11	.091	1	5	.200	1	2	.500	1	7	8	5.7	0	0	1	1	0	1	4	11.0
vs San Francisco	12/05/09	25	4 9	.444	2	5	.400	0	0	.000	0	2	2	5.1	2	0	0	0	0	0	10	10.9
ARIZONA STATE	12/08/09	25	2 8	.250	1	3	.333	4	4	1.000	0	5	5	5.1	2	0	4	1	1	1	9	10.6
at Fresno State	12/12/09	23	4 11	.364	2	6	.333	0	0	.000	0	4	4	5.0	3	0	1	3	0	2	10	10.6
WAGNER	12/17/09	19	7 12	.583	0	2	.000	0	0	.000	0	4	4	4.9	1	0	0	0	0	1	14	10.9
EASTERN WASHINGTON	12/19/09	5	2 5	.400	1	2	.500	0	0	.000	1	0	1	4.5	1	0	0	0	0	0	5	10.4
Totals		6 253	45 122	.369	16	53	.302	8	10	.800	6	44	50	4.5	20	0	11	10	2	13	114	10.4

#### **CAREER HIGHS:** POINTS: 29 vs. Louisville (2008)

FG MADE: 10 vs. Louisville (2008), vs. North Florida (2008), at ISU (2008), vs. ASU (2008) FG ATT: 22 vs. Louisville (2008), vs. UNLV (2009) FG%: .875 (7-8) vs. WOU (2007) 3FG MADE: 6 vs. UNC (2008), TCU (2007) 3FG ATT: 16 vs. UNC (2008) 3FG%: 1.000 (5-5) vs. CSU (2009) FT MADE: 7 vs. Utah State (2008) FT ATT: 8 vs. Utah State (2008), vs. Bradley (2009) FT %: 1.000 (6-6) at Wyoming (2007), vs. Portland (2008) REB: 13 vs. UNLV (2009) ASSISTS: 6 at Weber State (2008) STEALS: 5 vs. Wyoming (2008), vs. UNLV (2009) BLOCKS: 3 vs. Wyoming-MWC (2007) MINUTES: 39 at ISU (2008), vs.

#### SEASON-HIGH POINTS (09-10):

USU (2008), at Utah (2009)

First Half: 11 vs. Southern Second Half: 10 at Hawaii Game: 17 at Hawaii Percentage Minimums -

4 FG, 2 3FG, 3 FT Made

YEAK	G۲	GS.	MIN	AVG	Hi	FGA	PUI	3Hi	FGA	PUI	H	FIA	PUI	Utt	Utt	IUI	AVG	Pt	tU	A	AVG	IU	RFK	SIL	ris	AVG
2006-07	28	0	343	12.3	68	143	.476	29	78	.372	16	23	.696	24	56	80	2.9	33	1	17	0.6	17	8	18	181	6.5
2007-08	35	29	966	27.6	166	420	.395	88	234	.376	39	45	.867	34	150	184	5.3	70	1	53	8.0	59	16	48	459	13.1
2008-09	33	33	1042	31.6	195	451	.432	85	223	.381	42	55	.764	34	205	239	7.2	77	1	58	1.8	44	11	49	517	15.7
Total	96	62	2351	24.0	429	1014	.423	202	535	.378	97	123	.789	92	411	503	5.1	180	3	128	1.3	120	35	115	1157	11.8



CHRIS MILES 6-11 • 235 • senior • forward/center Provo. Utah

LAST OUTING: Had 6 points, 3 rebounds, 2 blocks and 2 steals against Eastern Washington

SUMMARY: A two-time 4A State MVP out of Timpview High School in Provo, Miles returned from a mission for The Church of Jesus Christ of Latterday Saints and averaged 8.6 minutes per game in 34 contests in 2007-08. As a junior in 2008-09 he started all 33 games and averaged 7.1 points and 4.0 rebounds per game while shooting 57.0 percent from the field. He averaged 2.7 points and 2.3 rebounds in 13.6 minutes per game as a freshman for BYU in 2004-05, using his quickness and versatility to make an impact in his first season with the Cougars. An excellent shot-blocker and defender who runs the floor well, he was ranked as high as the No. 2 post player in the West out of high school.

TRACKING MILES IN 2009-10: Had 6 points, 3 rebounds, 2 blocks and 2 steals against Eastern Washington ... against Wagner, scored 6 points to go with 2 rebounds and 1 blocked shot ... tied his career high with 8 rebounds and added season-highs of 28 minutes and 3 assists to go with 2 blocks and 2 steals at Fresno State ... had 6 points, 2 rebounds and 1 steal in 12 minutes versus Arizona State ... scored 5 points, adding 3 rebounds and a block against San Francisco ... scored 11 points, had 5 rebounds, 1 block and 1 assist ... against Weber State, scored 5 points and had 3 rebounds ... shot 6-of-8 for 14 points against Southern, adding 5 rebounds and 1 assist ... played 3 minutes, recording 1 rebound at Hawaii ... had 4 points, 4 rebounds and 1 block vs. Idaho State ... started at center, scoring 2 points and picking up 3 rebounds and 2 assists in 17 minutes against Bradley.

**BEFORE BYU:** (Timpview HS): Two-time 4A State MVP ... averaged 14.9 points, 8.0 rebounds and 4.5 blocks for the Thunderbirds as a senior ... also two-time Deseret News 4A MVP ... finished his career at Timpview with nearly 300 blocks, second all-time in the Utah High School record book to former BYU and NBA center Shawn Bradley ... led Timpview to the Region 6 title – the toughest league in 4A – in 2004 ... Region 6 MVP came up big in the final two games to clinch the league title, scoring 27 points against cross-town rival Provo and tossing in 24 in the region-clinching win at Payson ... as a junior, the local standout averaged 11 points, eight rebounds and five blocks for a balanced Thunderbird team that won the state title ... named the 4A State Tournament MVP.

**PERSONAL:** Parents are Don Miles and Julie Babb ... one of six children ... wife's name is Ashley ... they have a daughter named Taimi ... invited to the NBA Players Camp during the summer of 2003, where he was rated No. 47 among the nation's top high school players ... ranked as high as the No. 2 post player in the West ... also recruited by Gonzaga, Utah State, Utah, Kansas, Oregon State, Connecticut, UCLA, Vanderbilt, Wyoming and Texas Tech.

Chris Miles – 20	)09-10 Gam	1e-	-by-	Gai	ne																			
			_		TAL		3	-PTS					REBO	DUNDS	3									
Opponent	Date	GS	Min	FG	FGA	Pct	3FG	FGA	Pct	FT	FTA	Pct	Off	Def	Tot	Avg	PF	FO	Α	TO	Blk	Stl	Pts	Avg
BRADLEY	11/13/09	*	17	1	2	.500	0	0	.000	0	0	.000	1	2	3	3.0	1	0	2	0	0	0	2	2.0
IDAHO STATE	11/17/09	*	15	1	4	.250	0	0	.000	2	2	1.000	2	2	4	3.5	1	0	0	0	1	0	4	3.0
Hawai'i 11/20/09 * 3 0 0 .000 0 0 .000 0 0 .000 0 1 1 2.7 2 0 0 0 0 0 2.0  DUTHERN 11/24/09 * 17 6 8 .750 0 0 .000 2 2 1.000 2 3 5 3.3 0 0 1 1 0 0 14 5.0																								
UTHERN 11/24/09 * 17 6 8 .750 0 0 .000 2 2 1.000 2 3 5 3.3 0 0 1 1 0 0 14 5.0																								
DUTHERN 11½24/09 * 17 6 8 .750 0 0 .000 2 2 1.000 2 3 5 3.3 0 0 1 1 0 0 14 5.0 REBER STATE 11½7/09 * 14 2 3 .667 0 0 .000 1 2 .500 1 2 3 3.2 2 0 0 1 0 0 5 5.0																								
at Utah State	12/02/09	*	22	5	9	.556	0	0	.000	1	1	1.000	1	4	5	3.5	4	0	1	0	1	0	11	6.0
vs San Francisco	12/05/09	*	15	2	4	.500	0	0	.000	1	1	1.000	1	2	3	3.4	4	0	0	0	1	0	5	5.9
ARIZONA STATE	12/08/09	*	12	2	2	1.000	0	0	.000	2	3	.667	1	1	2	3.3	4	0	0	1	0	1	6	5.9
at Fresno State	12/12/09	*	28	0	2	.000	0	0	.000	0	0	.000	3	5	8	3.8	2	0	3	1	2	2	0	5.2
WAGNER	12/17/09	*	13	3	6	.500	0	0	.000	0	2	.000	0	2	2	3.6	0	0	0	0	1	0	6	5.3
EASTERN WASHINGTON	12/19/09	*	16	3	3	1.000	0	0	.000	0	0	.000	0	3	3	3.5	3	0	0	1	2	2	6	5.4
Totals	, ,	11	172	25	43	.581	0	0	.000	9	13	.692	12	27	39	3.5	23	0	7	5	8	5	59	5.4

#### **CAREER HIGHS**

POINTS: 24 vs. Cal Poly (2008)
FG MADE: 12 vs. Cal Poly (2008)
FG ATT: 17 vs. Cal Poly (2008)
FG %: .857 (6-7) vs. Portland
(2008)
FT MADE: 4 vs. Santa Clara
(2005), at Pepperdine (2008)
FT ATT: 11 vs. LBSU (2008)
FT %: 1,000 (4-41) vs. Jackson St.

FT %: 1.000 (4-4) vs. Jackson St. (2008), vs. Santa Clara (2005), at AFA (2009)
REB: 8 vs. Utah (2009), at

Wyoming (2009), Fresno State (2009)
ASSISTS: 4 at Wake Forest

(2008), vs. Portland (2008) STEALS: 3 at Utah (2009) BLOCKS: 4 vs. Colorado State (2005) MINUTES: 37 at Utah (2009)

#### SEASON-HIGH POINTS (09-10):

First Half: 9 vs. Southern Second Half: 7 at Utah State Game: 14 vs. Southern

<b>MILES YEAR</b>	R-BY-	YEAR	BYU S	STATS																						
YEAR	GP	GS	MIN	AVG	FG	FGA	PCT	3FG	FGA	PCT	FT	FTA	PCT	OFF	DEF	TOT	AVG	PF	FO	A	AVG	TO	BLK	STL	PTS	AVG
2004-05	28	6	382	13.6	29	81	.358	0	0	.000	17	24	.708	28	36	64	2.3	54	0	19	0.7	20	30	5	75	2.7
2007-08	34	0	291	8.6	31	72	.431	0	0	.000	22	51	.431	20	32	52	1.5	58	1	20	0.6	24	13	9	84	2.5
2008-09	33	33	725	22.0	94	165	.570	0	0	.000	47	91	.516	50	82	132	4.0	90	2	42	1.3	46	26	23	235	7.1
Total	95	39	1398	14.7	154	318	.484	0	0	.000	86	166	.518	98	150	248	2.6	202	3	81	0.9	90	69	37	394	4.1

**5 PLAYERS SCORED IN DOUBLE FIGURES** 

11/24/09 vs. Southern, 107-51 W, Emery-16, Miles-14, Tavernari-14, Fredette-12, Abouo-11

6 PLAYERS SCORED IN DOUBLE FIGURES 12/22/06 vs. W. Oregon, 102-40 W, Tavernari-17, Cummard-14, Balderson-13, Young-10, Burgess-10, Ivanovic-10

NO PLAYERS SCORED IN DOUBLE FIGURES

2/21/05 at Air Force, 39-70 L

ONE PLAYER RECORD A DOUBLE-DOUBLE

12/8/09 vs. Arizona State Tyler Haws, 17 points, 11 rebounds

TWO PLAYERS RECORD A DOUBLE-DOUBLE

at Wyoming Trent Plaisted, 17 points, 10 rebounds Jonathan Tavernari, 10 points, 10 rebounds

TWO DOUBLE-DIGIT REBOUNDERS

at Wyoming Trent Plaisted-10. Jonathan Tavernari-10

SIX PLAYERS HAD 5 OR MORE REBOUNDS

vs. San Diego State, Jensen-7, Hall-6, Rose-6 Meads-6, Ainge-6, Miles-5

FIVE PLAYERS HAD 6 OR MORE REBOUNDS

12/12/07 vs. Lamar, Cummard-10, Ivanovic-9, Tavernari-8 Plaisted-7, Collinsworth-6

FOUR PLAYERS HAD 9 OR MORE REBOUNDS

12/30/06 vs. Seton Hall, Cummard-12, Plaisted-9 Young-9, Ainge-9

TWO PLAYERS FOULED OUT

1/27/09 at Utah Lee Cummard, Jackson Emery

THREE OR MORE PLAYERS FOULED OUT

vs. Wake Forest Chris Miles, Gavin MacGregor, Charles Abouo

A BYLL PLAYER RECEIVED A TECHNICAL FOLL

AN OPPONENT PLAYER RECEIVED A TECHNICAL FOUL

A BYU COACH RECEIVED A TECHNICAL FOUL

AN OPPONENT COACH RECEIVED A TECHNICAL FOUL

3/4/09 at Wyoming - Heath Schroyer

A PLAYER EJECTED FROM THE GAME

1/23/02 vs. Kansas State Travis Hansen (2 technical fouls)

A COACH EJECTED FROM THE GAME

11/30/05 vs. Lamar (at Delta Center) Lamar coach Billy Tubbs (2 tech. fouls)

AT LEAST TWO PLAYERS SCORED 20+ POINTS

/27/09 at Utah Lee Cummard-23, Jimmer Fredette-21

THREE PLAYERS SCORED 20+ POINTS

1/16/03 vs. UNLV, Rafael Araujo-22, Mark Bigelow-21, Travis Hansen-20

FOUR PLAYERS SCORED 20+ POINTS
1/13/79 vs. UNM, D. Ainge-27, Scott Runia-25, Devin Durrant-20, Alan Taylor-20

TWO PLAYERS SCORED 25+ POINTS

1/12/08 Colorado State Trent Plaisted-25, Jonathan Tavernari-25

A PLAYER SCORED 30+ POINTS /3/08 at Weber State. Lee Cummard 30 points

A PLAYER ATTEMPTED 20 OR MORE FIELD GOALS

1/3/09 20, Lee Cummard vs. No. 6 Wake Forest

A PLAYER WITH 5 OR MORE STEALS

A PLAYER HAD DOUBLE-DIGIT ASSISTS

11/24/09 vs. Southern, Jimmer Fredette (10)

A PLAYER MADE DOUBLE-DIGIT FREE THROWS

1/27/09 vs. Weber State, Jimmer Fredette (10-10)

A PLAYER 100% AT FT LINE (MIN. 8 ATTS)

A PLAYER 100% FROM FLOOR (MIN. 5 ATTS)

/17/09 at New Mexico, Gavin MacGregor (5-5)

A PLAYER 100% ON TREYS (MIN. 3 ATTS)

2/11/09 vs. Colorado State - Jonathan Tavernari (5-5)

DID NOT MAKE A TREY

1/22/96 vs. CS Fullerton (0-9)

LAST TIME OPPONENT DID NOT MAKE A TREY

BYU HAD SIX OR FEWER TURNOVERS

12/8/09 vs. Arizona State, 6

BYU COMMITTED 25-PLUS TURNOVERS 12/15/07 vs. Pepperdine, 86-67 W (29)

BYU COMMITTED 11 OR LESS TEAM FOULS IN A GAME

**BYU SCORED 90 POINTS** 

12/19/09 vs. Eastern Washington 91-34 W

**BYU SCORED 100 POINTS** 

24/09 vs. Southern 107-51 W

BYU SCORED 110 POINTS

11/05 vs. MSU-Billings 110-70 W

BYU SCORED LESS THAN 50 POINTS IN A GAME 1/15/08 at UNLV 41-70 L

HELD OPPONENT TO LESS THAN 50 POINTS IN A GAME

RVII SCORED LESS THAN 40 POINTS IN A GAME 2/21/05 at Air Force 39-70

HELD OPPONENT TO LESS THAN 40 POINTS IN A GAME

19/09 vs. Eastern Washington 91-34 W

12/19/09 vs. Eastern Washington, (.642), 34-53

**OPPONENT SHOT 60% FG** 12/22/05 at Utah State, (.600), 36-60

**SHOT 70% FG IN A HALF** 2/11/09 vs. Colorado State, (.724), 21-29

DID NOT MISS A 2-POINT ATTEMPT IN A HALF 2/23/04 vs. Air Force, 13-13 inside the arc, (14-17, .824

SHOT LESS THAN 30% FG 2/21/05 at Air Force, (.280), 14-50

**SHOT 100% FT** 12/5/09 vs. San Francisco (12-12)

SHOT 90% FT (at least 10 attempts)

vs. San Francisco, [1.000], 12-12

**SHOT LESS THAN 50% FT** 11/20/08 vs. North Florida, (.400), 4-10

**SHOT 60% THREE-POINTERS** 

11/09 vs. Colorado State, (.625), 10-16

**SHOT 70% THREE-POINTERS** 

1/26/08 vs. New Mexico, (.813), 13-16

OPPONENT SCORED LESS THAN 20 POINTS IN FIRST HALF 12/19/09 vs. Eastern Washington, 14 (BYU led 55-14)

OPPONENT SCORED LESS THAN 20 POINTS IN SECOND HALF

2/5/09 vs. San Francisco, 19 (24-19, BYU won 69-43)

BYU SCORED LESS THAN 20 POINTS IN THE FIRST HALF 2/21/05 at Air Force, 13 (BYU trailed 13-37)

BYIL SCORED LESS THAN 20 POINTS IN THE SECOND HALF

OPPONENT SCORED 50 OR MORE POINTS IN A HALF 2/21/09 at UNLV, 52 (second half)

BYU SCORED 50 OR MORE POINTS IN FIRST HALF

12/19/09 vs. Eastern Washington, 55

BYU SCORED 50 OR MORE POINTS IN SECOND HALF

BYU SCORED 60 OR MORE POINTS IN FIRST HALF

BYU SCORED 60 OR MORE POINTS IN SECOND HALF

WON BY 50 OR MORE POINTS (largest margin ever)

12/22/06 vs. W. Oregon (62) 102-40

WON BY 50 OR MORE POINTS (VS. DIV. I OPPONENT)

**WON BY 40 OR MORE POINTS** 

19/09 vs. Eastern Washington (57) 91-34

WON BY 30 OR MORE POINTS 12/19/09 vs. Eastern Washington (57) 91-34

WON BY 25 OR MORE POINTS 19/09 vs. Eastern Washington (57) 91-34

**LOST BY 35-plus POINTS** /04 vs. North Carolina (36) 86-50

**LOST BY 30-plus POINTS** 2/21/05 at Air Force (31) 39-70 LOST BY 25-plus POINTS

1/15/08 at UNLV (29) 70-41

PLAYED OVERTIME GAME 1/27/09 at Utah, 88-94 L

WON IN SINGLE OVERTIME

/26/08 at New Mexico, 70-69

LOST IN OVERTIME

1/27/09 at Utah, 88-94

PLAYED A DOUBLE OT GAME

3/5/88 vs. UTEP 80-83 L 20T

PLAYED A TRIPLE OT GAME

2/28/98 at UTEP 76-75 W 30T

**WON 15 STRAIGHT GAMES** 

**WON 10 STRAIGHT GAMES** 

WAN A STRAIGHT CAMES

LBSU, at Pepperdine, North Florida, Rice, Cal Poly, at Idaho State, at WSU, vs. USU, vs. Boise State

**WON 8 STRAIGHT GAMES** 

LBSU, at Pepperdine, North Florida, Rice, Cal Poly, at Idaho State, at Weber State, vs. Utah State

**LOST 3 STRAIGHT GAMES** 2004-05 (three times)
last time - @ New Mexico, @ Air Force, @ Utah

**LOST 4 STRAIGHT GAMES** 

2004-05 @ New Mexico, @ Air Force, @ Utah, UNLV

2004-05 @ UNM, @ AFA, @ Utah, UNLV, vs. UNM (at MWC)

**LOST 9 STRAIGHT** 

**LOST 10 STRAIGHT GAMES** 

1996-97 (21) - school record

PLAYED AN NCAA TOURNAMENT GAME

**WON AN NCAA TOURNAMENT GAME** 

3/18/93 vs. SMU 80-71 W Then lost to Kansas 76-90 in second round

**WON TWO NCAA TOURNAMENT GAMES** 

1980-81 Princeton 60-51, UCLA 78-55, Notre Dame 51-50 Then lost to Virginia 60-74 L

**WON THREE NCAA TOURNAMENT GAMES** 1980-81 Princeton 60-51, UCLA 78-55, Notre Dame 51-50 Then lost to Virginia 60-74 L

**WON FOUR NCAA TOURNAMENT GAMES** 

PLAYED IN THE NIT 3/15/06 at Houston 67-77 L

**WON AN NIT GAME** 3/14/02 vs. UC Irvine 78-55 W

WON TWO NIT GAMES
1999-00 Bowling Green 81-54, So. Illinois 82-57
Then lost to Notre Dame in quarterfinals

**WON THREE NIT GAMES** 1965-66 NIT CHAMPIONS 1950-51 NIT CHAMPIONS

**WON CONFERENCE TOURNEY** 

WON CONFERENCE REGULAR SEASON

**WON CONFERENCE REGULAR SEASON OUTRIGHT** 

**DEFEATED A RANKED TEAM** 

11/23/07 vs. Louisville (6/6), 78-76

DEFEATED A RANKED TEAM AT HOME vs. UNLV (NR/25), 90-63

DEFEATED A RANKED TEAM ON THE ROAD at Air Force (20/25), 62-58

WAS RANKED IN THE TOP-25 AP POLL

WAS RANKED IN THE TOP-25 COACHES POLL

FINISHED SEASON RANKED IN THE AP TOP-25 POLL

# BYU vs. Bradley - Game #1 11/13/09 7:30 p.m. at Marriott Center, Provo, Utah VISITORS: Bradley Braves 0-1, 0-0 MVC 1.00 MVC tot/g 3pt rebounds | reb ## Player 02 Dunson, Dodie 24 Warren, Andrew 54 Singh, Sam 01 McCain, Eddren 05 Maniscalco, Sam 21 Egolf, Will Egolf, Will Roberts, Chris Simms-Edwards, D. Knezevic, Milo Thompson, Anthony TEAM 18 50 6 17 18 27 10 22 32 22 60 12 15 3 5 200 TOTAL F6% 1st Half: 622 27.3% 2nd Half: 12-28 42.9% Game: 36.0% DEADBALL 3-Pt. F6% 1st Half: 38 37.5% 2nd Half: 39 33.3% Game: 35.3% REBOUNDS F Throw% 1st Half: 10-12 83.3% 2nd Half: 8-15 53.3% Game: 66.7% TEBOUNDS

HON	/IE TEAM: BYU COUGA	RS	1-0	; MV	VC O	0												
			tot	-fg	3-pt				reb	ound	ds							
##	Player		fg	fga	fg	fga	ft	fta	of	de	tot	pf	tp	а	to	blk	S	min
04	EMERY, Jackson	f	1	4	1	3	2	2	0	6	6	4	5	2	1	0	1	22
24	TAVERNARI, Jonatha	nf	5	18	3	8	0	0	0	4	4	3	13	0	4	0	1	33
54	MILES, Chris	С	1	2	0	0	0	0	1	2	3	1	2	2	0	0	0	17
01	ABOUO, Charles	g	2	7	0	1	0	0	3	2	5	2	4	0	2	1	2	18
32	FREDETTE, Jimmer	g	6	14	1	5	12	14	1	4	5	1	25	4	2	0	0	37
00	DAVIES, Brandon		1	1	0	0	1	4	3	0	3	4	3	0	2	1	0	10
02	MORGAN, JR., Lamor	nt	0	0	0	0	0	0	0	0	0	0	0	0	0	0	0	3
10	LOYD, JR., Michael		4	4	2	2	0	1	0	4	4	1	10	0	0	0	1	22
12	MAGNUSSON, Logan		0	1	0	0	0	0	1	1	2	0	0	1	0	0	0	2
15	ANDERSON, James		0	0	0	0	0	0	0	0	0	2	0	0	0	0	0	2
23	HAWS, Tyler		0	2	0	0	4	6	2	5	7	3	4	2	0	0	0	19
34	HARTSOCK, Noah		2	2	0	0	0	0	2	0	2	3	4	0	0	1	0	15
	TEAM								1	2	3							
Tota	als		22	55	7	19	19	27	14	30	44	24	70	11	11	3	5	200

 
 TOTAL F6%
 1st Half: 1232 37.5%
 2nd Half: 1023 43.5%
 Geme: 40.0%
 DEADBALL

 3Pt F6%
 1st Half: 514 35.7%
 2nd Half: 25 40.0%
 Game: 38.8%
 REBOUNDS

 F Throw%
 1st Half: 35 60.0%
 2nd Half: 16-22 72.7%
 Geme: 70.4%
 REBOUNDS
 REBOUNDS

Officials: Tom O'Neill, David Hall, Kelly Self Technical fouls: BRADLEY BRAVES-None. BYU COUGARS-None. Attendance: 16276

Score by Periods BRADLEY BRAVES 2nd 35 1st 25 BYU COUGARS 32 38 70

Points in the paint-BRADM 18.BY 16. Points off turnovers-BRADM 12.BY 19. 2nd chance points-BRADM 11.BY 15. Fast break points-BRADM 2.BY 0. Bench points-BRADM 2.BY 21. Soore teef: time. Lead changed 1 time. Last FGBRDM 74.BY 21. Soore teef: time. Lead changed 1 time. Last FGBRDM 74.BY 14.BY 14.BY 15. Soore 1.BY 19.30 Largest lead-BRADM by 2 1st-19.30, BY by 13 2nd-05.09.

#### RVII vs. Idaho State - Game #2

11/17/09 7:30 p.m. at N	Лar	riott	Cent					+2									
VISITORS: Idaho State 0-3,	U-L																
## Player		tot- fa	fg fga	3-pt	fga		fta		oun	ds tot	pf		а	to	blk		min
21 MONROE. Demetrius	f	3	11 11	n	nga N	1	1	6	5	11	1	tp 7	1	3	DIK.	1	30
33 BUSMA, Deividas	c.	3	7	n	n	5	6	n	n	n	3	11	'n	1	n	'n	25
01 MORGAN, Amerrow	q	3	13	1	3	6	7	ō	3	3	1	13	2	4	ō	2	37
02 GILCHREST, Broderick	kg	0	6	0	1	3	4	1	4	5	2	3	3	3	0	2	33
20 CARSON, Donnie	g		8	1	1	0	0	2	2	4	1	7	1	0	1	0	24
D4 LITTLE, Rolando		4	5	0	0	1	4	0	2	2	3	9	0	0	0	0	16
05 LACEY, Mike			0	0	0	0	0		0	0	5	0	0	2	0	1	6
12 BALDWIN, Sherrod		0	0	0	0	0	0	0	1	1	1	0	0	2	0	1	9 12
23 KILPATRICK, Austin 25 TATUM, Chron		n	2	0	4 0	0	0	0	1	1	3	0	0	0	0	n	12
TEAM		U	~	U	U	U	U	3	٥	5	٥	U	U	U	U	U	0
Totals		17	56	3	9	16	22			33	18	53	8	16	1	7	200
TOTAL FG% 1st Half:	8-3	0 26	6.7%		2nd	l Hal	f: 9-2	26 3	4.69	6	Gar	me: 3	10.4	96	DE	ADB	ALL
3-Pt. FG% 1st Half:							f: 0-5					me: 3				BOU	NDS
F Throw % 1st Half:	5-5	100	0%		2nd	l Hal	f. 11	-17	64.7	7%	Gar	me: 7	2.7	96	1		
HOME TEAM: BYU COUGA	RS																
## Player		tot-		3-pt			A		oun	ds tot					hlk		
## Player 01 ABOUO, Charles	f	fg 3	fga 4	rg O	fga N	ft 2	fta 2	2	ae 4	6	pf 1	tp 8	a 1	to 1	1	s 1	min 10
24 TAVERNARI, Jonathar				n	6	Ö	Ö	2	4	6	ż	4	ż	ò	'n	1	21
54 MILES, Chris	c		4	Ö	Ö	2	2	2	ż	4	1	4	ō	ō	1	ò	15
D4 EMERY, Jackson	g	6	9	5	8	2	2	3	4	7	4	19	3	2	0	3	26
32 FREDETTE, Jimmer	g		13		3	6	7	2	1	3	0	22		3	0	3	30
DO DAVIES, Brandon			1	0	0	2	2	1	3	4	2	2	1	0	1	0	14
D2 MORGAN, JR., Lamon	it	1	2	0	0	0	0	0	0	0	0	2	0	0	0	0	10
10 LOYD, JR., Michael		2	6	1	4 0	1	2	0	2	2	0	6	2	3	0	0	17 6
12 MAGNUSSON, Logan 13 ZYLSTRA, Brock			0	0	0	Ω	0		n	O.	1	0	0	Ω	Ω	0	2
15 ANDERSON, James		1	1	n	n	1	2	1	1	2	'n	3		n	n	n	4
23 HAWS, Tyler		4	7	n	3	i	1	'n	5	5	4	9	6	n	2	1	24
34 HARTSOCK, Noah		ż	3	Ö	Ö	ż	ż	2	3	5	ó	6	2	ō	2	1	21
TEAM																	
Totals		30	64	8	24	19	22	15	32	47	15	87	19	9	7	10	200
TOTAL FG% 1st Half:							f. 17					ne: 4					ALL
3-Pt. FG% 1st Half:							f. 5-1					me: 3				BUU	NDS
F Throw % 1st Half:	14-	108	53.3°	70	200	Hal	f. 5-7	//1	.4%		Gar	ne: E	ש.4	70	1		
Officials: Rueben Ramos, N Technical fouls: Idaho State Attendance: 8637							ne.										

Points in the paint-ISU 16,BY 36. Points off turnovers-ISU 4,BY 25. 2nd chance points-ISU 12,BY 19. Fast break points-ISU 0,BY 10.
Bench points-ISU 12,BY 30. Score tied-1 time. Lead changed-6 times. Last FG-ISU 2nd-04:13, BY 2nd-00:16. Largest lead-ISU by 3 1st-16:37, BY by 35 2nd-00:16.

1st 2nd Tota 24 29 53 43 44 87

Score by Periods

BYU COUGARS

#### BYU at Hawaii – Game #3 11/20/09 7:05 p.m. at Stan Sheriff Center - Honolulu, HI

VISITURS: Brigham Young 3-0						
	tot-fg	3-pt		rebounds		
## Player	fg fga	fg fga	ft fta	of de tot	pf tp a	to blk s min
04 EMERY, Jackson *	4 7	1 4	2 4	2 4 6	2 11 2	2 1 3 27
23 HAWS, Tyler *	4 9	0 2	4 4	0 0 0	3 12 1	1 0 1 25
24 TAVERNÁRI, Jonathan *	7 14	3 7	0 0	0 5 5	2 17 1	0 0 2 29
32 FREDETTE, Jimmer *	9 14	0 2	2 2	0 0 0	2 20 8	2 1 2 32
54 MILES, Chris *	0 0	0 0	0 0	0 1 1	2 0 0	0 0 0 3
00 DAVIES, Brandon	3 3	0 0	0 0	0 1 1	1 6 1	1 0 0 10
01 ABOUO, Charles	1 3	0 0	0 0	1 0 1	2 2 0	1 0 1 14
02 MORGAN, JR., Lamont	1	2 0	0 0	0 1 0	1 0 2	2 1 0 17
10 LOYD, JR., Michael	2 3	2 2	0 0	0 0 0	0 6 0	0 0 0 14
12 MAGNUSSON, Logan	0 0	0 0	0 0	0 0 0	0 0 0	0 0 0 2
13 ZYLSTRA, Brock	1 1	0 0	0 0	0 0 0	0 2 0	0 0 0 1
15 ANDERSON, James	0 1	0 0	0 0	3 1 4	2 0 0	0 0 0 10
34 HARTSOCK, Noah	2 4	0 0	1 1	3 4 7	3 5 0	2 1 1 26
TEAM				1 1		
Totals	34 61	6 17	9 11	11 16 27	19 83 15	10 3 11 200
TOTAL FG% 1et Half 1:	R.33 5/I	5% 2nd	Holf 16	98 57 1%	Game: 55.79	6 DEADRAII

3-Pt. FG% F Throw %	1st Half: 4- 1st Half: 1-	11 36.49	6	2nd 2nd	Half	33.	3%	-		ne: 3 ne: 8		-		OUI	NDS	
HOME TEAM: Hav	vai`i 2-2															
## Player		tot-fg fg fga	3-pt fg				oun de		pf	tp	а	to	blk	s	min	

##	Player		fg	fga	fg	fga	ft	fta	of	de	tot	pf	tp	а	to	blk	S	min	
01	Balocka, Petras	*	5	8	Ō	Ō	2	2	4	6	10	3	12	4	2	0	0	26	
02	Thompson, Hiram	*	3	6	2	3	7	7	1	5	6	1	15	5	6	0	0	34	
05	Williams, Dwain	*	0	5	0	3	0	0	1	2	3	2	0	1	1	0	0	26	
21	Campbell, Paul	*	1	7	0	0	3	5	4	0	4	1	5	0	0	1	1	20	
23	Flemings, Roderick	*	5	12	0	0	2	4	1	0	1	4	12	1	5	1	0	34	
12	Enos, Rykin		0	1	0	1	0	0	0	0	0	0	0	0	0	0	1	1	
15	Albrechtson, Beau		0	0	0	0	0	0	0	0	0	0	0	0	0	0	0	1	
20	Lay, Jeremy		1	4	1	3	5	7	1	2	3	3	8	1	1	0	1	23	
22	Lutu, Leroy		0	1	0	0	0	0	0	0	0	0	0	1	0	0	0	3	
24	Mayen, Adhar		5	7	1	2	0	0	0	3	3	3	11	2	2	0	1	23	
25	Xiang, Ji		1	2	0	0	0	2	2	0	2	0	2	0	0	0	0	1	
32			0	0	0	0	0	0	0	0	0	0	0	0	2	0	0	8	
	TEAM								5		5				1				
	Totals		21	53	4	12	19	27	19	18	37	17	65	15	20	2	4	200	

 TOTAL FG%
 1st Half: 12-24 50.0%
 2nd Half: 929 31.0%
 Game: 39.6%
 DEADBALL 34Pt. FG%

 3-Pt. FG%
 1st Half: 26 33.3%
 2nd Half: 26 33.3%
 Game: 33.0%
 REBOUNDS

 F Throw %
 1st Half: 59 55.6%
 2nd Half: 1418 77.8%
 Game: 70.4%
 4

Officials: David Hall, Larry Spaulding, Chris Rastatter Technical fouls: Brigham Young-None. Hawai i-None. Attendance: 5891

1st 2nd Tota 41 42 83 31 34 65

Points in the paint-BY 40,UH 28. Points off turnovers-BY 32,UH 8. Fronts in the panities 4 QUPF 25. Prints on turnoverset 3 ACUFF 6.
2nd chance points BY 13,UH 10. Fast break prints BY 2,UH 0.
Bench points BY 23,UH 21. Score tied 2 times. Lead changed 3 times.
Last; FGBY 2ndOd 24, UH 2ndOd 23.
Largest lead BY by 22 2ndO5:32, UH by 2 1st-19:47.

#### BYU vs. Southern – Game #4

11/24/09 7:05 p.m. at Marriott Center, Provo, Utal

VISI	TORS: Southern 0-4																		П
			tot	-fg	3-р	t			reb	oun	ds								
##	Player		fg	fga	fg	fga	ft	fta	of	de	tot	pf	tр	а	to	blk	s	min	
30	INGRAM, Julius	f	2	3	0	0	0	0	2	1	3	1	4	0	1	0	0	16	ı
31	WILLIAMS, Jazz	f	6	17	2	7	0	1	1	4	5	2	14	0	3	1	2	32	ı
50	DOGGETT,Quinton	f	1	6	0	0	3	4	0	3	3	3	5	0	0	2	1	24	ı
54	JONES,Earnest	f	5	10	1	1	4	6	3	4	7	4	15	0	1	0	0	29	
05	WALLS, Nick	g	1	4	0	0	0	2	1	1	2	0	2	7	6	0	0	26	ı
02	WHITE,Brandon		0	1	0	0	0	0	1	0	1	1	0	0	0	0	1	5	ı
10	NIXON,Jr.,Norm		0	2	0	1	0	0	0	0	0	0	0	0	2	0	0	1	ı
23	WOLLMAN,McCall		1	2	0	0	0	0	1	0	1	0	2	0	1	0	1	14	
32	GRACE, Jameel		1	2	0	0	0	0	0	0	0	0	2	1	4	0	1	14	ı
33	SANFORD,Blake		0	0	0	0	0	0	0	1	1	0	0	0	0	0	0	3	
35	DIXON,Horace		1	4	0	0	0	0	0	1	1	2	2	0	3	1	0	21	ı
44	LEE,Bobby		2	4	1	3	0	0	0	1	1	0	5	0	1	1	2	8	ı
53	MCGILVEARY,Tony		0	2	0	0	0	0	0	0	0	0	0	0	0	0	0	7	
	TEAM								1	2	3								ı
	Totals		20	57	4	12	7	13	10	18	28	13	51	8	22	5	8	199	1

 1st Half: 10-26 38.5%
 2nd Half: 10-31 32.3%
 Game: 35.1%
 DEADBALL

 1st Half: 2-4 50.0%
 2nd Half: 2-8 25.0%
 Game: 33.3%
 REBOUNDS

 1st Half: 0-2 0.0%
 2nd Half: 7-11 63.6%
 Game: 53.8%
 3

HUI	VIE TEAIVI: BYU Cougar	S 4	-U																
			tot	-fg	3-pt				reb	oun	ds								
##	Player		fg	fga	fg	fga	ft	fta	of	de	tot	pf	tp	а	to	blk	S	min	
24	TAVERNARI, Jonatha	nf	6	12	2	7	0	0	2	2	4	Ö	14	1	0	1	2	15	
54	MILES, Chris	С	6	8	0	0	2	2	2	3	5	0	14	1	1	0	0	17	
04	EMERY, Jackson	g	5	10	4	6	2	2	0	3	3	2	16	2	1	0	5	23	
23	HAWS, Tyler	g	2	7	0	1	1	1	1	3	4	0	5	0	0	0	1	23	
32	FREDETTÉ, Jimmer	g	5	11	2	2	0	0	2	1	3	1	12	10	0	0	4	18	
00	DAVIES, Brandon	-	4	7	0	0	0	0	2	6	8	3	8	0	2	1	1	18	
01	ABOUO, Charles		3	5	2	2	3	4	1	2	3	0	11	3	1	1	1	17	
02	MORGAN, JR., Lamor	nt	2	3	0	0	0	0	0	2	2	0	4	7	2	0	1	22	
10	LOYD, JR., Michael		2	2	2	2	0	0	0	1	1	1	6	2	1	0	0	11	
12	MAGNUSSON, Logan		1	2	1	2	0	0	2	3	5	0	3	1	1	0	0	11	
13	ZYLSTRA, Brock		1	3	0	1	0	0	0	1	1	0	2	0	0	0	0	5	
15	ANDERSON, James		2	3	0	0	0	0	1	0	1	2	4	0	1	0	2	6	
34	HARTSOCK, Noah		3	5	0	0	2	2	2	3	5	1	8	0	1	0	0	14	
	TEAM								3		3								
	Totals		42	78	13	23	10	11	18	30	48	10	107	7 27	11	3	17	200	

 
 1st Half: 22-41 53.7%
 2nd Half: 20-37 54.1%
 Garne: 53.8%
 DEADBALL

 1st Half: 7-12 58.3%
 2nd Half: 6-11 54.5%
 Garne: 56.5%
 REBOUNDS

 1st Half: 6-6 100%
 2nd Half: 45 80.0%
 Garne: 90.9%
 1
 3-Pt. FG% F Throw %

Officials: Bill Gracey, Rick Batsell, Frank Harvey, III Technical fouls: Southern-None. BYU Cougars-None. Attendance: 9596 1st 2nd Total Score by Periods 22 29 51 57 50 107 Points in the paint SU 22,BY 48. Points of turnovers SU 7,BY 40. 2nd chance points SU 10,BY 25. Fast break points SU 2,BY 12. Bench points SU 11,BY 46. Score tied-1 time. Lead changed-4 times. Last FGSU 2nd-00-29, BY 2nd-00-12. est lead-SU by 2 1st-17:57. BY by 56 2nd-00:12.

#### RVII vs. Weher State - Game #5

ı		U V3. VV 27/09 7:32 pr									#	J								
ı		ORS: Weber St			IUU	Genu	SI, FI	UVU,	Utali											
ı					tot	-fg	3-pt				reb	oun	ds							
ı		Player			fg	fga	fg	fga	ft	fta	of	de	tot	pf	tp	а	to	blk		min
1		LILLARD, Dami		*	8	16	4	8	3	3		3	4	4	23			0	3	31
1		BULLINGER, Ky					1	4		2			9	1			1	0	1	35
1	12	HANSEN, Nick		*	0	3	0	3	0	0	0	2	2	2	0	0	1	0	1	19
1	15	HUGHEY, Linds	ev	*	6	9	4	5	0	0	0	2	2	2	16	1	5	0	1	32
1	45	PANOS, Steve		*	0	5	0	0	2	2	0	1	1	4	2	0	0	0	0	9
1	21	NOBLE, Josh			0	0	0	0	0	0	0	0	0	0	0	0	0	0	0	1
1	23	SESSION, Frank	klin		2	6	0	1	3	6	3	1	4	4	7	4	4	0	2	31
1	33	WASHINGTON	. Matt		2	2	0	0	2	2	2	2	4	2	6	0	2	1	0	10
1	55	MORRIS.Trevor	-		3	9	0	0	1	4	4	3	7	3	7	1	1	2	0	32
1		TEAM									4		4							
ı		Totals			24	60	9	21	13	19	16	21	37	22	70	10	18	3	8	200
ı	TOTA	AL FG%	1st Ha	lf:	13-3	31 41	.9%	2	nd H	alf: 1	1-2	9.37	.9%	G	ame:	40	Ω%	DE	ΔΠΕ	BALL
1		FG%	1st Ha										3%		ame					INDS
1			1st Ha										3%		ame			3		
ı																				
ı	HOM	E TEAM: BYU 0	COUGA	RS	5-0															

		tot	-fg	3-pt	t			reb	ooun	ds							
##	Player	fg	fga	fg	fga	ft	fta	of	de	tot	pf	tp	а	to	blk	S	min
24	TAVERNARI, Jonathanf	5	10	1	2	3	4	0	7	7	4	14	1	1	0	2	32
54	MILES, Chris c	2	3	0	0	1	2	1	2	3	2	5	0	1	0	0	14
04	EMERY, Jackson g	5	8	4	6	1	2	0	3	3	4	15	1	1	0	2	22
23	HAWS, Tyler g	1	5	0	0	3	4	2	1	3	0	5	1	2	0	2	23
32	FREDETTE, Jimmer g	5	13	3	5	10	10	0	2	2	1	23	7	2	1	1	32
00	DAVIES, Brandon	3	3	0	0	4	4	2	2	4	1	10	0	0	0	1	11
01	ABOUO, Charles	0	4	0	2	5	6	2	1	3	1	5	1	0	1	1	13
02	MORGAN, JR., Lamont	0	0	0	0	0	0	0	0	0	2	0	0	1	0	0	11
10	LOYD, JR., Michael	2	2	0	0	1	1	0	0	0	1	5	1	3	0	1	19
12	MAGNUSSON, Logan	0	0	0	0	0	0	0	0	0	0	0	0	0	0	0	1
13	ZYLSTRA, Brock	0	0	0	0	0	0	0	0	0	0	0	0	0	0	0	1
15	ANDERSON, James	0	0	0	0	0	0	0	1	1	0	0	0	0	0	0	2
34	HARTSOCK, Noah	2	3	1	1	0	0	0	3	3	0	5	0	0	1	1	19
	TEAM							1	1	2							
	Totals	25	51	9	16	28	33	8	23	31	16	87	12	11	3	11	201

 
 TOTAL F6%
 1st Half: 11-29 37.9%
 2nd Half: 14-22 63.6%
 Game: 49.0%
 DEADBALL

 3-Pt. F6%
 1st Half: 26 33.3%
 2nd Half: 7-10 70.0%
 Game: 56.3%
 REBOUNDS

 F Throw%
 1st Half: 14-18 77.8%
 2nd Half: 14-15 93.3%
 Game: 84.8%
 2
 REBOUNDS Officials: Chris Rastatter, Kevin Cutler, Jim Casas Technical fouls: Weber State-None. BYU COUGARS-None

1st 2nd 34 36 38 49 Score by Periods BYU COUGARS

Attendance: 11892

Points in the paint-WSU 26,BY 24. Points off turnovers-WSU 18,BY 16. Politis in the paint-wood 25,61 24. Politis on unhorer-wood 16,61 16.
2nd chance points-WSU 7,8Y 14. Fast break points-WSU 8,8Y 8.
Bench points-WSU 20,8Y 25. Score tied-6 times. Lead changed-4 times.
Last FG-WSU 2nd-01:56, BY 2nd-02:18. Largest lead-WSU by 3 2nd-18:18, BY by 18 2nd-02:18.

#### **BYU vs. Utah State – Game #6**

Brigham Young vs Utah State 12-02-09 7:05 p.m. at Logan, Utah (Dee Glen Smith Spectrum)

VISITORS: BYU Cougars 5-1 | tath|| 3-pt | recommendation | tath|| 3-pt | recommendation | recommenda tp a to blk 4 1 1 0 11 1 0 1 8 0 0 0 8 0 1 0 19 2 3 0 pt 0 4 4 2 1 

21 54 6 18 13 17 7 25 32 21 61 8 9 3 4 200 1st Half: 13:28 46.4% 2nd Half: 826 30.8% Geme: 38.9% DEADBALL 1st Half: 510 50.0% 2nd Half: 9.18 12.5% Geme: 33.3% REBOUNDS 1st Half: 45 80.0% 2nd Half: 9.12 75.0% Geme: 76.5% 2

HOME TEAM: Utah State 4-2

			tot	-rg	3-pi	5			rec	oun	OS							
##	Player		fg	fga	fg	fga	ft	fta	of	de	tot	pf	tp	а	to	blk	S	min
05	Williams, Pooh	f	1	5	Ő	2	2	2	1	1	2	4	4	5	1	1	0	32
42	Wesley, Tai	f	5	9	0	0	3	3	1	8	9	2	13	1	1	1	0	29
35	Bendall, Nate	С	5	10	0	0	4	4	5	5	10	5	14	0	3	1	1	29
21	Quayle, Jared	g	5	11	1	2	11	13	1	4	5	4	22	4	2	0	1	35
24	Newbold, Tyler	g	1	3	1	3	2	3	0	3	3	2	5	4	0	1	1	32
12	Green, Brian	-	0	3	0	2	0	0	0	0	0	0	0	0	0	0	0	7
13	Medlin, Preston		3	5	2	4	0	0	0	3	3	0	8	0	1	0	0	9
22	Jardine, Brady		0	1	0	0	0	0	0	1	1	0	0	0	0	0	2	5
25	Myaer, Jaxon		0	0	0	0	0	0	0	0	0	0	0	0	1	0	0	5
44	Formisano, Matt		2	5	0	0	1	3	1	3	4	2	5	1	0	0	0	17
	TEAM																	
	Totals		22	52	4	13	23	28	9	28	37	19	71	15	9	4	5	200

 TOTAL F6%
 1st Half: 12-31 38.7%
 2nd Half: 10-21 47.6%
 Game: 42.3%

 3-Pc F6%
 1st Half: 15-20.0%
 2nd Half: 3-8 37.5%
 Game: 30.8%

 F Throw%
 1st Half: 7-9 77.8%
 2nd Half: 16-19 84.2%
 Game: 82.1%

Officials: Verne Harris, Chris Rastatter, Michael Irving Technical fouls: Brigham Young-None. Utah State-None. Attendance: 10270 1st 2nd 35 26 32 39 Score by Periods BYU COUGARS Useh State value 22 29 37 1
Useh State value 24 29 37 1
Points in the peint-BY 16,192 26 Points off turners-BY 5,USU 4.
Points in the peint-BY 5,USU 13. Fast break points-BY 0,USU 0.
Bench point-BY 11,USU 13. Score tied3 times. Lead changed5 times.
Last FGBY 2640004, USU 264064.

Largest lead-BY by 8 1st-08:45, USU by 15 2nd-00:55.

### **BYU vs. San Francisco – Game #7**

12/05/09 4:05 pm at Energy Solutions Arena, Salt Lake City VISITORS: San Francisco 2-6 de tot pf 3 8 1 4 4 3 4 7 2 ## Player 22 BLACKWELL, Perris f fg fga fg fga ft 3 11 0 0 2

6 2 10 6 1 2 0 10 1 2 2 2 2 0 0 CALOIARO, Angelo BRUHA, Tomas 3 0 0 0 2 VAUGHN, Kwame 0 0 0 GREEN R 0 n WILLIAMS Michael BRYANT, Dontae DIARRA, Moustapha STOJILJKOVIC, Nikola TEAM 0 3 0 5 7 0 0 3 0 0 0 0 0 0 0 0 3 4 1 5 6 0 0 0 0 0 0 1 1 2 1 0 2 3 13 0 0 0 0 16 46 2 11 9 19 10 21 31 16 43 9 19 0 4 200

TOTAL FG% 1st Half: 10-23 43.5% 2nd Half: 6-23 26.1% Game: 34.8% 3-Pt. FG% 1st Half: 2-5 40.0% 2nd Half: 0-6 0.0% Game: 18.2% FThrow % 1st Half: 2-5 40.0% 2nd Half: 7-14 50.0% Game: 47.4%

HOME TEAM: BYU COUGARS 6-1

tot-fq tp a to 2 2 0 5 0 0 14 2 3 12 0 1 13 6 5 4 0 4 1 1 5 2 0 Player HARTSOCK, Noah f a to blk s min 2 0 2 2 28 0 0 1 0 15 34 HARTSOCK, N 54 MILES, Chris 04 EMERY, Jackson OD DAVIES, Brandon O1 ABOUO, Charles

 
 TOTAL F6%
 1st Half: 1426 53.8%
 2nd Half: 11-23 47.8%
 Game: 51.0%
 DEADBALL

 3-Pt. F6%
 1st Half: 411 36.4%
 2nd Half: 36 50.0%
 Game: 41.2%
 REBOUNDS

 F Throw %
 1st Half: 33 100%
 2nd Half: 99 100%
 Game: 100%
 0
 REBOUNDS 0

Officials: Bob Staffen, Mike Reed, Bill Kennedy Technical fouls: San Francisco-None. BYU COUGARS-None. Attendance: 10106

1st 2nd Total 24 19 43 35 34 69 Score by Periods BYU COUGARS

Tavernari (#24) sets BYU record for most 3-pointers in career (214).

Points in the paint-USF 22.BY 33. Points off turnovers-USF 7.BY 20. Fortis in the paintics—22.81 3.3 - Monts on turnoversus 7,81 2U. 2nd chance points:USF 5,819 9. Fast break points:USF 2,819 21. Bench points:USF 15,819 23. Score tied-1 time. Lead changed-2 times. Last FG.USF and.0007, 81 9400.02.5. Largest lead-USF by 1 1st-17.04, 819 by 32 2nd-02.25.

#### **BYU vs. Arizona State – Game #8**

12/08/09 8:02 pm at Marriott Center, Provo, Utah

			tot	-fg	3-pt				reb	oun	ds							
##	Player		fg	fga	fg	fga	ft	fta	of	de	tot	pf	tp	а	to	blk	S	min
30	Kuksiks, Rihards	f	4	10	4	8	1	2	0	3	3	4	13	1	0	1	0	29
02	Boateng, Eric	С	2	6	0	0	2	2	0	4	4	1	6	0	5	0	1	24
03	Abbott, Ty	g	2	7	0	3	0	0	1	3	4	5	4	1	0	1	0	26
10	McMillan, Jamelle	g	2	3	0	1	0	0	0	6	6	4	4	2	0	1	0	33
12		g	6	11	3	5	7	8	0	1	1	0	22	5	3	0	1	36
11	Thompson, Brandon		0	0	0	0	0	0	0	0	0	0	0	0	0	0	0	1
22	Rudd, Victor		0	2	0	2	0	0	0	1	1	2	0	0	0	0	0	3
24	Lockett, Trent		2	3	0	0	3	4	0	2	2	2	7	1	2	0	0	22
32	Rohde, Taylor		2	3	0	0	4	5	1	1	2	0	8	0	0	0	0	14
40	Walker, Demetrius		1	2	1	1	1	2	0	2	2	0	4	0	0	0	0	4
44	Shipp, Jerren		0	0	0	0	0	0	0	1	1	1	0	0	2	0	0	8
	TEAM									1	1							
	Totals		21	47	8	20	18	23	2	25	27	19	68	10	12	3	2	200

TOTAL FG% 1st Half: 820 40.0% 2nd Half: 13-27 48.1% 3-Pt. FG% 1st Half: 0-5 0.0% 2nd Half: 8-15 53.3% F Throw % 1st Half: 7-8 87.5% 2nd Half: 11-15 73.3% Game: 44.7% Game: 40.0% Game: 78.3% ΠΕΔΠΡΔΙΙ

ARS Z-1 tot-fg 3-pt rebounds fg fge fg fge ft ftæ of de tot f 6 9 0 0 1 1 1 3 4 4 2 2 2 0 0 2 3 1 1 2 g 5 9 5 9 2 3 0 5 5 5 9 5 10 1 3 6 5 6 11 g 1 1 3 0 5 8 8 0 4 4 tp a 13 0 6 0 to 0 1 34 HARTSOCK, Noah 54 MILES, Chris 04 EMERY, Jackson 0 6 0 17 2 17 3 10 6 23 HAWS, Tyler g 32 FREDETTE, Jimmer g 0 0 0 0 0 1 2 1 1 0 0 0 0 0 0 0 0 0 0 0 2 0 0 0 0 1 3 4 4 0 5 3 2 1 3 5 0 0 0 1 1 2 2 2 9 4 0 00 DAVIES, Brandon 01 ABOUO, Charles 3 0 0 0 5 17 10 ABOUJO, Charles 2 2 MORGAN, JR., Lamont 0 0 LOYD, JR., Michael 1 3 TAVERNARI, Jonathan 2 8 25 TFAM 25 57 8 23 23 25 9 26 35 18 81 19 6 1 6 200

 
 TOTAL FG%
 1st Half: 13:30 43:3%
 2nd Half: 12:27 44:4%
 Game: 43:9%

 3-Pt: FG%
 1st Half: 5:11 45:5%
 2nd Half: 3:12 25:0%
 Game: 34:8%

 F Throw %
 1st Half: 89 88:9%
 2nd Half: 15:16 93:8%
 Game: 92:0%
 ΠΕΔΠΡΔΙΙ

Officials: David Hall, Scott Thornley, Randal McCall Technical fouls: Arizona State-None. BYU COUGARS-None Attendance: 11587

Score by Periods 1st 2nd Tota 23 45 68 39 42 81

Points in the paint-ASU 26,BY 24. Points off turnovers-ASU 4,BY 8. 2nd chance points-ASU 2,BY 16. Fast break points-ASU 8,BY 6.
Bench points-ASU 19,BY 18. Score tied-4 times. Lead changed-1 time.
Last FG-ASU 2nd-01:07, BY 2nd-02:39. Largest lead-ASU by 3 1st-16:19, BY by 20 2nd-16:55.

#### **BYU vs. Fresno State – Game #9**

de tot pf 10 11 2 ## Player 34 HARTSOCK, Noah tp 9 0 2 1 8 7 11 54 MILES, Chris 04 EMERY, Jackson 0 5 5 8 0 3 0 1 2 1 5 0 3 1 8 0 4 3 2 0 4 17 24 1 23 HAWS, Tyler 32 FREDETTE, Jimm 00 DAVIES, Brandon 11 3 16 4 0 0 1 0 2 1 4 0 0 0 11 2 FREDETTE Jimmer DAVIES, Brandon
ABOIJO, Charles
MORGAN, JR., Lamont
LOYD, JR., Michael
ANDERSON, James
TAVERNARI, Jonathan
TEAM
Totals.......... 1 4 0 0 0 0 0 0 0 0 1 1 0 0 0 0 3 1 1 4 3 2 0 0 1 10 1 3

TOTAL FG% 1st Half: 14-32 43.8% 2nd Half: 13-28 46.4% Game: 45.0% 3-Pc FG% 1st Half: 6+15 40.0% 2nd Half: 4+12 33.3% Game: 37.0% FThrow% 1st Half: 1-1 100% 2nd Half: 7+13 53.8% Game: 57.1%

27 60 10 27 8 14 10 25 35 20 72 17 18 4 10 200

HOME TEAM: Fresno State 4-5

tot-fg fg fga 4 10 6 13 8 16 0 4 1 3 Total garding and the control of the tp a to blk 14 5 5 0 16 3 7 1 21 0 3 1 0 3 2 0 4 4 2 0 ## Player ## Player
24 George, Paul
30 Seay, Sylvester
22 Smith, Greg
12 Shepp, Steven
32 Sperling, Brandon
01 Ladd, Mike
03 Kelly, Taylor
11 Brown, Jerry
42 Webster, Brandon
TEAM 0 8 0 1 0 0 0 0 0 0 0 0 2 4 0 1 0 0 0 0 0 0 0 0 24 56 4 15 15 20 9 25 34 15 67 15 21 2 14 200

TOTAL FG% 1st Half: 10-26 38.5% 2nd Half: 14-30 46.7% Game: 42.9% 3-Pt. FG% 1st Half: 17-14.3% 2nd Half: 3-8 37.5% Game: 26.7% FThrow 1st Half: 8-12 66.7% 2nd Half: 7-8 87.5% Game: 75.0%

Officials: Larry Spaulding, Bobby McRoy, Jimmy Casas Technical fouls: BYU-None. Fresno State-None. Attendance: 4144

1st 2nd Total 35 37 72 29 38 67 Score by Periods Fresno State

Points in the paint-BY 22.FS 38. Points off turnovers-BY 22.FS 22. 2nd chance points-BY 14,FS 9. Fast break points-BY 19,FS 6.
Bench points-BY 18,FS 12. Score tied-2 times. Lead changed-6 times. Last EG-BY 2nd-01-29, ES 2nd-00:05 Largest lead-BY by 17 2nd-09:10, FS by 5 1st-10:20.

#### BYU vs. Wagner - Game #10

12/17/09 7:05 pm at Marriott Center, Provo, Utah VISITORS: Wagner 1-8, 0-2 NEC

		J 1					rebounds											
##	Player		fg	fga	fg	fga	ft	fta	of	de	tot	pf	tp	а	to	blk	S	min
05	CONSTANCE, Garrett	f	Ő	2	Õ	1	0	0	2	1	3	2	Ó	0	0	0	0	9
13	ELWELL, Doug	f	1	4	0	3	0	0	0	2	2	0	2	0	1	0	0	14
22	SPILLER, Clifton	С	1	2	0	0	2	4	3	4	7	1	4	1	1	1	0	16
11	MARTIN, Chris	g	3	11	1	4	0	0	0	1	1	3	7	0	3	0	2	19
24	CONRAD, Ryan	g	5	13	2	8	2	3	0	2	2	3	14	2	2	0	2	24
01	MUNDWEILER, Danny	Ī	1	5	1	3	2	2	0	0	0	4	5	2	3	0	0	19
03	MURRAY, Tyler		3	5	1	3	3	7	0	3	3	1	10	1	0	1	1	30
10	CZESKI, T.J.		1	8	0	2	0	0	0	3	3	3	2	2	0	0	0	18
25	THOMPSON, Josh		1	6	0	0	3	4	3	2	5	1	5	1	3	0	2	27
42	SCHROTENBOER, Rya	ın	2	4	0	0	0	0	2	0	2	0	4	1	0	0	0	4
55	OROCK, Michael		4	10	0	0	0	0	3	3	6	4	8	0	1	1	0	20
	TEAM								6	5	11							
	Totals		22	70	5	24	12	20	19	26	45	22	61	10	14	3	7	200

1st Half: 9-34 26.5% 2nd Half: 13-36 36.1% Game: 31.4% 1st Half: 2-15 13.3% 2nd Half: 3-9 33.3% Game: 20.8% 1st Half: 3-4 75.0% 2nd Half: 9-16 56.3% Game: 60.0%

HOME TEAM: BYU COUGARS 9-1, 0-0 MWC

rebounds
of de tot
1 4 5
3 5 8
0 2 2
J 0 3 3
6 0 1 1
4 2 3 tot-fg fg fga 6 12 5 8 3 6 1 4 2 5 0 3 1 4 1 1 Player
HAWS, Tyler
HARTSOCK, Noah
MILES, Chris 04 EMERY, Jackson 32 FREDETTE, Jimme 00 DAVIES, Brandon 01 ABOUO, Charles 02 MORGAN, JR., Lar FREDETTE, Jimmer MORGAN, JR., Lamont 0 0 0 0 0 1 10 LOYD, JR., Michael 12 MAGNUSSON, Loga 0 0 1 12 4 MAGNUSSON, Logan 1 0 0 0 1 2 7 0 0 0 1 14 0 0 0 13 ZYLSTRA, Brock 15 ANDERSON, James 45 TAVERNARI, Jonathan TFAM 28 59 2 12 19 30 11 34 45 17 77 22 13 8 8 200

 TOTAL FG%
 1st Half: 15-28 53.6%
 2nd Half: 13-31 41.9%
 Game: 47.5%

 3-Pt. FG%
 1st Half: 2-6 33.3%
 2nd Half: 0-6 0.0%
 Game: 16.7%

 F Throw %
 1st Half: 9-10 90.0%
 2nd Half: 10-20 50.0%
 Game: 63.3%

Officials: Verne Harris, Mark Whitehead, Kelly Self Technical fouls: Wagner-None. BYU COUGARS-None Attendance: 8031

1st 2nd Tota 23 38 61 41 36 77 Score by Periods Wagner BYU COUGARS

Points in the paint-WAGNER 28,BY 36. Points off turnovers-WAGNER 12,BY 11. 2nd chance points-WAGNER 18,BY 12. Fast break points-WAGNER 2,BY 12. Bench points-WAGNER 34,BY 32. Score tied-0 times. Lead changed-0 times. Last FG-WAGNER 2nd-01:44, BY 2nd-00:19. Largest lead-WAGNER None, BY by 22 2nd-11:25.

#### BYU vs. Eastern Washington – Game #11

12/19/09 7:05 pm at Marriott Center, Provo, Utal VISITORS: Eastern Washington 4-7, 0-1 Big Sky

de tot pf tp 3 3 3 5 02 FORBES, Jeffrey 10 GIBBS, Alden 0 32 BRUNELL, M 42 DUNN, Mark BRI INFI I Matthew 0 3 4 11 0 42 DUNN, Mark 14 GIBSON, Gary 15 GRIFFIN, Laron 23 WINFORD, Kevin 24 DEMISSIE, Abebe 45 MOORE, Brandon TEAM 2 6 0 0 5 0 0 0 0 2 4 0 13 48 1 7 7 16 6 11 17 17 34 6 16 1 5 200

TOTAL FG% 1st Half: 6-25 24.0% 2nd Half: 7-23 30.4% 3-Pt. FG% 1st Half: 0-3 0.0% 2nd Half: 1-4 25.0% F Throw % 1st Half: 2-6 33.3% 2nd Half: 5-10 50.0%

HOME TEAM: BY LLCOLIGARS 10-1, 0-0 MWC

			tot	-fg						rebounds								
##	Player		fg	fga	fg	fga	ft	fta	of	de	tot	pf	tp	а	to	blk	S	min
34	HARTSOCK, Noah	f	1	3	Ő	Ő	0	0	0	2	2	2	2	0	1	2	0	20
54	MILES, Chris	С	3	3	0	0	0	0	0	3	3	3	6	0	1	2	2	16
04	EMERY, Jackson	g	6	7	2	3	1	3	2	5	7	0	15	4	1	0	3	23
23	HAWS, Tyler	g	5	6	2	2	2	2	3	4	7	0	14	0	2	0	3	19
32	FREDETTE, Jimmer	g	7	14	1	4	5	5	1	1	2	0	20	6	2	0	2	22
00	DAVIES, Brandon		5	5	0	0	2	2	0	0	0	2	12	0	0	1	0	17
01	ABOUO, Charles		2	3	1	1	4	6	1	1	2	2	9	2	0	0	0	17
02	MORGAN, JR., Lamor	nt	0	0	0	0	1	2	0	1	1	1	1	2	2	0	0	16
10	LOYD, JR., Michael		1	3	0	0	1	2	0	5	5	0	3	4	2	0	0	19
12	MAGNUSSON, Logan		0	0	0	0	0	0	0	2	2	0	0	0	0	0	0	12
13	ZYLSTRA, Brock		1	3	0	0	0	0	1	3	4	0	2	0	1	0	0	6
15	ANDERSON, James		1	1	0	0	0	0	1	3	4	3	2	0	1	0	0	8
45	TAVERNARI, Jonatha	n	2	5	1	2	0	0	1	0	1	1	5	0	0	0	0	5
	TEAM								2	3	5							
	Totals		34	53	7	12	16	22	12	33	45	14	91	18	13	5	10	1200

1st Half: 22-32 68.8% 2nd Half: 12-21 57.1% Game: 64.2% 1st Half: 5-8 62.5% 2nd Half: 2-4 50.0% Game: 58.3% 1st Half: 6-8 75.0% 2nd Half: 10-14 71.4% Game: 72.7% REBOUNDS F Throw %

Officials: Tony Padilla, Frank Harvey, III, John Paul Gu Technical fouls: Eastern Washington-None. BYU COUGARS-None. Attendance: 8003

1st 2nd Total 14 20 34 Eastern Washington BYU COUGARS 55 36 91

Points in the paint-EWU 18.BY 46. Points off turnovers-EWU 4.BY 20. Points in the pentex-but 18,bt 46. Points of turnows-but 4,bt 74. Points of turnows-but 4,bt 74. Points between points-EWU 4,bt 74. Points between points-EWU 9,bt 74. Soore tied-1 time. Lead changed-1 time. Last FGEWU 7,bd 714.2,bt 714.2,

BYU vs.	Team	Record	RPI	Last 5 games					Next game
	BYU	10-1	94	W. San Francisco. 69-43	W. Arizona State. 81-68	W. Fresno State, 72-67	W. Waaner. 77-61	W, Eastern Washington, 9	•
	570			**, 00// / 0// 00 / 00 / 00	VV, 7 11 12 5 11 12 15 16 16 16 17 17 17 18 18 18 18 18 18 18 18 18 18 18 18 18	VV, 7700710 Class, 72 C7	vv, vvagnor, 77 C r	**, Edolorn ***dormiglorn, O	7404000, 72722
W. 70-60	Bradley	5-5	120	W, Illinois, 72-68	W, Northern Illinois, 63-49	L, Western Carolina, 75-67	L, Loyola (IL), 68-65	L, Iowa State, 87-68	Drake, 12/29
W. 87-53	Idaho State	2-9	249	L, Notre Dame, 80-70	L, Utah, 68-56	L, Boise State, 79-67	L, USC, 59-53	L, Sacramento State, 64-63	Oregon 12/22
W. 83-65	Hawaii	5-4	268	L, New Mexico, 83-71	L, UC Irvine, 80-70	W, Lamar, 96-78	W, Chaminade, 70-61	W, Chicago State, 83-58	Charleston, 12/23
W. 107-51	Southern	1-9	310	L, Presbyterian, 71-69	L, Stephen F. Austin, 79-52	L, Central Arkansas, 79-63	W, New Orleans, 78-73	L, SE Louisiana, 94-48	Chicago State, 12/30
W, 71-60	Weber State	5-5	196	W, Utah, 83-76	W, Sacramento State, 80-65	W, Montana Tech, 73-70	W, Southern Utah, 84-66	L, #23 UNLV, 72-63	CS Fullerton, 12/21
L, 61-71	Utah State	6-4	185	W, BYU, 71-61	L, St. Mary's, 68-63	W, Utah Valley, 87-56	W, CS Bakersfield, 68-51	L, Long Beach State, 75-62	Morehead State, 12/21
W, 69-43	San Francisco	3-9	236	L, BYU, 69-43	W, San Jose State, 76-71	L, Loyola (IL), 66-63	L, South Florida, 69-49	L, Southern Illinois, 67-66	CS Bakersfield, 12/23
W, 81-68	Arizona State	8-3	110	W, Arkansas-Pine Bluff, 74-57	L, Baylor, 64-61	L, BYU, 81-68	W, Delaware St, 76-34	W, San Diego State, 55-52	UC Santa Barbara, 12/21
W, 72-67	Fresno State	6-5	218	W, San Diego, 69-37	W, Pepperdine, 80-72	L, BYU, 72-67	W, UC Davis, 68-57	W, North Dakota State, 68-54	Montana, 12/21
W, 77-61	Wagner	1-9	330	L, Robert Morris, 73-70	L, Columbia, 102-91	W, St. Peter's, 59-58	L, BYU, 77-61	L, Nevada, 74-61	Jackson State, 12/22
W, 91-34	Eastern Washington	3-6	228	W, Walla Walla, 89-61	L, Portland State, 98-75	W, Seattle 100-97	L, Nevada, 73-70	L, BYU, 91-34	Chicago State, 12/22
12/22	Nevada	5-4	102	L, Pacific, 61-58	W, Fresno Pacific, 89-67	W, South Dakota State, 92-72	W, Eastern Wash, 73-70	W, Wagner, 74-61	BYU, 12/22
12/23	Tulsa or Nebraska	9-1, 8-2	49, 161						
12/28	Arizona	4-5	82	L, #24 Vanderbilt, 84-72	L, #21 UNLV, 74-72	L, Oklahoma, 79-62	W, Louisiana Tech, 83-67	L, San Diego State, 63-46	Lipscomb, 12/21
1/2	Eastern New Mexico	5-5	NA	L, Southeastern OK State, 67-63	L, East Central, 109-98	L, Cameron, 54-55	W, SW Oklahoma State, 82-71	L, TX A&M Commerce, 75-58	BYU 1/2
1/6, 2/6	#23 UNLV	10-1	33	W, Santa Clara, 66-63	L, Kansas State, 95-80	W, Southern Utah, 77-59	W, Weber State, 72-63	W, S. Carolina-Upstate, 88-58	SMU, 12/22
1/9	UTEP	6-2	223	W, North Carolina A&T, 81-66	W, New Mexico State, 79-58	L, New Mexico State, 87-80	L, #20/#25 Mississippi, 91-81	W, Alcorn State, 101-41	Oklahoma, 12/21
1/13, 2/13	Air Force	5-4	282	W, North Carolina Central, 61-49	L, Missouri State, 58-48	W, Prairie View A&M, 75-41	L, Washington State, 75-68	L, Northern Arizona, 60-52	UC Davis, 12/22
1/16, 2/17	Colorado State	8-3	100	L, Northern Colorado, 70-63	W, Denver, 64-59	W, Colorado, 77-62	W, Montana, 62-61	W, Northern Arizona, 64-56	UCLA, 12/22
1/20, 2/20	Wyoming	6-5	283	W, Pepperdine, 86-82	W, Loyola Marymount, 76-70	W, Northern Colorado, 76-70	L, #8 Tennessee, 77-58	W, South Dakota, 86-74	Northern Iowa, 12/23
1/23, 2/24	San Diego State	7-3	35	W, San Diego, 69-62	W, UC Santa Barbara, 69-61	W, Cal State Fullerton, 82-68	W, Arizona, 63-46	L, Arizona State, 55-52	Drake, 12/22
1/27, 2/27	#19 New Mexico	11-0	15	W, New Mexico State, 75-58	W, San Diego, 82-78	W, #18 Texas A&M, 84-81	W, Northern Arizona, 96-57	W, Creighton, 66-61	Oral Roberts, 12/23
1/30, 3/3	Utah	5-6	221	L, Weber State, 83-76	W, Idaho State, 68-56	W, Michigan, 68-52	L, Oklahoma, 78-73	L, Illinois State, 73-63	Pepperdine, 12/23
2/2, 3/6	TCU	5-5	151	W, Texas State, 108-99	L, Louisiana Tech, 68-63	W, Southern Methodist, 60-53	L, Texas Tech, 80-70	L, Wichita State, 80-68	Houston, 12/23

# 2009-10 SEASON STATISTICS BYU Cougars Combined Team Statistics (as of Dec 19, 2009) All games

RECORD:	OVERALL	HOME	AWAY	NEUTRAL
ALL GAMES	10-1	7-0	2-1	1-0
CONFERENCE	0-0	0-0	0-0	0-0
NON-CONFERENCE	10-1	7-0	2-1	1-0

					Total		3-Poi	nt	F-Thro	w		Rebou	nds									
##	Player	gp-gs	min	avg	fg-fga	fg%	3fg-fga	3fg%	ft-fta	ft%	off	def	tot	avg	pf	dq	а	to	blk	stl	pts	avg
32	FREDETTE, Jimmer	11-11	335	30.5	59-136	.434	17-43	.395	62-67	.925	10	23	33	3.0	9	0	60	29	2	20	197	17.9
04	EMERY, Jackson	11-11	255	23.2	41-79	.519	27-58	.466	17-23	.739	7	37	44	4.0	31	0	23	14	3	27	126	11.5
23	HAWS, Tyler	11-9	280	25.5	43-84	.512	7-23	.304	26-30	.867	17	32	49	4.5	20	0	15	13	2	9	119	10.8
45	TAVERNARI, Jonathan	11-6	253	23.0	45-122	.369	16-53	.302	8-10	.800	6	44	50	4.5	20	0	11	10	2	13	114	10.4
34	HARTSOCK, Noah	11-5	240	21.8	30-47	.638	1-1	1.000	9-12	.750	14	42	56	5.1	20	0	9	4	15	7	70	6.4
54	MILES, Chris	11-11	172	15.6	25-43	.581	0-0	.000	9-13	.692	12	27	39	3.5	23	0	7	5	8	5	59	5.4
01	ABOUO, Charles	11-2	144	13.1	16-38	.421	4-9	.444	19-27	.704	14	15	29	2.6	20	0	11	12	4	8	55	5.0
00	DAVIES, Brandon	11-0	140	12.7	18-27	.667	0-0	.000	12-20	.600	11	20	31	2.8	24	0	5	13	7	2	48	4.4
10	LOYD, JR., Michael	11-0	149	13.5	16-28	.571	7-13	.538	7-12	.583	0	14	14	1.3	6	0	18	11	0	5	46	4.2
02	MORGAN, JR., Lamont	11-0	121	11.0	9-13	.692	3-4	.750	3-4	.750	1	6	7	0.6	3	0	21	9	0	4	24	2.2
15	ANDERSON, James	10-0	47	4.7	6-10	.600	0-0	.000	4-6	.667	7	11	18	1.8	14	0	0	3	0	2	16	1.6
13	ZYLSTRA, Brock	8-0	22	2.8	3-8	.375	0-2	.000	0-0	.000	1	4	5	0.6	2	0	0	1	1	0	6	0.8
12	MAGNUSSON, Logan	9-0	42	4.7	2-6	.333	1-2	.500	0-0	.000	3	11	14	1.6	1	0	3	1	0	0	5	0.6
	Team										15	12	27									
	Total	11	2200		313-641	.488	83-208	.399	176-224	.786	118	298	416	37.8	193	0	183	125	44	102	885	80.5
	Opponents	11	2200		218-595	.366	50-161	.311	157-234	.671	122	236	358	32.5	200	4	118	182	26	69	643	58.5

TEAM STATISTICS	ВҮ	OPP
SCORING	885	643
Points per game	80.5	58.5
Scoring margin	+22.0	-
FIELD GOALS-ATT	313-641	218-595
Field goal pct	.488	.366
3 POINT FG-ATT	83-208	50-161
3-point FG pct	.399	.311
3-pt FG made per game	7.5	4.5
FREE THROWS-ATT	176-224	157-234
Free throw pct	.786	.671
F-Throws made per game	16.0	14.3
REBOUNDS	416	358
Rebounds per game	37.8	32.5
Rebounding margin	+5.3	-
ASSISTS	183	118
Assists per game	16.6	10.7
TURNOVERS	125	182
Turnovers per game	11.4	16.5
Turnover margin	+5.2	-
Assist/turnover ratio	1.5	0.6
STEALS	102	69
Steals per game	9.3	6.3
BLOCKS	44	26
Blocks per game	4.0	2.4
ATTENDANCE	74022	31120
Home games-Avg/Game	7-10575	3-7005
Neutral site-Avg/Game	-	1-10106

Score by Periods	1st	2nd	Totals
BYU Cougars	451	434	885
Opponents	281	362	643

Date	Opponent		Score	Att.
11/13/09	BRADLEY BRAVES	W	70-60	16276
11/17/09	IDAHO STATE	W	87-53	8637
11/20/09	at Hawai`i	W	83-65	5891
11/24/09	SOUTHERN	W	107-51	9596
11/27/09	WEBER STATE	W	87-70	11892
12-02-09	at Utah State	L	61-71	10270
12/05/09	vs San Francisco	W	69-43	10106
12/08/09	ARIZONA STATE	W	81-68	11587
12/12/09	at Fresno State	W	72-67	4853
12/17/09	WAGNER	W	77-61	8031
12/19/09	EASTERN WASHINGTON	W	91-34	8003

<sup>\* -</sup> Conference game

# 2009-10 SEASON STATISTICS BYU Cougars Combined Team Statistics (as of Dec 19, 2009) Games won

RECORD:	OVERALL	HOME	AWAY	NEUTRAL
ALL GAMES	10-0	7-0	2-0	1-0
CONFERENCE	0-0	0-0	0-0	0-0
NON-CONFERENCE	10-0	7-0	2-0	1-0

					Total		3-Poi	nt	F-Thro	W	I	Rebou	nds									
##	Player	gp-gs	min	avg	fg-fga	fg%	3fg-fga	3fg%	ft-fta	ft%	off	def	tot	avg	pf	dq	а	to	blk	stl	pts	avg
32	FREDETTE, Jimmer	10-10	300	30.0	54-121	.446	14-37	.378	56-61	.918	8	18	26	2.6	8	0	58	26	2	19	178	17.8
04	EMERY, Jackson	10-10	229	22.9	39-73	.534	25-52	.481	15-21	.714	7	37	44	4.4	27	0	23	14	3	26	118	11.8
23	HAWS, Tyler	10-8	254	25.4	39-77	.506	7-22	.318	26-29	.897	15	31	46	4.6	18	0	15	12	2	8	111	11.1
45	TAVERNARI, Jonathan	10-5	227	22.7	44-111	.396	15-48	.313	7-8	.875	5	37	42	4.2	20	0	10	9	2	12	110	11.0
34	HARTSOCK, Noah	10-5	218	21.8	28-44	.636	1-1	1.000	9-12	.750	14	38	52	5.2	18	0	8	4	13	7	66	6.6
01	ABOUO, Charles	10-2	129	12.9	15-37	.405	4-9	.444	16-22	.727	14	13	27	2.7	16	0	11	9	4	8	50	5.0
54	MILES, Chris	10-10	150	15.0	20-34	.588	0-0	.000	8-12	.667	11	23	34	3.4	19	0	6	5	7	5	48	4.8
00	DAVIES, Brandon	10-0	133	13.3	18-26	.692	0-0	.000	12-20	.600	11	20	31	3.1	23	0	5	12	7	2	48	4.8
10	LOYD, JR., Michael	10-0	138	13.8	16-28	.571	7-13	.538	7-12	.583	0	14	14	1.4	4	0	18	11	0	5	46	4.6
02	MORGAN, JR., Lamont	10-0	115	11.5	8-12	.667	3-4	.750	3-4	.750	1	5	6	0.6	3	0	18	9	0	4	22	2.2
15	ANDERSON, James	9-0	45	5.0	6-10	.600	0-0	.000	4-6	.667	7	11	18	2.0	13	0	0	3	0	2	16	1.8
13	ZYLSTRA, Brock	7-0	21	3.0	3-8	.375	0-2	.000	0-0	.000	1	4	5	0.7	2	0	0	1	1	0	6	0.9
12	MAGNUSSON, Logan	8-0	41	5.1	2-6	.333	1-2	.500	0-0	.000	3	10	13	1.6	1	0	3	1	0	0	5	0.6
	Team										14	12	26									
	Total	10	2000		292-587	.497	77-190	.405	163-207	.787	111	273	384	38.4	172	0	175	116	41	98	824	82.4
	Opponents	10	2000		196-543	.361	46-148	.311	134-206	.650	113	208	321	32.1	181	3	103	173	22	64	572	57.2

ВҮ	OPP
824	572
82.4	57.2
+25.2	-
292-587	196-543
.497	.361
77-190	46-148
.405	.311
7.7	4.6
163-207	134-206
.787	.650
16.3	13.4
384	321
38.4	32.1
+6.3	-
175	103
17.5	10.3
116	173
11.6	17.3
+5.7	-
1.5	0.6
98	64
9.8	6.4
41	22
4.1	2.2
74022	20850
7-10575	2-5372
-	1-10106
	824 82.4 +25.2 292-587 .497 77-190 .405 7.7 163-207 .787 16.3 384 +6.3 175 17.5 116 11.6 +5.7 1.5 98 9.8 41 4.1 74022

Score by Periods	1st	2nd	Totals
BYU Cougars	416	408	824
Opponents	249	323	572

Date	Opponent		Score	Att.
11/13/09	BRADLEY BRAVES	W	70-60	16276
11/17/09	IDAHO STATE	W	87-53	8637
11/20/09	at Hawai`i	W	83-65	5891
11/24/09	SOUTHERN	W	107-51	9596
11/27/09	WEBER STATE	W	87-70	11892
12/05/09	vs San Francisco	W	69-43	10106
12/08/09	ARIZONA STATE	W	81-68	11587
12/12/09	at Fresno State	W	72-67	4853
12/17/09	WAGNER	W	77-61	8031
12/19/09	EASTERN WASHINGTON	W	91-34	8003

<sup>\* -</sup> Conference game

# 2009-10 SEASON STATISTICS BYU Cougars Combined Team Statistics (as of Dec 02, 2009) Games lost

RECORD:	OVERALL	HOME	AWAY	NEUTRAL
ALL GAMES	0-1	0-0	0-1	0-0
CONFERENCE	0-0	0-0	0-0	0-0
NON-CONFERENCE	0-1	0-0	0-1	0-0

					Tota	I	3-Poi	nt	F-Thre	ow	I	Rebou	nds									
##	Player	gp-gs	min	avg	fg-fga	fg%	3fg-fga	3fg%	ft-fta	ft%	off	def	tot	avg	pf	dq	а	to	blk	stl	pts	avg
32	FREDETTE, Jimmer	1-1	35	35.0	5-15	.333	3-6	.500	6-6	1.000	2	5	7	7.0	1	0	2	3	0	1	19	19.0
54	MILES, Chris	1-1	22	22.0	5-9	.556	0-0	.000	1-1	1.000	1	4	5	5.0	4	0	1	0	1	0	11	11.0
04	EMERY, Jackson	1-1	26	26.0	2-6	.333	2-6	.333	2-2	1.000	0	0	0	0.0	4	0	0	0	0	1	8	8.0
23	HAWS, Tyler	1-1	26	26.0	4-7	.571	0-1	.000	0-1	.000	2	1	3	3.0	2	0	0	1	0	1	8	8.0
01	ABOUO, Charles	1-0	15	15.0	1-1	1.000	0-0	.000	3-5	.600	0	2	2	2.0	4	0	0	3	0	0	5	5.0
34	HARTSOCK, Noah	1-0	22	22.0	2-3	.667	0-0	.000	0-0	.000	0	4	4	4.0	2	0	1	0	2	0	4	4.0
24	TAVERNARI, Jonathan	1-1	26	26.0	1-11	.091	1-5	.200	1-2	.500	1	7	8	8.0	0	0	1	1	0	1	4	4.0
02	MORGAN, JR., Lamont	1-0	6	6.0	1-1	1.000	0-0	.000	0-0	.000	0	1	1	1.0	0	0	3	0	0	0	2	2.0
15	ANDERSON, James	1-0	2	2.0	0-0	.000	0-0	.000	0-0	.000	0	0	0	0.0	1	0	0	0	0	0	0	0.0
13	ZYLSTRA, Brock	1-0	1	1.0	0-0	.000	0-0	.000	0-0	.000	0	0	0	0.0	0	0	0	0	0	0	0	0.0
12	MAGNUSSON, Logan	1-0	1	1.0	0-0	.000	0-0	.000	0-0	.000	0	1	1	1.0	0	0	0	0	0	0	0	0.0
10	LOYD, JR., Michael	1-0	11	11.0	0-0	.000	0-0	.000	0-0	.000	0	0	0	0.0	2	0	0	0	0	0	0	0.0
00	DAVIES, Brandon	1-0	7	7.0	0-1	.000	0-0	.000	0-0	.000	0	0	0	0.0	1	0	0	1	0	0	0	0.0
	Team										1	0	1									
	Total	1	200		21-54	.389	6-18	.333	13-17	.765	7	25	32	32.0	21	0	8	9	3	4	61	61.0
	Opponents	1	200		22-52	.423	4-13	.308	23-28	.821	9	28	37	37.0	19	1	15	9	4	5	71	71.0

ВҮ	OPP
61	71
61.0	71.0
-10.0	-
21-54	22-52
.389	.423
6-18	4-13
.333	.308
6.0	4.0
13-17	23-28
.765	.821
13.0	23.0
32	37
32.0	37.0
-5.0	-
8	15
8.0	15.0
9	9
9.0	9.0
+0.0	-
0.9	1.7
4	5
4.0	5.0
3	4
3.0	4.0
0	10270
0-0	1-10270
-	0-0
	61 61.0 -10.0 21-54 .389 6-18 .333 6.0 13-17 .765 13.0 32 32.0 -5.0 8 8.0 9 9.0 +0.0 0.9 4 4.0 3

Score by Periods	1st	2nd	Totals
BYU Cougars	35	26	61
Opponents	32	39	71

Date	Opponent		Score	Att.
12-02-09	at Utah State	L	61-71	10270

<sup>\* -</sup> Conference game

# 2009-10 SEASON STATISTICS BYU Cougars Combined Team Statistics (as of Dec 19, 2009) Home games

RECORD:	OVERALL	HOME	AWAY	NEUTRAL
ALL GAMES	7-0	7-0	0-0	0-0
CONFERENCE	0-0	0-0	0-0	0-0
NON-CONFERENCE	7-0	7-0	0-0	0-0

					Total		3-Poi	nt	F-Thro	w	ı	Rebou	nds									
##	Player	gp-gs	min	avg	fg-fga	fg%	3fg-fga	3fg%	ft-fta	ft%	off	def	tot	avg	pf	dq	а	to	blk	stl	pts	avg
32	FREDETTE, Jimmer	7-7	205	29.3	33-83	.398	9-25	.360	46-50	.920	6	14	20	2.9	3	0	37	12	1	13	121	17.3
04	EMERY, Jackson	7-7	158	22.6	29-51	.569	21-38	.553	10-14	.714	5	29	34	4.9	20	0	19	9	2	15	89	12.7
45	TAVERNARI, Jonathan	7-4	150	21.4	29-77	.377	8-30	.267	7-8	.875	5	26	31	4.4	13	0	8	6	2	8	73	10.4
23	HAWS, Tyler	7-5	167	23.9	23-49	.469	4-12	.333	20-23	.870	14	28	42	6.0	10	0	13	7	2	7	70	10.0
34	HARTSOCK, Noah	7-3	138	19.7	21-33	.636	1-1	1.000	7-8	.875	10	19	29	4.1	11	0	6	2	9	4	50	7.1
01	ABOUO, Charles	7-2	104	14.9	13-29	.448	4-8	.500	14-20	.700	12	12	24	3.4	12	0	10	7	4	6	44	6.3
54	MILES, Chris	7-7	104	14.9	18-28	.643	0-0	.000	7-11	.636	7	15	22	3.1	11	0	3	4	4	3	43	6.1
00	DAVIES, Brandon	7-0	102	14.6	14-21	.667	0-0	.000	9-14	.643	10	15	25	3.6	16	0	3	7	5	2	37	5.3
10	LOYD, JR., Michael	7-0	104	14.9	12-21	.571	5-10	.500	7-12	.583	0	14	14	2.0	4	0	15	9	0	5	36	5.1
15	ANDERSON, James	6-0	28	4.7	6-7	.857	0-0	.000	4-6	.667	4	9	13	2.2	9	0	0	2	0	2	16	2.7
02	MORGAN, JR., Lamont	7-0	86	12.3	4-6	.667	1-1	1.000	3-4	.750	0	5	5	0.7	3	0	12	7	0	2	12	1.7
12	MAGNUSSON, Logan	6-0	36	6.0	2-5	.400	1-2	.500	0-0	.000	3	9	12	2.0	0	0	2	1	0	0	5	0.8
13	ZYLSTRA, Brock	5-0	18	3.6	2-7	.286	0-2	.000	0-0	.000	1	4	5	1.0	2	0	0	1	1	0	4	0.8
	Team										10	9	19									
	Total	7	1400		206-417	.494	54-129	.419	134-170	.788	87	208	295	42.1	114	0	128	74	30	67	600	85.7
	Opponents	7	1400		135-388	.348	36-110	.327	91-140	.650	75	144	219	31.3	133	2	64	113	18	42	397	56.7

TEAM STATISTICS	BY	OPP
SCORING	600	397
Points per game	85.7	56.7
Scoring margin	+29.0	-
FIELD GOALS-ATT	206-417	135-388
Field goal pct	.494	.348
3 POINT FG-ATT	54-129	36-110
3-point FG pct	.419	.327
3-pt FG made per game	7.7	5.1
FREE THROWS-ATT	134-170	91-140
Free throw pct	.788	.650
F-Throws made per game	19.1	13.0
REBOUNDS	295	219
Rebounds per game	42.1	31.3
Rebounding margin	+10.9	-
ASSISTS	128	64
Assists per game	18.3	9.1
TURNOVERS	74	113
Turnovers per game	10.6	16.1
Turnover margin	+5.6	-
Assist/turnover ratio	1.7	0.6
STEALS	67	42
Steals per game	9.6	6.0
BLOCKS	30	18
Blocks per game	4.3	2.6
ATTENDANCE	74022	0
Home games-Avg/Game	7-10575	0-0
Neutral site-Avg/Game	-	0-0

Score by Periods	1st	2nd	Totals
BYU Cougars	305	295	600
Opponents	165	232	397

Date	Opponent		Score	Att.
11/13/09	BRADLEY BRAVES	W	70-60	16276
11/17/09	IDAHO STATE	W	87-53	8637
11/24/09	SOUTHERN	W	107-51	9596
11/27/09	WEBER STATE	W	87-70	11892
12/08/09	ARIZONA STATE	W	81-68	11587
12/17/09	WAGNER	W	77-61	8031
12/19/09	EASTERN WASHINGTON	W	91-34	8003

<sup>\* -</sup> Conference game

# 2009-10 SEASON STATISTICS BYU Cougars Combined Team Statistics (as of Dec 12, 2009) Away games

RECORD:	OVERALL	HOME	AWAY	NEUTRAL
ALL GAMES	2-1	0-0	2-1	0-0
CONFERENCE	0-0	0-0	0-0	0-0
NON-CONFERENCE	2-1	0-0	2-1	0-0

					Tota		3-Poi	nt	F-Thr	ow	ı	Rebou	ınds									
##	Player	gp-gs	min	avg	fg-fga	fg%	3fg-fga	3fg%	ft-fta	ft%	off	def	tot	avg	pf	dq	а	to	blk	stl	pts	avg
32	FREDETTE, Jimmer	3-3	102	34.0	22-45	.489	7-16	.438	12-13	.923	4	6	10	3.3	5	0	17	12	1	5	63	21.0
23	HAWS, Tyler	3-3	87	29.0	15-27	.556	3-8	.375	4-5	.800	3	4	7	2.3	8	0	2	5	0	2	37	12.3
45	TAVERNARI, Jonathan	3-2	78	26.0	12-36	.333	6-18	.333	1-2	.500	1	16	17	5.7	5	0	3	4	0	5	31	10.3
04	EMERY, Jackson	3-3	68	22.7	7-21	.333	3-15	.200	6-8	.750	2	4	6	2.0	8	0	2	2	1	8	23	7.7
34	HARTSOCK, Noah	3-1	74	24.7	8-12	.667	0-0	.000	2-4	.500	4	18	22	7.3	7	0	1	2	4	1	18	6.0
54	MILES, Chris	3-3	53	17.7	5-11	.455	0-0	.000	1-1	1.000	4	10	14	4.7	8	0	4	1	3	2	11	3.7
10	LOYD, JR., Michael	3-0	40	13.3	4-7	.571	2-3	.667	0-0	.000	0	0	0	0.0	2	0	3	2	0	0	10	3.3
00	DAVIES, Brandon	3-0	23	7.7	3-4	.750	0-0	.000	1-4	.250	1	2	3	1.0	5	0	2	2	1	0	7	2.3
02	MORGAN, JR., Lamont	3-0	23	7.7	3-5	.600	1-2	.500	0-0	.000	1	1	2	0.7	0	0	6	2	0	1	7	2.3
01	ABOUO, Charles	3-0	32	10.7	2-5	.400	0-0	.000	3-5	.600	1	2	3	1.0	8	0	0	4	0	1	7	2.3
13	ZYLSTRA, Brock	2-0	2	1.0	1-1	1.000	0-0	.000	0-0	.000	0	0	0	0.0	0	0	0	0	0	0	2	1.0
12	MAGNUSSON, Logan	2-0	3	1.5	0-0	.000	0-0	.000	0-0	.000	0	1	1	0.5	0	0	0	0	0	0	0	0.0
15	ANDERSON, James	3-0	15	5.0	0-1	.000	0-0	.000	0-0	.000	3	1	4	1.3	4	0	0	1	0	0	0	0.0
	Team										4	1	5									
	Total	3	600		82-175	.469	22-62	.355	30-42	.714	28	66	94	31.3	60	0	40	37	10	25	216	72.0
	Opponents	3	600		67-161	.416	12-40	.300	57-75	.760	37	71	108	36.0	51	2	45	50	8	23	203	67.7

BY	OPP
216	203
72.0	67.7
+4.3	-
82-175	67-161
.469	.416
22-62	12-40
.355	.300
7.3	4.0
30-42	57-75
.714	.760
10.0	19.0
94	108
31.3	36.0
-4.7	-
40	45
13.3	15.0
37	50
12.3	16.7
+4.3	-
1.1	0.9
25	23
8.3	7.7
10	8
3.3	2.7
0	20305
0-0	3-6768
-	0-0
	216 72.0 +4.3 82-175 .469 22-62 .355 7.3 30-42 .714 10.0 94 31.3 -4.7 40 13.3 37 12.3 +4.3 1.1 25 8.3 10 3.3

Score by Periods	1st	2nd	Totals
BYU Cougars	111	105	216
Opponents	92	111	203

Date	Opponent		Score	Att.
11/20/09	at Hawai`i	W	83-65	5891
12-02-09	at Utah State	L	61-71	10270
12/12/09	at Fresno State	W	72-67	4144

<sup>\* -</sup> Conference game

# 2009-10 SEASON STATISTICS BYU Cougars Combined Team Statistics (as of Dec 05, 2009) Neutral site games

RECORD:	OVERALL	HOME	AWAY	NEUTRAL
ALL GAMES	1-0	0-0	0-0	1-0
CONFERENCE	0-0	0-0	0-0	0-0
NON-CONFERENCE	1-0	0-0	0-0	1-0

					Tota	l	3-Poi	nt	F-Thr	ow	F	Rebou	nds									
##	Player	gp-gs	min	avg	fg-fga	fg%	3fg-fga	3fg%	ft-fta	ft%	off	def	tot	avg	pf	dq	а	to	blk	stl	pts	avg
04	EMERY, Jackson	1-1	29	29.0	5-7	.714	3-5	.600	1-1	1.000	0	4	4	4.0	3	0	2	3	0	4	14	14.0
32	FREDETTE, Jimmer	1-1	28	28.0	4-8	.500	1-2	.500	4-4	1.000	0	3	3	3.0	1	0	6	5	0	2	13	13.0
23	HAWS, Tyler	1-1	26	26.0	5-8	.625	0-3	.000	2-2	1.000	0	0	0	0.0	2	0	0	1	0	0	12	12.0
24	TAVERNARI, Jonathan	1-0	25	25.0	4-9	.444	2-5	.400	0-0	.000	0	2	2	2.0	2	0	0	0	0	0	10	10.0
02	MORGAN, JR., Lamont	1-0	12	12.0	2-2	1.000	1-1	1.000	0-0	.000	0	0	0	0.0	0	0	3	0	0	1	5	5.0
54	MILES, Chris	1-1	15	15.0	2-4	.500	0-0	.000	1-1	1.000	1	2	3	3.0	4	0	0	0	1	0	5	5.0
00	DAVIES, Brandon	1-0	15	15.0	1-2	.500	0-0	.000	2-2	1.000	0	3	3	3.0	3	0	0	4	1	0	4	4.0
01	ABOUO, Charles	1-0	8	8.0	1-4	.250	0-1	.000	2-2	1.000	1	1	2	2.0	0	0	1	1	0	1	4	4.0
34	HARTSOCK, Noah	1-1	28	28.0	1-2	.500	0-0	.000	0-0	.000	0	5	5	5.0	2	0	2	0	2	2	2	2.0
13	ZYLSTRA, Brock	1-0	2	2.0	0-0	.000	0-0	.000	0-0	.000	0	0	0	0.0	0	0	0	0	0	0	0	0.0
12	MAGNUSSON, Logan	1-0	3	3.0	0-1	.000	0-0	.000	0-0	.000	0	1	1	1.0	1	0	1	0	0	0	0	0.0
10	LOYD, JR., Michael	1-0	5	5.0	0-0	.000	0-0	.000	0-0	.000	0	0	0	0.0	0	0	0	0	0	0	0	0.0
15	ANDERSON, James	1-0	4	4.0	0-2	.000	0-0	.000	0-0	.000	0	1	1	1.0	1	0	0	0	0	0	0	0.0
	Team										1	2	3									
	Total	1	200		25-49	.510	7-17	.412	12-12	1.000	3	24	27	27.0	19	0	15	14	4	10	69	69.0
	Opponents	1	200		16-46	.348	2-11	.182	9-19	.474	10	21	31	31.0	16	0	9	19	0	4	43	43.0

TEAM STATISTICS	ВҮ	OPP
SCORING	69	43
Points per game	69.0	43.0
Scoring margin	+26.0	-
FIELD GOALS-ATT	25-49	16-46
Field goal pct	.510	.348
3 POINT FG-ATT	7-17	2-11
3-point FG pct	.412	.182
3-pt FG made per game	7.0	2.0
FREE THROWS-ATT	12-12	9-19
Free throw pct	1.000	.474
F-Throws made per game	12.0	9.0
REBOUNDS	27	31
Rebounds per game	27.0	31.0
Rebounding margin	-4.0	-
ASSISTS	15	9
Assists per game	15.0	9.0
TURNOVERS	14	19
Turnovers per game	14.0	19.0
Turnover margin	+5.0	-
Assist/turnover ratio	1.1	0.5
STEALS	10	4
Steals per game	10.0	4.0
BLOCKS	4	0
Blocks per game	4.0	0.0
ATTENDANCE	0	10106
Home games-Avg/Game	0-0	0-0
Neutral site-Avg/Game	-	1-10106

Score by Periods	1st	2nd	Totals
BYU Cougars	35	34	69
Opponents	24	19	43

Date	Opponent		Score	Att.
12/05/09	vs San Francisco	W	69-43	10106

<sup>\* -</sup> Conference game

#### 2009-10 SEASON STATISTICS BYU Cougars Category Leaders (as of Dec 19, 2009) All games

Points	G	Pts	Pts/G	Scoring Average	G	Pts	Avg/G
FREDETTE, Jimmer	11	197	17.9	FREDETTE, Jimmer	11	197	17.9
EMERY, Jackson	11	126	11.5	EMERY, Jackson	11	126	11.5
HAWS, Tyler	11	119	10.8	HAWS, Tyler	11	119	10.8
TAVERNARI, Jonathan	11	114	10.4	TAVERNARI, Jonathan	11	114	10.4
HARTSOCK, Noah	11	70	6.4	HARTSOCK, Noah	11	70	6.4
MILES, Chris	11	59	5.4	MILES, Chris	11	59	5.4
ABOUO, Charles	11	55	5.0	ABOUO, Charles	11	55	5.0
DAVIES, Brandon	11	48	4.4	DAVIES, Brandon	11	48	4.4
LOYD, JR., Michael	11	46	4.2	LOYD, JR., Michael	11	46	4.2
MORGAN, JR., Lamont	11	24	2.2	MORGAN, JR., Lamont	11	24	2.2
ANDERSON, James	10	16	1.6	ANDERSON, James	10	16	1.6
ZYLSTRA, Brock	8	6	0.8	ZYLSTRA, Brock	8	6	0.8
FG Percentage	FG	Att	Pct	Field Goal Attempts	G	Att	Att/G
MORGAN, JR., Lamont	9	13	.692	FREDETTE, Jimmer	11	136	12.4
DAVIES, Brandon	18	27	.667	TAVERNARI, Jonathan	11	122	11.1
HARTSOCK, Noah	30	47	.638	HAWS, Tyler	11	84	7.6
ANDERSON, James	6	10	.600	EMERY, Jackson	11	79	7.2
MILES, Chris	25	43	.581	HARTSOCK, Noah	11	47	4.3
LOYD, JR., Michael	16	28	.571	,			
EMERY, Jackson	41	79	.519	Field Goals Made	G	Made	Made/G
HAWS, Tyler	43	84	.512	FREDETTE, Jimmer	11	59	5.4
FREDETTE, Jimmer	59	136	.434	TAVERNARI, Jonathan	11	45	4.1
ABOUO, Charles	16	38	.421	HAWS, Tyler	11	43	3.9
ZYLSTRA, Brock	3	8	.375	EMERY, Jackson	11	41	3.7
TAVERNARI, Jonathan	45	122	.369	HARTSOCK, Noah	11	30	2.7
3-Point Percentage	3FG	Att	Pct	3-Point FG Attempts	G	Att	Att/G
3-Point Percentage HARTSOCK, Noah	<b>3FG</b>	Att 1	Pct 1.000	3-Point FG Attempts EMERY, Jackson	<b>G</b>	<b>Att</b> 58	<b>Att/G</b> 5.3
HARTSOCK, Noah	1	1	1.000	EMERY, Jackson	11	58	5.3
HARTSOCK, Noah MORGAN, JR., Lamont		1 4	1.000 .750	EMERY, Jackson TAVERNARI, Jonathan	11 11	58 53	5.3 4.8
HARTSOCK, Noah MORGAN, JR., Lamont LOYD, JR., Michael	1 3 7	1 4 13	1.000 .750 .538	EMERY, Jackson TAVERNARI, Jonathan FREDETTE, Jimmer	11 11 11	58 53 43	5.3 4.8 3.9
HARTSOCK, Noah MORGAN, JR., Lamont LOYD, JR., Michael MAGNUSSON, Logan	1 3 7 1	1 4 13 2	1.000 .750 .538 .500	EMERY, Jackson TAVERNARI, Jonathan FREDETTE, Jimmer HAWS, Tyler	11 11 11 11	58 53 43 23	5.3 4.8 3.9 2.1
HARTSOCK, Noah MORGAN, JR., Lamont LOYD, JR., Michael MAGNUSSON, Logan EMERY, Jackson	1 3 7 1 27	1 4 13 2 58	1.000 .750 .538 .500	EMERY, Jackson TAVERNARI, Jonathan FREDETTE, Jimmer	11 11 11	58 53 43	5.3 4.8 3.9
HARTSOCK, Noah MORGAN, JR., Lamont LOYD, JR., Michael MAGNUSSON, Logan EMERY, Jackson ABOUO, Charles	1 3 7 1 27 4	1 4 13 2 58 9	1.000 .750 .538 .500 .466	EMERY, Jackson TAVERNARI, Jonathan FREDETTE, Jimmer HAWS, Tyler LOYD, JR., Michael	11 11 11 11	58 53 43 23 13	5.3 4.8 3.9 2.1 1.2
HARTSOCK, Noah MORGAN, JR., Lamont LOYD, JR., Michael MAGNUSSON, Logan EMERY, Jackson ABOUO, Charles FREDETTE, Jimmer	1 3 7 1 27 4 17	1 4 13 2 58 9 43	1.000 .750 .538 .500 .466 .444	EMERY, Jackson TAVERNARI, Jonathan FREDETTE, Jimmer HAWS, Tyler LOYD, JR., Michael  3-Point FG Made	11 11 11 11 11	58 53 43 23 13	5.3 4.8 3.9 2.1 1.2
HARTSOCK, Noah MORGAN, JR., Lamont LOYD, JR., Michael MAGNUSSON, Logan EMERY, Jackson ABOUO, Charles FREDETTE, Jimmer HAWS, Tyler	1 3 7 1 27 4 17 7	1 4 13 2 58 9 43 23	1.000 .750 .538 .500 .466 .444 .395	EMERY, Jackson TAVERNARI, Jonathan FREDETTE, Jimmer HAWS, Tyler LOYD, JR., Michael  3-Point FG Made EMERY, Jackson	11 11 11 11 11 <b>G</b>	58 53 43 23 13 <b>Made</b> 27	5.3 4.8 3.9 2.1 1.2 Made/G 2.5
HARTSOCK, Noah MORGAN, JR., Lamont LOYD, JR., Michael MAGNUSSON, Logan EMERY, Jackson ABOUO, Charles FREDETTE, Jimmer HAWS, Tyler TAVERNARI, Jonathan	1 3 7 1 27 4 17 7	1 4 13 2 58 9 43 23 53	1.000 .750 .538 .500 .466 .444 .395 .304	EMERY, Jackson TAVERNARI, Jonathan FREDETTE, Jimmer HAWS, Tyler LOYD, JR., Michael  3-Point FG Made EMERY, Jackson FREDETTE, Jimmer	11 11 11 11 11 6 11	58 53 43 23 13 <b>Made</b> 27 17	5.3 4.8 3.9 2.1 1.2 Made/G 2.5 1.5
HARTSOCK, Noah MORGAN, JR., Lamont LOYD, JR., Michael MAGNUSSON, Logan EMERY, Jackson ABOUO, Charles FREDETTE, Jimmer HAWS, Tyler	1 3 7 1 27 4 17 7	1 4 13 2 58 9 43 23	1.000 .750 .538 .500 .466 .444 .395	EMERY, Jackson TAVERNARI, Jonathan FREDETTE, Jimmer HAWS, Tyler LOYD, JR., Michael  3-Point FG Made EMERY, Jackson FREDETTE, Jimmer TAVERNARI, Jonathan	11 11 11 11 11 11 <b>G</b> 11 11	58 53 43 23 13 <b>Made</b> 27 17 16	5.3 4.8 3.9 2.1 1.2 Made/G 2.5 1.5
HARTSOCK, Noah MORGAN, JR., Lamont LOYD, JR., Michael MAGNUSSON, Logan EMERY, Jackson ABOUO, Charles FREDETTE, Jimmer HAWS, Tyler TAVERNARI, Jonathan	1 3 7 1 27 4 17 7	1 4 13 2 58 9 43 23 53	1.000 .750 .538 .500 .466 .444 .395 .304	EMERY, Jackson TAVERNARI, Jonathan FREDETTE, Jimmer HAWS, Tyler LOYD, JR., Michael  3-Point FG Made EMERY, Jackson FREDETTE, Jimmer	11 11 11 11 11 6 11	58 53 43 23 13 <b>Made</b> 27 17	5.3 4.8 3.9 2.1 1.2 Made/G 2.5 1.5
HARTSOCK, Noah MORGAN, JR., Lamont LOYD, JR., Michael MAGNUSSON, Logan EMERY, Jackson ABOUO, Charles FREDETTE, Jimmer HAWS, Tyler TAVERNARI, Jonathan ZYLSTRA, Brock	1 3 7 1 27 4 17 7 16 0	1 4 13 2 58 9 43 23 53 2	1.000 .750 .538 .500 .466 .444 .395 .304 .302	EMERY, Jackson TAVERNARI, Jonathan FREDETTE, Jimmer HAWS, Tyler LOYD, JR., Michael  3-Point FG Made EMERY, Jackson FREDETTE, Jimmer TAVERNARI, Jonathan LOYD, JR., Michael HAWS, Tyler	11 11 11 11 11 <b>G</b> 11 11 11	58 53 43 23 13 Made 27 17 16 7	5.3 4.8 3.9 2.1 1.2 Made/G 2.5 1.5 0.6 0.6
HARTSOCK, Noah MORGAN, JR., Lamont LOYD, JR., Michael MAGNUSSON, Logan EMERY, Jackson ABOUO, Charles FREDETTE, Jimmer HAWS, Tyler TAVERNARI, Jonathan ZYLSTRA, Brock	1 3 7 1 27 4 17 7 16 0	1 4 13 2 58 9 43 23 53 2	1.000 .750 .538 .500 .466 .444 .395 .304 .302	EMERY, Jackson TAVERNARI, Jonathan FREDETTE, Jimmer HAWS, Tyler LOYD, JR., Michael  3-Point FG Made EMERY, Jackson FREDETTE, Jimmer TAVERNARI, Jonathan LOYD, JR., Michael HAWS, Tyler  Free Throw Attempts	11 11 11 11 11 <b>G</b> 11 11 11	58 53 43 23 13 Made 27 17 16 7 7	5.3 4.8 3.9 2.1 1.2 Made/G 2.5 1.5 0.6 0.6
HARTSOCK, Noah MORGAN, JR., Lamont LOYD, JR., Michael MAGNUSSON, Logan EMERY, Jackson ABOUO, Charles FREDETTE, Jimmer HAWS, Tyler TAVERNARI, Jonathan ZYLSTRA, Brock  Free Throw Percent FREDETTE, Jimmer	1 3 7 1 27 4 17 7 16 0	1 4 13 2 58 9 43 23 53 2 <b>Att</b>	1.000 .750 .538 .500 .466 .444 .395 .304 .302 .000	EMERY, Jackson TAVERNARI, Jonathan FREDETTE, Jimmer HAWS, Tyler LOYD, JR., Michael  3-Point FG Made EMERY, Jackson FREDETTE, Jimmer TAVERNARI, Jonathan LOYD, JR., Michael HAWS, Tyler  Free Throw Attempts FREDETTE, Jimmer	11 11 11 11 11 11 11 11 11 11	58 53 43 23 13 Made 27 17 16 7 7	5.3 4.8 3.9 2.1 1.2  Made/G 2.5 1.5 0.6 0.6  Att/G 6.1
HARTSOCK, Noah MORGAN, JR., Lamont LOYD, JR., Michael MAGNUSSON, Logan EMERY, Jackson ABOUO, Charles FREDETTE, Jimmer HAWS, Tyler TAVERNARI, Jonathan ZYLSTRA, Brock  Free Throw Percent FREDETTE, Jimmer HAWS, Tyler	1 3 7 1 27 4 17 7 16 0	1 4 13 2 58 9 43 23 53 2 2 <b>Att</b>	1.000 .750 .538 .500 .466 .444 .395 .304 .302 .000	EMERY, Jackson TAVERNARI, Jonathan FREDETTE, Jimmer HAWS, Tyler LOYD, JR., Michael  3-Point FG Made EMERY, Jackson FREDETTE, Jimmer TAVERNARI, Jonathan LOYD, JR., Michael HAWS, Tyler  Free Throw Attempts FREDETTE, Jimmer HAWS, Tyler	11 11 11 11 11 11 11 11 11 11 11 11 11	58 53 43 23 13 Made 27 17 16 7 7 <b>Att</b> 67 30	5.3 4.8 3.9 2.1 1.2  Made/G 2.5 1.5 0.6 0.6  Att/G 6.1 2.7
HARTSOCK, Noah MORGAN, JR., Lamont LOYD, JR., Michael MAGNUSSON, Logan EMERY, Jackson ABOUO, Charles FREDETTE, Jimmer HAWS, Tyler TAVERNARI, Jonathan ZYLSTRA, Brock  Free Throw Percent FREDETTE, Jimmer HAWS, Tyler TAVERNARI, Jonathan	1 3 7 1 27 4 17 7 16 0	1 4 13 2 58 9 43 23 53 2 2 <b>Att</b> 67 30 10	1.000 .750 .538 .500 .466 .444 .395 .304 .302 .000	EMERY, Jackson TAVERNARI, Jonathan FREDETTE, Jimmer HAWS, Tyler LOYD, JR., Michael  3-Point FG Made EMERY, Jackson FREDETTE, Jimmer TAVERNARI, Jonathan LOYD, JR., Michael HAWS, Tyler  Free Throw Attempts FREDETTE, Jimmer HAWS, Tyler ABOUO, Charles	11 11 11 11 11 11 11 11 11 11 11 11 11	58 53 43 23 13 Made 27 17 16 7 7 <b>Att</b> 67 30 27	5.3 4.8 3.9 2.1 1.2  Made/G 2.5 1.5 0.6 0.6  Att/G 6.1 2.7 2.5
HARTSOCK, Noah MORGAN, JR., Lamont LOYD, JR., Michael MAGNUSSON, Logan EMERY, Jackson ABOUO, Charles FREDETTE, Jimmer HAWS, Tyler TAVERNARI, Jonathan ZYLSTRA, Brock  Free Throw Percent FREDETTE, Jimmer HAWS, Tyler TAVERNARI, Jonathan HARTSOCK, Noah	1 3 7 1 27 4 17 7 16 0 0 FG 8 9	1 4 13 2 58 9 43 23 53 2 <b>Att</b> 67 30 10	1.000 .750 .538 .500 .466 .444 .395 .304 .302 .000 Pct .925 .867 .800 .750	EMERY, Jackson TAVERNARI, Jonathan FREDETTE, Jimmer HAWS, Tyler LOYD, JR., Michael  3-Point FG Made EMERY, Jackson FREDETTE, Jimmer TAVERNARI, Jonathan LOYD, JR., Michael HAWS, Tyler  Free Throw Attempts FREDETTE, Jimmer HAWS, Tyler ABOUO, Charles EMERY, Jackson	11 11 11 11 11 11 11 11 11 11 11 11 11	58 53 43 23 13 Made 27 17 16 7 7 <b>Att</b> 67 30 27 23	5.3 4.8 3.9 2.1 1.2  Made/G 2.5 1.5 0.6 0.6  Att/G 6.1 2.7 2.5 2.1
HARTSOCK, Noah MORGAN, JR., Lamont LOYD, JR., Michael MAGNUSSON, Logan EMERY, Jackson ABOUO, Charles FREDETTE, Jimmer HAWS, Tyler TAVERNARI, Jonathan ZYLSTRA, Brock  Free Throw Percent FREDETTE, Jimmer HAWS, Tyler TAVERNARI, Jonathan HARTSOCK, Noah MORGAN, JR., Lamont	1 3 7 1 27 4 17 7 16 0 0 FG 8 9 3	1 4 13 2 58 9 43 23 53 2  Att 67 30 10 12 4	1.000 .750 .538 .500 .466 .444 .395 .304 .302 .000 Pct .925 .867 .800 .750	EMERY, Jackson TAVERNARI, Jonathan FREDETTE, Jimmer HAWS, Tyler LOYD, JR., Michael  3-Point FG Made EMERY, Jackson FREDETTE, Jimmer TAVERNARI, Jonathan LOYD, JR., Michael HAWS, Tyler  Free Throw Attempts FREDETTE, Jimmer HAWS, Tyler ABOUO, Charles	11 11 11 11 11 11 11 11 11 11 11 11 11	58 53 43 23 13 Made 27 17 16 7 7 <b>Att</b> 67 30 27	5.3 4.8 3.9 2.1 1.2  Made/G 2.5 1.5 0.6 0.6  Att/G 6.1 2.7 2.5
HARTSOCK, Noah MORGAN, JR., Lamont LOYD, JR., Michael MAGNUSSON, Logan EMERY, Jackson ABOUO, Charles FREDETTE, Jimmer HAWS, Tyler TAVERNARI, Jonathan ZYLSTRA, Brock  Free Throw Percent FREDETTE, Jimmer HAWS, Tyler TAVERNARI, Jonathan HARTSOCK, Noah MORGAN, JR., Lamont EMERY, Jackson	1 3 7 1 27 4 17 7 16 0	1 4 13 2 58 9 43 23 53 2  Att 67 30 10 12 4 23	1.000 .750 .538 .500 .466 .444 .395 .304 .302 .000 Pct .925 .867 .800 .750 .750	EMERY, Jackson TAVERNARI, Jonathan FREDETTE, Jimmer HAWS, Tyler LOYD, JR., Michael  3-Point FG Made EMERY, Jackson FREDETTE, Jimmer TAVERNARI, Jonathan LOYD, JR., Michael HAWS, Tyler  Free Throw Attempts FREDETTE, Jimmer HAWS, Tyler ABOUO, Charles EMERY, Jackson DAVIES, Brandon	11 11 11 11 11 11 11 11 11 11 11 11 11	58 53 43 23 13  Made 27 17 16 7 7  Att 67 30 27 23 20	5.3 4.8 3.9 2.1 1.2  Made/G 2.5 1.5 0.6 0.6  Att/G 6.1 2.7 2.5 2.1 1.8
HARTSOCK, Noah MORGAN, JR., Lamont LOYD, JR., Michael MAGNUSSON, Logan EMERY, Jackson ABOUO, Charles FREDETTE, Jimmer HAWS, Tyler TAVERNARI, Jonathan ZYLSTRA, Brock  Free Throw Percent FREDETTE, Jimmer HAWS, Tyler TAVERNARI, Jonathan HARTSOCK, Noah MORGAN, JR., Lamont EMERY, Jackson ABOUO, Charles	1 3 7 1 27 4 17 7 16 0	1 4 13 2 58 9 43 23 53 2 2 <b>Att</b> 67 30 10 12 4 23 27	1.000 .750 .538 .500 .466 .444 .395 .304 .302 .000 Pct .925 .867 .800 .750 .750 .739 .704	EMERY, Jackson TAVERNARI, Jonathan FREDETTE, Jimmer HAWS, Tyler LOYD, JR., Michael  3-Point FG Made EMERY, Jackson FREDETTE, Jimmer TAVERNARI, Jonathan LOYD, JR., Michael HAWS, Tyler  Free Throw Attempts FREDETTE, Jimmer HAWS, Tyler ABOUO, Charles EMERY, Jackson DAVIES, Brandon  Free Throws Made	11 11 11 11 11 11 11 11 11 11 11 11 11	58 53 43 23 13  Made  27 17 16 7 7  Att 67 30 27 23 20  Made	5.3 4.8 3.9 2.1 1.2  Made/G 2.5 1.5 0.6 0.6  Att/G 6.1 2.7 2.5 2.1 1.8  Made/G
HARTSOCK, Noah MORGAN, JR., Lamont LOYD, JR., Michael MAGNUSSON, Logan EMERY, Jackson ABOUO, Charles FREDETTE, Jimmer HAWS, Tyler TAVERNARI, Jonathan ZYLSTRA, Brock  Free Throw Percent FREDETTE, Jimmer HAWS, Tyler TAVERNARI, Jonathan HARTSOCK, Noah MORGAN, JR., Lamont EMERY, Jackson ABOUO, Charles MILES, Chris	1 3 7 1 27 4 17 7 16 0	1 4 13 2 58 9 43 23 53 2  Att 67 30 10 12 4 23 27 13	1.000 .750 .538 .500 .466 .444 .395 .304 .302 .000 Pct .925 .867 .800 .750 .750 .750 .739 .704	EMERY, Jackson TAVERNARI, Jonathan FREDETTE, Jimmer HAWS, Tyler LOYD, JR., Michael  3-Point FG Made EMERY, Jackson FREDETTE, Jimmer TAVERNARI, Jonathan LOYD, JR., Michael HAWS, Tyler  Free Throw Attempts FREDETTE, Jimmer HAWS, Tyler ABOUO, Charles EMERY, Jackson DAVIES, Brandon  Free Throws Made FREDETTE, Jimmer	11 11 11 11 11 11 11 11 11 11 11 11 11	58 53 43 23 13  Made  27 17 16 7 7  Att 67 30 27 23 20  Made 62	5.3 4.8 3.9 2.1 1.2  Made/G 2.5 1.5 0.6 0.6  Att/G 6.1 2.7 2.5 2.1 1.8  Made/G 5.6
HARTSOCK, Noah MORGAN, JR., Lamont LOYD, JR., Michael MAGNUSSON, Logan EMERY, Jackson ABOUO, Charles FREDETTE, Jimmer HAWS, Tyler TAVERNARI, Jonathan ZYLSTRA, Brock  Free Throw Percent FREDETTE, Jimmer HAWS, Tyler TAVERNARI, Jonathan HARTSOCK, Noah MORGAN, JR., Lamont EMERY, Jackson ABOUO, Charles MILES, Chris ANDERSON, James	1 3 7 1 27 4 17 7 16 0	1 4 13 2 58 9 43 23 53 2  Att 67 30 10 12 4 23 27 13 6	1.000 .750 .538 .500 .466 .444 .395 .304 .302 .000 Pct .925 .867 .800 .750 .750 .750 .750 .739 .704 .692 .667	EMERY, Jackson TAVERNARI, Jonathan FREDETTE, Jimmer HAWS, Tyler LOYD, JR., Michael  3-Point FG Made EMERY, Jackson FREDETTE, Jimmer TAVERNARI, Jonathan LOYD, JR., Michael HAWS, Tyler  Free Throw Attempts FREDETTE, Jimmer HAWS, Tyler ABOUO, Charles EMERY, Jackson DAVIES, Brandon  Free Throws Made FREDETTE, Jimmer HAWS, Tyler	11 11 11 11 11 11 11 11 11 11 11 11 11	58 53 43 23 13  Made  27 17 16 7 7  Att 67 30 27 23 20  Made 62 26	5.3 4.8 3.9 2.1 1.2  Made/G 2.5 1.5 0.6 0.6  Att/G 6.1 2.7 2.5 2.1 1.8  Made/G 5.6 2.4
HARTSOCK, Noah MORGAN, JR., Lamont LOYD, JR., Michael MAGNUSSON, Logan EMERY, Jackson ABOUO, Charles FREDETTE, Jimmer HAWS, Tyler TAVERNARI, Jonathan ZYLSTRA, Brock  Free Throw Percent FREDETTE, Jimmer HAWS, Tyler TAVERNARI, Jonathan HARTSOCK, Noah MORGAN, JR., Lamont EMERY, Jackson ABOUO, Charles MILES, Chris ANDERSON, James DAVIES, Brandon	1 3 7 1 27 4 17 7 16 0  FG 62 26 8 9 3 17 19 9 4 12	1 4 13 2 58 9 43 23 53 2  Att 67 30 10 12 4 23 27 13 6 20	1.000 .750 .538 .500 .466 .444 .395 .304 .302 .000 Pct .925 .867 .800 .750 .750 .750 .750 .739 .704 .692 .667	EMERY, Jackson TAVERNARI, Jonathan FREDETTE, Jimmer HAWS, Tyler LOYD, JR., Michael  3-Point FG Made EMERY, Jackson FREDETTE, Jimmer TAVERNARI, Jonathan LOYD, JR., Michael HAWS, Tyler  Free Throw Attempts FREDETTE, Jimmer HAWS, Tyler ABOUO, Charles EMERY, Jackson DAVIES, Brandon  Free Throws Made FREDETTE, Jimmer HAWS, Tyler ABOUO, Charles	11 11 11 11 11 11 11 11 11 11 11 11 11	58 53 43 23 13  Made  27 17 16 7 7  Att 67 30 27 23 20  Made 62 26 19	5.3 4.8 3.9 2.1 1.2  Made/G 2.5 1.5 0.6 0.6  Att/G 6.1 2.7 2.5 2.1 1.8  Made/G 5.6 2.4 1.7
HARTSOCK, Noah MORGAN, JR., Lamont LOYD, JR., Michael MAGNUSSON, Logan EMERY, Jackson ABOUO, Charles FREDETTE, Jimmer HAWS, Tyler TAVERNARI, Jonathan ZYLSTRA, Brock  Free Throw Percent FREDETTE, Jimmer HAWS, Tyler TAVERNARI, Jonathan HARTSOCK, Noah MORGAN, JR., Lamont EMERY, Jackson ABOUO, Charles MILES, Chris ANDERSON, James	1 3 7 1 27 4 17 7 16 0	1 4 13 2 58 9 43 23 53 2  Att 67 30 10 12 4 23 27 13 6	1.000 .750 .538 .500 .466 .444 .395 .304 .302 .000 Pct .925 .867 .800 .750 .750 .750 .750 .739 .704 .692 .667	EMERY, Jackson TAVERNARI, Jonathan FREDETTE, Jimmer HAWS, Tyler LOYD, JR., Michael  3-Point FG Made EMERY, Jackson FREDETTE, Jimmer TAVERNARI, Jonathan LOYD, JR., Michael HAWS, Tyler  Free Throw Attempts FREDETTE, Jimmer HAWS, Tyler ABOUO, Charles EMERY, Jackson DAVIES, Brandon  Free Throws Made FREDETTE, Jimmer HAWS, Tyler	11 11 11 11 11 11 11 11 11 11 11 11 11	58 53 43 23 13  Made  27 17 16 7 7  Att 67 30 27 23 20  Made 62 26	5.3 4.8 3.9 2.1 1.2  Made/G 2.5 1.5 0.6 0.6  Att/G 6.1 2.7 2.5 2.1 1.8  Made/G 5.6 2.4

#### 2009-10 SEASON STATISTICS BYU Cougars Category Leaders (as of Dec 19, 2009) All games

Rebounds	G	Reb	Reb/G	Assists	G	No.	Ast/G
HARTSOCK, Noah	11	56	5.1	FREDETTE, Jimmer	11	60	5.5
TAVERNARI, Jonathan	11	50	4.5	EMERY, Jackson	11	23	2.1
HAWS, Tyler	11	49	4.5	MORGAN, JR., Lamont	11	21	1.9
EMERY, Jackson	11	44	4.0	LOYD, JR., Michael	11	18	1.6
MILES, Chris	11	39	3.5	HAWS, Tyler	11	15	1.4
Rebound Average	G	Reb	Avg/G	Steals	G	No.	StI/G
HARTSOCK, Noah	11	56	5.1	EMERY, Jackson	11	27	2.5
TAVERNARI, Jonathan	11	50	4.5	FREDETTE, Jimmer	11	20	1.8
HAWS, Tyler	11	49	4.5	TAVERNARI, Jonathan	11	13	1.2
EMERY, Jackson	11	44	4.0	HAWS, Tyler	11	9	0.8
MILES, Chris	11	39	3.5	ABOUO, Charles	11	8	0.7
Offensive Rebounds	G	No.	Avg/G	Blocked Shots	G	No.	Blk/G
HAWS, Tyler	11	17	1.5	HARTSOCK, Noah	11	15	1.4
ABOUO, Charles	11	14	1.3	MILES, Chris	11	8	0.7
HARTSOCK, Noah	11	14	1.3	DAVIES, Brandon	11	7	0.6
MILES, Chris	11	12	1.1	ABOUO, Charles	11	4	0.4
DAVIES, Brandon	11	11	1.0	EMERY, Jackson	11	3	0.3
Defensive Rebounds	G	No.	Avg/G	Minutes	G	No.	Min/G
TAVERNARI, Jonathan	11	44	4.0	FREDETTE, Jimmer	11	335	30.5
HARTSOCK, Noah	11	42	3.8	HAWS, Tyler	11	280	25.5
EMERY, Jackson	11	37	3.4	EMERY, Jackson	11	255	23.2
HAWS, Tyler	11	32	2.9	TAVERNARI, Jonathan	11	253	23.0
MILES, Chris	11	27	2.5	HARTSOCK, Noah	11	240	21.8
Fouls	G	No.	Per/G	Turnovers	G	No.	TO/G
EMERY, Jackson	11	31	2.8	FREDETTE, Jimmer	11	29	2.6
DAVIES, Brandon	11	24	2.2	EMERY, Jackson	11	14	1.3
MILES, Chris	11	23	2.1	HAWS, Tyler	11	13	1.2
ABOUO, Charles	11	20	1.8	DAVIES, Brandon	11	13	1.2
TAVERNARI, Jonathan	11	20	1.8	ABOUO, Charles	11	12	1.1
HAWS, Tyler	11	20	1.8				
HARTSOCK, Noah	11	20	1.8				
Foulouts	G	No.					

# 2009-10 SEASON STATISTICS BYU Cougars Overall/Conference Statistics (as of Dec 19, 2009) All games

				Ove	erall Sta	tistics								Confe	erence	Statistics				
SUMMARY	gp-gs	min/g	fg%	3fg%	ft%	r/g	a/g	stl	blk	pts/g	gp-gs	min/g	fg%	3fg%	ft%	r/g	a/g	stl	blk	pts/g
FREDETTE, Jimmer	11-11	30.5	.434	.395	.925	3.0	5.5	20	2	17.9										
EMERY, Jackson	11-11	23.2	.519	.466	.739	4.0	2.1	27	3	11.5										
HAWS, Tyler	11-9	25.5	.512	.304	.867	4.5	1.4	9	2	10.8										
TAVERNARI, Jonathan	11-6	23.0	.369	.302	.800	4.5	1.0	13	2	10.4										
HARTSOCK, Noah	11-5	21.8	.638	1.000	.750	5.1	8.0	7	15	6.4										
MILES, Chris	11-11	15.6	.581	.000	.692	3.5	0.6	5	8	5.4										
ABOUO, Charles	11-2	13.1	.421	.444	.704	2.6	1.0	8	4	5.0										
DAVIES, Brandon	11-0	12.7	.667	.000	.600	2.8	0.5	2	7	4.4										
LOYD, JR., Michael	11-0	13.5	.571	.538	.583	1.3	1.6	5	0	4.2										
MORGAN, JR., Lamont	11-0	11.0	.692	.750	.750	0.6	1.9	4	0	2.2										
ANDERSON, James	10-0	4.7	.600	.000	.667	1.8	0.0	2	0	1.6										
ZYLSTRA, Brock	8-0	2.8	.375	.000	.000	0.6	0.0	0	1	0.8										
MAGNUSSON, Logan	9-0	4.7	.333	.500	.000	1.6	0.3	0	0	0.6										
Totals	11		.488	.399	.786			102	44	80.5	0		.000	.000	.000	0.0	0.0	0	0	0.0
Opponent	11		.366	.311	.671		10.7	69	26	58.5	0		.000	.000	.000	0.0	0.0	0	0	0.0
Орронон			.000	.011	.07 1	02.0		00		00.0	Ŭ		.000	.000	.000	0.0	0.0	Ū	·	0.0
				Ove	erall Sta	tistics								Confe	erence	Statistics				
SCORING	g-fga	fg	% 3	fg-fga	3fg%	ft-fta	ft%	/ <sub>6</sub>	pts	pts/g	fg-fga	fg	<b>1</b> % :	Sfg-fga	3fg%	ft-fta	ftº	<b>%</b>	pts	pts/g
FREDETTE, Jimmer	59-136	.4	34	17-43	.395	62-67	.92	5 1	97	17.9										
EMERY, Jackson	41-79	.5	19	27-58	.466	17-23	.73	9 1	26	11.5										
HAWS, Tyler	43-84		12	7-23	.304	26-30	.86		19	10.8										
TAVERNARI, Jonathan	45-122		69	16-53	.302	8-10	.80		14	10.4										
HARTSOCK, Noah	30-47		38	1-1	1.000	9-12	.75		70	6.4										
MILES, Chris	25-43	.5		0-0	.000	9-13	.69		59	5.4										
ABOUO, Charles	16-38	.4		4-9	.444	19-27	.70		55	5.0										
DAVIES, Brandon	18-27		67	0-0	.000	12-20	.60		48	4.4										
LOYD, JR., Michael	16-28	.5		7-13	.538	7-12	.58		46	4.2										
MORGAN, JR., Lamont	9-13		92	3-4	.750	3-4	.75		24	2.2										
ANDERSON, James	6-10		00	0-0	.000	4-6	.66		16	1.6										
ZYLSTRA, Brock	3-8		75	0-2	.000	0-0	.00		6	0.8										
MAGNUSSON, Logan	2-6		33	1-2	.500	0-0			5	0.6										
Totals	313-64			33-208	.399	176-224	.78		385	80.5	0-0	0	00	0-0	.000	0-0	.00	n	0	0.0
Opponent	218-59			50-161	.311	157-234	.67		643	58.5	0-0		00	0-0	.000	0-0			0	0.0
Орропені	210-33	ں. ر	00 .	00-101	.311	137-234	.07	1 (	143	30.3	0-0	.0	00	0-0	.000	0-0	.00	U	U	0.0
				Ove	erall Sta	tistics								Confe	erence S	Statistics				
TOTALS	o-reb	d-reb	total			а	to	а	/to	hi pts	o-reb	d-reb	tota				to		a/to	hi pts
FREDETTE, Jimmer	10	23	33				29		2.1	25										
EMERY, Jackson	7	37	44				14		1.6	19										
HAWS, Tyler	17	32	49				13		1.2	17										
TAVERNARI, Jonathan	6	44	50				10		1.1	17										
HARTSOCK, Noah	14	42	56			9	4		2.3	13										
MILES, Chris	12	27	39		_		5		1.4	14										
ABOUO, Charles	14	15	29				12		0.9	11										
DAVIES, Brandon	11	20	31				13		0.4	12										
LOYD, JR., Michael	0	14	14				11		1.6	10										
MORGAN, JR., Lamont	1	6	7				9		2.3	5										
ANDERSON, James	7	11	18	-			3		2.3 0.0	7										
ZYLSTRA, Brock	1	4	5				1		0.0	2										
MAGNUSSON, Logan		11	14				1		3.0											
Totals	118	298	416				125		3.0 1.5	107	0	0	(	) 0	C	) 0	0		0.0	0
		298	358							71	0		(				0		0.0	0
Opponent	122	230	338	200	4	118	182		0.6	/ 1	0	U	(	, 0	C	, 0	U		0.0	U

#### 2009-10 SEASON STATISTICS BYU Cougars Team Game-by-Game (as of Dec 19, 2009) All games

#### **TEAM STATISTICS**

				Total		3-Point	ers	Free thi	rows		Rebou	nds								
Opponent	Date	Score		fg-fga	pct	3fg-fga	pct	ft-fta	pct	off	def	tot	avg	pf	а	t/o	blk	stl	pts	avg
BRADLEY BRAVES	11/13/09	70-60	W	22-55	.400	7-19	.368	19-27	.704	14	30	44	44.0	24	11	11	3	5	70	70.0
IDAHO STATE	11/17/09	87-53	W	30-64	.469	8-24	.333	19-22	.864	15	32	47	45.5	15	19	9	7	10	87	78.5
at Hawai`i	11/20/09	83-65	W	34-61	.557	6-17	.353	9-11	.818	11	16	27	39.3	19	15	10	3	11	83	80.0
SOUTHERN	11/24/09	107-51	W	42-78	.538	13-23	.565	10-11	.909	18	30	48	41.5	10	27	11	3	17	107	86.8
WEBER STATE	11/27/09	87-70	W	25-51	.490	9-16	.563	28-33	.848	8	23	31	39.4	16	12	11	3	11	87	86.8
at Utah State	12-02-09	61-71	L	21-54	.389	6-18	.333	13-17	.765	7	25	32	38.2	21	8	9	3	4	61	82.5
vs San Francisco	12/05/09	69-43	W	25-49	.510	7-17	.412	12-12	1.000	3	24	27	36.6	19	15	14	4	10	69	80.6
ARIZONA STATE	12/08/09	81-68	W	25-57	.439	8-23	.348	23-25	.920	9	26	35	36.4	18	19	6	1	6	81	80.6
at Fresno State	12/12/09	72-67	W	27-60	.450	10-27	.370	8-14	.571	10	25	35	36.2	20	17	18	4	10	72	79.7
WAGNER	12/17/09	77-61	W	28-59	.475	2-12	.167	19-30	.633	11	34	45	37.1	17	22	13	8	8	77	79.4
<b>EASTERN WASHINGTON</b>	12/19/09	91-34	W	34-53	.642	7-12	.583	16-22	.727	12	33	45	37.8	14	18	13	5	10	91	80.5
BYU Cougars		885		313-641	.488	83-208	.399	176-224	.786	118	298	416	37.8	193	183	125	44	102	885	80.5
Opponents		643		218-595	.366	50-161	.311	157-234	.671	122	236	358	32.5	200	118	182	26	69	643	58.5

Games played: 11 Points/game: 80.5 FG Pct: 48.8 3FG Pct: 39.9 FT Pct: 78.6 Rebounds/game: 37.8 Assists/game: 16.6 Turnovers/game: 11.4 Assist/turnover ratio: 1.5 Steals/game: 9.3 Blocks/game: 4.0

## 2009-10 SEASON STATISTICS BYU Cougars Opponent Game-by-Game (as of Dec 19, 2009) All games

#### **OPPONENT STATISTICS**

				Total		3-Point	ers	Free thre	ows		Rebou	nds								
Opponent	Date	Score		fg-fga	pct	3fg-fga	pct	ft-fta	pct	off	def	tot	avg	pf	а	t/o	blk	stl	pts	avg
BRADLEY BRAVES	11/13/09	70-60	W	18-50	.360	6-17	.353	18-27	.667	10	22	32	32.0	22	12	15	2	5	60	60.0
IDAHO STATE	11/17/09	87-53	W	17-56	.304	3-9	.333	16-22	.727	12	21	33	32.5	18	8	16	1	7	53	56.5
at Hawai`i	11/20/09	83-65	W	21-53	.396	4-12	.333	19-27	.704	19	18	37	34.0	17	15	20	2	4	65	59.3
SOUTHERN	11/24/09	107-51	W	20-57	.351	4-12	.333	7-13	.538	10	18	28	32.5	13	8	22	5	8	51	57.2
WEBER STATE	11/27/09	87-70	W	24-60	.400	9-21	.429	13-19	.684	16	21	37	33.4	22	10	18	3	8	70	59.8
at Utah State	12-02-09	61-71	L	22-52	.423	4-13	.308	23-28	.821	9	28	37	34.0	19	15	9	4	5	71	61.7
vs San Francisco	12/05/09	69-43	W	16-46	.348	2-11	.182	9-19	.474	10	21	31	33.6	16	9	19	0	4	43	59.0
ARIZONA STATE	12/08/09	81-68	W	21-47	.447	8-20	.400	18-23	.783	2	25	27	32.8	19	10	12	3	2	68	60.1
at Fresno State	12/12/09	72-67	W	24-56	.429	4-15	.267	15-20	.750	9	25	34	32.9	15	15	21	2	14	67	60.9
WAGNER	12/17/09	77-61	W	22-70	.314	5-24	.208	12-20	.600	19	26	45	34.1	22	10	14	3	7	61	60.9
EASTERN WASHINGTON	12/19/09	91-34	W	13-48	.271	1-7	.143	7-16	.438	6	11	17	32.5	17	6	16	1	5	34	58.5
Opponents		643		218-595	.366	50-161	.311	157-234	.671	122	236	358	32.5	200	118	182	26	69	643	58.5
BYU Cougars		885		313-641	.488	83-208	.399	176-224	.786	118	298	416	37.8	193	183	125	44	102	885	80.5

Games played: 11 Points/game: 58.5 FG Pct: 36.6 3FG Pct: 31.1 FT Pct: 67.1 Rebounds/game: 32.5 Assists/game: 10.7 Turnovers/game: 16.5 Assist/turnover ratio: 0.6 Steals/game: 6.3

Blocks/game: 2.4

## 2009-10 SEASON STATISTICS BYU Cougars Points-Rebounds-Assists (as of Dec 19, 2009) All games

				00	01	02	04	10	12	13
Opponent	Date	Score		DAVIES,BRA	ABOUO,CHAR	MORGAN,JR,	EMERY,JACK	LOYD,JR, M	MAGNUSSON,	ZYLSTRA,BR
BRADLEY BRAVES	11/13/09	70-60	W	3-3-0	4-5-0	0-0-0	5-6-2	10-4-0	0-2-1	DNP
IDAHO STATE	11/17/09	87-53	W	2-4-1	8-6-1	2-0-0	19-7-3	6-2-2	2-3-0	0-0-0
at Hawai`i	11/20/09	83-65	W	6-1-1	2-1-0	2-1-2	11-6-2	6-0-0	0-0-0	2-0-0
SOUTHERN	11/24/09	107-51	W	8-8-0	11-3-3	4-2-7	16-3-2	6-1-2	3-5-1	2-1-0
WEBER STATE	11/27/09	87-70	W	10-4-0	5-3-1	0-0-0	15-3-1	5-0-1	0-0-0	0-0-0
at Utah State	12-02-09	61-71	L	0-0-0	5-2-0	2-1-3	8-0-0	0-0-0	0-1-0	0-0-0
vs San Francisco	12/05/09	69-43	W	4-3-0	4-2-1	5-0-3	14-4-2	0-0-0	0-1-1	0-0-0
ARIZONA STATE	12/08/09	81-68	W	2-3-1	5-0-0	0-0-1	17-5-2	2-0-2	DNP	DNP
at Fresno State	12/12/09	72-67	W	1-2-1	0-0-0	3-0-1	4-0-0	4-0-3	DNP	DNP
WAGNER	12/17/09	77-61	W	0-3-1	2-5-3	5-2-2	2-3-5	4-2-4	0-0-0	0-0-0
EASTERN WASHINGTON	12/19/09	91-34	W	12-0-0	9-2-2	1-1-2	15-7-4	3-5-4	0-2-0	2-4-0
				15	23	32	34	45	54	
Opponent	Date	Score		15 ANDERSON,J	23 HAWS,TYLER	32 FREDETTE,J	34 HARTSOCK,N	45 TAVERNARI,	54 Miles,Chri	
Opponent BRADLEY BRAVES	<b>Date</b> 11/13/09	<b>Score</b> 70-60	W							
			W W	ANDERSON,J	HAWS,TYLER	FREDETTE,J	HARTSOCK,N	TAVERNARI,	MILES,CHRI	
BRADLEY BRAVES	11/13/09	70-60		ANDERSON,J 0-0-0	HAWS,TYLER 4-7-2	FREDETTE,J 25-5-4	HARTSOCK,N 4-2-0	TAVERNARI, 13-4-0	MILES,CHRI 2-3-2	
BRADLEY BRAVES IDAHO STATE	11/13/09 11/17/09	70-60 87-53	W W	0-0-0 3-2-0	4-7-2 9-5-6	25-5-4 22-3-2	4-2-0 6-5-2	13-4-0 4-6-2	2-3-2 4-4-0	
BRADLEY BRAVES IDAHO STATE at Hawai'i	11/13/09 11/17/09 11/20/09	70-60 87-53 83-65	W W	0-0-0 3-2-0 0-4-0	4-7-2 9-5-6 12-0-1	25-5-4 22-3-2 20-0-8	HARTSOCK,N 4-2-0 6-5-2 5-7-0	13-4-0 4-6-2 17-5-1	2-3-2 4-4-0 0-1-0	
BRADLEY BRAVES IDAHO STATE at Hawai`i SOUTHERN	11/13/09 11/17/09 11/20/09 11/24/09	70-60 87-53 83-65 107-51	W W	0-0-0 3-2-0 0-4-0 4-1-0	4-7-2 9-5-6 12-0-1 5-4-0	25-5-4 22-3-2 20-0-8 12-3-10	4-2-0 6-5-2 5-7-0 8-5-0	13-4-0 4-6-2 17-5-1 14-4-1	2-3-2 4-4-0 0-1-0 14-5-1	
BRADLEY BRAVES IDAHO STATE at Hawai`i SOUTHERN WEBER STATE	11/13/09 11/17/09 11/20/09 11/24/09 11/27/09	70-60 87-53 83-65 107-51 87-70	W W	0-0-0 3-2-0 0-4-0 4-1-0 0-1-0	4-7-2 9-5-6 12-0-1 5-4-0 5-3-1	25-5-4 22-3-2 20-0-8 12-3-10 23-2-7	4-2-0 6-5-2 5-7-0 8-5-0 5-3-0	TAVERNARI, 13-4-0 4-6-2 17-5-1 14-4-1 14-7-1	2-3-2 4-4-0 0-1-0 14-5-1 5-3-0	
BRADLEY BRAVES IDAHO STATE at Hawai`i SOUTHERN WEBER STATE at Utah State	11/13/09 11/17/09 11/20/09 11/24/09 11/27/09 12-02-09	70-60 87-53 83-65 107-51 87-70 61-71	W W W L	0-0-0 3-2-0 0-4-0 4-1-0 0-1-0 0-0-0	4-7-2 9-5-6 12-0-1 5-4-0 5-3-1 8-3-0	25-5-4 22-3-2 20-0-8 12-3-10 23-2-7 19-7-2	4-2-0 6-5-2 5-7-0 8-5-0 5-3-0 4-4-1	13-4-0 4-6-2 17-5-1 14-4-1 14-7-1 4-8-1	2-3-2 4-4-0 0-1-0 14-5-1 5-3-0 11-5-1	
BRADLEY BRAVES IDAHO STATE at Hawai`i SOUTHERN WEBER STATE at Utah State vs San Francisco	11/13/09 11/17/09 11/20/09 11/24/09 11/27/09 12-02-09 12/05/09	70-60 87-53 83-65 107-51 87-70 61-71 69-43	W W W L	0-0-0 3-2-0 0-4-0 4-1-0 0-1-0 0-0-0 0-1-0	4-7-2 9-5-6 12-0-1 5-4-0 5-3-1 8-3-0 12-0-0	25-5-4 22-3-2 20-0-8 12-3-10 23-2-7 19-7-2 13-3-6	4-2-0 6-5-2 5-7-0 8-5-0 5-3-0 4-4-1 2-5-2	13-4-0 4-6-2 17-5-1 14-4-1 14-7-1 4-8-1 10-2-0	2-3-2 4-4-0 0-1-0 14-5-1 5-3-0 11-5-1 5-3-0	
BRADLEY BRAVES IDAHO STATE at Hawai`i SOUTHERN WEBER STATE at Utah State vs San Francisco ARIZONA STATE	11/13/09 11/17/09 11/20/09 11/24/09 11/27/09 12-02-09 12/05/09 12/08/09	70-60 87-53 83-65 107-51 87-70 61-71 69-43 81-68	W W W L W	0-0-0 3-2-0 0-4-0 4-1-0 0-1-0 0-0-0 0-1-0 DNP	4-7-2 9-5-6 12-0-1 5-4-0 5-3-1 8-3-0 12-0-0 17-11-3	25-5-4 22-3-2 20-0-8 12-3-10 23-2-7 19-7-2 13-3-6 10-4-6	4-2-0 6-5-2 5-7-0 8-5-0 5-3-0 4-4-1 2-5-2 13-4-0	TAVERNARI, 13-4-0 4-6-2 17-5-1 14-4-1 14-7-1 4-8-1 10-2-0 9-5-4	2-3-2 4-4-0 0-1-0 14-5-1 5-3-0 11-5-1 5-3-0 6-2-0	

## 2009-10 SEASON STATISTICS BYU Cougars Game-by-Game Highs (as of Dec 19, 2009) All games

Opponent	Date	Score	Points	Rebounds	Assists	Steals	Blocked shots
BRADLEY BRAVES	11/13/09	70-60	25-FREDETTE, Jimm	7-HAWS, Tyler	4-FREDETTE, Jimme	2-ABOUO, Charles	1-DAVIES, Brandon ABOUO, Charles HARTSOCK, Noah
IDAHO STATE	11/17/09	87-53	22-FREDETTE, Jimm	7-EMERY, Jackson	6-HAWS, Tyler	3-FREDETTE, Jimme EMERY, Jackson	2-HAWS, Tyler HARTSOCK, Noah
at Hawai`i	11/20/09	83-65	20-FREDETTE, Jimm	7-HARTSOCK, Noah	8-FREDETTE, Jimme	3-EMERY, Jackson	1-EMERY, Jackson HARTSOCK, Noah FREDETTE, Jimmer
SOUTHERN	11/24/09	107-51	16-EMERY, Jackson	8-DAVIES, Brandon	10-FREDETTE, Jimm	5-EMERY, Jackson	1-TAVERNARI, Jonat ABOUO, Charles DAVIES, Brandon
WEBER STATE	11/27/09	87-70	23-FREDETTE, Jimm	7-TAVERNARI, Jonat	7-FREDETTE, Jimme	2-TAVERNARI, Jonat HAWS, Tyler EMERY, Jackson	1-HARTSOCK, Noah ABOUO, Charles FREDETTE, Jimmer
at Utah State	12-02-09	61-71	19-FREDETTE, Jimm	8-TAVERNARI, Jonat	3-MORGAN, JR., La	1-EMERY, Jackson FREDETTE, Jimmer HAWS, Tyler TAVERNARI, Jonat	2-HARTSOCK, Noah
vs San Francisco ARIZONA STATE	12/05/09 12/08/09	69-43 81-68	14-EMERY, Jackson 17-HAWS, Tyler EMERY, Jackson	5-HARTSOCK, Noah 11-HAWS, Tyler	6-FREDETTE, Jimme 6-FREDETTE, Jimme	•	2-HARTSOCK, Noah 1-TAVERNARI, Jonat
at Fresno State	12/12/09	72-67	24-FREDETTE, Jimm	11-HARTSOCK, Noah	7-FREDETTE, Jimme	*	2-MILES, Chris
WAGNER	12/17/09	77-61	16-HAWS, Tyler	8-HARTSOCK, Noah	5-EMERY, Jackson	2-LOYD, JR., Michael FREDETTE, Jimmer	3-HARTSOCK, Noah
EASTERN WASHINGTON	12/19/09	91-34	20-FREDETTE, Jimm	7-HAWS, Tyler EMERY, Jackson	6-FREDETTE, Jimme	3-EMERY, Jackson HAWS, Tyler	2-MILES, Chris HARTSOCK, Noah

#### 2009-10 SEASON STATISTICS BYU Cougars Team High/Low Analysis (as of Dec 19, 2009) All games

## BYU Cougars - TEAM GAME HIGHS

POINTS	107		SOUTHERN (11/24/09)
	91		EASTERN WASHINGTON (12/19/09)
	87		WEBER STATE (11/27/09)
	87		IDAHO STATE (11/17/09)
	83		at Hawai`i (11/20/09)
FIELD GOALS MADE	42		SOUTHERN (11/24/09)
	34		EASTERN WASHINGTON (12/19/09)
	34		at Hawai`i (11/20/09)
FIELD GOAL ATTEMPTS	78		SOUTHERN (11/24/09)
	64		IDAHO STATE (11/17/09)
FIELD GOAL PERCENTAGE	.642	(34-53)	EASTERN WASHINGTON (12/19/09)
	.557	(34-61)	at Hawai`i (11/20/09)
3 PT FIELD GOALS MADE	13	,	SOUTHERN (11/24/09)
	10		at Fresno State (12/12/09)
3 PT FG ATTEMPTS	27		at Fresno State (12/12/09)
	24		IDAHO STATE (11/17/09)
3 PT FG PERCENTAGE	.583	(7-12)	EASTERN WASHINGTON (12/19/09)
	.565	(13-23)	SOUTHERN (11/24/09)
FREE THROWS MADE	28	,	WEBER STATE (11/27/09)
	23		ARIZONA STATE (12/08/09)
FREE THROW ATTEMPTS	33		WEBER STATE (11/27/09)
	30		WAGNER (12/17/09)
FREE THROW PERCENTAGE	1.000	(12-12)	vs San Francisco (12/05/09)
	.920	(23-25)	ARIZONA STATE (12/08/09)
REBOUNDS	48		SOUTHERN (11/24/09)
	47		IDAHO STATE (11/17/09)
ASSISTS	27		SOUTHERN (11/24/09)
	22		WAGNER (12/17/09)
STEALS	17		SOUTHERN (11/24/09)
	11		WEBER STATE (11/27/09)
	11		at Hawai'i (11/20/09)
BLOCKED SHOTS	8		WAGNER (12/17/09)
	7		IDAHO STATE (11/17/09)
TURNOVERS	18		at Fresno State (12/12/09)
	14		vs San Francisco (12/05/09)
FOULS	24		BRADLEY BRAVES (11/13/09)
	21		at Utah State (12-02-09)

#### 2009-10 SEASON STATISTICS BYU Cougars High/Low Analysis (as of Dec 19, 2009) All games

### Opponent - GAME HIGHS

POINTS	71		at Utah State (12-02-09)
	70		WEBER STATE (11/27/09)
	68		ARIZONA STATE (12/08/09)
	67		at Fresno State (12/12/09)
	65		at Hawai`i (11/20/09)
FIELD GOALS MADE	24		at Fresno State (12/12/09)
	24		WEBER STATE (11/27/09)
FIELD GOAL ATTEMPTS	70		WAGNER (12/17/09)
	60		WEBER STATE (11/27/09)
FIELD GOAL PERCENTAGE	.447	(21-47)	ARIZONA STATE (12/08/09)
	.429	(24-56)	at Fresno State (12/12/09)
3 PT FIELD GOALS MADE	9		WEBER STATE (11/27/09)
	8		ARIZONA STATE (12/08/09)
3 PT FG ATTEMPTS	24		WAGNER (12/17/09)
	21		WEBER STATE (11/27/09)
3 PT FG PERCENTAGE	.429	(9-21)	WEBER STATE (11/27/09)
	.400	(8-20)	ARIZONA STATE (12/08/09)
FREE THROWS MADE	23		at Utah State (12-02-09)
	19		at Hawai`i (11/20/09)
FREE THROW ATTEMPTS	28		at Utah State (12-02-09)
	27		at Hawai`i (11/20/09)
	27		BRADLEY BRAVES (11/13/09)
FREE THROW PERCENTAGE	.821	(23-28)	at Utah State (12-02-09)
	.783	(18-23)	ARIZONA STATE (12/08/09)
REBOUNDS	45		WAGNER (12/17/09)
	37		at Utah State (12-02-09)
	37		WEBER STATE (11/27/09)
	37		at Hawai`i (11/20/09)
ASSISTS	15		at Fresno State (12/12/09)
	15		at Utah State (12-02-09)
	15		at Hawai`i (11/20/09)
STEALS	14		at Fresno State (12/12/09)
	8		WEBER STATE (11/27/09)
	8		SOUTHERN (11/24/09)
BLOCKED SHOTS	5		SOUTHERN (11/24/09)
	4		at Utah State (12-02-09)
TURNOVERS	22		SOUTHERN (11/24/09)
	21		at Fresno State (12/12/09)
FOULS	22		WAGNER (12/17/09)
	22		WEBER STATE (11/27/09)
	22		BRADLEY BRAVES (11/13/09)

#### 2009-10 SEASON STATISTICS BYU Cougars High/Low Analysis (as of Dec 19, 2009) All games

### BYU Cougars - GAME LOWS

POINTS	61		at Utah State (12-02-09)
	69		vs San Francisco (12/05/09)
	70		BRADLEY BRAVES (11/13/09)
	72		at Fresno State (12/12/09)
	77		WAGNER (12/17/09)
FIELD GOALS MADE	21		at Utah State (12-02-09)
	22		BRADLEY BRAVES (11/13/09)
FIELD GOAL ATTEMPTS	49		vs San Francisco (12/05/09)
	51		WEBER STATE (11/27/09)
FIELD GOAL PERCENTAGE	.389	(21-54)	at Utah State (12-02-09)
	.400	(22-55)	BRADLEY BRAVES (11/13/09)
3 PT FIELD GOALS MADE	2		WAGNER (12/17/09)
	6		at Hawai`i (11/20/09)
	6		at Utah State (12-02-09)
3 PT FG ATTEMPTS	12		WAGNER (12/17/09)
	12		EASTERN WASHINGTON (12/19/09)
3 PT FG PERCENTAGE	.167	(2-12)	WAGNER (12/17/09)
	.333	(6-18)	at Utah State (12-02-09)
	.333	(8-24)	IDAHO STATE (11/17/09)
FREE THROWS MADE	8	(- /	at Fresno State (12/12/09)
	9		at Hawai`i (11/20/09)
FREE THROW ATTEMPTS	11		at Hawai`i (11/20/09)
	11		SOUTHERN (11/24/09)
FREE THROW PERCENTAGE	.571	(8-14)	at Fresno State (12/12/09)
	.633	(19-30)	WAGNER (12/17/09)
REBOUNDS	27	(1000)	at Hawai`i (11/20/09)
	27		vs San Francisco (12/05/09)
ASSISTS	8		at Utah State (12-02-09)
	11		BRADLEY BRAVES (11/13/09)
STEALS	4		at Utah State (12-02-09)
312/123	5		BRADLEY BRAVES (11/13/09)
BLOCKED SHOTS	1		ARIZONA STATE (12/08/09)
BEGORES ONO 10	3		BRADLEY BRAVES (11/13/09)
	3		at Hawai`i (11/20/09)
	3		SOUTHERN (11/24/09)
	3		WEBER STATE (11/27/09)
	3		at Utah State (12-02-09)
TURNOVERS	6		ARIZONA STATE (12/08/09)
IUNIVUENS	9		IDAHO STATE (11/17/09)
	9		at Utah State (12-02-09)
FOULS	10		` ,
FOULS	10		SOUTHERN (11/24/09)
	14		EASTERN WASHINGTON (12/19/09)

#### 2009-10 SEASON STATISTICS BYU Cougars High/Low Analysis (as of Dec 19, 2009) All games

## Opponent - GAME LOWS

POINTS	34		EASTERN WASHINGTON (12/19/09)
	43		vs San Francisco (12/05/09)
	51		SOUTHERN (11/24/09)
	53		IDAHO STATE (11/17/09)
	60		BRADLEY BRAVES (11/13/09)
FIELD GOALS MADE	13		EASTERN WASHINGTON (12/19/09)
	16		vs San Francisco (12/05/09)
FIELD GOAL ATTEMPTS	46		vs San Francisco (12/05/09)
	47		ARIZONA STATE (12/08/09)
FIELD GOAL PERCENTAGE	.271	(13-48)	EASTERN WASHINGTON (12/19/09)
	.304	(17-56)	IDAHO STATE (11/17/09)
3 PT FIELD GOALS MADE	1	, ,	EASTERN WASHINGTON (12/19/09)
	2		vs San Francisco (12/05/09)
3 PT FG ATTEMPTS	7		EASTERN WASHINGTON (12/19/09)
	9		IDAHO STATE (11/17/09)
3 PT FG PERCENTAGE	.143	(1-7)	EASTERN WASHINGTON (12/19/09)
	.182	(2-11)	vs San Francisco (12/05/09)
FREE THROWS MADE	7	` '	SOUTHERN (11/24/09)
	7		EASTERN WASHINGTON (12/19/09)
FREE THROW ATTEMPTS	13		SOUTHERN (11/24/09)
	16		EASTERN WASHINGTON (12/19/09)
FREE THROW PERCENTAGE	.438	(7-16)	EASTERN WASHINGTON (12/19/09)
	.474	(9-19)	vs San Francisco (12/05/09)
REBOUNDS	17		EASTERN WASHINGTON (12/19/09)
	27		ARIZONA STATE (12/08/09)
ASSISTS	6		EASTERN WASHINGTON (12/19/09)
	8		IDAHO STATE (11/17/09)
	8		SOUTHERN (11/24/09)
STEALS	2		ARIZONA STATE (12/08/09)
	4		at Hawai`i (11/20/09)
	4		vs San Francisco (12/05/09)
BLOCKED SHOTS	0		vs San Francisco (12/05/09)
	1		IDAHO STATE (11/17/09)
	1		EASTERN WASHINGTON (12/19/09)
TURNOVERS	9		at Utah State (12-02-09)
	12		ARIZONA STATE (12/08/09)
FOULS	13		SOUTHERN (11/24/09)
	15		at Fresno State (12/12/09)

#### 2009-10 SEASON STATISTICS BYU Cougars Player High/Low Analysis (as of Dec 19, 2009) All games

## BYU Cougars - INDIVIDUAL GAME HIGHS

Points	25		FREDETTE, Jimmer vs BRADLEY BRAVES (11/13/09)
	24		FREDETTE, Jimmer at Fresno State (12/12/09)
	23		FREDETTE, Jimmer vs Weber State (11/27/09)
	22		FREDETTE, Jimmer vs Idaho State (11/17/09)
	20		FREDETTE, Jimmer vs Eastern Washington (12/19/09)
	20		FREDETTE, Jimmer at Hawai'i (11/20/09)
Field Goals Made	9		FREDETTE, Jimmer at Hawai'i (11/20/09)
	8		FREDETTE, Jimmer at Fresno State (12/12/09)
Field Goal Att.	18		TAVERNARI, Jonathan vs BRADLEY BRAVES (11/13/09)
	16		FREDETTE, Jimmer at Fresno State (12/12/09)
FG Pct (min 5 made)	1.000	(5-5)	DAVIES, Brandon vs Eastern Washington (12/19/09)
,	.857	(6-7)	EMERY, Jackson vs Eastern Washington (12/19/09)
3-Point FG Made	5	(- )	EMERY, Jackson vs Arizona State (12/08/09)
	5		EMERY, Jackson vs Idaho State (11/17/09)
3-Point FG Att.	9		EMERY, Jackson vs Arizona State (12/08/09)
	8		FREDETTE, Jimmer at Fresno State (12/12/09)
	8		EMERY, Jackson vs Idaho State (11/17/09)
	8		TAVERNARI, Jonathan vs BRADLEY BRAVES (11/13/09)
3-Pt FG Pct (min 2 made)	1.000	(2-2)	HAWS, Tyler vs Eastern Washington (12/19/09)
5 1 1 1 6 1 6 (mm 2 made)	1.000	(2-2)	LOYD, JR., Michael vs Southern (11/24/09)
	1.000	(2-2)	FREDETTE, Jimmer vs Southern (11/24/09)
	1.000	(2-2)	ABOUO, Charles vs Southern (11/24/09)
	1.000	(2-2)	LOYD, JR., Michael at Hawai'i (11/20/09)
	1.000	(2-2)	LOYD, JR., Michael vs BRADLEY BRAVES (11/13/09)
Free Throws Made	12	( <i>L L</i> )	FREDETTE, Jimmer vs BRADLEY BRAVES (11/13/09)
Tice Tillows Made	10		FREDETTE, Jimmer vs Weber State (11/27/09)
Free Throw Att.	14		FREDETTE, Jimmer vs BRADLEY BRAVES (11/13/09)
rice mow rut.	10		FREDETTE, Jimmer vs Weber State (11/27/09)
FT Pct (min 3 made)	1.000	(10-10)	FREDETTE, Jimmer vs Weber State (11/27/09)
1 1 ot (min o made)	1.000	(8-8)	FREDETTE, Jimmer vs Arizona State (12/08/09)
	1.000	(6-6)	HAWS, Tyler vs Arizona State (12/08/09)
	1.000	(6-6)	FREDETTE, Jimmer at Utah State (12-02-09)
	1.000	(5-5)	FREDETTE, Jimmer vs Eastern Washington (12/19/09)
	1.000	(4-4)	TAVERNARI, Jonathan vs Arizona State (12/08/09)
	1.000	(4-4)	FREDETTE, Jimmer vs San Francisco (12/05/09)
	1.000	(4-4)	DAVIES, Brandon vs Weber State (11/27/09)
	1.000	(4-4)	HAWS, Tyler at Hawai'i (11/20/09)
	1.000	(3-3)	HAWS, Tyler vs Wagner (12/17/09)
Rebounds	1.000	(0-0)	HARTSOCK, Noah at Fresno State (12/12/09)
repourds	11		HAWS, Tyler vs Arizona State (12/08/09)
Assists	10		FREDETTE, Jimmer vs Southern (11/24/09)
A551515	8		FREDETTE, Jimmer at Hawai'i (11/20/09)
Steals	5		EMERY, Jackson vs Southern (11/24/09)
Sieals	4		EMERY, Jackson at Fresno State (12/12/09)
	4		EMERY, Jackson vs San Francisco (12/05/09)
Blocked Shots	4 3		FREDETTE, Jimmer vs Southern (11/24/09) HARTSOCK, Noah vs Wagner (12/17/09)
DIOCKER OLIOIS	2		HARTSOCK, Noah vs Eastern Washington (12/19/09)
			MILES, Chris vs Eastern Washington (12/19/09)
	2		
	2		EMERY, Jackson vs Wagner (12/17/09)
	2		MILES, Chris at Fresno State (12/12/09)
	2		HARTSOCK, Noah vs San Francisco (12/05/09)
	2		HARTSOCK, Noah at Utah State (12-02-09)

	2	HAWS, Tyler vs Idaho State (11/17/09)
	2	HARTSOCK, Noah vs Idaho State (11/17/09)
Turnovers	7	FREDETTE, Jimmer at Fresno State (12/12/09)
	5	FREDETTE, Jimmer vs San Francisco (12/05/09)
Fouls	4	HARTSOCK, Noah vs Wagner (12/17/09)
	4	MILES, Chris vs Arizona State (12/08/09)
	4	MILES, Chris vs San Francisco (12/05/09)
	4	MILES, Chris at Utah State (12-02-09)
	4	EMERY, Jackson at Utah State (12-02-09)
	4	ABOUO, Charles at Utah State (12-02-09)
	4	TAVERNARI, Jonathan vs Weber State (11/27/09)
	4	EMERY, Jackson vs Weber State (11/27/09)
	4	EMERY, Jackson vs Idaho State (11/17/09)
	4	HAWS, Tyler vs Idaho State (11/17/09)
	4	DAVIES, Brandon vs BRADLEY BRAVES (11/13/09)
	4	EMERY, Jackson vs BRADLEY BRAVES (11/13/09)

### 2009-10 SEASON STATISTICS BYU Cougars Opponent High/Low Analysis (as of Dec 19, 2009) All games

### **OPPONENT INDIVIDUAL GAME HIGHS**

Points	23		LILLARD, Damian vs Weber State (11/27/09)
	22		Glasser, Derek vs Arizona State (12/08/09)
	22		Quayle, Jared at Utah State (12-02-09)
	21		Smith, Greg at Fresno State (12/12/09)
	16		Seay, Sylvester at Fresno State (12/12/09)
	16		HUGHEY, Lindsey vs Weber State (11/27/09)
	16		Roberts, Chris vs BRADLEY BRAVES (11/13/09)
Field Goals Made	8		Smith, Greg at Fresno State (12/12/09)
	8		LILLARD, Damian vs Weber State (11/27/09)
Field Goal Att.	17		WILLIAMS, Jazz vs Southern (11/24/09)
	16		Smith, Greg at Fresno State (12/12/09)
	16		LILLARD, Damian vs Weber State (11/27/09)
FG Pct (min 5 made)	.714	(5-7)	DIARRA, Moustapha vs San Francisco (12/05/09)
	.714	(5-7)	Mayen, Adhar at Hawai'i (11/20/09)
	.714	(5-7)	Roberts, Chris vs BRADLEY BRAVES (11/13/09)
3-Point FG Made	4		Kuksiks, Rihards vs Arizona State (12/08/09)
	4		LILLARD, Damian vs Weber State (11/27/09)
	4		HUGHEY, Lindsey vs Weber State (11/27/09)
3-Point FG Att.	8		CONRAD, Ryan vs Wagner (12/17/09)
	8		Kuksiks, Rihards vs Arizona State (12/08/09)
	8		LILLARD, Damian vs Weber State (11/27/09)
3-Pt FG Pct (min 2 made)	.800	(4-5)	HUGHEY, Lindsey vs Weber State (11/27/09)
,	.667	(2-3)	CALOIARO, Angelo vs San Francisco (12/05/09)
	.667	(2-3)	Thompson, Hiram at Hawai`i (11/20/09)
Free Throws Made	11	, ,	Quayle, Jared at Utah State (12-02-09)
	7		Glasser, Derek vs Arizona State (12/08/09)
	7		Thompson, Hiram at Hawai'i (11/20/09)
Free Throw Att.	13		Quayle, Jared at Utah State (12-02-09)
	8		Glasser, Derek vs Arizona State (12/08/09)
	8		BLACKWELL, Perris vs San Francisco (12/05/09)
	8		Roberts, Chris vs BRADLEY BRAVES (11/13/09)
FT Pct (min 3 made)	1.000	(7-7)	Thompson, Hiram at Hawai`i (11/20/09)
	1.000	(6-6)	FORBES, Jeffrey vs Eastern Washington (12/19/09)
	1.000	(6-6)	Maniscalco, Sam vs BRADLEY BRAVES (11/13/09)
	1.000	(5-5)	George, Paul at Fresno State (12/12/09)
	1.000	(4-4)	Bendall, Nate at Utah State (12-02-09)
	1.000	(3-3)	Wesley, Tai at Utah State (12-02-09)
	1.000	(3-3)	LILLARD, Damian vs Weber State (11/27/09)
	1.000	(3-3)	Warren, Andrew vs BRADLEY BRAVES (11/13/09)
Rebounds	11		MONROE, Demetrius vs Idaho State (11/17/09)
	10		Bendall, Nate at Utah State (12-02-09)
	10		Balocka, Petras at Hawai'i (11/20/09)
Assists	7		WALLS, Nick vs Southern (11/24/09)
	5		George, Paul at Fresno State (12/12/09)
	5		Glasser, Derek vs Arizona State (12/08/09)
	5		Williams, Pooh at Utah State (12-02-09)
	5		Thompson, Hiram at Hawai'i (11/20/09)
Steals	6		George, Paul at Fresno State (12/12/09)
	3		GIBBS, Alden vs Eastern Washington (12/19/09)
	3		Shepp, Steven at Fresno State (12/12/09)
	3		Sperling, Brandon at Fresno State (12/12/09)
	3		LILLARD, Damian vs Weber State (11/27/09)
Blocked Shots	2		MORRIS,Trevor vs Weber State (11/27/09)

	2	DOGGETT,Quinton vs Southern (11/24/09)
Turnovers	7	Seay, Sylvester at Fresno State (12/12/09)
	6	WALLS,Nick vs Southern (11/24/09)
	6	Thompson, Hiram at Hawai`i (11/20/09)
Fouls	5	GRIFFIN, Laron vs Eastern Washington (12/19/09)
	5	George, Paul at Fresno State (12/12/09)
	5	Abbott, Ty vs Arizona State (12/08/09)
	5	Bendall, Nate at Utah State (12-02-09)