No. 21 All-Time Victories NCAA Division I • 2 National Titles (NIT 1951, 1966) • 28 Regular Season Conference Titles • 24 NCAA Tournaments • 10 NIT Appearances 1 National Player of the Year • 2 Basketball Hall of Fame Inductees • 43 All-America Citations • 44 NBA Draft Selections • 109 All-Conference Citations

# BYU COUGAR BASKETB Game 20 — No. 14/13 BYU vs. Wyoming

#### 2009-10 SCHEDULE

NOVEMBER		
5 (Thu.) 10 (Tue.) 13 (Fri.) 17 (Tue.) 20 (Fri.) 24 (Tue.)	Trinity Western (Exh-BYUTV) Central Wash. (Exh-BYUTV) Bradley^ (The Mtn.) Idaho State © Hawai' (KFVE - TV) Southern Weber State (The Mtn.)	W, 74-56 W, 82-46 W, 70-60 W, 87-53 W, 83-65 W, 107-51 W, 87-70
DECEMBER		
5 (Sat.)	© Utah State (The CW3O) vs. San Francisco (BYUTV/KJZZ) Solutions Arena)	L, 61-71 W, 69-43
12 (Sat.) 17 (Thu.) 19 (Sat.) 22 (Tue.) 23 (Wed.)	Arizona State (The Mtn.) @ Fresno State (KJZZ) Wagner* (BYUTV) Eastern Washington* (BYUTV) vs. Nevda~ (BYUTV) vs. Nebraska~ (BYUTV) @ Arizona# (FCS)	W, 81-68 W, 72-67 W, 77-61 W, 91-34 W, 110-104 W, 88-66 W, 99-69
6 (Wed.) 9 (Sat.) 13 (Wed.) 16 (Sat.) 20 (Wed.) 23 (Sat.) 27 (Wed.)	Eastern New Mexico UNLV (The Mtn.) © UTEP (CBS C) © Air Force (The Mtn.) Colorado State (The Mtn.) Wyoming (The Mtn.) © San Diego State (The Mtn.) © New Mexico (The Mtn.) Utah (The Mtn.)	W, 95-49 W, 77-73 W, 83-77 W, 67-49 W, 91-47 6 p.m. 7 p.m. 8 p.m. 7 p.m.
6 (Sat.) 13 (Sat.) 17 (Wed.) 20 (Sat.) 24 (Wed.)	TCU (The Mtn.) © UNLV (VERSUS) Air Force (The Mtn.) © Colorado State (The Mtn.) © Wyoming (The Mtn.) San Diego State (CBS C) New Mexico (VERSUS)	7 p.m. 1 p.m. 4 p.m. 6 p.m. 4 p.m. 7 p.m. 2 p.m.
6 (Sat.) 10-13	© Utah (CBS C) © TCU (The Mtn.) © MWC Basketball Tournament (The Mtn./CBS C/VERSUS)	7 p.m. 5 p.m. TBA
^ Mountain	West-Missouri Valley Challenge	

#### Las Vegas Classic - Marriott Center

Las Vegas Classic - Orleans Arena

# Fiesta Bowl Classic

#### **BYU'S PROBABLE STARTERS**

## **COUGARS TO HOST WYOMING ON WEDNESDAY**

No. 14/13 BYU men's basketball (18-1, 3-0 MWC) will look to keep its perfect MWC record and 13-game winning streak intact when it hosts Wyoming on Wednesday, Jan. 16, at 6 p.m. MST. The game can be heard live on KSL Newsradio beginning with the pregame show at 5 p.m. MST on 102.7 FM and 1160 AM or via the Internet at KSL.com. The game will be televised live on The Mtn.

#### **IIP NFXT**

The Cougars hit the road for a conference matchup with San Diego State on Saturday, Jan. 23, at 7 p.m. PST. Listen to the game live on the radio beginning with the pregame show at 6 p.m. PST on KSL Newsradio 102.7 FM and 1160 AM or via the Internet at KSL.com. The game will be televised live on The Mtn.

#### **COUGAR OUICK HITS**

- Jimmer Fredette set BYU single-game records with 49 points and nine threes against Arizona in the Fiesta Bowl Classic in Tucson, Ariz., at the McKale Center. BYU handed Arizona its worst loss at the McKale Center, 99-69. – Jimmer Fredette was named MVP of the HoopTV Las Vegas Classic after averaging 28.5 points, 5.0 assists and 2.0 steals in wins over Nevada and Nebraska. Jackson Emery (24.0 ppg, 5.0 rpg, 3.0 apg, 3.0 spg) and Tyler Haws (13.5 ppg, 3.5 rpg) earned all-tournament honors.

- Fredette is 31st all-time in scoring at BYU with 1,119 career points. He leads the conference in scoring at 19.9 points per game. He is also 15th at BYU in career assists with 283 and 12th in steals with 103.

- Two-time MWC Coach of the Year Dave Rose has guided BYU to three-straight MWC regular season titles and three-straight trips to the NCAA Tournament. Under Rose, BYU also has four-straight 20-win seasons and fourstraight postseason appearances. At 115-35 (.767) overall, he is BYU's all-time leader in winning percentage. — Senior forward Jonathan Tavernari became BYU's all-time leader in three-pointers with two treys vs. San Francisco to give him 214. He is now at 232 after hitting two vs. Colorado State. He is also climbing the lists for points (16th with 1,352) and steals (4th with 138).

- Tavernari is on pace to become the BYU player with the most wins in a career. Since his freshman campaign, he has been a part of 91 Cougar wins, six behind former teammate Lee Cummard (2005-09), who was a part of 97 BYU wins, and three behind Russell Larson, who was a part of 94 wins (1991-95).

**BYU GAME #20 FAST FACTS** No. 14/13 BYU (18-1. 3-0) VS. Wyoming (8-10, 1-3) Wednesday, Jan. 20, 2010 Marriott Center (22,700) Provo. Utah 6 p.m. MST Coaches. .... BYU, Dave Rose (115-35 in fifth season; same overall) Schrover (39-42 in third season: 74-89 in sixth

vvyorning, meach och over (03-42 in uni a season, 74-03 in skut season over anj
Series BYU leads 101–69, including a regular season sweep in 2008-09
TVLive on The Mtn. (Tim Neverett, play-by-play; Blaine Fowler, game analysis)
Radio KSL Newsradio (102.7 FM/1160 AM and online at KSL.com) and the Cougar Sports Network
(5 p.m. MST pregame show — Greg Wrubell, play-by-play, Mark Durrant, game analysis)
Web Live stats links are available on the basketball schedule page at
www.byucougars.com/basketball_m/

POS.	#	NAME	HT.	WT.	YR.	HOMETOWN / LAST TEAM	PPG	RPG	NOTE
G	32	Jimmer Fredette	6-2	195	Jr.	Glens Falls, N.Y. / Glens Falls HS	19.9	2.8	Scored 21 points and added 4 assists vs. Colorado State
G	4	Jackson Emery	6-3	185	Jr.	Alpine, Utah / Lone Peak HS	12.9	4.1	At Air Force had 21 points, 5 boards, 3 assists, 1 block and 2 steals
G	23	Tyler Haws	6-5	200	Fr.	Alpine, Utah / Lone Peak HS	11.5	4.6	Has 12 double-figure scoring games
F	34	Noah Hartsock	6-8	215	So.	Bartlesville, Okla. / Bartlesville HS	6.7	4.8	Blocked a career-best 4 shots, added 6 pts, 3 boards vs. Colorado St.
F/C	54	Chris Miles	6-11	235	Sr.	Provo, Utah / Timpview HS	5.8	3.5	Scored 8 points, had 2 boards and 1 block at Air Force
OFF 1	THE B	ENCH							
F	0	Brandon Davies	6-9	230	Fr.	Provo, Utah / Provo HS	6.4	3.2	Had 8 points, 4 rebounds and 1 block vs. Colorado State
G/F	1	Charles Abouo	6-5	210	So.	Abidjan, Cote d'Ivoire/ Brewster Academy	4.1	2.8	Had 10 points and a career-best 8 rebounds vs. Colorado State
G	2	Lamont Morgan, Jr.	5-10	170	Sr.	Pomona, Calif. / Saddleback CC	2.1	0.8	Scored 5 points vs. Colorado State, is shooting .779 from three
G	10	Michael Loyd, Jr.	6-1	170	So.	Las Vegas, Nev. / Palo Verde HS	4.6	1.2	Scored 4 points vs. Colorado State
F	12	Logan Magnusson	6-6	210	Jr.	Heber City, Utah / Salt Lake CC	0.9	1.2	Scored a career-high 6 points vs. Eastern New Mexico
G/F	13	Brock Zylstra	6-6	205	Fr.	La Verne, CA / Bonita HS	0.9	0.8	Had career-highs of 5 points and 5 rebounds vs. Eastern New Mexico
F/C	15	James Anderson	6-10	230	So.	Page, Ariz. / Page HS	1.2	1.2	Posted season highs of 7 points and 5 boards vs. Wagner
F	45	Jonathan Tavernari	6-6	215	Sr.	Sao Bernardo, Brazil / Bishop Gorman HS	10.3	4.9	Posted 14 points and 4 steals vs. Colorado State

# **Opponent Info**

2-15-01

3-9-01

2-2-02

2-8-03

3-6-03

1-19-04 2-14-04

3-11-04 1-17-05

2-12-05

1-18-06

2-18-06

1-16-07

2-6-07

3-9-07

2-2-08

3-5-08

1-31-09

3-4-09

2-28-02

Wyoming

Wyoming

Wvomina

vs. Wyoming^

at Wyoming

at Wyoming

Wyoming at Wyoming

vs. Wyoming^

at Wyoming

at Wyoming

at Wyoming

at Wyoming

Wyoming Wyoming at Wyoming

vs. Wyoming^

^MWC Tournament

Wvomina

Wyoming

Wvomina

79-63

77-66

85-70

60-76

74-66

69-50

78-64

67-53

79-74

71-83

58-59

80-67

74-68

89-81

77-73

96-84

73-63

78-61

84-60

78-68

Ŵ

W

Ŵ

L W

W

Ŵ W

Ŵ

L

L Ŵ

Ŵ

W

Ŵ

Ŵ

Ŵ

Ŵ

Ŵ

w

**BYU SERIES RECORD VS. WYOMING** Overall Series Record: BYU leads 101-69 BYU Record in Provo: 64-14 (32-5 in the Marriott Center) BYU Record in Laramie: 32-53 (14-14 in Arena Auditorium) BYU Record at Neutral Sites: 5-2 BYU Record under Dave Rose: 9-0 BYU Record in Overtime Games: 1-3\* (all in Laramie) \*O-1 in 2OT games (1981 in Laramie, 84-86) Last Overtime Game: 1981, lost in Laramie, 84-86 (20T) Longest BYU Win Streak: 12 (1972-77) Longest Wyoming Win Streak: 9 (1942-46) Largest BYU Margin of Victory: 35, 78-43 in 1966 Largest Wyoming Margin of Victory: 32, 63-31 in 1931 Most Points Scored by BYU: 102 in 1965 Most Points Scored by Wyoming: 107 in 1966 (games since 1975) 2-8-75 Wvomir Wyoming at Wyoming 75-73 W 3-7-75 W 67-64 2-6-76 at Wyoming 94-80 Ŵ 3-6-76 Ŵ Wyoming 82-60 1-15-77 97-64 W Wyoming at Wyoming 2-10-77 82-72 W 82-89 1-12-78 at Wyoming L. Ŵ 2-11-78 76-56 Wyoming 1-27-79 2-22-79 at Wyoming (OT) 69-71 L W 78-73 Wyoming 1-18-80 Wyoming 53-56 L 2-23-80 at Wyoming 39-30 W 1-24-81 Wyoming at Wyoming (20T) 84-70 W 84-86 2-26-81 L 1-9-82 1-23-82 42-61 25-27 at Wyoming L L Wyoming 1-22-83 at Wyoming 82-64 W 3-12-83 Wyoming 54-41 W 1-26-84 74-61 Wvomina 1-25-84 at Wyoming 55-56 L Wyoming at Wyoming 78-65 66-78 Ŵ 1.24.85 2-28-85 L at Wyoming 2-20-86 56-66 L 3-1-86 Wyoming Wyoming 62-65 L W 1-3-87 77-74 at Wyoming at No. 12 Wyoming No. 18 Wyoming 2-21-87 67-63 W 1-15-88 83-67 Ŵ Ŵ 2-11-88 78-69 2-23-89 at Wyoming 65-72 L W Wyoming at Wyoming 3-2-89 71-67 1-20-90 65-60 Ŵ 2-22-90 Wyoming 75-64 W 1-19-91 at Wyoming 80-86 L 1-26-91 Wyoming 72-77 L 1-16-92 Wyoming 68-59 W 1-23-92 at Wyoming at Wyoming 67-72 77-64 1-30-93 Ŵ 2-6-93 Wyoming 75-62 W 1-27-94 Wyoming at Wyoming 82-66 Ŵ 2-3-94 65-79 \٨/ 1-21-95 at Wyoming 58-52 78-72 2-11-95 Wvomina W 1-18-96 Wyoming 84-75 Ŵ 2-10-96 at Wyoming 81-71 W 1-4-97 at Wyoming 61-89 L 2-8-97 Wyoming 60-72 L Wyoming at Wyoming \٨/ 1-15-98 60-41 2-14-98 54-77 1-20-00 Wyoming 87-78 W 2-26-00 at Wyoming 70-85 L 1-22-01 at Wyoming 78-85 L

#### LOOKING AT WYOMING

Wyoming is 8-10 overall and 1-3 in Mountain West Conference action with a home win against San Diego State, home losses to Colorado State and New Mexico and a loss at TCU. Sophomore forward Afam Muojeke leads the team and is second in the MWC in scoring at 17.9 points per game. He adds 4.1 boards per game and leads the team with an .835 free throw percentage and 29 threes. A.J. Davis is second on the team at 11.1 ppg and Djibril Thiam (10.2) and Adam Waddell (10.5) also add double-figure averages. JayDee Luster leads the team with 4.5 assists per game while Davis leads with 32 steals. As a team Wyoming averages 78.1 points per game and shoots .447 from the field, .271 from three and .726 from the free throw line. Their opponents average 74.6 points and shoot .429. The Cowboys are out-rebounded by an average of 36.8-37.1. Heath Schroyer is in his third season at the helm and he owns a 39-42 mark with Wyoming.

#### WYOMING'S PROBABLE STARTERS

Pos.	#	Name	Ht.	Wt.	Yr.	PPG	RPG
F	11	Afam Muojeke	6-8	210	So.	17.9	4.1
F	25	Djibril Thiam	6-10	210	Jr.	10.2	4.9
С	15	Adam Waddel	6-10	225	So.	10.5	5.6
G	1	JayDee Luster	5-9	160	So.	5.6	3.2
G	2	Arthur Bouedo	6-4	180	So.	5.5	0.8

#### WYOMING'S LAST OUTING — WYOMING FALLS LATE TO NEW MEXICO. 70-68

LARAMIE, Wyo. (AP) - A.J. Hardeman scored a career-high 18 points as New Mexico held off Wyoming 70-68 on Saturday. The Lobos (16-3, 2-2 Mountain West) took advantage of three straight Wyoming turnovers after the score was tied at 58, scoring six straight points, and never trailed again. Until that point, there were four ties and seven lead changes in the second half. Afam Muojeke led the Cowboys (8-10, 1-3) with 16 points. Adam Waddell and Diibril Thiam added 11 each. Phillip McDonald and Darrington Hobson both scored 15 points for New Mexico. Wyoming still had a chance in the final minute of the game, trailing by three and in possession of the basketball, but Muojeke was called for an offensive foul. The Lobos hit four free throws in the final 30 seconds to clinch the win.

#### SERIES NOTES

BYU and Wyoming play for the 171st time on Wednesday with the Cougars leading the overall series 101-69. BYU is 9-0 against the Cowboys under Rose. The Cougars won 84-60 at home and 78-68 at Wyoming last season. BYU is 64-14 at home (32-5 in the Marriott Center) against Wyoming and has won the last four home games against the Cowboys.

#### COMPARING THE STATS — BYU VS. WYOMING

Season Averages Overall	BYU	WYOMING
Points Scored/Game	83.9	78.1
Points Allowed/Game	61.8	74.6
Rebounds/Game	37.8	36.8
Assists/Game	17.1	12.2
Steals/Game	8.4	9.9
Blocks/Game	4.0	4.8
Turnovers	12.6	16.5
FG Percentage	.513	.447
FG Percentage Defense	.386	.429
3FG Percentage	.420	.271
3FG/Game	7.8	4.7
3FG Percentage Defense	.306	.323
FT Percentage	.777	.726

# **Opponent Info**

# 2009-10 BYU Men's Basketball

## BYU vs. Wyoming • Jan. 31, 2009

1/31/09 4:05 pm at Ma VISITORS: Wyoming 14-7,	irriott	Center				UU	H									
## Player OO OGIRRI, Seen 11 MUDURKE, Afam 15 WADDEL, Adam 21 JOHNSON, Tyson 23 EWING, Brandon 13 LINSKENS, Mikhail 25 THAM, Djöril 32 DIAKTE, Mikhamoud 51 DAVIS, AJ, TEAM Totals	fi * 8 * 1 * 2 * 3 0 0 0 0	3 10 3 13 1 3 1 12	230010000	3-pt fga 6 0 5 0 0 0	ft 120580200	fta 2 2 7 10 2 0 2 2 0 2 2 5	0 3 0 0	de 0 5 2 2 6 0 2 0 0 5	0 7 4 3 6 0 5 0 6	ds 4 1 2 2 2 0 2 0 1 14	tp 9 17 2 13 15 0 4 0 0	0 2 8 0 0 0 0	5 0 3 0 1 0 0	blk 0 0 0 0 0 0	1 0 0 0 0 0 0	min 38 37 18 27 40 8 25 2 5 200
TOTAL FG% 3-Pt. FG% F Throw %	1st I	Half: 9- Half: 2- Half: 7-	10	20.0%	2ni	d Hal	f: 4-	9 4 4	.4%	Gar	me: 3	31.6	%	RE		ALL NDS
HOME TEAM: BYU Cougan ### Player 30 DUMMAPD.Les 45 TAVERNARI, Jonathar 54 MILES, Chris 10 ABDUC Jonaries 32 RPEDETE, Jimmer 20 MDRBAN, JR. Lamo 21 MDRBAN, JR. Lamo 25 ROSE, Archie 15 ANDERSON, Janes 15 ANDERSON, Janes 15 ANDERSON, Janes 15 ANDERSON, Janes 17 TOTAL F0% 1st Half. 1 3PR. F0% 1st Half. 1	t f 7 f 7 nf 2 g 1 g 1 t 2 8-34 -12 3	ot-fg g fga 7 12 2 8 5 8 1 4 11 13 2 4 1 13 2 4 1 13 2 3 4 5 34 60 52.9% 3.3%	fg 1 0 4 0 0 0 0 0 6	3-pt fga 4 5 0 1 6 0	ft 2 0 2 0 2 1 0 0 3 10 laif: ;;	2 4 0 2 2 0 2 5 17 16-2 2-5 4	66 10.0	de 8 4 2 3 1 0 1 3 29 1.5% %	1 4 3 36	pf 0 4 3 2 2 2 2 2 3 4 22 3 4 22 3 4	0 4 11 84 ie: 56 ie: 33	3 0 4 2 0 1 20 5.7%		0 0 1 4 DE	2 2 2 2 2 2 2 2 2 2 2 2 2 2 2 2 2 2 2	min 35 23 30 15 26 6 7 21 200 ALL NDS
Officialis: Scott Thomley, La Technical fouls: Wyoming/ Attendance: 18347 Score by Penods Wyoming BYU Cougars Points in the paint.WY 12. 2nd chance points.WY 22. Bench points-WY 452Y 20 Lass FG-WY 2nd0145, B' Largest lead-WY None, BY	Arry S None. 1st 27 43 BY 31 BY 31 Scor Y 2nd	pauldin BYU C 2nd 33 41 B. Point Fast br re tied- I-02:04	ts of eak	lartin I ars-No 60 84 f turno points nes. Le	Cota ine. overs -WY	⊱WY 4,B\	13	BY 2	25.				-			

#### LAST YEAR VS. WYOMING AT BYU — FREDETTE LEADS BYU TO WIN OVER WYOMING

PROVO, Utah (Jan. 31, 2009) - The BYU men's basketball team ran to an 84-60 win against the Wyoming Cowboys on Saturday in the Marriott Center. With the win the Cougars improve to 16-5 on the season and 4-3 in Mountain West Conference play. Sophomore Jimmer Fredette led all scorers with a career-high 28 points, while Lee Cummard, Chris Miles and Noah Hartsock also scored in double-figures, with 17, 12 and 11 points, respectively. The Cougars quickly jumped out to an 8-2 lead to begin the game after Fredette's second three-pointer in the first two minutes. BYU steadily increased its lead with makes by Miles and Charles Abouo, who recorded his first career start as a Cougar. Fredette continued to dominate offensively, as he scored a total of 19 points in the first half-also a career high. His steal and fast-break layup gave BYU a 32-12 lead. With 5:28 remaining in the half, the sophomore took advantage of a Wyoming turnover and recorded his fourth dunk of the season. As the first half wound down Jonathan Tavernari scored his first points of the game off a three-point make. Hartsock's layin with 1:13 remaining until the break sent the Cougars into the lockerroom with a 43-27 halftime lead. Coming out of the break the Cowboys scored off three makes from beyond-the-arc to attempt an early comeback, but the Cougars continued putting points on the board. After a 1-for-2 trip to the free-throw line. Hartsock connected on a 10-foot jumper. The freshman also saved a ball from rolling out-of-bound, passing to Cummard who laid it in for two points. With just under eight minutes remaining in the game, a steal by Cummard set up a fast break opportunity as Tavernari scored to give BYU the 70-49 lead. Multiple trips to the free-throw line for Wyoming could not make up for the hot shooting by BYU as it went on a 12-0 run late in the game. The Cowboys' Brandon Ewing made four free throws to end the game.

#### WHAT WAS SAID AFTER THE GAME ...

# BYU Head Coach Dave Rose

— "Our preparation was really good the last two days. Our focus was good and we executed really well tonight."

— "Wyoming is a penetrating team, but we attacked early and that helped us to get into position and hold our lead really well."

- "I was proud of our consistent effort defensively."

— "Jimmer was really good at the start of the game and managed that consistent effort the duration of the game. He made some big shots at the end of the game for our team."

#### Wyoming Head Coach Heath Schroyer

"They came out hitting on all cylinders and played well. They are notorious for that and are a very good team."
 "Jimmer Fredette is very good and I knew that from watching film on him, but tonight I saw it first hand.
 He's big, strong, can shoot the three and is strong on the dribble. He is very good."

#### **NOTES FROM LAST YEAR VS. WYOMING AT BYU**

#### Player Notes

- To break his previous career high first half points (18), Jimmer Fredette had his fourth dunk of the season giving him the new first half career high of 19 points. Fredette also broke his career high with 28 points on the afternoon versus the Cowboys.

— For the first time this season, Dave Rose started Charles Abouo who posted two points and three rebounds on the afternoon. Lee Cummard, Jonathan Tavernari and Chris Miles have started each game this season. The Cougars had used the same starting lineup for the 19 games prior to the Wyoming matchup.

- James Anderson came off the bench in the first half to go 2-for-2 from the field, grabbing one rebound and posting four points in four minutes. He has scored four points in each of the last three games.

- Saturday's game marks the first time center Chris Miles has had back-to-back games in double figures in his career. He posted 12 points at Utah Tuesday and 12 points at the Marriott Center against Wyoming on Saturday.

For the 17th game this season, Lee Cummard posted double-figure points with 17 plus nine rebounds, four assists and two blocks. This is the fourth game in a row that he has scored more than 10 points.
 Noah Hartsock chalked up 11 points against Wyoming, a career high for the freshman. He also tallied four rebounds on the afternoon.

#### Team Notes

— For the 18th time this season the Cougars have led at the half and for the 14th time they have scored at least 40 points in the first period with a 43-27 margin at the half. For the ninth time this season BYU has led its opponent by over 11 points at the half, with a 16-point lead going into the locker room Saturday against Wyoming.

- For the 13th game this season BYU shot 50 percent or better in the first half. The Cougars also held the Cowboys to 32.1 percent shooting in the first half. Saturday's game marks the eighth time the Cougars have held their opponent under 40 percent shooting in the first half. BYU is 7-0 when holding its opponent to shooting less than 40 percent in the first half.

#### **Record Watch**

With 17 points against Wyoming on Saturday, Lee Cummard now has 373 points this season and 1,376 career points. During the game he passed Trent Plaisted (1,372) and Roland Minson (1,375), putting him in 13th for career points in BYU history. He needs 13 points to pass Andy Toolson (1,388) for 12th place.
 Jonathan Tavernari had two steals against the Cowboys to give him 104 career takeaways. He passed Justin With the Combon to the career takeaways. He passed Justin

Weidauer (102) during the game to place him in 10th place all-time for BYU. — Jonathan Tavernari hit one three-pointer against Wyoming to bring his career total to 172. He is now 42

threes from passing Mark Bigelow (213) for first. He has 55 threes this season. — Lee Cummard hit one trey against Wyoming to give him 26 for the season and 143 for his career. He is

fourth all-time and 21 from passing Mike Rose for third. — Jonathan Tavernari scored five points against Wyoming to bring his career total to 989. He needs 11 points to reach the 1,000-point mark for his career.

#### Game Trends

- BYU kept the lead the entire game, its biggest lead of the first half coming at the 9:32 mark with 20. In the second half the Cougars extended their lead to 30 at the 3:38 mark, finishing off the game with a 24-point lead at 84-60. This is the fourth time BYU has led the entire game this season.

# **Opponent Info**

BYU at Wyoming • March 4, 200 34-09 6:00 PM at Laramie, Wyo. (Arena-Auditorium) VISITORS: BYU 236 (11-4 MWC)	
54         MLES Orris         1         7         0         0         2         2           04         EMERY, Jackson         g         2         1         4         0         0           24         FREDETE, Jimmer         g         1         1         4         6         6           01         ABOUQ, Charles         0         1         0         0         0         0         0           02         MORGAN, NR, Lamont         1         0         0         0         1         3         3           24         MADERSON, James         3         4         0         0         1         3         3           34         HARTSOCK, Noah         0         1         0         0         2         2         3           Totals         23         61         6         18         26         3	$\begin{array}{cccccccccccccccccccccccccccccccccccc$
TOTAL FG% 1st Half: 11-34 32.4% 2nd Half: 12-27 3-Pc, FG% 1st Half: 2-10 20.0% 2nd Half: 48 50 F Throw % 1st Half: 11-12 91.7% 2nd Half: 15-19 HOME TEAM: Wyoming Cowboys 18-11 (7-8 MWC)	1.0% Game: 33.3% REBOUNDS
tot/g         3-pt           ## Player         fg f	rebounds         of         de tot         pf         pa         to         blk         s         min           0         0         7         7         3         14         3         1         2         35           0         10         0         8         0         1         0         1         32           1         5         6         4         0         2         36           0         0         0         0         0         0         2         40           0         0         2         25         1         1         0         2         38           1         1         2         2         5         1         1         0         2         38           1         0         2         25         1         1         0         2         38           1         0         2         0         0         0         0         1         1         38           1         0         0         0         0         0         0         1         1         1         3         3         2         2         2
TOTAL FG% 1st. Half: 14-31 45.2% 2nd Half: 927 3 3-Pc. FG% 1st. Half: 6-16 37.5% 2nd Half: 1-8 12 F Throw % 1st. Half: 6-8 75.0% 2nd Half: 9-15 6	1.5% Game: 29.2% REBOUNDS
Officials:         Verne Harris, Rick Batsell and Shawn Lehigh Technoal fouls:         BYU-Mone.         Wyoming Cowboys-TEAM.           Attendence:         FAVAnce.         Wyoming Cowboys-TEAM.         Attendence:         FAVANCE.           Score by Periods         1st         2nd         Total         BYU         BYU         Total         BYU         BYU         Total         BYU         BYU	
Bench points-BY 11,WY 3. Score teady times. Lead change Last FG87 var0023. WY and V020. Largest lead BY by 11 2nd 00.43, WY by 10 1st 05.56.	d 10 ümes.

#### LAST YEAR AT WYOMING — COUGARS COMEBACK TO DEFEAT COWBOYS

LARAMIE, Wyo. (Feb. 4, 2009) - Despite being behind at the half, the BYU men's basketball team (23-6, 11-4) pulled into a three-way tie for first place in the Mountain West Conference defeating the Wyoming Cowboys 78-68. The Cougars are now tied for first in the conference standings with Utah and New Mexico. Leading the Cougars in the Arena-Auditorium was senior Lee Cummard who posted 24 points, eight rebounds, one steal and one block. Jonathan Tavernari had his sixth double-double of the season throwing up 19 points and 11 rebounds for the Cougars. Jimmer Fredette was also in double figures for the Cougars with 15 points and eight rebounds. He was perfect from the charity stripe, going 6-for-6. As a team, the Cougars grabbed 14 offensive rebounds and 34 defensive, for 48 total rebounds on the night, posting 12 second-chance points. The team also scored 12 points off turnovers. BYU started with the first points on the board at 2-0, the first and last lead of the first half. Wyoming answered with a two and a three, with BYU not scoring until Lamont Morgan, Jr. subbed in to post a bucket for the Cougars to bring the score to 4-5 at the 15:08 mark. The Cougars and the Cowboys would trade baskets until Cummard made two free throws and a three pointer to knot the score at 13. Wyoming would soon post its largest lead of the game at 10 - going on a 10-0 run to make it 30-20. The Cougars posted a 6-0 run with buckets from Fredette. Cummard and Tavernari, Fredette would make a tough turnaround jumper at the 2:17 mark to bring the Cougars within four. Trading baskets for the last two minutes, the Cowboys would lead 40-35 going into the locker rooms. Coming out running, the Cougars posted an 8-2 run to start the half, giving them their first lead of the game since 2-0 at 44-42. A fast break dunk by James Anderson later put the Cougars up by four points at 53-49. The Cowboys answered with a 7-0 run to regain the lead at 56-53, keeping it until Cummard hit two free throws, sparking an 11-0 run. Following the free throws, Cummard also made a three-point play at the 7:22 mark to give the Cougars a two-point lead. In the 11-0 run, Cummard had eight of the points. Wyoming knocked down 1-of-2 from the stripe at the 3:37 mark to end the 11-0 Cougar run. Trying to run down the clock, BYU kept the ball between the circles until Fredette made a three with the shot clock winding down, putting the Cougars up by nine points.

#### WHAT WAS SAID AFTER THE GAME ....

#### BYU Head Coach Dave Rose

"This was a good game. Our guys played really hard defensively today. In this type of game where both teams are familiar with each other, I was really happy for our players, especially after a difficult week. - " I thought both teams played hard. Jimmer has been terrific the last month or so and he continues to get

more experience. He's making better decisions."

- "In this game we actually got stops that allowed opportunity breaks. We got some separation and that gave us the confidence we needed."

#### **BYU NOTES FROM LAST YEAR AT WYOMING**

#### Plaver Notes

Jonathan Tavernari posted his sixth double-double of the season and eighth of his career with 19 points and 11 rebounds at Wyoming. He hit 7-of-16 from the field and 3-of-6 from downtown and added one block – Lee Cummard posted 24 points — his 10th 20-point game of the season — and eight rebounds. He hit 13-of-15 from the free throw line - career highs in makes and attempts. He also had one block and one steal.

– Jimmer Fredette had 15 points and a career high eight rebounds while adding two assists. He hit 6-of-6 from the free throw line, tying a career-best for free throw percentage.

- Jackson Emery led BYU with six assists as the Cougars had eight as a team.

- For the second-straight game Chris Miles posted eight rebounds, a career-high. He finished the game with four points, eight rebounds, one block and one steal.

#### Team Notes

- At 11-4 BYU is now tied with New Mexico and Utah for first in the conference. The Cougars will play for at least a share of the title on Saturday against Air Force at 7 p.m. in the Marriott Center. BYU will honor its seniors at the game.

— For the 27th time in 29 games this season, BYLL head coach Dave Rose started Jimmer Fredette, Jackson Emery, Lee Cummard, Jonathan Tavernari and Chris Miles. The Cougars are 21-6 with that starting lineup. Lamont Morgan. Jr., started the first game of the season in place of Jimmer Fredette and Charles Aboug started the Wyoming game in Provo in place of Jackson Emery.

- Trailing 40-35 at Wyoming at the break the Cougars trailed at the half for the fourth-straight game and for the fifth-straight game BYU shot below 40.0 percent in the first half (32.4 percent). The Cougars came back to win for the third-straight game. BYU trailed at UNLV by two at the half but was unable to come all the way back for the win, losing 75-74

- BYU set a season high with 26 makes from the free throw line. The Cougars hit 26-of-31 and were led by Lee Cummard (13-of-15) while Jimmer Fredette hit 6-of-6.

- At 5-3 on the road in league play the Cougars are the only team in the conference with a winning road record. BYU is 9-3 on the road overall, a conference record for league play.

- With a 78-68 win at Wyoming the Cougars are now 9-0 against Wyoming under BYU head coach Dave Rose. Lee Cummard has been there for every win.

#### Record Watch

– With 24 points at Wyoming on Wednesday, Lee Cummard now has 495 points this season and 1,508 career points. He needs five points to pass Kresimir Cosic (1,512) for 10th all-time.

- With 19 points at Wyoming on Wednesday, Jonathan Tavernari has 477 points this season and 1,117 for his career. He passed four players on the all-time scorers list and is 30th all-time in scoring at BYU. He is 12 points from passing Steve Schreiner for 29th.

With three threes at Wyoming Jonathan Tavernari now has 76 threes for the season and 193 for his career. He is 21 from passing Mark Bigelow for first all-time at BYU. Lee Cummard hit one three to give him 150 for his career. He is 14 from moving past Mike Rose for third all-time.

#### Game Trends

- Trailing 57-60 with 8:13 remaining after two free throws by Brandon Ewing the Cougars went on an 11-0 run. Lee Cummard got things started with seven-straight points on two jumpers and three free throws. Jonathan Tavernari followed with a three and then Cummard hit 1-of-2 from the line to give BYU a 68-60 lead. - After taking a 2-0 lead BYU did not lead again until the Cougars went on a 6-0 run early in the second half to lead 44-42. The lead changed hands seven times before the Cougars took it back for good on a Lee Cummard iumper at 61-60 with 7:22 remaining.

Basketball Media Relations Director: Kyle Chilton Office: (801) 422-4909; Cell: (801) 372-2080 Email: kyle\_chilton@byu.edu

Assistant Basketball Media Relations: Jordan Christiansen Office: (801) 422-8999; Cell: (801) 717-5217 Email: mtrack\_sid@byu.edu

Associate AD/Communications: Duff Tittle Office: (801) 422-8948; Cell: (801) 372-4401 Email: duff\_tittle@byu.edu

Athletic Communications Fax: (801) 422-0633 Mailing Address: 30 SFH, Provo, UT 84602-2239 Marriott Center Pressrow Phone: (801) 422-3675

#### 2009-10 BYU QUICK FACTS

#### **BYU - UNIVERSITY INFO**

Location: Provo, Utah 84602 Elevation: 4,553 feet Enrollment: 29,854 (Daytime) Founded: October 15, 1875 Owned: The Church of Jesus Christ of Latter-day Saints Nickname: Cougars Mascot: Cosmo Colors: Blue & White Arena (capacity): Marriott Center (22,700) Conference: Mountain West President: Cecil O. Samuelson (Utah, 1966) Athletic Director: Tom Holmoe (BYU, 1983) Athletic Website: byucougars.com Tickets: 422-BYU1 or 1-800-322-BYU1

#### **BYU COACHING STAFF**

Head Coach: Dave Rose Alma Mater (year): Houston (1983) Record at School (years): 115-35 (5th year) Career Div. I Record (years): same Office phone for head coach: Call SID Best time,/ day to reach coach: Call SID Basketball Office Fax: (801) 422-5965 Associate Head Coach (Alma Mater, year) Dave Rice (UNLV, 1991) Assistant Coaches (Alma Mater, year) John Wardenburg (BYU, 1986) Terry Nashif (BYU, 2005) Dir. of Basketball Operations: Tim LaComb (Utah, 2006)

#### **BYU TEAM INFO**

2008-09 Overall Record: 25-8 Conference Record/Finish: 12-4 [T1st Mountain West] 2009 Postseason: NCAA, O-1, lost vs. Texas A&M, 66-79 2009 Final National Ranking: NR Starters Returning/Lost: 4/1 Lettermen Returning/Lost: 9\*/4 Newcomers: 3 \*Includes one letterwinner returning who did not play in games last year

#### **BYU HISTORY**

First Year of Basketball: 1903 Overall All-Time Record: 1596-995 (.616) Winning Seasons: 86 (last 2009) Conference Championships: 28 (last 2009) Postseason Appearances (record): 34 (23-35) Total NCAA Appearances (record): 24 (11-27) Last NCAA Appearance: 2009 Result: (0-1) Lost, NCAA First Round (Philadelphia)

vs. Texas A&M, 66-79 Total NIT Appearances (Record): 10 (12-8) Last NIT Appearance: 2006 Result: (0-1) lost at Houston, 77-67 In the Marriott Center: 441-118 (.789)

#### BYU'S LAST OUTING — STRONG TEAM PLAY GIVES BYU WIN OVER CSU

PROVO, Utah (Jan. 16, 2009) - The depth of the No. 18/17 BYU bench showed in their 91-47 victory over Colorado State in the Marriott Center on Saturday. With ten players seeing double-digit minutes, the Cougars received positive contributions from their entire lineup. BYU (18-1, 3-0 MWC) was led by Jimmer Fredette, who returned to the Cougar starting lineup with 21 points. Jonathan Tavernari continued to provide strong performances coming off the bench as the senior posted 14 points, four steals, three rebounds and two assists in just 19 minutes. Freshman Tyler Haws sparked the Cougars in the first half as the guard shot .750 from the field and scored nine points. It rained threes early initially for the Cougars while the Rams found early success with their post play. The first two made baskets for BYU came from downtown with treys by Jackson Emery and Haws to give the Cougars a 6-2 before CSU (11-6, 2-1) showed their strength down low and tied the score at 8-8. Rose looked to his bench for a significant contribution throughout the game. Freshman center Brandon Davies came into the game and provided an instant spark for the Cougars, scoring on his first possession of the game and finishing with eight rebounds and four points. Tavernari hit a three soon after entering the game, but the Rams continued to battle and took a 16-15 lead with twelve minutes to play in the first half. The Cougars were finally able to pull away after a 12-0 run thanks in large part to the continued strong play of the BYU bench gave the Cougars a 38-22 lead going into the break. Strong defensive play by BYU prevented CSU from scor-ing a field goal in the last eight minutes of the half. Cougar fans stayed on their feet much of the second half as Fredette added eight points in the first five minutes.

#### WHAT WAS SAID AFTER THE GAME ...

#### **BYU Head Coach Dave Rose**

— "I was really pleased with how our team responded in the first half against a great team and how they handled themselves throughout the whole game. During the second half we played terrific. It is a good win and we look forward to playing a tough Wyoming team next."

— "I have been really pleased with how this team has stuck together. These guys have great chemistry and it shows on the floor. This is a team that is playing together well and can overcome anything."

— "One of the things that has really helped our team defensively is our depth in the post position. Chris Miles, Brandon Davis, Noah Hartsock and James Anderson really give us power down low on defense."

— "In order to have a good team, you have to be the best from your number one player, down to the 13th. Brock is a tough, physical player who plays hard in practice and in a game situation. He leaves his heart on the court every day."

- "I believe that we are a team filled with competitors. Having said that, I don't believe that they are fully satisfied yet. It's a healthy feeling that we have and I really enjoy coaching players with this kind of attitude."

#### Colorado State Coach Tim Miles

— "I thought the game really started off fine, but after about eight minutes it was not fine. This BYU team is a special team, and they just are not recognized enough. I think tonight was mostly about how good BYU really is, because this is one of the best teams I've coached against."

— "They play really good, physical defense. They are always in good position, and they move really well. We turned it over too much, and that makes for a very long night."

- "BYU is one of the best teams I've ever coached against. Like I said before, this is a special team."

#### **BYU NOTES FROM LAST OUTING**

#### Player Notes

Jimmer Fredette led all scorers with 21 points (8-of-18) in 24 minutes, adding 4 assists and 2 rebounds.
 Charles Abouo tied a career-high with 8 rebounds.

- Jonathan Tavernari's 4 steals are a season high, as the senior added 14 points, 3 rebounds and 2 assists in 19 minutes.

- Noah Hartsock had a career-high 4 blocks. His previous record was three (twice).

#### Team Notes

- With 149 threes through 19 games (149-of-355, .420), BYU is on pace to match the 2007-08 team that set the Cougar record for threes in a single season. In 2007-08, BYU had made 151 threes through 19 games and was shooting .344.

- BYU has won 13-straight games, tied for the program's third-longest streak ever. The winning streak is the longest since the 1992-93 season when the Cougars won 13 in a row from 1/4 to 2/15/93.

— Improving to 18-1, the last time the Cougars had a better record through their first 18 games was the 1987-88 season when BYU began its season also at 18-1.

- BYU owns a 141-58 (.709) record as a ranked team, including 81-12 (.871) at home. The Cougars are 13-6 (.684) under Coach Rose when ranked, including 4-0 this season.

Colorado State's 22 first-half points tied for the second-fewest points allowed by BYU in a first period (14 vs. Eastern Washington, 22 vs. Southern).

- BYU has scored 90 or more points in six games.

- This is the tenth game of the year BYU has shot better than .500 (34-58, .586).
- BYU has now won 16-straight games at home and is 10-0 at home this season.

#### **Record Watch**

— With 14 points versus Colorado State, Jonathan Tavernari passed Marty Haws for 16th on the BYU alltime scoring list. Tavernari has 1,352 career points and is 21 points from passing Trent Plaisted for 15th all-time.

With 4 steals tonight, Jonathan Tavernari has 138 career steals and is tied with Nate Call for 4th all-time.
 With 21 points versus Colorado State, Jimmer Fredette passed Mark Handy, Terrell Lyday, Gary Earnest and John Fairchild for 31st on the BYU all-time scoring list. Fredette has 1,119 career points and is 10 points from passing Steve Schreiner for 30th all-time.

#### Game Trends

- The Cougars went on a 17-2 run over the last 8:00 of the first half, taking a 38-22 lead after a one-point lead, 21-20, at the start of the run. At one point in the run, BYU scored 12 unanswered points.

- Colorado State went the last 8:07 of the first period without scoring a field goal. The Rams hit just two free throws during that time.

- The Rams also hit just one field goal in the first 5:46 of the second half. BYU outscored CSU 12-5 during that stretch. Including the 8:07 drought at the end of the first half, the Rams hit one field goal in 13:53 of consecutive play.

# **BYU Notes**

#### NATIONAL RANKINGS

AP	Тор	25	[1/	18/	10)

- 1. Texas (57) 2. Kentucky (8)
- Kansas
- 4. Villanova
- 5. Syracuse
- 6. Michigan State 7. Duke
- 8. Tennessee
- 9. Pittsburgh
- 10. Kansas State
- 11. West Virginia
- 12. Georgetown
- 13. Purdue
- 14. BYU
- 15. Gonzaga
- 16. Temple
- 17. Clemson
- 18. Wisconsin 19. Georgia Tech
- 20. Northern Iowa
- 21. Ohio State
- 22. Mississippi
- 23. Mississippi State
- 24. North Carolina
- 25. Baylor

#### Others Receiving Votes:

Vanderbilt 122, Connecticut 98, New Mexico 96, UAB 59, Virginia 50, Florida State 41, Butler 35. Texas A&M 28. Cornell 15. William & Marv 15. Wake Forest 13, Rhode Island 11, Marquette 10, Missouri 8, Louisiana Tech 7, Northwestern 6. Old Dominion 3. Arizona State 3 Marshall 2 Xavier 2 Harvard 1, Siena 1.

RPI (1/18/10)	Highest Ra	anking	
1. Duke	Year	AP	Coaches
2. Syracuse	1950-51	11	10
3. Kansas	1953-54	19	
4. Villanova	1955-56	5	
5. Texas	1964-65	9	
6. Kansas State	1965-66	6	6
7. Pittsburgh	1966-67	7	
8. Georgetown	1970-71	20	
9. Wisconsin	1971-72	6	
10. Kentucky	1972-73	12	
11. West Virginia	1979-80	12	
12. Temple	1980-81	15	
13. Gonzaga	1981-82	15	
14. Xavier	1987-88	З	2
15. Northern Iowa	1992-93	21	
16. New Mexico	2006-07	21	22
17. Purdue	2007-08	20	21
18. Michigan State	2008-09	25	NR
19. Tennessee	2009-10	14	13

#### 18. Michiaar 19. Tennesse 20. Rhode Island

- 21 Vanderhilt
- 22. BYU
- 23. Butler

#### 24. Connecticut

25 Wake Forest

#### 1. Texas (30) 2. Kentucky (1) Kansas 4. Villanova 5. Syracuse 6. Duke 7. Michigan State 8. Tennessee 9. Kansas State 10. Gonzaga 11. Pittsburgh 12. West Virginia 13. BYU 14. Georgetown 15. Purdue 16. Clemson 17. Temple 18. Georgia Tech 19. Wisconsin 20 Butler 21 Connecticut 22. Northern Iowa 23. North Carolina

ESPN/USA Today (1/18/10)

- 24. Mississippi
- 25 Ohio State

Baylor 53, Mississippi State 29, Vanderbilt 29, New Mexico 25, Cornell 24, Florida State 17, Saint Mary's 16 Arizona State 15. UAB 14. UNLV 11. William & Mary 8, Virginia 7, Rhode Island 7, Michigan 6, Missouri 5, Dayton 5, Oklahoma State 5, Notre Dame 3, San Diego State 2 Texas A&M 1 Old Dominion 1 California 1, Xavier 1.

# Others Receiving Votes:

#### WINNING STREAKS

BYU's current 13-game winning streak is tied for the third longest in Cougar history. See the list below to see where it ranks among the best streaks by a BYU squad.

Year	Streak
1987-88	17
1916-17	14
1941-42	13
1992-93	13
2009-10	13

#### **BEST START**

At 17-1 overall, BYU men's basketball has tied the 1987-88 team for the best record through 18 games in program history. See below for the other best starts through 18 games.

Season (Coach) 2009-10 (Rose)	<b>19 games</b> 18-1	<b>20 games</b> ??	Final/Postseason ??
1987-88 (Andersen)	18-1	19-1	26-6/NCAA
1971-72 (Watts)	17-2	17-3	21-5/NCAA
1989-90 (Reid)	16-3	17-3	21-9/NCAA

#### **IN THE RANKINGS**

The BYU men's basketball team entered the top-25 rankings for the first time this season on Jan. 4 at No. 25 in the AP Poll and No. 23 in the ESPN/USA Today Coaches Poll. The Cougars are currently ranked No. 14 in the AP Poll and No. 13 in the ESPN/USA Today Coaches Poll, their highest rankings in both polls since 1987-88. Rose has led his teams to the rankings in the each of the last four seasons to become the first Cougar coach to lead BYU into the rankings in four-straight seasons. The Cougar basketball program has now been ranked in the AP Poll during 18 seasons since its first national ranking in 1950-51.

#### **BYU AS A RANKED TEAM**

BYU owns a 141-58 record as a ranked team, including 4-0 this season. The Cougars are 81-12 at home, 38-28 on the road and 22-18 at neutral sites when nationally ranked. BYU is 13-6 as a ranked team under Dave Rose.

#### **1.000-POINT SCORERS**

With 14 points against Colorado State, Jonathan Tavernari has 1,352 career points and is ranked 16th all-time in scoring at BYU. He is 21 points from passing Trent Plaisted for 15th all-time.

14. Roland Minson (1948-51)	1,375
15. Trent Plaisted (2004-08)	1,372
16. Jonathan Tavernari (2006-present)	1,352

Jimmer Fredette eclipsed 1,000 career points when he hit a three with 10:04 remaining against Nevada. He reached the milestone in 80 games. After scoring 21 points vs. Colorado State he has 1,119 career points - 31st all-time. He is 10 points from passing Steve Schreiner for 30th all-time.

31. Jimmer Fredette (2007-present)	1,119
30. Steve Schreiner (1988-91)	1,128
29. Travis Hansen (2000-03)	1,137

#### DOWNTOWN RECORD WATCH

Jonathan Tavernari hit two threes vs. San Francisco to become BYU's all-time leader in career threes, passing Mark Bigelow who had 213 for his career. He is also the leader for career attempts. Tavernari owns the record for threes in a season with 88 in 2007-08. He now has 232 makes and 621 attempts. Jimmer Fredette is tied for seventh with 127 makes and is seventh with 336 attempts.

Career Leaders - Threes Made		Career Leaders - Threes Attempted			
1. Jonathan Tavernari	232	1. Jonathan Tavernari	621		
2. Mark Bigelow	213	2. Mark Bigelow	559		
3. Mike Rose	163	<ol><li>Mike Rose</li></ol>	381		

#### **TOP-10 PICK POCKETS**

Senior forward Jonathan Tavernari had four steals vs. Colorado State to give him 138 for his career. He is tied for fourth all-time in BYU history and is three from passing Scott Sinek for third all-time. Jimmer Fredette and Jackson Emery are tied for 12th with 103 steals apiece.

#### **Career Steal Leaders**

1. Danny Ainge	195
2. Marty Haws	182
3. Scott Sinek	140
T4. Nate Call	138
T4. Jonathan Tavernari	138

#### WHEN JIMMER SCORES 20...

Jimmer Fredette had 21 points against Colorado State, his 10th 20-point game this season and 18th of his career. BYU is 16-2 when Fredette scores 20 or more and has won the last 15 games in which he has reached the 20-point mark.

## WHAT OTHERS HAVE SAID

### In 2009-10

## Mike DeCourcy, SportingNews.com

Dave Rose Midseason Coach of the Year: "There is no other choice but BYU's Dave Rose. To have a scare like he did in the summer - diagnosed with pancreatic cancer, but recovering well by all accounts—and to start 16-1? To repeat: no other choice '

#### Seth Davis, SportsIllustrated.com

"Jimmer Fredette is a superb setup man, and his 49-point explosion at Arizona ranks as the single best individual performance of the season."

#### Sean Miller, Arizona

"I have to give credit where credit is deserved. I can't say much post-game that I didn't say pre-game about BYU. The fact that they're not ranked gives almost no credibility to the rankings. I look at them and they're definitely a top-25 team, and I believe they will be competing for a high seed in the tournament.

"Jimmer Fredette played a great game. Did we have something to do with that? Yes. We struggled to defend the other team's best perimeter player. Their victory tonight was largely thanks to his play. He reminds me a lot of Mark Price, who played at Georgia Tech and had a long career in the NBA. I'm not an NBA manager, but I would put Fredette against a lot of guards in the country. When he does miss a shot, he goes and gets it, and we made that very easy for him tonight.'

#### Jim Les. Bradlev

"Jimmer Fredette is a very special player. He is special in his demeanor on the floor and is special in his skill on the floor so it's not surprising that BYU has been so successful during his tenure here."

#### In 2008-09

#### Dino Gaudio, Wake Forest

"That environment parallels anything we'd see on the road in the ACC. I told my team that wasn't a good win; it was a great win. BYU is very well-coached, the kids play hard and they are a handful in transition.

"It was an incredible environment, just incredible. We came in for the shoot-around today and there were 2,000 students in line waiting to get in. We got in here two hours before the game and the place was just packed. It was a great, great win for our kids. You couldn't hear yourself."

"Cameron is Cameron (Duke's Cameron Indoor Stadium), but this was like Cameron with 23,000 people. You couldn't hear the refs' whistles. There were a few stoppage of plays where I was dumbfounded because I couldn't hear the whistles.

#### Herb Sendek, Arizona State

"They are the real deal. They are difficult to guard and they get it up the court and in the basket. I was mesmerized when I watched them on film, but now after seeing them in person I'm even more impressed."

#### Doug Wojcik, Tulsa

"Fredette is very strong and handles the ball, and is very clever. I told the guys, they may laugh at me because he's not at this level, but he's a poor-man's Deron Williams. He doesn't look very fast, he isn't real sleek. But he knows how to pass it, knows how to play, knows where everybody is."

#### Steve Fisher, San Diego State

On Jimmer Fredette:

"He's a really good player. They have three guys that can do on any night what did. He did it tonight. He was obviously the answer. They ran that high ball screen seven times in the first half and scored five times on it. We talked about it and we need to do a better job defending it. He's clever and he's got strength about him. He never misses a free throw and he was a guy that came in with a big, big rep as a scorer '

#### Heath Schroyer, Wyoming

"It's like playing the Yankees. They're good and they're good every year.

#### **BY THE NUMBERS**

4 The number of MWC Player of the Week awards won by BYU players this season. Junior guard Jimmer Fredette, the MWC Preseason Player of the Year, has earned the award on Nov. 16, Dec. 28 and Jan. 4 while Jonathan Tavernari earned Co-Player of the Week honors on Jan. 11.

The categories in which BYU is ranked in the top 15 nationally (as of Jan. 10), including won-loss percentage (3rd), scoring offense (9th), scoring margin (6th), field goal percentage (4th), three-point field goal percentage (5th), free throw percentage (1st) and assists per game (15th).

10 The number of games in which BYU has shot .500 or better as a team. The Cougars had a run of five of consecutive games of shooting .500 or better from Dec. 19 to Jan. 2. The Cougars hit .600 percent or better in four of those five games, including .642 vs. Eastern Washington, .633 vs. Nevada, .612 vs. Nebraska and .603 vs. Eastern New Mexico.

The number of rebounds by Tyler Haws – a career high – in BYU victories over Arizona State (81-68) and at UTEP (83-77). He registered double-doubles in each game with 17 points vs. Arizona State and 20 at **LITEP** 

13 BYU's current winning streak, tied for the third longest in school history. It is the longest winning streak since the 1992-93 team won 13 straight.

f 16 BYU's current winning streak at the Marriott Center, including wins in the last six home games in 2008-09 and the first 10 this season.

The number of statistical categories out of 21 tracked by the Mountain West Conference in which BYU is ranked in the top three. The Cougars lead the conference in nine categories, including scoring offense, scoring margin, free throw percentage, field goal percentage, field goal percentage defense, threepoint field goal percentage, assists, defensive rebounds and three-point field goals made.

# **22.0** BYU's margin of victory this season, sixth in the nation as of Jan. 10.



33 Jimmer Fredette's point total vs. Nevada. He was 11-of-16 from the field, 2-of-5 on threes and 9-of-9 from the line while adding six assists. He also eclipsed 1,000 career points during the game.

**39** Jimmer Fredette's BYU record streak of consecutive free throws without a miss. The streak started with five straight vs. Idaho State on Nov. 17 and ended after hitting four and missing his last attempt at Fresho State. The previous BYU record for consecutive made free throws was 32 by Michael Smith in 1989. He had a streak of 13 straight makes before the record and had a streak of 20 end vs. Nebraska. His is a career .872 (246-282) shooter from the line — second all-time at BYU. He is shooting .913 this season.

**44** BYU's margin of victory against Colorado State, the Cougars' largest margin of victory in a league game since joining the MWC in 1999-2000 and the largest victory margin in any MWC game this season.

49 Jimmer Fredette's point total in BYU's 99-69 win at Arizona, a BYU record and a McKale Center record. The total also ties the MWC record for points in a single game. Fredette shot 16-of-23 from the field, 9-of-13 from three (a BYU record for makes) and 8-of-9 from the line while adding seven boards and nine dimes and two steals.

BYU's margin of victory against Eastern Washington, the third biggest margin in team history and the largest against an NCAA Division I team. The Cougars defeated Southern by 56 earlier this season.

96.4 BYU's free throw percentage (27-28) vs. Nevada. The Cougars hit their first nine before a miss by Chris Miles. They hit two more to end the first half and then hit all 16 attempts in the second half. The Cougars lead the MWC in free throw percentage (.789) and have shot .800 or better in seven of 13 games this season.

232 The number of career three-pointers for senior Jonathan Tavernari, ranked first all-time in school history. He became the all-time leader by hitting two against San Francisco to pass Mark Bigelow (213 treys). Tavernari set a BYU single season record with 88 threes as a sophomore and nearly matched that effort with 85 as a junior. He also owns the single-season record for consecutive games with a made three (22) set in 2008-09.

1,119 The number of career points for junior guard Jimmer Fredette. He is the 41st member of the 1,000-point club at BYU and currently 31st all-time at BYU in scoring.

# 1,352 The number of career points for senior Jonathan Tavernari. He is currently 16th on BYU's alltime scoring list.

# 3-Consecutive MWC Regular Season Titles — 2007. 2008 and 2009

#### **BYU'S 2009-10 RECORD WHEN...**

LED IN SCORING BY:         09-10         CONF           Jimmer Fredette         9-1         1-0           Jackson Emery         4-0         1-0           Tyler Haws         3-0         0-0           Michael Loyd, Jr.         1-0         1-0           Noah Hartsock         1-0         1-0

Jonathan Tavernari	5-0 1-0
Chris Miles	
Michael Loyd, Jr	
Charles Abouo	2-0 1-0
# OF PLAYERS IN DOUBLE FIGURES:	09-10 CONF.
One Player	0-00-0
	0-00-0 1-10-0
One Player Two Players	

#### **2009-10 HONORS CANDIDATES**

#### Jimmer Fredette • Jr. • G • 6-2 • 195 • All-Conference, All-District, All-America Candidate

• Leads the MWC in scoring (19.9), free throw percentage (.913) and three-point percentage (.444) and is second in assists (5.1), fourth in field goal percentage (.484), tied for seventh in steals (1.5) and threes per game (1.9) and fifth in assist/turnover ratio (1.8).

• Has scored 20-plus points in 10 of 17 games played this season and double figures in 14 games

• Set BYU record for points (49) and threes (9) at Arizona while hitting 16-of-23 from the field, 9-of-13 from three and 8-of-9 from the free throw line while adding nine assists, seven rebounds and two steals

• MVP of the HoopTV Las Vegas Classic after scoring a then career-best 33 points against Nevada (11-of-16 FGs, 2-of-5 threes, 9-of-9 FTs) and 24 points against Nebraska; earned MWC Player of the Week following his Vegas Classic performance

- Made a school record 39-straight free throws
- The 41st member of BYU's 1,000-point club
- Named MWC Player of the Week on Nov. 16, Dec. 28 and Jan. 4
- Named USBWA Oscar Robertson National Player of the Week on Dec. 28
- A Wooden Award Candidate
- Named MWC Preseason Player of the Year

#### Jackson Emery • Jr. • 6-3 • 185 • All-Conference Candidate. All-District Candidate

• Is first in the MWC in steals (2.6), second in three-point field goal percentage (.443) and threes per game (2.6) and 10th in scoring (12.9)

· Has multiple steals in 14 games, including the last eight games

Hit 4-of-6 threes vs. Southern and Weber State, 5-of-9 vs. Arizona State, 5-of-8 vs. Idaho State, 3-of-5 vs.

San Francisco, 5-of-7 vs. Nevada, 4-of-6 vs. Nebraska, 3-of-7 at Arizona and 5-of-10 at Air Force. • Scored a career-best 25 points vs. Nevada (8-of-12 FGs, 5-of-7 threes, 4-of-4 FTs) and followed with 23

points (6-of-9 FGs, 4-of-6 threes, 7-of-7 FTs) to go with eight rebounds, three assists and three steals to earn all-tournament honors at the Las Vegas Classic

· Tied his career high with nine assists at UTEP

#### Tyler Haws • Fr. • 6-5 • 200 • All-Conference Candidate, MWC Freshman of the Year Candidate

 Averaging 11.5 points (15th in the MWC) and 4.6 rebounds — third on the team in both categories while shooting .543 from the field and .885 from the free throw line (second on the team and in the MWC) · Has 12 double-figure scoring games including 11 in the last 13 games

- · Had a double-double with 17 points and 11 rebounds vs. Arizona State
- Posted his second career double-double with 20 points and 11 boards at UTEP
- Scored a career-best 20 points vs. Nevada (7-of-7 FGs, 6-of-6 FTs)
- Has 11 double figure games this season

#### Jonathan Tavernari • Sr. • 6-6 • 215 • All-Conference, All-District Candidate

- Fourth on the team in scoring (10.3) and first in rebounding (4.9)
- Is first all-time at BYU in threes (232)
- Is tied for fourth all-time at BYU in steals (138) and is 16th in points (1.352)
- Named to preseason All-MWC Team
- Had 17 points and nine boards in a home win over UNLV
- Scored a season-high 19 points in road win at UTEP

#### **ROAD SUCCESS**

In 2008-09, BYU set an MWC record for road wins in a season with nine. The Cougars were 9-3 overall in road games, their best record in road games since 1987-88 when they were 9-3. Nine road wins is tied for second most in a season at BYU behind the 1949-50 and 1979-80 teams that won 10 road games. In the 2007-08 and 2008-09 seasons combined. BYU was 17-8 on the road, including 11-5 in MWC games. The 17 road victories are the most in a two-year span since the Cougars won 18 in the 1986-87 and 1987-88 seasons. BYU is 5-1 on the road this season including 1-0 in MWC play - with seven road games to play.

#### **100 VICTORIES AND COUNTING**

With BYU's 83-65 win over Hawai'i, Dave Rose earned his 100th career victory in his 134th game as BYU's head coach. He reached the 100win plateau faster than any coach in BYU history. Roger Reid previously held the record, achieving the mark in 143 games. Below is a list of the BYU head coaches who won at least 100 games, their career record, how many games it took them to reach the milestone and who they defeated for victory number 100.

Coach	Years	Career Record	to 100 wins	100th Win
G. Ott Romney	1928-35	139-71 (.662)	148	2/25/33 vs. Utah State, 48-36
Floyd Millett	1941-49	104-77 (.575)	174	2/12/48 at Utah State, 67-54
Stan Watts	1949-72	371-254 (.594)	144	1/29/54 at Washington, 89-79
Frank Arnold	1975-83	137-94 (.593)	165	2/21/81 vs. New Mexico, 78-72
Ladell Andersen	1983-89	114-71 (.616)	155	3/17/88 vs. UNC-Charlotte, 98-92*
Roger Reid	1989-96	152-77 (.664)	143	2/17/94 at Air Force, 94-82
Steve Cleveland	1997-2005	138-108 (.561)	174	2/3/03 vs. Air Force, 65-33
Dave Rose	2005-present	115-35 (.767)	134	11/20/09 at Hawai'i, 83-65
*1988 NCAA Tour	mament (Atlanta)			

No. Games

**STATISTICAL LEADERS** 

Jimmer Fredette

Jonathan Tavernari

Jonathan Tavernari

Jackson Emerv

Noah Hartsock

Brandon Davies

Tyler Haws

Chris Miles

Rebounding

Tyler Haws

Chris Miles

Assists

Steals

Noah Hartsock

Jackson Emery

Jimmer Fredette

Lamont Morgan, Jr.

Jonathan Tavernari

Jackson Emerv

Jackson Emery

Jimmer Fredette

Jonathan Tavernari

ppg

19.9

129

11.5

103

67

6.4

58

rpg

49

48

46

41

35

apa

5.1

28

17

1.6

spg

2.6

15

1.2

Scoring

BYU MARGIN OF V	ICTORY/DEFEA	T 2009-10	
Margin           1 point.           2 points.           3 points.           5 points.           6 points.           7 points.           9 points.           9 points.           9 points.           10 points.           10 points.           11 points.           13 points.           14 points.           15 points.           15 points.           26-24 points.           25-29 points.           30-plus points.	11 21 1.		 1 
BYU STREAKS Current won/loss st At home On the road On the road At home vs. Noncom At home vs. NNVC On the road vs. Nom On the road vs. Nom On a neutral floor vs at regular-season to at MVC Tournamen at MVC Tournamen at NICAA Tournamen at NICAA	ference conference C. Nonconference .MWC urnament t t	<b>09-10</b> 13 wins 10 wins 4 wins 3 wins 8 wins 3 wins 3 wins 1 win 2 wins - 2 wins - 19	OVERALL same 16 wins same 9 wins 8 wins same 3 wins same 1 loss 5 wins 1 loss 8 losses 2 losses 2 losses
INDIVIDUAL SUPERIAT DOUBLE-FIGURE SCOR Jonathan Tavernari Jimmer Fredette Jackson Emery Chris Miles Tyler Haws Noah Hartsock Lamont Morgan, Jr. Brandon Davies Charles Abouo Michael Loyd, Jr. James Anderson	IVES 09 ING 09 11 14 14 12 5 5 2 2 2 2	9	<b>CAREEI</b> 69 52 13 12 7 45 4 3 2
<b>DOUBLE-FIGURE REBOI</b> Jonathan Tavernari Tyler Haws Brandon Davies	JNDING - 2 1	8 - -	11 2 1
<b>20+ POINTS</b> Jimmer Fredette Jonathan Tavernari Jackson Emery Tyler Haws Chris Miles	10 - 3 2	1 8 10 - - 1	18 15 3 2 1
<b>DOUBLE-DOUBLES</b> Jonathan Tavernari Jimmer Fredette Tyler Haws Brandon Davies	- 1 2 1	7 1 -	9 2 2 1
DUNKS Chris Miles Jonathan Tavernari Jackson Emery Jimmer Fredette James Anderson Charles Abouo Brandon Davies Noah Hartsock Brock Zylstra Michael Loyd, Jr. BYU Opponents	21 4 - 1 5 1 1 7 20	9 9 7 4 2 - - - - - - - - - - 25	13 10 9 4 3 5 1 1
3-POINTERS MADE Jonathan Tavernari Jimmer Fredette Jackson Ernery Michael Loyd, Jr. Lamont Morgan, Jr. Tyler Havgan, Jr. Tyler Havgan, Jr. Charles Abouo Logan Magnusson Noah Hartsock BYU Opponents	30 32 47 13 7 13 4 13 4 13 4 14 2 94	40 N/A 14 9 - - - -	232 127 101 21 21 13 2 1 1 2 1
LATE FREE THROWS Jimmer Fredette Brandon Davies Jackson Emery Charles Abouo James Anderson Tyler Haws Jonathan Tavernari Michael Loyd, Jr. Lamont Morgan, Jr. Logan Magnusson Noah Hartsock Brock Zylstra Team	<b>5:00-2:00</b> 11-12 (917) 57 (714) 8-9 (889) 9-10 (900) 5-9 (556) 2-2 (1.000) 2-4 (500) 2-2 (1.000) 0-1 (.000) 44-56 (786)	2:00-0:00 10:11 (.909) 4:8 (500) 4:8 (500) 16:18 (.889) 5:6 (.833) 1:2 (500) 2:3 (.667) 1:2 (.500) 43:57 (.754)	

#### **FREE THROW STREAKS**

Junior guard Jimmer Fredette set a BYU record with 39-consecutive made free throws from Nov. 17 to Dec. 12. Fredette broke the record when he hit his 33rd-consecutive free throw with 16:56 remaining in the second half against Arizona State. He had a streak of 13 straight in the first two games and reached 20-straight before missing after six-straight makes against Nebraska. For the season he is shooting .911 from the line and his career percentage is .871 – second in Cougar history. Tyler Haws is shooting .885 from the line and had a streak of 20-straight made free throws end against Eastern New Mexico. Jackson Emery had a streak of 14-straight free throws end at UTEP and is shooting .816 for the season.

#### **MWC PLAYER OF THE WEEK HONORS**

COLORADO SPRINGS, Colo. – BYU senior Jonathan Tavernari and Colorado State junior Andy Ogide have been named the Mountain West Conference Men's Basketball Co-Players of the Week for games through January 10. This is the first career weekly accolade for both recipients. A 6-6 guard/forward from Sao Bernardo, Brazil, Tavernari led BYU to a Conference home win over UNLV (77-73) and a non-conference road win at UTEP (83-77) last week. Against UNLV, he came off the bench to score 17 points on 4-of-9 shooting from the field, including 4-of-8 from beyond the arc, and pull down a season-high nine rebounds. Tavernari scored 14 of his 17 points in the second half, shooting 3-for-5 from three-point range and knocking down 5-of-6 attempts from the charity stripe. He added three assists, two blocks and one steal in 30 minutes vs. the Runnin' Rebels. Tavernari followed with a season-high 19 points on 7-of-12 shooting, including 3-of-6 from beyond the arc, vs. UTEP. He scored 11 of his points in the second half, while collecting five of his six total rebounds. Tavernari also tallied two assists and one steal in 19 minutes off the bench. On the week, he averaged 18.0 points, 7.5 rebounds and 2.5 assists per game, while shooting 11-for-21 from the floor (.524%), 7-for-14 from three-point range (.500%) and 7-for-8 from the charity stripe (.875%).

#### Player of the Week Honors

Nov. 16 Jimmer Fredette, 25 points, 5 rebounds, 4 assists vs. Bradley (W, 70-60)

- Dec. 28 Jimmer Fredette, 28.5 ppg, 5.0 apg, 2.0 rpg, .679 FG %, .944 FT % vs. Nevada ( W, 110-104) and vs. Nebraska (W, 88-66)
- Jan. 4 Jimmer Fredette, 49 points on 16-of-23 FG, 9-of-13 threes, 9 assists, 7 rebounds, 2 steals at Arizona (W, 99-69)
- Jan. 11 Jonathan Tavernari, 18.0 ppg, 7.5 rpg, 2.5 apg, .524 FG %, .500 3-pt FG %, .875 FT %

#### **MULTIPLE NCAA TOURNAMENTS, LAST FIVE DECADES**

BYU is one of 20 schools to have appeared in multiple NCAA Tournaments during each of the past five decades

BYU is one of 20 schools	s to have appea	red in multiple f	NCAA Tournaments	during each o	of the past five decades.
Team     60s       Arizona State     4       BYU     2       Creighton     2       DePaul     2       Duke     4       Kansas     3       Kentucky     6       Louisville     4       Marquette     3       North Carolina     3	2       2       2         3       5       5         3       2       2         3       9       2         4       6       1         7       9       8         9       3       4	6 6 2 10 0 10 10 10 10 10 10 10 10 10 10 10 1	Team Providence Temple Texas Tech UCLA Utah UTEP Villanova Weber State Western Kentucky	60s         70s           7         2           3         5           2         2           7         10           3         3           4         2           3         4           2         6           4         4	80s         90s         00s           4         6         2           2         3         2           5         10         4           2         2         4           5         10         8           3         7         6           6         2         2           4         2         2           5         10         8           3         7         6           6         2         2           2         2         2           4         3         5
BYU STARTING LINEU Opponent BRADLEY IDAHO STATE at Hawaïi SOUTHERN WEBER STATE at Utah State vs. San Francisco ARIZONA STATE Fresno State WAGNER EASTERN WASHINGTON vs. Nebraska at Arizona EASTERN NEW MEXICO UNLV at UTEP at Air Force COLORADO STATE WYOMING at San Diego State at New Mexico UTAH TCU at UNLV AIR FORCE at Colorado State at Wyoming SAN DIEGO STATE NEW MEXICO at Utah at TCU	PS (1) Fredette Fredett	(2) Emery	(3) Abouo Abouo Haws Haws Haws Haws Haws Haws Haws Haws	(4) Tavemari Tavemari Tavemari Tavemari Tavemari Tavemari Hartsock Hartsock Hartsock Hartsock Hartsock Hartsock Hartsock Hartsock Hartsock Hartsock Hartsock Hartsock	(5) Miles Miles Miles Miles Miles Miles Miles Miles Miles Miles Miles Miles Miles Miles Miles Miles Miles
WON-LOSS RECORDS	STARTING LI	IEUPS	(3)	(4)	(5)
1-0 1-0 1-0 2-0 3-1 10-0	Loyd, Jr. Morgan, Jr. Morgan, Jr. Fredette Fredette Fredette	Emery Haws Emery Emery Emery Emery Emery	(J) Haws Tavernari Haws Abouo Haws Haws	Hartsock Hartsock Hartsock Tavernari Tavernari Hartsock	Miles Miles Miles Miles Miles Miles

# **3-Consecutive MWC Regular Season Titles — 2007, 2008 and 2009**

#### **COUGAR ROSTER BREAKDOWN**

COUGAR ROSTER BRI	EAKDOW	X		
STARTERS RETURNING (4) Name Pos. Jackson Emery G Jimmer Fredette G Chris Miles C Jonathan Tavernari F	<b>Cl. 20</b> Jr. (7.8 Jr. (16 Sr. (7.4	6.2 ppg, 3 1 ppg, 4.	<b>tats</b> 8 rpg, 3.0 3.0 rpg, 4. 0 rpg, 1.3 7.2 rpg, 1.	1 apg) apg)
STARTERS LOST (1) Lee Cummard G/F	Sr. (16	6.8 ppg, 6	6.2 rpg, 3.	4 apg)
OTHER LETTERWINNERS R Charles Abouo G James Anderson C Noah Hartsock F Michael Loyd, Jr.* G Lamont Morgan, Jr. G * Did not play last year	So. (2.9 So. (2.9 So. (2.4 So. (2.4 So. (2.0 Sr. (3.6	9 ppg, 1.1 5 ppg, 1.1 4 ppg, 2.1 0 ppg, 0.1 6 ppg, 1.1	9 rpg, 0.4 6 rpg, 0.6 3 rpg, 0.6 9 rpg, 1.2 4 rpg, 1.8 ats from 2	bpg) bpg) apg) apg)
OTHER LETTERWINNERS LO Gavin MacGregor C Matt Pinegar G Archie Rose G/F	Sr. (2.6 Fr. (0.2	6 ppg, 2. 2 ppg, 0. 4 ppg, 1.	2 rpg)	
OTHER REDSHIRTS RETUR Name Brock Zylstra * *Redshirted in 2006-0	<b>Pos.</b> G/F	Ht. 6-6 serving a	Wt. 205 a Church r	<b>CI.</b> Fr. mission
NEWCOMERS (3) Brandon Davies Tyler Haws Logan Magnusson	F G F	6-9 6-5 6-6	230 200 210	Fr. Fr. Jr.
BY POSITION POINT GUARD Jimmer Fredette Michael Loyd, Jr. Lamont Morgan, Jr.	6-2 6-1 5-10	Jr. So. Sr.		
WING Charles Abouo Jackson Emery Jimmer Fredette Tyler Haws Michael Loyd, Jr. Logan Magnusson Jonathan Tavernari Brock Zylstra	6-5 6-3 6-2 6-5 6-2 6-6 6-6 6-6	So. Jr. Jr. Fr. So. Jr. Sr. Fr.		
POST James Anderson Brandon Davies Noah Hartsock Chris Miles Jonathan Tavernari	6-11 6-9 6-8 6-11 6-6	So. Fr. So. Sr. Sr.		
<b>BY CLASS</b> SENIORS (3) Chris Miles Lamont Morgan, Jr. Jonathan Tavernari	6-11 5-10 6-6	F/C G G/F		
<b>JUNIORS (3)</b> Jackson Emery Jimmer Fredette Logan Magnusson	6-3 6-2 6-6	G G F		
<b>SOPHOMORES (4)</b> Charles Abouo James Anderson Michael Loyd, Jr. Noah Hartsock	6-5 6-11 6-2 6-8	G/F C G F		
<b>FRESHMEN (3)</b> Brandon Davies Tyler Haws Brock Zylstra	6-9 6-5 6-6	F G G/F		

#### FREDETTE, EMERY AND HAWS EARN VEGAS CLASSIC HONORS

LAS VEGAS (Dec. 23, 2009) – After leading the Cougars to the 2009 HoopTV Las Vegas Classic championship, BYU's Jimmer Fredette was named tournament MVP while Jackson Emery and Tyler Haws were named to the all-tournament team. The guard trio led the Cougars' high-octane attack at the Orleans Arena as BYU defeated Nevada 110-104 and Nebraska 88-66. The combined for 132 points – 66.0 per game – and to shoot .705 (43-61) from the field, .545 (12-22) from three and .971 (34-35) from the free throw line. Fredette posted averages of 28.5 points and 5.0 assists while shooting .679 (19-28) from the field and .944 (17-18) from the free throw line. Against Nevada he scored a career-high 33 points – including a 22-point second half – while dishing out six assists. He went for 24 points and four dimes against Nebraska in the championship game. Emery accounted for 24.0 points, 5.0 rebounds, 3.0 assists and 3.0 steals while shooting .667 (14-21) from the field, .692 (9-13) from three and 1.000 (11-11) from the free throw line. Emery set a career high with 25 points in the Nevada win and added 23 points against Nebraska. Haws added 13.5 points and 3.5 rebounds per game in the Vegas Classic. He shot .833 (10-12) from the field and 1.000 (6-6) from the free throw line. He was perfect shooting the ball against Nebraska, hitting 7-of-7 from the field and 6-of-6 from the free throw line for a career-best 20 points.

#### **ROSE SIGNS NEW CONTRACT**

PROVO, Utah (Nov. 13, 2009) – BYU Director of Athletics Tom Holmoe announced today that head men's basketball coach Dave Rose has signed a new five-year contract that will take him through the 2013-14 season. The current deal replaces the contract Rose signed in 2007. "I'm grateful to the university administration as well as Tom Holmoe and the athletic department for the opportunity they have provided for me and my family," Rose said. "BYU is a wonderful place to coach and I look forward to continued success. I have a great staff and players who are committed to this program." Since being named head coach on April 11, 2005, Rose has led the Cougars to at least 20 wins and a trip to the postseason in each of his four seasons. In the past three seasons Rose has guided the Cougars to three-consecutive Mountain West Conference regular season titles, three-straight trips to the NCAA Tournament and 25-plus wins each year. At 97-34 and a .740 winning percentage, Rose is off to the best four-year start of any coach in BYU basketball history. His win total places him tied for 12th all-time for best career starts in NCAA history behind the likes of Roy Williams, Jim Boeheim, Mark Few and Jamie Dixon. In MWC play Rose has set a new standard with a career record of 51-13 (.797) that places him third all-time in conference victories and first in winning percentage. Rose was named MWC Coach of the Year in 2006 and 2007 to become the first coach in BYU history to earn the annual league honor in back-to-back seasons.

#### **ROSE ANNOUNCES 2010-11 RECRUITING CLASS**

PROVO, Utah (Nov. 12, 2009) - BYU men's basketball coach Dave Rose has announced the commitment of four players who will join the Cougars for the 2010-11 season. Kyle Collinsworth of Provo High School and Anson Winder of Bishop Gorman in Las Vegas have signed national letters of intent while Chris Collinsworth and Nick Martineau will return to BYU after completing two-year missions for The Church of Jesus Christ of Latter-day Saints. Kyle Collinsworth, is a 6-foot-6 guard and a gifted ball handler and passer, will join the threetime defending Mountain West conference champions for the 2010-11 season. Last season, Collinsworth led Provo to a 24-1 record while averaging 18.4 points, 7.0 assists and 5.4 rebounds per game as a junior. After leading the Bulldogs to a second-place finish in the state tournament he was named the 4A MVP by the Deseret News and Salt Lake Tribune. Collinsworth also earned 4A tournament MVP honors and All-Valley honors from the Daily Herald. Collinsworth helped lead Provo to state titles his freshman and sophomore seasons. As a sophomore Collinsworth averaged 14.7 points, 3.0 assists and 4.8 rebounds and earned first-team all-state honors from the Deseret News and All-Valley honors from the Daily Herald. Winder, a 6-foot-3 combo guard, follows senior Jonathan Tayernari as the second player to join BYU from Bishop Gorman. Under the direction of Rice, Winder helped lead Bishop Gorman to a 28-5 record, the 4A Nevada state title, the Sunset Regional title and the Sunset Southwest League title his junior season. He posted averaged of 13.8 points, 8.2 rebounds and 3.0 assists and earned all-Southwest Sunset League honors and Bishop Gorman's 2009 Sportsmanship Award. At the High Energy Classic in Gillette, Wyo., Winder earned all-tournament honors. Winder plays for the Triple Double Elite AAU team. Nevada, Portland, UC Riverside and Idaho also recruited Winder. This past summer he posted games with 40 and 36 points. A 6-foot-9 forward with the skills to play at both the small and power forward positions, Chris Collinsworth helped lead BYU to 27-8 record and an outright regular season MWC title while averaging 3.2 points and 4.8 rebounds and chipping in 14 blocks, 19 assists and nine steals. He led the Cougars in rebounding seven times while posting double-digit boards on three occasions. Martineau, a 5-11 point guard out of Fruit Heights, Utah, played in 20 games as a true freshman. He averaged 5.8 minutes per game and totaled 13 points, 14 assists and eight rebounds. Martineau posted career highs of six points and four assists against Loyola Marymount.

#### **EMERY AND MORGAN NAMED TEAM CAPTAINS**

PROVO, Utah (Oct. 20, 2009) – BYU men's basketball coach Dave Rose announced Tuesday that senior Lamont Morgan, Jr., and junior Jackson Emery have been named captains for this year's team. "Jackson and Lamont are team players," Rose said. "They are proven leaders and have the respect of their teammates. They are willing to do whatever it takes to make this team better. Their teammates voted them as captains and I couldn't ask for better leaders." Morgan enters his third year in the program after redshirting in 2007-08 and playing a key role off the bench last season. The 5-foot-10 senior guard averaged 3.6 points, 1.4 rebounds and 1.8 assists while shooting .461 from the field and .412 from downtown. In his first season back from a two-year mission for The Church of Jesus Christ of Latter-day Saints in Mexico, Emery started 32 of 33 games while posting averages of 7.8 points, 3.8 rebounds and 3.0 assists. He was third on the team with 47 steals and shot .480 from the field, .377 from downtown and .738 from the free throw line. Known for his hustle and defensive play, Emery earned a spot on the 2009 MWC All-Defensive Team.

2009-10	BYU	Men's	Basketball
---------	-----	-------	------------

2009-10	CONGAR	GAME LEADERS
2003-10	UUUUAII	URIVIL LLADLIIU

	IU COUGAR GA	ME LEA	DERS
POINTS Name Jimmer Fredette Jackson Emery Tyler Haws Michael Loyd, Jr. Jonathan Tavernari Noah Hartsock	# of Times 11 4 3 1 1 1	High 49 21 20 17 1 17 17	Game at Arizona at Air Force at UTEP Eastern New Mexico UNLV UNLV UNLV
REBOUNDS Name Noah Hartsock Tyler Haws Jonathan Tavernari Jackson Emery Brandon Davies Charles Abouo	<b># of Times</b> 6 4 3 2 2 2	High 11 11 9 8 11 8	Game at Fresno State ASU, at UTEP UNLV Nebraska at Air Force ENM, CSU
ASSISTS Name Jimmer Fredette Jackson Emery Lamont Morgan, Jr Tyler Haws Jonathan Tavernari	2	High 10 9 7 6 3	Game Southern at UTEP Eastern New Mexico Idaho State UNLV
2009-1	D OPPONENT G	AME LE	ADERS
POINTS Name Armon Johnson	<b>School</b> Nevada	Total 30	
<b>REBOUNDS</b> Name Demetrius Monroe	<b>School</b> Idaho State	<b>Total</b> 11	
<b>ASSISTS</b> Name Oscar Bellfield	<b>School</b> UNLV	Total 9	
<b>BLOCKS</b> Name Derrick Jasper	<b>School</b> UNLV	Total 4	
<b>STEALS</b> Name Paul George	<b>School</b> Fresno State	Total 6	

#### **HOME OPENER ATTENDANCE MARKS**

The 16,276 on hand to witness BYU's 70-60 season-opening win over Bradley in the Marriott Center was the largest crowd for a home opener since 1994-95 when there were 17,654 in the stands for BYU's 96-80 win over Nevada. The attendance for home openers has increased each year since 2006-07, when 8,854 were on hand to see BYU outlast Idaho State 84-78 in overtime. In 2007-08 the Cougars got the best of Idaho State again, winning 90-69 with 12,153 in the Marriott Center. Last season 15,753 seats were full as BYU defeated Long Beach State 75-65 in the season/home opener.

#### **INTERNATIONAL PLAYERS AT BYU**

• Including sophomore Charles Abouo and senior Jonathan Tavernari, 28 international players have played basketball at BYU.

• The Cougars have had an international player on their varsity roster in 38 of the past 58 years.

 Foreign players at BYU have received 10 all-conference citations, two conference player of the year awards (Timo Saarelainen – 1985, Rafael Araujo – 2004), one conference freshman of the year award (Jonathan Tavernari – 2007) and eight All-America citations (Kresimir Cosic – 1972 and 1973, Rafael Araujo – 2004).

• According to a book about basketball in Finland by Mikko Simon, BYU has the distinction of being the first NCAA Division I school to have an overseas player on its roster when Timo Lampen, a native of Lahti, Finland, took the court for the Cougars in 1960-61.

• BYU also boasts the first foreign All-American in Kresimir Cosic, whose BYU jersey was retired on March 4, 2006. The Zadar, Yugoslavia, native played on the Cougar varsity team from 1971-73 and earned six All-America citations and three first-team All-Western Athletic Conference awards. He is the only BYU player to be inducted into the Basketball Hall of Fame. Cosic passed away in 1995.

• During the 2005 NCAA Men's Basketball Tournament, CBS Television analyst Billy Packer singled out Cosic during a discussion of the quality of international players now playing college basketball. Said Packer, "Kresimir Cosic, who played for BYU, was really the first great international player to play basketball in the United States."

#### NATIONAL TEAM EXPERIENCE

Senior Jonathan Tavemari (Brazil) and Charles Abouo (Cote d'Ivoire) gained valuble experience during the summer of 2009 playing for their respective country's national team. Tavemari helped Brazil win the 2009 FIBA Americas Championship to claim a spot in the 2010 World Championships. Abouo and Cote d'Ivoire booked their tickets to the World Championships by taking second at the FIBA Afrobasket Tournament.

#### **FIRST HALF LEADS, MARGIN OF VICTORY**

BYU has led at the half in all but one game this season and has held double-digit halftime leads in 11 games. The Cougars held their biggest halftime lead of 41 against Eastern Washington (55-14). BYU has won by at least 10 points in 14 of the team's 18 wins, 20-plus eight times and 30-plus six times.

2009-10 SCORING BY H									
	FIRST HALF	(Margin)	FIELD GOAL %	SECOND HALF	(Margin)	FIELD GOAL %	FINAL	(Margin)	FIELD GOAL %
BRADLEY	32-25	(+7)	37.5-27.3	38-35	(+3)	43.5-42.9	70-60	(+10)	40.0-36.0
IDAHO STATE	43-24	(+19)	43.3-26.7	44-29	(+15)	50.0-34.6	87-53	(+34)	46.9-30.4
at Hawai'i	41-31	(+10)	54.5-50.0	42-34	(+8)	57.1-31.0	83-65	(+18)	55.7-39.6
SOUTHERN	<b>57</b> -22	(+35)	53.7-38.5	50-29	(+21)	54.1-32.3	107-51	(+56)	53.8-35.1
WEBER STATE	38-34	(+4)	37.9-41.9	49-36	(+13)	<b>63.6-</b> 37.9	87-70	(+17)	49.0-40.0
at Utah State	35-32	(+3)	46.4-38.7	26-39	(-13)	30.8-47.6	61-71	(-10)	38.9-42.3
vs. San Francisco	35-24	(+11)	53.8-43.5	34-19	(+15)	47.8 <b>-26.1</b>	69-43	(+26)	51.0-34.8
ARIZONA STATE	39-23	(+16)	43.3-40.0	42-45	(-3)	44.4-48.1	81-68	(+13)	43.9-44.7
Fresno State	35-29	(+6)	43.8-38.5	37-38	(-1)	46.4-46.7	72-67	(+5)	45.0-42.9
WAGNER	41-23	(+18)	53.6-26.5	36-38	(-2)	41.9-36.1	77-61	(+16)	47.5-31.4
EASTERN WASHINGTON	55- <b>14</b>	(+41)	68.8 <b>-24.0</b>	36-20	(+16)	57.1-30.4	91- <b>34</b>	(+57)	64.2-27.1
vs. Nevada	46-50	(-4)	58.6-63.3	<b>64</b> -54	(+10)	63.3-58.8	<b>110</b> -104	(+6)	63.3-58.8
vs. Nebraska	49-35	(+14)	66.7-34.5	39-31	(+8)	56.0-52.2	88-66	(+22)	61.2-42.3
at Arizona	51-36	(+15)	59.4-43.3	48-33	(+15)	54.5-50.0	99-69	(+30)	56.9-46.4
EASTERN NEW MEXICO	<b>57</b> -27	(+30)	<b>73.3-</b> 35.5	38-22	(+16)	46.4-26.5	95-49	(+46)	60.3-30.8
JNLV	33-32	(+1)	26.8-41.2	44-41	(+3)	51.9-51.7	77-73	(+4)	36.8-46.0
at UTEP	37-34	(+3)	48.1-30.0	46-43	(+3)	54.9-36.2	83-77	(+6)	54.9-36.2
at Air Force	36-31	(+5)	56.0-44.4	31- <b>18</b>	(+13)	39.1-22.2	67-49	(+18)	47.9-33.3
COLORADO STATE	38-22	(+16)	53.8-37.5	53-25	(+28)	62.5-25.9	91-47	(+44)	58.6-31.4
NYOMING									
at San Diego State									
at New Mexico									
JTAH									
FCU									
at UNLV									
AIR FORCE									
at Colorado State									
at Wyoming									
SAN DIEGO STATE									
NEW MEXICO									
at Utah									
at TCU									
SEASON TOTALS (avg. margin	<b>798-548</b>	(+13.2)	51.0-38.1	797-629	(+8.8)	51.6-39.1	1595-1177	7(+22 0)	51.3-38.6

# 3-Consecutive MWC Regular Season Titles — 2007, 2008 and 2009

#### BYU BASKETBALL ON KSL NEWSRADIO (102.7 FM and 1160 AM)

The "Voice of the Cougars" is KSL Newsradio's Greg Wrubell, in his 14th season as the play-by-play broadcaster for BYU Basketball. Joining Wrubell on the broadcasts is former Cougar letterman Mark Durrant, in his 13th year as game analyst. In addition to live coverage of every Cougar game, the following programs can be heard each week on KSL Newsradio:



#### COACH ROSE ON KSL NEWSRADIO ...

- Coach's Corner with Dave Rose
- Mondays at 8:45 a.m. (beginning Dec. 7)
- The Dave Rose Show
- Mondays from 7-8 p.m. (beginning Nov. 30)

#### OTHER WAYS TO LISTEN

Fans in the Marriott Center can listen to home game broadcasts by tuning their portable/headset radios to KSL's delayfree and static-free in-arena translator at 1100 AM.

#### NETWORK AFFILIATES

KMGR 95.9 FM - Manti, UT KUNF 1210 AM - St. George, UT KTHK 105.5 FM - Blackfoot, Idaho Falls, Pocatello, ID

#### THE DAVE ROSE SHOW ON KSL-TV

BYU coach Dave Rose's weekly television show airs on Sunday evenings beginning Dec. 6 at 11 p.m. on KSL-TV, channel 5 in Salt Lake City and will be rebroadcast on The Mtn. (check weekly listings for scheduled air times).

#### **NONCONFERENCE HOOPS SCHEDULE ANNOUNCED**

PROVO, Utah (July 16, 2009) - BYU men's basketball coach Dave Rose announced the 2009-10 nonconference schedule Thursday, which features matchups with Arizona, Arizona State and Utah State as well as a trip to the Las Vegas Classic. The 16-game nonconference slate includes teams from nine different conferences and nine teams that qualified for postseason play in 2009. The Mountain West Conference schedule will be announced at a later date. On Nov. 17 BYU will host Idaho State, a team the Cougars have defeated in fivestraight contests including 85-65 in 2008. Three days later BYU will head to the Aloha State to play Western Athletic Conference member Hawai'i. The two teams last played in 1999, the Cougars' final season as members of the WAC. After the Hawai'i game the blue and white will host Southern University (Nov. 24) and Weber State (Nov. 27). BYU will look to protect its unbeaten home record (17-0) against the Wildcats. The Cougars will open the month of December with instate rival Utah State. BYU owns a 135-90 record against the Aggies but has lost four-straight in Logan. The game is scheduled for Dec. 2. On Dec. 5 the Cougars will play at Energy Solutions Arena for the fifth time since 2003 when they host San Francisco. BYU defeated Utah State 68-63 in 2008 at Energy Solutions where the Cougars are 2-2 all-time, BYU will remain in Utah and host Arizona State on Dec. 8 at the Marriott Center. The Cougars will be looking to avenge last season's one-point loss at the Stadium Shootout at the University of Phoenix Stadium. BYU will head to southern California to take on Fresno State at the Galen Center in Los Angeles on Dec. 12. Former Cougar head coach Steve Cleveland is at the helm of the Bulldog program. BYU returns to the Marriott Center following the neutral tilt at the Galen Center to host Wagner (Dec. 17) and Eastern Washington (Dec. 19) for its first two games of the Las Vegas Classic. The final two games of the Classic will be at the Orleans Arena in Las Vegas on Dec. 22 and 23. Nebraska, Nevada and Tulsa will also compete in the Classic. Matchups will be announced at a later date. BYU's last game of the 2009 calendar year will be at Arizona on Dec. 28. The Cougars and Wildcats were conference rivals in the 1960s and 70s when both teams were members of the WAC. The final home nonconference game will be against Eastern New Mexico on Jan. 2 and the nonconference schedule will conclude at UTEP on Jan. 9.

#### **IMPROVED DEPTH**

BYU's bench has scored at least 21 points 14 times and in double figures in all 19 games this season. Last season the BYU bench scored 20-plus points just eight times all season. The 46 bench points vs. Southern are the most bench points by a BYU team since the reserves scored 59 vs. Western Oregon on Dec. 22, 2006.

PTS/PAINT       PMBrgin       PTS-TAL       PMBrgin       PMSTREAK	2009-10 OFFENSIVE TR	ENDS (B)	VU-OPPONI	ENT)									
IDAMO STATE       36:16       1*20       25:41       19:12       17:71       100       100       14:10       100:12       14:18       15:07:00       35:73         at Hawain       4D28       (12)       328       (12)       328       (12)       320       (12)       320:11       (12)       130,500       22/2         SOLTHERN       4B:22       (12)       16:18       (2)       14:7       (17)       88       (0)       25:20       (15)       130,760       32/2         WEEBER STATE       24:26       (2)       16:18       (2)       14:7       (47)       88       (0)       25:20       (15)       130,780       88/3         WEEBER STATE       24:26       (2)       16:18       (+1)       5:31       96       60       11:17       2:1       83       00       00       11:17       12:2       (+10)       32:45       14:0       90:80       8/15         VaSDARE       33:22       (11)       20:7       (+13)       95       (+14)       46       12:2       (+19)       14:0       50:0       12:2       (+10)       32:34       12:2       14:0       14:0       14:0       14:0       14:1       14:0	P	TS/PAINT	(Margin)	PTS OFF T.O	. (Margin)	2ND CHANCE PTS	5 (Margin)	FASTBREAK PTS	6 (Margin)	BENCH PTS	6 (Margin)	BIG RUN	BIG LEAD
et Hawai       40-28       (+12)       32-8       (+24)       13-10       (+3)       20       (+2)       23-21       (+2)       13d/50       22/2         SOLTHERN       48-22       (+2)       10-7       (+3)       25-10       (+15)       12-2       (+10)       46-11       (+35)       14d/50       56/2         Subtremails       12-26       (-10)       5-4       (+1)       5-13       (#)       0.0       (0)       11-143       (2)       90/80       8/15         wis Sm Francisco       32-22       (+11)       2-0       (+13)       85       (+4)       21-2       (19)       23-15       (4)       100/60       32/1         ARIZONA STATE       2-26       (2)       8-4       (+4)       18-2       (+13)       18-12       (+6)       70/100       17/5         VAGNER       38-28       (+6)       11-12       (+1)       12-18       (6)       12-2       (+10)       38-44       (-2)       33-050       58/2         VASINERNONDA       44-18       20-41       14-14       (+7)       12-18       (6)       000       (0)       15-14       (+19)       34-4       (+10)       34-20       32/0       32/0 <td>BRADLEY</td> <td>16-16</td> <td>(0)</td> <td>19-12</td> <td>(+7)</td> <td>15-11</td> <td>(+4)</td> <td>0-2</td> <td>(-2)</td> <td>21-24</td> <td>(-3)</td> <td>8-0/8-0</td> <td>13/2</td>	BRADLEY	16-16	(0)	19-12	(+7)	15-11	(+4)	0-2	(-2)	21-24	(-3)	8-0/8-0	13/2
SOUTHERN       48:22       (126)       40.7       (133)       25:10       (115)       12.2       (10)       46:11       (14)       (130)       130/80       18/3         WEBER STATE       24:26       (2)       16:18       (2)       14.7       (+7)       88       (0)       25:00       (+5)       130/80       18/3         ws. Sen Francisco       33:22       (+11)       20.7       (+13)       95       (+4)       21:2       (+19)       23:15       (+8)       10:0/60       32/1         ARIZONA STATE       24:26       (2)       84       (+4)       16:2       (+14)       68       (+2)       130/80       8/3       32/1         MAGNER       36:22       84       (+11)       20.7       (+13)       95       (+4)       21:2       (+19)       23:4       (2)       140/50       22/0         EASTERN WASHINGTON       46:18       (42)       14:14       17       12:18       (6)       12:2       (+10)       36:4       (2)       140/40       36/9       36/20       36/20       36/20       36/20       36/20       36/20       36/20       36/20       36/20       36/20       36/20       36/20       36/20       36	IDAHO STATE	36-16	(+20)	25-4	(+21)	19-12	(+7)	10-0	(+10)	30-12	(+18)	15-0/6-0	35/3
WEBER STATE       24-26       (2)'       16-18       (2)'       14-7       (+7)'       8-8       (0)'       25-20       (+5)'       13.0/8.0       16/3         at Ubah State       16-26       (10)       5-4       (+11)       5-13       (6)'       0.0       (0)       11-13       (2)       90/8.0       8/15         ws. San Francisco       33-22       (+11)       20.7       (+13)       95       (+4)       21-2       (+19)       13-13       (2)       90/8.0       8/15         ARIZONA STATE       24-26       (2)       8-4       (+4)       15-2       (+14)       6-8       (2)       18-19       (1)       7.0/9.0       20/3         Freeno State       22-38       (16)       22-22       (0)       14-9       (+5)       196       (+10)       38-24       (2)       14-0/50       22/0         EASTERN WASHINGTON       46-18       (+28)       20-4       (+16)       19-0       (+10)       32-4       (2)       14-0/50       22/0         EASTERN WASHINGTON       46-18       (+28)       20-4       (+16)       18-16       (+2)       8-3       (+5)       8-0       (+8)       12-10       12-16       10       1	at Hawai'i	40-28	(+12)	32-8	(+24)	13-10	(+3)	2-0	(+2)	23-21	(+2)	13-0/5-0	22/2
at Utah State       16.26       (10)       5.41       (+1)       5.13       (8)       0.00       (0)       11.13       (2)       90/80       8/15         vs. Sen Francisco       33.22       (+11)       20.7       (+13)       95       (+4)       21.2       (+19)       23.15       (+8)       100/60       32/1         ARIZINA STATE       24.26       (2)       8.4       (+4)       16.2       (+14)       68       (=2)       18.19       (-7) (-70.00       27.0         Fresno State       22.38       (+16)       22.22       (0)       14.49       (+5)       19.66       (+13)       18-12       (+5)       70/10.0       17/5         WAGNER       36.28       (+8)       11.12       (+1)       12.18       (6)       12.2       (+10)       32.34       (-2)       14.0/50       22.0         EASTERN WASHINGTON       46.18       (+28)       20.44       (+16)       19.0       (+19)       84.4       (+4)       34.9       (+2)       30.0/50       58/2         vs. Nebraska       30.24       (+6)       16.16       (+2)       83.3       (+5)       80.0       (+8)       26.43       (+1)       40.90       20.0 <td>SOUTHERN</td> <td><b>48</b>-22</td> <td>(+26)</td> <td><b>40</b>-7</td> <td>(+33)</td> <td><b>25</b>-10</td> <td>(+15)</td> <td>12-2</td> <td>(+10)</td> <td><b>46</b>-11</td> <td>(+35)</td> <td>14-0/5-0</td> <td>56/2</td>	SOUTHERN	<b>48</b> -22	(+26)	<b>40</b> -7	(+33)	<b>25</b> -10	(+15)	12-2	(+10)	<b>46</b> -11	(+35)	14-0/5-0	56/2
us. Sam Francisco       33.22       (+11)       20.7       (+12)       9.5       (+4)       21-2       (+19)       23.15       (+6)       10.0.0/6.0       32/1         ARIZONA STATE       24.26       (2)       8.4       (+14)       16-2       (+14)       6.8       (2)       18-19       (+1)       7.0/9.00       20/3         Fresno State       22.38       (+6)       22.22       (0)       14.9       (+5)       19.6       (+13)       18-12       (+6)       7.0/9.00       20/3         VAGNER       36-28       (+8)       21.14       (+1)       12.18       (6)       12.2       (+10)       32.34       (2)       140.05.0       22/0         VaSNevada       42.48       (6)       21.14       (+7)       12.18       (6)       0.0       (0)       15.14       (+1)       60,6.0       10/4         vs. Nebraska       30.24       (+6)       18.16       (+2)       8.3       (+5)       8.0       (+8)       26.33       (+7)       13.0/9.0       32/0       32         ts. Nebraska       30.34       (+4)       16.14       (+5)       15.2       (+3)       4.12       (8)       4.22       (+1)       4.0/7.0	WEBER STATE	24-26	(-2)	16-18	(-2)	14-7	(+7)	8-8	(0)	25-20	(+5)	13-0/8-0	18/3
ARIZONA STATE       24-26       (2)       8-4       (+4)       16-2       (+14)       6-8       (2)       18-19       (1)       7.0/90       20/3         Freesno State       22-38       (16)       22-22       (0)       14-9       (+5)       19-6       (+13)       18-12       (+6)       7.0/10.0       17/5         VAGNER       36-28       (+8)       11.12       (1)       12-18       (6)       12-2       (+10)       32-34       (2)       14.0/5.0       22/0         EASTERN WASHINGTON       46-18       (+28)       20-4       (+16)       19-0       (+19)       8-4       (+4)       34-9       (+25)       33-0/5.0       58/2         vs. Nevada       42-48       (6)       21-14       (+7)       12-18       (6)       0.0       (0)       15-14       (+1)       60/60       10/4         vs. Nevada       42-48       (6)       21-17       (+10)       6-11       (+5)       80       (+8)       26-43       (17)       13-0/90       32/0       0         EASTERN NEW MEXICD       44-20       (+24)       16-11       (+5)       10-2       (+8)       41-22       (+19)       13-0/60       5/7	at Utah State		(-10)		(+1)		(-8)		(0)			9-0/8-0	
Fresno State       22.38       (16)       22.22       (0)       14.9       (+5)       19.6       (+13)       18.12       (+6)       7.0/10.0       17/5         WAGNER       36-28       (+8)       11.12       (-1)       12.18       (-1)       32.34       (-2)       32.34       (-2)       32.34       (-2)       32.30/5.0       58/2         vs. Nevada       42.48       (6)       21.14       (+7)       12.18       (-6)       0.0       (0)       15.14       (+1)       60/6.0       10/4         vs. Nevada       30-24       (+6)       18.16       (+2)       8.3       (+5)       8.0       (+8)       26.43       (-1)       30.32       2       13.0/9.0       32/0         EASTERN NEW MEXICO       44.20       (+2.4)       14.14       (0)       16-11       (+5)       8.2       (+6)       12.10       (+2)       15.0/10.0       33/2         EASTERN NEW MEXICO       44.20       (+2.4)       14.14       (0)       16-11       (+5)       10.2       (+8)       41.22       (+1)       14.0/4.0       49.0         UNLV       30.34       (+14)       16.14       (+2)       15.1       10.23       (+1/7)       80.			(+11)		(+13)		(+4)		(+19)		(+8)	10-0/6-0	
WAGNER       36-28       (+9)       11-12       (1)       12-18       (6)       12-2       (+10)       32-34       (2)       14-0/5-0       22/0         EASTERN WASHINGTON       46-18       (+28)       20-4       (+16)       19-0       (+19)       8-4       (+4)       34-9       (+25)       330/5-0       58/2         vs. Nevada       42-48       (6)       12-14       (+7)       12-18       (6)       0-0       (0)       15-14       (+1)       60/6-0       10/4         vs. Nevada       30-24       (+6)       18-16       (+2)       8-3       (+5)       8-0       (+8)       26-33       (+1)       130/9-0       32/0         at Arizona       28-34       (6)       27.17       (+10)       6-11       (+5)       8-2       (+6)       12-10       (+2)       15-0/100       33/2       24         EASTERN NEW MEXICO       44-20       (+2)       14-14       (+2)       15-12       (+3)       4-12       (+8)       41-22       (+19)       14-0/4-0       49/0         UNLV       30-34       (+4)       16-14       (+2)       15-12       (+3)       4-12       (+8)       28-26       (+17)       80/7-0	ARIZONA STATE	24-26	(-2)	8-4	(+4)	16-2	(+14)	6-8	(-2)	18-19	(-1)	7-0/9-0	20/3
EASTERN WASHINGTON 46-18 (+2) 204 (+16) 190 (+19) 84 (+4) 349 (+25) 330/50 58/2 vs. Nevada 4248 (5) 21-14 (+7) 12-18 (5) 00 (0) 15-14 (+1) 60/60 10/4 vs. Nevada 28-34 (5) 27-17 (+10) 6-11 (5) 8-2 (+6) 12-10 (+2) 150/100 33/2 EASTERN NEW MEXICO 44-20 (+24) 14-14 (0) 16-11 (+5) 10-2 (+8) 41-22 (+19) 14-0/40 49/0 UNLV 30-30-4 (+2) 12-14 (-2) 15-12 (+3) 4-12 (-8) 28-26 (+2) 7-0/60 5/8 at UTEP 26-24 (+2) 21-24 (-3) 2-10 (-8) 4-5 (-1) 40-23 (+17) 80/7-0 13/7 at Air Force 26-14 (+12) 12-9 (+3) 6-7 (-1) 4-2 (+2) 25-30 (-5) 13-0/6-0 27/2 COLORADO STATE 32-18 (+14) 30-10 (+20) 11-6 (+5) 14-0 (+14) 43-19 (+24) 12-0/5-0 46/1 WYOMING at San Dego State at New Mexico UTAH TCU AIR FORCE at Colorado State at	Fresno State	22-38	(-16)	22-22	(0)	14-9	(+5)	19-6	(+13)	18-12	(+6)	7-0/10-0	17/5
vs. Nevada 4248 (6) 21-14 (+7) 12-18 (6) 0-0 (0) 15-14 (+1) 6-0/60 10/4 vs. Nebraska 30-24 (+6) 18-16 (+2) 8-3 (+5) 8-0 (+8) 26-43 (+7) 13-0/9-0 32/0 at Arizona 28-34 (-6) 27-17 (+10) 6-11 (-5) 8-2 (+6) 12-10 (+2) 15-0/10-0 33/2 EASTERN NEW MEXICO 44-20 (+24) 14-14 (0) 16-11 (+5) 10-2 (+8) 41-22 (+19) 14-0/4-0 49/0 UNLV 30-34 (+4) 16-14 (+2) 15-12 (+3) 4-12 (-8) 28-26 (+2) 7-0/6-0 5/8 at UTEP 26-24 (+2) 21-24 (-3) 2-10 (-8) 4-5 (-1) 40-23 (+17) 80/7-0 13/7 at Air Force 26-14 (+12) 12-9 (+3) 6-7 (-1) 4-2 (+2) 25-30 (-5) 13-0/6-0 27/2 COLORADO STATE 32-18 (+14) 30-10 (+20) 11-6 (+5) 14-0 (+14) 43-19 (+24) 12-0/5-0 46/1 WYOMING at San Diego State at New Mexico UTAH TCU at UNLV AIR FORCE at Clorado State at Wyoming SAN DIEGO STATE NEW MEXICO at Utah at TCU SEASON TOTALS 599/482 (+117) 377-220 (+157) 237-175 (+62) 150-57 (+93) 511-377 (+134) at Utah at TCU	WAGNER	36-28	(+8)	11-12	(-1)	12-18	(-6)	12-2	(+10)	32-34	(-2)	14-0/5-0	22/ <b>0</b>
vs. Nebraska 30-24 (+6) 18-16 (+2) 8-3 (+5) 8-0 (+8) 26-43 (-17) 13-0/9-0 32/0 at Anizona 28-34 (-6) 27-77 (+10) 6-11 (-5) 8-2 (+6) 12-10 (+2) 15-0/10-0 33/2 EASTERN NEW MEXICO 44-20 (+24) 14-14 (-0) 16-11 (+5) 9-2 (+8) 41-22 (+9) 14-0/4-0 49/0 UNLV 30-34 (+4) 16-14 (+2) 15-12 (+3) 4-12 (-8) 28-26 (+2) 7-0/6-0 5/8 at UTEP 26-24 (+2) 21-24 (-3) 2-10 (-8) 4-5 (-1) 40-23 (+17) 8-0/7-0 13/7 at Air Force 26-14 (+12) 12-9 (+3) 6-7 (-1) 4-2 (+2) 25-30 (-5) 13-0/6-0 27/2 COLORADO STATE 32-18 (+14) 30-10 (+20) 11-6 (+5) 14-0 (+14) 43-19 (+24) 12-0/5-0 46/1 WYOMING at San Diego State at New Mexico UTAH TCU at UNLV AIR FORCE at UNLV AIR FORCE at Colorado State at Colorado State at Colorado State at Colorado State at TCU SEASON TOTALS 599/482 (+117) 377-220 (+157) 237-175 (+62) 150-57 (+93) 511-377 (+134) TTU SEASON TOTALS 599/482 (+117) 14/3/2 13/6/0 12/4/3 13/6/0			(+28)	20-4	(+16)	19-0	(+19)		(+4)	34-9	(+25)	<b>33-0</b> /5-0	
at Arizona       28-34       (6)       27.17       (+10)       6.11       (5)       8.2       (+6)       12.10       (+2)       15.0/10-0       33/2         EASTERN NEW MEXICO       44-20       (+2)       14.14       (0)       16.11       (+5)       10-2       (+8)       41-22       (+19)       14.0/4.0       49/0         UNLV       30-34       (+4)       16.14       (+2)       15.12       (+3)       4.12       (8)       28-26       (+2)       7.0/6.0       5/8         at UTEP       26-24       (+2)       21-24       (4)       21-29       (+3)       6-7       (-1)       4-2       (+2)       25.30       (5)       13.0/6.0       27/2         COLORADO STATE       32-18       (+14)       30-10       (+20)       11.6       (+5)       14-0       (+14)       43-19       (+24)       12-0/5.0       46/1         WYOMING       at San Diego State       at New Mexico       UTA+       14-0       (+14)       43-19       (+24)       12-0/5.0       46/1         UTAH       TCU       at UNIV       AIR FORCE       41       41-2       (+17)       12-0/5.0       46/1         SAN DIEGO STATE       NEW MEXICO	vs. Nevada		(-6)	21-14	(+7)		(-6)	0-0	(0)	15-14	(+1)	6-0/6-0	
EASTERN NEW MEXICO       44-20       (+24)       14-14       (0)       16-11       (+5)       10-2       (+8)       41-22       (+19)       14/0/4-0       49/0         UNLV       30-34       (+4)       16-14       (+2)       15-12       (+3)       4-12       (8)       28-26       (+2)       7-0/6-0       5/8         at UTEP       26-24       (+2)       21-24       (3)       2-10       (-8)       4-5       (-1)       40-23       (+7)       8-0/7-0       13/7         at Air Force       28-14       (+12)       12-9       (+3)       6-7       (-1)       4-2       (+2)       25-30       (5)       13-0/60       27/2         COLORADO STATE       32-18       (+14)       30-10       (+20)       11-6       (+5)       14-0       (+14)       43-19       (+24)       12-0/5-0       46/1         WYOMING       at San Diego State       at New Mexico       uTAH       12-0/5-0       46/1       12-0/5-0       46/1         UTAH       TCU       at New Mexico       uTAH       14/0       14-0       (+14)       43-19       (+24)       12-0/5-0       45/1         SAN DIEGO STATE       UTAH       TCU       San Diego State<	vs. Nebraska		(+6)	18-16	(+2)	8-3	(+5)		(+8)	26-43	(-17)	13-0/9-0	
UNLV       30-34       (+4)       16-14       (+2)       15-12       (+3)       4-12       (8)       28-26       (+2)       7-0/6-0       5/8         at UTEP       26-24       (+2)       21-24       (3)       2-10       (-8)       4-5       (1)       40-23       (+17)       8-0/7-0       13/7         at Air Force       26-14       (+12)       12-9       (+3)       6-7       (-1)       4-2       (+2)       25-30       (-5)       13-0/6-0       27/2         COLDRADD STATE       32-18       (+14)       30-10       (+20)       11-6       (+5)       14-0       (+14)       43-19       (+24)       12-0/5-0       46/1         WYOMING       at San Diego State       at UNLV       A1R FORCE       at UNLV       A1R FORCE       at UNLV       A1R FORCE       at Colorado State       at Vyoming       SAN DIEGO STATE       at Utah       at Utah       at Utah       at San DIEGO State       at Utah       at Utah       377-220		28-34	(-6)	27-17	(+10)	6-11	(-5)	8-2	(+6)	12-10	(+2)	15-0/10-0	33/2
at UTEP 26-24 (+2) 21-24 (-3) 2-10 (-8) 4-5 (-1) 40-23 (+17) 80/7-0 13/7 at Air Force 26-14 (+12) 12-9 (+3) 6-7 (-1) 4-2 (+2) 25-30 (-5) 13-0/6-0 27/2 COLORADO STATE 32-18 (+14) 30-10 (+20) 11-6 (+5) 14-0 (+14) 43-19 (+24) 12-0/5-0 46/1 WYOMING at San Diego State at New Mexico UTAH TCU at UNLV AIR FORCE at Colorado State at Wyoming SAN DIEGO STATE NEW MEXICO at Utah at TCU SEASON TOTALS 599/482 (+117) 377-220 (+157) 237-175 (+62) 150-57 (+93) 511-377 (+134) TIMES LED (BYU/OPP/TIE) 11/7/1 14/3/2 13/6/0 12/4/3 13/6/0	EASTERN NEW MEXICO	44-20	(+24)	14-14	(0)	16-11	(+5)	10-2	(+8)	41-22	(+19)	14-0/4-0	49/ <b>0</b>
at Air Force 26-14 (+12) 12-9 (+3) 6-7 (-1) 4-2 (+2) 25-30 (-5) 13-0/6-0 27/2 COLORADO STATE 32-18 (+14) 30-10 (+20) 11-6 (+5) 14-0 (+14) 43-19 (+24) 12-0/5-0 46/1 WYOMING at San Diego State at New Mexico UTAH TCU at UNLV AIR FORCE at Colorado State at Wyoming SAN DIEGO STATE NEW MEXICO at Utah at TCU SEASON TOTALS 599/482 (+117) 377-220 (+157) 237-175 (+62) 150-57 (+93) 511-377 (+134) TIMES LED (BYU/OPP/TIE) 11/7/1 14/3/2 13/6/0			(+4)		(+2)	15-12	(+3)		(-8)		(+2)	7-0/6-0	5/8
COLORADO STATE       32-18       (+14)       30-10       (+20)       11-6       (+5)       14-0       (+14)       43-19       (+24)       12-0/5-0       46/1         WYOMING       at San Diego State       at UNLV         AIR FORCE       at Colorado State       at TCU       SEASON TOTALS       599/482 (+117)       377-220 (+157)       237-175 (+62)       150-57 (+93)       511-377 (+134)       Image: Sinter Sinte	at UTEP		(+2)		(-3)		(-8)		(-1)		(+17)	8-0/7-0	
WYOMING       at San Diego State         at San Diego State       at New Mexico         UTAH       TCU         at UNLV       AIR FORCE         at Colorado State	at Air Force	26-14	(+12)		(+3)		(-1)	4-2	(+2)		(-5)	13-0/6-0	27/2
at San Diego State at New Mexico UTAH TCU at UNLV AIR FORCE at Colorado State at Colorado State at Wyoming SAN DIEGO STATE NEW MEXICO at Utah at TCU SEASON TOTALS 599/482 (+117) 377-220 (+157) 237-175 (+62) 150-57 (+93) 511-377 (+134) TIMES LED (BYU/OPP/TIE) 11/7/1 14/3/2 13/6/0 12/4/3 13/6/0		32-18	(+14)	30-10	(+20)	11-6	(+5)	14-0	(+14)	43-19	(+24)	12-0/5-0	46/1
at New Mexico UTAH TCU at UNLV AIR FORCE at Colorado State at Wyoming SAN DIEGO STATE NEW MEXICO at Utah at TCU SEASON TOTALS 599/482 (+117) 377-220 (+157) 237-175 (+62) 150-57 (+93) 511-377 (+134) TIMES LED (BYU/OPP/TIE) 11/7/1 14/3/2 13/6/0 12/4/3 13/6/0													
UTAH TCU at UNLV AIR FORCE at Colorado State at Colorado State at Wyoming SAN DIEGO STATE NEW MEXICO at Utah at TCU SEASON TOTALS 599/482 (+117) 377-220 (+157) 237-175 (+62) 150-57 (+93) 511-377 (+134) TIMES LED (BYU/OPP/TIE) 11/7/1 14/3/2 13/6/0 12/4/3 13/6/0													
TCU         at UNLV         AIR FORCE         at Colorado State         at Colorado State         at Wyoming         SAN DIEGO STATE         NEW MEXICO         at TCU         SEASON TOTALS       599/482 (+117)         377-220 (+157)       237-175 (+62)       150-57 (+93)       511-377 (+134)         TIMES LED (BYU/OPP/TIE) 11/7/1       14/3/2       13/6/0       12/4/3       13/6/0													
at UNLV AIR FORCE at Colorado State at Wyoming SAN DIEGO STATE NEW MEXICO at Utah at TCU SEASON TOTALS 599/482 (+117) 377-220 (+157) 237-175 (+62) 150-57 (+93) 511-377 (+134) TIMES LED (BYU/OPP/TIE) 11/7/1 14/3/2 13/6/0 12/4/3 13/6/0													
AIR FORCE at Colorado State at Wyoming SAN DIEGO STATE NEW MEXICO at Utah at TCU SEASON TOTALS 599/482 (+117) 377-220 (+157) 237-175 (+62) 150-57 (+93) 511-377 (+134) TIMES LED (BYU/OPP/TIE) 11/7/1 14/3/2 13/6/0 12/4/3 13/6/0													
at Colorado State at Wyoming SAN DIEGO STATE NEW MEXICO at Utah at TCU SEASON TOTALS 599/482 (+117) 377-220 (+157) 237-175 (+62) 150-57 (+93) 511-377 (+134) TIMES LED (BYU/OPP/TIE) 11/7/1 14/3/2 13/6/0 12/4/3 13/6/0													
at Wyoming SAN DIEGO STATE NEW MEXICO at Utah at TCU SEASON TOTALS 599/482 (+117) 377-220 (+157) 237-175 (+62) 150-57 (+93) 511-377 (+134) TIMES LED (BYU/OPP/TIE) 11/7/1 14/3/2 13/6/0 12/4/3 13/6/0													
SAN DIEGO STATE NEW MEXICO at Utah at TCU SEASON TOTALS 599/482 (+117) 377-220 (+157) 237-175 (+62) 150-57 (+93) 511-377 (+134) TIMES LED (BYU/OPP/TIE) 11/7/1 14/3/2 13/6/0 12/4/3 13/6/0													
NEW MEXICO at Utah at TCU SEASON TOTALS 599/482 (+117) 377-220 (+157) 237-175 (+62) 150-57 (+93) 511-377 (+134) TIMES LED (BYU/OPP/TIE)11/7/1 14/3/2 13/6/0 12/4/3 13/6/0													
at Utah at TCU SEASON TOTALS 599/482 (+117) 377-220 (+157) 237-175 (+62) 150-57 (+93) 511-377 (+134) TIMES LED (BYU/OPP/TIE) 11/7/1 14/3/2 13/6/0 12/4/3 13/6/0													
at TCU SEASON TOTALS 599/482 (+117) 377-220 (+157) 237-175 (+62) 150-57 (+93) 511-377 (+134) TIMES LED (BYU/OPP/TIE)11/7/1 14/3/2 13/6/0 12/4/3 13/6/0													
SEASON TOTALS         599/482         (+117)         377-220         (+157)         237-175         (+62)         150-57         (+93)         511-377         (+134)           TIMES LED (BYU/OPP/TIE) 11/7/1         14/3/2         13/6/0         12/4/3         13/6/0													
TIMES LED (BYU/OPP/TIE) 11/7/1 14/3/2 13/6/0 12/4/3 13/6/0													
		,	(+117)		(+157)		(+62)		(+93)		(+134)		
RECORD (W/L/T) 11-0/6-1/1-0 13-1/3-0/2-0 13-0/5-1/0-0 12-0/4-0/2-1 13-0/5-1/0-0		, ,	_	, ,	_						_		
	RECORD (W/L/T) 11	-0/6-1/1	-0	13-1/3-0/2-	0	13-0/5-1/0-0		12-0/4-0/2-1		13-0/5-1/0	-0		

# 3-Consecutive MWC Regular Season Titles — 2007, 2008 and 2009



### 2009-10 MWC STANDINGS (AS OF 12/30/09)

	MWC	Overall	Streak
BYU (14/13)	3-0	18-1	W13
Colorado State	2-1	11-6	L1
Utah	2-1	9-8	W1
New Mexico (rv/rv)	2-2	16-3	W2
UNLV (-/rv)	2-2	14-4	L1
San Diego State (-/rv)	2-2	13-5	W1
TCU	2-2	9-9	L1
Wyoming	1-3	8-10	L2
Air Force	0-3	8-8	L3

#### 2009-10 MWC PLAYERS OF THE WEEK

Nov. 16	Jimmer Fredette, Jr., G, BYU
Nov. 23	Darington Hobson, Jr. ,G/F, New Mexico
Nov. 30	Grant Parker, Sr., F, Air Force
Dec. 7	Roman Martinez, Sr., F, New Mexico
Dec. 14	Roman Martinez, Sr., F, New Mexico
	Kawhi Leonard, Fr., F, San Diego State
Dec. 21	Edvinas Ruzgas, Sr., G, TCU
Dec. 28	Jimmer Fredette, Jr., G, BYU
Jan. 4	Jimmer Fredette, Jr., G, BYU
Jan. 11	Jonathan Tavernari, Sr., G/F, BYU
	Andy Ogide, Jr., F, CSU
Jan. 18	A.J. Hardeman, So., F, New Mexico

#### PRESEASON MWC MEDIA POLL

School (First-place votes) Points 1. BYU (23)-215 2. San Diego State (1)-166 3. UNLV-161 4 Utah-143 5. New Mexico-141 6. Wyoming-89 7. TCU-82 8 Colorado State-58 9. Air Force-25 Preseason All-MM/C Jimmer Fredette, Jr., G, BYU Jonathan Tavernari, Sr., G/F, BYU Billy White, Jr., F, San Diego State

Zvonko Bulian, Sr., F. TCU Tre'Von Willis, Jr., G, UNLV Preseason Co-Players of the Year

# Jimmer Fredette, Jr., G. BYU

Preseason Newcomer of the Year Derrick Jasper, Jr., G, UNLV

Preseason Freshman of the Year Kawhi Leonard, F, San Diego State

#### IN THE 10 YEARS OF THE MWC ...

- BYU has had eight 20-win seasons, leading all MWC schools. Utah has had six, UNLV six, San Diego State five and Air Force, Wyoming and New Mexico three.

- BYU has had the league's top RPI three times, been second three times and third on four occasions. The Cougars were third in 2008-09 (37) behind Utah (14) and San Diego State (31).
- BYU has the most overall wins (232).
- BYU also has the most conference wins (102).
- BYU is tied for the most MWC regular-season titles (five).
- BYU is one of six MWC teams to win the MWC Tournament title.

#### PRESEASON MWC POLL

Mountain West Conference media members overwhelmingly selected three-time defending conference champion BYU as the preseason favorite to win the 2009-10 MWC regular season championship at the conference's annual media day in Denver on Tuesday. The Cougars took 23 of the 24 first place votes to finish with 215 points in the poll. BYU returns four starters this season after finishing 12-4 in MWC play and 25-8 overall, including a third consecutive NCAA Tournament appearance. This is the second year BYU has been tabbed the top conference team in the preseason poll. Two years ago the Cougars were also placed first and would eventually win the MWC title, going 14-2 in conference play. BYU junior guard Jimmer Fredette was also named Preseason Player of the Year in addition to joining senior forward Jonathan Tavernari in representing BYU on the Preseason All-Conference Team. The Cougars are the only team to have two players on the preseason squad. Fredette was a first-team all-MWC and MWC All-Tournament Team selection in 2008-09 while also being named to the USBWA All-District team. The junior is the returning leader in scoring (16.2 ppg) and assists (135) for the Cougars, having scored in double digits 29 times in 2008-09, including eight games with 20 or more points. Tavernari returns for his final season after earning MWC Freshman of the Year honors in 2006-07 and garnering two All-Conference selections. He is the Cougars' top returning rebounder (7.2 rpg) and ranked among league leaders in 3-point field goals (2nd/85), steals (3rd/49), rebounding (4th), scoring (6th/15.7 ppg) and 3-point percentage (8th/.381) last season. San Diego State collected the remaining firstplace vote and 166 points to finish in second in the poll, followed closely by UNLV in third with 161 points. Utah and New Mexico landed in the fourth- and fifth-place spots, respectively, with the Utes tallying 143 points to the Lobos' 141 points. Wyoming received 89 points to finish sixth, followed by TCU (82 points) in seventh, Colorado State (58 points) in eighth and Air Force (25 points) in ninth. San Diego State junior Billy White, TCU senior Zvonko Buljan and UNLV junior Tre'Von Willis were also selected to the All-Conference Team.

TEAM MWG STATS (THRU 1/18/10)	ALL	CONF	<b>INDIVIDUAL</b> MWC (THRU 1/18/10)	TOP BYU PLAY	/FR - ALL	TOP BYU PLAYER - CONF.
Scoring Offense	1st	1st	Scoring	Jimmer Fred		Jackson Emery - T4th
Scoring Defense	2nd	1st	Rebounding	Jonathan Tav	ernari - 17th	Jonathan Tavernari - 5th
Scoring Margin	1st	1st	FG Percentage	Jimmer Fred	ette - 4th	Jackson Emery - 6th
FT Percentage	1st	3rd	Assists	Jimmer Fred	ette - 2nd	N/A
FG Percentage	1st	2nd	FT Percentage	Jimmer Fred	ette - 1st	Brandon Davies - T1st
FG Percentage Defense	1st	1st	Steals	Jackson Eme	ry - 1st	Jackson Emery - T3rd
3FG Percentage	1st	2nd	3FG Percentage	Jimmer Fred	ette - 1st	Jonathan Tavernari - 10th
3FG Percentage Defense	2nd	2nd	3FG Made/Game	Jackson Eme	ry - 2nd	Jackson Emery - T2nd
Rebounding Average	3rd	2nd	Blocked Shots	Noah Hartso		Brandon Davies - 4th
Rebounds Allowed	2nd	4th	Assist/TO Ratio	Jimmer Fred	ette - 5th	N/A
Rebounding Margin	2nd	1st	Offensive Rebounds	N/A		Brandon Davies - T3rd
Blocked Shots	4th	2nd	Defensive Rebounds	Jonathan Ta	/ernari - 5th	Jonathan Tavernari - 3rd
Assists	1st	2nd	Minutes Played	N/A		N/A
Steals	2nd	6th				
Turnover Margin	3rd	1st	MWC TEAM HIGHS	BYU RANK	ACTUAL	
Assist/Turnover Ratio	2nd	2nd	Margin	1st	57 vs. Eastern \	
Offensive Rebounds	7th	T5th	E 110 1 M 1	2nd	56 vs. Southern	
Defensive Rebounds	1st	1st	Field Goals Made	2nd	42 vs. Southern	
Defensive Reb Pct	2nd	1st	Field Goal Attempts	2nd	78 vs. Southern	
Offensive Reb Pct	4th	5th	Field Goal %	1st 2nd		. Eastern Washington
3-FG Made	1st	2nd	3-Pt Field Goals Made	T2nd	.633 (38-60) vs 14 at Arizona	. Nevaua
			Free Throw Pct	1znu 1st		vs. San Francisco
NCAA STATS (THRU 1/10/10)	RANK	ACTUAL	Free Throw Pct	2nd	.964 (27-28) vs	
Won-Lost Percentage	з	94.1	Rebounds	2nd	50 vs. Eastern N	
Scoring Offense	9	84.5	Assists	T1st	27 vs. Southern	
Scoring Defense	75	63.6	A001010	1100	E7 Vo. Obdaherri	
Scoring Margin	6	20.9	MWC PLAYER HIGHS	BYU PLAYER -	RANK	ACTUAL
Field-Goal Percentage	4	51.0	Points	Jimmer Fred	ette - 1st	49 at Arizona
Field-Goal Pct Defense	40	39.3		Jimmer Fred	ette - 2nd	33 vs. Nevada
3-Point Field Goals/Game	43	7.9	Field Goals Made	Jimmer Fred	ette - 1st	16 at Arizona
3-Point Field-Goal Pct	5	42.4		Jimmer Fred	ette - T2nd	11 vs. Nevada
Three Pt FG Defense	82	31.8	Field Goal Attempts	Jimmer Fred	ette - T1st	23 at Arizona
Free-Throw Percentage	1	78.6	3-Pt Field Goals Made	Jimmer Fred	ette - 1st	9 at Arizona
Rebound Margin	28	6.8	Free Throw %	Jimmer Fred	ette - T1st	1.000 vs. Weber State
Assists Per Game	15	17.2	Steals	Jackson Eme	ry - T1st	5 vs. Southern
Assist Turnover Ratio	21	1.34				
Blocked Shots Per Game	129	3.7	NCAA (THRU 1/10/10)	BYU PLAYER -		ACTUAL
Steals Per Game	36	8.6	Points Per Game	Jimmer Fred		20.7
Turnovers Per Game	73	12.8	Field Goal Percentage	Jimmer Fred		48.7
Turnover Margin	41	3.3	3-Point Field Goals/Game	Jackson Eme		2.6
Personal Fouls Per Game	110	17.7		Jimmer Fred		1.9
			3-Point Field Goal Pct	Jackson Eme		44.6
			Free-Throw Pct	Jimmer Fred		92.7
				Tyler Haws -		87.3
			Assists Per Game	Jimmer Fred		5.3
			Blocked Shots Per Game			1.3
			Steals Per Game	Jackson Eme		2.6
			A	Jimmer Fred		1.7
			Assist Turnover Ratio	Jimmer Fred	ette - 141	1.78

# **2009-10 NUMERICAL ROSTER**

Г

NO.	NAME	POS.	HT.	WT.	YR.	EXP.	HOMETOWN (PREVIOUS SCHOOL)
0	Brandon Davies	F	6-9	230	Fr.	HS	Provo, Utah (Provo HS)
1	Charles Abouo	G/F	6-5	210	So.	1L	Abidjan, Cote d'Ivoire (Brewster Academy)
2	Lamont Morgan, Jr.	G	5-10	170	Sr.	1L	Pomona, Calif. (Saddleback CC)
4	Jackson Emery	G	6-3	185	Jr.	2L	Alpine, Utah (Lone Peak HS)
10	Michael Loyd, Jr.	G	6-1	170	So.	1L	Las Vegas, Nev. (Palo Verde HS)
12	Logan Magnusson	F	6-6	210	Jr.	TR	Heber City, Utah (Salt Lake CC)
13	Brock Zylstra	G/F	6-6	205	Fr.	RS	La Verne, Calif. (Bonita HS)
15	James Anderson	F/C	6-10	230	So.	1L	Page, Ariz. (Page HS)
23	Tyler Haws	G	6-5	200	Fr.	HS	Alpine, Utah (Lone Peak HS)
32	Jimmer Fredette	G	6-2	195	Jr.	2L	Glens Falls, N.Y. (Glens Falls HS)
34	Noah Hartsock	F	6-8	215	So.	1L	Bartlesville, Okla. (Bartlesville HS)
45	Jonathan Tavernari	F	6-6	215	Sr.	ЗL	Sao Bernardo, Brazil (Bishop Gorman HS)
54	Chris Miles	F/C	6-11	235	Sr.	ЗL	Provo, Utah (Timpview HS)

Head Coach: Dave Rose, 5th year (Houston, 1983) Associate Head Coach: Dave Rice (UNLV, 1991) Assistant Coaches: John Wardenburg (BYU, 1986); Terry Nashif (BYU, 2005) Director of Basketball Operations: Tim LaComb (Utah, 2006) Team Trainer: Robert Ramos (BYU, 1995)

#### **PRONUNCIATION GUIDE**

**CHARLES ABOUO** a-BOO-oh

JIMMER FREDETTE Frah-debt

LOGAN MAGNUSSON MAHG-nuh-sun

JONATHAN TAVERNARI tah-ver-NAHR-ee

BROCK ZYLSTRA ZIL-stra

TERRY NASHIF NASH-if

ROBERT RAMOS RAY-mus

		2009-10 SEAS	ON / CAREER HIGHS	
#	PLAYER	POINTS	REBOUNDS	ASSISTS
0	DAVIES, Brandon	14 vs. Nebraska, at UTEP	10 at Air Force	1 vs. Idaho State, at Hawaii, vs. Arizona St
	Career:	same	same	same
1	ABOUO, Charles	11 vs. Southern	8 vs. Eastern New Mexico, vs. CSU	3 vs. Southern, vs. Wagner, vs. CSU
	Career:	11 vs. CSU (08-09), Southern [09-10]	same	same
2	MORGAN, JR., Lamont	6 vs. Eastern New Mexico	4 vs. Eastern New Mexico	7 vs. Southern, vs. ENM
	Career:	12 vs. Western Oregon, vs. SDSU (08-09)	5 vs. TCU (08-09)	same
4	EMERY, Jackson	25 vs. Nevada	8 vs. Nebraska	9 at UTEP
	Career:	same	same	9 vs. Pepperdine (08-09), at UTEP [09-10]
10	LOYD, JR., Michael	17 vs. Eastern New Mexico same	5 vs. Eastern Washington same	4 vs. Wagner, vs. Eastern Washington same
12	MAGNUSSON, Logan	6 vs. Eastern New Mexico	5 vs. Southern	1, five times, last vs. CSU
	Career:	same	same	same
13	ZYLSTRA, Brock	5 vs. Eastern New Mexico	5 vs. Eastern New Mexico	1 vs. Eastern New Mexico
	Career:	same	same	same
15	ANDERSON, James	7 vs. Wagner	5 vs. Wagner	1 vs. Eastern New Mexico
	Career:	16 vs. CSU (08-09)	7 vs. Boise State, vs. CSU (08-09)	2 vs. Boise State (08-09)
23	HAWS, Tyler	20 vs. Nevada, at UTEP	11 vs. Arizona State, at UTEP	6 vs. Idaho State
	Career:	same	same	same
32	FREDETTE, Jimmer	49 at Arizona	7 at Utah State, at Arizona	10 vs. Southern
	Career:	same	8 at Wyoming (08-09)	10 at Utah (08-09), vs. Southern [09-10]
34	HARTSOCK, Noah	17 vs. UNLV	11 at Fresno State	6 vs. Eastern New Mexico
	Career:	same	same	same
45	TAVERNARI, Jonathan	19 at UTEP	9 vs. UNLV	4 vs. Arizona State
	Career:	29 vs. No. 6 Louisville (07-08)	13 vs. UNLV (08-09)	6 at Weber State (08-09)
54	MILES, Chris	14 vs. Southern	8 at Fresno State	3 at Fresno State
	Career:	24 vs. Cal Poly (08-09)	8 thrice, last at Fresno State (09-10)	4, twice, last vs. Portland (08-09)

# **Head Coach Dave Rose**

# 2009-10 BYU Men's Basketball



Since becoming head coach of the BYU men's basketball program on April 11, 2005, Dave Rose has guided the Cougars to an impressive array of on-the-court awards and accolades while his unassuming approach to service and the community has been recognized at the top of his profession.

Cougar fans have had plenty to "Rise and Shout" about with Rose at the helm. He has produced a four-year resume that is nearly unmatched. His 97 victories place him tied for 12th for best career starts by wins in NCAA history, behind the likes of Mark Few, Jamie Dixon, Roy Williams and Jim Boeheim. Rose has returned BYU to the

national stage with three-straight appearances in the top-25 polls and three-straight NCAA Tournament berths. Under his tutelage, Rose's teams have not only broken into the top-25 rankings but also achieved the MWC's first-ever two-time outright league championships while adding a third in 2009 (shared with Utah and New Mexico). Rose is the only BYU men's basketball coach to win conference coach-of-the-year honors in back-to-back seasons. He has also received district coach of the year accolades and honorable mention for national coach of the year. Another evidence of Rose's commitment to excellence is that his basketball program ranks in the top 10 percent nationally in multi-year NCAA Academic Progress Rate scores. As a result, the NCAA has honored BYU with Public Recognition awards in each of the past three seasons for their high academic achievement.

Rose first came to BYU as an assistant in 1997 to help newly hired head coach Steve Cleveland rebuild the Cougar program. Rose served eight seasons with Cleveland, including the last five as associate head coach, before being promoted to BYU's head job. Rose played a vital role in rebuilding BYU's program from an inherited 1-25 team into a regular NCAA Tournament participant and 20-game winner. BYU has qualified for postseason play in nine of the past 10 seasons, including six NCAA bids, while claiming five MWC titles. A strong evaluator of talent with a vast network of coaching connections across the country, Rose has a proven record as a top recruiter. He has been recognized as one of college basketball's top-25 recruiters as BYU has had multiple top-20 recruiting classes with Rose overseeing or coordinating its efforts. Ten recruits have earned conference newcomer honors or a major league award in their first season as a Cougar in the 12 years Rose has been in Provo.

- Jonathan Tavernari (2006-07 MWC Freshman of the Year)
- Trent Plaisted (2005-06 MWC Freshman of the Year, 2nd-team All-MWC)
- Mike Hall (2003-04 MWC Defensive Player of the Year, 3rd-team AlHMWC)
- Rafael Araujo (2002-03 Newcomer of the Year, MWC media poll, 3rd-team All-MWC)
- Jared Jensen (2001-02 MWC Co-Freshman of the Year)
- Trent Whiting (2000-01 MWC Newcomer Team, 2nd-team All-MWC)
- Terrell Lyday (1999-2000 MWC Newcomer of the Year, All-Tournament Team)

 Mark Bigelow (1998-99 WAC Freshman of the Year, Newcomer Team, 2nd-team All-WAC)

Mekeli Wesley (1997-98 WAC Newcomer Team)

 Ron Selleaze (1997-98 WAC Newcomer of the Year, Newcomer Team, 2nd-team All-WAC)

With 26 years of coaching experience—including 14 seasons as a head coach at the Division I, junior college and high school levels—Rose has a proven record of constant success. Prior to coming to BYU as an assistant in 1997, Rose compiled a 167-57 record at Dixie State College (St. George, Utah). Before being promoted to the head coaching position at Dixie, Rose served as a Rebel assistant coach under Ken Wagner for three seasons. Rose coached multiple sports at Millard and Pine View high schools in Utah before joining the staff at Dixie.

Rose excelled in both baseball and basketball as a two-sport athlete at Dixie State College in St. George, Utah, before serving a full-time mission for The Church of Jesus Christ of Latter-day Saints in Manchester, England, from 1977-79. Upon returning home, he transferred to the University of Houston where he completed his degree and was a shooting guard and co-captain of the famous "Phi Slamma Jamma" team featuring Hakeem Olajuwon and Clyde Drexler. In 1983 his Houston team was ranked No. 1 nationally and finished as the national runner-up.

A native of Houston, Texas, Rose and his wife Cheryl have three children and two grandchildren. Currently the Honorary Chairman of the Children with Cancer Christmas

Foundation, Rose works with his wife, Cheryl, and the team to annually serve and comfort local families who endure the challenges of raising a child who has cancer. Dave and Cheryl are also actively involved in a variety of other service and community initiatives. In 2008, Rose was honored by the National Association of Basketball Coaches with its Game Pillar Award for Service, one of only four Pillar Awards (Education, Leadership, Service and Advocacy) that the Association annually bestows on the most deserving among its vast membership. In 2008, Rose also became the 63rd recipient of the Dale Rex Memorial Award given annually to the person who has done the most for amateur athletics in the state of Utah.

#### **COMMENTING ON ROSE**

"Dave Rose is one of the best coaches I have ever known. He is not only the best at preparing you to succeed against your opponent by preparing game plans but also the greatest motivator I have ever been around. He has a special way to communicate with the players and instill confidence that enables you to play at the highest level every game. When my career at BYU came to an end, he continued to help me choose an agent, go to NBA camps and NBA workouts and begin my professional career. He never stopped supporting and believing in me. I will always be grateful for what he has done for me and continues to do for me now."

- Travis Hansen, Former BYU Cougar and Atlanta Hawk, playing professionally in Russia

"I have never been around a coach who had a feel for what makes each player tick like Coach Rose. The game plans he prepared were usually right on, and if we executed them we won the game. He is a coach that you not only want to play for but also would sacrifice almost anything for. He has been one of the most influential people in my basketball career, and I will forever benefit from his lessons on basketball and life. I've never seen any other coach like him."

- Mark Bigelow, Former BYU Cougar, playing professionally in Spain

"Dave Rose has done an outstanding job of establishing BYU as one of the premier programs in the Western United States. He's an outstanding teacher of the game, and equally important, is an outstanding person who demands the most out of his players both on and off the court. He's a credit to the coaching profession, and BYU is very fortunate to have him as its coach."

- UCLA Head Coach Ben Howland

"I'm impressed with the preparation of BYU and the poise they demonstrate. That's definitely a credit to Dave Rose and his coaching staff. Rose looks young, but he's got a lot of experience. He's done a nice job as a head coach ... He has experience at the highest levels of college basketball, both as a player and a coach." – ESPN Game Analyst Steve Lavin

– ESPIN Game Analyst Steve Lavin

#### WORTH NOTING

• Dave Rose has a .754 winning percentage as a college head coach (282-92), including a 25-8 (.758) record in 2008-09, a 27-8 (.771) mark in 2007-08 and a 167-57 (.747) record in seven seasons at Dixie State College.

• Dave Rose was named the Mountain West Conference Coach of the Year each of his first two seasons, becoming the first-ever BYU men's basketball coach to win back-to-back league coach-of-the-year honors.

• With a record of 54-13 in MWC games, Rose has the highest league winning percentage (.806) in conference history.

 By winning a share of the MWC regular season title in 2008-09, Rose is tied for the most titles in league history and is the only coach to have two outright regular season titles.


• BYU was the second-most improved team in the nation in 2005-06 under Rose and his coaching staff in their first season.

• The BYU coaching staff has more than 60 years of combined coaching experience.

The BYU coaching staff has playing experience in NCAA Final Fours, including a National Championship.

• The BYU coaching staff has played with or coached 27 NBA players

<b>ROSE</b>	DIVISION I COA	CHING LEDGER			
Schoo	ol Season	Overall	MWC	MWC Tourney	NCAA/NIT
BYU	2005-06	20-9	12-4	D-1	O-1 NIT
BYU	2006-07	25-9	13-3	2-1	O-1 NCAA
BYU	2007-08	27-8	14-2	2-1	O-1 NCAA
BYU	2008-09	25-8	12-4	1-1	O-1 NCAA
BYU	2009-10	18-1	3-0	0-0	0-0
DIVISI	ON I TOTAL	115-35 (.767)	54-13 (.806)	5-4 (.556)	0-4



## **Brandon Davies** 6-9 • 230 • freshman • forward Provo. Utah / Provo HS

LAST OUTING: Had 8 points, 4 rebounds and a block against Colorado State

SUMMARY: An athletic big man and excellent low post scorer, Davies helped lead Provo High School to back-to-back 4A state titles as a sophomore and junior and a second-place finish as a senior. Known for his ability to run the floor and his soft hands, Davies earned first-team all-state honors his senior year.

TRACKING DAVIES IN 2009-10: Had 8 points, 4 rebounds and a block against Colorado State ... recorded his first double-double, adding 10 points to career highs of 11 rebounds, 3 blocked shots and 26 minutes at Air Force ... matched a career high with 14 points at UTEP, adding 1 board and 1 assist ... played tough defense inside late against UNLV, adding 4 points, 4 boards, and 1 steal ... contributed 8 points, 1 rebound, 1 block and 1 steal in 14 minutes against Eastern New Mexico ... at Arizona, scored 6 points to go with 2 rebounds and 1 steal in 13 minutes ... scored a career-high 14 points vs. Nebraska on 6-of-7 shooting to go with 4 rebounds ... posted 8 points on 3-of-5 shooting to go with 3 boards and 1 steal vs. Nevada in the HoopTV Las Vegas Classic ... set a new career high with 12 points on 5-of-5 shooting, adding 1 block ... had 3 rebounds, an assist and a block against Wagner ... collected 2 rebounds, 1 point, 1 assist and 1 block in six minutes against Fresno State ... against Arizona State, had 3 rebounds, 1 assist, and two points off a one-handed dunk ... scored 4 points along with 3 rebounds and 1 block against San Francisco ... saw 7 minutes of action at Utah State ... upped his career high to 10 points, all in the first half (3-3 FG, 4-4 FT), adding 4 rebounds and 1 steal versus Weber State ... snagged a career-high 8 rebounds and scored 8 points to go with 1 block and 1 steal against Southern ... at Hawaii, recorded a new career-high 6 points (3-3), 1 rebound and 1 assist ... posted 2 points, 4 rebounds, 1 assist and 1 block vs. Idaho State ... came off the bench to

score 3 points, grab 3 rebounds and block one shot in 10 minutes against Bradley.

BEFORE BYU: PROVO HIGH SCHOOL: Played for Craig Drury at Provo High School ... helped lead the Bulldogs to state titles as a sophomore and junior and a second-place finish as a senior ... named first-team all-state by the Salt Lake Tribune and Deseret News as a senior ... averaged 14.0 points and 6.0 rebounds while leading Provo to a 17-1 record, including 10-0 in region place ... named to Long Beach Press-Telegram Best in the West Second Team played in Utah Valley All-Star Classic and earned MVP honors ... played in UBCA All-Star game ... played for Mike OConnor, Todd Phillips and John Palica for Utah Pump-N-Run club team.

PERSONAL: Mother is Linda Kathleen Davies ... has one brother and one sister ... lists Dwight Howard as his sports hero ... also recruited by Utah, Gonzaga, Utah State, Cal Berkeley, Washington State, Penn State and Santa Clara.

Brandon Davies – 2 Opponent BRADLEY IDAHO STATE at Hawai'i SOUTHERN WEBER STATE at Utah State vs San Francisco ARIZONA STATE at Fresno State WAGNER EASTERN WASHINGTON vs NEVADA vs NEVADA	Date GS 11/13/09 11/12/09 11/22/09 11/24/09 11/24/09 12/02/09 12/02/09 12/12/09 12/12/09 12/12/09 12/12/09 12/12/09 12/12/09 12/23/09 12/23/09 12/23/09 12/28/09 01/02/10 01/06/10 01/06/10 01/16/10	TOTAL           Min         FG         FGA           10         1         1           14         0         1           10         3         3           18         4         7           11         3         3           7         0         1           15         1         2           17         1         1           6         0         0           15         0         3	BUTC         3+FTS           Pct         3FG         FGA         Pct           1,000         0         0         0,000           ,000         0         0         0,000           ,000         0         0         0,000           ,000         0         0         0,000           ,000         0         0         0,000           ,000         0         0         0,000           ,000         0         0         0,000           ,000         0         0         0,000           ,000         0         0         0,000           ,000         0         0         0,000           ,000         0         0         0,000           ,000         0         0         0,000           ,000         0         0         0,000           ,600         0         0         0,000           ,400         0         0         0,000           ,333         0         0,000           ,600         0         0         0,000           ,600         0         0         0,000	$ \begin{array}{cccccccccccccccccccccccccccccccccccc$	CAREER HIGHS POINTS: 14 vs. Nebraska (2009), at UTEP (2010) FG MADE: 6 vs. Nebraska (2009) FG ATT: 10 at Air Force (2010) FG %: 1.000 (5-5) vs. Eastern Washington (2009) FT MADE: 5 at Air Force (2010) FT ATT: 6 vs. Nebraska (2009), vs. Colorado State (2010) FT %: 1.000 (5-5) at Air Force (2010) FT %: 1.000 (5-5) at Air Force (2010) REB: 10 at Air Force (2010) ASSISTS: 1 six times (2009) STEALS: 1 six times (2009) STEALS: 1 six times (2009) STEALS: 1 six times (2009) BLOCKS: 3 at Air Force (2010) MINUTES: 26 at Air Force (2010) MINUTES: 26 at Air Force (2010) First Half: -10 vs. Weber State Second Half: -8 vs. EWU, at UTEP Game: -14 vs. Nebraska, at UTEP
					First Half: - 10 vs. Weber State Second Half: - 8 vs. EWU, at UTEP Game: - 14 vs. Nebraska, at UTEP



#### CHARLES ABOUO 6-5 • 210 • sophomore • guard/forward Abidjan, Cote D'Ivoire

LAST OUTING: Matched his career highs of 8 rebounds and 3 assists against Colorado State, adding 10 points and a steal in 16 minutes

SUMMARY: A versatile player, Abouo was the Utah 3A Player of the Year in 2007 out of Logan High School before playing for Brewster Academy in 2007-08, where he helped his team earn a 31-4 record. Abouo played in all 33 games as a freshman in 2008-09 and helped the Cougars finish 25-8, win a share of the MWC regular season title and make a trip to the NCAA Tournament. He averaged 2.9 points and 1.9 rebounds while shooting 42.9 percent from downtown. Played with the Cote d'Ivoire (Ivory Coast) National Team during the summer of 2009 that finished second in the FIBA Africa Championships and qualified for the 2010 World Championships. Abouo is a good defender with a solid mid-range game and the ability to drive to the hoop or pull up and hit the three. He has excellent length and athleticism.

TRACKING ABOUO IN 2009-10: Matched his career highs of 8 rebounds and 3 assists against Colorado State, adding 10 points and a steal in 16 minutes ... played 7 minutes in a win at Air Force ... at UTEP, had 5 points, 3 rebounds and a steal ... grabbed 3 boards and registered 1 block against UNLV ... had a career-high 8 rebounds against Eastern New Mexico, adding 3 points and 1 assist ... hit his only shot for 2 points against Arizona ... posted 1 point in 3 minutes vs. Nebraska ... posted 2 points and 2 rebounds vs. Nevada in the HoopTV Las Vegas Classic ... scored 9 points, grabbed 2 rebounds and had 2 assists against Eastern Washington ... against Wagner, posted 5 rebounds, 3 assists, 2 points and 1 steal ... played 3 minutes at Fresno State ... netted 5 points in 10 minutes against Arizona State ... scored 5 points to add to 2 rebounds, 1 assist and 1 steal in 8 minutes ... scored 5 points and had 2 rebounds at Utah State ... scored 5 points, and 1 steal against Weber State ... scored 5 points, a career-high 3 assist, 3 rebounds, 1 assist, 3 rebounds, 1 assist, 3 rebounds, 1 block and 1 steal against Weber State ... take ... acared 5 points, a career-high 3 assist, 3 rebounds, 1 block and 1 steal against Weber State ... teach with 11 points, a career-high 3 assist, 3 rebounds, 1 block and 1 steal against Weber State ... teach against Mith 10 points, 3 career-high 3 assist, 3 rebounds, 1 block and 1 steal against Weber State ... teach against Mith 11 points, 3 career-high 3 assist, 3 rebounds, 1 block and 1 steal against Weber State ... teach against Mith 10 points, 3 career-high 3 assist, 3 rebounds, 1 block and 1 steal against Weber State ... teach against Mith 10 points, 3 career-high 3 assist, 3 rebounds, 1 block and 1 steal against Weber State ... teach against Mither Mith 10 points, 3 assist, 3 rebounds, 1 block and 1 steal against Weber State ... teach against Mither Mither Mither Mither Again 3 points against Against Mither Mither Against Mither Against Mither Against Mither Against Mither Against Mit

steal in 17 minutes against Southern ... scored 2 points, 5 rebounds a rebound against Web robated a bare of high with r points, 6 career-high tying 6 rebounds, 1 block and 1 assist vs. Idaho State ... started against Bradley, submitting 4 points, 5 rebounds 2 steals and 1 block.

**BEFORE BYU:** BREWSTER ACADEMY: Helped Brewster Academy (Wolfeboro, N.H.) set a school record with 31 wins while compiling a 31-4 overall record in 2007-08 ... team won the New England Preparatory School Athletic Conference (NEPSAC) Class A Championship ... advanced to the National Prep School Championship Final Four where Abouo scored 19 points in a semifinal loss ... team also won the Maine Central Institute Invitational, Brewster Invitational and New Hampton School Invitational titles ... defeated the China Junior All-Star Team, 111-47 ... coached by Jason Smith.

PERSONAL: Parents are Ernest and Yvonne Abouo ... enjoys cooking, drawing, playing soccer, eating, sleeping and watching movies ... favorite food is his mom's African cooking ... favorite book is Into Thin Air and favorite movie is Blue Streak ... played for the Utah Pump and Run AAU team with former BYU players Chris Collinsworth and Nick Martineau (both played in 2007-08 and are now serving two-year missions) ... also recruited by San Diego State, Wichita State, Utah State, Loyola, Montana, Tulsa and Virginia Commonwealth.

harles Abouo – sonent ADLEY HO STATE HO STATE HAWAI'' JTHERN BER STATE Jtah State San Francisco ZONA STATE	Date 11/13/09 11/17/09 11/20/09 11/24/09 11/27/09 12/02/09	GS Min * 18 * 10 14 17	TOTAL FG FGA 2 7 3 4 1 3	Pct 3F .286	3-PTS GFGA 0 1		FT FTA	Pct	REBOL									POIN	NTS: 11 vs			), vs.
ADLEY HO STATE Hawai`i JTHERN BER STATE Liah State San Francisco	11/13/09 11/17/09 11/20/09 11/24/09 11/27/09	* 18 * 10 14 17	27 34	.286			FT FTA	Det	011	- · · ·												
HO STATE Hawai`i JTHERN BER STATE Jtah State San Francisco	11/17/09 11/20/09 11/24/09 11/27/09	* 10 14 17	3 4		n 1			PUL	Off	Def Tot	Avg	PF FO	A TO	o Blk		Pts /	Δvg	ç	Southern [	2000	11	
Hawai`i JTHERN BER STATE Jtah State San Francisco	11/20/09 11/24/09 11/27/09	14 17		750		.000	0 0	.000	3	2 5	5.0	2 0	0 8	21	2	4 4	4.0		ADE: 4 vs			
JTHERN IBER STATE Jtah State San Francisco	11/24/09 11/27/09	17	1 3		0 0	.000	2 2	1.000	2	4 6	5.5	1 0	1	1 1	1	8 1	6.0					
:BER STATE Jtah State San Francisco	11/24/09 11/27/09			.333	0 0	.000	0 0	.000	1	0 1	4.0	2 0	0 .	1 0	1	2 .	4.7		\TT: 8 vs. \			
Jtah State San Francisco	11/27/09		3 5	.600	2 2	1.000	3 4	.750	1	2 3	3.8	0 0	3 .	1 1	1		6.3	FG 9	6: .667 (4-	-6) vs	. UNF (2	2008)
Jtah State San Francisco		13	0 4	.000	0 2	.000	56	.833	2	1 3	3.6	1 0	1 (	0 1	1	5 1	6.0	3FG	MADE: 2 a	at CSI	פּֿחַרַצו ו	lvs
San Francisco		15	1 1	1.000	n n	.000	3 5	.600	0	2 2	3.3	4 n	n :	3 N	n		5.8		SU (2009		, [2000	,, <b>v</b> o.
	12/05/09	8	1 4		0 1	.000	2 2	1.000	1	1 2	3.1	0 0	1	1 D	1		5.6				(0000)	
	12/08/09	10	2 2	1.000	1 1	1.000	0 0	.000	0 0	0 0	2.8	3 0	n r	, 0 0 0	0 0		5.5		ATT: 3 at			
resno State	12/12/09	3	0 1		o o	.000	0 0	.000	Ö	0 0	2.4	20	0	0 0 N N	Ő		4.9	3FG	%: 1.000	(2-2)	vs. CSl	J
AGNER	12/17/09	19	1 4		0 1	.000	0 2	.000	3	2 5	2.7	3 0	3 3	3 O	1		4.6	ſ	2009)			
STERN WASHINGTON	12/19/09	17	2 3	.667	1 1	1.000	4 6	.667	1	1 2	2.6	20		0 0	, 0		5.0	FT N	/IADE: 6 at	Pen	herdine	ເວບບ
NEVADA	12/22/09	8	1 2		o o	.000	0 0	.007	Ó	2 2	2.6	0 0		0 0	Ő		4.8		TT: 6 at P			
Vebraska	12/23/09	3	0 1		0 0	.000	1 2	.500	0	0 0	2.4	0 0		0 0 N N	n		4.0					
Nebraska Arizona	12/28/09	5	1 1		0 0	.000	0 0	.000	0	0 0	2.4	0 0		0 0 0 0	0		4.3		rs. CSU (20			tern
			1 6					1.000	2	68		00		υ υ 4 Ο	0		4.3 4.2	1	Nashingto	n (20	09)	
STERN NEW MEXICO	01/02/10	20				.000			2	1 3	2.6 2.6			4 U N 1	-		4.2 3.9		6: 1.000 (B			erdin
LV	01/06/10	8	0 1			.000	0 0	.000 .500				00			0 1		3.9 4.0		2008)	-/ -/	de. opp	or ann
JTEP	01/09/10	8	2 2		0 0	.000	1 2		0		2.6				1							
Air Force	1/13/10	7	02 45		0 1 0 0	.000	0 0	.000	0	0 0 5 8	2.5	0 0		0 0			3.8		: 8 vs. Eas			
LORADO STATE	01/16/10	17				.000	2 3	.667	3		2.8	3 0		0 0			4.1		2009), vs.			
als		2 220	25 58	.431	4 12	.333	24 35	.686	21	32 53	2.8	24 O	15 1	75	10	78 -	4.1	ASS	ISTS: 3 vs.	. Sout	hern (2	009),
																		Ň	s. Wagnei	r (20)	09) vs	
																			Colorado S			
																			CKS: 1, 7	times	s, last ve	i. UNL
																		(	2009)			
																		STE	ALS: 2 vs.	SDSL	1 (2003	J). vs.
																			Bradley (20		. (	,, · - ·
																			UTES: 25	vs. It	lisa (20	U8J
																		SEAS	SON-HIGH P	OINT	S (09-10	):
																		First	Half: 5 vs. E	actor	n Wachi	naton
																						iywiii
																		Seco	ond Half: 8 v	s. Idar	no State,	
																			Southern			
																		Gam	e: 11 vs. Sc	outher	n	
																			entage Mir			
																		4 FG	i, 2 3FG, 3		ade	
BOUO YEAR-BY-YI	EAR BYU STA	TS																				
AR GP (	GS MIN AVE	G FG	FGA	PCT 3F	G FI	SA P	CT	FT FI	TA I	PCT	)FF I	DEF 1	A TO	VG	PF	FO	A	AVG	TO BLK S	TL I	PTS AV	G
	1 354 10.7		75											1.9	33	1	13		22 3		96 2.	
108-09 33 tal 33	<b>1 354 10.7</b>		75 <b>75</b>							543 643	13			1.9 1.9	33	1	13 13		22 3 22 3		96 2. 96 2.	



#### LAMONT MORGAN, JR. 5-10 • 170 • senior • guard Pomona, Calif.

LAST OUTING: Against Colorado State, had 5 points, 1 rebound, 1 assist and 1 steal

SUMMARY: A lightning quick point guard, Lamont Morgan, Jr., was a key contributor for the Cougars in 2008-09 as they won a share of the MWC regular season title and earned a spot in the NCAA Tournament. Morgan, Jr., averaged 3.6 points and 1.8 assists off the bench while shooting 41.4 percent on threes. He brings excellent ball-handling, court vision and an uptempo style to the court. Morgan, Jr., redshirted in 07-08 after transferring from Saddleback Community College in Mission Viejo, Calif. A highly successful junior college program, SCC advanced to the state semifinal game in 2007 behind the play of Morgan, who started every game at the point and averaged 4.4 assists per contest.

TRACKING MORGAN, JR. IN 2009-10: Against Colorado State, had 5 points, 1 rebound, 1 assist and 1 steal ... hit a three-pointer and had 2 rebounds and 1 assist in 16 minutes at Air Force ... scored 2 points with 1 assist at UTEP ... played 2 minutes against UNLV ... had 7 assists, 6 points and 4 rebounds, all season highs, against Eastern New Mexico ... at Arizona, had 1 rebound and 1 assist ... had 1 assist at 1 assist and 1 steal season highs, against Eastern Wexico ... at Arizona, had 1 rebound against Eastern Washington ... against Wagner, added 5 points, 2 rebounds, 2 assists and 1 steal ... at Fresno State, hit one three-pointer and had 1 assist ... recorded 1 assist in six minutes of play against Arizona State ... shot 2-of-2 from the field and 1-of-1 from the free-throw line for 5 points, 3 assists and 1 steal against San Francisco ... at Utah State, notched a team-high 3 assists, 2 points and 1 board ... played 11 minutes against Weber State ... against Southern, served up a career-high 7 assists, adding 4 points, 2 rebounds and 1 steal ... compiled 2 points, 2 assists, 1 rebound and 1 steal at Hawaii ... had 2 points in 10 minutes of action against Idaho State ... played 3 minutes against Bradley.

**BEFORE BYU:** SADDLEBACK CC: Helped his team advance to the 2007 state semifinals with a 24-8 overall record and a 10-2 mark in the Orange Empire Conference ... named Orange Empire All-Conference ... started every game at the point, averaging 7.3 points and 4.4 assists per game ... led the team in assists 17 times on the year ... played in all 31 games for the Gauchos in 2005-06, helping his team to a 22-9 overall record ... averaged 3.2 points, 2.7 assists and 2.1 rebounds in his freshman campaign while shooting 80.8 percent from the free-throw line ... led the team in assists 11 times ... season highs of 13 points and seven rebounds ... named a Scholar Baller ... coached by Bill Brummel.

PERSONAL: Has one brother and one sister ... enjoys listening to music, dancing and poetry ... favorite actor is Denzel Washington ... favorite movie is Love and Basketball ... favorite food is Italian ... sports hero is Michael Jordan and non-sports hero is his mom.

amont Morg	an, Jr.	- 200	9-10	) Ga																			HIGHS			
					TOTAL		3-P				F	EBOUND	S								PC	JINTS	: 12 v	's. W0	DU (20	)09), vs.
oponent		Da	ite GS	Min	FG FGA	A Pct	3FG FG	A Po	t FT B	FTA	Pct	Off Def	Tot		PF FO	A 1	TO BI		Pts	Avg	1	SDS	U (20	1091	•	
RADLEY		11/13/0	J9	3	0 0	.000	0	0.000	0 0	0	.000	0 0	0	0.0	0 0	0	0 0	) ()	0	0.0	EC.		DE: 5 ε		11200	ופר
AHO STATE		11/17/0		10	1 2	.500	0	0 .000	0 0	0	.000	0 0	0	0.0	0 0	0	0 0	) ()	2	1.0			: 8 at (			
Hawai`i		11/20/0		7	1 2		ō	0 .000		0	.000	1 0	1	0.3	0 0	2	1 0		2	1.3						
JUTHERN		11/24/0		22	2 3			0.000		Ő	.000	0 2	2	0.8	0 0	7	2 0		4	2.0	FG					U (2009
EBER STATE		11/27/0		11	0 0		-	0.000		0	.000	0 0	Ō	0.6	20	, 0	1 0		Ō	1.6	1		SDSU (			
Utah State				6	1 1		-	00.00		0	.000	0 1	1	0.0	0 0	3		0	2	1.7	3F	GMA	ADE: 2	2. five	times	
		12/02/0					-			-	.000			0.6		3			5	2.1			T: 3, fo			
San Francisco		12/05/0		12	2 2			1 1.000		0			0		0 0	5		1 1	-							mes, las
RIZONA STATE		12/08/0		6	0 0			0 .000		0	.000	0 0	0	0.5	0 0	1	0 0	) ()	0	1.9						11165, 103
Fresno State		12/12/0		10	1 2			2 .500		0	.000	0 0	0	0.4	0 0	1	1 C	) ()	3	2.0			BDSU (			
AGNER		12/17/0	J9	18	1 1	1.000	1	1 1.000	) 2	2	1.000	0 2	2	0.6	0 0	2	2 0	) 1	5	2.3	FT					ate (200
STERN WASHINGTON		12/19/0	)9	16	0 0	.000	0	0.00	) 1	2	.500	0 1	1	0.6	1 0	2	2 0	) ()	1	2.2	1	vs. A	AFA-M	WC (	2009	)
NEVADA		12/22/0	)9	4	0 1	.000	0	0.00	) ()	0	.000.	0 0	0	0.6	0 0	0	0 0	) ()	0	2.0	I FT	ATT:	4 at V	Webe	r Stat	e (2008
Nebraska		12/23/0	)9	6	0 0	.000	0	0.00	0 0	0	.000	0 0	0	0.5	2 0	1	2 0	) 1	0	1.8	1		NOU			
Arizona		12/28/0		5	0 0			0 .000		Ō	.000	1 0	1	0.6	0 0	1	0 0	0	ō	1.7	i 👘				, va. i	
ASTERN NEW MEXICO		01/02/1		22	2 3		-	3.667		Ő	.000	1 3	4	0.8	0 0	7	2 1	1 1	6	2.0			/C (20			
		01/06/1		2	0 0			00.00		0	.000	0 0	Ō	0.8	0 0	'n		, , , ,	0	1.9	FT		.000 (			
UTEP		01/09/1		7	1 1		-	00.00		0	.000	0 0	0	0.8	0 0	1	1 0		2	1.9	1	State	e (200	08) vs	s. AFA	-
Air Force						1.000	0			0	.000			0.7		1		0	3	1.9	1	MW	/C`(20	logi		
		1/13/1		16	1 1		1	1 1.000					2		1 0	1	U L 1 C				RF		vs. TC		ເດຊາ	
LORADO STATE		01/16/1		16	2 2			1 1.000		0	.000	0 1	1	0.8	0 0			· ·	5	2.1						[2009]
tals			2	199	15 21	.714	7	9 .778	3 3	4	.750	3 12	15	0.8	6 0	33 1	15 C	) 7	40	2.1	AS					
																										ico (200
																					BL	OCK5	5:1 vs	s. CSL	I (200	19), at
																					1	SDS	U (20	1091		
																					ST	FALS	: 2 vs.	. Riće	(2008	BI
																							S: 28 v			
																						NUTE	J. 20 V	15. 30.	ט נבט	JUBJ
																					er	AGUN	-HIGH			.101.
																					Fin				) State,	, vs. ENIV
																					1		Air For			
																					Se	cond H	Half: 3	vs. Eas	tern N	ew Mexic
																					1	VS	Colora	ndo Sta	te	
																							vs. Eas			
																										IEXICO
																							age M			
																					4	FG, 2 🕻	3FG, 3	BFTN	lade	
																					1					
																					1					
																					1					
																					1					
IORGAN, JR. YE	AR-BY	-YEAR I	BYU S	STAT	S																					
		MIN	AVG	FG	FGA	PCT	3FG	FGA	PCT	FT	FTA	PC	r 01	F D	EF TI	от и	AVG	PF	FO	A	AVG	TO	BLK	STL	PTS	AVG
AR GE	* 65																									
EAR GF			60	44	00	464	11	24	440	00	20	600	,	0 7	ע דו	15	1 /	40	0	60	10	45		15	140	26
EAR GF 008-09 33 Dtal 33	3 1	534 1	16.2 16.2	41 <b>41</b>	89 89	.461 <b>.461</b>	14 <b>14</b>	34 <b>34</b>	.412 . <b>412</b>	23 23	36 <b>36</b>						1.4 <b>14</b>	43 <b>43</b>	0	60 60	1.8 <b>1.8</b>	45 <b>45</b>	2	15 <b>15</b>	119 <b>119</b>	3.6 <b>3.6</b>



#### JACKSON EMERY 6-3 • 185 • junior • guard Alpine. Utah

LAST OUTING: Had 7 points, 3 steals, 3 rebounds, and an assist against Colorado State

SUMMARY: Known for his competitiveness and clutch play, Jackson Emery is a quick player and solid defender with outstanding leaping ability. A good shooter from long range, he also has the athleticism and creativity to convert inside when going to the basket. He was a solid contributor as a freshman prior to leaving for a two-year Church mission. In 2008-09 as a sophomore, Emery started 32 of 33 games and was named to the MWC All-Defensive Team. He averaged 7.8 points, 3.8 rebounds and 3.0 assists while adding 49 steals. Emery helped BYU win a share of the MWC regular season title and a spot in the NCAA Tournament. Emery was the top player in Class 4A from the state of Utah as a senior and was named Utah's Mr. Basketball.

**TRACKING EMERY IN 2009-10:** Had 7 points, 3 steals, 3 rebounds, and an assist against Colorado State ... scored a game-high 21 points, hitting 5 treys, adding 5 rebounds, 3 assists, 2 steals and 1 block in 34 minutes at Air Force ... tied his career high for assists with 9, stealing the ball 4 times and adding 8 points and 2 rebounds at UTEP ... played a team-high 34 minutes against UNLV, scoring 9 points, including the game-clinching fadeaway basket, and adding 3 rebounds, 2 steals and 1 assist ... flirted with a triple-double at Arizona with 13 points, 8 assists, 7 rebounds, 2 steals and 1 block in 31 minutes ... named to the HoopTV Las Vegas Classic All-Tournament Team after averaging 24.0 points, 3.0 assists, 3.0 steals and 5.0 rebounds ... against Nebraska had 23 points on 6-of-9 shooting from the field, 4-of-6 shooting from downtown and 7-of-7 shooting from the free throw line while adding a career-best 8 rebounds, 3 steals and 3 assists ... scored a career-high 25 points against Nevada in the HoopTV Las Vegas Classic, hitting 8-of-12 from the field, 5-of-7 from three and 4-of-4 from the free throw line while adding 3 assists and 3 steals ... sho 6-of-7 for 15 points, 7 rebounds, 4 assists and 3 steals thome against Eastern Washington ... had a career high 5 assists, all in the first half, in addition to 3 rebounds, 2 points and 2 blocks against Wagner ... at Freson State, posted 4 steals and 4 points ... tied a career-high with 5 three-pointers, attempting a career-high 9 to score 17

points and adding 5 rebounds, 2 assists and 1 steal in a win against Arizona State... led the team with 14 points, adding 4 rebounds, 4 steals and 2 assists in a team-high 29 minutes against San Francisco ... played 26 minutes with an injured foot at Utah State, scoring 8 points with 1 steal ... ignited a second half run from the three-point line, finishing 4-of-6 from behind the arc for 15 points, 3 rebounds, 2 steals and 1 assist ... against Southern, scored a team-high 16 points, shooting 4-of-6 from long distance, adding 5 steals, 3 rebounds and 2 assists ... scored 11 points and added 6 rebounds, 3 steals, 2 assists, and 1 block at Hawaii ... tied his career high with 19 points vs. Idaho State while hitting a career-best 5 threes (5-of-8) and adding a career-best 7 rebounds, 3 assists and 3 steals ... scored 5 points and added 6 rebounds, 2 assists and 1 steal against Bradley.


**BEFORE BYU:** (Lone Peak HS): All-American nominee ... named the 2005 Mr. Basketball (Deseret Morning News), 4A-MVP (Salt Lake Tribune) and All-Valley (Daily Herald) while leading the Knights to the Class 4A State Championship his senior year ... averaged 20.8 points, 8.7 rebounds and 3.6 assists while recording B6 steals, nearly four a game, and 40 blocks during the season ... scored 24.8 points per game during the state tournament to earn MVP honors, finishing with 27 points on 7-of-11 shooting, 4-of-6 from three-point range, 9-of-10 free throws, 8 rebounds, 6 assists, 5 steals and 1 block in the title game against Box Elder ... knocked down a 40-foot shot at the first-period buzzer, and followed that with another clutch three-pointer just before the halftime horn ... altime Lone Peak steals leader and second all-time in scoring ... career highlights of 11 steals, 30 points and one triple-double ... graduated with honors (3.957 GPA) ... involved in Operation Smile ... also played for the Salt Lake Metro basketball club.

 <b>FDV</b>		rn.		)RS

2009 HoopTV Las Vegas Classic All-Tournament 2009 MWC All-Defensive Team

Jackson Emery – 2009-10 Game	bv-Game	CAREER HIGHS:
Jackson Emery – 2009-10 Came           Opponent         Date         GS         Min           BRADLEY         11/13/09         * 22           DAHO STATE         11/17/09         * 26           at Howai'i         11/20/09         * 27           SOUTHERN         11/24/09         * 22           SUTHERN         11/24/09         * 22           at Una State         12/06/09         * 26           at Francisco         12/07/09         * 26           at Francisco         12/07/09         * 26           at Francisco         12/07/09         * 16           ARIZONA STATE         12/17/09         * 16           EASTERN WASHINGTON         12/17/09         * 16           EASTERN WASHINGTON         12/19/09         * 23           vs NeVADA         12/22/09         * 37           vs Netroska         12/28/09         * 31           EASTERN NEW MEXICO         DNP         UNLV         01/06/10         * 34           UNLV         01/06/10         * 34         01/16/10         * 34           OLDRADO STATE         01/16/10         * 34         18           OLDRADO STATE         12/14/00         * 34         34	by-Game         FEBOLINOS         FEBOLINOS           FG FGA         Pct         FG FGA         Pct         FT FTA         Pct         Off         Def         Aug         PF FO         A TO         Bik         Sd         Pss           1         4         250         1         333         2         2         1000         0         6         6         0.4         0         2         0         3         19           4         7         571         1         4         250         2         4         500         2         4         6         63         2         2         1         3         11           5         10         500         4         6         667         2         2         1000         0         3         55         2         0         2         1         0         5         16           5         6         333         2         6         333         2         2         1000         0         4         4         1         0         0         1         1         2         0         0         1         1         1         1         1         1	Avg       FOINTS: 25 vs. Nevada (2009)         50       Air Force [2010]         117       FG MADE: 8 vs. Nevada (2009), at         128       FG ATT: 13 at Air Force [2010]         128       FG MADE: 5 vs. Idaho St (2009),         129       3FG MADE: 5 vs. Idaho St (2009),         120       3FG MADE: 5 vs. Idaho St (2009),         123       3FG MADE: 5 vs. Idaho St (2009),         124       3FG MADE: 7 vs. Air Force [2010]         125       (2009), at Air Force [2010]         126       FT MADE: 7 vs. Air Force (2009)         126       FT MADE: 7 vs. Air Force (2009)         127       Nevada (2009)         128       FT MADE: 7 vs. Air Force (2009), vs.         129       REB: 7 vs. Idaho St (2009), vs.         129       REB: 7 vs. Idaho St (2009), at         129       Arizona (2009)         129       ASISISTS: 9 at Pepperdine [2008], at UTEP (2010)         120       BLOCKS: 2 at AFA (2009), vs.         129       MiNUTES: 40 vs. Air Force (2009)         STEALS: 6 vs. Air Force (2009)         STEALS: 6 vs. Air Force (2009)         STEALS: 6 vs. Air Force (2009)         MINUTES: 40 vs. Air Force (2009)         MINUTES: 40 vs. Air Force (2009)         MINUTES: 40 vs. Air F
		Percentage Minimums - 4 FG, 2 3FG, 3 FT Made
EMERY YEAR-BY-YEAR BYU STATS		
YEAR         GP         GS         MIN         AVG         FG           2005-06         29         6         279         9.6         28           2008-09         33         32         942         28.5         85           Total         61         38         1221         20.0         113	FGA         PCT         3FG         FGA         PCT         FT         FTA         PCT         OFF         DEF         TOT         AVG         PF         FO           70         .400         13         .43         .302         10         13         .769         14         27         .41         1.5         .38         1           177         .480         40         106         .377         .48         .65         .738         16         109         125         .3.8         .88         .5           247         .457         .53         .149         .356         .58         .744         .30         .166         .2.7         .126         .6	A         AVG         TO         BLK         STL         PTS         AVG           19         0.7         19         7         10         79         2.8           100         3.0         3.6         10         47         258         7.8           119         2.0         55         17         57         337         5.5

3-Consecutive MWC Regular Season Titles — 2007, 2008 and 2009



## MICHAEL LOYD, JR. 6-1 • 170 • sophomore • guard Las Vegas, Nevada

LAST OUTING: Against Colorado State, scored 4 points with 1 rebound

SUMMARY: A 6-foot-1 sophomore out of Las Vegas, Nev., Michael Loyd is an athletic player who can contribute at either guard position. He appeared in all but three games as a true freshman in 2007-08, mostly playing back-up point guard, while averaging 8.8 minutes, 2.2 points, 1.2 assists and 0.9 rebounds per game. Loyd redshirted in 2008-09. In addition to his shooting touch, he is also known as a defensive stopper who excels in the open court as he ranked in the top 10 in steals, top 20 in scoring and top 25 in assists among all players in Nevada his senior year of high school.

**TRACKING LOYD, JR. IN 2009-10:** Against Colorado State, scored 4 points with 1 rebound ... had 2 rebounds and 1 assist at Air Force ... in his first career start, scored 7 points with 2 boards, 1 assist, 1 block and 1 steal in 33 minutes at UTEP ... had two key layups late, scoring 7 points with 2 boards and 2 assists against UNLV ... scored a career-high 17 points, shooting 7-of-11 from the field against Eastern New Mexico, adding 2 steals, 1 block and 1 assist in 35 minutes vs. Nevada in the HoopTV Las Vegas Classic ... had his second-straight game with 4 assists, setting a career-high 5 rebounds and scoring 3 points against Eastern Washington ... had a career-high 4 assists, had 4 points, 2 steals and 2 rebounds in 12 minutes versus Wagner ... scored 4 points, that 4 assists, 2 steals and 2 rebounds in 12 minutes versus Wagner ... had his second-straight game with 4 assists, setting a career-high 5 rebounds and scoring 3 points against Eastern Washington ... had a career-high 4 assists, had 4 points, 2 steals and 2 rebounds in 12 minutes versus Wagner ... had has second 4 points, had 4 assists, 2 steals and 2 rebounds in 12 minutes versus Wagner ... had a scored 4 points, had 4 assists, setting a career-high 5 rebounds in 5 minutes against Eastern Washington ... had a sasists in 4 minutes against Long 4 points, bad 4 assists, 2 steals and 2 rebounds in 12 minutes versus Wagner ... had a second 4 points, had 4 assists, and four points in 15 minutes at Fresno State ... posted 2 points and 2 assists in 4 minutes against Arizona State ... played 5 minutes ... hit 2-of 2 three-11 minutes versus 4 points and a rabe of 5 minutes ... hit 2-of 2 three-11 minutes versus 4 points and 2 assists and four points in 15 minutes against Long 5 minutes against Long 5 minutes against Long 5 minutes ... hit 2-of 2 three-12 minutes versus 4 points and 2 assists and 4 points, hand 4 assists and 7 rebounds in 12 minutes versus 4 points and 2 assist and four points in 15 minutes against Lub 5 tate ... against Weber State scored 5

pointers for 6 points plus 2 assists and 1 rebound against Southern ... notched 6 points in 14 minutes against Hawaii ... had 6 points, 2 rebounds and 2 assists vs. Idaho State ... scored 10 points, setting career-highs in field goal percentage (1.000, 4-of4) and 3-point percentage (2-of-2), adding 4 rebounds and 1 steal against Bradley.

**BEFORE BYU:** PALO VERDE HIGH SCHOOL: Led Palo Verde High School to a share of the Sunset Northwest League title and a 21-5 overall record as a senior ... earned Sunset Northwest First Team and All-Sunset Region Second Team accolades ... averaged 16.2 points, 4.0 rebounds, 3.3 assists and 2.4 steals while helping the Panthers advance to the Sunset Regional semifinals ... led the Sunset Northwest League in steals and assists, ranked second in scoring and three-pointers made, finished third in blocks and was fifth in rebounds ... ranked in the top 10 in steals, top 20 in scoring and top 25 in assists among all players in Nevada ... played for the Las Vegas Prospects AAU team under head coach Anthony Brown.

PERSONAL: Parents are Michael and Pamela Loyd ... has two brothers ... father played at UNLV from 1978-81 ... enjoys ping-pong, bowling and pool ... favorite actor is Denzel Washington ... sports hero is Kobe Bryant ... attended BYU summer camps since junior high school ... also recruited by Santa Clara, Northern Iowa, Northern Arizona and Idaho.

ichael Loyd, Jr.	- 2009-	lO Gan	n <mark>e-by</mark> -	Game	)													CA	REER	HIGH	S:		
			TOTAL	-	3-PTS	3			REBOUND	S								PC	)INTS:	17 vs	. Easte	rn Nev	<i>N</i> Mexico
onent		te GS Mi			3FG FGA	Pct	FT FTA	Pct	Off Def	Tot	Avg	PF FO		TO B		Pts	Avg		1200	191		-	
ADLEY	11/13/0				2 2		0 1	.000	0 4	4	4.0	1 0	-	-	D 1	10	10.0	FC					01
HO STATE	11/17/0	9 13	726	.333	1 4	.250	1 2	.500	0 2	2	3.0	0 0	2	3 1	0 C	6	8.0					1 [200	
ławai`i	11/20/0	9 14			2 2	1.000	0 0	.000	0 0	0	2.0	0 0		0 1	0 C	6	7.3					[2009	
JTHERN	11/24/0				2 2		0 0	.000	0 1	1	1.8	1 0	2		0 C	6	7.0	FG	%: <b>1.</b> C	200 (4	1-4) vs.	Bradle	ey (2009)
BER STATE	11/27/0	9 19	9 2 2	1.000	0 0	.000	1 1	1.000	0 0	0	1.4	1 0	1	3 1	D 1	5	6.6					M [20	
Itah State	12/02/0				0 0		0 0	.000	0 0	0	1.2	2 0	~	<u> </u>	0 C	0	5.5					[2009	
San Francisco	12/05/0				0 0		0 0	.000	0 0	0	1.0	0 0	-	-	0 C	0	4.7						
ZONA STATE	12/08/0				0 2		0 0	.000	0 0	0	0.9	1 0			D 1	2	4.4					s. Brac	lley (2009
resno State	12/12/0				0 1		0 0	.000	0 0	0	0.8	0 0			0 C	4	4.3	VS.	South	nern [2	2009]		
GNER	12/17/0			.000	0 0		4 6	.667	0 2	2	0.9	0 0			2 2	4	4.3	FT	MAD	E: 4 vs	. Wac	ner [20	009], at
STERN WASHINGTON	12/19/0				0 0		12	.500	0 5	5	1.3	0 0		-	0 C	3	4.2			P (201			,
JEVADA	12/22/0				0 1		1 1	1.000	0 0	0	1.2	0 0	0		0 C	3	4.1					- 1000	01 -+ 1 77
lebraska	12/23/0				1 1	1.000	0 0	.000	1 1	2	1.2	1 0	0		0 C	3	4.0	FI			vagne	r (200	19], at UTI
izona	12/28/0				0 0		0 0	.000	0 0	0	1.1	0 0	0	1	0 C	0	3.7		(201				
STERN NEW MEXICO	01/02/*				36		0 1	.000	0 0	0	1.1	1 0		4	12	17	4.6	FT	%: .7	50 vs.	Peppe	erdine (	2008)
LV	01/06/1	0 10			1 2	.500	0 2	.000	0 2	2	1.1	2 0	2	2	0 C	7	4.8						aton (200
ЛЕР	01/09/1	0 * 3	3 1 5	i .200	1 2	.500	4 6	.667	0 2	2	1.2	3 0	1	4	1 1	7	4.9						
vir Force	1/13/1				0 0		0 1	.000	0 2	2	1.2	0 0		-	0 C	0	4.6	AS					)09), vs.
ORADO STATE	01/16/1				0 2		0 0	.000	0 1	1	1.2	2 0	0		0 C	4	4.6		East	ern W	/ashing	gton [2	009]
als		1 26	5 31 58	.534	13 27	.481	12 23	.522	1 22	23	1.2	15 O	23 2	25	2 8	87	4.6	BL	OCKS	: 1, fou	ur time	s	
																		ST		2, fou	ır timo	-	
																							10
																		IVI	NUIE	5:33	atuit	P (20	ТОJ
																		e	леом	Luich	I DOIN.	<b>FS (09</b>	.101.
																							ew Mexico
																		Se	cond H	Half: 7	' vs. Uľ	JLV	
																		Ga	me 1	7 vs F	asterr	New	Vlexico
																				ageN			10/100
																		41	FG, 2 :	3FG, 3	3 FT N	lade	
)YD, JR. YEAR-BY-	YEAR BYU	STATS																					
AR GP (	GS MIN	AVG F	G FGA	PCT	3FG	FGA	PCT	न न	A PC		FF D	EF T	OT I	AVG	PF	FO	A	AVG	TO	BLK	STL	PTS	AVG
07-08 32	0 282	8.8 2	3 53	.434	8	21 .	381 1	10 1	5 .667	,	5 2	23 2	28	0.9	17	0	37	1.2	33	2	9	64	2.0
tal 32	0 282	8.8 2	3 53	.434	8	21	.381	10 1	5.66	1	5	23	28	0.9	17	n	37	12	33	2	9	64	2.0
				TUTI		<b>4</b> 1												1.6		-			



## Logan Magnusson $6-6 \cdot 210 \cdot junior \cdot forward$ Heber City, Utah / Salt Lake CC

LAST OUTING: Converted 1 free throw with 1 board and an assist against Colorado State

SUMMARY: Logan Magnusson, known for his versatility and toughness, comes to BYU after achieving great success at Wasatch High School, Dixie State and Salt Lake Community College. At Wasatch he won two state titles and was twice named first-team all-state. At Dixie State his freshman year he helped lead the Rebels to the Region 18 championship game. Last season he did it all for SLCC, averaging 8.3 points, 5.6 rebounds and 3.5 assists while helping lead the Bruins to the NJCAA Division I National Title.

TRACKING MAGNUSSON IN 2009-10: Converted 1 free throw with 1 board and an assist against Colorado State ... played 3 minutes at Air Force ... had career bests with 14 minutes and 6 points (2-of-3), hitting his first three-pointer, while submitting 2 rebounds and 1 assist against Eastern New Mexico ... saw 2 minutes of play at Arizona ... played 2 minutes vs Nebraska ... had 2 rebounds against Eastern Washington ... played 4 minutes versus Wagner ... played 3 minutes against San Francisco, recording 1 rebound and 1 assist ... had 1 rebound in 1 minute at Utah State ... played 1 minute against Weber State ... hit a three and had a carer-high 5 boards and one assist against Southern ... saw 2 minutes of playing time at Hawaii ... scored 2 points - his first points as a Cougar - and had 3 boards against Idaho State ... against Bradley, collected 2 rebounds and 1 assist in just 2 minutes of play.

BEFORE BYU: SALT LAKE COMMUNITY COLLEGE: Started for Norm Parrish at SLCC in 2008-09 ... helped lead the Bruins to the 2009 NJCAA Division I National Title, the first in program history, and a 31-6 overall record ... SLCC defeated 4 top 10 opponents in the NJCAA National

Tournament ... started in 31 of 34 games ... averaged 8.3 points, 5.6 rebounds and a team-best 3.5 assists ... shot .530 from the field, .464 from downtown and .794 from the free throw line ... named honorable mention all-region. DIXIE STATE COLLEGE: Averaged 8.8 points, 6.5 rebounds and 2.8 assists at Dixie State College while playing for Jon Judkins ... helped the Rebels to a 21-12 record and a trip to the Region 18 championship game. WASATCH HIGH SCHOOL: Played for his father, Lonnie Magnusson ... named first-team all-state by the Deseret News as a senior while averaging 15 points, 8 rebounds and 4 assists ... as a junior earned first team all-state honors from the Deseret News while averaging 11.2 points and 6.4 rebounds ... named honorable mention all-state by the Deseret News as a sophomore ... helped lead Wasatch High School to back-to-back state titles in 2003 and 2004 ... also played for Chris Jones for the Utah Heat and for Todd Phillips for the Utah Pump-N-Run club teams.

PERSONAL: Parents are Lonnie and Lori Magnusson ... has two brothers and one sister ... older brothers Lance and Luke played basketball at Snow College ... served a mission for The Church of Jesus Christ of Latter-day Saints in Vancouver, British Columbia.



## Brock Zylstra 6-6 • 210 • freshman • guard/forward La Verne, Calif. / Bonita HS

LAST OUTING: Played 3 minutes and had one assist against Colorado State

SUMMARY: Brock Zylstra is part of a competitive group of young wing players on the Cougar roster. The freshman has good size and is a proven allaround player out of Bonita High School in La Verne, Calif., where he averaged 22 points, 12 rebounds three steals and one block as a senior while earning his second Miramonte League MVP award.

TRACKING ZYLSTRA IN 2009-10: Played 3 minutes and had one assist against Colorado State ... hit a free throw in 2 minutes at Air Force ... saw the most time of his BYU career against Eastern New Mexico, setting new career highs with 15 minutes, 5 points, 5 rebounds, 1 assist and 1 steal ... had 1 rebound in 1 minute against Arizona ... grabbed a new career-high 4 rebounds and scored 2 points against Eastern Washington ... recorded his first career block in four minutes against Wagner ... played 2 minutes against San Francisco ... played 1 minute against Utah State ... played 1 minute against Weber State ... scored one field goal on a fast break layup and added 1 rebound against Southern ... scored his first points as a Cougar on a field goal against I... where the state ... scored is first points as a couger on a field goal against I... scored is first points against I... scored his first points as a Cougar on a field goal against I... scored 2 minutes against I... scored 2 minutes against I... scored 2 minutes against I... scored 3 minutes against I... scored 4 minutes 4 minutes

**BEFORE BYU:** BONITA HIGH SCHOOL: Averaged 22 points, 12 rebounds, three steals and one block per game as a senior at Bonita HS ... named first-team All-CIF as both a junior and a senior ... selected as the Most Valuable Player of the Miramonte League for the second year in a row and the league Player of the Year by the San Gabriel Valley Tribune in addition to being named first-team All-League by the Inland Valley Daily Bulletin as a senior ... also named the team MVP and school Athlete of the Year after breaking school records in scoring, three-pointers made and steals

... jersey retired following the 2005-06 season ... Miramonte League MVP as a junior ... also earned first-team All-San Gabriel Valley (Tribune) and second-team All-Inland Valley (Daily Bulletin) recognition ... multiple tournament MVP and all-tournament citations ... coached by Greg Eckler ... also named all-league twice in golf ... active in choir, Boy's Athletic Association and Letterman's Club ... named to the Principal's Honor Roll all four years ... received the Order of Merit for students above a 4.0 GPA and the President's Award for Educational Excellence ... Exemplary and Life member of the California Scholastic Federation.

PERSONAL: Parents are Dave and Maxine Zylstra ... served a mission for The Church of Jesus Christ of Latter-day Saints in New Zealand ... dad played football and basketball in college ... began playing basketball at the age of five ... enjoys golf ... sports hero is Tiger Woods because no athlete in recent memory has dominated a sport like he has ... recruited by Yale, Harvard, UC Davis, UC Irvine, UC Santa Barbara and Dartmouth ... pre-business management major.

TOTAL         3PTS         FEBOL/NDS           Depropert         Date (SS         Nin<
PADLEY       Did Not Play       Did N
tHawaii       11/20/09       1       1       1.000       0       0.000       0       0       0.00       0       0.00       0       0.00       0       0.00       0       0.00       0       0.00       0       0.00       0       0.00       0       0.00       0       0.00       0       0.00       0       0       0.00       0 </td
tHawaii       11/20/09       1       1       1.000       0       0.000       0       0       0.00       0       0.00       0       0.00       0       0.00       0       0.00       0       0.00       0       0.00       0       0.00       0       0.00       0       0.00       0       0.00       0       0       0.00       0 </td
UTHERN       11/24/09       5       1       3       .333       0       1       .000       0       1       1       0.3       0
EBER STATE       11/27/09       1       0       0       000       0       0       0000       0       0       000       0       0       000       0       0       000       0       0       000       0       0       000       0       0       000       0       0       000       0
Uberh State       12/QE/Q9       1       0       0.000       0
San Francisco       12/05/09       2       0       0,000       0       0,000       0       0,000       0
IZDNA STATE       DNP         Freeso State       DNP         ASNER       12/17/09       4       0       1       000       0       0.000       0       0.01       1       0
MARINER         12/17/09         4         0         1         000         0         0         0.000         0         0.000         0         0.000         0         0.01         1         0         0         1         0         0         1         0         0         1         0         0         0         1         0         0         1         0         0         1         0         0         1         0         0         1         0         0         1         0         0         1         0         0         1         0         0         1         0         0         1         0         0         1         0 <t< td=""></t<>
INSTERN WASHINGTON       12/19/09       6       1       3       .333       0       0.000       0       0.000       1       3       4       0.6       0       0       1       0       2       0         NEVADA       DNP       DNP       DNP       DNP       0
SNEVADA DNP SNEVADA 22/23/09 0 0 0.000 0 0.000 0 0 .000 0 0 0.000 0 0 0 0 0 0 0 0 0 0 0 0 0 0 0 0 0 0
SNebraska       12/23/09       0       0       0.000       0       0.000       0       0.000       0       0.000       0       0.000       0       0       0.000       0       0       0.000       0       0.000       0       0.000       0       0.000       0       0.000       0       0.000       0       0       0.000       0       0       0.000       0       0       0.000       0       0       0.000       0       0       0.000       0
:Arizona 12/28/09 1 0 0.000 0 0.000 0 0 .000 0 1 1 0.6 0 0 0 0 0 0 0 0 0 0 0 0 0 0 0 0 0 0
ASTERN NEW MEXICO 01/02/10 15 1 3 .333 0 0 .000 3 4 .750 0 5 5 1.0 0 0 1 1 0 1 5 1 NLV DNP TTEP DNP Exhiftoros 1/13/10 2 0 0 .000 0 0 .000 1 2 .500 0 0 0.9 0 0 0 0 0 1 1 DLORADOSTATE 01/16/10 3 0 0 .000 0 0 .000 0 0 .000 0 0 0.8 0 0 1 0 0 0 0
NLV DNP TEP DNP :Air Force 1/13/10 2 0 0.000 0 0.000 1 2.500 0 0 0.9 0 0 0 0 0 1 1 DCPADO STATE 01/16/10 3 0 0.000 0 0.000 0 0.000 0 0 0.8 0 0 1 0 0 0 0
TEP DNP :AirForce 1/13/10 2 0 0.000 0 0.000 1 2.500 0 0 0.9 0 0 0 0 0 1 1 DLDRADOSTATE 01/16/10 3 0 0.000 0 0.000 0 0.000 0 0 0.8 0 0 1 0 0 0 0
:AirFarce 1/13/10 2 0 0.000 0 0.000 1 2 .500 0 0 0.9 0 0 0 0 0 1 1 DLDRADOSTATE 01/16/10 3 0 0.000 0 0.000 0 0 .000 0 0 0.8 0 0 1 0 0 0 0
DLORADOSTATE 01/16/10 3 0 0.000 0 0.000 0 0 0.000 0 0.000 0 0 0.8 0 0 1 0 0 0 0
tals 0 43 4 11 .364 0 2 .000 4 6 .667 1 10 11 0.8 2 0 2 2 1 1 12 0

#### **CAREER HIGHS**

POINTS: 5 vs. Eastern New Mexico [2009] FG MADE: 1, four times [2009] FG ATT: 3, three times [2009] FG %: FT MADE: 3 vs. ENM [2009] FT ATT: 4 vs. ENM [2009] FT 4TT: 4 vs. ENM [2009] REB: 5 vs. ENM [2009] ASSISTS: 1 vs. ENM STEALS: 1 vs. ENM BLOCKS: 1 vs. ENM BLOCKS: 1 vs. Wagner [2009] MINUTES: 15 vs. ENM SEASON-HIGH POINTS (09-10):

First Half: 2 vs. Eastern New Mexico Second Half: 3 vs. Eastern New Mexico Game: 5 vs. Eastern New Mexico

Percentage Minimums – 4 FG, 2 3FG, 3 FT Made



#### JAMES ANDERSON 6-10 • 230 • sophomore • forward/center Page, Ariz.

LAST OUTING: Recorded 1 block, 1 point and 1 rebound against Colorado State

SUMMARY: A 6-foot-10 forward/center from Page, Ariz., Anderson is known for his athleticism, hard work and ability to run the floor. The McDonald's High School All-America nominee redshirted in 2007-08 after returning from a two-year mission for The Church of Jesus Christ of Latter-day Saints to Guatemala City. In 2008-09 he developed into a consistent post player off the bench, averaging 2.5 points and 1.6 rebounds. Anderson developed as a shot blocker, turning back 15 shots and blocking more than one shot in five games.

**TRACKING ANDERSON IN 2009-10:** Recorded 1 block, 1 point and 1 rebound against Colorado State ... at Air Force, played 1 minute ... played 1 minute against UNLV ... against Eastern New Mexico, scored 2 points, grabbed 1 rebound and had 1 assist ... scored 2 points in 4 minutes at Arizona ... had 1 point and 1 rebound in 2 minutes vs. Nebraska ... played 3 minutes vs. Nevada ... against Eastern Washington, had 4 rebounds and 2 points ... scored 7 points and grabbed 5 rebounds, both season highs, in only 6 minutes against Wagner ... played 3 minutes at Fresno State ... against San Francisco, grabbed 1 rebound in 4 minutes of action ... played 2 minutes at Utah State ... had 1 rebound in 2 minutes of action against Weber State ... against Southern, scored 4 points, had 2 blocks, 1 rebound and a career-high 2 steals ... nabbed 4 rebounds in 10 minutes at Hawaii ... scored 3 points and had 2 rebounds against Idaho State ... saw 2 minutes of action against Bradley.

BEFOR BYU: PAGE HIGH SCHOOL: McDonald's All-America nominee ... named first-team all-state as a senior after leading his team to a 25-4 overall record and the Grand Canyon Region Championship for the fourth straight year ... also named the Grand Canyon Region Player of the Year and the

Navajo Times Four Corners All-Area Player of the Year ... averaged 17 points, nine rebounds and six blocks per game ... set a state record with 14 blocks in a game ... Elte Eight in the state tournament ... averaged 14 points, eight rebounds and five blocks as a junior while pacing his team to a 26-3 overall record, Grand Canyon Region Championship and Elte Eight state tournament appearance ... named first-team all-state, Grand Canyon All-Region First Team and Navajo Times Four Corners All-Area First Team ... father Aaron Anderson was also his high school coach ... graduated in the top 10 in his class with a 3.8 GPA.

PERSONAL: Parents are Aaron and Julie Anderson ... has three sisters ... wife's name is Stephanie ... served a two-year mission for The Church of Jesus Christ of Latter-day Saints in the Guatemala City North Mission from May 2005 to May 2007 ... favorite food is lasagna ... enjoys March Madness, boating and playing the guitar ... sports hero is Michael Jordan ... also recruited by Oregon State and Wyoming.

James Anderson ·	- 2009-10	Game	-hv-A	ame												CAI	REER H	IGHS:			
1911199 MIINGI 2011 .	- 2009-10	uame			PTS			REB	NINDS										CCLL		
ipponent IRADLEY JAHO STATE t Hawai'i OUTHERN VEBER STATE t Utah State s San Francisco Sate VAGNER t Fresno Sate VAGNER ASTERN IVASHINGTON s Nebraska t Arizona ASTERN NEW MEXICO INLV t UTEP t Life D t	Date ( 11/13/09 11/17/09 11/27/09 12/05/09 12/05/09 12/05/09 12/17/09 12/17/09 12/17/09 12/22/09 12/23/09 12/28/09 12/28/09 01/06/10 01/06/10 01/16/10	GS Min   2 4 10 6 2 2 4 3 6 8 3 2 4 7 1 1 1 1 3 0 69	0 1 2 3 0 0 0 0 0 2 0 2 0 0 2 2	3           Pet         3FG           1.000         0           .000         0           .000         0           .000         0           .000         0           .000         0           .000         0           .000         0           .000         0           .000         0           .000         0           .000         0           .500         0           .500         0           .000         0           .000         0           .000         0           .000         0           .000         0           .000         0           .000         0           .000         0           .000         0           .000         0           .000         0           .500         0	), 0 4, 0 4, 0 4, 0 4, 0 4, 0 4, 0 4, 0 4	000         1           000         0           000         1	0       .2       .2       .2         0       .2       .2       .2 <tr td="">     .2      <tr td=""></tr></tr>	PEE           Pct         Off           000         0           000         3           000         3           000         1           000         0 </td <td>0 1 1 0 1 0 1 0 4 3 0 0 0 0 0 0 0 0 1</td> <td><math display="block">\begin{array}{cccccccccccccccccccccccccccccccccccc</math></td> <td></td> <td>A TO O O O O O O O O O O O O O O O O O O</td> <td>Bik Sti 0 0 0 0 2 0</td> <td>2 0 1 2 0 0 0</td> <td>Avg 0.0 1.5 1.6 1.8 1.4 1.2 1.0 0.9 1.6 1.6 1.5 1.4 1.5 1.4 1.3 1.2 1.2 1.2</td> <td>FG FG SF( 3F( 3F( 3F( FT FT FT REF BL( STE STE</td> <td>MADE ATT: 7 %: .72 G MADE G ATT: 5 %: .75 (2009 B: 7 vs CSU ( SISTS: DCKS: EALS: 1 South</td> <td>E: 8 vs 11 vs 27 (8- DE: - : - :: 3 vs 5 vs B 5 vs B 5 vs B 0 [3-4 9] 2 vs 2 v</td> <td>CSU ( CSU ( 11) vs vag oise S 4] vs v e Stat ) Boise Boise Boise S 2009)</td> <td>2009) (2009) 2009) 5 CSU (5 tate (2 Vagnes e (200 State (2 State (2 State (2 State (2 State (2) State (2)</td> <td>2009) 009) 008) ° 8), vs 2008) 2008),</td>	0 1 1 0 1 0 1 0 4 3 0 0 0 0 0 0 0 0 1	$\begin{array}{cccccccccccccccccccccccccccccccccccc$		A TO O O O O O O O O O O O O O O O O O O	Bik Sti 0 0 0 0 2 0	2 0 1 2 0 0 0	Avg 0.0 1.5 1.6 1.8 1.4 1.2 1.0 0.9 1.6 1.6 1.5 1.4 1.5 1.4 1.3 1.2 1.2 1.2	FG FG SF( 3F( 3F( 3F( FT FT FT REF BL( STE STE	MADE ATT: 7 %: .72 G MADE G ATT: 5 %: .75 (2009 B: 7 vs CSU ( SISTS: DCKS: EALS: 1 South	E: 8 vs 11 vs 27 (8- DE: - : - :: 3 vs 5 vs B 5 vs B 5 vs B 0 [3-4 9] 2 vs 2 v	CSU ( CSU ( 11) vs vag oise S 4] vs v e Stat ) Boise Boise Boise S 2009)	2009) (2009) 2009) 5 CSU (5 tate (2 Vagnes e (200 State (2 State (2 State (2 State (2 State (2) State (2)	2009) 009) 008) ° 8), vs 2008) 2008),
																Firs Sec Gar	<b>ISON-H</b> t Half: cond Ha ne: 7 v rcenta( G, 2 31	alf: 7 vs rs. Waq <b>ge Min</b>	s. Wag gner	5-	Ŀ
ANDERSON YEAR-BY YEAR GP GS 2008-09 27 0 Total 27 0	MIN AVG	<b>FG</b> 31	55 .5	<b>PCT 3FG</b> 564 0 <b>564 0</b>	FGA O O		FT 6 6	<b>FTA</b> 18 <b>18</b>	<b>PCT</b> .333 . <b>333</b>	<b>OFF</b> 18 <b>18</b>	<b>DEF TO</b> 25 4 <b>25 4</b>		PF 51 <b>51</b>	<b>FO</b> 1 <b>1</b>	A 5 5	AVG 0.2 0.2	<b>TO</b> 6 6	BLK S 15 <b>15</b>	6 E	<b>S AV(</b> 18 2.5 1 <b>8 2.</b> 5	5



## **Tvier Haws** 6-5 • 200 • freshman • quard Alpine. Utah / Lone Peak HS

LAST OUTING: Scored 11 points with 2 assists and 2 rebounds versus Colorado State

SUMMARY: One of the most successful high school basketball players in the state of Utah, Tyler Haws is a versatile and high-energy wing player. Known for his shooting ability, Haws is only the second player in state history to be named Mr. Basketball twice. He led Lone Peak High School to two state titles and a runnerup finish and concluded his career at Lone Peak as the all-time leading scorer with 1,772 points.

TRACK HAWS IN 2009-10: Scored 11 points with 2 assists and 2 rebounds versus Colorado State ... had 10 points, 3 rebounds, 2 assists and 1 block at Air Force ... matched his career highs in points and rebounds with 20 points and 11 boards for his second-career double-double at UTEP, adding 2 assists and 1 steal in 36 minutes ... had 12 points, 6 rebounds, 3 assists and 2 steals against UNLV ... had 8 points, 6 rebounds, 2 assists, 1 steal and 1 block against Eastern New Mexico ... scored 12 points on 5-of-8 shooting, adding 3 rebounds and 1 steal in 32 minutes at Arizona ... named to the HooptTV Las Vegas Classic all-tournament team after averaging 13.5 points, 3.5 rebounds and 1.5 assists while shooting .833 from the field and 1.000 from the free throw line ... scored 7 points on 3-of-5 shooting vs. Nebraska and added 4 rebounds and 1 assist ... registered a career-high 20 points on career-best shooting marks of 7-of-7 from the field and 6-of-6 from the free throw line while adding 2 assists and 3 rebounds ... scored 14 points (5-of-6), adding 7 rebounds and 3 steals against Eastern Washington ... shot 6-for-12 from the field to lead all scorers against Wagner with 16 points, added 5 rebounds and 1 assist ... set new career highs with 7 field goals and 11 field goal attempts, tying his career best with 17 points, adding 4 rebounds and 1 assist in 36 minutes against Fresno State ... had a career night against Arizona State, setting new personal highs in minutes (37), rebounds (11), points (17), field goals made and attempted (5-for-10), free throws made and attempt-

ed (6-for-6) in addition to 3 assists. ... shot 5-of-8 to tie his career high of 12 points against San Francisco ... had totals of 8 points, 3 rebounds, and 1 steal at Utah State ... against Weber State, had 5 points, 3 rebounds, 2 steals, and 1 assist ... added 5 points, 4 rebounds and a steal in a win over Southern ... upped his scoring total for the third straight game, scoring 12 points with 1 assist and 1 steal as a starter against Hawaii ... against Idaho State hit 4-of-7 from the field for 9 points to go with 5 rebounds and career highs of 6 assists, 2 blocks and 1 steal ... in inaugural collegiate contest, took in a team-high 7 rebounds against Bradley, adding 4 points and 2 assists in 19 minutes.

BEFORE BYU: LONE PEAK HIGH SCHOOL: Played for Quincy Lewis at Lone Peak High School where he was the all-time leading scorer (1,772 points) ... named Deseret News Mr. Basketball as a junior and senior, only the second in the history of the state to earn the honor in back-to-back years ... named 5A state MVP as a junior and senior by the Salt Lake Tribune and as a sophomore by the Deseret News ... led Lone Peak to state titles as a sophomore and junior and a second-place finish as a senior ... named Daily Herald All-Valley Player of the Year as junior and a senior ... named Gatorade Utah Boys Basketball Player of the Year as a junior and senior ... averaged 23.4 points, 8.3 rebounds and 2.7 assists as a senior (22.3 record), 20.6 points, 4.6 rebounds and 3.1 assists as a junior [23-2 record] and 18.8 points as a sophomore (24-1 record) ... participated in the NBA Top 100 camp in Charlottesville, Va., and the Reebok All-America camp in Philadelphia in summer of 2008 ... named to Long Beach Press-Telegram Best in the West Second Team ... played in Academic All-American Classic ... played for Dave Hammer for Salt Lake Metro club team.

PERSONAL: Father Marty Haws played point guard for BYU from 1986-90 ... also recruited by Stanford, Wake Forest, Utah, Cal-Berkeley, Davidson, Harvard, Yale, and Penn.

Opponent         Date GS         Min         FG         FA         Pct         SI         FI         FA         Pct         FI         FA         Pct         Off         FA         FA         A         TO         Bit         SU         FF         FA         FA         A         C         OF         Det         TO         Def         Def         TO         Ball         Def         TO         Bit         SU         FA         A         O	Tyler Haws – 2009-10 Gam	e-by-Game		CAREER HIGHS
WAGNER       12/17/09       * 22       6       12       500       1       3       333       3       3       1000       1       4       5       42       2       0       1       1       0       0       16       105         EASTERN WASHINGTON       12/19/09       * 19       5       6       833       2       2       1000       2       2       0       1       1       0       0       6       105       15       1000       2       2       1       1       0       0       16       105       15       1000       1       3       33       3       3       1000       1       4       5       42       2       0       1       1       0       0       16       105       15       1000       1       1000       2       1       0       0       2       0       1       11       1000       10       1       1       10       1       12       11       1       0       1       1       11       1000       1       3       3       3       0       0       2       1       11       11       11       11       11       11 <td>Opponent         Date           Opponent         Date           BRADLEY         11/13/09           IDAHO STATE         11/12/09           BADLEY         11/20/09           SUTHERN         11/24/09           WEBER STATE         11/20/09           SUTHERN         11/24/09           WEBER STATE         12/02/09           at Utah State         12/05/09           AFIZONA STATE         12/12/09           va San Francisco         12/12/09           va State         12/12/09           va NeVADA         12/22/09           vs NEVADA         12/28/09           et Atrizona         12/28/09           EASTERN NEW MEXICO         01/06/10           et Air Force         1/10/10/10           et Air Force         1/3/10           OUDGRADO STATE         01/16/10</td> <td><math display="block"> \begin{array}{c c c c c c c c c c c c c c c c c c c </math></td> <td><math display="block"> \begin{array}{cccccccccccccccccccccccccccccccccccc</math></td> <td><ul> <li>POINTS: 20 vs. Nevada (2009), at UTEP (2010)</li> <li>FG MADE: 7 at Fresno St (2009), vs. Nevada (2009)</li> <li>FG ATT: 12 vs. Wagner (2009)</li> <li>FG %: 1.000 [7-7] vs. Nevada (2009)</li> <li>FT MADE: 9 at UTEP (2010)</li> <li>FT ATT: 10 at UTEP (2010)</li> <li>FT ATT: 10 at UTEP (2010)</li> <li>FT %: 1.000 [6-6] vs. Arizona St (2009), vs. Nevada (2009)</li> <li>REB: 11 vs. Arizona St (2009), at UTEP (2010)</li> <li>ASSISTS: 6 vs. Idaho St (2009)</li> <li>STEALS: 3 vs. Eastern Washington (2009)</li> <li>BLOCKS: 2 vs. Idaho St (2009)</li> <li>MINUTES: 37 vs. Arizona St (2009)</li> <li>SEASON-HIGH POINTS (09-10):</li> <li>First Half: 12 vs. Eastern Washington, vs. Nevada</li> <li>Second Half: 14 at UTEP</li> <li>Game: 20 vs. Nevada, at UTEP</li> <li>Percentage Minimums -</li> </ul></td>	Opponent         Date           Opponent         Date           BRADLEY         11/13/09           IDAHO STATE         11/12/09           BADLEY         11/20/09           SUTHERN         11/24/09           WEBER STATE         11/20/09           SUTHERN         11/24/09           WEBER STATE         12/02/09           at Utah State         12/05/09           AFIZONA STATE         12/12/09           va San Francisco         12/12/09           va State         12/12/09           va NeVADA         12/22/09           vs NEVADA         12/28/09           et Atrizona         12/28/09           EASTERN NEW MEXICO         01/06/10           et Air Force         1/10/10/10           et Air Force         1/3/10           OUDGRADO STATE         01/16/10	$ \begin{array}{c c c c c c c c c c c c c c c c c c c $	$ \begin{array}{cccccccccccccccccccccccccccccccccccc$	<ul> <li>POINTS: 20 vs. Nevada (2009), at UTEP (2010)</li> <li>FG MADE: 7 at Fresno St (2009), vs. Nevada (2009)</li> <li>FG ATT: 12 vs. Wagner (2009)</li> <li>FG %: 1.000 [7-7] vs. Nevada (2009)</li> <li>FT MADE: 9 at UTEP (2010)</li> <li>FT ATT: 10 at UTEP (2010)</li> <li>FT ATT: 10 at UTEP (2010)</li> <li>FT %: 1.000 [6-6] vs. Arizona St (2009), vs. Nevada (2009)</li> <li>REB: 11 vs. Arizona St (2009), at UTEP (2010)</li> <li>ASSISTS: 6 vs. Idaho St (2009)</li> <li>STEALS: 3 vs. Eastern Washington (2009)</li> <li>BLOCKS: 2 vs. Idaho St (2009)</li> <li>MINUTES: 37 vs. Arizona St (2009)</li> <li>SEASON-HIGH POINTS (09-10):</li> <li>First Half: 12 vs. Eastern Washington, vs. Nevada</li> <li>Second Half: 14 at UTEP</li> <li>Game: 20 vs. Nevada, at UTEP</li> <li>Percentage Minimums -</li> </ul>



## **JIMMER FREDETTE** 6-2 • 190 • junior • guard Glens Falls, N.Y.

LAST OUTING: Had a game-high 21 points to go with 4 assists and 2 rebounds versus Colorado State

SUMMARY: A prolific scorer, guard Jimmer Fredette is a tough, hard-nosed competitor who was ranked by ESPN.com among the nation's top 75 high school shooting guards. Known for his shooting touch, Fredette set the league scoring record at Glens Falls High School (Glens Falls, N.Y.) with 2,404 career points. He was a significant contributor as a freshman, averaging 7.0 points off the bench. In 2008-09 he became BYU's first point guard to earn first-team all-conference honors since Marty Haws in 1990. Fredette averaged 16.2 points and 4.1 assists while contributing a team-best 50 steals. He also shot 48.0 percent from the field, 38.2 percent on threes and 84.7 percent from the free throw line. Fredette was inducted into the Capital District Basketball Hall of Fame in the summer of 2009.

**TRACKING FREDETTE IN 2009-10:** Had a game-high 21 points to go with 4 assists and 2 rebounds versus Colorado State ... returned after sitting out due to illness, scoring 8 points and adding 3 assists and 1 rebound in 18 minutes at Air Force ... added 7 points, 1 board and 1 assist in a win over UNLV ... set a new BYU record for most points in a single game, scoring 48 at Arizona, breaking Bob Skousen's mark of 47 set against UCLA in 1961 ... total was the most points et at the McKale Center and tied for the most ever by a Mountain West Conference player ... hit 9 three-pointers, also a new BYU single-game record, breaking Mike Rose's mark of 8 and tying the MWC record for most threes in a game ... shot 16-of-23 (E96) from the field, 9-of-13 (E92) from three and 8-of-9 (.889) from the free throw line ... added nine assists, seven rebounds and two steals in 36 minutes ... named Fiesta Bowl Classic MVP ... named MVP of the HoopTV Las Vegas Classic after averaging 28.5 points, 5.0 assists and 2.0 rebounds while shooting .679 from the field and .944 from the free throw line ... scored 24 points on shooting 8-of-12 from the field and 8-of-9 from the free throw line ... scored 24 points on shooting 11-of-16 from the field, 2-of-5 from three and 9-of-9 from the free throw line ... scored a sasists, 3 rebounds and 1 steals ... eclipsed 1,000-points for his career when he hit a three with

10:04 left against Nevada ... scored 20 points and added 6 assists, 2 rebounds and 2 steals in just 20 minutes against Eastern Washington ... stopped his streak of double-digit scoring games at 23 with 9 points, adding 2 steals, 2 assists and 1 rebound vs. Wagner ... at Fresno State, scored a team-high 24 points, including 18 in the second half, adding 7 assists, 3 rebounds and 2 steals ... ended his BYU-record consecutive free throw streak at 39 against the Bulldogs ... broke Michael Smith's BYU record for consecutive free throws made, hitting his 33rd in a row in the second half against Arizona State ... made 8-for8 for the free-throw line on the night, pushing the streak to 35 in a row ... finished with 10 points, 6 assists, 4 rebounds, 1 steal and no turnovers in 38 minutes against the Sun Devils ... posted 13 points, 6 assists, 3 rebounds and 2 steals and 3 steals and 1 steal and no turnovers in 38 minutes against the Sun Devils ... posted 13 points, 6 assists, 3 rebounds and 2 steals against San Francisco ... scored 19 points, grabbed 7 rebounds and 4 assists and 1 steal at Utah State ... shot 10o-fr10 from the free throw line, scoring a team-high 23 points to go with 7 assists, 2 rebounds, 1 block and 1 steal ... had his second career double-double, scoring 12 points and a tying his career-high 10 assists, adding 4 steals and 3 rebounds with no turnovers ... scored 20-plus points for the third straight game, shooting 9-of-14 for 20 points and a team-high 8 assists with 2 steals and 1 block ... scored a game-high 22 points vs. Idaho State while shooting 7-of-13 from the field, 2-of-3 from downtown and 6-of-7 from the line while adding 3 boards, 2 assists and 3 steals ... had team-highs of 25 points and 4 assists, adding 5 rebounds in 37 minutes against Bradley ... set a new career-high at the free throw line in makes and attempts, shooting 12-of-14, including 12 straight makes.

#### FREDETTE'S CAREER HONORS

Wooden Award Candidate Fiesta Bowl Classic MVP 2009 HoopTV Las Vegas Classic MVP 2009-10 MVC Player of the Week (three times) USBWA National Player of the Week 2009 CallegeHoops.net High-Major All-America Honorable Mention 2009 USBWA All-District VIII 2009 MVVC First Team 2009 MVVC All-Tournament 20089 MVVC Player of the Week (two times)

		•																		
<b>Jimmer Fredette</b> -	- 2009-10	Game		ame												REER HI				
	_		TOTAL		3-PTS			REBOUNDS					_		POI	VTS: 49	vs. Ariz	zona (20	JO9)	
Opponent		GS Min * 37	FG FGA 6 14		G FGA 1 5	Pct FT FT 200 12 1			Tot Ave 5 5.0		A TO 4 2	Blk Stl	Pts	Avg	FGI	MADE: '	16 vs. A	rizona (	2009)	
BRADLEY IDAHO STATE	11/13/09 11/17/09	* 37 * 30	7 13		· -		4 .857 7 .857	14 21	5 5.0 3 4.0		42 23	0 3		25.0 23.5	FG	ATT: 23	vs. Ariz	ona (20	1091	
at Hawai`i	11/20/09	* 32	9 14				2 1.000		0 2.7		82	1 2		22.3					rd (2008	n
SOUTHERN	11/24/09	* 18	5 11				0.000	2 1	3 2.8		10 0	n 4		19.8		vs. Port			וייונבטטט	J,
WEBER STATE	11/27/09	* 32	5 13				0 1.000	0 2	2 2.6		7 2	1 1		20.4						
at Utah State	12/02/09	* 35	5 15				6 1.000	2 5	7 3.3		2 3	0 1		20.2		G MADE				
vs San Francisco	12/05/09	* 28	4 8				4 1.000	0 3	3 3.3		6 5	0 2		19.1	3FC	GATT: 1	3 vs. Ar	rizona (2	2009)	
ARIZONA STATE	12/08/09	* 38	1 13	.077	0 5	.000 8	8 1.000	0 4	4 3.4	4 0 0	6 0	0 1	10	18.0	3FG	3%: .800	) (4-5) v	s. Hartf	ord (200	18),
at Fresno State	12/12/09	* 35	8 16	.000			5 .800	2 1	3 3.3		77	0 2		18.7		at AFA	rèocéi			
WAGNER	12/17/09	* 28	25				6 .833	0 1	1 3.1		23	0 2		17.7		VADE: 1			pongi	
EASTERN WASHINGTON	12/19/09	* 22	7 14	.000			5 1.000	1 1	2 3.0		62	0 2		17.9		ATT: 14				
vs NEVADA	12/22/09	* 34	11 16				9 1.000	0 1	1 2.8		6 5	0 3		19.2						
vs Nebraska	12/23/09	* 34 * 36	8 12				9.889	0 3	3 2.8		4 3	1 1		19.5			10-1] נ	UJ vs. V	Veber Sta	ite
at Arizona	12/28/09	* 36	16 23	.696	9 13	.692 8	9 .889	16	7 3.4	120	95	0 2	49	21.6		(2009)				
EASTERN NEW MEXICO UNLV	DNP 01/06/10	* 25	2 10	.200	12	500 2	2 1.000	0 1	1 3.0		1 3	0 0	7	20.7	REE	3:8 at V	Vyoming	q (2009	3)	
UNLV	DNP	^ 20	2 10	.200	1 2	.500 2	2 1.000	0 1	1 3.		13	υυ	/	20.7		SISTS: 1				
at Air Force	1/13/10	18	24	.500	1 2	500 3	5 .600	0 1	1 2.9		3 1	0 0	8	19.9		Souther			, vo.	
COLORADO STATE	01/16/10	* 24	8 18				3 1.000	1 1	2 2.8		4 3	0 0		19.9						
Totals			106 219			.444 95 10		12 36	48 28		87 49	3 26		19.9		OCKS: 1				
																ALS: 5				
															MIN	IUTES: 4	lO vs. Ai	ir Force	(2009)	
															SEA	SON-HI	CH PNI	NTS IN	0.101.	
																t Half: 2			5 105.	
																ond Hal			а	
															Gar	ne: 49 \	s. Ariza	ona		
															Per	centag	e Minim	nums –		
															4 B	G, 2 3Ă	3 3 FT	Made		
																0, 2 01	5, 0	maao		
FREDETTE YEAR-BY-	VEAB BAII G	тлтс																		
YEAR GP GS			FGA	PCT 3	G FG/	PCT	FT F	TA PCT	OFF	DEF T	OT AVG	PF	FO	۵	AVG	TO B	LK STL	PTS	AVG	
											•• ••••									
2007-08 35 0					3 128			1 .854	8		37 1.1	44	0	61	1.7	41	3 27	244	7.0	
2008-09 33 32				.480 5			116 13		18		98 3.0	43	0	135	4.1	85	3 50	536	16.2	
Total 68 32	2 1737 25.5	i 267	587	.455 9	<b>15 26</b> 4	.360	151 1	78 .848	26	109 1	35 2.0	87	0	96	2.9	126	6 11	780	11.5	

3-Consecutive MWC Regular Season Titles — 2007, 2008 and 2009



## NOAH HARTSOCK 6-8 • 215 • sophomore • forward Bartlesville, Okla.

LAST OUTING: Blocked a career-high 4 shots against Colorado State, adding 6 points, 3 boards and 3 assists


SUMMARY: A highly skilled offensive player with strong post moves, Hartsock has a soft touch from midrange and a solid stroke behind the threepoint arc. He has excellent quickness and strength to complement his size. After suffering through an injury early in his freshman campaign, Hartsock stepped up his game late in the season and posted strong performances in the postseason. He finished the year averaging 2.4 points and 2.3 rebounds while shooting 58.1 percent from the field. Hartsock prepped at Bartlesville High School in Oklahoma where he averaged 27.6 points per game, third in the state, as a senior in 2005-06 and was an all-state selection.

**TRACKING HARTSOCK IN 2009-10**: Blocked a career-high 4 shots against Colorado State, adding 6 points, 3 boards and 3 assists ... at Air Force, had 1 rebound in 7 minutes of play ... had 4 rebounds, 2 points, 2 blocks, and 1 steal at UTEP ... scored a career-high 17 points, including 13 in the first half, adding 6 boards, 1 assist, 1 block and 1 steal against UNLV ... had a career-high 6 assists, adding 12 points (6-of-6 shooting), 8 rebounds and 1 block vs. Nebraska ... scored 12 points no 5-of-8 shooting from the field vs. Nevada while adding 6 rebounds, 3 assists and 1 block ... had 4 points, 3 rebounds ... against Eastern Washington, had 2 blocks, 2 points and 2 rebounds ... shot 5-of-8 for 12 points, 8 rebounds, a career-high 4 assists, 3 blocks and 1 steal in 24 minutes against Wagner ... had a career-high 11 rebounds and scored 9 points in 26 minutes at Freeso State ... set a new career-high with 13 points on 6-of-9 shooting, 4 rebounds, 2 steals, 2 blocks, 2 assists and 1 btack state, had 4 points, and career-high 1 steal in 25 minutes against Airzona adding 6 rebounds, a date ... made his first career start against San Francisco, recording a career high 28 minutes to post 5 rebounds, 2 steals, 2 blocks, 2 assists and 4 points, ... at Utah State, had 4 points,

4 rebounds, 2 blocks and 1 assist ... played 19 minutes to score 5 points, 3 rebounds, 1 block and 1 steal against Weber State ... recorded 8 points, and 5 rebounds against Southern ... at Hawaii, tied career-highs of 7 rebounds and 26 minutes of playing time, adding 5 points, 1 block and 1 steal ... posted 6 points, 5 rebounds, 2 assists, 2 blocks and 1 steal against Idaho State ... had 4 points (2-of-2) and 2 rebounds in 15 minutes of play against Bradley.

BEFORE BYU: BARTLESVILLE HIGH SCHOOL: McDonalds High School All-America nominee ... averaged 27.6 points per game as a senior at Bartlesville High School and was the third-highest scorer in the state of Oklahoma and the highest in the 6A division ... led the Bruins in rebounds with 8.0 per game while recording 100 blocks in 27 outings ... named all-state by the Tulsa World ... recipient of the KTUL-TV Eite 8 Champions Award as the best boys basketball player in his area of the state ... Oklahoma Tipoff Magazine Fab 5 pick ... scored 32 points and pulled down 10 rebounds in BHS loss to Union in the Frontier Conference title game ... went 10-for-13 from the field and 11-of-12 from the free-throw line to score 31 points while playing ill in the area consolation playoffs, leading BHS to a 50-37 win over Memorial and a berth in the state championships ... scored 36 of the Bruins 49 points in a state quarterfinal loss to eventual-champion Putnam City ... selected to play on the Large East team in the Oklahoma Coaches Association All-State game ... averaged 19.9 points and 9.9 rebounds per game as a junior, helping the Bruins finish 25-3 and advance to the state championships as a sophomore, his first year with the varsity team ... received several tournament KVP awards for his play with the Oklahoma Adidas Pump and Run team.

ASTERN WASHINGTON is NEVADA is Nebraska it Arizona ASTERN NEW MEXICO JNLV ut UTEP it Air Force DOLORADO STATE fotals	12/19/09 * 2 12/22/09 * 2 12/23/09 * 2 01/02/10 * 2 01/06/10 * 2 01/06/10 * 2 01/09/10 * 2 1/13/10 * 01/16/10 * 2 13 41	14         5         6         .83           15         2         4         .50           11         2         7         .28           11         6         6         1.00           17         6         13         .46           14         1         2         .50           7         0         0         .00           13         3         4         .75	33         0         0         .000           00         0         0         .000           36         0         0         .000           36         0         0         .000           36         0         0         .000           37         0         0         .000           38         0         0         .000           39         0         0         .000           30         0         0         .000           30         0         0         .000           33         0         0         .000           34         0         0         .000           35         0         0         .000	2     2     1.000     3     3     6     5       0     0     0.000     0     3     3     6       1     2     .500     4     1     5     5       0     0     .000     4     4     8     5       5     6     .833     3     3     6     5       0     0     .000     0     4     4     8       0     0     .000     0     4     4     5       0     0     .000     0     4     4     5       0     0     .000     0     1     4       0     0     .000     1     1     4	51       2       0       0       1       2       0       2       64         52       4       0       3       1       1       0       12       68         50       2       0       2       2       1       0       4       66         50       3       0       0       0       1       0       5       65         52       0       0       6       1       1       0       12       68         53       2       0       1       0       1       1       17       75         53       2       0       1       0       1       2       72       72         49       3       0       0       1       2       1       2       72         48       3       0       3       1       4       0       6       67         48       39       0       24       11       26       9       128       67	FT MADE: 5 vs. UNLV (2010) FT ATT: 6 vs. UNLV (2010) FT %: .833 (5-6) vs. UNLV (2010) REB: 11 vs. Fresno State (2009) ASSISTS: 6 vs. ENM (2009) BLOCKS: 4 vs. Colorado St. (2010) STEALS: 2 at SDSU (2009), vs. San Francisco (2009) MINUTES: 28 vs. San Francisco (2009)
						SEASON-HIGH POINTS (09-10): First Half: 13 vs. UNLV Second Half: 8 vs. Nevada Game: 17 vs. UNLV Percentage Minimums –



#### JONATHAN TAVERNARI 6-6 • 215 • senior • forward Sao Bernardo, Brazil

LAST OUTING: Had 14 points, 4 steals, 3 boards and 2 assists versus Colorado State

SUMMARY: The 2007 Mountain West Conference Freshman of the Year, Jonathan Tavernari followed a standout season in his first year with the Cougars with a record-setting sophomore campaign. He earned All-MWC Third Team honors and set the BYU single-season and sophomore MWC three-point record with 88 triples. Tavernari repeated as a third-team selection in 2009 and posted averages of 15.7 points and 7.2 rebounds per game. The 6-foot-6 forward was the lone non-professional to earn a spot on the 2008 Brazilian Senior National Team, playing in the Olympic Qualifying Tournament in Athens. He is participating with the team in the summer of 2009 and trying to help Brazil earn a spot in the 2010 World Championships in Turkey. He is a skilled perimeter player with great physical presence who has deep range and an excellent shooting touch. He led the state of Nevada in scoring as a senior at Bishop Gorman High School at 23.1 points per game.

TRACKING TAVERNARI IN 2009-10: Had 14 points, 4 steals, 3 boards and 2 assists versus Colorado State ... grabbed 6 rebounds with 5 points, 2 assists and 2 steals in 30 minutes at Air Force ... scored a season-high 19 points on 7-of-12 shooting, adding 6 boards, 2 assists, and 1 steal in just 17 minutes at UTEP ... set a season-high with 9 rebounds and matched his season-high of 17 points, including 4 treys, adding 3 assists, 2 blocks and 1 steal against UNLV ... made his first six shots, including 3-of-3 from downtown, to score 15 points and adding 7 rebounds, 2 assists and 1 block against Eastern New Mexico ... at Arizona, had 5 boards, 2 points and 2 assists in 22 minutes ... had 7 points, 3 rebounds and 3 assists vs. Nebraska ... had 2 points, 4 rebounds, 3 assists and 2 steals vs. Nevada ... scored 5 points and had 1 rebound against Eastern Washington ... scored 14 points on 7-of-12 shooting against Wagner in addition to 4 rebounds and 1 steal ... scored 10 points with 4 rebounds, 2 steals and 1 assist at Fresno State ... had 9 points, 5

rebounds, 4 assists, 1 block and 1 steal against Arizona State ... broke the school record for most three-pointers in a career, making his 214th midway through the second half, finishing with 10 points and nabbing 2 boards against San Francisco ... had a team-high 8 rebounds, adding 4 points, 1 assist and 1 steal at Utah State ... scored 14 points, grabbed 7 rebounds, and added 2 steals and 1 assist in 32 minutes versus Weber State ... broke the school record for three-pointers attempted in a career, shooting 7 treys on the way to 14 points, 4 rebounds, 2 steals, 1 block and 1 assist ... netted 17 points on 7-of-14 shooting, adding 5 boards, 2 steals and an assist at Hawaii ... totaled 4 points, 6 rebounds, 2 assists and 1 steal against Idaho State ... had 13 points, 4 rebounds and 1 steal against Bradley.

**BEFORE BYU:** BISHOP GORMAN HIGH SCHOOL: Averaged 23.1 points per game, leading the state of Nevada, and 10.2 rebounds per game as a senior at Bishop Gorman High School ... joined the team in mid-December after being forced to sit out the first five games due to eligibility concerns ... led his team to the Sunset Southwest Division (11-1 record) and Sunset Las Vegas Zone titles while advancing to the semifinals of the Nevada State Tournament with a 28-5 overall record ... McDonald's High School All-America nominee ... named second-team all-state by the Las Vegas Review-Journal and the Reno-Gazette Journal... also named a Review-Journal third-team All-Star ... named All-Tournament at both the Maldonado Tournament and the Energy Classic ... topped the 20-point mark 16 times during the season, including five games over 30 points and a career-high 42 points against Spring Valley ... scored 32 points in the Sunset Regional championship game while hitting nine free throws in the final 1:19 to seal the victory .... coached by Grant Rice ... played at Timpview

#### **TAVERNARI'S CAREER HONORS**

2009 MWC Third Team 2009 Team Captain 2008 MWC Third Team 2007 MWC Freshman of the Year

High School his junior year before transferring to Bishop Gorman ... named second-team Region 6 by the coaches and second-team All-Valley by the Deseret Morning News while at Timpview ... averaged almost 13 ppg ... earned High Honor Roll in both semesters of his senior year

	0000														
Jonathan Tavernari	- 2009-1														CAREER HIGHS:
			TOTAL	3-P				BOUNDS					_	.	POINTS: 29 vs. Louisville (2008)
Opponent BRADLEY	Date GS 11/13/09 *		GFGA P 5 18 .27	ct 3FG FG '8 3	A Pct 8 .375	FT FTA O O	Pct Of .000 (			PF FO 3 O		3lk Stl 0 1		Avg 3.0	FG MADE: 10 vs. Louisville (2008), vs.
IDAHO STATE	11/17/09		2 12 .16		6 .000	0 0	.000 2			20		0 1		3.0 8.5	North Florida (2008), at ISU (2008
at Hawai`i	11/20/09 *		7 14 .50		7 .429	0 0	.000 0		0.0	2 0		0 2		1.3	vs. ASU (2008)
SOUTHERN			6 12 .50		7 .286	0 0	.000 2			0 0	1 0	1 2		2.0	FG ATT: 22 vs. Louisville (2008), vs.
WEBER STATE	11/27/09	* 32 - !	5 10 .50	10	2 .500	3 4	.750 0	J 7 7	5.2	4 0	1 1	0 2	14 1	2.4	
at Utah State	12/02/09	20	1 11 .09		5 .200	12	.500 1	. , .		0 0	1 1	0 1		1.0	UNLV (2009)
vs San Francisco	12/05/09	20	49.44		5 .400	0 0	.000 0			2 0	0 0	0 0		0.9	FG%: .875 (7-8) vs. WOU (2007)
ARIZONA STATE	12/08/09		2 8 .25		3.333 6.333	4 4 0 0	1.000 C			2 O 3 O	4 1	1 1		0.6	3FG MADE: 6 vs. UNC (2008), TCU
at Fresno State WAGNER	12/12/09 12/17/09		4 11 .36 7 12 .58		6 .333 2 .000	0 0 0 0	0 000. 0 000.			3 O 1 O	13 00	0 2		0.6 0.9	(2007)
EASTERN WASHINGTON	12/17/09		2 5 .40		2 .000	0 0	.000 (		4.9	1 0				0.9	3FG ATT: 16 vs. UNC (2008)
vs NEVADA	12/22/09		1 5 .20		2 .000	0 0	.000 (			3 0		0 2		9.7	3FG%: 1.000 (5-5) vs. CSU (2009)
vs Nebraska	12/23/09		2 6 .33		5 .200	2 2	1.000 0			2 0	3 1	0 0		9.5	FT MADE: 7 vs. Utah State (2008)
at Arizona	12/28/09	22	12.50		1 .000	0 0	.000.0	) 5 5	i 4.4	2 0	22	0 0		8.9	FT ATT: 8 vs. Utah State (2008), vs.
EASTERN NEW MEXICO	01/02/10		67.85		3 1.000	0 0	.000 ′			1 0	2 1	1 0		9.3	
UNLV	01/06/10		4 9 .44		8 .500	56	.833 ′			2 0	3 1	2 1		9.8	Bradley (2009)
at UTEP	01/09/10		712.58 2728		6 .500	2 2	1.000 1			51	23	0 1		0.4	FT %: 1.000 (6-6) at Wyoming (2007
at Air Force COLORADO STATE	1/13/10		27.28 59.55		5.200 3.667	0 0 2 2	.000 0			0 0 2 0	21 21	0 2		0.1 0.3	vs. Portland (2008)
Totals	01/16/10		59.55 3179.40			19 22	.864 9				30 24	· ·		0.3	REB: 13 vs. UNLV (2009)
Tutais		/ 440 /	31/3.40	0 30 0	0.343	13 22	.004 3	5 04 3.	9 4.3	3/1	30 24	J 23	133 1	0.3	ASSISTS: 6 at Weber State (2008)
															STEALS: 5 vs. Wyoming (2008), vs.
															UNLV (2009)
															BLOCKS: 3 vs. Wyoming-MWC (2007
															MINUTES: 39 at ISU (2008), vs.
															USU (2008), at Utah (2009)
															SEASON-HIGH POINTS (09-10):
															First Half: 12 vs. Eastern New Mexico
															Second Half: 14 vs. UNLV
															Game: 19 at UTEP
															Percentage Minimums -
															4 FG, 2 3FG, 3 FT Made
TAVERNARI YEAR-BY-Y														_	
YEAR GP GS	MIN AVG		FGA PCT			PCT F		PCT		DEF TOT		PF	FO		AVG TO BLK STL PTS AVG
2006-07 28 0	343 12.3		43 .476			372 16		.696		56 80		33	1		0.6 17 8 18 181 6.5
2007-08 35 29	966 27.6	166 4	20 .395	88	· ·	376 39		.867		50 184		70	1	53	0.8 59 16 48 459 13.1
2008-09 33 33 1	042 31.6	195 4	.51 .432	85	223 .	381 42	2 55	.764	34 2	05 239	7.2	77	1	58	1.8 44 11 49 517 15.7
Total 96 62	2351 24.0	429 10	014 .423	202	535	.378 9	7 123	.789	92	411 503	3 5.1	180	3	128	1.3 120 35 115 1157 11.8

# 3-Consecutive MWC Regular Season Titles — 2007, 2008 and 2009



#### CHRIS MILES 6-11 • 235 • senior • forward/center Provo. Utah

LAST OUTING: Versus Colorado State, had 4 boards, 3 points, 2 assists and 1 block

SUMMARY: A two-time 4A State MVP out of Timpview High School in Provo, Miles returned from a mission for The Church of Jesus Christ of Latterday Saints and averaged 8.6 minutes per game in 34 contests in 2007-08. As a junior in 2008-09 he started all 33 games and averaged 7.1 points and 4.0 rebounds per game while shooting 57.0 percent from the field. He averaged 2.7 points and 2.3 rebounds in 13.6 minutes per game as a freshman for BYU in 2004-05, using his quickness and versatility to make an impact in his first season with the Cougars. An excellent shot-blocker and defender who runs the floor well, he was ranked as high as the No. 2 post player in the West out of high school.

TRACKING MILES IN 2009-10: Versus Colorado State, had 4 boards, 3 points, 2 assists and 1 block ... netted 8 points, adding 2 rebounds and 1 block at Air Force ... against UNLV, had 5 rebounds, 4 points and 2 assists ... had 13 points, including 7-of-8 from the free throw line, plus 6 rebounds, 2 blocks and 1 assist against Eastern New Mexico ... scored 8 points and had 2 rebounds, 2 assists and 2 steals in 22 minutes at Arizona ... had 4 points, 2 rebounds and 2 assists vs. Nevada ... had 6 points, 2 blocks and 2 steals against Eastern Washington ... against Wagner, scored 6 points to go with 3 boards and 2 assists vs. Nevada ... had 6 points, 2 blocks and 2 steals against Eastern Washington ... against Wagner, scored 6 points to go with 2 rebounds and 1 blocked shot ... tied his career high with 8 rebounds and added season-highs of 28 minutes and 3 assists to go with 2 blocks and 2 steals at Fresno State ... had 6 points, 2 rebounds and 1 steal in 12 minutes versus Arizona State ... scored 5 points, adding 5 rebounds and a block against San Francisco ... scored 11 points, had 5 rebounds ... shot 6-of-8 for 14 points against Such 7 points and had 3 rebounds ... shot 6-of-8 for 14 points against Southern, adding 5 rebounds and 1 block and 1 assist ... played 3 minutes, recording 1 rebound at Hawaii ... had 4 points, 4 rebounds and 1 block so defines ... block so the form the form the form the second for the points against the second form the seco

State ... started at center, scoring 2 points and picking up 3 rebounds and 2 assists in 17 minutes against Bradley.

**BEFORE BYU:** (Timpview HS): Two-time 4A State MVP ... averaged 14.9 points, 8.0 rebounds and 4.5 blocks for the Thunderbirds as a senior ... also two-time Deseret News 4A MVP ... finished his career at Timpview with nearly 300 blocks, second all-time in the Utah High School record book to former BYU and NBA center Shawn Bradley ... led Timpview to the Region 6 title – the toughest league in 4A – in 2004 ... Region 6 MVP came up big in the final two games to clinch the league title, scoring 27 points against cross-town rival Provo and tossing in 24 in the region-clinching win at Payson ... as a junior, the local standout averaged 11 points, eight rebounds and five blocks for a balanced Thunderbird team that won the state title ... named the 4A State Tournament MVP.

PERSONAL: Parents are Don Miles and Julie Babb ... one of six children ... wife's name is Ashley ... they have a daughter named Taimi ... invited to the NBA Players Camp during the summer of 2003, where he was rated No. 47 among the nation's top high school players ... ranked as high as the No. 2 post player in the West ... also recruited by Gonzaga, Utah State, Utah, Kansas, Oregon State, Connecticut, UCLA, Vanderbilt, Wyoming and Texas Tech.

Chris Miles – 20	)09-10 Game						CAREER HIGHS
Deponent BRADLEY DAHO STATE at Hawai'i SOUTHERN WEBER STATE at Utah State was San Francisco ARIZONA STATE at Utah State was San Francisco ARIZONA STATE at Fresno State WAGNER SASTERN WASHINGTON <i>vs</i> NEVADA ws Nebraska at Arcona EASTERN NEW MEXICO UNLV at UTEP at Air Force SOLORADO STATE Totals	Date 64 11/13/09 11/20/09 11/24/09 11/27/09 12/05/09 12/05/09 12/17/09 12/17/09 12/17/09 12/17/09 12/2109 12/22/09 12/23/09 12/28/09	TOTAL 5 Min FG FGA * 17 1 2 * 15 1 4 * 3 0 0	34FDS           Pct         3FG         FGA           .500         0         0           .250         0         0           .250         0         0           .750         0         0           .667         0         0           .500         0         0           .500         0         0           .500         0         0           .500         0         0           .500         0         0           .500         0         0           .500         0         0           .500         0         0           .500         0         0           .500         0         0           .500         0         0           .500         0         0           .500         0         0           .500         0         0           .500         0         0           .500         0         0           .500         0         0           .500         0         0           .1000         0         0	000         0         0           000         2         2           000         1         2           000         1         1           000         1         1           000         1         3           000         0         2           000         0         0           000         0         0           000         0         0           000         0         0           000         0         0           000         0         0           000         0         0           000         0         0           000         0         0           000         0         0           000         0         0           000         0         0           000         0         0           000         0         0	PEEDUNDS           Pet         Off         Def         Tot         Avg         PF         FO           0.00         1         2         3         30         1         0           1.000         2         2         4         35         1         0           0.000         1         1         27         2         0         0           1.000         2         3         5         33         0         0           5.500         1         2         3         32         2         0           1.000         1         4         5         3.5         4         0           0.000         1         4         5         3.5         4         0           0.000         3         5         8         8.8         2         0           0.000         3         3         3.5         4         0           0.000         1         1         2         3.3         4         0           0.000         2         2         3.6         4         0           0.000         1         2         3.4         0         0	A         TO         Blk         Sd         Pos         Aug           2         0         0         0         2         20           0         1         0         4         30           0         0         0         0         2         20           0         1         0         0         0         20           1         1         0         0         14         50           1         1         0         1         15         50           0         1         0         1         6         53           0         1         2         2         0         52           1         2         2         6         54           2         0         0         1         6         53           1         2         2         6         54         54           1         2         0         1         6         58           2         1         0         2         4         58           1         2         1         0         3         58           2         1         0 </th <th>POINTS: 24 vs. Cal Poly (2008) FG MADE: 12 vs. Cal Poly (2008) FG ATT: 17 vs. Cal Poly (2008) FG %: .857 (6-7) vs. Portland (2008) FT MADE: 7 vs. Eastern New Mexico (2009) FT ATT: 11 vs. LBSU (2008) FT %: 1.000 (4-4) vs. Jackson St. (2008), vs. Santa Clara (2005), at AFA (2009) REB: 8 vs. Utah (2009), at Wyoming (2009), resno State (2009) ASSISTS: 4 at Wake Forest (2008), vs. Portland (2008) STEALS: 3 at Utah (2009) BLOCKS: 4 vs. Colorado State (2005) MINUTES: 37 at Utah (2009)</th>	POINTS: 24 vs. Cal Poly (2008) FG MADE: 12 vs. Cal Poly (2008) FG ATT: 17 vs. Cal Poly (2008) FG %: .857 (6-7) vs. Portland (2008) FT MADE: 7 vs. Eastern New Mexico (2009) FT ATT: 11 vs. LBSU (2008) FT %: 1.000 (4-4) vs. Jackson St. (2008), vs. Santa Clara (2005), at AFA (2009) REB: 8 vs. Utah (2009), at Wyoming (2009), resno State (2009) ASSISTS: 4 at Wake Forest (2008), vs. Portland (2008) STEALS: 3 at Utah (2009) BLOCKS: 4 vs. Colorado State (2005) MINUTES: 37 at Utah (2009)
							SEASON-HIGH POINTS (09-10): First Half: 9 vs. Southern, vs. ENM Second Half: 7 at Utah State Game: 14 vs. Southern Percentage Minimums – 4 FG, 2 3FG, 3 FT Made
2004-05 28 2007-08 34 2008-09 33	AR BYU STATS GS MIN AVG 6 382 13.6 0 291 8.6 33 725 22.0 39 1398 14.7	<b>FG FGA</b> 29 81 31 72 94 165 <b>154 318</b>	PCT 3FG F .358 0 .431 0 .570 0 .484 0	GA PCT F1 0 .000 17 0 .000 22 0 .000 47 0 .000 86	24 .708 28 36 51 .431 20 32 91 .516 50 82 1	TOT         AVG         PF         FO         A           64         2.3         54         0         19           52         1.5         58         1         20           32         4.0         90         2         42           48         2.6         202         3         81	AVG         TO         BLK         STL         PTS         AVG           0.7         20         30         5         75         2.7           0.6         24         13         9         84         2.5           1.3         46         26         23         235         7.1           0.9         90         69         37         394         4.1

# The Last Time ...

5 PLAYERS SCORED IN DOUBLE FIGURES 11/24/09 vs. Southern, 107-51 W, Emery-16, Miles-14, Tavernari-14, Fredette-12, Abouo-11

6 PLAYERS SCORED IN DOUBLE FIGURES 12/22/06 vs. W. Oregon, 102-40 W, Tavernari-17, Cummard-14, Balderson-13, Young-10, Burgess-10, Ivanovic-10

NO PLAYERS SCORED IN DOUBLE FIGURES 2/21/05 at Air Force, 39-70 L

ONE PLAYER RECORD A DOUBLE-DOUBLE 1/13/10 at Air Force Brandon Davies, 11 points, 10 rebounds

TWO PLAYERS RECORD A DOUBLE-DOUBLE 2/2/08 at Wyoming Trent Plaisted, 17 points, 10 rebounds Jonathan Tavernari, 10 points, 10 rebounds

TWO DOUBLE-DIGIT REBOUNDERS 2/2/08 at Wvoming

2/2/08 at Wyoming Trent Plaisted-10, Jonathan Tavernari-10

SIX PLAYERS HAD 5 OR MORE REBOUNDS 1/2/10 vs. Eastern New Mexico, Hartsock-8, Abouo-8, Tavernari 7, Miles-6, Haws-6, Zylstra-5 FIVE PLAYERS HAD 6 OR MORE REBOUNDS

 1/2/10 vs. Eastern New Mexico, Hartsock-8, Abouo-8, Tavernari-7, Miles-6, Haws-6
 FOUR PLAYERS HAD 9 OR MORE REBOUNDS

12/30/06 vs. Seton Hall, Cummard-12, Plaisted-9 Young-9, Ainge-9

TWO PLAYERS FOULED OUT 1/27/09 at Utah Lee Cummard, Jackson Emery

 THREE OR MORE PLAYERS FOULED OUT

 1/3/09
 vs. Wake Forest

 Chris Miles, Gavin MacGregor, Charles Abouo

A BYU PLAYER RECEIVED A TECHNICAL FOUL 3/13/09 vs. San Diego State - Jackson Emery AN OPPONENT PLAYER RECEIVED A TECHNICAL FOUL

12/23/09 vs. Nebraska - Sek Henry

A BYU COACH RECEIVED A TECHNICAL FOUL 11/24/06 vs. SUU - Dave Rose

AN OPPONENT COACH RECEIVED A TECHNICAL FOUL 3/4/09 at Wyoming - Heath Schroyer

A PLAYER EJECTED FROM THE GAME 11/23/02 vs. Kansas State Travis Hansen (2 technical fouls)

A COACH EJECTED FROM THE GAME 11/30/05 vs. Lamar (at Delta Center) Lamar coach Billy Tubbs (2 tech. fouls)

AT LEAST TWO PLAYERS SCORED 20+ POINTS 12/22/09 vs. Nebraska Fredette 24, Emery 23

THREE PLAYERS SCORED 20+ POINTS 12/22/09 vs. Nevada Fredette 33, Emery 25, Haws 20

 
 FOUR PLAYERS SCORED 20+ POINTS

 1/13/79
 vs. UNM, D. Ainge-27, Scott Runia-25, Devin Durrant-20, Alan Taylor-20

TWO PLAYERS SCORED 25+ POINTS 12/22/09 vs. Nevada Jimmer Fredette 33, Jackson Emery 25

A PLAYER SCORED 30+ POINTS 12/28/09 at Arizona, Jimmer Fredette, 49

A PLAYER ATTEMPTED 20 OR MORE FIELD GOALS 12/28/09 at Arizona, Jimmer Fredette, 23

A PLAYER WITH 5 OR MORE STEALS 11/24/09 vs. Southern, Jackson Emery (5)

A PLAYER HAD DOUBLE-DIGIT ASSISTS 11/24/09 vs. Southern, Jimmer Fredette (10)

A PLAYER MADE DOUBLE-DIGIT FREE THROWS 11/27/09 vs. Weber State, Jimmer Fredette (10-10)

A PLAYER 100% AT FT LINE (MIN. 8 ATTS) 12/22/09 vs. Nevada, Jimmer Fredette (9-9)

A PLAYER 100% FROM FLOOR (MIN. 5 ATTS) 1/2/10 vs. Eastern New Mexico, Noah Hartsock [6-6]

A PLAYER 100% ON TREYS (MIN. 3 ATTS) 1/2/10 vs. Eastern New Mexico, Jonathan Tavernari (3-3)

DID NOT MAKE A TREY 11/22/96 vs. CS Fullerton (0-9)

LAST TIME OPPONENT DID NOT MAKE A TREY 2/2/08 at Wyoming (0-15) **BYU HAD SIX OR FEWER TURNOVERS** 12/8/09 vs. Arizona State, 6

BYU COMMITTED 25-PLUS TURNOVERS 12/15/07 vs. Pepperdine, 86-67 W (29)

BYU COMMITTED 11 OR LESS TEAM FOULS IN A GAME 1/13/10~ at Air Force, 8

BYU SCORED 90 POINTS 1/16/10 vs. Colorado State 91-47 W

BYU SCORED 100 POINTS 12/22/09 vs. Nevada 110-104 W

**BYU SCORED 110 POINTS** 12/22/09 vs. Nevada 110-104 W

BYU SCORED LESS THAN 50 POINTS IN A GAME 1/15/08 at UNLV 41-70 L

HELD OPPONENT TO LESS THAN 50 POINTS IN A GAME 1/16/10 vs. Colorado State 91-47 W

**BYU SCORED LESS THAN 40 POINTS IN A GAME** 2/21/05 at Air Force 39-70 L

HELD OPPONENT TO LESS THAN 40 POINTS IN A GAME 12/19/09 vs. Eastern Washington 91-34 W

**SHOT 60% FG** 1/2/10 vs. Eastern New Mexico, (.603), 35-58

**OPPONENT SHOT 60% FG** 12/22/05 at Utah State, (.600), 36-60

SHOT 70% FG IN A HALF 1/2/10 vs. Eastern New Mexico, (.733), 22-30

DID NOT MISS A 2-POINT ATTEMPT IN A HALF 2/23/04 vs. Air Force, 13-13 inside the arc, (14-17, .824 overall)

SHOT LESS THAN 30% FG 2/21/05 at Air Force, (.280), 14-50

**SHOT 100% FT** 12/5/09 vs. San Francisco (12-12)

SHOT 90% FT (at least 10 attempts) 12/22/09 vs. Nevada, (.964], 27-28

SHOT LESS THAN 50% FT 11/20/08 vs. North Florida, (.400), 4-10

SHOT 60% THREE-POINTERS 2/11/09 vs. Colorado State, (.625), 10-16

SHOT 70% THREE-POINTERS 1/26/08 vs. New Mexico, (.813), 13-16

OPPONENT SCORED LESS THAN 20 POINTS IN FIRST HALF 12/19/09 vs. Eastern Washington, 14 (BYU led 55-14)

**OPPONENT SCORED LESS THAN 20 POINTS IN SECOND HALF** 1/13/10 at Air Force, 18 (31-18, BYU won 67-49)

BYU SCORED LESS THAN 20 POINTS IN THE FIRST HALF 2/21/05 at Air Force, 13 (BYU trailed 13-37)

BYU SCORED LESS THAN 20 POINTS IN THE SECOND HALF 1/15/00 vs. Utah, 19

OPPONENT SCORED 50 OR MORE POINTS IN A HALF 12/22/09 vs. Nevada, 54 (second half)

BYU SCORED 50 OR MORE POINTS IN FIRST HALF 1/2/10 vs. Eastern New Mexico, 57

BYU SCORED 50 OR MORE POINTS IN SECOND HALF 1/16/10 vs. Colorado State, 51

BYU SCORED 60 OR MORE POINTS IN FIRST HALF 2/25/93 vs. Sacramento St., 62

BYU SCORED 60 OR MORE POINTS IN SECOND HALF 12/22/09 vs. Nevada, 64

WON BY 50 OR MORE POINTS (largest margin ever) 12/22/06 vs. W. Oregon (62) 102-40

WON BY 50 OR MORE POINTS (largest vs Division I) 12/19/09 vs. Eastern Washington (57) 91-34

WON BY 40 OR MORE POINTS 1/16/10 vs. Colorado State (44) 91-47

**WON BY 30 OR MORE POINTS** 1/16/10 vs. Colorado State (44) 91-47

WON BY 25 OR MORE POINTS 1/16/10 vs. Colorado State (44) 91-47

LOST BY 35-plus POINTS 11/22/04 vs. North Carolina (36) 86-50

**LOST BY 30-plus POINTS** 2/21/05 at Air Force (31) 39-70

3-Consecutive MWC Regular Season Titles — 2007. 2008 and 2009

# 2009-10 BYU Men's Basketball

**LOST BY 25-plus POINTS** 1/15/08 at UNLV (29) 70-41

PLAYED OVERTIME GAME 1/27/09 at Utah, 88-94 L

WON IN SINGLE OVERTIME 2/26/08 at New Mexico, 70-69

LOST IN OVERTIME 1/27/09 at Utah, 88-94

PLAYED A DOUBLE OT GAME

3/5/88 vs. UTEP 80-83 L 20T Played a triple ot game

2/28/98 at UTEP 76-75 W 30T

WON 15 STRAIGHT GAMES

1987-88 (17) Won 10 Straight Games

2009-10 Current (13)

**WON 9 STRAIGHT GAMES** 

2009-10 vs. San Francisco, Arizona State, at Fresno State, Wagner, Eastern Washington, vs. Nevada, vs. Nebraska, at Arizona, vs. Eastern New Mexico

WON 8 STRAIGHT GAMES

2009-10 vs. San Francisco, Arizona State, at Fresno State, Wagner, Eastern Washington, vs. Nevada, vs. Nebraska, at Arizona

LOST 3 STRAIGHT GAMES 2004-05 (three times) last time - @ New Mexico, @ Air Force, @ Utah

LOST 4 STRAIGHT GAMES

2004-05 @ New Mexico, @ Air Force, @ Utah, UNLV

LOST 5 STRAIGHT 2004-05 @ UNM, @ AFA, @ Utah, UNLV, vs. UNM (at MWC)

LOST 9 STRAIGHT 1997-98

LOST 10 STRAIGHT GAMES 1996-97 (21) - school record

PLAYED AN NCAA TOURNAMENT GAME 3/20/08 vs. Texas A&M 62-67 L

WON AN NCAA TOURNAMENT GAME 3/18/93 vs. SMU 80-71 W Then lost to Kansas 76-90 in second round

WON TWO NCAA TOURNAMENT GAMES 1980-81 Princeton 60-51, UCLA 78-55, Notre Dame 51-50, then lost to Virginia 60-74

WON THREE NCAA TOURNAMENT GAMES 1980-81 Princeton 60-51, UCLA 78-55, Notre Dame 51-50, then lost to Virginia 60-74

WON FOUR NCAA TOURNAMENT GAMES

PLAYED IN THE NIT 3/15/06 at Houston 67-77 L

WON AN NIT GAME 3/14/02 vs. UC Irvine 78-55 W WON TWO NIT GAMES

1999-00 Bowling Green 81-54, So. Illinois 82-57 Then lost to Notre Dame in quarterfinals

Won Three NIT Games 1965-66 NIT Champions 1950-51 NIT Champions

WON CONFERENCE TOURNEY

**DEFEATED A RANKED TEAM** 

2/27/07

WON CONFERENCE REGULAR SEASON

WON CONFERENCE REGULAR SEASON OUTRIGHT

vs. UNLV (NR/25), 90-63

at Air Force (20/25), 62-58

29

11/23/07 vs. Louisville (6/6), 78-76

**DEFEATED A RANKED TEAM AT HOME** 

DEFEATED A RANKED TEAM ON THE ROAD

WAS RANKED IN THE TOP-25 COACHES POLL

FINISHED SEASON RANKED IN THE AP TOP-25 POLL

WAS RANKED IN THE TOP-25 AP POLL

1/18/10 Ranked 14th

2007-08 Season - 24th (AP)

BYU vs. Bradie 11/13/09 7:30 p.m. at Ma	y -	– G	ar	ne	#	1										
VISITORS: Bradley Braves 0-	1, 0-0	D MVI 5-fg	С З-р		, 010		reb	ioun	ds							
##         Player           Q2         Durson, Dodie         f           Q2         Marson, Andrew         f           Stangh, Sam         c         O           Ol         McCain, Eddren         g           O         McCain, Eddren         g           Q1         Egolf, Wall         Q3           Q2         Egolf, Wall         Q3           Q3         Simms/Edwards, D.         Q4           X         Knezevic, Milo         M1           TEAM         TEAM         TEAM	fg 0 4 1 2 3 5 0 0 0 0	fga 4 13 2 6 10 5 7 2 0 1	fg 0 2 0 3 0 1 0 0	fga 2 5 0 3 5 0 2 0 0 0	0302605002	fta 3 0 4 6 0 8 2 0 2	0 2 2 3 0 0 1 0 0 2	1 4 0 1 2 3 4 2 0 3 2	tot 16242352034	pf 2 3 3 4 3 3 2 0 0	tp 0 13 2 6 15 6 16 0 2	a 1 1 2 0 2 0 0	to 321232200	blk 0 0 0 0 1 1 1	0 0 1 1 0 2 1 0 0	min 25 35 17 24 34 12 26 14 0 13
Totals TOTAL FG% 1st Half: 6-22 3-Pt. FG% 1st Half: 3-8 F Throw % 1st Half: 10-1	27. 37.5	%	2r 2r	17 Id Hal Id Hal Id Hal	f: 12 lf: 3-9	333.	42.9 3%	%		пе: 3 пе: 3		6	DEA	ADB/		200
HOME TEAM: BYU COUGARS																
## Player 04 EWERY, Jackson f 24 TAVERNARI, Jonathanf 24 MILES, Chris c 11 ABOUL, Obarles g 32 EREDETTE, Jimmer g 34 EREDETTE, Jimm	fg 1 5 1 2 6 1 0 4 0 0 2 2	% fg fga 2 7 14 1 2 7 14 1 0 2 2 55		fga 3 0 1 5 0 2 0 0 0	1 0 0 0 4 0	fta 2 0 0 14 1 0 6 0 27	of 0 1 3 1 3 0 1 0 2 2 1	6 4 2 2 4 0 4 1 0 5 0 2	ds tot 6 4 3 5 5 3 0 4 2 0 7 2 3 44	pf 4 3 1 2 1 4 0 2 3 3 2 4	tp 5 13 2 4 25 3 0 10 0 4 4 70	1 0 2 0	to 1 4 2 2 2 2 0 0 0 0 0 0 0	0 0 1		min 22 33 17 18 37 10 3 22 2 2 19 15 200
TOTAL FG%         1st Half: 12-3           3-Pt. FG%         1st Half: 5-14           F Throw %         1st Half: 3-5	35.	<b>7</b> %	2	nd Ha nd Ha nd Ha	lf: 2-	5 40	.0%		Gar	me: 3	40.0° 36.8° 70.4'	%		ADE BOU	ALL INDS	
Officials: Tom O'Neill, David H					-											
Technical fouls: BRADLEY BR Attendance: 16276	AVE	S-Nor	ne. B	YUC	UUG	AHS-I	None	2.								
Score by Periods 11 BRADLEY BRAVES 2 BYU COUGARS 3	5	2nd 35 38		Total 60 70												
Bench points-BRAD-M 24, BY	CI.	JUU														
Last FGBRADM 2nd0144, Largest lead BRADM by 2 1 BYU vs. Ldaho 11/17/09 7:30 pm. at Me VBITORE Iden State 0:3, 0 ## Player 21 MCINDE, Demetrius f 3 BUSM, Deividas c 01 MCRAN, Amorrow g C GLCHERST, Brodenickg 02 GLCHERST, Brodenickg 02 GLCHERST, Brodenickg 02 GLCHERST, Brodenickg 02 GLCHERST, Brodenickg 02 GLCHERST, Brodenickg 03 KLDARTRCK, Austin 23 KLDARTRCK, Austin 23 KLDARTRCK, Austin 24 KLDARTRCK, Austin 25 KLDARTRCK, Austin 26 KLDARTRCK, Austin 26 KLDARTRCK, Austin 27 KLDARTRCK, Austin 27 KLDARTRCK, Austin 26 KLDARTRCK, Austin 27 KLDARTRCK, Austin 26 KLDARTRCK, Austin 27 KLDARTRCK, Austin 27 KLDARTRCK, Austin 28 KLDARTRCK, Austin 29 KLDARTRCK, Austin 20 KLDARTRCK, Austin 20 KLDARTRCK, Austin 26 KLDARTRCK, Austin 27 KLDARTRCK, Austin 27 KLDARTRCK, Austin 28 KLDARTRCK, Austin 29 KLDARTRCK, Austin 20 KLDARTRCKK, AUSTIN 20 KLD	st-19 Sti O Bi tot fg 3 3 0 3 4 0 1 0 17	3:30, t Cent g Sky fg g Sky fg fg 11 7 13 6 8 5 0 4 2 7 56	5:09 BY t 9- fg 0 1 0 1 0 1 0 1 0 3 %	a. 13 13 <b>Ga</b> Provo	2nd- ft 1 5 6 3 0 1 0 0 0 0 0	05:0 <b>C</b> fta 1 6 7 4 0 4 0 0 0 0	9. ret 6 0 1 2 0 0 3	oun de 5 0 3 4 2 2 0 1 1 2		pf 13121321 32133	tp 7 11 3 7 9 0 3 0 5 3	a 1 0 2 3 1 0 0 0 1 0 8	to 3 1 4 3 0 2 2 1 0 16	61k 0 0 0 0 0 0 0 0 0 0 0 0 0 0 0 0 0 0 0	1 2 2 0 0 1 1 0 0	min 30 25 37 33 24 16 6 9 12 8 200
Largest lead BRAD-M by 2 1 <b>BYU vs. Idaho</b> 11/17/208730 p.m. at Me VISITORS: Idaho State 0-3,0 ## Pager 21 MCMNOE: Demethius f 33 BUSMA, Davides 10 MCRGMA, Amarrow g 20 CARCIN, Donnie g 20 CARCIN, Donnie 12 20 CARCIN, Donnie 12 20 CARCIN, Donnie 12 20 ALDWIN, Sherrod 21 ALDWIN, Sherrod 23 KILPATIROK, Austin 25 KILPATIROK, Austin 25 KILPATIROK, Austin 26 KILPATIROK, Austin 27 KILPATIROK, Austin 26 KILPATIROK, Austin 27 KILPATIROK, Austin 26 KILPATIROK, Austin 27 KILPATIROK, Austin 27 KILPATIROK, AUSTIN 28 KILPATIROK, Austin 28 KILPATIROK, Austin 28 KILPATIROK, Austin 28 KILPATIROK, Austin 29 KILPATIROK, Austin 20 KILPATIROK, Austin 26 KILPATIROK, AUSTIN 27 KILPATIROK, AUSTIN 27 KILPATIROK, AUSTIN 28 KILPATIROK, AUSTIN 28 KILPATIROK, AUSTIN 28 KILPATIROK, AUSTIN 29 KILPATIROK, AUSTIN 20 KILPATIROK, AUSTIN 20 KILPATIROK, AUSTIN 20 KILPATIROK, AUSTIN 20 KILPATIROK 20 KILPATI	st-19 Sta orriot 0 Bi tot fg 3 3 0 3 4 0 17 30 2 4 75	3:30, <b>atc</b> t Cen g Sky fg fga 11 7 13 6 8 5 0 4 2 7 56 4 2 7 56 9 8 5 0 4 2 7 56 9 8 9 8 9 8 9 9 9 9 9 9 9 9 9 9 9 9 9	5:09 BY E BY E G G G G G G G G G G G G G G G G G G G	a. y 13 <b>Ga</b> Provo t fga 0 3 1 1 0 3 1 1 0 2 2 2 2 2 2 2 2	2nd- , Uta ft 1 5 6 3 0 1 0 0 0 0 0 16 0 0 0 0 0 0 0 0 0 0 0	05:0 <b>C</b> fta 1 6 7 4 0 4 0 0 0 0	9. <b>#2</b> ret of 6 0 1 2 0 0 3 12 26 3 5 0.0	oun de 5 3 4 2 2 1 1 2 1 2 1 1 2 1 4.65	ds tot 1035420111533 6	pf 1 3 1 2 1 3 2 1 1 3 Gar Gar	7 11 3 7 9 0 3 0	1 2 3 1 0 0 1 0 8 8 8 8 0.4 3 3.3	3 1 4 3 0 0 2 2 1 0 1 6 %		1 2 2 0 0 1 1 0 0	30 25 37 33 24 16 6 9 12 8 200 ALL
Largest lead BRAD-M by 2 1 BYU vs. Idaho v 11/17/7/09 7:30 p.m. at M VISTORS: Idaho State 0-3, 0 ## Pager 21 MONROE. Demethus f 3 BUSNA Donnie g 22 GILCHREST, Brodenicsg 24 GILCHREST, Brodenicsg 24 GILCHREST, Brodenicsg 25 GALEY, March 25 TATUM, Chron TEAM Totals TOTAL F8% 1st. Half. 3- 34-F6%	st-19 Sta rriot 0 Bi tot fg 3 3 0 3 4 0 0 1 17 30 2 4 75 5 10 5 2-0	3:30, <b>atc</b> t Cen g Sky fg fg fg 11 7 13 6 8 5 0 4 2 7 56 6.7% 10% 10% 1; MV	5:09 BY t BY t 3-F fg 0 1 0 1 0 1 0 1 0 1 0 0 1 0 0 1 0 0 0 1 0	a. yy 13 <b>Ga</b> Provo t fga 0 3 1 0 0 3 1 0 0 3 1 0 0 2 n n 2 n n 2 n n n 1 n 1 n 1 n n n n n n n n n n	2nd- , Uta ft 1 5 6 3 0 1 0 0 0 0 0 16 0 0 0 0 0 0 0 0 0 0 0	05:0 <b>C</b> ih fta 1 6 7 4 0 4 0 0 1 5 22 if: 9:4 if: 0: 5 if:	9. <b>#2</b> ret: of 0 1 2 0 0 1 2 0 0 1 2 0 0 1 2 0 0 1 2 0 0 1 2 0 0 1 2 0 0 1 2 0 0 1 2 0 0 1 2 0 0 1 2 0 0 1 2 0 0 1 2 0 0 1 2 0 0 1 2 0 0 1 2 0 0 1 2 0 0 0 1 2 0 0 0 1 2 0 0 0 1 2 0 0 0 0 1 2 0 0 0 0 1 2 0 0 0 0 1 2 0 0 0 0 1 2 0 0 0 0 0 0 1 2 0 0 0 0 0 0 0 0 0 0 0 0 0	oun de 5 0 3 4 2 2 0 1 1 1 2 21 4.65 0% 64	ds tot 11 0 3 5 4 2 0 1 1 1 5 3 3 6 7%	pf 1 3 1 2 1 3 2 1 1 3 Gar Gar	7 11 13 3 7 9 0 0 3 0 53 0 53 me: 3 me: 3	1 2 3 1 0 0 1 0 8 8 8 8 0.4 3 3.3	3 1 4 3 0 0 2 2 1 0 1 6 %		1 2 2 0 1 1 0 7 ADB	30 25 37 33 24 16 6 9 12 8 200 ALL
Largest lead BRADM by 2 1 BYU vs. Idaho v 11/17/2017:30 p.m. at M VISTORS: Idaho State 0-3, 0 ## Payse 21 MONDRC: Demethus f 3 BUSNA Donnie g 22 GILCHREST, Brodenickg 04 UTIE: Rolande 05 LACEY (Marcol 12 BALDWIN, Sherrod 13 KILPATIEK, Austin 25 TATUM, Chron TEAM Totals 10TAL F8% 1st. Half. 5 FThrow % 1st. Half. 5	st-19 Sti O Bi 10 10 10 10 10 10 10 10 10 10	3:30, <b>atc</b> g Sky fg fg 11 7 13 6 8 5 0 4 2 7 56 (0%) (0%)	5:09 BY ter, 1 fg 0 0 1 0 1 0 0 1 0 3 WC 3 fg 0 0 0 5 2 0 0 1 0 0 0 0 0	a. yy 13 <b>Ga</b> Provo t fga 0 3 1 0 0 3 1 0 0 4 0 9 2n 2n 2n HO	2nd- Uta ft 1 5 6 3 0 1 0 0 0 1 6 Haa d H Ha d d H Ha ft 2 0 2 2 6 2 0 1 0 0 1 1 2	05:0 <b>C</b> ih fta 1 6 7 4 0 4 0 0 1 5 22 if: 9:4 if: 0: 5 if:	9. <b>#2</b> ret o 6 0 0 1 2 0 0 0 0 1 2 0 0 0 0 1 2 0 0 0 0 0 0 0 0 0 0 0 0 0	ounde 50342201112214.6 64. 64. 64.	ds tot 1 0 3 5 4 2 0 1 1 1 5 3 6 7% ds to 6 6 4 7 3 4 0 2 3 0 2 5 5	pf 1312132113 6Gaa pf 1214020001040	7 11 3 7 9 0 0 3 0 5 3 0 5 3 0 5 3 0 5 3 0 5 3 0 5 3 0 5 3 0 5 3 0 5 3 0 5 3 0 5 3 0 5 3 0 5 3 0 5 3 0 5 3 0 5 3 0 0 0 5 3 0 0 0 5 3 0 0 0 0	1023100010 8 43327 a120321020062	3143002210 16 %%% to1002300300000	0 0 1 0 0 0 0 0 0 0 0 0 0 0 0 0 0 0 0 0	1 2 2 0 1 1 0 7 ADB 8 0 1 1 0 3 3 0 0 0 1 1	30 25 37 33 24 16 6 9 12 8 200 ALL
Largest lead BRADM by 2 1 BYU vs. Idaho V 11/17/2017:30 p.m. at M VISTORS: Idaho State 0-3,0 H     Payse 11 MONROE. Demestrus f     Payse 21 MONROE. Demestrus f     Payse 21 MONROE. Demestrus f     Payse 21 MONROE. Demestrus f     Ditarye. Management 21 MORRAN, America 12 BALDWIN, Sherrod 22 AIRAN Totals 12 TALINK, Austin 25 TATUM, Chron 16 AM Totals 12 TALINK, Austin 25 TATUM, Chron 16 AM Totals 12 TALINK, Austin 26 TATUM, Chron 16 AM Totals 12 TALINK, Austin 26 TATUM, Chron 16 AM Totals 12 TALINK, Austin 27 TATUM, Chron 16 AM Totals 12 TALINK, Austin 27 TATUM, Chron 16 AM Totals 12 TALINK, Austin 27 TATUM, Chron 16 AM Totals 12 TALINK, Nendon 12 MARRAN, IR, Lemont 10 LOYD, A., Michael 12 MARRING, Janeso 27 HARTSDCK, Neeh 16 AM Totals 12 TALINK, Brock 13 ANDERSON, Lagen 15 ANDERSON, Lagen 16 AM Totals 1701A LEPS0 18 Half, SA	st-19 Sti 0 Bid fg 3 3 0 3 4 0 0 1 0 17 3 2 2 0 1 0 17 3 2 2 0 1 0 1 2 1 0 1 4 2 30 3 3 0 1 1 2 1 0 1 4 2 30 3 3 0 1 1 2 1 0 1 4 2 30 3 3 0 1 1 2 1 0 1 4 2 30 3 3 0 1 1 2 1 0 1 1 1 2 1 0 1 1 1 2 1 0 1 1 1 2 1 0 1 1 1 2 1 0 1 1 1 2 1 0 1 1 1 1	3:30, <b>atc</b> t Cenny fga 17 13 6 5 0 4 2 7 56 0 4 2 7 16 8 5 0 4 2 7 16 8 5 0 4 2 7 16 8 5 0 4 2 7 16 8 5 0 4 2 7 16 8 5 0 4 2 7 16 8 5 0 4 2 7 16 8 5 0 4 2 7 16 8 5 0 4 2 7 16 8 5 0 4 2 7 16 8 5 0 4 2 7 16 8 5 0 4 2 7 16 8 5 0 4 2 7 16 8 5 0 17 13 6 8 5 0 0 4 2 7 16 8 5 0 0 4 2 7 16 8 5 0 0 4 2 7 3 16 8 5 0 17 3 16 8 5 0 17 3 16 8 5 0 17 3 16 8 5 0 17 3 16 8 5 0 17 3 16 8 5 0 17 3 16 8 5 0 17 3 16 8 5 0 17 3 16 8 5 0 17 3 16 17 3 16 4 12 17 3 16 4 17 3 16 17 3 16 4 17 3 16 4 17 3 16 4 17 3 16 4 17 3 16 17 3 16 4 17 3 17 17 18 18 18 18 18 18 18 18 18 18	5:05 - ter, 1 - fg 0 0 1 0 1 0 0 0 1 0 3 0 0 5 2 0 0 1 0 0 0 0 8 %	a. <b>Gav</b> <b>Gav</b> t fga 0 0 3 1 1 0 0 4 0 9 2nn 2 2n 4 0 0 3 1 1 0 0 4 0 9 2nt 2 2n t fga 0 6 0 8 3 0 0 4 0 0 3 0 2 2 2nt 2 2n t fga 0 6 0 8 3 0 0 4 0 0 3 0 2 2 2nt 2 2nt fga 0 0 0 2 2 2nt fga 0 0 0 0 2 2 2nt fga 0 0 0 0 0 2 2 2nt fga 0 0 0 0 0 2 2 2nt fga 0 0 0 0 0 0 0 0 0 0 0 0 0 0 0 0 0 0 0	2nd- Ulta ft 1 5 6 3 0 1 0 0 0 1 Hala d Haa d Haa t 2 0 2 2 6 2 0 1 0 0 1 1 2 19 d Haa d Haa	05:0 <b>C</b> <b>i</b> h <b>f</b> <b>f</b> <b>f</b> <b>f</b> <b>f</b> <b>f</b> <b>f</b> <b>f</b>	9. <b>#2</b> retrof 6 0 0 0 0 0 0 0 0 0 0 0 0 0	oounde 50342200111221 4.6 0% 64.3 00230 0153 02300 153 32 53 50.0 53 53 53 50 53 53 53 53 53 53 53 53 53 53	dstot10354201115336% dsto664734023025547%	pf 1312132113 Gaar Gaar f 121402001040 15 Gaar	7 11 13 3 7 9 0 0 3 0 5 me: 3 me: 7 p 8 4 4 19 2 2 6 2 0 3 9 6 87 me: 3	1023100010 8 0.432 2.7 a120321020062 19 0.33		00000000000000000000000000000000000000	1 2 2 0 1 1 0 7 ADB 8 0 1 1 0 3 3 0 0 0 1 1	30 25 37 33 24 6 9 12 8 200 ALL NDS min 10 21 15 26 304 10 17 6 2 4 200 412 200 12 7 33 24 16 9 9 12 8 200 21 21 20 21 20 20 20 20 20 20 20 20 20 20 20 20 20
Largest lead BRAD-M by 2 1 BYU vs. Idaho 1 11/17/20 7:30 p.m. at M VISITORS: Idaho State 0-3,0 ## Payer 1 MONROE, Demetrius f 33 BLBMA, Deividas co 1 MORGAN, Amorrow g 20 GLCHREST, Broderickg 0 CARSON, Donne 1 20 CARSON, Mike 12 BALDWIN, Sherrod 14 TAVENNAL, Jonathanf 14 MILES, Chris 14 TAVENNAL, Jonathanf 14 MILES, Chris 15 ANDERSON, Logan 12 MCRGNUSSON, Logan 13 ZHSTR Brock 13 ANDERSON, James 24 HORTSOCK, Noah 15 MMCRESON, Logan 13 ZHSTR Brock 15 ANDERSON, James 24 HORTSOCK, Noah 15 MMCRESON, Logan 24 HORTSOCK, Noah 15 MMCRESON, Logan 24 HORTSOCK, Noah 15 MMCRESON, Logan 15 HAITSOCK, Noah 15 MMCRESON, Logan 15 HAITSOCK, Noah 15 HAITSOCK,	st-19 Stinotion 10 10 10 10 10 10 10 10 10 10	3:30, t Centre to the second se	5.0987 t 	a, y 13 <b>Ga</b> Provo t fga 0 3 1 0 0 4 0 9 2 n 4 0 0 3 1 1 0 0 4 0 9 2 n 4 0 0 3 1 1 0 0 4 0 0 3 1 1 0 0 2 2 n 4 0 0 0 2 2 n 4 0 0 0 2 2 n 4 0 0 0 2 2 n 4 0 0 0 2 2 n 5 0 0 0 0 0 2 2 1 0 0 0 2 2 1 0 0 0 2 2 1 0 0 0 2 2 1 0 0 0 2 2 1 0 0 0 2 2 1 0 0 0 2 2 1 2 0 0 0 2 2 1 0 0 0 2 2 2 1 2 1 2 1 2 1 2 1 2 1 2 1 2 1 1 1 1 1 1 1 1 1 1 1 1 1	2nd- 1 1 5 6 3 0 1 0 0 0 1 6 4 4 4 4 4 4 4 4 4 4 4 4 4 4 4 4 4 4	05:0 <b>C</b> h fta 167404000 2293 16. fta 2022720200212 22720200212 16. ft. fta 15. 5. 5. 5. 5. 5. 5. 5. 5. 5.	9. <b>#2</b> retrof 6 0 0 0 0 0 0 0 0 0 0 0 0 0	oounde 50342200111221 4.6 0% 64.3 00230 0153 02300 153 32 53 50.0 53 53 53 50 53 53 53 53 53 53 53 53 53 53	dstot10354201115336% dsto664734023025547%	pf 1312132113 Gaar Gaar f 121402001040 15 Gaar	7 11 13 3 7 9 0 0 3 0 5 5 3 12 1 1 2 2 1 5 3 5 3 1 2 2 1 2 2 6 2 0 3 9 6 8 7 1 2 2 2 6 2 0 3 9 6 8 7 me: 4	1023100010 8 0.432 2.7 a120321020062 19 0.33		00000000000000000000000000000000000000	ADB. ADB. ADB.	30 25 37 33 24 6 9 12 8 200 ALL NDS min 10 21 15 26 304 10 17 6 2 4 200 412 200 12 7 33 24 16 9 9 12 8 200 21 21 20 21 20 20 20 20 20 20 20 20 20 20 20 20 20
Largest lead BRAD-M by 2 1 BYU vs. Lidaho 1 11/17/2017/30 7/30 p.m. at M VISITORS: Idaho State 0-3, 0 44 Pager 21 MONPOE, Demethus f 33 BLISMA, Devidas co 11 MGRAN, Amorrow g 20 GLOHREST, Brodenicky 20 CARSUN, Donnie g 20 CLARSUN, Namorrow 1 20 CLARSUN, Mike 12 BALDWIN, Sherrod 20 CLARSUN, Mike 12 BALDWIN, Sherrod 23 KILPATROK, Austin 25 TATUM, Chron TEAM Totals 10TAL F6% 1st. Half 5: HOME TEAM: BYU ODUGARS 44 TAVENARJ, Jonathanf 54 MILES, Chris co 24 TAVENARJ, Ionathanf 54 MILES, Chris co 24 TAVENARJ, Ionathanf 54 MILES, Chris co 24 TAVENARJ, Ionathanf 54 MILES, Chris co 24 TAVENARJ, Machael 12 MACNUSSIN, Logan 0 DAVES, Brendon 02 MORGAN, Janes 37 HSTR. Wichel 12 MACNUSSIN, Logan 13 ZYLSTRA, Michel 13 ANDERSON, James 34 HARTSOCK, Noah Totals 10TAL F6% 1st. Half 1: 34 CREST, Kleben Ramos, Mik Technica fouls: Kabro Stateh 10 Michel 10 Michael 10 MILESOT	Status st. 15 Status	3:30, GCCentry Sky fg fga 11 7 13 6 8 0 4 2 7 56 6.7% 10% 11 7 13 6 8 5 0 0 4 2 7 3 6 4 2 7 3 6 4 2 7 3 6 4 2 7 3 6 4 2 7 3 6 4 2 7 3 6 4 2 7 3 6 4 2 7 3 6 6 7 3 6 7 3 6 7 3 6 7 3 6 7 3 6 7 3 6 7 3 6 7 3 6 7 3 6 7 3 6 7 3 6 7 3 6 7 3 6 7 3 6 7 3 6 7 3 6 7 3 6 7 3 6 7 3 7 3 6 7 3 7 3 6 7 3 7 3 6 7 7 3 6 7 7 3 6 7 7 3 6 7 7 3 6 7 7 3 6 7 7 3 6 7 7 3 6 7 7 3 6 7 7 3 6 7 7 3 6 7 7 3 6 7 7 3 7 3 6 7 7 7 3 6 7 7 7 3 6 7 7 7 3 6 7 7 7 3 6 7 7 7 3 6 7 7 7 3 6 7 7 7 3 6 7 7 7 3 6 7 7 7 7 7 8 7 7 7 7 7 7 7 7 7 7 7 7 7	5.09 Y t 	a, y 13 <b>Ga</b> Provo t fga 0 0 3 1 0 0 4 0 9 2 n t fga 0 0 3 1 1 0 0 4 0 9 2 n t fga 0 0 2 2 n t t fga 0 0 2 2 2 n t t t fga 0 0 2 2 2 n t t T t t t t t t t t t t t t t	2nd- 1 1 5 6 3 0 1 0 0 0 1 6 4 4 4 4 4 4 4 4 4 4 4 4 4 4 4 4 4 4	05:0 <b>C</b> h fta 167404000 2293 16. fta 2022720200212 22720200212 16. ft. fta 15. 5. 5. 5. 5. 5. 5. 5. 5. 5.	9. <b>#2</b> retrof 6 0 0 0 0 0 0 0 0 0 0 0 0 0	oounde 50342200111221 4.6 0% 64.3 00230 0153 02300 153 32 53 50.0 53 53 53 50 53 53 53 53 53 53 53 53 53 53	dstot10354201115336% dsto664734023025547%	pf 1312132113 Gaar Gaar f 121402001040 15 Gaar	7 11 13 3 7 9 0 0 3 0 5 me: 3 me: 7 p 8 4 4 19 2 2 6 2 0 3 9 6 87 me: 3	1023100010 8 0.432 2.7 a120321020062 19 0.33		00000000000000000000000000000000000000	ADB. ADB. ADB.	30 25 37 33 24 6 9 12 8 200 ALL NDS min 10 21 15 26 304 10 17 6 2 4 200 412 200 12 7 33 24 16 9 9 12 8 200 21 21 20 21 20 20 20 20 20 20 20 20 20 20 20 20 20
Largest lead BRADM by 2 1 BYU vs. Idaho v 11/17/12/03 7:30 p.m. at M VISTORS: Idaho State 0-3,0 H     Payse 11 MONDOC. Demectus f     Payse 21 MONDOC. Demectus f     Payse 21 MONDOC. Demectus f     Payse 21 MONDOC. Demectus f     Donnie g 22 GLCHREST, Brodenicus 23 GLADY, MIS, Sherrod 12 BALDWIN, Sherrod 13 KILPATIRCK, Austin 25 TATUM, Chron TEAM Totals 10 IDV0, JR, Haff S- HDWE TEAM BYU COUGARS H     Heigher 11 ABCUC, Charles f 12 MAGNUSSCN, Logen 12 MAGNUSSCN, Logen 13 AVERS, Brock 13 AVERS, Brock 13 AVERS, Nuclean 15 AVERS, Nuclean 16 AVERS, Nuclean 16 AVERS, Nuclean 17 AVERS, Nuclean	st. 1: St. i Biblio Biblio Bib	3:30, <b>a</b> tCentys gSky fga 17 13 6 8 5 0 4 2 5 0 4 2 5 0 4 2 5 0 4 2 5 0 4 2 5 0 4 2 5 0 4 2 5 0 4 2 5 0 4 2 5 0 4 2 5 0 4 2 5 0 4 2 5 0 4 2 5 0 4 2 5 0 4 2 5 0 4 2 5 0 4 2 5 0 5 0 4 2 5 0 5 0 4 2 5 0 5 0 0 4 2 5 0 0 4 2 5 0 0 4 2 5 0 0 4 2 5 0 0 4 2 5 0 0 4 2 5 0 0 5 0 0 5 0 0 5 0 0 5 0 0 5 0 0 5 0 0 5 0 0 5 0 0 5 0 0 5 0 0 5 0 0 5 0 0 5 0 0 5 0 0 5 0 0 5 0 12 5 0 12 5 0 12 5 0 12 5 0 1 2 5 0 1 2 5 0 1 2 5 0 1 2 5 0 1 2 5 2 0 1 2 5 2 0 1 2 5 2 1 2 5 0 1 2 5 2 0 1 2 5 0 1 2 5 0 1 2 5 0 1 2 5 1 2 5 2 0 1 2 5 2 1 2 5 2 1 2 5 2 1 2 5 2 1 2 5 2 1 2 5 2 1 2 5 2 1 5 1 2 1 2 5 2 1 5 1 1 1 1 1 1 1 1 1 1 1 1 1	5.05 BY /	a, y 13 <b>Ga</b> Provo t fga 0 3 1 1 0 0 4 0 9 2 n 4 0 0 3 1 1 0 0 4 0 0 3 1 1 0 0 4 0 0 3 1 1 0 0 4 0 0 3 1 1 0 0 4 0 0 3 1 1 0 0 4 0 0 3 1 1 0 0 4 0 0 2 2 n 4 0 0 2 2 n 4 0 0 2 2 n 4 0 0 2 2 n 4 0 0 2 2 n 4 0 0 2 2 n 4 0 0 2 2 n 4 0 0 2 2 n 4 0 0 2 2 n 4 0 0 2 2 n 4 0 0 2 2 n 4 0 0 2 2 n 4 0 0 0 2 2 n 4 0 0 0 2 2 n 4 0 0 0 2 2 n 5 3 0 0 0 0 0 0 2 2 n 5 3 0 0 0 0 0 0 0 0 0 0 0 0 0	2ndd Haff 1 5 6 6 3 0 0 0 0 0 0 0 0 1 6 4 Haff 1 5 6 6 3 0 1 1 0 0 0 0 0 1 6 Haff 1 6 2 0 2 2 6 6 2 0 0 0 1 1 1 2 1 9 Haff 1 d Haff 1 2 0 0 1 1 1 2 1 9 Haff 1 6 8 SNo	05:00 <b>C</b> <b>i</b> <b>i</b> <b>f</b> <b>t</b> <b>f</b> <b>t</b> <b>f</b> <b>t</b> <b>f</b> <b>t</b> <b>f</b> <b>t</b> <b>f</b> <b>t</b> <b>f</b> <b>t</b> <b>f</b> <b>t</b> <b>f</b> <b>t</b> <b>f</b> <b>f</b> <b>f</b> <b>f</b> <b>f</b> <b>f</b> <b>f</b> <b>f</b>	9. ret of 6 0 0 0 1 2 0 0 0 0 0 0 0 0 0 0 0 0 0 0 0	ounde 50342200111221 4.6% 664. 0000 444224 13002330015332 50.0%	ds tut1103542011115336% ds tut66477340230255547%6	pf 1312132113 Gaar Gaar f 121402001040 15 Gaar	7 11 13 3 7 9 0 0 3 0 5 me: 3 me: 7 p 8 4 4 19 2 2 6 2 0 3 9 6 87 me: 3	1023100010 8 0.432 2.7 a120321020062 19 0.33		00000000000000000000000000000000000000	ADB. ADB. ADB.	30 25 37 33 24 6 9 12 8 200 ALL NDS min 10 21 15 26 304 10 17 6 2 4 200 412 200 12 7 33 24 16 9 9 12 8 200 21 21 20 21 20 20 20 20 20 20 20 20 20 20 20 20 20

<b>BYU at Haw</b> 11/20/09 7:05 p.m.			
	tor fig a fig fig a fig fig a fig fig a fi	$ \begin{array}{cccccccccccccccccccccccccccccccccccc$	$ \begin{array}{cccccccccccccccccccccccccccccccccccc$
F Throw % 1st H	alf: 4-11 36.4% alf: 1-1 100%	2nd Half: 2-6 33.3% 2nd Half: 8-10 80.0%	Game: 35.3% REBOUNDS Game: 81.8% 0,1
HOME TEAM: Hawai'i 2 ## Player 01 Balocka, Petras 02 Thompson, Hiram 05 Williams, Dwain 23 Fleming, Roderiol 23 Fleming, Roderiol 23 Fleming, Roderiol 24 Adams, Roderiol 29 Lutu, Leroy 24 Mayen, Adhar 25 Xeng, Ji 24 Adams, Brandon TEAM Totals	2 toting figa fig * 5 8 0 * 3 6 2 * 0 5 0 * 1 7 0 0 1 0 0 1 0 0 1 4 1 0 1 0 1 4 1 0 1 0 5 7 0 1 2 0 0 0 0 21 53 4	$ \begin{array}{cccccccccccccccccccccccccccccccccccc$	$ \begin{array}{cccccccccccccccccccccccccccccccccccc$
3-Pt. FG% 1s	Half: 12-24 50.0% Half: 2-6 33.3% Half: 5-9 55.6%	2nd Half: 9-29 31.0 2nd Half: 2-6 33.3 2nd Half: 14-18 77	6 Game: 33.3% REBOUNDS
Officials: David Hall, Lar Technical fouls: Brighar Attendance: 5891	Spaulding, Chris F	Rastatter	.8% Game: 70.4% 4
Score by Periods BYU COUGARS Hawai`i	41 42	Total 83 65	
Bench points BY 23, UI           Last F69 VadOu24, Largest lead-BY by 22 3           BYU vs. Southern 04           11/24/09 7:05 p.m.           VISITORS: Southern 04           ## Player           30 INGRAM, Julius           31 WILLIANS,Jazz           50 DOGGET Louinton           50 DOGGET Louinton           50 WALLSNick           62 WHITE,Brandom           31 SANFORD,Blake           32 SANFORD,Blake           33 SANFORD,Blake           34 LEE,Bobby           35 MOCILVEARY,Tony           Tetals           TOTAL F6%           10 DALFC%	1H 2nd-00:23. nd-05:32, UH by 2 <b>hern — Ga</b>	1st-19.47.           armo:         ###           provo.         Utah           fgs         ft         ft           1         ft         ft         of control           1         4         6         3         4         0           1         4         6         3         4         0         1         0         0         1         0         0         1         0         0         1         0         0         1         0         0         1         0         0         1         0         0         1         0         0         1         0         0         1         0         0         1         0         0         1         0         0         1         0         0         1         0         0         1         0         0         1         0         0         1         0         0         1         0         1         2         1         2         1         2         1         2         1         2         1         2         1         1         1         1         1         1         1         1         1         1	
3-Pt. FG% 1S	Half: 10-26 38.5% Half: 2-4 50.0% Half: 0-2 0.0%	2nd Half: 10-31 32 2nd Half: 2-8 25.0 2nd Half: 7-11 63.6	6 Game: 33.3% REBOUNDS
HOME TEAM: BYU Cou ## Player 24 TAVERNARI, Jonat 24 MILES, Chris 24 MILES, Chris 24 EMERY, Jackson 24 EMERY, Jackson 29 AMDRGAN, JR, Lar 20 MDRGAN, JR, Lar 20 MDRGAN, JR, Lar 21 MAGNAN, JR, LAR 21 MAGNAN	toting 3-p for 12 figating for 12 figating for 12 figating for 10 figating for	$ \begin{array}{cccccccccccccccccccccccccccccccccccc$	tot         pf         tp         a         to         blk         s         min           4         0         14         1         0         1         2         15           5         0         14         1         1         0         0         17           3         2         16         2         1         0         5         2           4         0         0         0         1         2         12         2
TOTAL FG% 1s 3-Pt. FG% 1s	Half: 22-41 53.7% Half: 7-12 58.3%	6 2nd Half: 20-37 54 2nd Half: 6-11 54.5	1.1% Game: 53.8% DEADBALL 5% Game: 56.5% REBOUNDS
F Throw % 1s 	Half: 6-6 100% Batsell, Frank Har None. BYU Couga 1st 2nd Tot 22 29 51 57 50 10 ,BY 48. Points off J&Y 48. Points off J&Y 25. Fast brea 46. Score tied-1 tin	2nd Half: 4-5 80.0? vey, III rs:-None. ;al 7 turnovers-SU 7,BY 40. ik points-SU 2,BY 12. me. Lead changed-4 tim	6 Game: 90,9% 1

# 2009-10 BYU Men's Basketball

11/	<b>/U VS.</b> 27/09 7:	32 pm a	t Mar	riott						Ħ	J								
	TORS: Web	oer State	1-4		:-fg	3-р			A -		boun				6		6.11	ć	
01	Player LILLARD,	Damian	*	fg 8	fga 16	4	fga 8 4	ft 3 2	fta 3 2	of 1	3	4	рf 4	tp 23		4	blk O	З	
12	BULLINGE HANSEN,	Nick	*	0	10 3	1 0	4	2 0	2	2	7 2	9	1 2	9 0	1	1	0	1	
45	HUGHEY, PANOS, S	teve	*	6 0	9 5	4 0	5 0	0 2	2	0	2 1	2 1	2 4	16 2	1 0	5 0	0	1 0	
21	NOBLE, J SESSION,	osh		0	0 6	Ō	0 1	0 3	0	0 3	0 1	0 4	0 4	0 7	0	0 4	Ō	0	
33	WASHING MORRIS,T	STON, Mi	att	2	2	0 0	o o	2	2	2	23	4	2	6 7		2	1	0	
J	TEAM Totals				9 160	-	21			4	3 5 21	4	-	7 70			-	8	,
3-Pt	AL FG% FG%	1s 1s	t Half: t Half:	13. 2-9	31 4 22.2	1.9% !%	2	nd H Ind H	alf: 1 Ialf: 7	11-2	9 37 58.	. <b>9</b> % 3%	0	Same Same	: 40 : 42	1.0% 1.9%	DE	EADE EBOL	В
	Irow % /IE TEAM: I		t Half: JGAR9	5-0		л» З-р		nd H	ar: 7		boun		Ŀ	Same	: 68	1.4%	٢		
	Player TAVERNA	RI Jonat	thanf	fg 5	fga 10	fg		ft 3	fta 4		de 7		pf 4	tp 14	a 1	to 1	blk O	s 2	
54	MILES, CH EMERY, J	nris	С		3 8	0 4	0 6	1 1	2	1 0	2	3	2 4	5 15	0 1	1 1	0	0 2	
23	HAWS, T	/ler	g	1	5	0	ō	3	4	2	1	3	Ó	5	1	ż	ō	2	
00	FREDETTE DAVIES, E	Brandon		3	13 3	0	5	4	10 4	2	2	2	1	23 10		2	1	1	
02	ABOUO, C MORGAN	, JR., Lar		0	4 0	0	2 0	5 0		2 0	1 0	3 0	1 2	5 0		0 1	1 0	1 0	
12	LOYD, JR MAGNUS	SON, Log		0	2 0	0	0 0	1 0	0	0 0	0	0 0		5 0	1 0	3 0	0	1 0	
13 15	ZYLSTRA	, Brock )N, Jame	25	0	0	0	0 0	0 0	0 0	0 0	0 1	0 1	0 0	0 0	0 0	0 0	0	0 0	
34	HARTSOC				3	1	1	Ō	Ō	0	3 1	32	Ö	5	Ō	Ö	1	1	
тоти	Totals AL FG%	1st Ha	lf: 11-	293	5 51 37.99	6	2nd	28 Half:	14	8 22 (	23 53.6	31 %	Gar	87 ne: 4	9.0	36	DE	11 ADB	3/
F Th	: FG% irow % cials: Chris	1st Ha 1st Ha Rastatte	lf: 14	18 7	77.89	%	2nd	Half: Half:						ne: 5 ne: 8			RE 2	BOL	J
Tech	nical fouls ndance: 1	: Weber							one.										
Web	re by Perio ber State J COUGARS		1 3 3	4	2nd 36 49	ł	Tota 70 87	al											
Poin 2nd Beni Last Larg Brig	its in the p chance po ch points-V FG-WSU gest lead-V <b>/U VS.</b> ham Youn	ints-WSI VSU 20,1 2nd-01:5 VSU by 3 VSU by 3 g vs Utal	U 7,8° BY 25 16, BY 2nd-1 2nd-1 h <b>S</b>	( 14 2nd 18:1	. Fasi ore ti 1:02:1 8, BY	ied-6 18. 7 by 1 <b>– G</b>	times 18 2n 1 <b>8 1</b>	. Lea d=02: <b>NC</b>	d ch 18. <b>#</b>	<sup>ang</sup>	ed-4	time	S.						
Poin 2nd Beni Last Larg Brig 12-0	chance po ch points-V FG-WSU gest lead-V	ints-WSI VSU 20,1 2nd-01:5 VSU by 3 VSU by 3 g vs Utah 5 p.m. at	U 7,8° BY 25 i6, BY 2nd-' 2nd-' <b>h S</b> tate Logar	( 14 2nd 18:1 18:1	. Fasi ore ti HO2:1 8, BY <b>LC •</b> ah (D	ied-6 18. 7 by 1 <b>- G</b> lee G	times 18 2n 1811 Ien Sr	. Lea d=02: <b>NC</b>	d ch 18. <b>#</b>	ang 6	ed-4 n)		S.						
Poin 2nd Beni Last Larg Brig 12-C VISI	chance pc ch points-V : FG-WSU ( gest lead-W /U VS. ham Youn 02-09 7:05 TORS: BYU Player	vints-WSI VSU 20, 2nd-01:5 VSU by 3 <b>Utal</b> g vs Utah 5 p.m. at I Cougars	U 7,8° BY 28 i6, BY 2nd-' 2nd-' State Logar s 5-1	( 14 2nd 18:1 18:1	. Fasi ore ti 1-02:1 8, BY <b>1C •</b> ah (D	ied-6 18. 7 by 1 <b>– G</b> lee Gi 3-p fg	times 18 2n 1811 Ien Sr	. Lea d=02: <b>NC</b>	d ch :18. <b>#</b> Spec fta	ang 6	n)		s. pf O	tp 4	a 1	to 1	blk O	s 1	
Poin 2nd Beni Last Larg Brig 12-C VISI 4# 24 54	chance po ch points-V FG-VVSU : gest lead-V <b>/U VS.</b> ham Youn 22-09 7:0; TORS: BYU Player TAVERNA MILES, CF	kints-WSI VSU 20,1 2nd-01:5 VSU by 3 SU by 3 g vs Utah 5 p.m. at I Cougars RI, Jonat Iris	U 7,8° BY 25 i6, BY 2nd-' h State Logar s 5-1 thanf c	( 14 i. Soi 2nd 18:1 <b>1</b> 1 5	. Fasi ore ti 1-02:1 8, BY <b>IC •</b> ah (D \$fg fga 11 9	ied-6 18. 7 by 1 <b> 6</b> lee G lee G 3-p fg 1 0	times 18 2n 18 2n	t Leaa d-02: nith { 1 1	d ch 18. # 5pec fta 2 1	eang 6 ttrur rel of 1 1	n) boun de 7 4	ds tot 5	pf O 4	4 11	1 1	1 0	0 1	1 0	
Poin 2nd Beni Last Larg Brig 12-C VISI ## 24 54 04 23	chance pc ch points-V FG-WSU ; gest lead-W /U VS. ham Youni D2-09 7:03 TORS: BYLI Player TAVERNA MILES, CF EMERY, J HAWS, TV	vints-WSI VSU 20, 2nd-01:5 VSU by 3 VSU by 3 g vs Utah 5 p.m. at 1 Cougars Al, Jonat ackson Jer	U 7,8° BY 25 i6, BY 2nd-' <b>h S</b> i State Logar s 5-1 thanf c a	( 14 . Soci 2nd 18:1: 1 5 2	. Fasi I-02:1 8, BY <b>IC</b> - ah (D :fg fga 11 9 6 7	ied-6 18. 7 by 1 <b>– C</b> lee G 3-p fg 1 0 2 0	times 18 2n 18 2n	t Leea d+02: nith { 1 2 0	d ch 18. <b>#</b> 5pec 12 1 2	rel of 1 2	n) boun de 7 4 0 1	ds tot 8503	pf 0 4 2	4 11 8 8	1 1 0 0	1 0 0 1	0 1 0 0	1 0 1 1	
Poin 2nd Beni Last Larg Brig 12-0 VISI ## 24 54 04 23 32 00	chance pc ch points-V FG-WSU ; gest lead-W // U VS. /ham Youn D2-09 7:09 TORS: BYLI Player TAVERNA MILES, CH EMERY, J HAWS, T FREDETTE DAVIES, E	kints-WSI VSU 20,1 2nd-01:5 VSU by 3 <b>Utal</b> g vs Utal 5 p.m. at I Cougars I Cougars RI, Jonat ris ackson /ier 5, Jimme Brandon	U 7,8° BY 25 i6, BY 25 i6,	(14 . Soc 2nd 18:1: tat fg 1 5 2 4 5 0	. Fasi pre ti H02:1 8, BY <b>IC •</b> shah (D fga 11 9 6 7 15 1	ied-6 18. 7 by 1 <b>– 6</b> 3-p fg 1 0 2 0 3 0	times 18 2n 18 2n	t Lea d-02: nith { ft 1 2 0 6 0	d ch 18. # 5pec fta 2 1 2 1 6 0	ang 6 trur 1 1 2 2 0	n) boun de 7 4 0 1 5 0	ds tot 8 5 0 3 7 0	pf 0 4 2 1 1	4 11 8 8 19 0	1 0 2 0	1 0 1 3 1	0 1 0 0 0	1 1 1 1 0	
Poin 2nd Beni Last Larg Brig 12-0 VISI ## 24 54 04 23 32 00 01 02	chance pc ch points-V ; FG-WSU ; gest lead-W <b>/// VS.</b> ham Youn, 52-09 7:05 TORS: BYU Player TAVERNA MILES, CF EMERY, J FREDETTE DAVIES, E ABOUD, C ABOUD, C MORGAN	vints-WSI VSU 20, 2nd-01:5 VSU by 3 <b>Utal</b> g vs Utal 5 p.m. at I Cougars I Cougars RI, Jonat ris ackson /ler Sharles , JR., Lar	U 7,8° BY 25 i6, BY 25 i6,	(14 Sou 2nd 18:1: <b>18:1:</b> tot fg 1 5 2 4 5 0 1 1	. Fasi pre ti HQ2:1 8, BY <b>IC</b> • 1 1 9 6 7 15 1 1 1 1	ied-6 18. 7 by 1 <b>— 6</b> 3-p fg 1 0 2 0 3 0 0 0	times 18 2n 18 2n	t Lea d+02: nith \$ ft 1 2 0 6 0 3 0	d ch 18. <b>#</b> Spec fta 2 1 2 1 6 0 5 0	ang fo trur f f f f f f f f f f f f f f f f f f	n) boun de 7 4 0 1 5 0 2 1	ds tot 85037021	pf 0 4 4 2 1 1 4 0	4 11 8 19 0 5 2	1 0 2 0 3	1 0 1 3 1 3 0	0 1 0 0 0 0	1 1 1 0 0	
Poin 2nd Benu Last Larg Brig 12-C VIST ## 24 54 04 23 32 00 01 02 10	chance pc ch points-V- fG-WSU 3 gest lead V <b>/U VS.</b> ham Youn p2-09 7:00 TORS: BYU Player TAVERNA MILES, CF EMERY, J HAWS, Th FREDETTE DAVIES, E ABOUD, C MORGAN LOYD, JR	vints-WSI VSU 20,1 2nd-01:5 VSU by 3 VSU by 3 <b>Utal</b> g vs Utal 5 p.m. at 1 Cougars I Cougars I Cougars Al, Jonat I Cougars I Cougars Al, Jonat I Cougars , Jimme Fandon Charles Jarles , JR., La	U 7,8° BY 25 i6, BY 25 i6,	(14 Sord 18:1: 15 24 5 0 1 5 2 4 5 0 1 0	. Fasi pre ti HO2:1 8, BY <b>IC</b> • sfg fga 11 9 6 7 15 1 1 1 1 0	ied-6 18. 7 by 1 <b>— 6</b> 3-p fg 1 0 2 0 3 0 0	times 18 2n 18 2n	t Lea d 02: nith { ft 1 2 0 6 0 3	d ch 18. # 5pec fta 2 1 2 1 6 0 5	ang fo ttrur f 1 2 2 0 0	ed-4 boun de 7 4 0 1 5 0 2	ds tot 8 5 0 3 7 0 2	pf 0 4 2 1 1 4	4 11 8 8 19 0 5	1 0 0 2 0 0 3 0	1 0 1 3 1 3 0	0 1 0 0 0	1 1 1 0 0	
Poin 2nd Beni Last Larg Brig 12-C VISI ## 24 23 20 01 02 10 12 13	chance ic ch points-V; FG-WSU ; jaest lead-V /U VS. ham Youn; D2-09 7:0; TORS: BYLI Player TAVERNA MILES, C; EMERY, J HAWS, T; FREDETE DAVES, C; ABEU, C; MORGAN MORGAN MORGAN MORGAN SYLSTRA	vints-WSI VSU 20,1 2nd-01:5 VSU by 3 VSU by 3 Utal 5 p.m. at 1 Cougars ackson /ler 5, Jimme kandon Xhanles , JR., Lar , Michae SON, Log , Brock	U 7,8° BY 25 i6, BY 25 i6,	(14 i. Soci 18:1: 18:1: 19:1: 10:1: 11:1: 11:1: 10:1:	. Fasi one ti HO2:1 8, BY <b>IC</b> • sfg fga 11 9 6 7 15 1 1 1 0 0 0	ied-6 18. 7 by 1 <b>– G</b> 3-p fg 1 2 3 0 0 0 0 0 0	times 18 2n 18 2n	t Lea d-02: nith { ft 1 2 0 6 0 3 0 0 0 0 0 0	d ch 118. # Spec fta 2 1 2 1 6 0 5 0 0 0 0	rel of 1 2 2 0 0 0 0 0 0	ed-4 boun de 7 4 0 1 5 0 2 1 0 1 0	ds tot 8 5 0 3 7 0 2 1 0 1 0	pf 0 4 4 2 1 1 4 0 2 0 0	4 11 8 19 0 5 2 0 0 0	1 0 2 0 3 0 0 0 0	1 0 1 3 1 3 0 0 0		1 1 1 0 0 0 0 0	
Poin 2nd Beni Last Larg Brig 12-C VISI ## 24 54 23 20 01 02 10 12 13 15	chance pr ch points-V FG-VSU i jest lead-V V VS. (ham Youn) 22-09 7:02 TORS: BYLI Player TORS: BYLI Player MILES, CF EMERY, J FREDETTE DAVIES, E ABOUD, C MORGAN LOYD, JR MAGNUS ZYLSTRA ANDERSC HARTSOC	vints-WSI VSU 20.0 2nd-01:5 5 p.m. at 5 p.m. at cougars cougars (II, Jonat Irris ackson /er krandon krandon Jonato Brock W, Jame	U 7,8° BY 25 6, BY 25 6, BY 25 6, BY 25 7 1 Statu Logar s 5-1 thanf c g g s 5-1 thanf c g g r g g nont l jan	(14 i. Soci 18:1: 18:1: 19:1: 10:1: 11:1: 11:1: 10:1:	. Fasi one ti HO2:1 8, BY <b>IC</b> • sfg fga 11 9 6 7 15 1 1 1 0 0	ied-6 18. 7 by 1 <b>– C</b> 3-p fg 1 2 3 0 2 0 3 0 0 0 0	times 18 2n 18 2n	t Lea d+02: nith \$ ft 1 2 0 6 0 3 0 0 0 0	d ch 18. # 6pec fta 21605000	ang ftrur f 1 2 2 0 0 0 0 0 0 0 0 0 0	ed-4 boun de 7 4 0 1 5 0 2 1 0 1	ds tot 8503702101004	pf 0 4 4 2 1 1 4 0 2 0	4 11 8 19 0 5 2 0 0	1 0 2 0 3 0 0 0 0	1 0 1 3 1 3 0 0 0		1 1 1 0 0 0 0	
Poin 2nd Beni Last Larg Brig 12-C VISI ## 24 54 23 20 01 02 10 12 13 15	chance pc ch points-V resolved and a set lead-W (U VS. ham Youn) 22-09 7:00 TORS: BYU Player TAVERNA MILES, CF EMERY, J HAWS, TI FREDETTE DAVIES, E ABORO, C MORGAU, C	vints-WSI VSU 20, 2nd-01:5 5 p.m. et g vs Utał g vs Utał cougars ackson /er 5, Jimme randon harles , JR, La SON, Log Brock X, Noah	U 7,8° BY 25 6, BY 25 6, BY 25 6, BY 25 7 1 Statu Logar s 5-1 thanf c g g s 5-1 thanf c g g r g g nont l jan	(14 Social 2nd 18:1: 10 15 24 50 1 15 24 50 1 10002	. Fasi one ti H02:1 8, BY <b>IC</b> • 8, BY 1 1 1 1 1 1 1 0 0 0 0	ied-6 18. 7 by 1 <b>— C</b> 3-p fg 1 2 3 6 7 0 0 0 0 0 0 0 0 0 0 0 0 0 0 0 0 0 0	times 8 2n 8 2n 1 1 6 1 6 0 0 0 0 0 0 0 0 0	t Lea d-02: nith \$ ft 1 2 0 6 0 3 0 0 0 0 0 0 0 0 0 0 0 0 0 0 0 0	d ch 118. # Spec fta 2 1 2 1 6 0 5 0 0 0 0 0 0	ang for the second seco	n) de 7 4 0 1 5 0 2 1 0 1 0 4	ds tot 85037021010041	pf 0 4 4 2 1 1 4 0 2 0 1 2	4 11 8 19 0 5 2 0 0 0 4	$     \begin{array}{c}       1 \\       1 \\       0 \\       2 \\       0 \\       0 \\       2 \\       0 \\       0 \\       0 \\       0 \\       0 \\       0 \\       0 \\       1 \\       1   \end{array} $	$     \begin{array}{c}       1 \\       0 \\       1 \\       3 \\       1 \\       3 \\       0 \\     $		1 1 1 0 0 0 0 0 0	
Poin 2nd Benu Last Larg Brig 12-0 VISI ## 24 54 04 23 20 01 02 10 12 13 15 34 TOTA	chance pc ch points/v r6C-WSU jest lead/W VU VS. ham Youn 22-09 7:01 TORS: BYLI Player TAVERNA MILES, CF EMERY, J HAWS, TJ FREDETTE DAVIES, E ABOUD, CV MAGNUS MAGNUS VAGNUS HARTSOC TEAM	ints-WSI 20,7 VSU 20,7 VSU by 3 VSU by 3 g vs Utal g vs Utal for the second for t	U 7,8° BY 25 BY 25 G, BY 2 rad- h <b>S</b> s 5-1 thanf c g g r g r g r g g r g s s 5-1 thanf c s s s	(14 . Soc 2nd 18:11 . Data . Data	. Fasis ore ti HO2:1 8, BY <b>IC</b> • 1 1 1 1 1 1 1 1 1 1 0 0 3 1 54 8 46	ied-6 18. 7 by 1 - G 1 2 3-p fg 1 2 3 0 0 0 0 0 0 0 0 0 0 0 0 0	times 18 2n 18 2n 18 2n 18 2n 1 6 0 0 0 0 0 0 0 0 18 2n 2n	t Lea d-02: mith \$ ft 1 1 2 0 6 0 3 0 0 0 0 0 1 3 1 3 4 Hał	d ch 118. # 5pec fta 212160500000 117 ft.8-2	rel of 1 1 0 2 2 0 0 0 0 1 7 2 6 3	ed-4 n) boun de 7 4 0 1 5 0 2 1 0 1 0 2 5 30.85	ds tot 8503702101004132 %	pf 0442114020012 21 Gam	4 11 8 19 0 5 2 0 0 0 0 4 61 me: 38	1 0 2 0 0 3 0 0 0 0 1 8 399	1 0 1 3 1 3 0 0 0 0 0 0 0 0 0 0 0 0	0 1 0 0 0 0 0 0 0 0 0 0 0 0 0 0 0 0 0 0	1 1 1 0 0 0 0 0 0 4 4 0	: Д
Poin 2nd Benu Larg Brig 12-C VIST ## 24 54 04 23 200 01 12 13 15 34 TOT, 3-Pt F Th HON	chance pr chance pr FG-WSU 2; FG-WSU 2;	intra-WSI 20,7 VSU 20,7 VSU 20,7 VSU by 3 Utali g vs Utali f p.m. at p.m. a	U 7,8° BY 252 i6, BY 252 i 2 nd-' <b>h S</b> ata Logar a 5-1 thanf c g g g r g g r g g r g g r g g hont l gan es Half: ' te 4-2	(14 . Soci . 2nd . 2nd 	. Fasis one ti HO2:1 8, BY <b>IC</b> • 1 1 1 1 1 0 0 3 1 54 8, 466 50.09	ied-6 18. ( <sup>1</sup> by 1 <sup>1</sup> by 1 <sup>2</sup> by 1 <sup>3</sup> cp <sup>1</sup> c <sup>2</sup> c <sup>3</sup> cp <sup>2</sup> c <sup>3</sup> cp <sup>2</sup> c <sup>3</sup> cp <sup>6</sup> c <sup>6</sup> c <sup>7</sup> c <sup>6</sup> c <sup>6</sup> c <sup>7</sup> c <sup>6</sup> c <sup>7</sup>	times 18 2n 18 2n 18 2n 18 2n 1 6 0 0 0 0 0 0 0 0 0 0 0 0 0	t Leaa d-O2: mith \$ ft 1 1 2 0 6 0 0 0 0 0 0 0 0 0 0 0 0 0 0 0 0 0	d ch 18. # 5pec fta 212160500000 17 f: 8-8 f: 9-1	ang f trur rel of 1 0 2 0 0 0 0 0 0 0 0 0 0 0 0 0	ed-4 n) de 7 4 0 1 5 0 2 1 0 4 25 80.8% '5.0%	ds tot 8503702101004132 6	pf 0 4 4 2 1 4 0 2 0 1 2 21 Gan Gan	4 11 8 8 19 0 5 2 0 0 0 4 61 8 61 10:3( 10:3( 10:3) 10:3( 10:3) 10:3( 10:3( 10:3) 10:3( 10:3( 10:3) 10:3(10:3( 10:3(10:3(10:3(10:3(10:3(10:3(10:3(10:3(	1 0 2 0 0 0 0 0 0 0 0 0 0 0 0 0 0 0 0 0	100131300000 96666	0 0 0 0 0 0 0 0 0 0 0 0 0 0 0 0 0 0 0	1 1 1 0 0 0 0 0 0 0 0 0 0 0 0 0 0 0 0 0	i A N
Poin 2nd Benu Larg Brig 12-C VIST ## 24 54 04 23 200 01 12 13 15 34 TOT, 3-Pt F Th HON	chance pr chance pr FG-WSU 2; FG-WSU 2;	intra-WSI 20,7 VSU 20,7 VSU 20,7 VSU by 3 Utali g vs Utali f p.m. at p.m. a	U 7,8° BY 252 i6, BY 252 i 2 nd-' <b>h S</b> ata Logar a 5-1 thanf c g g g r g g r g g r g g r g g hont l gan es Half: ' te 4-2	(14 . Soci . 2nd . 2nd 	. Fasis one ti HO2:1 8, BY <b>IC</b> • 1 1 1 1 1 0 0 3 1 54 8, 466 50.09	ied-6 18. ( <sup>1</sup> by 1 <sup>1</sup> by 1 <sup>2</sup> by 1 <sup>3</sup> cp <sup>1</sup> c <sup>2</sup> c <sup>3</sup> cp <sup>2</sup> c <sup>3</sup> cp <sup>2</sup> c <sup>3</sup> cp <sup>6</sup> c <sup>6</sup> c <sup>7</sup> c <sup>6</sup> c <sup>6</sup> c <sup>7</sup> c <sup>6</sup> c <sup>7</sup>	times 18 2n 18 2n 18 2n 18 2n 1 6 0 0 0 0 0 0 0 0 0 0 0 0 0	t Leaa d-O2: mith \$ ft 1 1 2 0 6 0 0 0 0 0 0 0 0 0 0 0 0 0 0 0 0 0	d ch 18. # 5pec fta 212160500000 17 f: 8-8 f: 9-1	ang f trur rel of 1 0 2 0 0 0 0 0 0 0 0 0 0 0 0 0	ed-4 n) de 7 4 0 1 5 0 2 1 0 4 25 80.8% '5.0%	ds tot 8503702101004132 6	pf 0 4 4 2 1 4 0 2 0 1 2 21 Gan Gan	4 11 8 8 19 0 5 2 0 0 0 4 61 8 61 10:3( 10:3( 10:3) 10:3( 10:3) 10:3( 10:3( 10:3) 10:3( 10:3( 10:3) 10:3(10:3( 10:3(10:3(10:3(10:3(10:3(10:3(10:3(10:3(	1 0 2 0 0 0 0 0 0 0 0 0 0 0 0 0 0 0 0 0	100131300000 96666	0 0 0 0 0 0 0 0 0 0 0 0 0 0 0 0 0 0 0	1 1 1 0 0 0 0 0 0 0 0 0 0 0 0 0 0 0 0 0	i A N
Poin 2nd Benu Larg Brig 12-C VIST ## 24 54 04 23 200 01 12 13 15 34 TOT, 3-Pt F Th HON	chance pr chance pr FG-WSU 2; FG-WSU 2;	intra-WSI 20,7 VSU 20,7 VSU 20,7 VSU by 3 Utali g vs Utali f p.m. at p.m. a	U 7,8° BY 252 i6, BY 252 i 2 nd-' <b>h S</b> ata Logar a 5-1 thanf c g g g r g g r g g r g g r g g hont l gan es Half: ' te 4-2	(14 . Soci . 2nd . 2nd 	. Fasis one ti HO2:1 8, BY <b>IC</b> • 1 1 1 1 1 0 0 3 1 54 8, 466 50.09	ied-6 18. ( <sup>1</sup> by 1 <sup>1</sup> by 1 <sup>2</sup> by 1 <sup>3</sup> cp <sup>1</sup> c <sup>2</sup> c <sup>3</sup> cp <sup>2</sup> c <sup>3</sup> cp <sup>2</sup> c <sup>3</sup> cp <sup>6</sup> c <sup>6</sup> c <sup>7</sup> c <sup>6</sup> c <sup>6</sup> c <sup>7</sup> c <sup>6</sup> c <sup>7</sup>	times 18 2n 18 2n 18 2n 18 2n 1 6 0 0 0 0 0 0 0 0 0 0 0 0 0	t Leaa d-O2: mith \$ ft 1 1 2 0 6 0 0 0 0 0 0 0 0 0 0 0 0 0 0 0 0 0	d ch 18. # 5pec fta 212160500000 17 f: 8-8 f: 9-1	ang f trur rel of 1 0 2 0 0 0 0 0 0 0 0 0 0 0 0 0	ed-4 n) de 7 4 0 1 5 0 2 1 0 4 25 80.8% '5.0%	ds tot 8503702101004132 6	pf 0 4 4 2 1 4 0 2 0 1 2 21 Gan Gan	4 11 8 8 19 0 5 2 0 0 0 4 61 8 61 10:3( 10:3( 10:3) 10:3( 10:3) 10:3( 10:3( 10:3) 10:3( 10:3( 10:3) 10:3(10:3( 10:3(10:3(10:3(10:3(10:3(10:3(10:3(10:3(	1 0 2 0 0 0 0 0 0 0 0 0 0 0 0 0 0 0 0 0	100131300000 96666	0 0 0 0 0 0 0 0 0 0 0 0 0 0 0 0 0 0 0	1 1 1 0 0 0 0 0 0 0 0 0 0 0 0 0 0 0 0 0	i A N
Poin 2nd Benu Larg Brig 12-C VIST ## 24 54 04 23 200 01 12 13 15 34 TOT, 3-Pt F Th HON	chance pr chance pr FG-WSU 2; FG-WSU 2;	intra-WSI 20,7 VSU 20,7 VSU 20,7 VSU by 3 Utali g vs Utali f p.m. at p.m. a	U 7,8° BY 252 i6, BY 252 i 2 nd-' <b>h S</b> ata Logar a 5-1 thanf c g g g r g g r g g r g g r g g hont l gan es Half: ' te 4-2	(14 . Soci . 2nd . 2nd 	. Fasis one ti HO2:1 8, BY <b>IC</b> • 1 1 1 1 1 0 0 3 1 54 8, 466 50.09	ied-6 18. ( <sup>1</sup> by 1 <sup>1</sup> by 1 <sup>2</sup> by 1 <sup>3</sup> cp <sup>1</sup> c <sup>2</sup> c <sup>3</sup> cp <sup>2</sup> c <sup>3</sup> cp <sup>2</sup> c <sup>3</sup> cp <sup>6</sup> c <sup>6</sup> c <sup>7</sup> c <sup>6</sup> c <sup>6</sup> c <sup>7</sup> c <sup>6</sup> c <sup>7</sup>	times 18 2n 18 2n 18 2n 18 2n 1 6 0 0 0 0 0 0 0 0 0 0 0 0 0	t Leaa d-O2: mith \$ ft 1 1 2 0 6 0 0 0 0 0 0 0 0 0 0 0 0 0 0 0 0 0	d ch 18. # 5pec fta 212160500000 17 f: 8-8 f: 9-1	ang f trur rel of 1 0 2 0 0 0 0 0 0 0 0 0 0 0 0 0	ed-4 n) de 7 4 0 1 5 0 2 1 0 4 25 80.8% '5.0%	ds tot 8503702101004132 6	pf 0 4 4 2 1 4 0 2 0 1 2 21 Gan Gan	4 11 8 8 19 0 5 2 0 0 0 4 61 8 61 10:3( 10:3( 10:3) 10:3( 10:3) 10:3( 10:3( 10:3) 10:3( 10:3( 10:3) 10:3(10:3( 10:3(10:3(10:3(10:3(10:3(10:3(10:3(10:3(	1 0 2 0 0 0 0 0 0 0 0 0 0 0 0 0 0 0 0 0	100131300000 96666	0 0 0 0 0 0 0 0 0 0 0 0 0 0 0 0 0 0 0	1 1 1 0 0 0 0 0 0 0 0 0 0 0 0 0 0 0 0 0	i A N
Poin 2nd Benu Larg Brig 12-C VIST ## 24 54 04 23 200 01 12 13 15 34 TOT, 3-Pt F Th HON	chance pr chance pr FG-WSU 2; FG-WSU 2;	intra-WSI 20,7 VSU 20,7 VSU 20,7 VSU by 3 Utali g vs Utali f p.m. at p.m. a	U 7,8° BY 252 i6, BY 252 i 2 nd-' <b>h S</b> ata Logar a 5-1 thanf c g g g r g g r g g nont d jan es Half: ' thatf. {	(14 . Soci . 2nd . 2nd 	. Fasis one ti HO2:1 8, BY <b>IC</b> • 1 1 1 1 1 0 0 3 1 54 8, 466 50.09	ied-6 18. ( <sup>1</sup> by 1 <sup>1</sup> by 1 <sup>2</sup> by 1 <sup>3</sup> cp <sup>1</sup> c <sup>2</sup> c <sup>3</sup> cp <sup>2</sup> c <sup>3</sup> cp <sup>2</sup> c <sup>3</sup> cp <sup>6</sup> c <sup>6</sup> c <sup>7</sup> c <sup>6</sup> c <sup>6</sup> c <sup>7</sup> c <sup>6</sup> c <sup>7</sup>	times 18 2n 18 2n 18 2n 18 2n 1 6 0 0 0 0 0 0 0 0 0 0 0 0 0	t Leaa d-O2: mith \$ ft 1 1 2 0 6 0 0 0 0 0 0 0 0 0 0 0 0 0 0 0 0 0	d ch 18. # 5pec fta 212160500000 17 f: 8-8 f: 9-1	ang f trur rel of 1 0 2 0 0 0 0 0 0 0 0 0 0 0 0 0	ed-4 n) de 7 4 0 1 5 0 2 1 0 4 25 80.8% '5.0%	ds tot 8503702101004132 6	pf 0 4 4 2 1 4 0 2 0 1 2 21 Gan Gan	4 11 8 8 19 0 5 2 0 0 0 4 61 8 61 10:3( 10:3( 10:3) 10:3( 10:3) 10:3( 10:3( 10:3) 10:3())))))))))))))))))))))))))))))))))))	1 0 2 0 0 0 0 0 0 0 0 0 0 0 0 0 0 0 0 0		0 0 0 0 0 0 0 0 0 0 0 0 0 0 0 0 0 0 0	1 1 1 0 0 0 0 0 0 0 0 0 0 0 0 0 0 0 0 0	i A N
Poin 2nd Benu Larg Brig 12-C VIST ## 24 54 04 23 200 01 12 13 15 34 TOT, 3-Pt F Th HON	chance pr chance pr FG-WSU 2; FG-WSU 2;	intra-WSI 20,7 VSU 20,7 VSU 20,7 VSU by 3 Utali g vs Utali f p.m. at p.m. a	U 7,8° BY 252 i6, BY 252 i 2 nd-' <b>h S</b> ata Logar a 5-1 thanf c g g g r g g r g g nont d jan es Half: ' thatf. {	(14 . Soci . 2nd . 2nd 	. Fasis one ti HO2:1 8, BY <b>IC</b> • 1 1 1 1 1 0 0 3 1 54 8, 466 50.09	ied-6 18. ( <sup>1</sup> by 1 <sup>1</sup> by 1 <sup>1</sup> by 1 <sup>2</sup> by 1 <sup>3</sup> by 1 <sup>3</sup> by 1 <sup>4</sup>	times 18 2n 18 2n 18 2n 18 2n 1 6 0 0 0 0 0 0 0 0 0 0 0 0 0	t Leaa d-O2: mith \$ ft 1 1 2 0 6 0 0 0 0 0 0 0 0 0 0 0 0 0 0 0 0 0	d ch 18. # 5pec fta 212160500000 17 f: 8-8 f: 9-1	ang f trur rel of 1 0 2 0 0 0 0 0 0 0 0 0 0 0 0 0	ed-4 n) de 7 4 0 1 5 0 2 1 0 4 25 80.8% '5.0%	ds tot 8503702101004132 6	pf 0 4 4 2 1 4 0 2 0 1 2 21 Gan Gan	4 11 8 8 19 0 5 2 0 0 0 4 61 8 61 10:3( 10:3( 10:3) 10:3( 10:3) 10:3( 10:3( 10:3) 10:3())))))))))))))))))))))))))))))))))))	1 0 2 0 0 0 0 0 0 0 0 0 0 0 0 0 0 0 0 0		0 0 0 0 0 0 0 0 0 0 0 0 0 0 0 0 0 0 0	1 1 1 0 0 0 0 0 0 0 0 0 0 0 0 0 0 0 0 0	i A N
Poin 2nd Benu Last Larg Brig 12-C VIST ##4 54 02 20 01 12 3 4 54 02 01 12 3 4 54 02 01 12 3 5 5 7 5 7 7 7 7 7 7 7 7 7 7 7 7 7 7 7	chance pr seat lead-W (O VS) seat lead-W (O VS) sea	intre-WSI 20,02 2nd-01:5: VSU 20,02 2nd-01:5: VSU 20 20,02 USU 20,02 USU 20,02 I Cougars I Cougars	U 7,85 BY 22 66, BY 1 Statut Logar a 5-1 thanf c g g g r g mont l jan es Half: { thaff f f c c g g g g y thaff thaff g g g g thaff thaff thaff thaff g g g g thaff	(14.3) (14.	. Fasis one tile2:1 H02:1 H02:1 8, BY fga fga 5 1 1 1 1 7 15 1 1 1 0 0 3 3 1 5 4 6 5 0 0 3 1 5 4 8 466 5 0 0 3 1 5 4 10 1 1 3 5 1 0 1 1 1 3 5 1 0 1 1 1 3 5 1 0 1 1 1 1 3 5 1 0 1 1 1 1 1 1 1 1 1 1 1 1 1 1 1 1 1	ied-6.1 18.1 <b>– 6</b> 3-p 1020300000 6 4% 3-p 10203 00000 6 4% 3-p 10200 00000 6 4% 3-p	times 18 2n 18 2n 18 2n 18 2n 1 6 0 0 0 0 0 0 0 0 0 0 0 0 0	t Leaa d-02: nith \$ ft 1 1 2 0 6 0 3 0 0 0 0 1 1 3 d Hala d Hala d Hala d Hala d Hala d Hala d Hala d Hala d 1 2 0 0 0 0 0 0 0 0 0 0 0 0 0 0 0 0 0 0 0	d ch $\#$ $3pec$ ft 2 1 2 1 6 0 5 0 0 0 0 1 7 ft 2 3 4 1 3 0 0 0 0 1 7 ft 1 2 3 4 1 3 0 0 0 0 1 7 ft 1 4 1 5 1 4 3 0 0 0 0 0 0 0 0 0 0 0 0 0 0 0 0 0 0	ang 6 trur rel of 1 1 0 2 2 0 0 0 0 0 1 7 26 3 1 2 7 rel of 1 1 0 2 2 0 0 0 0 0 1 7 26 3 1 2 7 rel of 1 1 0 0 0 0 0 0 0 0 0 0 0 0 0 0 0 0 0 0 0	ed-4 n) 7 4 0 1 5 0 2 1 0 2 1 0 2 1 0 0 4 2 5 0 2 5.0 5 0 2 1 0 0 4 2 5 0 2 1 0 0 4 2 5 0 2 1 0 0 4 2 5 0 2 1 0 0 4 2 5 0 2 1 0 0 4 0 0 1 0 0 0 0 1 0 0 0 0 0 0 0 0 0 0 0 0	ds to a 503702101004132 6 ds to 291530310	pf 0442114020012 21 Gam Gam Gam	4 11 8 8 19 0 5 2 0 0 0 4 61 8 61 10:3( 10:3( 10:3) 10:3( 10:3) 10:3( 10:3( 10:3) 10:3())))))))))))))))))))))))))))))))))))	1 0 0 0 0 0 0 0 0 0 0 0 0 0	100131300000 9 666 tt113200101	0 1 0 0 0 0 0 0 0 0 0 0 0 0 0	1 1 1 1 0 0 0 0 0 0 0 0 0 0 0 0 0	
Point 2nd Benu Last Brigl 1 2-0 VIST ## 24 23 20 01 01 20 12 13 34 TOT 3-Pth HON ## 24 23 22 24 22 24 22 24	chance pr chance pr FG-WSU 2; FG-WSU 2;	inte-WSI 20,0 2nd-01:5 VSU 20,0 VSU 20,	U 7,87 BY 25 BY 25 BY 25 BY 25 S a Statut Logar g g g r g g r g mont l apan es Half: 5 Half: 5 Half: 5 f f f f g g g g g g g g g	(14) $(14)$	. Fasis one tide 102:1 8, BY 19 6 7 15 1 1 1 0 0 3 5 4 6 5 9 10 1 3 5 1 5 9 10 3 5 9 10 1 3 5 9 10 1 3 5 9 10 1 3 5 9 10 1 3 5 9 10 1 3 5 9 10 1 3 5 9 10 1 1 1 3 5 9 10 1 1 1 3 5 9 10 1 1 1 3 5 9 10 1 1 1 1 3 5 9 10 1 1 1 1 3 5 9 10 1 1 1 1 1 1 1 1 1 1 1 1 1 1 1 1 1	ied-6. 18. 7 by 1 lee G 3-p 1 0 2 0 3 0 0 0 0 0 0 0 0 0 0 0 0 0 0 0 0	times 18 2n 18 2n 18 2n 18 2n 18 2n 16 0 0 0 0 0 18 2n 16 0 0 0 0 0 18 2n 16 0 0 0 0 0 18 2n 16 2n 16 0 0 0 0 0 0 0 18 2n 16 2n 16 2n 16 2n 16 2n 16 2n 16 2n 16 0 16 0 18 2n 16 0 16 0 18 2n 16 0 18 2n 18 2n 16 0 18 2n 18 2n	t Leaa d+02: nith \$ ft 1 2 0 6 0 3 0 0 0 0 0 0 0 0 0 0 0 0 0 0 0 0	d ch $\#$ $pec$ ft 2 1 2 1 6 0 5 0 0 0 0 0 1 7 ft 2 3 4 1 3 0 0 0 3 ft 1 4 5 ft 1 3 0 0 0 3	<b>6</b> <b>6</b> <b>6</b> <b>6</b> <b>6</b> <b>6</b> <b>6</b> <b>6</b> <b>6</b> <b>7</b> <b>7</b> <b>7</b> <b>7</b> <b>1</b> <b>1</b> <b>1</b> <b>1</b> <b>1</b> <b>1</b> <b>1</b> <b>1</b> <b>1</b> <b>1</b>	ed-4 n) 7 4 0 1 5 0 2 1 0 1 0 2 1 0 1 0 0 4 2 5 30.5% 2 5.0%	ds to 8 5 0 3 7 0 2 1 0 1 0 0 4 1 3 6 6 ds to 2 9 1 5 3 0 3 1 0 4	pf 0 4 4 2 1 1 4 0 2 0 0 1 2 2 1 Gam Gam Gam Gam	4 11 8 8 9 0 5 2 0 0 0 4 6 1 8 9 0 5 2 0 0 0 4 6 1 8 9 0 5 2 0 0 0 4 6 1 8 9 9 0 5 2 0 0 0 4 6 1 8 9 9 0 5 2 0 0 0 4 6 1 8 9 9 0 5 2 0 0 0 0	1 0 0 2 0 0 3 0 0 0 1 8 9 3 5 a 5 1 0 4 4 0 0 0 1	1001313000000 9 6666 t01132001010	0 1 0 0 0 0 0 0 0 0 0 0 0 0 0	1 1 1 1 0 0 0 0 0 0 0 0 0 0 0 0 0	: 4N
Point Benn Last Brigl VIST ## 24 23 200 01 010 12 33 TOTA 54 25 44 13 22 24	chance pr seat lead-W // U vs. r:GV/SU // U vs. 2003 7:00 TORS: BYL Player TAVERNA; 2003 7:00 TORS: BYL Player TAVERNA; 2003 7:00 TORS: BYL Player MCRGAN MILES; C: MCRGAN MILES; C: MCRGAN MCRGAN MILES; C: MCRGAN	inte-WSI 20,0 2nd-01.5 VSU 20,0 VSU 20,0 VSU 20,0 Training the second second prime second second second second prime second second second second prime second second second second prime second second second second second second prime second second second second second second prime second second second second second second second prime second second second second second second second prime second second second second second second second second prime second second second second second second second second prime second second prime second second second second second second second second second prime second sec	U 7.87 BY 25 BY 25	(14, Soc 22, 22, 20, 1, 1, 1, 1, 1, 1, 1, 1, 1, 1, 1, 1, 1,	. Fasis one tile HO2:1 8, BY 10: 1 1 9 6 7 15 1 1 1 1 0 0 3 3 5 4 6 8, BY 1 9 6 7 15 1 1 1 0 0 3 3 5 4 6 8, 500 9 10 1 3 5 9 10 1 3 5 9 10 2 5 9 10 1 3 5 9 10 1 3 5 9 10 1 3 5 9 10 1 3 5 9 10 1 3 5 9 10 1 3 5 9 10 10 5 9 10 10 1 5 9 10 10 10 10 10 10 10 10 10 10 10 10 10	ied-6 IB. 1 - Control (19) - Control (19)	times 18 2n 18 2n 18 2n 18 2n 16 0 0 0 0 0 0 0 0 0 0 0 0 0	Leaa d-O2: nith \$ ft 1 1 2 0 6 0 3 0 0 0 0 1 13 d Hal d Hal d Hal d Hal d Hal d Hal d Hal d Hal d 1 2 0 0 0 0 0 0 1 3 d 0 2 :	d ch $(18. \#)$ Grave $f_{12} = 1216050000000000000000000000000000000000$	6 x x x x x x x x x x x x x x x x x x x	ed-4 n) bounde 7 4 0 1 5 0 2 1 0 1 0 1 0 2 1 0 0 1 0 1 0 0 1 0 0 1 0 0 1 0 0 1 0 0 1 0 0 0 1 0 0 0 0 0 0 0 0 0 0 0 0 0	ds to 8 5 0 3 7 0 2 1 0 1 0 0 4 1 3 6 6 ds to 2 9 1 5 3 0 3 1 0 4 3 7	pf0442114020012 21 Gam Gam Gam Gam	4 11 8 8 9 0 5 2 0 0 0 4 6 1 8 3 3 1 2 0 0 0 4 6 1 8 8 9 0 5 2 0 0 0 4 6 1 8 8 9 0 5 2 0 0 0 4 6 1 8 8 9 0 5 2 0 0 0 5 2 0 0 0 4 6 1 9 0 5 2 0 0 0 5 2 0 0 0 4 6 1 9 0 5 2 0 0 0 0	1 1 0 0 2 0 0 0 0 1 8 33359 a 5 1 0 4 4 0 0 0 1 15	1001313000000 9 6666 t01132001010 9	0 1 0 0 0 0 0 0 0 0 0 0 0 0 0	1 1 1 1 1 0 0 0 0 0 0 0 0 0 0 0 0 0	
Poind Benetication Control Con	chance pr gest leady hopints- Y: FG-WG1 yest ham Youny 2009 7:03 TOPS: BYL Player TAVERIA 2009 7:03 TOPS: BYL Player TAVERIA 2009 7:03 TOPS: BYL Player Player AUES, C ENERY, J AUES, C ENERY, C ENERY, J AUES, C AUES, C AUE	intre-WSI 20, VSU 2	U 7.8" BY 25 i6, BY Statute Logar s 5-1 thanf g g r g r g r g r g r g r g g r g g r g g r g g r g g r g g r g g r g g r g g r g g r g g r g g r g g r f c hant that f that that	114 114 115 115 115 115 100 115 100 115 100 115 100 115 100 115 100 115 100 100	Factor $(1, 2, 3)$ and $(2, 3)$	ied-6 IB. 1 — lee G 3 fg 1 0 2 0 3 0 0 0 0 0 0 0 0 1 1 0 2 0 3 0 0 0 0 0 0 0 0 0 0 0 0 0 0 0 0	times 2n t fga t fga 5 0 6 1 6 0 0 0 0 0 0 18 2n 2	Leaa d-O2: mith 9 ft 1 1 2 0 6 0 0 0 0 0 0 0 1 3 0 0 0 0 0 1 3 1 Halt 1 2 3 4 1 1 2 3 4 1 1 2 0 0 0 0 0 0 1 3 1 1 2 1 1 2 0 6 0 3 0 0 0 0 1 1 1 2 0 6 0 1 1 1 2 0 0 0 0 0 0 0 0 0 0 0 0 0 0 0	d ch 18. ## 5000 000 000 17 55 12 12 16 0 5 0 0 0 0 0 0 17 55 12 3 4 13 0 0 0 0 3 28 15 13 0 0 0 0 3 28 15 15 15 15 15 15 15 15 15 15 15 15 15	6 C C C C C C C C C C C C C C C C C C C	ed-4 n) bounde 7 4 0 1 5 0 2 1 0 1 0 1 0 2 1 0 0 1 0 1 0 0 1 0 0 1 0 0 1 0 0 1 0 0 1 0 0 0 1 0 0 0 0 0 0 0 0 0 0 0 0 0	ds to 8 5 0 3 7 0 2 1 0 1 0 0 4 1 3 6 6 ds to 2 9 1 5 3 0 3 1 0 4 3 7	pf0442114020012 21 Gam Gam Gam Gam	4 11 8 8 9 0 5 2 0 0 0 4 6 1 8 3 3 1 2 0 0 0 4 6 1 8 8 9 0 5 2 0 0 0 4 6 1 8 8 9 0 5 2 0 0 0 4 6 1 8 8 9 0 5 2 0 0 0 5 2 0 0 0 4 6 1 9 0 5 2 0 0 0 5 2 0 0 0 4 6 1 9 0 5 2 0 0 0 0	1 1 0 0 2 0 0 0 0 1 8 33359 a 5 1 0 4 4 0 0 0 1 15	1001313000000 9 6666 t01132001010 9	0 1 0 0 0 0 0 0 0 0 0 0 0 0 0	1 1 1 1 1 0 0 0 0 0 0 0 0 0 0 0 0 0	
Poind Beneration 2010 12 12 12 12 12 12 12 12 12 12 12 12 12	chance pr kest lead who points- kest lead who points- kest lead who points- lead the points- lead the points and the points- lead the points- tead the points- lead the points- lead the points- lead the points- lead the points- lead the points- tead the points- lead the points- lead the points- tead the points- lead the points-	intre-WSI 20, 2rd-011;5 VSU 20, VSU	U 7.8" U 7.8" BY 252 BY 252	114.5cm 155 152 152 155 100 002 213 200 223 232 155 103 002 223 235 155 103 002 223 235 155 103 002 223 235 105 105 105 105 105 105 105 10	.Fasting one time to the second secon	ied-6.6 18. (1 by 1 <b>G</b> 10. (2 by 1 <b>G</b> ) 10. (2 b	times 2n 18 2n t fga 5 0 6 1 6 0 0 0 0 0 0 0 0 0 0 0 0 0 0 0 0	the lease         the lease	d ch 18. ## 5000 000 000 17 55 12 12 16 0 5 0 0 0 0 0 0 17 55 12 3 4 13 0 0 0 0 3 28 15 13 0 0 0 0 3 28 15 15 15 15 15 15 15 15 15 15 15 15 15	6 C C C C C C C C C C C C C C C C C C C	ed-4 n) bounde 7 4 0 1 5 0 2 1 0 1 0 1 0 2 1 0 0 1 0 1 0 0 1 0 0 1 0 0 1 0 0 1 0 0 1 0 0 0 1 0 0 0 0 0 0 0 0 0 0 0 0 0	ds to 8 5 0 3 7 0 2 1 0 1 0 0 4 1 3 6 6 ds to 2 9 1 5 3 0 3 1 0 4 3 7	pf0442114020012 21 Gam Gam Gam Gam	4 11 8 8 9 0 5 2 0 0 0 4 6 1 8 3 3 1 2 0 0 0 4 6 1 8 8 9 0 5 2 0 0 0 4 6 1 8 8 9 0 5 2 0 0 0 4 6 1 8 8 9 0 5 2 0 0 0 5 2 0 0 0 4 6 1 9 0 5 2 0 0 0 5 2 0 0 0 4 6 1 9 0 5 2 0 0 0 0	1 1 0 0 2 0 0 0 0 1 8 33359 a 5 1 0 4 4 0 0 0 1 15	1001313000000 9 6666 t01132001010 9	0 1 0 0 0 0 0 0 0 0 0 0 0 0 0	1 1 1 1 1 0 0 0 0 0 0 0 0 0 0 0 0 0	
Paind Beneration 2015 12 12 12 12 12 12 12 12 12 12 12 12 12	chance pr the points- ter GUNG1 jesat lead-W <b>KU VSS</b> hem Youn 22:09 7.01 tTORS: BYLU Player TAVERNA DAVERS, BYLU Player TAVERNA NUES, CT ENERY, J AUES, CT ENERY, J AUES, CT ENERY, J AUES, CT ENERY, J AUES, CT ENERY, J AUES, CT AUES,	intre-WSI 20, VSU 2	U 7.8" BY 252 BY	(14.8a) (14.8a) (14.8a) (15.8a) (15.8a) (15.8a) (15.8a) (15.8a) (15.8a) (15.8a) (15.8a) (15.8a) (15.8a) (15.8a) (15.8a) (15.8a) (16.8a	F. Fast Same Section 2015 F. Fast Section 2015 F. F	ied-6.6 IB. ( <sup>1</sup> by 1 <b>— — — — —</b> <b>— — — — —</b> <b>— — — — —</b> <b>— — — — —</b> <b>— — — — — — —</b> <b>— — — — — — — — — —</b>	times 2n to 2 2 2 2 2 2 2 2 2 2 2 2 2 2 2 2 2 2 2	the lease of the leas	d ch 18. ## 5000 000 000 17 55 12 12 16 0 5 0 0 0 0 0 0 17 55 12 3 4 13 0 0 0 0 3 28 15 13 0 0 0 0 3 28 15 15 15 15 15 15 15 15 15 15 15 15 15	6 C C C C C C C C C C C C C C C C C C C	ed-4 n) bounde 7 4 0 1 5 0 2 1 0 1 0 1 0 1 0 2 1 0 0 1 0 0 1 0 0 1 0 0 1 0 0 1 0 0 1 0 0 1 0 0 0 0 0 0 0 0 0 0 0 0 0	ds to 8 5 0 3 7 0 2 1 0 1 0 0 4 1 3 6 6 ds to 2 9 1 5 3 0 3 1 0 4 3 7	pf0442114020012 21 Gam Gam Gam Gam	4 11 8 8 9 0 5 2 0 0 0 4 6 1 8 3 3 1 2 0 0 0 4 6 1 8 8 9 0 5 2 0 0 0 4 6 1 8 8 9 0 5 2 0 0 0 4 6 1 8 8 9 0 5 2 0 0 0 5 2 0 0 0 4 6 1 9 0 5 2 0 0 0 5 2 0 0 0 4 6 1 9 0 5 2 0 0 0 0	1 1 0 0 2 0 0 0 0 1 8 33359 a 5 1 0 4 4 0 0 0 1 15	1001313000000 9 6666 t01132001010 9	0 1 0 0 0 0 0 0 0 0 0 0 0 0 0	1 1 1 1 1 0 0 0 0 0 0 0 0 0 0 0 0 0	AN
Paind Benetatar B Brig 12 USII ## 4 54 04 23 22 00 01 02 01 12 13 13 24 15 14 15 15 15 15 15 15 15 15 15 15 15 15 15	chance program of points- regent leady of points- regent leady of the points- hard of points- hard of the points- tores BYL Player TAVERIAN 2009 7-03 TOPS: BYL Player TAVERIAN 2009 7-03 TOPS: BYL Player TAVERIAN 2009 7-03 TOPS: BYL Player NILES, C ENERY, J AUGUST, S AUGUST, S	vinte-WSU 20,0 2rd-011-5 VSU 20,0 VSU 2	U 7.8" BY 252 BY	114.80a 14.80a 15.10 11.00002 11.00002 11.00002 11.00002 11.00002 11.00002 11.00002 11.00002 11.00002 11.00002 11.00002 11.000000 11.000000 11.000000 11.000000 11.0000000 11.00000 11.000000 11.000000 11.000000 11.000000 11.000000 11.000000 11.000000 11.000000 11.000000 11.0000000 11.00000000 11.0000000000	Fasta Sector 2015 Fasta Sector	ed 6 6 8 9 1 9 1 9 9 1 9 9 9 9 9 9 9 9 9 9 9 9	times 2n t fga 5 t fga 5 0 0 0 0 0 0 0 0 0 0 0 0 0	h         Lis         Lea           d         d         D         D           ft         1         1         D         D           ft         1         1         D         D         D           3         0         D </td <td>d ch 18. ## Spec fta 2 1 2 1 6 0 5 0 0 0 0 0 17 6:414 ft 1:4 13 3 0 0 0 0 3 28 ft 0:3 ft 1:3 ft 1:5 ft 1:6 e. SeBY</td> <td>G      G</td> <td>n) bound def 7 7 4 0 1 5 5 0 0 4 25 5 5 0 0 4 2 1 0 1 0 2 2 1 0 1 0 2 2 1 0 1 0 2 2 1 0 1 0 2 2 1 0 1 0 2 2 1 0 1 0 2 2 1 0 1 0 2 2 5 5 5 0 0 2 2 1 0 1 0 2 2 5 5 5 5 5 5 5 5 5 5 5 5 5 5 5 5 5</td> <td>ds tot b 8503702101004132 6 6 ds tot 291005303104 375303104437</td> <td>pf0442114020012 21 Gam Gam Gam Gam</td> <td>4 11 8 8 9 0 5 2 0 0 0 4 6 1 8 3 3 1 2 0 0 0 4 6 1 8 8 9 0 5 2 0 0 0 4 6 1 8 8 9 0 5 2 0 0 0 4 6 1 8 8 9 0 5 2 0 0 0 5 2 0 0 0 4 6 1 9 0 5 2 0 0 0 5 2 0 0 0 4 6 1 9 0 5 2 0 0 0 0</td> <td>1 1 0 0 2 0 0 0 0 1 8 33359 a 5 1 0 4 4 0 0 0 1 15</td> <td>1001313000000 9 6666 t01132001010 9</td> <td>0 1 0 0 0 0 0 0 0 0 0 0 0 0 0</td> <td>1 1 1 1 1 0 0 0 0 0 0 0 0 0 0 0 0 0</td> <td>2 A N</td>	d ch 18. ## Spec fta 2 1 2 1 6 0 5 0 0 0 0 0 17 6:414 ft 1:4 13 3 0 0 0 0 3 28 ft 0:3 ft 1:3 ft 1:5 ft 1:6 e. SeBY	G      G	n) bound def 7 7 4 0 1 5 5 0 0 4 25 5 5 0 0 4 2 1 0 1 0 2 2 1 0 1 0 2 2 1 0 1 0 2 2 1 0 1 0 2 2 1 0 1 0 2 2 1 0 1 0 2 2 1 0 1 0 2 2 5 5 5 0 0 2 2 1 0 1 0 2 2 5 5 5 5 5 5 5 5 5 5 5 5 5 5 5 5 5	ds tot b 8503702101004132 6 6 ds tot 291005303104 375303104437	pf0442114020012 21 Gam Gam Gam Gam	4 11 8 8 9 0 5 2 0 0 0 4 6 1 8 3 3 1 2 0 0 0 4 6 1 8 8 9 0 5 2 0 0 0 4 6 1 8 8 9 0 5 2 0 0 0 4 6 1 8 8 9 0 5 2 0 0 0 5 2 0 0 0 4 6 1 9 0 5 2 0 0 0 5 2 0 0 0 4 6 1 9 0 5 2 0 0 0 0	1 1 0 0 2 0 0 0 0 1 8 33359 a 5 1 0 4 4 0 0 0 1 15	1001313000000 9 6666 t01132001010 9	0 1 0 0 0 0 0 0 0 0 0 0 0 0 0	1 1 1 1 1 0 0 0 0 0 0 0 0 0 0 0 0 0	2 A N

**3-Consecutive MWC Regular Season Titles — 2007, 2008 and 2009** 

#### BYU vs. San Francisco – Game #7 12/05/09 4:05 pm at Energy Solutions Arena, Salt Lake City VISITORS: San Francisco 2-6 de tot pf 3 8 1 4 4 3 4 7 2 ## Player 22 BLACKWELL, Perris f fg fga fg fga ft 3 11 0 0 2 fta 8 of 5 tp 8 a 1 to blk s min 2 0 0 29 6 2 10 0 0 3 4 6 1 2 0 10 1 2 2 2 2 0 0 0 32 12 CALOIARO, Angelo BRUHA, Tomas 2 4 1 4 2 0 3 0 0 3 0 1 f c 0 0 2 2 0 3 2 1 3 2 2 2 1 2 1 25 18 VAI IGHN, Kwame 0 01 13 05 <u>4</u> 8 0 2 21 2 1 1 0 1 0 30 19 20 GREEN R shad 02 0 0 ź ň WILLIAMS Michael 11 21 31 VILLIAMIS, Michael 1 4 0 BRYANT, Dontae 0 3 0 DIARRA, Moustapha 5 7 0 STOJILJKOVIC, Nikola 0 3 0 0 0 0 0 1 1 2 2 2 0 0 0 0 0 1 0 2 3 4 1 5 6 3 13 0 0 0 0 0 0 0 0 0 1 1 2 24 23 12 3 5 1 0 0 0 2 0 0 0 2 TFAM 16 46 2 11 9 19 10 21 31 16 43 9 19 0 4 200 TOTAL FG% 1st Half: 10-23 43.5% 2nd Half: 6-23 26.1% Game: 34.8% DEADBALL 3-Pt. FG% 1st Half: 2-5 40.0% 2nd Half: 0-6 0.0% Game: 18.2% F Throw % 1st Half: 2-5 40.0% 2nd Half: 7-14 50.0% Game: 47.4% REBOUNDS 6 HOME TEAM: BYU COUGARS 6-1 3-pt tot-fg rebounds tototy 3-pt resounds fig figs fig figs fig figs fig figs fig figs figs fig figs fig figs Player HARTSOCK, Noah f ## 34 HARTSOCK, N 54 MILES, Chris 04 EMERY, Jackson 23 32 00 DAVIES. Brandon 01 12 5 3 02 24 25 25 49 7 17 12 12 3 24 27 19 69 15 14 4 10 200 Totals... TOTAL FG% 1st Half: 14:26 53.8% 2nd Half: 11:23 47.8% Game: 51.0% DEADBALL 3Pc F6% 1st Half: 41 136.4% 2nd Half: 36 50.0% Game: 41.2% REBOUNDS FThrow % 1st Half: 33 100% 2nd Half: 99 100% Game: 100% 0 REBOUNDS 0 Officials: Bob Staffen, Mike Reed, Bill Kennedy Technical fouls: San Francisco-None. BYU COUGARS-None. Attendance: 10106 1st 2nd Total 24 19 43 35 34 69 Score by Periods BYU COUGARS Tavernari (#24) sets BYU record for most 3-pointers in career (214). Points in the paint-USF 22.BY 33. Points off turnovers-USF 7.BY 20. Points in the paint-to-22.bf 33. Points of turnovers-Us7 (2). 2nd chance points-USF 55(F) 9. Task threak pointsUSF 2(F) 2(1). Bench points-USF 15(F) 23. Score tied-1 time. Lead changed-2 times. Last FGUSF 2ndOD(07, BY 2ndO2/25. Largest lead-USF by 1 1st-17:04, BY by 32 2nd-02/25. BYU vs. Arizona State – Game #8 12/08/09 8:02 pm at Marriott Center, Provo, Utah VISITORS: Arizona State 6-3 blk 1 0 1 ## Player 30 Kuksiks, Rihards tра 131 to 5 0 3 0 s min O 29 02 Boateng, Eric 03 Abbott, Ty 1 0 1 0 24 26 33 36 McMillan, Jamelle 10 Glasser, Derek Thompson, Brandon 11 1 1 2 0 0 0 0 0 3 2 2 2 7 1 2 0 2 2 2 2 1 2 0 0 0 3 1 1 2 0 8 0 0 0 1 4 1 2 0 4 0 0 0 4 1 1 1 0 0 2 0 0 8 22 Rudd, Victor 24 Lockett, Trent 32 Rohde, Taylor 40 Walker, Demetrius <u>4</u>n 44 Shipp, Jerren TFAM 21 47 8 20 18 23 2 25 27 19 68 10 12 3 2 200 TOTAL FG% 1st. Half: 8:20 40.0% 2nd. Half: 13:27 48.1% Game: 44.7% 3-Pt: FG% 1st. Half: 0:5 0.0% 2nd. Half: 8:15 53.3% Game: 40.0% F Throw % 1st. Half: 7:8 87.5% 2nd. Half: 11:15 73.3% Game: 78.3% ΠΕΔΠΒΔΙΙ REBOUNDS 3 HOME TEAM: BYU COUGARS 7-1 Hume: Leaver. Bru UDUL0445 /-1 Chdfg 3pt rebounds ## Player fg. fg. fg. fg. ff. fa. of de tot. pf 4H ARTSOCK, No.et 6 0 0 1 1 4 54 HARTSOCK, No.et 6 0 0 1 1 3 4 54 HARTSOCK, No.et 6 0 0 1 1 3 4 54 MILES, Chris c 2 0 0 2 3 1 2 4 32 HAWS, Typer 0 10 1 6 6 5 6 11 1 2 4 32 HAWS, Typer 0 1 1 0 0 1 2 2 2 1 1 2 4 4 1 tp a 13 D 6 D 17 2 to O 1 s 1 1 0 0 25 12 6 0 17 2 17 3 10 6 0 26 0 0 1 37 0 0 38 0 0 0 0 0 0 00 DAVIES, Brandon 01 ABOUO, Charles 1 1 0 0 1 17 10 ABOLIO, Charles 2 2 MORGAN, J.R., Lamont 0 0 LOYD, J.R., Michael 1 3 TAVERNARI, Jonathan 2 8 02 10 0 1 1 4 1 25 24 TFAM 25 57 8 23 23 25 9 26 35 18 81 19 6 1 6 200 TOTAL F6% 1st.Half: 13:30 43.3% 2nd.Half: 12:27 44.4% Game: 43.9% 3-Pt: F6% 1st.Half: 5:11 45.5% 2nd.Half: 3:12 25.0% Game: 34.8% F Throw % 1st.Half: 5:98.9% 2nd.Half: 15:16 93.8% Game: 92.0% ΠΕΔΠΒΔΙΙ REBOUNDS 0 Difficiels: David Hall, Scott Thornley, Randal McCall Technical fouls: Arizona State-None. BYU COUGARS-None. Attendance: 11587 1st 2nd Tota 23 45 68 39 42 81 Score by Periods Total Arizona State BYU COUGARS Points in the paint-ASU 26,BY 24. Points off turnovers-ASU 4,BY 8.

õ

2nd chance points-ASU 2.BY 16. Fast break points-ASU 8.BY 6. Bench points-ASU 19.BY 18. Score tied-4 times. Lead changed-1 time. Last FG-ASU 2nd-01:07, BY 2nd-02:39. Largest lead-ASU by 3 1st-16:19, BY by 20 2nd-16:55...

BYU vs. Fresno State – Game #9 12/12/09 7 pm at Save Mart Ce VISITORS: BYU 8-1 de tot pf 10 11 2 fg fga fg fga 4 5 0 0 ft 1 fta 3 of 1 tp 9 to blk s 0 1 0 a O 34 HARTSOCK, Noah f 0 2 1 8 7 11 54 MILES, Chris 04 EMERY, Jackson 0 0 2 c g 0 5 5 8 0 0 2 0 4 1 3 0 1 2 1 5 0 3 1 8 0 4 3 2 22323 0 4 17 24 1 3 0 1 0 3 7 0 2 0 0 1 23 HAWS, Tyler 32 FREDETTE, Jimm 00 DAVIES, Brandon ñ 020 11 3 16 4 0 0 1 0 2 1 4 0 0 0 11 2 FREDETTE Jimmer 8 0 5 4 DAVIES, Brandon ABDUO, Charles MORGAN, JR., Lamont LOYD, JR., Michael ANDERSON, James TAVERNARI, Jonathan TEAM Totals 1 4 0 0 0 0 0 0 0 0 0 0 2 3 0 2 0 0 0 0 1 4 3 0 3 4 0 10 0 021 01 02 10 15 45 0 0 1 2 0 4 1 1 3 2 0 1 1 3 0 3 27 60 10 27 8 14 10 25 35 20 72 17 18 4 10 Totals.... 
 TDTAL F0%
 1st. Half: 14:32 43.8%
 2nd. Half: 13:28 46.4%
 Game: 45.0%

 3Pb: F0%
 1st. Half: 61:5 40.0%
 2nd. Half: 4:12 33.3%
 Game: 37.0%

 F Throw %
 1st. Half: 1:1 100%
 2nd. Half: 7:13 53.8%
 Game: 57.1%
 ΠΕΔΠ REBO 3 HOME TEAM: Fresno State 4-5 ## Player ## Player 24 George, Paul 30 Seay, Sylvester 22 Smith, Greg 12 Shepp, Steven 32 Sperling, Brandon 01 Ladd, Mike 03 Kelly, Taylor 11 Brown, Jerry 42 Webster, Brandon TEAM Team f f 24 56 4 15 15 20 9 25 34 15 67 15 21 2 14 Totals.... 
 TOTAL FG%
 1st Half:
 10:26
 38.5%
 2nd Half:
 14:30
 46.7%
 Game:
 42.9%

 3Pt:
 FG%
 1st:
 Half:
 17
 14.3%
 2nd Half:
 33.5%
 Game:
 26.7%

 F Throw %
 1st:
 Half:
 8:12
 66.7%
 2nd Half:
 7.8
 Game:
 75.0%
 Officials: Larry Spaulding, Bobby McRoy, Jimmy Casas Technical fouls: BYU-None. Fresno State-None. Attendance: 4144 1st 2nd Total 35 37 72 29 38 67 Score by Periods BYU Fresno State Points in the paint-BY 22.FS 38. Points off turnovers-BY 22.FS 22. 2nd chance points-BY 14,FS 9. Fast break points-BY 19,FS 6. Bench points-BY 18,FS 12. Score tied-2 times. Lead changed-6 times. Last FG-BY 2nd-01:29 FS 2nd-00:05 Largest lead-BY by 17 2nd-09:10, FS by 5 1st-10:20. BYU vs. Wagner – Game #10 12/17/09 7:05 pm at Marriatt Center, Provo, U VISITORS: Wagner 1-8, 0-2 NEC tot-fg 3-pt rebounds of de tot 2 1 3 0 2 2 3 4 7 0 1 1 0 2 2 0 0 0 0 3 3 0 3 3 3 2 5 9 0 0 ## Player OS CONSTANCE, Garrett f 13 ELWELL, Doug f 22 SPILLER, Clifton c 11 MARTIN, Chris g 24 CONRAD, Rvan g rrett f 0 2 fg fga rrett f 0 2 f 1 4 c 1 2 g 3 11 g 5 13 Danny 1 5 3 5 1 8 sh 1 6 2 Pava 2 4 fta 0 4 0 0 pf 2 0 to 0 1 fg 0 0 fga 1 3 0 4 8 3 2 0 ft 0 2 0 中 0 2 4 7 а О О DIK 0 1 0 7 L 14 2 5 2 24 CONRAD, Ryan (2 01 MUNDWEILER, Danny 03 MURRAY, Tyler 10 CZESKI, T.J. 25 THOMPSON, Josh 2 3 2 2 3 7 0 0 3 4 2 1 0 0 3 4 2 3 0 3 3 0 0 2 5 2 10 1 1 3 1 2 5 2 0 0 0 42 SCHROTENBOER, Ryan 2 4 0 0 0 2 0 2 55 OPIOK, Michael 4 10 0 0 0 3 3 6 TEAM 6 5 11 0 4 1 0 4 8 0 1 0 1 0 Totals 22 70 5 24 12 20 19 26 45 22 61 10 14 3 7 
 TOTAL FG%
 1st Half: 9:34 26.5%
 2nd Half: 13:36 36.1%
 Game: 31.4%

 3Pb: FG%
 1st Half: 2:15 13.3%
 2nd Half: 3:9 33.3%
 Game: 20.8%

 FThrow %
 1st Half: 3:4 75.0%
 2nd Half: 3:16 56.3%
 Game: 60.0%
 DEAD REBO HOME TEAM: BYU COUGARS 9-1. 0-0 MWC RS 9-1,0-01 totfg fg fga f 6 12 f 5 8 c 3 6 g 1 4 g 2 5 0 3 1 4 unt 1 4 0 1 3-pt fg fga 1 3 0 0 0 0 Player HAWS, Tyler HARTSOCK, Noah MILES, Chris fta 3 3 2 tp 16 12 6 to 1 0 0 ft 3 2 0 blk O 3 0 04 EMERY, Jackson 3 1 0 5 0 2 9 2 3 0 0 0 0 1 2 0 32 FREDETTE, Jimme 00 DAVIES, Brandon 01 ABOUO, Charles 02 MORGAN, J.R., Lar FREDETTE, Jimmer 6 0 0 2 0 1 1 0 2 0 MORGAN, JR., Lamont 2 5 
 Die Worksey, Smitheit
 1
 1
 1
 1
 2
 2
 2
 2
 2
 2
 2
 2
 1
 1
 0
 1
 0
 0
 0
 0
 0
 0
 0
 0
 0
 0
 0
 0
 0
 0
 0
 0
 0
 0
 0
 0
 0
 0
 0
 0
 0
 0
 0
 0
 0
 0
 0
 0
 0
 0
 0
 0
 0
 0
 0
 0
 0
 0
 0
 0
 0
 0
 0
 0
 0
 0
 0
 0
 0
 0
 0
 0
 0
 0
 0
 0
 0
 0
 0
 0
 0
 0
 0
 0
 0
 0
 0
 0
 0
 0
 0
 0
 0
 0
 0
 0
 0
 0
 0
 0
 0
 0
 0
 0
 0
 0 0 1 4 0 4 0 0 0 0 0 0 7 0 0 2 7 0 0 0 1 14 0 0 0 0 TFAM Totals 28 59 2 12 19 30 11 34 45 17 77 22 13 8 8 
 TOTAL FG%
 1st. Half:
 15-28
 23.6%
 2nd. Half:
 13.31
 41.9%
 Game:
 47.5%

 3-Pt:
 FG%
 1st. Half:
 24.33.3%
 2nd. Half:
 08.00.0%
 Game:
 16.7%

 F Throw %
 1st. Half:
 9:10.90.0%
 2nd. Half:
 10:20.50.0%
 Game:
 63.3%
 DEADE REBO Officials: Verne Harris, Mark Whitehead, Kelly Self Technical fouls: Wagner-None. BYU COUGARS-None Attendance: 8031 1st 2nd Tota 23 38 61 41 36 77 Score by Periods Total Wagner BYU COUGARS Points in the paint-WAGNER 28, BY 36. Points off turnovers-WAGNER 12, BY 11.

2nd chance points WAGNER 18,BY 12. Fast break points WAGNER 2,BY 12. Bench points WAGNER 34,BY 32. Score tied/0 times. Lead changed/0 times. Last FG-WAGNER 2nd-01:44, BY 2nd-00:19. Largest lead-WAGNER None, BY by 22 2nd-11:25.

# 2009-10 BYU Men's Basketball

	L		_		_					_			<b>,</b>		NU	<i>,</i> ,				
12,	<b>YU vs</b> ⁄19/09	7:05 pm	at M	arrio	ott C	Cente	er, F	<sup>o</sup> rovo,	<b>gt</b> Utał	<b>011</b>	-	Ga	hm	<b>ie</b> 7	<b>#1</b>	1				
## 01 10 32 42 14 15 23 24 45	DEMISS MOORE TEAM Totals	Slen 5, Jeffrey Alden LL, Mattl Mark I, Gary I, Laron RD, Kevir SIE, Abeb 5, Brando	new n e n	* * * *	tot:f fg 2 1 1 1 4 0 2 0 0 2 13	ig fga 7 6 3 6 11 0 6 5 0 4 4 8	34 fg 00000000000000000000000000000000000	it fga 3 1 0 1 1 0 1 0 0 7	0 0 0 0 0 0 1 7		of 0 1 0 2 0 0 1 0 0 2 6	3 1 2 1 0 0 1 3 11	tot 3 2 3 0 1 0 1 3 2 17		tp 5 8 2 2 8 0 4 0 0 5 34		4 1 1 3 1		0 2 3 0 0 0 0 0 0 5	
3-P	TAL FG% t. FG% hrow %	1st I	Half: 6 Half: 0 Half: 2	H3 0	). <b>O</b> %	i	- 1	2nd H 2nd H 2nd H	alf: 1	-42	5.0%	5	G	ame:	27.1 14.3 43.8	3%			ADE BOL	
## 54 23 32 00 01 12 13 15 45	MORGA LOYD, J MAGNL ZYLSTF ANDER	DCK, Noa Chris , Jacksor Tyler TE, Jimn Brando , Charles M, JR., L JSSON, L JSSON, L JSSON, Jar VARI, Jor	ah ner amon ael .ogan : nes	f g g t	tot:f fg 1 3 6 5 7 5 2 0 1 0 1 1 2 3 4	9 fga 3 7 6 14 5 3 0 3 1 5 5 3	34 fg0022101000001 7		0 1 2 5 2 4 1 0 0 0 0	fta 0 3 2 5 2 6 2 2 0 0 0 0 0 1 2 2	of 0 2 3 1 0 1 0 0 1 1 2 12	2 3 5 4 1 0 1 5 2 3 3 0 3 3 3	tot 2 3 7 7 2 0 2 1 5 2 4 4 1 5 45		tp 2 6 15 14 20 13 0 2 25 91 32 64.		1 1 1 2 2 0 0 2 2 0 1 1 0		s 2 3 2 0 0 0 0 0 0 0 0 0 0 0 0 0 0 0 0 0	
3-P	AL FG% t. FG% hrow %	1st I	Half: 2 Half: 5 Half: 6	i-8 6	2.5	%	-	2nd 2nd 2nd	Half:	2-4 !	50.0	%	(	Game	: 64. : 58. : 72.	3%			BOL	
Тес	cials: Ton hnical fou endance:	uls: Easte										ne.								
Eas	ire by Per tern Was J COUGA	shington		1st 14 55	2	2nd 20 36	To 34 91	ļ.												
2nc Ber Las Lar	nts in the d chance nch points t FG-EWL gest lead	points-E\ s-EWU 9 J 2nd-01 HEWU by S. NC	NU 0, BY 34 :42, E 2 1st	BY 1 4. Sc 3Y 2 519: 519:	19.   core nd-C :14,	Fast tied 01:2 BY 1	bre -1 t 4. by 5	ime. L ime. L i8 2n <b>INC</b>	ints-{ .ead d-04: <b>#1</b>	2WU chan 21. <b>21</b>	4,B'	ŕ 8.								
VIS ## 04 23 32 34 54 00 01 02 10 15	HARTSI MILES, DAVIES ABOUO	YU 11-1 , Jacksor Tyler (TE, Jimn DCK, Noa Chris , Brando , Charles W, JR., L JR., Mich SON, Jar VARI, Jor	n ah amon ael nes	* * * t	tot:f fg 7 11 5 1 0 1 0	ig fga 12 7 16 3 5 2 1 3 0 5	10 31 1950200000000000000000000000000000000000		ft 4 6 9 2 3 2 0 0 1 0 0	na fta 4 9 2 4 2 0 1 0 0 1 0 0	of 1 0 3 1 1 0 0 0 0 1	1 3 1 3 2 2 2 0 0 4 1	tot 2 3 1 6 3 3 2 0 0 4 2	pf 4 1 4 4 0 0 1 3 21	tp 25 20 33 12 5 8 2 0 3 0 2 110	a 2 6 3 2 0 0 0 3	0 1 5 1 0 1 0 1 1 4	blk 0 1 0 0 0 0 0 0	s 3 0 3 0 1 0 0 2 9	m 3 3 2 1 1 2 20
3-P	TAL FG% t. FG% hrow %	1st	Half: 1 Half: 1 Half: 1	1-5 2	20.0	196		2nd I	Half:	6-10	60.	0%	0	Game	:: 63. :: 46. :: 96.	7%			ade Bou	
## 00 03 05 23 44 11 14 20	VIE TEAN Player Fields, E Shaw, J Babbitt, Johnsoi Hunt, D Giles, Lo Cukic, N Kraeme Olson, K TEAM Totals	Brandon loey , Luke n, Armor lario ondon Aarko ar, Ray Keith		* * * *	6 2 7 13 7 0 5 0	fga 12 3 12 21 10 0 9 1	1 0 1 0 0 4 0	t fga 2 0 1 4 0 0 6 0 1 3	2 6 3 7 0 0 0	2 7 8 0 0 0	of 102 150 203	2 4 1 4 0 1 0 1	tot 3 2 6 2 9 0 3 0 4	3 4 2 3 1 4 0	15 4 20 30 21 0 14 0	2 4 2 5 1 0 0 0	2 3 5 1 0 0 0		1 0 1 0 0 0	00 00 00 00 00 00 00 00 00 00 00 00 00
ТОТ 3-Р	"AL FG% t. FG% hrow %	1st 1st	Half: 1 Half: 6	19-3 3-8 7	06	3.39 1%	6	2nd 2nd 2nd	Half:	0-5 (	D.0%		0	Game	:: 58. :: 46. :: 72.	2%			ade Bol	
 Offi	cials: Rey	nolds. Ga	arritar	no. C	hele	tte	-		Hair:	12-1	28	1.0%		ame	: 72.	. <b>U</b> %a		3		
Atta Sco BYl	endance: ire by Per J	3521		1st 46	2	2nd 34	To 11	ital 10												
Poir 2nd Ber Las	/ADA hts in the I chance hch points t FG-BY 2 gest lead	points-B' s-BY 15,1 2nd-00:0	' 42,N ( 12,N NEV 1 5, NE	VEV 4. S V 2n	48.   18.  core  d-0	Point Fast e tiec 0:00	; bn 1-6 1	ff turr eak po times	ints- . Lea	BY C d cha	,NE\	Ο.		25.						

BYU vs. Nebraska – Game #13

# 2009-10 BYU Men's Basketball

BYU at UTEP – Game #17

BYU vs. Nebraska – Game #13 12/23/09 7 pm at Las Vegas Classic Orleans Arena VISITORS: Nebraska 9-3	BYU vs. Eastern New Mexico – Game #15 01/02/10 7:05 pm at Marriott Center, Provo, Utah VISTORE Eastern New Mexico 5-6	BYU at UTEP – Game #17 BYU vs UTEP 01/09/107.00 p.m. at El Paso, Texas (Don Haskins Center)
Hold Neurol Ne	Hard Lasar Interview Model 0-0         Spt         rebounds           ## Player         fig figs figs figs figs figs figs figs f	D100011051       Contrastat Setup 1         WSTORS EVD 15-1       tot/g       3-pt       rebounds         ## Player       fig 16 fig
3-45. Ho/% 1st Hait 3-24 37.57% 2nd Hait 3-45 50.00% Game: 42.9% HebuUNUUS FTnrow % 1st Hait 12-16 75.0% 2nd Hait 4-7 57.1% Game: 69.6% 3 HOWE TEAM: BYU 12-1	F Innow % 1st Hait 54 55.5% 2nd Hait U2 UU% Game: 45.5% 3 HOME TEAM: BYU COUGARS 14-1, 0-0 MWC Loting 3.pt rebounds	Finnow % 1st Hait: 89 88.9% 2nd Hait: 13-19 98.4% Game: 75U% 5 HOME TEAM: UTEP 10-4 tot/g 3-pt rebounds
totofg         3-pt:         rebounds           ##         Player         19         19         16         16         16         12         3         10         3         35           04         EMERY, Jeckson         6         9         4         6         7         7         0         8         1         23         1         0         3         32         1         0         3         3         1         0         3         32         1         0         33         3         24         2         0         0         0         1         3         25         1         2         0         0         0         3         3         24         4         3         1         0         3         3         24         4         3         1         2         5         4         4         0         0         0         0         3         3         24         4         2         1         0         0         0         0         0         0         0         0         0         0         0         0         0         0         0         0         0         0         0	##         Player         fg         fg <th< td=""><td>##         Player         fg fga fg fga fga ft fta of de tot pf tp a to blk s min           01         MOULTRIE, Arnett f 3         7         1         4         2         4         2         4         2         5         0         2         8         0         1         3         0         0         0         3         1         3         4         2         4         1         0         5         0         2         8         0         1         3         0         2         0         0         3         1         3         0         2         0         0         0         2         5         0         1         1         3         0         2         0         0         0         2         5         0         1         1         0         0         0         2         3         1         1         0         0         0         2         3         1         1         1         0         0         0         0         1         3         0         2         0         1         1         2         2         3         1         1         1         0         1         1         3</td></th<>	##         Player         fg fga fg fga fga ft fta of de tot pf tp a to blk s min           01         MOULTRIE, Arnett f 3         7         1         4         2         4         2         4         2         5         0         2         8         0         1         3         0         0         0         3         1         3         4         2         4         1         0         5         0         2         8         0         1         3         0         2         0         0         3         1         3         0         2         0         0         0         2         5         0         1         1         3         0         2         0         0         0         2         5         0         1         1         0         0         0         2         3         1         1         0         0         0         2         3         1         1         1         0         0         0         0         1         3         0         2         0         1         1         2         2         3         1         1         1         0         1         1         3
45 TAVERNARI, Jonethan 2 6 1 5 2 2 0 3 3 2 7 3 1 0 0 18 TEAM 2 3 5 Totals	OTAL FG%         1st Half: 22:30         73.3%         2nd Half: 13:28         46.4%         Game: 60.3%         DEADBALL           3-Pb: F0%         1st Half: 63         75.0%         2nd Half: 33         75.%         Game: 56.3%         PEBOUNOS           F Throw, %         1st Half: 74         77.8%         2nd Half: 31         81.7%         Game: 56.3%         PEBOUNOS           F Throw, %         1st Half: 74         77.8%         2nd Half: 31         81.7%         Game: 50.0%         2	3-Pt: F6% 1st: Half: 412:33.3% 2nd Half: 41.0 40.0% Game: 36.4% REBOUNDS F Throw % 1st: Half: 12-17 70.6% 2nd Half: 15-21 71.4% Game: 71.1% 4 Officials: Dave Hall, Winston Stita, Bill Kennedy
TOTAL F0%         1st Haif: 1624 66.7%         2nd Haif: 1425 56.0%         Genre: 61.2%         DEADBALL           3Pb; F0%         1st Haif: 158 62.5%         2nd Haif: 242 55.0%         Game: 43.8%         FEBOUNDS           FThrow %         1st Haif: 121 77.00%         2nd Haif: 249 516.00%         Game: 65.8%         5	Officials: Milt Stowe, Jimmy Casas, Casey McClellan Technical fouls: Eastern New Mexico-None. BYU COUGARS-None.	Technical fouls: BYU-None. UTEP-None. Attendance: 8687
Officials: Cheletze, Meddox, Banaria Technical fouls: Nebraska-TEAM, BYU-None.	Attendance: 11293 Score by Periods 1st 2nd Total Eastern New Mexico 27 22 49	Score by Periods         1st. 2nd Total           BYU         37         46         83           UTEP         34         43         77
Attendence: 1817 Score by Periods 1st End Total Nebroska 35 31 66 EYU 49 39 88	BYU COUGARS 57 38 95 Points in the paint-ENMU 20.BY 44. Points off turnovers-ENMU 14.BY 14. 2nd chance points-ENMU 118 K. Fast break points-ENMU 2.BY 10. Bench points-ENMU 22.BY 41. Score ted2 times. Lead changed0 times. Last FGENMU 260120, BY 406147.	Points in the paintBY 26.UTEP 24. Points of furnovers-BY 21.UTEP 24. 2nd chance pointsBY 2.UTEP 10. Fast break pointsBY 4.UTEP 5. Bench points-BY 4.0.UTEP 23. Score tack2 times. Lead changed5 times. Last FGBY 24.00215. UTEP 2400033. Largest lead-BY by 13 2nd-16:51. UTEP by 7 1st-05:43.
Points in the paint-NU 24,BY 30. Points off turnovers-NU 16,BY 18. 2nd chance points-NU 3BY 8. Fast break points NU 0.BY 8. Bench points-NU 43BY 28. Socie tedo O times. Lead changed 0 times. Last FGNU 2nd00-18, BY 2nd01-15. Largest lead-NU Nore, BY by 32 1st-08-47. BYU vs. Arīzona — Game #14	Largest LeadEMMU None, BY by 99 2nd 01.47. BYU vs. UNLV – Game #16 UNLV vs EVU COUGARS 01/06/10 802 pm at Marriott Center, Provo, Utah VISITORS: UNLV 12-3, 0-1 MWC tot/g 3pt rebounds	BYU at Air Force - Game #18           BYU s Air Force         1/13/10 6:00 pm. at Clune Arena [USAFA, Colo.]           VISTORS: BYU 17-1, 2:0 MWC         totfg         3pt           rebounds         totfg         3pt         rebounds           ## Player         fg fga fg fga ft fta of de tot pf tp         a to blk s         min           34         HARTSOCK, Noah         0         0         0         1         0         1         0         7
Brighterm Young vs Arkons         Brighterm Young vs Arkons           12/29(30 7)         NKS1 et Olison Court, McKdel Center, Tucson AZ           VISTDRS: Brighterm Young 13 1         rebounds           trig 29(30 7)         Totfg         3 pt           ## Player         forg         3 pt           4 HARTSOCK, Noah         f         7           54         MLES, Drins         f         4 7           64         MANS, Tyler         g         5         g         1         3           23         HAWR, Tyler         g         5         g         1         3         1         2         1         5         2         2         2         2         2         2         2         3         1         2         1         5         2         0         2         4         8         2         0         2         3         1         2         1         2         3         1         2         1         3         1         0         1         3         2         3         3         1         0         1         3         1         0         1         3         1         0         1         1         3         <	##         Player         fg         fg <th< td=""><td>54         MLES, Chris         c         3         4         0         0         2         2         1         1         2         0         8         0         1         0         1         0         0         1         3         1         0         0         0         2         1         1         0         0         0         0         1         0         0         0         1         1         1         0         <t< td=""></t<></td></th<>	54         MLES, Chris         c         3         4         0         0         2         2         1         1         2         0         8         0         1         0         1         0         0         1         3         1         0         0         0         2         1         1         0         0         0         0         1         0         0         0         1         1         1         0 <t< td=""></t<>
15         ANDERSON, James         1         2         0         0         0         0         0         2         2         0         0         0         4           45         TAVERIVARI, Jonathan         1         2         0         1         0         0         5         5         2         2         2         0         0         2           TEAM         TEAM         1         1         0         0         5         5         2         2         2         0         0         2	3-Pc FG% 1st Half: 2-7 28.6% 2nd Half: 5-9 55.6% Game: 43.8% REBOUNDS F Throw % 1st Half: 2-3 66.7% 2nd Half: 6-9 66.7% Game: 66.7% 3	3-Pc: FG% 1st Half: 5-13 38.5% 2nd Half: 3-9 33.3% Game: 36.4% FEBOUNDS F Throw % 1st Half: 3-6 50.0% 2nd Half: 10-11 90.9% Game: 76.5% 1
Totals	HOME TEAM: BYLI COULGARS 15.1.10 MWC         rebounds           ## Player         fg fga fg fga ft fta of de tot pf to a to bit s min 34 HARTSOCK, Noah f 6 13 0 0 5 6 3 3 6 2 17 1 0 1 1 27 54 MUES; Orbis         c 2 4 0 0 0 0 3 2 5 2 4 2 1 0 0 16 0 0 3 2 5 2 4 2 1 0 0 16 2 19 2 1 2 2 1 2 3 1 9 1 2 2 3 0 2 30 32 FPACETTE, Jimmer g 2 10 1 2 2 4 1 4 0 3 0 1 11 01 ABOUR, Orards         0 0 0 0 2 2 4 1 4 0 0 0 0 2 3 0 2 30 32 FPACETTE, Jimmer g 2 10 1 2 2 2 0 0 0 0 0 2 2 4 1 4 0 3 0 0 1 11 01 ABOUR, Orards         0 0 0 0 0 2 2 4 1 4 0 0 0 0 0 2 5 0 0 0 0 0 2 2 4 1 1 4 0 3 0 0 1 11 01 ABOUR, Orards         0 0 0 0 0 0 0 0 0 0 0 0 0 0 0 0 0 0 0	HOME TEAM: Air Force B8,0.3 MWC           ## Player         fg fga fg fga ft fta of de tot pf tp a to bik s min           14 LYONS Mohel         f0 4 0 3 0 1 1 2         0 1 0 0 0 23           20 FDW. Tom         f 3 10 1 6 2 2 0 2 2 1 9 0 1 0 0 23         20 0 1 0 0 23           20 FDW. Tom         f 3 10 1 6 2 2 0 0 2 2 1 9 0 1 0 1 27         34 BPIGEHLIS. Taylor         20 0 17           34 BPIGEHLIS. Taylor         g 2 6 1 5 0 0 0 3 2 2 5 3 2 0 1 28         0 1 0 2 23         53 WASH. MOTON Exen g 1 7 1 2 0 0 1 6 7 3 3 1 1 0 2 23           55 WASH.MOTON Exen g 1 7 1 2 0 0 1 6 1 1 0 9 0 0 0 0 1 22         1 3 80 1 0 0 1 18         22 2 0 0 17         18 8 10 0 1 18           22 MERREX.Avery         1 2 0 0 1 2 1 1 2 3 3 2 1 0 0 14         1 0 0 1 0 0 1 1 10         1 0 1 1 13         24 BPIGKS.Lerek.         4 11 2 7 0 0 1 0 1 1 1 0 1 1 0 1 1 1         1 1 13           24 EMERREX.Shawn         0 0 0 0 0 0 0 0 0 0 0 0 1 0 0 1 1 1         1 1 2         3 2 1 0 0 14         1 1 2           21 HEMPESY.Shawn         0 0 0 0 0 0 0 0 0 0 0 0 0 0 0 0 0 0 0
Totals         26 56         3         17         14         23         11         17         28         13         69         11         19         2         5         200           TOTAL FG%         1st Half: 13:30         43.3%         2nd Half: 13:26         50.0%         Game: 46.4%         DEADBALL           3Pt: F6%         1st Half: 27         28.6%         2nd Half: 1-10         10.0%         Game: 17.6%         FEBOUNDS	Officials: Bill Cracey, Eric Curry, Rick Batsell Technical Rouz: INIL-XNone. BYU COUGARS-None. Attendance: 15546	Technical fouls: BYU-Hone. Air Force-None. Attendance: 3185 Score by Periods 1st 2nd Total PYU 36 31 67
F Throw % 1st Half: 8-10 80.0% 2nd Half: 6-13 46.2% Game: 60.9% 5,1	Score by Periods 1st 2nd Total UNLV 32 41 73 BYU COUGARS 33 44 77	Air Force 31 18 49 Points in the paint-BY 26,AF 14. Points off turnovers-BY 12,AF 9.
Technical fouls: Brigham Young-None. Arizone-None. Azendanos: 13992 Score by Periods 1st. 2nd Total Brigham Young 51 48 99 Arzone 36 33 69	Points in the paint-LV 34.BY 30. Points off turnovers-LV 14.BY 16. 2nd chance points-LV 12.BY 15. Fast break points-LV 12.BY 4. Bench points-LV 96.BY 28. Score tide 3t times. Lead changed-16 times. Last FGLV 2nd05:55.BY 2nd00:33. Largest leadV.by 82.nd15:15.BY by 5 1st-16.16.	2nd chance points BY 6AF 7. Fast break points BY 4AF 2. Bench points BY 25AF 30. Score tied-1 time. Led changed-6 times. Last FG-BY 2nd-05:22, AF 2nd-00:18. Largest lead-BY by 27 2nd-04:03, AF by 2 1st-15:30.
2009 Desert Diamond Fiesta Bowl Classic		
Points in the paint-BY 2BARIZ 34, Points off turnovers-BY 27 ARIZ 17. 2nd chance points-BY 6 ARIZ 11. Fast break points-BY 8 ARIZ 2. Benh points-BY 12 ARIZ 10. Score tied-1 time. Lead changed-1 time. Last FG-BY 2nd/00-50, ARIZ 2nd/01-08. Largest lead-BY hy 33 2nd/03:00, ARIZ by 2 1st-19:30.		

BYU vs. Eastern New Mexico – Game #15

BYU vs. C	olorado	State – (	Game #19
-----------	---------	-----------	----------

D I O V3. ODIOTALIO STALO – QAING # IS Colorado State vs BYU COUGARS 01 / 16 / 10 / 102 pm at Marciett Conter Prove Litab												
01/16/10 4:02 pm at Marriott Center, Provo, Utah VISITORS: Colorado State 11-6, 2-1 MWC												
VicitOnia Jouriau Jaue 11-6, 21 MWUC txdfg 3-pt rebounds ## Player fg fga fg fga ft fta of de tot pf tp a to blk s min 01 FRANKLIN, Travis f 2 6 0 0 0 1 3 1 4 3 4 0 6 0 0 24 4 HORNUNE Perce f 2 2 0 0 0 0 2 2 4 4 0 0 1 0 1 29												
Display         Display <t< td=""></t<>												
Totals 16 51 1 13 14 22 10 24 34 20 47 5 23 1 4 200												
T0TAL F6%         1st Half: 924 37.5%         2nd Half: 727 25.9%         Game: 31.4%         DEADBALL           3PE F6%         1st Half: 03 0.0%         2nd Half: 110 10.0%         Game: 7.7%         REBOUNDS           F Throw %         1st Half: 80 800%         2nd Half: 101 50.8%         Game: 63.8%         5												
HOME TEAM: BYU COUGARS 18-1, 3-0 MWC												
tot/fg         3-pt         rebounds           ## Player         fg         fga         fg         fga         fg         fga												
04         EMERY, Jackson         g         3         6         1         4         0         0         1         2         3         7         1         2         0         3         20           32         FREDETTE, Jimmer         g         8         18         2         5         3         3         1         1         2         1         4         0         0         24           00         DAVES, Brandon         3         4         0         0         2         5         3         1         1         2         1         0         0         24           01         ABOUC, Charles         3         4         0         0         2         3         3         5         8         1         10         0         1 </td												
D2         MDRGAN, IR, Lamont         2         2         1         1         0         0         1         1         0         5         1         1         1         1         0         1         1         0         1         1         1         1         1         1         0         1         1         1         1         1         0         1         1         1         1         0         1         1         1         0         0         1         1         1         0         0         1         1         1         0         0         1         1         1         0         0         0         1         1         1         0         0         0         1         1         1         0         0         0         3         3         3         3         1         1         1         0         0         0         3         3         1         1         1         0         0         3         3         3         1         1         1         1         0         0         3         3         3         3         1         1         1         0         0												
45 TAVERNARI, Jonathan 5 9 2 3 2 2 0 3 3 2 14 2 1 0 4 19 TEAM 1 2 3												
Totals												
TOTAL FG%         1st. Half: 1426 53.8%         2nd Half: 20:32 62.5%         Game: 58.6%         DEADBALL           3Pt: FG%         1st. Half: 47 57.1%         2nd Half: 310 30.0%         Game: 41.2%         REBOUNDS           F Throw %         1st. Half: 611 54.5%         2nd Half: 1014 71.4%         Game: 64.0%         1												
Officials: Verne Harris, Ronnie Hernandez, Newton Chelette Technical fouls: Colorado State-None. BYU COUGARS-None. Attendance: 20155												
Score by Periods         1st         2nd         Total           Colorado State         22         25         47           BYU DDUGARS         38         53         91												
Points in the paint CS 18,BY 32. Points off turnovers CS 10,BY 30. 2nd chance points CS 6,BY 11. Fast break points CS 0,BY 14. Bench points CS 19,BY 43. Score tied 4 times. Lead changed 2 times.												

Last FGCS 2nd-00:00, BY 2nd-00:25. Largest lead-CS by 1 1st-12:05, BY by 46 2nd-00:25.

# 2009-10 BYU Men's Basketball

BYU vs.	Team	Record	RPI	Last 5 games					Next game
	#14/#13 BYU	18-1	22	W, Eastern NM, 95-49	W, UNLV, 77-73	W, UTEP, 83-77	W, Air Force, 67-49	W, Colorado State, 91-47	Wyoming, 1/20
<u>W, 70-60</u>	Bradley	8-9	86	L, Wichita State, 81-69	W, Indiana State, 91-85	L, Missouri State, 88-69	L, Northern Iowa, 52-50	W, Missouri State, 74-56	Southern Illinois, 1/20
<u>W, 87-53</u>	Idaho State	4-14	245	W, Montana, 67-65	L, Montana State, 70-63	L, Northern Arizona, 68-56	L, Northern Colorado, 78-66	L, Weber State, 95-93	Eastern Washington, 1/22
<u>W, 83-65</u>	Hawaii	9-9	229	L, Idaho, 59-52	W, Boise State, 76-68	L, Fresno State, 78-64	L, Utah State, 98-54	W, San Jose State, 68-67	New Mexico State, 1/22
<u>W, 107-51</u>	Southern	3-14	334	L, Prairie View A&M, 68-49	L, Texas Southern, 82-68	W, Grambling State, 73-67	L, Jackson State, 57-46	L, Arkansas Pine Bluff, 64-51	Mississippi Valley St., 1/18
<u>W, 71-60</u>	Weber State	11-7	93	W, Montana State, 75-62	W, Montana, 64-56	L, Northern Colorado, 84-75	W, Northern Arizona, 87-62	W, Weber State, 95-93	Portland State, 1/22
<u>L, 61-71</u>	Utah State	13-6	81	L, New Mexico State, 55-52	L, Louisiana Tech, 82-60	W, Hawaii, 98-54	W, Nevada, 79-72	W, Boise State, 81-59	Fresno State, 1/21
<u>W, 69-43</u>	San Francisco	7-12	219	W, Holy Names, 129-64	L, St. Mary's, 83-62	W, San Diego, 87-71	W, Loyola Marymount, 70-67	L, Pepperdine, 83-68	Santa Clara, 1/23
W. 81-68	Arizona State	14-5	60	L, USC, 47-37	W, #22/#24 Washington, 68-51	W, Washington State, 71-46	W, Oregon, 76-57	W, Oregon State, 66-57	Arizona, 1/23
<u>W, 72-67</u>	Fresno State	10-9	163	W, Boise State, 71-68	W, Hawaii, 78-64	W, San Jose State, 78-64	L, Louisiana Tech, 81-73	L, New Mexico State, 86-77	Utah State, 1/21
<u>W, 77-61</u>	Wagner	2-17	338	L, Brown, 72-71	L, Sacred Heart, 75-59	L, Quinnipiac, 78-66	L, Long Island, 79-64	L, St. Francis (NY), 60-53	Long Island, 1/21
<u>W, 91-34</u>	Eastern Washington	6-13	263	W, Sacramento State, 79-75	L, Montana, 79-66	W, Montana State, 75-73	L, Northern Arizona, 73-69	L, Northern Colorado, 74-71	Idaho State, 1/22
<u>W, 110-104</u>	Nevada	11-7	70	L, Louisiana Tech, 77-71	W, New Mexico State, 77-67	W, San Jose State, 96-67	L, Utah State, 79-72	W, Idaho, 76-68	Boise State, 1/20
<u>W, 88-66</u>	Nebraska	12-6	119	W, MD Eastern Shore, 74-60	W, SE Louisiana, 77-59	L, Texas A&M, 64-53	L, Kansas, 84-72	L, Iowa State, 56-53	Missouri, 1/23
<u>W, 99-69</u>	Arizona	9-9	69	W, UCLA, 77-63	L, Washington State, 78-76	W, #25 Washington, 87-70	L, Oregon State, 67-64	W, Oregon, 74-60	Arizona State, 1/23
<u>W, 95-49</u>	Eastern New Mexico	6-9	NA	L, BYU, 95-49	L, Fort Lewis, 82-59	L, Central Oklahoma, 105-76	L, Northeastern State, 72-60	W, Abilene Christian, 78-65	Tex. A&M-Kingsville, 1/16
<u>W, 77-73,2/6</u>	UNLV	14-4	40	L, USC, 67-56	L, BYU, 77-73	W, #14/#15 New Mexico, 74-62	W, San Diego State, 76-66	L, Utah, 73-69	Colorado State, 1/20
<u>W, 83-77</u>	UTEP	11-5	134	L. #20/#24 Texas Tech, 86-78	W, SMU, 49-45	L, BYU, 83-77	L, Houston, 75-65	W, Southern Miss, 56-49	Memphis, 1/20
<u>W, 67-49, 2/13</u>	Air Force	8-8	223	L, UTEP, 58-47	W, Texas Pan American, 72-65	L, TCU, 59-50	L, Colorado State, 70-48	L, BYU, 67-49	New Mexico, 1/20
<u>W, 91-47, 2/1</u>	7 Colorado State	11-6	95	L, Fresno State, 73-50	W, Yale, 93-71	W, Wyoming, 83-73	W, Air Force, 70-48	L, BYU, 91-47	UNLV, 1/20
1/20, 2/20	Wyoming	8-10	200	W, Adams State, 123-71	L, Colorado State, 83-73	W, San Diego State, 85-83	L, TCU, 62-59	L, New Mexico, 70-68	#14/#13 BYU, 1/20
1/23, 2/24	San Diego State	13-5	42	W, UC Riverside, 58-53	W, #14/#15 New Mexico, 74-64	L, Wyoming, 85-83	L, UNLV, 76-66	W, TCU, 67-62	Utah, 1/19
1/27, 2/27	New Mexico	16-3	16	W, Dayton, 68-66	L, San Diego State, 74-64	L, UNLV, 74-62	W, Utah, 74-57	W, Wyoming, 70-68	Air Force, 1/20
1/30, 3/3	Utah	9-8	127	W, TX San Antonio, 69-47	W, LSU, 61-59	W, TCU, 65-45	L, #14/#15 New Mexico, 74-57	W, UNLV, 73-69	San Diego State, 1/19
2/2, 3/6	TCU	9-9	162	W, Rice, 70-58	W, Air Force, 59-50	L, Utah, 65-45	W, Wyoming, 62-59	L, San Diego State, 67-62	Texas Pan American, 1/20

# 2009-10 SEASON STATISTICS BYU Cougars Combined Team Statistics (as of Jan 16, 2010) All games

RECORD:	OVERALL	HOME	AWAY	NEUTRAL
ALL GAMES	18-1	10-0	5-1	3-0
CONFERENCE	3-0	2-0	1-0	0-0
NON-CONFERENCE	15-1	8-0	4-1	3-0

					Total		3-Point		F-Throw		Rebounds		nds									
##	Player	gp-gs	min	avg	fg-fga	fg%	3fg-fga	3fg%	ft-fta	ft%	off	def	tot	avg	pf	dq	а	to	blk	stl	pts	avg
32	FREDETTE, Jimmer	17-16	506	29.8	106-219	.484	32-72	.444	95-104	.913	12	36	48	2.8	16	0	87	49	3	26	339	19.9
04	EMERY, Jackson	18-18	481	26.7	77-149	.517	47-106	.443	31-38	.816	11	63	74	4.1	46	0	51	24	5	46	232	12.9
23	HAWS, Tyler	19-17	518	27.3	76-140	.543	13-37	.351	54-61	.885	27	60	87	4.6	32	0	29	26	4	14	219	11.5
45	TAVERNARI, Jonathan	19-7	443	23.3	73-179	.408	30-86	.349	19-22	.864	9	84	93	4.9	37	1	30	24	5	23	195	10.3
34	HARTSOCK, Noah	19-13	412	21.7	55-89	.618	1-1	1.000	17-22	.773	29	63	92	4.8	39	0	24	11	26	9	128	6.7
00	DAVIES, Brandon	19-0	260	13.7	45-75	.600	0-0	.000	31-50	.620	22	38	60	3.2	50	0	6	28	12	6	121	6.4
54	MILES, Chris	19-19	318	16.7	44-74	.595	0-0	.000	22-33	.667	19	47	66	3.5	43	0	19	13	12	8	110	5.8
10	LOYD, JR., Michael	19-1	265	13.9	31-58	.534	13-27	.481	12-23	.522	1	22	23	1.2	15	0	23	25	2	8	87	4.6
01	ABOUO, Charles	19-2	220	11.6	25-58	.431	4-12	.333	24-35	.686	21	32	53	2.8	24	0	15	17	5	10	78	4.1
02	MORGAN, JR., Lamont	19-2	199	10.5	15-21	.714	7-9	.778	3-4	.750	3	12	15	0.8	6	0	33	15	0	7	40	2.1
15	ANDERSON, James	18-0	69	3.8	8-16	.500	0-0	.000	6-11	.545	9	12	21	1.2	17	0	1	4	1	2	22	1.2
13	ZYLSTRA, Brock	13-0	43	3.3	4-11	.364	0-2	.000	4-6	.667	1	10	11	0.8	2	0	2	2	1	1	12	0.9
12	MAGNUSSON, Logan	14-0	66	4.7	4-9	.444	2-3	.667	2-3	.667	4	13	17	1.2	2	0	5	1	0	0	12	0.9
	Team										30	28	58					1				
	Total	19	3800		563-1098	.513	149-355	.420	320-412	.777	198	520	718	37.8	329	1	325	240	76	160	1595	83.9
	Opponents	19	3800		410-1062	.386	94-307	.306	263-395	.666	204	387	591	31.1	349	5	208	305	42	122	1177	61.9

TEAM STATISTICS	BY	OPP	_	Date	Opponent		Score	Att.
SCORING	1595	1177	_	11/13/09	BRADLEY BRAVES	W	70-60	16276
Points per game	83.9	61.9		11/17/09	IDAHO STATE	W	87-53	8637
Scoring margin	+22.0	-		11/20/09	at Hawai`i	W	83-65	5891
FIELD GOALS-ATT	563-1098	410-1062		11/24/09	SOUTHERN	W	107-51	9596
Field goal pct	.513	.386		11/27/09	WEBER STATE	W	87-70	11892
3 POINT FG-ATT	149-355	94-307		12-02-09	at Utah State	L	61-71	10270
3-point FG pct	.420	.306		12/05/09	vs San Francisco	W	69-43	10106
3-pt FG made per game	7.8	4.9		12/08/09	ARIZONA STATE	W	81-68	11587
FREE THROWS-ATT	320-412	263-395		12/12/09	at Fresno State	W	72-67	4853
Free throw pct	.777	.666		12/17/09	WAGNER	W	77-61	8031
F-Throws made per game	16.8	13.8		12/19/09	EASTERN WASHINGTON	W	91-34	8003
REBOUNDS	718	591		12/22/09	vs NEVADA	W	110-104	3521
Rebounds per game	37.8	31.1		12/23/09	vs Nebraska	W	88-66	1817
Rebounding margin	+6.7	-	9	6 12/28/09	at Arizona	W	99-69	13992
ASSISTS	325	208		01/02/10	EASTERN NEW MEXICO	W	95-49	11293
Assists per game	17.1	10.9	*	01/06/10	UNLV	W	77-73	15546
TURNOVERS	240	305		01/09/10	at UTEP	W	83-77	8687
Turnovers per game	12.6	16.1	*	1/13/10	at Air Force	W	67-49	3185
Turnover margin	+3.4	-	*	01/16/10	COLORADO STATE	W	91-47	20155
Assist/turnover ratio	1.4	0.7						
STEALS	160	122	*	- Conference	game			
Steals per game	8.4	6.4			3			
BLOCKS	76	42						
Blocks per game	4.0	2.2						
ATTENDANČE	121016	62322						
Home games-Avg/Game	10-12102	6-7813						
Neutral site-Avg/Game	-	3-5148						

Score by Periods	1st	2nd	Totals
BYU Cougars	798	797	1595
Opponents	548	629	1177

# 2009-10 SEASON STATISTICS BYU Cougars Combined Team Statistics (as of Jan 16, 2010) Conference games

RECORD:	OVERALL	HOME	AWAY	NEUTRAL
ALL GAMES	3-0	2-0	1-0	0-0
CONFERENCE	3-0	2-0	1-0	0-0
NON-CONFERENCE	0-0	0-0	0-0	0-0

					Tota	I	3-Poi	nt	F-Thr	ow	I	Rebou	nds									
##	Player	gp-gs	min	avg	fg-fga	fg%	3fg-fga	3fg%	ft-fta	ft%	off	def	tot	avg	pf	dq	а	to	blk	stl	pts	avg
04	EMERY, Jackson	3-3	88	29.3	14-30	.467	7-22	.318	2-2	1.000	2	9	11	3.7	5	0	5	5	1	7	37	12.3
32	FREDETTE, Jimmer	3-2	67	22.3	12-32	.375	4-9	.444	8-10	.800	1	3	4	1.3	1	0	8	7	0	0	36	12.0
45	TAVERNARI, Jonathan	3-0	79	26.3	11-25	.440	7-16	.438	7-8	.875	1	17	18	6.0	4	0	7	3	2	7	36	12.0
23	HAWS, Tyler	3-3	83	27.7	10-21	.476	2-6	.333	11-12	.917	4	7	11	3.7	3	0	7	3	1	2	33	11.0
34	HARTSOCK, Noah	3-3	57	19.0	9-17	.529	0-0	.000	5-6	.833	4	6	10	3.3	6	0	4	2	5	1	23	7.7
00	DAVIES, Brandon	3-0	52	17.3	8-19	.421	0-0	.000	7-11	.636	7	11	18	6.0	8	0	0	7	4	1	23	7.7
54	MILES, Chris	3-3	51	17.0	6-9	.667	0-0	.000	3-4	.750	4	7	11	3.7	5	0	4	3	2	0	15	5.0
10	LOYD, JR., Michael	3-0	41	13.7	5-9	.556	1-4	.250	0-3	.000	0	5	5	1.7	4	0	3	3	0	0	11	3.7
01	ABOUO, Charles	3-0	32	10.7	4-8	.500	0-1	.000	2-3	.667	5	6	11	3.7	3	0	3	0	1	1	10	3.3
02	MORGAN, JR., Lamont	3-1	34	11.3	3-3	1.000	2-2	1.000	0-0	.000	0	3	3	1.0	1	0	2	1	0	1	8	2.7
12	MAGNUSSON, Logan	2-0	6	3.0	0-0	.000	0-0	.000	1-2	.500	0	1	1	0.5	1	0	1	0	0	0	1	0.5
13	ZYLSTRA, Brock	2-0	5	2.5	0-0	.000	0-0	.000	1-2	.500	0	0	0	0.0	0	0	1	0	0	0	1	0.5
15	ANDERSON, James	3-0	5	1.7	0-1	.000	0-0	.000	1-3	.333	0	1	1	0.3	0	0	0	0	1	0	1	0.3
	Team										7	7	14									
	Total	3	600		82-174	.471	23-60	.383	48-66	.727	35	83	118	39.3	41	0	45	34	17	20	235	78.3
	Opponents	3	600		63-168	.375	17-59	.288	26-41	.634	28	71	99	33.0	55	0	30	46	7	16	169	56.3

TEAM STATISTICS			BY	OPP
SCORING			235	169
Points per game			78.3	56.3
Scoring margin			+22.0	-
FIELD GOALS-ATT			82-174 63-	
Field goal pct			.471	.375
3 POINT FG-ATT			23-60	17-59
3-point FG pct			.383	.288
3-pt FG made per game			7.7	5.7
FREE THROWS-ATT			48-66	26-41
Free throw pct			.727	.634
F-Throws made per game	)		16.0	8.7
REBOUNDS			118	99
Rebounds per game			39.3	33.0
Rebounding margin			+6.3	-
ASSISTS			45	30
Assists per game			15.0	10.0
TURNOVERS			34	46
Turnovers per game			11.3	15.3
Turnover margin			+4.0	-
Assist/turnover ratio			1.3	0.7
STEALS			20	16
Steals per game			6.7	5.3
BLOCKS			17	7
Blocks per game			5.7	2.3
ATTENDANCE			35701	3185
Home games-Avg/Game			2-17850	1-3185
Neutral site-Avg/Game			-	0-0
	lst	2nd	Totals	
	07	128	235	
Opponents	85	84	169	

	Date	Opponent		Score	Att.
*	01/06/10	UNLV	W	77-73	15546
*	1/13/10	at Air Force	W	67-49	3185
*	01/16/10	COLORADO STATE	W	91-47	20155

\* - Conference game

### 2009-10 SEASON STATISTICS BYU Cougars Combined Team Statistics (as of Jan 16, 2010) Games won

RECORD:	OVERALL	HOME	AWAY	NEUTRAL
ALL GAMES	18-0	10-0	5-0	3-0
CONFERENCE	3-0	2-0	1-0	0-0
NON-CONFERENCE	15-0	8-0	4-0	3-0

					Total		3-Poir	nt	F-Thro	w	l	Rebou	nds									
##	Player	gp-gs	min	avg	fg-fga	fg%	3fg-fga	3fg%	ft-fta	ft%	off	def	tot	avg	pf	dq	а	to	blk	stl	pts	avg
32	FREDETTE, Jimmer	16-15	471	29.4	101-204	.495	29-66	.439	89-98	.908	10	31	41	2.6	15	0	85	46	3	25	320	20.0
04	EMERY, Jackson	17-17	455	26.8	75-143	.524	45-100	.450	29-36	.806	11	63	74	4.4	42	0	51	24	5	45	224	13.2
23	HAWS, Tyler	18-16	492	27.3	72-133	.541	13-36	.361	54-60	.900	25	59	84	4.7	30	0	29	25	4	13	211	11.7
45	TAVERNARI, Jonathan	18-6	417	23.2	72-168	.429	29-81	.358	18-20	.900	8	77	85	4.7	37	1	29	23	5	22	191	10.6
34	HARTSOCK, Noah	18-13	390	21.7	53-86	.616	1-1	1.000	17-22	.773	29	59	88	4.9	37	0	23	11	24	9	124	6.9
00	DAVIES, Brandon	18-0	253	14.1	45-74	.608	0-0	.000	31-50	.620	22	38	60	3.3	49	0	6	27	12	6	121	6.7
54	MILES, Chris	18-18	296	16.4	39-65	.600	0-0	.000	21-32	.656	18	43	61	3.4	39	0	18	13	11	8	99	5.5
10	LOYD, JR., Michael	18-1	254	14.1	31-58	.534	13-27	.481	12-23	.522	1	22	23	1.3	13	0	23	25	2	8	87	4.8
01	ABOUO, Charles	18-2	205	11.4	24-57	.421	4-12	.333	21-30	.700	21	30	51	2.8	20	0	15	14	5	10	73	4.1
02	MORGAN, JR., Lamont	18-2	193	10.7	14-20	.700	7-9	.778	3-4	.750	3	11	14	0.8	6	0	30	15	0	7	38	2.1
15	ANDERSON, James	17-0	67	3.9	8-16	.500	0-0	.000	6-11	.545	9	12	21	1.2	16	0	1	4	1	2	22	1.3
13	ZYLSTRA, Brock	12-0	42	3.5	4-11	.364	0-2	.000	4-6	.667	1	10	11	0.9	2	0	2	2	1	1	12	1.0
12	MAGNUSSON, Logan	13-0	65	5.0	4-9	.444	2-3	.667	2-3	.667	4	12	16	1.2	2	0	5	1	0	0	12	0.9
	Team										29	28	57					1				
	Total	18	3600		542-1044	.519	143-337	.424	307-395	.777	191	495	686	38.1	308	1	317	231	73	156	1534	85.2
	Opponents	18	3600		388-1010	.384	90-294	.306	240-367	.654	195	359	554	30.8	330	4	193	296	38	117	1106	61.4

TEAM STATISTICS	BY	OPP	Date	Opponent		Score	Att.
SCORING	1534	1106	11/13/09	BRADLEY BRAVES	W	70-60	16276
Points per game	85.2	61.4	11/17/09	IDAHO STATE	W	87-53	8637
Scoring margin	+23.8	-	11/20/09	at Hawai`i	W	83-65	5891
FIELD GOALS-ATT	542-1044	388-1010	11/24/09	SOUTHERN	W	107-51	9596
Field goal pct	.519	.384	11/27/09	WEBER STATE	W	87-70	11892
3 POINT FG-ATT	143-337	90-294	12/05/09	vs San Francisco	W	69-43	10106
3-point FG pct	.424	.306	12/08/09	ARIZONA STATE	W	81-68	11587
3-pt FG made per game	7.9	5.0	12/12/09	at Fresno State	W	72-67	4853
FREE THROWS-ATT	307-395	240-367	12/17/09	WAGNER	W	77-61	8031
Free throw pct	.777	.654	12/19/09	EASTERN WASHINGTON	W	91-34	8003
F-Throws made per game	17.1	13.3	12/22/09	vs NEVADA	W	110-104	3521
REBOUNDS	686	554	12/23/09	vs Nebraska	W	88-66	1817
Rebounds per game	38.1	30.8	% 12/28/09	at Arizona	W	99-69	13992
Rebounding margin	+7.3	-	01/02/10	EASTERN NEW MEXICO	W	95-49	11293
ASSISTS	317	193	* 01/06/10	UNLV	W	77-73	15546
Assists per game	17.6	10.7	01/09/10	at UTEP	W	83-77	8687
TURNOVERS	231	296	* 1/13/10	at Air Force	W	67-49	3185
Turnovers per game	12.8	16.4	* 01/16/10	COLORADO STATE	W	91-47	20155
Turnover margin	+3.6	-					
Assist/turnover ratio	1.4	0.7	* - Conferenc	e game			
STEALS	156	117		5			

Neutral site-Avg/Game			-
Score by Periods	1st	2nd	Totals
BYU Cougars	763	771	1534
Opponents	516	590	1106

Blocks per game4.1ATTENDANCE121016Home games-Avg/Game10-12102

Steals per game

Blocks per game

BLOCKS

ATTENDANČE

8.7

73

4.1

6.5

38

2.1

52052 5-7322 3-5148

### 2009-10 SEASON STATISTICS BYU Cougars Combined Team Statistics (as of Dec 02, 2009) Games lost

RECORD:	OVERALL	HOME	AWAY	NEUTRAL
ALL GAMES	0-1	0-0	0-1	0-0
CONFERENCE	0-0	0-0	0-0	0-0
NON-CONFERENCE	0-1	0-0	0-1	0-0

					Tota	I	3-Poi	nt	F-Thr	ow	F	Rebou	nds									
##	Player	gp-gs	min	avg	fg-fga	fg%	3fg-fga	3fg%	ft-fta	ft%	off	def	tot	avg	pf	dq	а	to	blk	stl	pts	avg
32	FREDETTE, Jimmer	1-1	35	35.0	5-15	.333	3-6	.500	6-6	1.000	2	5	7	7.0	1	0	2	3	0	1	19	19.0
54	MILES, Chris	1-1	22	22.0	5-9	.556	0-0	.000	1-1	1.000	1	4	5	5.0	4	0	1	0	1	0	11	11.0
04	EMERY, Jackson	1-1	26	26.0	2-6	.333	2-6	.333	2-2	1.000	0	0	0	0.0	4	0	0	0	0	1	8	8.0
23	HAWS, Tyler	1-1	26	26.0	4-7	.571	0-1	.000	0-1	.000	2	1	3	3.0	2	0	0	1	0	1	8	8.0
01	ABOUO, Charles	1-0	15	15.0	1-1	1.000	0-0	.000	3-5	.600	0	2	2	2.0	4	0	0	3	0	0	5	5.0
34	HARTSOCK, Noah	1-0	22	22.0	2-3	.667	0-0	.000	0-0	.000	0	4	4	4.0	2	0	1	0	2	0	4	4.0
24	TAVERNARI, Jonathan	1-1	26	26.0	1-11	.091	1-5	.200	1-2	.500	1	7	8	8.0	0	0	1	1	0	1	4	4.0
02	MORGAN, JR., Lamont	1-0	6	6.0	1-1	1.000	0-0	.000	0-0	.000	0	1	1	1.0	0	0	3	0	0	0	2	2.0
15	ANDERSON, James	1-0	2	2.0	0-0	.000	0-0	.000	0-0	.000	0	0	0	0.0	1	0	0	0	0	0	0	0.0
13	ZYLSTRA, Brock	1-0	1	1.0	0-0	.000	0-0	.000	0-0	.000	0	0	0	0.0	0	0	0	0	0	0	0	0.0
12	MAGNUSSON, Logan	1-0	1	1.0	0-0	.000	0-0	.000	0-0	.000	0	1	1	1.0	0	0	0	0	0	0	0	0.0
10	LOYD, JR., Michael	1-0	11	11.0	0-0	.000	0-0	.000	0-0	.000	0	0	0	0.0	2	0	0	0	0	0	0	0.0
00	DAVIES, Brandon	1-0	7	7.0	0-1	.000	0-0	.000	0-0	.000	0	0	0	0.0	1	0	0	1	0	0	0	0.0
	Team										1	0	1									
	Total	1	200		21-54	.389	6-18	.333	13-17	.765	7	25	32	32.0	21	0	8	9	3	4	61	61.0
	Opponents	1	200		22-52	.423	4-13	.308	23-28	.821	9	28	37	37.0	19	1	15	9	4	5	71	71.0

TEAM STATISTICS			BY	OPP
SCORING			61	71
Points per game			61.0	71.0
Scoring margin			-10.0	-
FIELD GOALS-ATT			21-54	22-52
Field goal pct			.389	.423
3 POINT FG-ATT			6-18	4-13
3-point FG pct			.333	.308
3-pt FG made per game	9		6.0	4.0
FREE THROWS-ATT			13-17	23-28
Free throw pct			.765	.821
F-Throws made per gan	ne		13.0	23.0
REBOUNDS			32	37
Rebounds per game			32.0	37.0
Rebounding margin			-5.0	-
ASSISTS			8	15
Assists per game			8.0	15.0
TURNOVERS			9	9
Turnovers per game			9.0	9.0
Turnover margin			+0.0	-
Assist/turnover ratio			0.9	1.7
STEALS			4	5
Steals per game			4.0	5.0
BLOCKS			3	4
Blocks per game			3.0	4.0
ATTENDANCE			0	10270
Home games-Avg/Game	е		0-0	1-10270
Neutral site-Avg/Game			-	0-0
Score by Periods	1st	2nd	Totals	
BYU Cougars	35	26	61	
Opponents	32	39	71	

Date	Opponent		Score	Att.
12-02-09	at Utah State	L	61-71	10270

\* - Conference game

### 2009-10 SEASON STATISTICS BYU Cougars Combined Team Statistics (as of Jan 16, 2010) Home games

RECORD:	OVERALL	HOME	AWAY	NEUTRAL
ALL GAMES	10-0	10-0	0-0	0-0
CONFERENCE	2-0	2-0	0-0	0-0
NON-CONFERENCE	8-0	8-0	0-0	0-0

					Total		3-Poi	nt	F-Thro	w	I	Rebou	nds									
##	Player	gp-gs	min	avg	fg-fga	fg%	3fg-fga	3fg%	ft-fta	ft%	off	def	tot	avg	pf	dq	а	to	blk	stl	pts	avg
32	FREDETTE, Jimmer	9-9	254	28.2	43-111	.387	12-32	.375	51-55	.927	7	16	23	2.6	4	0	42	18	1	13	149	16.6
45	TAVERNARI, Jonathan	10-5	224	22.4	44-102	.431	17-44	.386	14-16	.875	7	43	50	5.0	18	0	15	9	5	13	119	11.9
04	EMERY, Jackson	9-9	212	23.6	35-68	.515	23-50	.460	12-16	.750	7	33	40	4.4	24	0	21	13	2	20	105	11.7
23	HAWS, Tyler	10-8	242	24.2	32-69	.464	6-16	.375	31-36	.861	18	38	56	5.6	15	0	20	11	3	10	101	10.1
34	HARTSOCK, Noah	10-6	209	20.9	36-56	.643	1-1	1.000	12-14	.857	18	28	46	4.6	14	0	16	4	15	5	85	8.5
10	LOYD, JR., Michael	10-0	155	15.5	24-41	.585	9-20	.450	7-15	.467	0	17	17	1.7	9	0	18	16	1	7	64	6.4
54	MILES, Chris	10-10	159	15.9	24-38	.632	0-0	.000	15-21	.714	11	26	37	3.7	17	0	8	7	7	3	63	6.3
01	ABOUO, Charles	10-2	149	14.9	18-41	.439	4-10	.400	17-24	.708	19	24	43	4.3	15	0	14	11	5	7	57	5.7
00	DAVIES, Brandon	10-0	142	14.2	22-36	.611	0-0	.000	13-22	.591	13	21	34	3.4	23	0	3	14	7	4	57	5.7
02	MORGAN, JR., Lamont	10-1	126	12.6	8-11	.727	4-5	.800	3-4	.750	1	9	10	1.0	3	0	20	10	0	4	23	2.3
15	ANDERSON, James	9-0	39	4.3	7-10	.700	0-0	.000	5-9	.556	5	10	15	1.7	9	0	1	2	1	2	19	2.1
12	MAGNUSSON, Logan	8-0	53	6.6	4-8	.500	2-3	.667	2-3	.667	4	11	15	1.9	1	0	4	1	0	0	12	1.5
13	ZYLSTRA, Brock	7-0	36	5.1	3-10	.300	0-2	.000	3-4	.750	1	9	10	1.4	2	0	2	2	1	1	9	1.3
	Team										15	14	29									
	Total	10	2000		300-601	.499	78-183	.426	185-239	.774	126	299	425	42.5	154	0	184	118	48	89	863	86.3
	Opponents	10	2000		200-567	.353	48-160	.300	118-185	.638	105	208	313	31.3	189	2	91	165	28	63	566	56.6

TEAM STATISTICS			BY	OPP
SCORING			863	566
Points per game			86.3	56.6
Scoring margin			+29.7	-
FIELD GOALS-ATT		3	300-601	200-567
Field goal pct			.499	.353
3 POINT FG-ATT			78-183	48-160
3-point FG pct			.426	.300
3-pt FG made per game			7.8	4.8
FREE THROWS-ATT		Ī	185-239	118-185
Free throw pct			.774	.638
F-Throws made per game	е		18.5	11.8
REBOUNDS			425	313
Rebounds per game			42.5	31.3
Rebounding margin			+11.2	-
ASSISTS			184	91
Assists per game			18.4	9.1
TURNOVERS			118	165
Turnovers per game			11.8	16.5
Turnover margin			+4.7	-
Assist/turnover ratio			1.6	0.6
STEALS			89	63
Steals per game			8.9	6.3
BLOCKS			48	28
Blocks per game			4.8	2.8
ATTENDANCE			121016	0
Home games-Avg/Game		1(	)-12102	0-0
Neutral site-Avg/Game			-	0-0
Score by Periods	1st	2nd	Totals	
BYU Cougars 4	433	430	863	
Opponents 2	246	320	566	

_	Date	Opponent		Score	Att.
	11/13/09	BRADLEY BRAVES	W	70-60	16276
	11/17/09	IDAHO STATE	W	87-53	8637
	11/24/09	SOUTHERN	W	107-51	9596
	11/27/09	WEBER STATE	W	87-70	11892
	12/08/09	ARIZONA STATE	W	81-68	11587
	12/17/09	WAGNER	W	77-61	8031
	12/19/09	EASTERN WASHINGTON	W	91-34	8003
	01/02/10	EASTERN NEW MEXICO	W	95-49	11293
*	01/06/10	UNLV	W	77-73	15546
*	01/16/10	COLORADO STATE	W	91-47	20155

\* - Conference game

### **2009-10 SEASON STATISTICS** BYU Cougars Combined Team Statistics (as of Jan 13, 2010) Away games

RECORD:	OVERALL	HOME	AWAY	NEUTRAL
ALL GAMES	5-1	0-0	5-1	0-0
CONFERENCE	1-0	0-0	1-0	0-0
NON-CONFERENCE	4-1	0-0	4-1	0-0

					Total		3-Poi	nt	F-Thro	w	I	Rebou	nds									
##	Player	gp-gs	min	avg	fg-fga	fg%	3fg-fga	3fg%	ft-fta	ft%	off	def	tot	avg	pf	dq	а	to	blk	stl	pts	avg
32	FREDETTE, Jimmer	5-4	156	31.2	40-72	.556	17-31	.548	23-27	.852	5	13	18	3.6	7	0	29	18	1	7	120	24.0
23	HAWS, Tyler	6-6	183	30.5	29-51	.569	6-16	.375	15-17	.882	8	16	24	4.0	13	0	6	11	1	4	79	13.2
04	EMERY, Jackson	6-6	168	28.0	23-53	.434	12-38	.316	7-10	.700	3	17	20	3.3	14	0	22	7	3	16	65	10.8
45	TAVERNARI, Jonathan	6-2	147	24.5	22-57	.386	10-30	.333	3-4	.750	2	32	34	5.7	12	1	9	10	0	8	57	9.5
00	DAVIES, Brandon	6-0	79	13.2	13-25	.520	0-0	.000	12-18	.667	6	10	16	2.7	16	0	3	7	4	1	38	6.3
54	MILES, Chris	6-6	110	18.3	15-27	.556	0-0	.000	3-3	1.000	5	16	21	3.5	16	0	7	5	4	5	33	5.5
34	HARTSOCK, Noah	6-4	126	21.0	11-21	.524	0-0	.000	3-6	.500	8	24	32	5.3	17	0	1	4	7	2	25	4.2
10	LOYD, JR., Michael	6-1	94	15.7	5-12	.417	3-5	.600	4-7	.571	0	4	4	0.7	5	0	5	7	1	1	17	2.8
01	ABOUO, Charles	6-0	52	8.7	5-10	.500	0-1	.000	4-7	.571	1	5	6	1.0	9	0	0	5	0	2	14	2.3
02	MORGAN, JR., Lamont	6-1	51	8.5	5-7	.714	2-3	.667	0-0	.000	2	3	5	0.8	1	0	9	3	0	1	12	2.0
13	ZYLSTRA, Brock	4-0	5	1.3	1-1	1.000	0-0	.000	1-2	.500	0	1	1	0.3	0	0	0	0	0	0	3	0.8
15	ANDERSON, James	6-0	21	3.5	1-3	.333	0-0	.000	0-0	.000	3	1	4	0.7	6	0	0	1	0	0	2	0.3
12	MAGNUSSON, Logan	4-0	8	2.0	0-0	.000	0-0	.000	0-0	.000	0	1	1	0.3	0	0	0	0	0	0	0	0.0
	Team										11	8	19					1				
	Total	6	1200		170-339	.501	50-124	.403	75-101	.743	54	151	205	34.2	116	1	91	79	21	47	465	77.5
	Opponents	6	1200		132-329	.401	32-109	.294	102-143	.713	68	126	194	32.3	102	3	80	93	11	47	398	66.3

TEAM STATISTICS			BY	OPP
SCORING			465	398
Points per game			77.5	66.3
Scoring margin			+11.2	-
FIELD GOALS-ATT			170-339	132-329
Field goal pct			.501	.401
3 POINT FG-ATT			50-124	32-109
3-point FG pct			.403	.294
3-pt FG made per game	Э		8.3	5.3
FREE THROWS-ATT			75-101	102-143
Free throw pct			.743	.713
F-Throws made per gar	me		12.5	17.0
REBOUNDS			205	194
Rebounds per game			34.2	32.3
Rebounding margin			+1.8	-
ASSISTS			91	80
Assists per game			15.2	13.3
TURNOVERS			79	93
Turnovers per game			13.2	15.5
Turnover margin			+2.3	-
Assist/turnover ratio			1.2	0.9
STEALS			47	47
Steals per game			7.8	7.8
BLOCKS			21	11
Blocks per game			3.5	1.8
ATTENDANCE			0	46878
Home games-Avg/Gam	ie		0-0	6-7813
Neutral site-Avg/Game			-	0-0
Score by Periods	1st	2nd	Totals	
BYU Cougars	235	230	465	
Opponents	193	205	398	

_	Date	Opponent		Score	Att.
	11/20/09	at Hawai`i	W	83-65	5891
	12-02-09	at Utah State	L	61-71	10270
	12/12/09	at Fresno State	W	72-67	4853
%	12/28/09	at Arizona	W	99-69	13992
	01/09/10	at UTEP	W	83-77	8687
*	1/13/10	at Air Force	W	67-49	3185

\* - Conference game

### 2009-10 SEASON STATISTICS BYU Cougars Combined Team Statistics (as of Dec 23, 2009) Neutral site games

RECORD:	OVERALL	HOME	AWAY	NEUTRAL
ALL GAMES	3-0	0-0	0-0	3-0
CONFERENCE	0-0	0-0	0-0	0-0
NON-CONFERENCE	3-0	0-0	0-0	3-0

					Tota	I	3-Poi	nt	F-Thro	w	F	Rebou	nds									
##	Player	gp-gs	min	avg	fg-fga	fg%	3fg-fga	3fg%	ft-fta	ft%	off	def	tot	avg	pf	dq	а	to	blk	stl	pts	avg
32	FREDETTE, Jimmer	3-3	96	32.0	23-36	.639	3-9	.333	21-22	.955	0	7	7	2.3	5	0	16	13	1	6	70	23.3
04	EMERY, Jackson	3-3	101	33.7	19-28	.679	12-18	.667	12-12	1.000	1	13	14	4.7	8	0	8	4	0	10	62	20.7
23	HAWS, Tyler	3-3	93	31.0	15-20	.750	1-5	.200	8-8	1.000	1	6	7	2.3	4	0	3	4	0	0	39	13.0
00	DAVIES, Brandon	3-0	39	13.0	10-14	.714	0-0	.000	6-10	.600	3	7	10	3.3	11	0	0	7	1	1	26	8.7
45	TAVERNARI, Jonathan	3-0	72	24.0	7-20	.350	3-12	.250	2-2	1.000	0	9	9	3.0	7	0	6	5	0	2	19	6.3
34	HARTSOCK, Noah	3-3	77	25.7	8-12	.667	0-0	.000	2-2	1.000	3	11	14	4.7	8	0	7	3	4	2	18	6.0
54	MILES, Chris	3-3	49	16.3	5-9	.556	0-0	.000	4-9	.444	3	5	8	2.7	10	0	4	1	1	0	14	4.7
01	ABOUO, Charles	3-0	19	6.3	2-7	.286	0-1	.000	3-4	.750	1	3	4	1.3	0	0	1	1	0	1	7	2.3
10	LOYD, JR., Michael	3-0	16	5.3	2-5	.400	1-2	.500	1-1	1.000	1	1	2	0.7	1	0	0	2	0	0	6	2.0
02	MORGAN, JR., Lamont	3-0	22	7.3	2-3	.667	1-1	1.000	0-0	.000	0	0	0	0.0	2	0	4	2	0	2	5	1.7
15	ANDERSON, James	3-0	9	3.0	0-3	.000	0-0	.000	1-2	.500	1	1	2	0.7	2	0	0	1	0	0	1	0.3
12	MAGNUSSON, Logan	2-0	5	2.5	0-1	.000	0-0	.000	0-0	.000	0	1	1	0.5	1	0	1	0	0	0	0	0.0
13	ZYLSTRA, Brock	2-0	2	1.0	0-0	.000	0-0	.000	0-0	.000	0	0	0	0.0	0	0	0	0	0	0	0	0.0
	Team										4	6	10									
	Total	3	600		93-158	.589	21-48	.438	60-72	.833	18	70	88	29.3	59	0	50	43	7	24	267	89.0
	Opponents	3	600		78-166	.470	14-38	.368	43-67	.642	31	53	84	28.0	58	0	37	47	3	12	213	71.0

Date

Opponent

TEAM STATISTICS			BY	OPP
SCORING			267	213
Points per game			89.0	71.0
Scoring margin			+18.0	-
FIELD GOALS-ATT			93-158	78-166
Field goal pct			.589	.470
3 POINT FG-ATT			21-48	14-38
3-point FG pct			.438	.368
3-pt FG made per gam	е		7.0	4.7
FREE THROWS-ATT			60-72	43-67
Free throw pct			.833	.642
F-Throws made per ga	me		20.0	14.3
REBOUNDS			88	84
Rebounds per game			29.3	28.0
Rebounding margin			+1.3	-
ASSISTS			50	37
Assists per game			16.7	12.3
TURNOVERS			43	47
Turnovers per game			14.3	15.7
Turnover margin			+1.3	-
Assist/turnover ratio			1.2	0.8
STEALS			24	12
Steals per game			8.0	4.0
BLOCKS			7	3
Blocks per game			2.3	1.0
ATTENDANCE			0	15444
Home games-Avg/Gan	ne		0-0	0-0
Neutral site-Avg/Game			-	3-5148
Score by Periods	1st	2nd	Totals	
BYU Cougars	130	137	267	
Opponents	109	104	213	

12/05/09	vs San Francisco	W	69-43	10106
12/22/09	vs NEVADA	W	110-104	3521
12/23/09	vs NEBRASKA	W	88-66	1817
* - Conference	game			

Score

Att.

### 2009-10 SEASON STATISTICS BYU Cougars Category Leaders (as of Jan 16, 2010) All games

Points	G	Pts	Pts/G	Scoring Average
FREDETTE, Jimmer	17	339	19.9	FREDETTE, Jimme
EMERY, Jackson	18	232	12.9	EMERY, Jackson
HAWS, Tyler	19	219	11.5	HAWS, Tyler
TAVERNARI, Jonathan	19	195	10.3	TAVERNARI, Jona
HARTSOCK, Noah	19	128	6.7	HARTSOCK, Noah
DAVIES, Brandon	19	121	6.4	DAVIES, Brandon
MILES, Chris	19	110	5.8	MILES, Chris
LOYD, JR., Michael	19	87	4.6	LOYD, JR., Michae
ABOUO, Charles	19	78	4.1	ABOUO, Charles
MORGAN, JR., Lamont	19	40	2.1	MORGAN, JR., Lar
ANDERSON, James	18	22	1.2	ANDERSON, Jame
MAGNUSSON, Logan	14	12	0.9	ZYLSTRA, Brock
ZYLSTRA, Brock	14	12	0.9	ZILOINA, DIOCK
ZTEOTIA, DIOCK	10	12	0.9	
FG Percentage	FG	Att	Pct	Field Goal Attemp
MORGAN, JR., Lamont	15	21	.714	FREDETTE, Jimme
HARTSOCK, Noah	55	89	.618	TAVERNARI, Jona
DAVIES, Brandon	45	75	.600	EMERY, Jackson
MILES, Chris	44	74	.595	HAWS, Tyler
HAWS, Tyler	76	140	.543	HARTSOCK, Noah
LOYD, JR., Michael	31	58	.534	
EMERY, Jackson	77	149	.517	Field Goals Made
ANDERSON, James	8	145	.500	FREDETTE, Jimme
FREDETTE, Jimmer	106	219	.484	EMERY, Jackson
MAGNUSSON, Logan	4	219	.444	HAWS, Tyler
	4 25		.444	•
ABOUO, Charles		58		TAVERNARI, Jona
TAVERNARI, Jonathan	73	179	.408	HARTSOCK, Noah
3-Point Percentage	3FG	Att	Pct	3-Point FG Attemp
HARTSOCK, Noah	1	1	1.000	EMERY, Jackson
MORGAN, JR., Lamont	7	9	.778	TAVERNARI, Jona
MAGNUSSON, Logan	2	3	.667	FREDETTE, Jimme
LOYD, JR., Michael	13	27	.481	HAWS, Tyler
FREDETTE, Jimmer	32	72	.444	LOYD, JR., Michae
EMERY, Jackson	47	106	.443	- ,- ,
HAWS, Tyler	13	37	.351	3-Point FG Made
TAVERNARI, Jonathan	30	86	.349	EMERY, Jackson
ABOUO, Charles	4	12	.333	FREDETTE, Jimme
ZYLSTRA, Brock	- 0	2	.000	TAVERNARI, Jona
ZTESTIA, DIOCK	0	2	.000	LOYD, JR., Michae
				HAWS, Tyler
Free Throw Percent	FG	Att	Pct	Free Throw Attem
FREDETTE, Jimmer	95	104	.913	FREDETTE, Jimme
HAWS, Tyler	54	61	.885	HAWS, Tyler
TAVERNARI, Jonathan	19	22	.864	DAVIES, Brandon
EMERY, Jackson	31	38	.816	EMERY, Jackson
HARTSOCK, Noah	17	22	.773	ABOUO, Charles
MORGAN, JR., Lamont	3	4	.750	Abooo, onanco
				Eroo Throws Made
ABOUO, Charles	24	35	.686	Free Throws Made
MILES, Chris	22	33	.667	FREDETTE, Jimme
ZYLSTRA, Brock	4	6	.667	HAWS, Tyler
MAGNUSSON, Logan	2	3	.667	DAVIES, Brandon
DAVIES, Brandon	31	50	.620	EMERY, Jackson
ANDERSON, James	6	11	.545	ABOUO, Charles

Scoring Average	G	Pts	Avg/G
FREDETTE, Jimmer	<u> </u>	339	19.9
EMERY, Jackson	18	232	12.9
HAWS, Tyler	19	219	11.5
TAVERNARI, Jonathan	19	195	10.3
HARTSOCK, Noah	19	128	6.7
DAVIES, Brandon	19	121	6.4
MILES, Chris	19	110	5.8
LOYD, JR., Michael	19	87	4.6
ABOUO, Charles	19	78	4.1
MORGAN, JR., Lamont	19	40	2.1
ANDERSON, James	18	22	1.2
ZYLSTRA, Brock	13	12	0.9
Field Goal Attempts	G	Att	Att/G
FREDETTE, Jimmer	<u> </u>	219	12.9
TAVERNARI, Jonathan	19	179	9.4
EMERY, Jackson	18	149	8.3
HAWS, Tyler	19	140	7.4
HARTSOCK, Noah	19	89	4.7
	10	00	
Field Goals Made	G	Made	Made/G
FREDETTE, Jimmer	17	106	6.2
EMERY, Jackson	18	77	4.3
HAWS, Tyler	19	76	4.0
TAVERNARI, Jonathan	19	73	3.8
HARTSOCK, Noah	19	55	2.9
3-Point FG Attempts	G	Att	Att/G
EMERY, Jackson	18	106	5.9
TAVERNARI, Jonathan	19	86	4.5
FREDETTE, Jimmer	17	72	4.2
HAWS, Tyler	19	37	1.9
LOYD, JR., Michael	19	27	1.4
3-Point FG Made	G	Made	Made/G
EMERY, Jackson	18	47	2.6
FREDETTE, Jimmer	17	32	1.9
TAVERNARI, Jonathan	19	30	1.6
LOYD, JR., Michael	19	13	0.7
HAWS, Tyler	19	13	0.7
Erec Throw Attempts	c	۸++	A++/C
Free Throw Attempts	<b>G</b>	Att	Att/G
FREDETTE, Jimmer	17	104	6.1
FREDETTE, Jimmer HAWS, Tyler	17 19	104 61	6.1 3.2
FREDETTE, Jimmer HAWS, Tyler DAVIES, Brandon	17 19 19	104 61 50	6.1 3.2 2.6
FREDETTE, Jimmer HAWS, Tyler DAVIES, Brandon EMERY, Jackson	17 19 19 18	104 61 50 38	6.1 3.2 2.6 2.1
FREDETTE, Jimmer HAWS, Tyler DAVIES, Brandon	17 19 19	104 61 50	6.1 3.2 2.6
FREDETTE, Jimmer HAWS, Tyler DAVIES, Brandon EMERY, Jackson ABOUO, Charles Free Throws Made	17 19 19 18 19 <b>G</b>	104 61 50 38 35 <b>Made</b>	6.1 3.2 2.6 2.1 1.8 Made/G
FREDETTE, Jimmer HAWS, Tyler DAVIES, Brandon EMERY, Jackson ABOUO, Charles Free Throws Made FREDETTE, Jimmer	17 19 19 18 19 <b>G</b> 17	104 61 50 38 35 <b>Made</b> 95	6.1 3.2 2.6 2.1 1.8 <b>Made/G</b> 5.6
FREDETTE, Jimmer HAWS, Tyler DAVIES, Brandon EMERY, Jackson ABOUO, Charles Free Throws Made FREDETTE, Jimmer HAWS, Tyler	17 19 19 18 19 <b>G</b> 17 19	104 61 50 38 35 <b>Made</b> 95 54	6.1 3.2 2.6 2.1 1.8 <b>Made/G</b> 5.6 2.8
FREDETTE, Jimmer HAWS, Tyler DAVIES, Brandon EMERY, Jackson ABOUO, Charles Free Throws Made FREDETTE, Jimmer HAWS, Tyler DAVIES, Brandon	17 19 18 19 <b>G</b> 17 19 19	104 61 50 38 35 <b>Made</b> 95 54 31	6.1 3.2 2.6 2.1 1.8 <b>Made/G</b> 5.6 2.8 1.6
FREDETTE, Jimmer HAWS, Tyler DAVIES, Brandon EMERY, Jackson ABOUO, Charles Free Throws Made FREDETTE, Jimmer HAWS, Tyler	17 19 19 18 19 <b>G</b> 17 19	104 61 50 38 35 <b>Made</b> 95 54	6.1 3.2 2.6 2.1 1.8 <b>Made/G</b> 5.6 2.8

## 2009-10 SEASON STATISTICS BYU Cougars Category Leaders (as of Jan 16, 2010) All games

Rebounds	G	Reb	Reb/G
TAVERNARI, Jonathan	19	93	4.9
HARTSOCK, Noah	19	92	4.8
HAWS, Tyler	19	87	4.6
EMERY, Jackson	18	74	4.1
MILES, Chris	19	66	3.5
Rebound Average	G	Reb	Avg/G
TAVERNARI, Jonathan	19	93	4.9
HARTSOCK, Noah	19	92	4.8
HAWS, Tyler	19	87	4.6
EMERY, Jackson	18	74	4.1
MILES, Chris	19	66	3.5
Offensive Rebounds	G	No.	Avg/G
HARTSOCK, Noah	19	29	1.5
HAWS, Tyler	19	27	1.4
DAVIES, Brandon	19	22	1.2
ABOUO, Charles	19	21	1.1
MILES, Chris	19	19	1.0
	-		
Defensive Rebounds	G	No.	Avg/G
TAVERNARI, Jonathan	19	84	4.4
HARTSOCK, Noah	19	63	3.3
EMERY, Jackson	18	63	3.5
HAWS, Tyler	19	60	3.2
MILES, Chris	19	47	2.5
Fouls	G	No.	Per/G
DAVIES, Brandon	19	50	2.6
EMERY, Jackson	18	46	2.6
MILES, Chris	19	43	2.3
HARTSOCK, Noah	19	39	2.1
TAVERNARI, Jonathan	19	37	1.9
Foulouts	G	No.	
TAVERNARI, Jonathan	19	1	

Assists	G	No.	Ast/G
FREDETTE, Jimmer	17	87	5.1
EMERY, Jackson	18	51	2.8
MORGAN, JR., Lamont	19	33	1.7
TAVERNARI, Jonathan	19	30	1.6
HAWS, Tyler	19	29	1.5
Steals	G	No.	Stl/G
EMERY, Jackson	18	46	2.6
FREDETTE, Jimmer	17	26	1.5
TAVERNARI, Jonathan	19	23	1.2
HAWS, Tyler	19	14	0.7
ABOUO, Charles	19	10	0.5
Blocked Shots	G	No.	Blk/G
HARTSOCK, Noah	19	26	1.4
DAVIES, Brandon	19	12	0.6
MILES, Chris	19	12	0.6
ABOUO, Charles	19	5	0.3
EMERY, Jackson	18	5	0.3
TAVERNARI, Jonathan	19	5	0.3
Minutes	G	No.	Min/G
HAWS, Tyler	19	518	27.3
FREDETTE, Jimmer	17	506	29.8
EMERY, Jackson	18	481	26.7
TAVERNARI, Jonathan	19	443	23.3
HARTSOCK, Noah	19	412	21.7
Turnovers	G	No.	TO/G
FREDETTE, Jimmer	17	49	2.9
DAVIES, Brandon	19	28	1.5
HAWS, Tyler	19	26	1.4
	19	25	1.3
LOYD, JR., Michael EMERY, Jackson	19 18	25 24	1.3 1.3

#### 2009-10 SEASON STATISTICS BYU Cougars Overall/Conference Statistics (as of Jan 16, 2010) All games

				Ove	erall Sta	tistics								Conf	erence S	tatistics	3			
SUMMARY	gp-gs	min/g	fg%	3fg%	ft%	r/g	a/g	stl	blk	pts/g	gp-gs	min/g	fg%	3fg%	ft%	r/g	a/g	stl	blk	pts/g
FREDETTE, Jimmer	17-16	29.8	.484	.444	.913	2.8	5.1	26	3	19.9	3-2	22.3	.375	.444	.800	1.3	2.7	0	0	12.0
EMERY, Jackson	18-18	26.7	.517	.443	.816	4.1	2.8	46	5	12.9	3-3	29.3	.467	.318	1.000	3.7	1.7	7	1	12.3
HAWS, Tyler	19-17	27.3	.543	.351	.885	4.6	1.5	14	4	11.5	3-3	27.7	.476	.333	.917	3.7	2.3	2	1	11.0
TAVERNARI, Jonathan	19-7	23.3	.408	.349	.864	4.9	1.6	23	5	10.3	3-0	26.3	.440	.438	.875	6.0	2.3	7	2	12.0
HARTSOCK, Noah	19-13	21.7	.618	1.000	.773	4.8	1.3	9	26	6.7	3-3	19.0	.529	.000	.833	3.3	1.3	1	5	7.7
DAVIES, Brandon	19-0	13.7	.600	.000	.620	3.2	0.3	6	12	6.4	3-0	17.3	.421	.000	.636	6.0	0.0	1	4	7.7
MILES, Chris	19-19	16.7	.595	.000	.667	3.5	1.0	8	12	5.8	3-3	17.0	.667	.000	.750	3.7	1.3	0	2	5.0
LOYD, JR., Michael	19-1	13.9	.534	.481	.522	1.2	1.2	8	2	4.6	3-0	13.7	.556	.250	.000	1.7	1.0	0	0	3.7
ABOUO, Charles	19-2	11.6	.431	.333	.686	2.8	0.8	10	5	4.1	3-0	10.7	.500	.000	.667	3.7	1.0	1	1	3.3
MORGAN, JR., Lamont	19-2	10.5	.714	.778	.750	0.8	1.7	7	0	2.1	3-1	11.3	1.000	1.000	.000	1.0	0.7	1	0	2.7
ANDERSON, James	18-0	3.8	.500	.000	.545	1.2	0.1	2	1	1.2	3-0	1.7	.000	.000	.333	0.3	0.0	0	1	0.3
ZYLSTRA, Brock	13-0	3.3	.364	.000	.667	0.8	0.2	1	1	0.9	2-0	2.5	.000	.000	.500	0.0	0.5	0	0	0.5
MAGNUSSON, Logan	14-0	4.7	.444	.667	.667	1.2	0.4	0	0	0.9	2-0	3.0	.000	.000	.500	0.5	0.5	0	0	0.5
Totals	19		.513	.420	.777	37.8	17.1	160	76	83.9	3		.471	.383	.727	39.3	15.0	20	17	78.3
Opponent	19		.386	.306	.666	31.1	10.9	122	42	61.9	3		.375	.288	.634	33.0	10.0	16	7	56.3

			Ov	erall Sta	tistics						Conf	erence S	tatistics			
SCORING	fg-fga	fg%	3fg-fga	3fg%	ft-fta	ft%	pts	pts/g	fg-fga	fg%	3fg-fga	3fg%	ft-fta	ft%	pts	pts/g
FREDETTE, Jimmer	106-219	.484	32-72	.444	95-104	.913	339	19.9	12-32	.375	4-9	.444	8-10	.800	36	12.0
EMERY, Jackson	77-149	.517	47-106	.443	31-38	.816	232	12.9	14-30	.467	7-22	.318	2-2	1.000	37	12.3
HAWS, Tyler	76-140	.543	13-37	.351	54-61	.885	219	11.5	10-21	.476	2-6	.333	11-12	.917	33	11.0
TAVERNARI, Jonathan	73-179	.408	30-86	.349	19-22	.864	195	10.3	11-25	.440	7-16	.438	7-8	.875	36	12.0
HARTSOCK, Noah	55-89	.618	1-1	1.000	17-22	.773	128	6.7	9-17	.529	0-0	.000	5-6	.833	23	7.7
DAVIES, Brandon	45-75	.600	0-0	.000	31-50	.620	121	6.4	8-19	.421	0-0	.000	7-11	.636	23	7.7
MILES, Chris	44-74	.595	0-0	.000	22-33	.667	110	5.8	6-9	.667	0-0	.000	3-4	.750	15	5.0
LOYD, JR., Michael	31-58	.534	13-27	.481	12-23	.522	87	4.6	5-9	.556	1-4	.250	0-3	.000	11	3.7
ABOUO, Charles	25-58	.431	4-12	.333	24-35	.686	78	4.1	4-8	.500	0-1	.000	2-3	.667	10	3.3
MORGAN, JR., Lamont	15-21	.714	7-9	.778	3-4	.750	40	2.1	3-3	1.000	2-2	1.000	0-0	.000	8	2.7
ANDERSON, James	8-16	.500	0-0	.000	6-11	.545	22	1.2	0-1	.000	0-0	.000	1-3	.333	1	0.3
ZYLSTRA, Brock	4-11	.364	0-2	.000	4-6	.667	12	0.9	0-0	.000	0-0	.000	1-2	.500	1	0.5
MAGNUSSON, Logan	4-9	.444	2-3	.667	2-3	.667	12	0.9	0-0	.000	0-0	.000	1-2	.500	1	0.5
Totals	563-1098	.513	149-355	.420	320-412	.777	1595	83.9	82-174	.471	23-60	.383	48-66	.727	235	78.3
Opponent	410-1062	.386	94-307	.306	263-395	.666	1177	61.9	63-168	.375	17-59	.288	26-41	.634	169	56.3

				Overa	all Statis	stics							Confere	nce Sta	tistics			
TOTALS	o-reb	d-reb	total	pf	fo	а	to	a/to	hi pts	o-reb	d-reb	total	pf	fo	а	to	a/to	hi pts
FREDETTE, Jimmer	12	36	48	16	0	87	49	1.8	49	1	3	4	1	0	8	7	1.1	21
EMERY, Jackson	11	63	74	46	0	51	24	2.1	25	2	9	11	5	0	5	5	1.0	21
HAWS, Tyler	27	60	87	32	0	29	26	1.1	20	4	7	11	3	0	7	3	2.3	12
TAVERNARI, Jonathan	9	84	93	37	1	30	24	1.3	19	1	17	18	4	0	7	3	2.3	17
HARTSOCK, Noah	29	63	92	39	0	24	11	2.2	17	4	6	10	6	0	4	2	2.0	17
DAVIES, Brandon	22	38	60	50	0	6	28	0.2	14	7	11	18	8	0	0	7	0.0	11
MILES, Chris	19	47	66	43	0	19	13	1.5	14	4	7	11	5	0	4	3	1.3	8
LOYD, JR., Michael	1	22	23	15	0	23	25	0.9	17	0	5	5	4	0	3	3	1.0	7
ABOUO, Charles	21	32	53	24	0	15	17	0.9	11	5	6	11	3	0	3	0	0.0	10
MORGAN, JR., Lamont	3	12	15	6	0	33	15	2.2	6	0	3	3	1	0	2	1	2.0	5
ANDERSON, James	9	12	21	17	0	1	4	0.3	7	0	1	1	0	0	0	0	0.0	1
ZYLSTRA, Brock	1	10	11	2	0	2	2	1.0	5	0	0	0	0	0	1	0	0.0	1
MAGNUSSON, Logan	4	13	17	2	0	5	1	5.0	6	0	1	1	1	0	1	0	0.0	1
Totals	198	520	718	329	1	325	240	1.4	110	35	83	118	41	0	45	34	1.3	91
Opponent	204	387	591	349	5	208	305	0.7	104	28	71	99	55	0	30	46	0.7	73

#### 2009-10 SEASON STATISTICS BYU Cougars Team Game-by-Game (as of Jan 16, 2010) All games

#### TEAM STATISTICS

				Total		3-Pointe	ers	Free th	rows		Rebou	nds								
Opponent	Date	Score		fg-fga	pct	3fg-fga	pct	ft-fta	pct	off	def	tot	avg	pf	а	t/o	blk	stl	pts	avg
BRADLEY BRAVES	11/13/09	70-60	W	22-55	.400	7-19	.368	19-27	.704	14	30	44	44.0	24	11	11	3	5	70	70.0
IDAHO STATE	11/17/09	87-53	W	30-64	.469	8-24	.333	19-22	.864	15	32	47	45.5	15	19	9	7	10	87	78.5
at Hawai`i	11/20/09	83-65	W	34-61	.557	6-17	.353	9-11	.818	11	16	27	39.3	19	15	10	3	11	83	80.0
SOUTHERN	11/24/09	107-51	W	42-78	.538	13-23	.565	10-11	.909	18	30	48	41.5	10	27	11	3	17	107	86.8
WEBER STATE	11/27/09	87-70	W	25-51	.490	9-16	.563	28-33	.848	8	23	31	39.4	16	12	11	3	11	87	86.8
at Utah State	12-02-09	61-71	L	21-54	.389	6-18	.333	13-17	.765	7	25	32	38.2	21	8	9	3	4	61	82.5
vs San Francisco	12/05/09	69-43	W	25-49	.510	7-17	.412	12-12	1.000	3	24	27	36.6	19	15	14	4	10	69	80.6
ARIZONA STATE	12/08/09	81-68	W	25-57	.439	8-23	.348	23-25	.920	9	26	35	36.4	18	19	6	1	6	81	80.6
at Fresno State	12/12/09	72-67	W	27-60	.450	10-27	.370	8-14	.571	10	25	35	36.2	20	17	18	4	10	72	79.7
WAGNER	12/17/09	77-61	W	28-59	.475	2-12	.167	19-30	.633	11	34	45	37.1	17	22	13	8	8	77	79.4
EASTERN WASHINGTON	12/19/09	91-34	W	34-53	.642	7-12	.583	16-22	.727	12	33	45	37.8	14	18	13	5	10	91	80.5
vs NEVADA	12/22/09	110-104	W	38-60	.633	7-15	.467	27-28	.964	7	19	26	36.8	21	19	14	1	9	110	82.9
vs Nebraska	12/23/09	88-66	W	30-49	.612	7-16	.438	21-32	.656	8	27	35	36.7	19	16	15	2	5	88	83.3
at Arizona	12/28/09	99-69	W	37-65	.569	14-25	.560	11-14	.786	11	23	34	36.5	21	22	11	2	8	99	84.4
EASTERN NEW MEXICO	01/02/10	95-49	W	35-58	.603	9-16	.563	16-20	.800	12	38	50	37.4	7	23	19	7	6	95	85.1
UNLV	01/06/10	77-73	W	25-68	.368	8-21	.381	19-24	.792	19	25	44	37.8	13	13	12	4	7	77	84.6
at UTEP	01/09/10	83-77	W	28-51	.549	6-15	.400	21-28	.750	7	32	39	37.9	27	17	22	3	10	83	84.5
at Air Force	1/13/10	67-49	W	23-48	.479	8-22	.364	13-17	.765	8	30	38	37.9	8	12	9	6	4	67	83.6
COLORADO STATE	01/16/10	91-47	W	34-58	.586	7-17	.412	16-25	.640	8	28	36	37.8	20	20	13	7	9	91	83.9
BYU Cougars		1595		563-1098	.513	149-355	.420	320-412	.777	198	520	718	37.8	329	325	240	76	160	1595	83.9
Opponents		1177		410-1062	.386	94-307	.306	263-395	.666	204	387	591	31.1	349	208	305	42	122	1177	61.9

Games played: 19 Points/game: 83.9 FG Pct: 51.3 3FG Pct: 42.0 FT Pct: 77.7 Rebounds/game: 37.8 Assists/game: 17.1 Turnovers/game: 12.6 Assist/turnover ratio: 1.4 Steals/game: 8.4 Blocks/game: 4.0

#### 2009-10 SEASON STATISTICS BYU Cougars Opponent Game-by-Game (as of Jan 16, 2010) All games

#### **OPPONENT STATISTICS**

				Total		3-Pointe	ers	Free thre	ows		Rebou	nds								
Opponent	Date	Score		fg-fga	pct	3fg-fga	pct	ft-fta	pct	off	def	tot	avg	pf	а	t/o	blk	stl	pts	avg
BRADLEY BRAVES	11/13/09	70-60	W	18-50	.360	6-17	.353	18-27	.667	10	22	32	32.0	22	12	15	2	5	60	60.0
IDAHO STATE	11/17/09	87-53	W	17-56	.304	3-9	.333	16-22	.727	12	21	33	32.5	18	8	16	1	7	53	56.5
at Hawai`i	11/20/09	83-65	W	21-53	.396	4-12	.333	19-27	.704	19	18	37	34.0	17	15	20	2	4	65	59.3
SOUTHERN	11/24/09	107-51	W	20-57	.351	4-12	.333	7-13	.538	10	18	28	32.5	13	8	22	5	8	51	57.2
WEBER STATE	11/27/09	87-70	W	24-60	.400	9-21	.429	13-19	.684	16	21	37	33.4	22	10	18	3	8	70	59.8
at Utah State	12-02-09	61-71	L	22-52	.423	4-13	.308	23-28	.821	9	28	37	34.0	19	15	9	4	5	71	61.7
vs San Francisco	12/05/09	69-43	W	16-46	.348	2-11	.182	9-19	.474	10	21	31	33.6	16	9	19	0	4	43	59.0
ARIZONA STATE	12/08/09	81-68	W	21-47	.447	8-20	.400	18-23	.783	2	25	27	32.8	19	10	12	3	2	68	60.1
at Fresno State	12/12/09	72-67	W	24-56	.429	4-15	.267	15-20	.750	9	25	34	32.9	15	15	21	2	14	67	60.9
WAGNER	12/17/09	77-61	W	22-70	.314	5-24	.208	12-20	.600	19	26	45	34.1	22	10	14	3	7	61	60.9
EASTERN WASHINGTON	12/19/09	91-34	W	13-48	.271	1-7	.143	7-16	.438	6	11	17	32.5	17	6	16	1	5	34	58.5
vs NEVADA	12/22/09	110-104	W	40-68	.588	6-13	.462	18-25	.720	14	15	29	32.2	18	14	14	1	3	104	62.2
vs Nebraska	12/23/09	88-66	W	22-52	.423	6-14	.429	16-23	.696	7	17	24	31.6	24	14	14	2	5	66	62.5
at Arizona	12/28/09	99-69	W	26-56	.464	3-17	.176	14-23	.609	11	17	28	31.4	13	11	19	2	5	69	63.0
EASTERN NEW MEXICO	01/02/10	95-49	W	20-65	.308	4-21	.190	5-11	.455	10	13	23	30.8	18	7	14	3	11	49	62.1
UNLV	01/06/10	77-73	W	29-63	.460	7-16	.438	8-12	.667	10	27	37	31.2	18	15	15	6	6	73	62.8
at UTEP	01/09/10	83-77	W	21-58	.362	8-22	.364	27-38	.711	12	18	30	31.1	21	14	16	1	13	77	63.6
at Air Force	1/13/10	67-49	W	18-54	.333	9-30	.300	4-7	.571	8	20	28	30.9	17	10	8	0	6	49	62.8
COLORADO STATE	01/16/10	91-47	W	16-51	.314	1-13	.077	14-22	.636	10	24	34	31.1	20	5	23	1	4	47	61.9
Opponents		1177		410-1062	.386	94-307	.306	263-395	.666	204	387	591	31.1	349	208	305	42	122	1177	61.9
BYU Cougars		1595		563-1098	.513	149-355	.420	320-412	.777	198	520	718	37.8	329	325	240	76	160	1595	83.9

Games played: 19 Points/game: 61.9 FG Pct: 38.6 3FG Pct: 30.6 FT Pct: 66.6 Rebounds/game: 31.1 Assists/game: 10.9 Turnovers/game: 16.1 Assist/turnover ratio: 0.7 Steals/game: 6.4 Blocks/game: 2.2

### 2009-10 SEASON STATISTICS BYU Cougars Points-Rebounds-Assists (as of Jan 16, 2010) All games

				00	01	02	04	10	12	13
Opponent	Date	Score		DAVIES, BRA	ABOUO,CHAR	MORGAN, JR,	EMERY, JACK	LOYD, JR, M	MAGNUSSON,	ZYLSTRA,BR
BRADLEY BRAVES	11/13/09	70-60	W	3-3-0	4-5-0	0-0-0	5-6-2	10-4-0	0-2-1	DNP
IDAHO STATE	11/17/09	87-53	W	2-4-1	8-6-1	2-0-0	19-7-3	6-2-2	2-3-0	0-0-0
at Hawai`i	11/20/09	83-65	W	6-1-1	2-1-0	2-1-2	11-6-2	6-0-0	0-0-0	2-0-0
SOUTHERN	11/24/09	107-51	W	8-8-0	11-3-3	4-2-7	16-3-2	6-1-2	3-5-1	2-1-0
WEBER STATE	11/27/09	87-70	W	10-4-0	5-3-1	0-0-0	15-3-1	5-0-1	0-0-0	0-0-0
at Utah State	12-02-09	61-71	L	0-0-0	5-2-0	2-1-3	8-0-0	0-0-0	0-1-0	0-0-0
vs San Francisco	12/05/09	69-43	W	4-3-0	4-2-1	5-0-3	14-4-2	0-0-0	0-1-1	0-0-0
ARIZONA STATE	12/08/09	81-68	W	2-3-1	5-0-0	0-0-1	17-5-2	2-0-2	DNP	DNP
at Fresno State	12/12/09	72-67	W	1-2-1	0-0-0	3-0-1	4-0-0	4-0-3	DNP	DNP
WAGNER	12/17/09	77-61	W	0-3-1	2-5-3	5-2-2	2-3-5	4-2-4	0-0-0	0-0-0
EASTERN WASHINGTON	12/19/09	91-34	W	12-0-0	9-2-2	1-1-2	15-7-4	3-5-4	0-2-0	2-4-0
vs NEVADA	12/22/09	110-104	W	8-3-0	2-2-0	0-0-0	25-2-3	3-0-0	DNP	DNP
vs Nebraska	12/23/09	88-66	W	14-4-0	1-0-0	0-0-1	23-8-3	3-2-0	0-0-0	0-0-0
at Arizona	12/28/09	99-69	W	6-2-0	2-0-0	0-1-1	13-7-8	0-0-0	0-0-0	0-1-0
EASTERN NEW MEXICO	01/02/10	95-49	W	8-1-0	3-8-1	6-4-7	DNP	17-0-1	6-2-1	5-5-1
UNLV	01/06/10	77-73	W	4-4-0	0-3-0	0-0-0	9-3-1	7-2-2	DNP	DNP
at UTEP	01/09/10	83-77	W	14-1-1	5-3-0	2-0-1	8-2-9	7-2-1	DNP	DNP
at Air Force	1/13/10	67-49	W	11-10-0	0-0-0	3-2-1	21-5-3	0-2-1	0-0-0	1-0-0
COLORADO STATE	01/16/10	91-47	W	8-4-0	10-8-3	5-1-1	7-3-1	4-1-0	1-1-1	0-0-1
				15	23	32	34	45	54	
Opponent	Date	Score		ANDERSON,J	HAWS,TYLER	FREDETTE,J	HARTSOCK,N	TAVERNARI,	MILES,CHRI	
BRADLEY BRAVES	11/13/09	70-60	W	0-0-0	4-7-2	25-5-4	4-2-0	13-4-0	2-3-2	
IDAHO STATE	11/17/09	87-53	W	3-2-0	9-5-6	22-3-2	6-5-2	4-6-2	4-4-0	
at Hawai`i	11/20/09	83-65	W	0-4-0	12-0-1	20-0-8	5-7-0	17-5-1	0-1-0	
SOUTHERN	11/24/09	107-51	W	4-1-0	5-4-0	12-3-10	8-5-0	14-4-1	14-5-1	
WEBER STATE	11/27/09	87-70	W	0-1-0	5-3-1	23-2-7	5-3-0	14-7-1	5-3-0	
at Utah State	12-02-09	61-71	L	0-0-0	8-3-0	19-7-2	4-4-1	4-8-1	11-5-1	
vs San Francisco	12/05/09	69-43	W	0-1-0	12-0-0	13-3-6	2-5-2	10-2-0	5-3-0	
ARIZONA STATE	12/08/09	81-68	W	DNP	17-11-3	10-4-6	13-4-0	9-5-4	6-2-0	
at Fresno State	12/12/09	72-67	W	0-0-0	17-4-1	24-3-7	9-11-0	10-4-1	0-8-3	
WAGNER	12/17/09	77-61	W	7-5-0	16-5-1	9-1-2	12-8-4	14-4-0	6-2-0	
EASTERN WASHINGTON	12/19/09	91-34	W	2-4-0	14-7-0	20-2-6	2-2-0	5-1-0	6-3-0	
vs NEVADA	12/22/09	110-104	W	0-0-0	20-3-2	33-1-6	12-6-3	2-4-3	5-3-2	
vs Nebraska	12/23/09	88-66	W	1-1-0	7-4-1	24-3-4	4-3-2	7-3-3	4-2-2	
at Arizona	12/28/09	99-69	W	2-0-0	12-3-0	49-7-9	5-5-0	2-5-2	8-2-2	
EASTERN NEW MEXICO	04/00/40	0.5 40					10.0.0	45 7 0	10.01	
	01/02/10	95-49	W	2-1-1	8-6-2	DNP	12-8-6	15-7-2	13-6-1	
UNLV	01/02/10 01/06/10	95-49 77-73	W	2-1-1 0-0-0	8-6-2 12-6-3	DNP 7-1-1	12-8-6 17-6-1	15-7-2 17-9-3	13-6-1 4-5-2	

at UTEP

at Air Force

COLORADO STATE

01/09/10

1/13/10

01/16/10

83-77 w

67-49 w

91-47 w

0-0-0

0-0-0

1-1-0

20-11-2

10-3-2

11-2-2

DNP

8-1-3

21-2-4

2-4-0

0-1-0

6-3-3

19-6-2

5-6-2

14-3-2

6-3-1

8-2-0

3-4-2

## 2009-10 SEASON STATISTICS BYU Cougars Game-by-Game Highs (as of Jan 16, 2010) All games

Opponent	Date	Score	Points	Rebounds	Assists	Steals	Blocked shots
BRADLEY BRAVES	11/13/09	70-60	25-FREDETTE, Jimm	7-HAWS, Tyler	4-FREDETTE, Jimme	2-ABOUO, Charles	1-DAVIES, Brandon ABOUO, Charles HARTSOCK, Noah
IDAHO STATE	11/17/09	87-53	22-FREDETTE, Jimm	7-EMERY, Jackson	6-HAWS, Tyler	3-FREDETTE, Jimme EMERY, Jackson	2-HAWS, Tyler HARTSOCK, Noah
at Hawai`i	11/20/09	83-65	20-FREDETTE, Jimm	7-HARTSOCK, Noah	8-FREDETTE, Jimme	3-EMERY, Jackson	1-EMERY, Jackson HARTSOCK, Noah FREDETTE, Jimmer
SOUTHERN	11/24/09	107-51	16-EMERY, Jackson	8-DAVIES, Brandon	10-FREDETTE, Jimm	5-EMERY, Jackson	1-TAVERNARI, Jonat ABOUO, Charles DAVIES, Brandon
WEBER STATE	11/27/09	87-70	23-FREDETTE, Jimm	7-TAVERNARI, Jonat	7-FREDETTE, Jimme	2-TAVERNARI, Jonat HAWS, Tyler EMERY, Jackson	1-HARTSOCK, Noah ABOUO, Charles FREDETTE, Jimmer
at Utah State	12-02-09	61-71	19-FREDETTE, Jimm			1-EMERY, Jackson FREDETTE, Jimmer HAWS, Tyler TAVERNARI, Jonat	2-HARTSOCK, Noah
vs San Francisco ARIZONA STATE	12/05/09 12/08/09		14-EMERY, Jackson 17-HAWS, Tyler EMERY, Jackson	5-HARTSOCK, Noah 11-HAWS, Tyler	6-FREDETTE, Jimme 6-FREDETTE, Jimme		2-HARTSOCK, Noah 1-TAVERNARI, Jonat
at Fresno State	12/12/09		24-FREDETTE, Jimm				2-MILES, Chris
WAGNER	12/17/09	77-61	16-HAWS, Tyler	8-HARTSOCK, Noah	5-EMERY, Jackson	2-LOYD, JR., Michael FREDETTE, Jimmer	3-HARTSOCK, Noan
EASTERN WASHINGTON	12/19/09	91-34	20-FREDETTE, Jimm	7-HAWS, Tyler EMERY, Jackson	6-FREDETTE, Jimme	3-EMERY, Jackson HAWS, Tyler	2-MILES, Chris HARTSOCK, Noah
vs NEVADA	12/22/09	110-104	1 33-FREDETTE, Jimm	6-HARTSOCK, Noah	6-FREDETTE, Jimme	3-FREDETTE, Jimme EMERY, Jackson	1-HARTSOCK, Noah
vs Nebraska	12/23/09	88-66	24-FREDETTE, Jimm	8-EMERY, Jackson	4-FREDETTE, Jimme	3-EMERY, Jackson	1-FREDETTE, Jimme HARTSOCK, Noah
at Arizona	12/28/09	99-69	49-FREDETTE, Jimm	7-EMERY, Jackson FREDETTE, Jimmer	9-FREDETTE, Jimme	2-EMERY, Jackson MILES, Chris FREDETTE, Jimmer	1-EMERY, Jackson HARTSOCK, Noah
EASTERN NEW MEXICO	01/02/10	95-49	17-LOYD, JR., Michae	8-ABOUO, Charles HARTSOCK, Noah	7-MORGAN, JR., La	2-LOYD, JR., Michael	2-MILES, Chris
UNLV	01/06/10	77-73	17-TAVERNARI, Jona HARTSOCK, Noah		3-HAWS, Tyler TAVERNARI, Jonat	2-HAWS, Tyler EMERY, Jackson	2-TAVERNARI, Jonat
at UTEP	01/09/10	83-77	20-HAWS, Tyler	11-HAWS, Tyler	9-EMERY, Jackson	4-EMERY, Jackson	2-HARTSOCK, Noah
at Air Force	1/13/10	67-49		10-DAVIES, Brandon	3-EMERY, Jackson FREDETTE, Jimmer	2-EMERY, Jackson TAVERNARI, Jonat	3-DAVIES, Brandon
COLORADO STATE	01/16/10	91-47	21-FREDETTE, Jimm	8-ABOUO, Charles	4-FREDETTE, Jimme	4-TAVERNARI, Jonat	4-HARTSOCK, Noah

### 2009-10 SEASON STATISTICS BYU Cougars Team High/Low Analysis (as of Jan 16, 2010) All games

# BYU Cougars - TEAM GAME HIGHS

POINTS	110		vs NEVADA (12/22/09)
	107		SOUTHERN (11/24/09)
	99		at Arizona (12/28/09)
	95		EASTERN NEW MEXICO (01/02/10)
	91		COLORADO STATE (01/16/10)
	91		EASTERN WASHINGTON (12/19/09)
FIELD GOALS MADE	42		SOUTHERN (11/24/09)
	38		vs NEVADA (12/22/09)
FIELD GOAL ATTEMPTS	78		SOUTHERN (11/24/09)
	68		UNLV (01/06/10)
FIELD GOAL PERCENTAGE	.642	(34-53)	EASTERN WASHINGTON (12/19/09)
	.633	(38-60)	vs NEVADA (12/22/09)
3 PT FIELD GOALS MADE	14	. ,	at Arizona (12/28/09)
	13		SOUTHERN (11/24/09)
3 PT FG ATTEMPTS	27		at Fresno State (12/12/09)
	25		at Arizona (12/28/09)
3 PT FG PERCENTAGE	.583	(7-12)	EASTERN WASHINGTON (12/19/09)
	.565	(13-23)	SOUTHERN (11/24/09)
FREE THROWS MADE	28		WEBER STATE (11/27/09)
	27		vs NEVADA (12/22/09)
FREE THROW ATTEMPTS	33		WEBER STATE (11/27/09)
	32		vs Nebraska (12/23/09)
FREE THROW PERCENTAGE	1.000	(12-12)	vs San Francisco (12/05/09)
	.964	(27-28)	vs NEVADA (12/22/09)
REBOUNDS	50		EASTERN NEW MEXICO (01/02/10)
	48		SOUTHERN (11/24/09)
ASSISTS	27		SOUTHERN (11/24/09)
	23		EASTERN NEW MEXICO (01/02/10)
STEALS	17		SOUTHERN (11/24/09)
	11		WEBER STATE (11/27/09)
	11		at Hawai`i (11/20/09)
BLOCKED SHOTS	8		WAGNER (12/17/09)
	7		COLORADO STATE (01/16/10)
	7		EASTERN NEW MEXICO (01/02/10)
	7		IDAHO STATE (11/17/09)
TURNOVERS	22		at UTEP (01/09/10)
	19		EASTERN NEW MEXICO (01/02/10)
FOULS	27		at UTEP (01/09/10)
	24		BRADLEY BRAVES (11/13/09)

### 2009-10 SEASON STATISTICS BYU Cougars High/Low Analysis (as of Jan 16, 2010) All games

# **Opponent - GAME HIGHS**

POINTS	104		vs NEVADA (12/22/09)
	77		at UTEP (01/09/10)
	73		UNLV (01/06/10)
	71		at Utah State (12-02-09)
	70		WEBER STATE (11/27/09)
FIELD GOALS MADE	40		vs NEVADA (12/22/09)
	29		UNLV (01/06/10)
FIELD GOAL ATTEMPTS	70		WAGNER (12/17/09)
	68		vs NEVADA (12/22/09)
FIELD GOAL PERCENTAGE	.588	(40-68)	vs NEVADA (12/22/09)
	.464	(26-56)	at Arizona (12/28/09)
3 PT FIELD GOALS MADE	9	()	at Air Force (1/13/10)
	9		WEBER STATE (11/27/09)
3 PT FG ATTEMPTS	30		at Air Force (1/13/10)
	24		WAGNER (12/17/09)
3 PT FG PERCENTAGE	.462	(6-13)	vs NEVADA (12/22/09)
	.438	(7-16)	UNLV (01/06/10)
FREE THROWS MADE	27	( )	at UTEP (01/09/10)
	23		at Utah State (12-02-09)
FREE THROW ATTEMPTS	38		at UTEP (01/09/10)
	28		at Utah State (12-02-09)
FREE THROW PERCENTAGE	.821	(23-28)	at Utah State (12-02-09)
	.783	(18-23)	ARIZONA STATE (12/08/09)
REBOUNDS	45		WAGNER (12/17/09)
	37		UNLV (01/06/10)
	37		at Utah State (12-02-09)
	37		WEBER STATE (11/27/09)
	37		at Hawai`i (11/20/09)
ASSISTS	15		UNLV (01/06/10)
	15		at Fresno State (12/12/09)
	15		at Utah State (12-02-09)
	15		at Hawai`i (11/20/09)
STEALS	14		at Fresno State (12/12/09)
	13		at UTEP (01/09/10)
BLOCKED SHOTS	6		UNLV (01/06/10)
	5		SOUTHERN (11/24/09)
TURNOVERS	23		COLORADO STATE (01/16/10)
	22		SOUTHERN (11/24/09)
FOULS	24		vs Nebraska (12/23/09)
	22		WAGNER (12/17/09)
	22		WEBER STATE (11/27/09)
	22		BRADLEY BRAVES (11/13/09)

### 2009-10 SEASON STATISTICS BYU Cougars High/Low Analysis (as of Jan 16, 2010) All games

# BYU Cougars - GAME LOWS

POINTS	61		at Utah State (12-02-09)
	67		at Air Force (1/13/10)
	69		vs San Francisco (12/05/09)
	70		BRADLEY BRAVES (11/13/09)
	70		at Fresno State (12/12/09)
FIELD GOALS MADE	21		at Utah State (12-02-09)
	22		BRADLEY BRAVES (11/13/09)
FIELD GOAL ATTEMPTS	48		at Air Force (1/13/10)
	49		vs San Francisco (12/05/09)
	49		vs Nebraska (12/23/09)
FIELD GOAL PERCENTAGE	.368	(25-68)	UNLV (01/06/10)
	.389	(21-54)	at Utah State (12-02-09)
3 PT FIELD GOALS MADE	.000	(21 04)	WAGNER (12/17/09)
	6		at Hawai`i (11/20/09)
	6		at Utah State (12-02-09)
	6		at UTEP (01/09/10)
3 PT FG ATTEMPTS	12		WAGNER (12/17/09)
STITUATIEMITS	12		EASTERN WASHINGTON (12/19/09)
3 PT FG PERCENTAGE	.167	(2-12)	WAGNER (12/17/09)
STITUTERCENTAGE	.333	(6-18)	at Utah State (12-02-09)
	.333	(8-24)	IDAHO STATE (11/17/09)
FREE THROWS MADE	.333	(0-24)	at Fresno State (12/12/09)
FREE THROWS MADE	9		at Hawai`i (11/20/09)
FREE THROW ATTEMPTS	11		at Hawai'i (11/20/09)
FREE THROW ATTEMPTS	11		SOUTHERN (11/24/09)
FREE THROW PERCENTAGE	.571	(8-14)	at Fresno State (12/12/09)
FREE THROW FERGENTAGE		(19-30)	WAGNER (12/17/09)
REBOUNDS	.633 26	(19-30)	vs NEVADA (12/22/09)
REBOUNDS	20 27		at Hawai`i (11/20/09)
	27		vs San Francisco (12/05/09)
ASSISTS			
A331313	8 11		at Utah State (12-02-09)
STENS			BRADLEY BRAVES (11/13/09)
STEALS	4		at Utah State (12-02-09)
	4		at Air Force (1/13/10)
BLOCKED SHOTS	1		ARIZONA STATE (12/08/09)
	1		vs NEVADA (12/22/09)
TURNOVERS	6		ARIZONA STATE (12/08/09)
	9		IDAHO STATE (11/17/09)
	9		at Utah State (12-02-09)
50111.0	9		at Air Force (1/13/10)
FOULS	7		EASTERN NEW MEXICO (01/02/10)
	8		at Air Force (1/13/10)

### 2009-10 SEASON STATISTICS BYU Cougars High/Low Analysis (as of Jan 16, 2010) All games

## **Opponent - GAME LOWS**

POINTS	34		EASTERN WASHINGTON (12/19/09)	
	43		vs San Francisco (12/05/09)	
	47		COLORADO STATE (01/16/10)	
	49		EASTERN NEW MEXICO (01/02/10)	
	49		at Air Force (1/13/10)	
FIELD GOALS MADE	13		EASTERN WASHINGTON (12/19/09)	
	16		vs San Francisco (12/05/09)	
	16		COLORADO STATE (01/16/10)	
FIELD GOAL ATTEMPTS	46		vs San Francisco (12/05/09)	
	47		ARIZONA STATE (12/08/09)	
FIELD GOAL PERCENTAGE	.271	(13-48)	EASTERN WASHINGTON (12/19/09)	
	.304	(17-56)	IDAHO STATE (11/17/09)	
3 PT FIELD GOALS MADE	1		EASTERN WASHINGTON (12/19/09)	
	1		COLORADO STATE (01/16/10)	
3 PT FG ATTEMPTS	7		EASTERN WASHINGTON (12/19/09)	
	9		IDAHO STATE (11/17/09)	
3 PT FG PERCENTAGE	.077	(1-13)	COLORADO STATE (01/16/10)	
	.143	(1-7)	EASTERN WASHINGTON (12/19/09)	
FREE THROWS MADE	4		at Air Force (1/13/10)	
	5		EASTERN NEW MEXICO (01/02/10)	
FREE THROW ATTEMPTS	7		at Air Force (1/13/10)	
	11		EASTERN NEW MEXICO (01/02/10)	
FREE THROW PERCENTAGE	.438	(7-16)	EASTERN WASHINGTON (12/19/09)	
	.455	(5-11)	EASTERN NEW MEXICO (01/02/10)	
REBOUNDS	17		EASTERN WASHINGTON (12/19/09)	
	23		EASTERN NEW MEXICO (01/02/10)	
ASSISTS	5		COLORADO STATE (01/16/10)	
	6		EASTERN WASHINGTON (12/19/09)	
STEALS	2		ARIZONA STATE (12/08/09)	
	3		vs NEVADA (12/22/09)	
BLOCKED SHOTS	0		vs San Francisco (12/05/09)	
	0		at Air Force (1/13/10)	
TURNOVERS	8		at Air Force (1/13/10)	
	9		at Utah State (12-02-09)	
FOULS	13		SOUTHERN (11/24/09)	
	13		at Arizona (12/28/09)	

### 2009-10 SEASON STATISTICS BYU Cougars Player High/Low Analysis (as of Jan 16, 2010) All games

# BYU Cougars - INDIVIDUAL GAME HIGHS

Points	49		FREDETTE, Jimmer at Arizona (12/28/09)
1 onto	-3		FREDETTE, Jimmer vs NEVADA (12/22/09)
	25		EMERY, Jackson vs NEVADA (12/22/09)
	25		FREDETTE, Jimmer vs BRADLEY BRAVES (11/13/09)
	24		FREDETTE, Jimmer vs Nebraska (12/23/09)
	24		FREDETTE, Jimmer at Fresno State (12/12/09)
Field Goals Made	16		FREDETTE, Jimmer at Arizona (12/28/09)
Tield Goals Made	11		FREDETTE, Jimmer vs NEVADA (12/22/09)
Field Goal Att.	23		FREDETTE, Jimmer at Arizona (12/28/09)
Tield Godi All.	18		FREDETTE, Jimmer vs Colorado State (01/16/10)
	18		TAVERNARI, Jonathan vs BRADLEY BRAVES (11/13/09)
FG Pct (min 5 made)	1.000	(7-7)	HAWS, Tyler vs NEVADA (12/22/09)
r a r et (min 5 made)	1.000	(6-6)	HARTSOCK, Noah vs Eastern New Mexico (01/02/10)
	1.000	(5-5)	DAVIES, Brandon vs Eastern Washington (12/19/09)
3-Point FG Made	9	(5-5)	FREDETTE, Jimmer at Arizona (12/28/09)
S-FOIRT FOIMade	5		EMERY, Jackson at Air Force (1/13/10)
			EMERY, Jackson vs NEVADA (12/22/09)
	5		
	5		EMERY, Jackson vs Arizona State (12/08/09) EMERY, Jackson vs Idaho State (11/17/09)
	5		
3-Point FG Att.	13		FREDETTE, Jimmer at Arizona (12/28/09)
0 Dt FO Dat (min 0 mode)	10	(0, 0)	EMERY, Jackson at Air Force (1/13/10)
3-Pt FG Pct (min 2 made)	1.000	(3-3)	TAVERNARI, Jonathan vs Eastern New Mexico (01/02/10)
	1.000	(2-2)	HAWS, Tyler vs Eastern Washington (12/19/09)
	1.000	(2-2)	ABOUO, Charles vs Southern (11/24/09)
	1.000	(2-2)	FREDETTE, Jimmer vs Southern (11/24/09)
	1.000	(2-2)	LOYD, JR., Michael vs Southern (11/24/09)
	1.000	(2-2)	LOYD, JR., Michael at Hawai'i (11/20/09)
	1.000	(2-2)	LOYD, JR., Michael vs BRADLEY BRAVES (11/13/09)
Free Throws Made	12		FREDETTE, Jimmer vs BRADLEY BRAVES (11/13/09)
	10		FREDETTE, Jimmer vs Weber State (11/27/09)
Free Throw Att.	14		FREDETTE, Jimmer vs BRADLEY BRAVES (11/13/09)
	10		HAWS, Tyler at UTEP (01/09/10)
	10	(	FREDETTE, Jimmer vs Weber State (11/27/09)
FT Pct (min 3 made)	1.000	(10-10)	FREDETTE, Jimmer vs Weber State (11/27/09)
	1.000	(9-9)	FREDETTE, Jimmer vs NEVADA (12/22/09)
	1.000	(8-8)	FREDETTE, Jimmer vs Arizona State (12/08/09)
	1.000	(7-7)	EMERY, Jackson vs Nebraska (12/23/09)
	1.000	(6-6)	HAWS, Tyler vs NEVADA (12/22/09)
	1.000	(6-6)	HAWS, Tyler vs Arizona State (12/08/09)
	1.000	(6-6)	FREDETTE, Jimmer at Utah State (12-02-09)
	1.000	(5-5)	DAVIES, Brandon at Air Force (1/13/10)
	1.000	(5-5)	FREDETTE, Jimmer vs Eastern Washington (12/19/09)
	1.000	(4-4)	HAWS, Tyler vs Colorado State (01/16/10)
	1.000	(4-4)	EMERY, Jackson vs NEVADA (12/22/09)
	1.000	(4-4)	TAVERNARI, Jonathan vs Arizona State (12/08/09)
	1.000	(4-4)	FREDETTE, Jimmer vs San Francisco (12/05/09)
	1.000	(4-4)	DAVIES, Brandon vs Weber State (11/27/09)
	1.000	(4-4)	HAWS, Tyler at Hawai`i (11/20/09)
	1.000	(3-3)	FREDETTE, Jimmer vs Colorado State (01/16/10)
	1.000	(3-3)	HAWS, Tyler vs Wagner (12/17/09)
Rebounds	11		HAWS, Tyler at UTEP (01/09/10)
	11		HARTSOCK, Noah at Fresno State (12/12/09)
	11		HAWS, Tyler vs Arizona State (12/08/09)

Assists	10	FREDETTE, Jimmer vs Southern (11/24/09)
	9	EMERY, Jackson at UTEP (01/09/10)
	9	FREDETTE, Jimmer at Arizona (12/28/09)
Steals	5	EMERY, Jackson vs Southern (11/24/09)
	4	TAVERNARI, Jonathan vs Colorado State (01/16/10)
	4	EMERY, Jackson at UTEP (01/09/10)
	4	EMERY, Jackson at Fresno State (12/12/09)
	4	EMERY, Jackson vs San Francisco (12/05/09)
	4	FREDETTE, Jimmer vs Southern (11/24/09)
Blocked Shots	4	HARTSOCK, Noah vs Colorado State (01/16/10)
	3	DAVIES, Brandon at Air Force (1/13/10)
	3	HARTSOCK, Noah vs Wagner (12/17/09)
Turnovers	7	FREDETTE, Jimmer at Fresno State (12/12/09)
	5	FREDETTE, Jimmer at Arizona (12/28/09)
	5	FREDETTE, Jimmer vs NEVADA (12/22/09)
	5	FREDETTE, Jimmer vs San Francisco (12/05/09)
Fouls	5	TAVERNARI, Jonathan at UTEP (01/09/10)
	4	DAVIES, Brandon vs Colorado State (01/16/10)
	4	EMERY, Jackson at UTEP (01/09/10)
	4	HARTSOCK, Noah at UTEP (01/09/10)
	4	MILES, Chris at UTEP (01/09/10)
	4	DAVIES, Brandon at UTEP (01/09/10)
	4	MILES, Chris at Arizona (12/28/09)
	4	DAVIES, Brandon at Arizona (12/28/09)
	4	DAVIES, Brandon vs Nebraska (12/23/09)
	4	EMERY, Jackson vs NEVADA (12/22/09)
	4	MILES, Chris vs NEVADA (12/22/09)
	4	HARTSOCK, Noah vs NEVADA (12/22/09)
	4	DAVIES, Brandon vs NEVADA (12/22/09)
	4	HARTSOCK, Noah vs Wagner (12/17/09)
	4	MILES, Chris vs Arizona State (12/08/09)
	4	MILES, Chris vs San Francisco (12/05/09)
	4	EMERY, Jackson at Utah State (12-02-09)
	4	MILES, Chris at Utah State (12-02-09)
	4	ABOUO, Charles at Utah State (12-02-09)
	4	EMERY, Jackson vs Weber State (11/27/09)
	4	TAVERNARI, Jonathan vs Weber State (11/27/09)
	4	EMERY, Jackson vs Idaho State (11/17/09)
	4	HAWS, Tyler vs Idaho State (11/17/09)
	4	DAVIES, Brandon vs BRADLEY BRAVES (11/13/09)
	4	EMERY, Jackson vs BRADLEY BRAVES (11/13/09)

## 2009-10 SEASON STATISTICS BYU Cougars Opponent High/Low Analysis (as of Jan 16, 2010) All games

## **OPPONENT INDIVIDUAL GAME HIGHS**

Pointo	20		Johnson Armonius NEV/ADA (19/99/00)
Points	30 24		Johnson, Armon vs NEVADA (12/22/09) WILLIS, Tre'Von vs UNLV (01/06/10)
	24		LILLARD, Damian vs Weber State (11/27/09)
	23		Glasser, Derek vs Arizona State (12/08/09)
	22		Quayle, Jared at Utah State (12-02-09)
Field Goals Made	13		Johnson, Armon vs NEVADA (12/22/09)
Field Goals Made	9		WILLIS, Tre'Von vs UNLV (01/06/10)
Field Goal Att.	21		Johnson, Armon vs NEVADA (12/22/09)
	17		WILLIAMS, Jazz vs Southern (11/24/09)
FG Pct (min 5 made)	.714	(5-7)	DIARRA, Moustapha vs San Francisco (12/05/09)
	.714	(5-7)	Mayen, Adhar at Hawai`i (11/20/09)
	.714	(5-7)	Roberts, Chris vs BRADLEY BRAVES (11/13/09)
3-Point FG Made	.714	(3-7)	Jones, Eshaunte vs Nebraska (12/23/09)
S-FOINTFG Made	4		POLK, Christian at UTEP (01/09/10)
	4		Kraemer, Ray vs NEVADA (12/22/09)
	4		Kuksiks, Rihards vs Arizona State (12/08/09)
	4		HUGHEY, Lindsey vs Weber State (11/27/09)
	4		LILLARD, Damian vs Weber State (11/27/09)
3-Point FG Att.	4 9		CULPEPPER, Randy at UTEP (01/09/10)
	8		CONRAD, Ryan vs Wagner (12/17/09)
	8		Kuksiks, Rihards vs Arizona State (12/08/09)
	8		LILLARD, Damian vs Weber State (11/27/09)
3-Pt FG Pct (min 2 made)	1.000	(2-2)	SHAW, Matt vs UNLV (01/06/10)
	.800	(4-5)	HUGHEY, Lindsey vs Weber State (11/27/09)
Free Throws Made	.000	(4-5)	Quayle, Jared at Utah State (12-02-09)
Fiee Throws Made	7		WILLIAMS, Jeremy at UTEP (01/09/10)
	7		CARACTER, Derrick at UTEP (01/09/10)
	7		Williams, Derrick at Arizona (12/28/09)
	7		Hunt, Dario vs NEVADA (12/22/09)
	7		Glasser, Derek vs Arizona State (12/08/09)
	7		Thompson, Hiram at Hawai'i (11/20/09)
Free Throw Att.	13		Quayle, Jared at Utah State (12-02-09)
Thee Throw All.	11		CARACTER, Derrick at UTEP (01/09/10)
	11		WILLIAMS, Jeremy at UTEP (01/09/10)
FT Pct (min 3 made)	1.000	(7-7)	Thompson, Hiram at Hawai`i (11/20/09)
i i i ci (min o made)	1.000	(6-6)	FORBES, Jeffrey vs Eastern Washington (12/19/09)
	1.000	(6-6)	Maniscalco, Sam vs BRADLEY BRAVES (11/13/09)
	1.000	(5-5)	George, Paul at Fresno State (12/12/09)
	1.000	(4-4)	MOULTRIE, Arnett at UTEP (01/09/10)
	1.000	(4-4)	POLK, Christian at UTEP (01/09/10)
	1.000	(4-4)	Jones, Eshaunte vs Nebraska (12/23/09)
	1.000	(4-4)	Bendall, Nate at Utah State (12-02-09)
	1.000	(3-3)	Wesley, Tai at Utah State (12-02-09)
	1.000	(3-3)	LILLARD, Damian vs Weber State (11/27/09)
	1.000	(3-3)	Warren, Andrew vs BRADLEY BRAVES (11/13/09)
Rebounds	11	(0.0)	MONROE, Demetrius vs Idaho State (11/17/09)
	10		Bendall, Nate at Utah State (12-02-09)
	10		Balocka, Petras at Hawai`i (11/20/09)
Assists	9		BELLFIELD, Oscar vs UNLV (01/06/10)
	7		WALLS,Nick vs Southern (11/24/09)
Steals	6		George, Paul at Fresno State (12/12/09)
	4		CULPEPPER, Randy at UTEP (01/09/10)
Blocked Shots	4		JASPER, Derrick vs UNLV (01/06/10)
	·		,

2	SANTEE, Darris vs UNLV (01/06/10)
2	YORK, Tommy vs Eastern New Mexico (01/02/10)
2	MORRIS, Trevor vs Weber State (11/27/09)
2	DOGGETT, Quinton vs Southern (11/24/09)
7	WILLIS, Tre'Von vs UNLV (01/06/10)
7	Seay, Sylvester at Fresno State (12/12/09)
5	STONE, Julyan at UTEP (01/09/10)
5	GRIFFIN, Laron vs Eastern Washington (12/19/09)
5	George, Paul at Fresno State (12/12/09)
5	Abbott, Ty vs Arizona State (12/08/09)
5	Bendall, Nate at Utah State (12-02-09)
	2 2 2 7 7 5 5 5 5 5