

## 2004-05 COUGAR BASKETBALL

### **EA SPORTS Maui Invitational**

#### 2004-05 BYU SCHEDULE / RESULTS

5 (Fri.) BYU-Hawaii (exhibition) 85-70 W
12 (Fri.) Calgary (exhibition) 86-52 W
22-24 EA Sports Maui Invitational in Maui,Hawaii
22 (Mon.) vs. North Carolina (ESPN2) 4 p.m.
23 (Tue.) vs. Stanford/Tennessee
24 (Wed.) vs. Texas, Louisville, Iowa or Chaminade
27 (Sat.) California 7 p.m.

#### DECEMBER

DEGEMBER		
1 (Wed.)	@ Utah State (KJZZ)	7 p.m.
4 (Sat.)	@ USC	7:30 p.m.
8 (Wed.)	Boise State	7 p.m.
11 (Sat.)	vs. Wash. St. @ Delta Center	4 p.m.
18 (Sat.)	Utah State (SWP)	7 p.m.
21 (Tue.)	North Carolina State (SWP)	7 p.m.
23 (Thu.)	@ Weber State	7 p.m.
28 (Tue.)	Southern Utah	7 p.m.
31 (Fri.)	Santa Clara	1 p.m.

#### **JANUARY**

4 (Tue.)	@ Saint Mary's	/ p.m.
8 (Sat.)	*San Diego State (SWP)	7 p.m.
11 (Tue.)	Montana State-Billings	7 p.m.
15 (Sat.)	*@ Colorado State (ESPN+)	1 p.m.
17 (Mon.)	*@ Wyoming (ESPN)	10 p.m.
22 (Sat.)	*Air Force (ABC)	11 a.m.
24 (Mon.)	*New Mexico (SWP)	8 p.m.
31 (Mon.)	*Utah (ESPN)	10 p.m.

#### **FEBRUARY**

5 (Sat.)	*@ UNLV (ESPN+)	Noon
7 (Mon.)	*@ San Diego State (SWP)	7 p.m.
12 (Sat.)	*Wyoming (SWP)	7 p.m.
14 (Mon.)	*Colorado State (SWP)	8 p.m.
19 (Sat.)	*@ New Mexico (SWP)	7 p.m.
21 (Mon.)	*@ Air Force (SWP)	7 p.m.
26 (Sat.)	*@ Utah (ESPN+)	1 p.m.

#### MARCH

5 (Sat.) \*UNLV (SWP) 7 p.m. 10-12 @ MWC Tournament, Denver (ESPN, ERT)

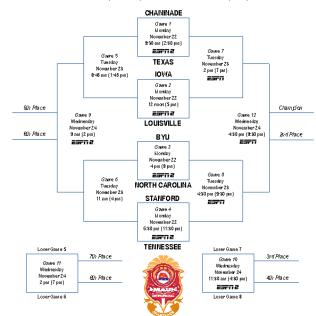
Times are local to site and subject to change

#### BYU FACES NO. 3 NORTH CAROLINA IN FIRST OF THREE GAMES AT THE MAUI INVITATIONAL

BYU opens its 2004-05 regular season Monday when it faces No. 3 North Carolina at the EA SPORTS Maui Invitational. The Cougars and Tar Heels tip off at 4 p.m. HT (7 p.m. MST) in a nationally televised contest on ESPN2 being played at Lahaina Civic Center. An annual tournament hosted by Chaminade University, the EA SPORTS Maui Invitational boasts a strong field in 2004 with No. 3 North Carolina, No. 13 Louisville, No. 15 Texas and No. 25 Stanford being joined by BYU, Tennessee, lowa and host Chaminade. The Cougars will play either Stanford or Tennessee in the second round on Tuesday.



HOSTED BY CHAMINADE UNIVERSITY November 22, 23 and 24, 2004 · Lahaina Civic Center, Diaui, HI



All games Havaiian time (Eastern time in parentheses). Game times subject to change. Home team in kottom half of brooket. Chaminade is alvays the home team.

BYU	'S PR	OJECTED STARTERS:				*2003-04 STATS			
POS	. #	NAME	HT.	WT.	YR.	HOMETOWN (LAST TEAM)	*PPG	*RPG	NOTE
F	1	Mike Hall	6-3	205	Sr.	San Bernardino, CA / Dixie State College	12.8	3.5	2004 MWC Defensive Player of the Year, All-MWC Third Team
F	41	Garner Meads	6-8	225	So.	Salt Lake City, UT / Brighton HS	4.2	2.9	Started 18 games as a redshirt freshman in 2003-04
С	52	Jared Jensen	6-9	250	Sr.	West Haven, UT / Fremont HS	3.8	2.1	2002 MWC Freshman of the Year has 58 career starts
G	20	Sam Burgess	6-3	190	So.	Alpine, UT / Snow College	-	-	Newcomer returned from two-year mission in May
G	10	Terry Nashif	5-10	165	Sr.	Vancouver, WA / Evergreen HS	1.0	1.0	Senior captian has made 7 starts over his first three seasons
BYU	OFF 1	THE BENCH:							
POS		NAME	HT.	WT.	YR.	HOMETOWN (LAST TEAM)	*PPG	*RPG	NOTE
G	2	Mike Rose	6-2	185	So.	Houston, TX/Spring Woods HS	3.9	0.7	Excellent shooter is a strong scoring threat off the bench
G/I	3	Keena Young	6-6	205	So.	Beaumont, TX / South Plains College	-	-	Transfer will factor in at the 3 position
F	4	Joshua Burgess	6-8	230	Jr.	Irvine, CA / Irvine Valley College	-	-	Sat out last season in Provo; has nice shooting touch
G	5	Joshua Reisman	6-1	180	Jr.	Mount Vernon, WA / San Jose City College	-	-	Transfer competing for minutes at the point
G	12	Brock Reichner	6-4	205	Jr.	Provo, UT / Salt Lake Community College	-	-	Walkon transfer adds size and depth to the guardline
G	13	Austin Ainge	6-2	180	So.	Gilbert, AZ / Highland HS	1.3	0.4	Good transition passer should play significant role
С	34	David Burgess	6-10	265	Fr.	Irvine, CA / Woodbridge HS	-	-	Freshman is smart post player with excellent size inside
C	43	Derek Dawes	6-11	265	So.	Salt Lake City, UT / Cottonwood HS	-	-	Redshirted last year, could play strong role in the middle
F	44	Trent Plaisted	6-11	220	Fr.	San Antonio, TX / Clark HS	-	-	Versatile freshman can take his game to the perimeter
F/0	54	Chris Miles	6-11	235	Fr.	Provo, UT / Timpview HS	-	-	Two-time 4A Utah MVP could play the 4 or 5 position
G	23	Jimmy Balderson	6-6	200	So.	Magrath, Alberta / Magrath HS	-	-	Will redshirt this season



#### BYU SERIES RECORD VS. ...

#### NORTH CAROLINA

Overall Series Record: North Carolina leads 3-0 BYU Record in Provo: N/A BYU Record at North Carolina: 0-1 BYU Record at Neutral Sites: 0-2 BYU Record Under Steve Cleveland: N/A BYU Record in Overtime Games: N/A

Longest BYU Win Streak: N/A

Longest North Carolina Win Streak: 3 (1976-present)

Largest BYU Margin of Victory: N/A

Largest UNC Margin of Victory: 32, 97-65 in 1993

Most Points Scored by BYU: 93 in 1976

Most Points Scored by North Carolina: 113 in 1976

Date	Opponent	Score	W/L
12-20-76	at North Carolina	93-113	L
12-28-77	vs. N. Carolina^	81-94	L
12-4-93	vs. N. Carolina*	65-97	L
	^Rainhow Classic		

\*Tournament of Champions (Charlotte)

#### STANFORD

Overall Series Record: BYU leads 4-1
BYU Record in Provo: 2-0
BYU Record at Stanford: 1-1
BYU Record at Neutral Sites: 1-0
BYU Record under Steve Cleveland: 1-0
Longest BYU Win Streak: 3 (1970-present)
Longest Stanford Win Streak: 1
Largest BYU Margin of Victory: 21, 85-64 in 1970
Largest Stanford Margin of Victory: 16, 94-78 in 1969
Most Points Scored by BYU: 95 in 1969
Most Points Scored by Stanford: 94 in 1969

Date	Opponent	Score	W/L
1-3-69	at Stanford	95-89	W
1-4-69	at Stanford	78-94	L
12-4-70	Stanford	70-62	W
12-5-70	Stanford	85-64	W
12-22-01	Stanford*	81-76	W
	*Las Vegas Showdown		

#### **TENNESSEE**

BYU Record in Provo: N/A
BYU Record at Tennessee: 0-2
BYU Record at Neutral Sites: N/A
BYU Record Under Steve Cleveland: N/A
BYU Record in Overtime Games: N/A
Longest BYU Win Streak: N/A
Longest BYU Win Streak: 2 (1957-present)
Largest BYU Margin of Victory: N/A
Largest Tennessee Margin of Victory: 16, 81-65 in 1980
Most Points Scored by BYU: 68 in 1957
Most Points Scored by Tennessee: 83 in 1957

Overall Series Record: Tennessee leads 2-0

Date	Opponent	Score	W/L
12-28-57	at Tennessee	68-83	L
12-20-80	at Tennessee^	65-81	L
	^Volunteer Classic		

#### **BYU GAME #1 FAST FACTS**

### BYU COUGARS (0-0) VS. NORTH CAROLINA TAR HEELS (0-0)

MONDAY, NOV. 22, 2004 LAHAINA CIVIC CENTER MAUI, HAWAII 4 p.m. HT (7 p.m. MST)

Coaches: . . . BYU, Steve Cleveland (129-87 entering eighth year; same overall)

Roy Williams (19-11 entering second season; 437-112 overall entering 17th season) Series: . . . . North Carolina leads 3-0; Last meeting in 1993 (UNC 97, BYU 65 in Charlotte, N.C.)

Web: .....Live audio is available at byucougars.com/basketball\_m/ [select 2004-05 schedule]

\*North Carolina opens its regular season Friday vs. Santa Clara in Oakland, Calif.

#### RYII AT A GLANCE

BYU coach Steve Cleveland lost the services of five of the eight players who played double-digit minutes for him a year ago, including four of his top five scorers, but his roster includes eight lettermen, six from last year's NCAA Tournament team, and adds a top-20 recruiting class. His young squad includes seven sophomores and three freshmen. While the relative youth of the BYU roster leaves some unanswered questions, the Cougars do have a good idea of what to expect from returning All-MWC guard and MWC Defensive Player of the Year Mike Hall. Joining Hall with starting experience is senior center Jared Jensen and sophomore forward Garner Meads. Senior point guard Terry Nashif has made seven starts over his career. With some talented newcomers, the Cougars have the depth and talent to develop as a team and earn a sixth straight postseason bid. The Cougars were picked fifth in the MWC poll by the league's media, but they hope to earn their fourth NCAA invite in the last five years and challenge for the MWC title.

#### **LOOKING AT NORTH CAROLINA**

North Carolina opens the season vs. Santa Clara Friday at the Pete Newell Challenge in Oakland, Calif. Predicted to place second in the Atlantic Coast Conference, the Tar Heels are ranked No. 3 in the preseason ESPN/USA Today Coaches Poll and are rated No. 4 in the Associated Press rankings. Under the direction of second-year coach Roy Williams, UNC returns all five starters for the second consecutive season and features three preseason Wooden Award candidates in junior swingman Rashad McCAnts, junior forward Sean May and junior guard Raymond Felton. With the talented trio, Williams can put on the floor ACC's leading scorer (McCants, 20.0 ppg), rebounder (May, 9.8 rpg) and assist man (Felton, 7.1 apg) from last season - the first time in ACC history that one team has had three different players lead in three categories. Also returning from last year's 19-11 NCAA team are three experienced seniors in guards Jackie Manuel and Melvin Scott as well as forward Jawad Williams. The three seniors enter the season with a combined 272 college games and 2,400 points to their credit. The Tar Heels return virtually all their production from last year as the four players lost from a year ago only conributed a total of 36 of UNC's 2,464 points. The talent on the floor is guided by one of college basketball's best coaches. Williams begins his 17th year overall in his second season at UNC. He is the winningest active coach by winning percentage in the nation and ranks fifth all-time in college basketball history with a .796 success rate (437-112 record). UNC won the Maui Invitational in its last trip in 1999.

#### LOOKING AT THE SECOND ROUND

BYU will play either No. 25 Stanford or Tennessee in the second round. A win Monday would put the Cougars in a 4:30 p.m. HT (7:30 p.m. MST) matchup on ESPN while a loss will put BYU in a 11 a.m. HT (2 p.m. MST) contest with no television coverage.

#### POTENTIAL SECOND-ROUND OPPONENT STANFORD

No. 25-ranked (coaches poll) Stanford, like North Carolina, opens the season at the Pete Newell Challenge in Oakland, Calif. The Cardinal play Bay-area foe San Francisco on Friday before heading to Hawaii. Stanford returns three starters and a total of 10 lettermen from last year's 30-2 team that won the Pac-10 title with a 17-1 record. First-year coach Trent Johnson does have some holes to fill as the team's top three scorers – Josh Childress, Matt Lottich, and Justin Davis – are gone. Johnson, who coached Nevada to the Sweet 16 last year and has a 79-74 record in six seasons, will look to preseason first-team All-Pac-10 pick Chris Hernandez to fill the void. Stanford is picked to finish third in the Pac-10 behind Arizona and Washington.

#### POTENTIAL SECOND-ROUND OPPONENT TENNESSEE

Tennessee returns all five starters and a total of nine lettermen from last year's 15-14 NIT team. The Volunteers, who have earned a postseason berth six of the last seven years, return 88 percent of their scoring and 86 percent of their rebounding from last year. Tennessee is led by senior guard Scooter McFadgon, who was fourth in the SEC in scoring at 176 ppg last year, forward Brandon Crump, who averaged 14.8 points and 6.8 rebounds last year, and guard C.J. Watson, who was second in the SEC with 5.0 assists per game while adding 11.5 points per outing. Tennessee coach Buzz Peterson will likely have freshman Chris Loften in his starting lineup. The 6-foot-3 guard was Kentucky's Mr. Basketball with a 26.7 scoring average. Peterson (North Carolina, 1986) enters his fourth year at Tennessee (47-42; 152-92 overall in nine seasons).



#### BYU SERIES RECORD VS. ...

#### **TEXAS**

Overall Series Record: BYU leads 3-2
BYU Record in Provo: 2-0
BYU Record texas: 0-2
BYU Record at Neutral Sites: 1-0
BYU Record Under Steve Cleveland: N/A
BYU Record in Overtime Games: 0-1
Last Overtime Game: BYU lost to Texas 73-76 in 1969
Longest BYU Win Streak: 2 (1974-78)
Longest Texas Win Streak: 1 (1969 and 1978)
Largest BYU Margin of Victory: 13, 63-50 in 1967
Largest Texas Margin of Victory: 39, 96-57 in 1978
Most Points Scored by BYU: 91 in 1975
Most Points Scored by Texas: 96 in 1978

Date	Opponent	Score	W/L
12-9-67	Texas	63-50	W
12-20-69	at Texas (20T)	73-76	L
11-29-74	Texas	80-72	W
12-29-75	vs. Texas^	91-86	W
12-2-78	at Texas	57-96	L
	And Dominion Classic		

#### LOUISVILLE

Overall Series Record: Louisville leads 2-1
BYU Record in Provo: N/A
BYU Record in Louisville: 0-1
BYU Record at Neutral Sites: 1-1
BYU Record at Neutral Sites: 1-1
BYU Record Under Steve Cleveland: N/A
BYU Record in Overtime Games: N/A
Longest BYU Win Streak: 1 (1994)
Longest Louisville Win Streak: 2 (1960-88)
Largest BYU Margin of Victory: 15, 75-60 in 1994
Largest Louisville Margin of Victory: 28, 95-67 in 1960
Most Points Scored by BYU: 76 in 1988
Most Points Scored by Louisville: 97 in 1988

Date	Opponent	Score	W/L
12-27-60	at Louisville	67-95	L
3-19-88	vs. Louisville#	76-97	L
12-25-94	vs. Louisville*	75-60	W
	#NCAA (Atlanta)		

\*Great Alaska Shootout

#### ΙΟΙΛΙΔ

Overall Series Record: Iowa leads 2-0
BYU Record in Provo: 0-1
BYU Record at Iowa: 0-1
BYU Record at Neutral Sites: N/A
BYU Record Under Steve Cleveland: N/A
BYU Record in Overtime Games: N/A
Longest BYU Win Streak: N/A
Longest Iowa Win Streak: 2 (1982-86)
Largest BYU Margin of Victory: N/A
Largest Iowa Margin of Victory: 11, 91-80 in 1982
Most Points Scored by BYU: 80 in 1982
Most Points Scored by Iowa: 91 in 1982

Date	Opponent	Score	W/L
11-27-82	lowa	80-91	L
12-9-86	at Iowa	75-86	L

CHAMINADE - POTENTIAL FIRST MEETING

#### **LOOKING AT THE THIRD ROUND**

BYU could face No. 13 Louisville, No. 15 Texas, lowa or host Chaminade in the third round on Wednesday. Three of the four games on Wednesday will be televised, with the title game airing on ESPN and the 3rd-4th and 5th-6th deciders appearing on ESPN2.

#### POTENTIAL THIRD-ROUND OPPONENT LOUISVILLE

Louisville returns four players with starting experience, including three starters from last year's 20-10 team in guards Taquan Dean and Larry O'Bannon and forward Francisco Garcia. Forward Ellis Myles, a three-year starter who sat out last season due to an injured knee, is also back for the Cardinals. Coach Rick Pitino's team is the favorite to win Conference USA according to the league's coaches. Louisville is ranked 13th by the in the nation by the coaches and 14th by the Associated Press. Pitino is in his fourth year at Louisville with a 64-30 record entering the team's opener at BYU-Hawaii on Saturday. Pitino is 416-154 overall entering his 19th year.

#### POTENTIAL THIRD-ROUND OPPONENT TEXAS

No. 15-ranked Texas returns three starters and six lettermen from last year's 25-8 team that finished second in the Big 12 Conference. The Longhorns finished the season ranked 10th in the coaches poll and 12 by A after advancing to the regional semifinals of the NCAA Tournament before a loss to Xavier. Returning starters include junior forward Brad Buckman, junior guard Kenton Paulino and sophomore forward P.J. Tucker. The 6-foot-5 Tucker averaged 10.4 points and 6.8 rebounds a year ago while the 6-foot-8 Buckman added 5.7 points and 4.5 rebounds from the othe forward slot. Paulino, a 6-footer, added 4.8 points last season. Coach Rick Barnes enters Friday's opener against Texas State with a 141-58 record in six years at Texas. He is entering his 18th year overall having compiled a 343-192 resume.

#### POTENTIAL THIRD-ROUND OPPONENT IOWA

lowa returns three starters and six lettermen from last year's fourth-place Big Ten finisher. The Hawkeyes earned their fourth straight postseason invite with an NIT bid last year after a 16-13 mark overall and 9-7 league record. lowa should be led by returning starters Pierre Pierce (16.1 ppg, 5.7 rpg), Jeff Horner (13 ppg, 5.3 rpg) and Greg Brunner (10.9 ppg, 8.2 rpg). Brunner was second in the Big Ten in rebounding while Pierce ranked among the scoring and defensive leaders. Horner led the Big Ten in free throw percentage while dishing out 4.2 assists per game and making 42.5 percent from long range. Pierce and Horner were both third-team All-Big Ten selections. In his sixth year, lowa coach Steve Alford has an 89-71 record entering the team's opener vs. Western Illinois on Friday. Alford is 245-148 overall in 13 years as a head coach.

#### POTENTIAL THIRD-ROUND OPPONENT CHAMINADE

Host Chaminade returns one starter among its eight returning lettermen from last year's 11-14 team. The Pacific West Conference team will look to senior Nick Frey for leadership in 2004-05. Frey is a 6-foot-9 center who averaged 11 points and 7.1 rebounds for the Silverswords last year as a starter. Chaminade is coached by Aaron Griess, who has earned a 55-51 record in his four years at the Honolulu-based school. Chaminade opened the 2004-05 season by beating Winona State University 67-64. Zack Whiting led the Swords with 18 points. Chris Nelson tallied 14 points and 6 rebounds and Chris Reaves finished with 10 points, including 6-of-7 from the free throw line. Forward Chris Powell gave the Swords a much needed spark off the bench. He scored 9 points, pulled down 9 rebounds and blocked 3 shots in just 18 minutes of play.

#### **EXPERIMENTAL RULES USED AT MAUI INVITATIONAL**

Three experimental rules will be used during the EA SPORTS Maui Invitational. BYU also competing using the rules during its exhibition wins in Provo over BYU-Hawaii and the University of Calgary. The rules, set up by the NCAA, include:

- Moving the three-point line 9 inches behind the current three-point arc to create an experimental distance of 20 feet. 6 inches.
- Widening the free throw lane by 1 1/2 feet on each side. The experimental lane will serve both as the three-second lane and the free throw lane.
- Placing a restricted-area arc two feet from the center basket ring.

#### **STARTING THE SEASON IN MAUI**

BYU and Tennessee are the only two teams who will open their seasons at the Maui Invitational. The other six teams all play once prior to beginning the tournament on Monday. Louisville does open in Hawaii but will play its first game on Saturday at BYU-Hawaii.

#### **2004 FIELD IN THE MAUI INVITATIONAL**

Six of the eight teams have played in past Maui Invitationals. North Carolina is the lone team to have won the title, winning in its last appearance in 1999. UNC has a 7-2 record in the tournament. Louisville is 3-3, BYU and Texas are 2-1 and Stanford owns a 2-4 Maui record. Host Chaminade is 4-54.



### **2004-05 BYU NUMERICAL ROSTER**

NO.	NAME	POS.	HT.	WT	YR.	HOMETO	OWN (PREVIOUS SCHOOL)
1	Mike Hall	G/F	6-3	205	Sr.	TR-1L	San Bernardino, CA / Dixie State College
2	Mike Rose	G	6-2	185	So.	1L	Houston, TX / Spring Woods HS
3	Keena Young	G/F	6-6	205	So.	TR	Beaumont, TX / South Plains College
4	Joshua Burgess	F	6-8	230	Jr.	TR-RS	Irvine, CA / Irvine Valley College
5	Josh Reisman	G	6-1	180	Jr.	TR	Mount Vernon, WA / San Jose City College
10	Terry Nashif	G	5-10	165	Sr.	3L	Vancouver, WA / Evergreen HS
12	Brock Reichner	G	6-4	205	Jr.	TR	Provo, UT / Salt Lake Community College
13	Austin Ainge	G	6-2	180	So.	RS-1L	Gilbert, AZ / Highland HS
20	Sam Burgess	G	6-3	190	So.	TR	Alpine, UT / Snow College
23	Jimmy Balderson	G	6-6	200	So.	1L	Magrath, Alberta / Magrath HS
34	David Burgess	С	6-10	265	Fr.	HS	Irvine, CA / Woodbridge HS
41	Garner Meads	F	6-8	225	So.	RS-1L	Salt Lake City, UT / Brighton HS
43	Derek Dawes	С	6-11	275	So.	1L-RS	Salt Lake City, UT / Cottonwood HS
44	Trent Plaisted	F	6-11	220	Fr.	HS	San Antonio, TX / Clark HS
52	Jared Jensen	F/C	6-9	250	Sr.	3L	West Haven, UT / Fremont HS
54	Chris Miles	F	6-11	235	Fr.	HS	Provo, UT / Timpview HS

Head Coach: Steve Cleveland , UC Irvine, 1976 Associate Head Coach: Dave Rose, Houston, 1983

Assistant Coaches: Andy Toolson, BYU, 1990; John Wardenburg, BYU, 1986

Director of Basketball Operations: Walter Roese, BYU-Hawaii, 1994

Team Trainer: Robert Ramos, BYU, 1995

#### PRONUNCIATION GUIDE

**TERRY NASHIF** 

NASH-if

TRENT PLAISTED

PLAY-sted

**BROCK REICHNER** 

RICH-ner

JOSH REISMAN

REESE-mahn

**KEENA YOUNG** 

KEY-nah

WALTER ROESE

row-EESE

ROBERT RAMOS

RAY-mus

		SEASO	N / CAREER HIGHS	
#	PLAYER	POINTS	REBOUNDS	ASSISTS
1	HALL, Mike <i>Career:</i>	- 22 vs. Weber State (2003)	– 8 vs. UVSC (2003)	- 4 (4 times) last vs. Syracuse in NCAA
2	ROSE, Michael Career:	- 26 vs. Southern Utah (2003)	- 5 vs. Western Oregon (2003)	- 6 vs. Southern Utah (2003)
3	YOUNG, Keena <i>Career:</i>	- -	- -	-
4	BURGESS, Joshua Career:	- -	- -	-
5	REISMAN, Joshua Career:	-	-	-
10	NASHIF, Terry <i>Career:</i>	- 11 at San Diego State (2003)	- 6 vs. Colorado State (2004)	- 8 vs. Idaho State at Cable Car (2003)
12	REICHNER, Brock Career:	-	-	-
13	AINGE, Austin Career:	– 6 vs. CSU (2004)	- 2 vs. San Diego State (2004)	- 2 vs. CSU (2004)
20	BURGESS, Sam Career:	_		Ī.
34	BURGESS, David Career:	-	-	-
41	MEADS, Garner Career:	- 19 vs. San Diego State (2004)	– 10 vs. Wyoming (2004)	- 1 (9 times) last vs. Syracuse in NCAA
43	DAWES, Derek <i>Career:</i>	– 6 vs. Elon College (11/21/00)	– vs. Elon College (11/21/00)	_ 2 vs. Wyoming (2/15/01)
44	PLAISTED, Trent Career:	-	-	-
52	JENSEN, Jared <i>Career:</i>	_ 20 at Air Force (2002)	- 10 (3 times-Creighton, CSUN , CSU)	– 3 at San Diego State
54	MILES, Chris Career:	-	-	-



#### **COUGAR ROSTER BREAKDOWN**

#### **STARTERS RETURNING (3)**

Mike Hall G/F Sr. 12.8 PPG, 3.5 RPG, 1.4 SPG (30 starts in 2003-04, 30 career starts) F/C Sr. 3.8 PPG, 2.1 RPG, .536 FG%

Jared Jensen (8 starts in 2003-04, 58 career starts)

Garner Meads E So 42 PPG 2.9 RPG 547 FG%

(18 starts in 2003-04, 18 career starts)

#### STARTERS LOST (4)

C 6-11 18 4 PPG 101 RPG 14 SPG Rafael Arauio (30 starts in 2003-04, 62 career starts)

Mark Bigelow E/G 6-7 13.4 PPG, 3.8 RPG, 2.8 APG (30 starts in 2003-04, 119 career starts)

G 6-3 87 PPG 3.0 RPG 4.5 APG Luiz Lemes

(30 starts in 2003-04, 30 career starts) Kevin Woodberry G 6-0 5.0 PPG, 1.9 RPG, 2.1 APG

(5 starts in 2003-04, 31 career starts)

#### LETTERWINNERS RETURNING (8)

Mike Hall G/F Sr. 12.8 PPG, 3.5 RPG, 1.4 SPG F/C Sr. 3.8 PPG, 2.1 RPG, .536 FG% Jared Jensen G Sr. 1.0 PPG, 1.0 RPG, 1.1 APG Terry Nashif Austin Ainge G So. 1.3 PPG, 0.4 RPG, 0.8 APG F So. 4.2 PPG, 2.9 RPG, .547 FG% Garner Meads Mike Rose G So. 3.9 PPG, 0.7 RPG, .459 3FG% \*Jimmy Balderson G So. 4.0 PPG, 1.5 RPG \* \*Derek Dawes C So. 1.1 ppg, 2.0 rpg

#### I FTTFRWINNERS LOST (7)

C Sr. 18.4 PPG, 10.1 RPG, 1.4 SPG Rafael Arauio Mark Bigelow F/G Sr. 13.4 PPG, 3.8 RPG, 2.8 APG G Sr. 8.7 PPG, 3.0 RPG, 4.5 APG Luiz Lemes Kevin Woodberry G Sr. 5.0 PPG, 1.9 RPG, 2.1 APG Jake Shoff F/C Sr. 2.9 PPG, 2.7 RPG, .612 FG% Ricky Bower G Sr. Missed Sr. season due to injury +Marc Roberts G 6-3 (1.7 ppg, 1.1 rpg)

+ Left team after sixth game in 2003-04

#### RETURNING 2003-04 REDSHIRTS (2)

Joshua Burgess F 6-8 Jr. TR C 6-11 So. 1L Derek Dawes

NEWCOMERS (7)

David Burgess C 6-10 Fr.

(signed out of Woodbridge HS in Irvine, Calif.) Sam Burgess

G 6-3 So.

(Transfer back from LDS Mission (Snow College) Chris Miles F 6-10 Fr.

(Signed out of Timpview HS in Provo, Utah) F 6-10 Fr. Trent Plaisted

(Signed out of Clark HS in San Antonio) Brock Reichner G 6-4 Jr.

(Walkon transferring from Salt Lake CC)

Joshua Reisman G 6-1 Jr.

(Transfer signed out of San Jose City College (Calif.)

Keena Young

(Transfer signed out of South Plains College (Texas)

#### **RETURNING FROM LDS CHURCH MISSIONS (2)**

Sam Burgess G 6-3 190 So. (Returned in May from Spokane, Wash.)

Jimmy Balderson G 6-6 200 So. 11

(Returned in August from Micronesia, Guam)

#### **BYU IN SEASON OPENERS**

BYU has a 72-30 record in season openers for a .706 winning percentage. BYU is 55-14 (.797) when opening at home, 14-14 (.500) when opening on an opponent's floor, and 3-2 (.600) when opening on a neutral floor. BYU coach Steve Cleveland is a perfect 7-0 in season openers, with a 4-0 home record, 2-0 road mark and 1-0 record on a neutral floor.

BYU in Neutral Court Season Openers...

1981 vs. Virginia at Hall of Fame Classic Lost. 63-61 1984 vs. LaSalle at Stanford Invitational Lost. 74-73 1988 vs. Northwestern at Lapchick Tournament Won, 87-78 1994 vs. Oklahoma State at Great Alaska Shootout Won, 69-59 วกกว vs. Toledo at Paradise Jam Won, 71-56

#### LAST TIME AT THE MAUI INVITATIONAL

BYU is playing in the Maui Invitational for the second time. The Cougars' first appearance in the tournament was in 1992 when BYU finished second. The Cougars came to Maui with a 5-1 record with their only loss an overtime defeat at Weber State. BYU opened the tournament on Dec. 21 with a one-point victory over Oklahoma, 76-75, and then outlasted Penny Hardaway and Memphis 73-67 in overtime to advance to the title game. The Cougars lost in the final to Duke, 89-66. The other teams to play in the event in 1992 in addition to host Chaminade were DePaul, LSU and Stanford, Russell Larson led BYU to its win over Oklahoma with 17 points and 10 rebounds while Kevin Nixon and Gary Trost added 14 points and Shane Knight contributed 11. Against Memphis, Trost scored 16, Nick Sanderson added 15, Nixon 14 and Larson 11. Hardaway went 13-of-27 from the floor, including 6-of-15 on threes to score 37 points while playing all 45 minutes. Against Duke, Larson scored 16, Trost 13 and Sanderson 11 for the . Cougars while Grant Hill totaled 27 for Duke followed by Thomas Hill with 21 adn Bobby Hurley chipped in 14 points along with his 11 assists. Grant Hill made 12-of-18 attempts from the floor. Mark Durrant, currently the game analyst for BYU radio broadcasts heard on KSL Newsradio 1160 and the BYU Radio Network, was a member of the Cougar team in 1992 when BYU last came to Maui. Having recently returned from two years of missionary service in Kentucky, Durrant was a sophomore for the Cougars. He had 2 points, 2 rebounds, 1 assist, 1 steal and 5 fouls 15 minutes vs. Oklahoma; 2 rebounds and 2 fouls in 2 minutes vs. Memphis and 2 rebounds, 1 assist, 1 block and 3 fouls in 18 minutes vs. Duke.

#### **BYU IN HAWAII**

While this is the second time for BYU to play in Maui, the Cougars have made numerous trips to Hawaii as a basketball program. As members of the Western Athletic Conference, BYU made annual trips to face the University of Hawaii in Honolulu. The Cougars have also made additional visits for tournament play over the years. BYU has played in the Rainbow Classic three times, 1970, 1977 and 1997. In addidtion to the 1992 Maui, BYU also played in the 2000 Yahoo Sports Invitational in Laie, Hawaii. In that visit - BYU's last to the Islands - BYU defeated Boise State before two tough defeats to lowa State and USC.

#### DAWES, REISMAN, BURGESS RETURN TO HAWAII

Redshirt sophomore center Derek Dawes is the only member of this year's BYU team who has competed as a Cougar in Hawaii. He was a freshman on the 2000-01 team that played in Laie at the Yahoo Sports Invitational. He played in two of the three games. He logged three minutes vs. lowa State, grabbing two rebounds and missing his only field goal attempt. He played eight minutes vs. USC, grabbing three boards, blocking one shot and again going 0-1 from the floor. Newcomer Joshua Reisman is the only member of the current BYU team who has played previously in the Maui Invitational. The junior college transfer out of San Jose City College was a redshirt freshman on the Gonzaga team that played in the 2002 Maui Invitational won by Indiana. Junior forward Joshua Reisman also returns to Hawaii. He redshirted as a freshman at BYU-Hawaii in 1999-2000

#### BYU VS. NORTH CAROLINA — IN HAWAII — THE SEQUEL

Monday's opening-round game against No. 3 North Carolina will be the second time the two teams have met in Hawaii - even though this will be ony the fourth meeting between in the overall series. North Carolina defeated BYU on Dec. 28, 1977 at the Rainbow Classic in Honolulu, 94-81 in the closest of BYU's three defeats to the Tar Heels. Forward Keith Rice led BYU with 31 points on 14-of-21 shooting from the floor while adding a Rainbow Classic record 5 steals in his 33 minutes. His roommate, freshman Danny Ainge, who was listed as "Dane" Ainge in the final box score, added 23 points from the guardline on 11-of-17 shooting while making 4 steals for the Cougars. Center Alan Taylor totaled 11 points and a team-best 8 rebounds. Tar Heel star Phil Ford equaled Rice for game-high scoring honors with 31 wile Mike O'Korn scored 25. UNC led 51-40 at the half and managed a two-point edge over the final 20 minutes for the 13point win. Both teams burned the nets as UNC shot 64.3 percent for the game, including 70 percent in the first half, while BYU made 57.1 percent of its attempts, including 60 percent in the opening half.



returning from mission; stats from 2001-02 season

<sup>\*\*</sup>redshirt last year after returning from mission, stats from 2000-01 season

#### BYU SERIES RECORD VS. 2004-05 OPPONENTS

North Carolina leads, 3-0 North Carolina

Last outing: 1993 Result: UNC 97, BYU 65 in Charlotte, N.C.

BYU leads, 4-1 Stanford Last outing: 2001

Result: BYU 81, Stanford 76 in Las Vegas

Tennessee leads, 2-0

Last outing: 1980 Result: UT 81, BYU 65 @ Tennessee

BYLLleads 3-2 Texas

Last outing: 1978 Result: UT 96, BYU 57 @ Texas

Louisville Louisville leads, 2-1

Last outing: 1994 Result: BYU 75, UL 60 in Alaska

lowa leads, 2-0 lowa

Last outing: 1986 Result: Iowa 86, BYU 75 @ Iowa

Potential First Meeting Chaminade

California California leads, 6-4

Last outing: Nov. 26, 2003 @ California Result: Cal 47, BYU 46

Utah State BYU leads, 133-87

Last outing: Dec. 23, 2003 @ USU Result: USU 76, BYU 74

USC

Last outing: Dec. 13, 2003 @ BYU

BYU 85. USC 61

Boise State BYLLleads 6-2

Last outing: Dec. 2, 2003 @ BSU

Result: BYU 75, BSU 69

Washington State

Last outing: 1998 @ WSU Result: WSU 70. BYU 69 @ WSU

North Carolina State NC State leads, 3-0 Last outing: Jan. 7, 2004 @ NC State Result: NC State 89, BYU 62

Weber State BYU leads, 19-10

Last outing: Dec. 20, 2003 @ BYU Result: BYU 86, WSU 65

Southern Utah BYU leads, 7-0

Last outing: Nov. 21, 2003 @ BYU Result: BYU 88, SUU 54

Santa Clara

BYU leads, 14-5 Last outing: Dec. 30, 2003 @ SCU Result: BYU 68, SCU 66

Saint Mary's BYU leads, 7-1 Last outing: Jan. 2, 2004 @ BYU

Result: BYU 70, SMU 55

Montana St-Billings First Meeting

San Diego State BYLLleads 38-16

Last year: split series with home wins

Last result: BYU won 83-69 in OT @ BYU

Colorado State BYI Heads 77-44

Last year: BYU swept series Last result: BYU won 79-73 @ CSU

BYUleads, 92-67 Wyomina

Last year: BYU won all three meetings Last result: BYU won 79-74 @ MWCTourney

Air Force BYU leads, 42-9

Last year: split series with home wins Last result: BYU won 67-61 @ BYU

New Mexico

Last year: split series with home wins Last result: BYU won 88-71 @ BYU

Utah Utah leads, 120-117 Last year: Utes won two of three games

Last result: Utah won 54-51 @ MWCTourney

UNIV BYU leads, 9-8

Last year: BYU swept series

Last result: BYU won 89-88 @ UNLV

#### **BYU ANNOUNCES 2004-05 SCHEDULE**

BYU Schedule Includes Maui Invitational. Delta Center Contest. Six Potential Games against Teams from the ACC and Pac-10 and a Minimum of Three ESPN or ESPN2 National Telecasts

Participating in the EA Sports Maui Invitational, a return trip to the Delta Center and six potential contests against Atlantic Coast Conference and Pac-10 Conference opponents highlight the 2004-05 BYU men's basketball schedule announced today by head coach Steve Cleveland.

BYU will play 16 potential regular-season games against teams that qualified for postseason last year, including four ranked in the top 25 of the final 2004 poll.

"This is probably as good a schedule as we've had since I've been at BYU," Cleveland said. "I think the community and students will be excited about the quality of opponents we will play. We're committed to playing great teams to help our team reach its full potential."

The Cougars will play two teams from the ACC in the same season for the first time in nearly 50 years when they face possible preseason No. 1 North Carolina to open the season at the Maui Invitational on Nov. 22 and host North Carolina State in the Marriott Center on Dec. 21. The last time BYU had a schedule with two ACC teams was the 1955-56 season when the Cougars played at both NC State and Wake Forest.

NC State's visit to Provo this year also marks the first time an ACC team will face the Cougars on their home floor. Both North Carolina and NC State finished last season ranked in the top 25 and return strong teams. The Tar Heels are one of only two teams in the nation to have three players named to the preseason John R. Wooden Award list, while the ACC runner-up Wolfpack are led by fellow Wooden Award candidate Julius Hodge, the ACC Player of the Year and a first-team All-America selection by ESPN.com.

BYU will also play a minimum of three Pac-10 teams, with a fourth Pac-10 foe, Stanford, a possible second-round opponent at the Maui Invitational. After playing North Carolina in the tournament's primetime opening-day nationally televised game on ESPN2, the Cougars will meet either the Pac-10 Champion Cardinal (30-2 last year) or the Southeastern Conference's Tennessee Volunteers in the second round. The final day will pit Texas, Louisville, lowa or host Chaminade against the Cougars.

After a well-received debut last year against Oklahoma State, the Cougars will again play a game at the Delta Center in Salt Lake City. The Cougars of Washington State will join BYU for a Dec. 11 contest on the home floor of the Utah Jazz. BYU's other games against Pac-10 opponents include the regular-season home opener against California on Nov. 27 and a road game at USC on Dec. 4.

The first of four instate games during December tips off on Dec. 1 when BYU travels to Logan for the second straight season to challenge Big West Champion Utah State. BYU and Utah State will meet twice in the same season for the first time since 1992 when the Aggies return to Provo on Dec. 18 for a rematch in the Marriott Center. The Cougars will sandwich Christmas around games against Weber State in Ogden on Dec. 23 and versus Southern Utah in Provo on Dec. 28.

Two other tough opponents will grace the Marriott Center court prior to the new year with Boise State coming to Provo on Dec. 8 and Santa Clara helping BYU close out 2004 with a Dec. 31 contest. The Broncos out of the Western Athletic Conference finished 23-10 last year, including a 2-1 NIT record, while the Broncos of the West Coast Conference finished 16-16 after losing 63-62 to top-5 ranked Gonzaga in their conference tournament semifinals.

BYU travels to California to play Saint Mary's, a 19-12 team and West Coast Conference finalist last year, on Jan. 4 prior to starting MWC action in Provo against San Diego State on Jan. 8. Before resuming its MWC schedule, the Cougars will take one more dip into non-conference play on Jan. 11 when they host Montana State-Billings. The Pacific West Conference team led NCAA Division II teams with 12.4 threes per game last year and was fourth in scoring at 93.1 points per game.

"Our preseason should create great opportunities to prepare for conference and postseason play." Cleveland said. "The Mountain West Conference is full of veteran teams returning top players. Obviously, we lost a lot of significant contributors from last year, but we plan to be competitive and compete for the conference championship. I want this team to learn to reach its full potential, to focus on being the best it can be. If we do, with this schedule, we'll have a





#### 2003-04 MWC STANDINGS

<u>Pl.</u>	<u>Team</u>	MWC	Overall
1.	Air Force	12-2	22-6
2.	BYU	10-4	21-8
3.	Utah	9-5	24-8
4.	UNLV	7-7	18-12
T5.	New Mexico	5-9	14-14
	San Diego State	5-9	14-16
T7.	Wyoming	4-10	11-17
	Colorado State	4-10	13-16

#### 2003-04 MWC PLAYERS OF THE WEEK

	PLATENS OF THE WEEK
Nov. 24	Andrew Bogut (Fr., F) Utah
Dec. 1	Aerick Sanders (Sr., F) SDSU
Dec. 8	Rafael Araujo (Sr., C) BYU
Dec. 15	Rafael Araujo (Sr., C) BYU
Dec. 22	Aerick Sanders (Sr., F) SDSU
Dec. 29	Danny Granger (Jr., F) UNM
Jan. 5	Aerick Sanders (Sr., F) SDSU
Jan. 12	Richard Chaney (So., F) Utah
Jan. 19	Nick Welch (So., C) Air Force
Jan. 26	Danny Granger (Jr., F) UNM
Feb. 2	Jay Straight (Jr., G) Wyoming
Feb. 9	J.K. Edwards (Jr., F) UNLV
Feb. 16	Mike Hall (Jr., G) BYU
	Tim Drisdom (So., G) Utah
Feb. 23	Rafael Araujo (Sr., C) BYU
Mar. 1	Jerel Blassingame (Jr., G) UNLV
Mar. 8	Odartey Blankson (Jr., F) UNLV

#### **BYU LAST YEAR VS. TOP TEAMS**

BYU defeated then No. 25 and eventual Final Four participant Oklahoma State. It was BYU's first win over a top-25 team since an 81-76 victory over No. 13 Stanford on Dec. 22, 2001 at the Las Vegas Showdown. BYU went 11-6 last year against teams that qualified for postseason the prior year (21-point win over Weber State at home; five-point win over then No. 25 and current No. 7 Oklahoma State on a neutral floor; 29-point and six-point wins over CSU; two 14point wins over Wyoming and a five-point win over the Cowboys; three-point and one-point wins over UNLV; 14point OT win over SDSU; 13-point win over Utah; two-point loss at now nationally ranked Utah State; one-point loss at Cal, 27-point loss at nationally ranked North Carolina State, four-point loss at SDSU and an eight-point setback at Utah and three-point defeat to the Utes). BYU went 12-6 in 2002-03 against teams that qualified for postseason play in 2002. BYU posted a 4-2 record last year against teams that won their conference titles the prior season.

chance to reach our goals in January and February."

After its MWC opener with SDSU, BYU takes the Front Range road swing for two television contests. The Cougars face Colorado State on Jan. 15 in the weekly MWC Game of the Week on ESPN+Plus at 1 p.m. The Wyoming Cowboys then host BYU on Jan. 17 in the first of two 10 p.m. [MST] ESPN games featuring the Cougars.

BYU hosts reigning regular-season champion Air Force on Jan. 22 and New Mexico on Jan. 24 before playing instate rival Utah on Jan. 31 in a 10 p.m. ESPN tip in the Marriott Center. After the three-game home stand, BYU travels to UNLV (Feb. 5) and San Diego State (Feb. 7), with the game in Las Vegas slated for ESPN+Plus.

Return games in Provo against Wyoming (Feb. 12) and Colorado State (Feb. 14) and road contests at New Mexico (Feb. 19) and Air Force (Feb. 21) precede BYU's rematch with Utah in Salt Lake City on Feb. 26. The Cougars and reigning MWC Tournament Champion Utes play at 1 p.m. in the featured Saturday game on ESPN+Plus.

BYU concludes the regular season against UNLV in the Marriott Center on Mar. 5. The MWC Tournament will be conducted for the second straight year at the Pepsi Center in Denver, March 10-12.

As part of preparing for its challenging schedule, BYU should receive some tougher-than-usual tests in its two exhibition games. After the Cougar Preview on Oct. 29, Cleveland will see how his young squad performs against BYU-Hawaii on Nov. 5 and the University of Calgary on Nov.

The Cougars' Division II sister school from Laie, Hawaii, won the Pacific West Conference title last year with a 23-6 record and features two former Cougars in All-American Jake Chrisman and point guard Shawn Opunui. Last year the Seasiders defeated three Division I teams with victories over Baylor, Northern Illinois and San Jose State. Calgary, meanwhile, posted a 25-11 record as one of Canada's top four teams, advancing to the semifinals of the Canadian Interuniversity Sport Championship.

"We have two challenging exhibition games, which should really help us," said Cleveland, who has seven sophomores and three freshmen on his roster in 2003-04. "I have a lot of respect for Ken Wagner and the success he has achieved at Dixie and BYU-Hawaii. In both exhibitions, we will play against two well-coached teams that have proven programs."

Including the Preview and exhibitions, Cougar fans will be able to see BYU play 17 games in the Marriott Center and one contest at the Delta Center. The regular season also includes 11 games on the road and four on a neutral floor. Three games will be nationally televised on ESPN or ESPN2 and three will be featured on ESPN+Plus. All MWC Tournament games will also be televised on either ESPN or ESPN+Plus. Additional television games are still to be determined.

BYU's schedule includes 10 teams that finished in the top three in their respective league standings, with eight finishing as either the league champion or runner-up. Seven teams played in the NCAA Tournament and five were invited to the NIT, while eight opponents achieved 20-win seasons last year. North Carolina, North Carolina State, Stanford and Texas all finished the season in the final top-25 rankings.

Nine non-conference opponents played BYU last season. The Cougars achieved a 6-3 record in those games with home wins over USC (85-61), Weber State (86-65), Saint Mary's (70-55) and Southern Utah (88-54) and road victories over Boise State (75-69) and Santa Clara (68-66). The three setbacks came on the road at California (47-46), Utah State (76-74) and North Carolina State (89-62). BYU will meet Montana State-Billings for the first time and could also have its first-ever game against Chaminade should the two schools meet at the Maui Invitational.

BYU returns six lettermen from last year's 21-9 NCAA Tournament team, including three players with starting experience in senior guard Mike Hall, senior forward/center Jared Jensen and sophomore forward Garner Meads. The Cougars will be without the services of five of the eight players who played double-digit minutes a year ago and four of the team's top five scorers, including All-American center Rafael Araujo – the No. 8 pick in the 2004 NBA Draft. Three true freshman and three junior college transfers are among the nine players on this year's roster who did not suit up last season for the Cougars.



LAST YEAR'S BYU MARGIN OF VICTORY/DEF	
<b>WINS</b> 1 point1	LOSSES
2 points	2
3 points1	1
4 points	
5 points	
7 points	
8 points	
9 points	
11 points	
12 points	
13 points	
15 points	
16-19 points	
20-24 points	(22)1 ולכו 1
30-plus points	(Ľ/)
CURRENT BYU WIN/LOSS STREAKS At home	18-0
On the road	
On a neutral floor	0-2
At home vs. Nonconference At home vs. MWC	40-0 12-0
On the road vs. Nonconference	∩-1
On the road vs. MWC	3-0
On a neutral floor vs. Nonconference On a neutral floor vs. MWC	
at regular season tournament	
at MWC Tournament	
at NCAA Tournament	
BYU'S 2003-04 RECORD WHEN	40.0
At home	5-U 5-7
On a neutral floor	
On Television	
On CBS	
On ESPN2	
On ESPN+Plus	
On ABC On SportsWest	1-U 7-3
On other local broadcast TV	1-1
On Monday	
On Tuesday	
On Thursday	1-1
On Friday	
On Saturday	
Coming off a loss	4-4
Had two or more days between last game	
Had only one day between last game	
BYU scores 100 or more points	
BYU scores between 90-99 points	
BYU scores between 80-89 points	
BYU scores between 60-69 points	4-3
BYU scores below 60 points	0-4
Opponent scores 90 or more points Opponent scores between 80-89 points	1-2
Opponent scores between 70-79 points	4-2
Opponent scores between 60-69 points Opponent scores between 50-59 points	
Opponent scores below 50 points	
BYU leads at half	16-2
Opponent leads at half	
Score tied at half	
Opponent leads with 5 min. left	8-0
Score tied with 5 minutes left	
BYU leads with 1 minute left	
Score tied with 1 minute left	2-0
Game goes into overtime	
BYU shoots 50 % or better	10-1 ר⊿.⊳
BYU out shoots opponent	18-4
Opponent out shoots BYU	3-5
BYU out rebounds opponent	1/-4 ^_^
BYU and opponent tie in rebounds	
vs. top-25 ranked opponent	1-1
vs. 2003 conference champions	4-3 11-7

#### **BYU IN MWC STATS**

BYU led all Mountain West Conference teams in field goal percentage, free throw percentage and assists in 2003-04. The Cougars rated second in scoring offense, scoring margin, rebounding margin and assist/turnover ratio. The Cougars ranked third in steals, turnover margin, rebounding defense and scoring defense. In MWC games, BYU also led all league teams in steals.

#### **COUGAR PROGRAM ACHIEVES ANOTHER 20-WIN SEASON**

Last year's 21-9 NCAA team was Steve Cleveland's fourth 20-win team in the past five years. In his seven seasons in Provo, Cleveland has rebuilt the 1-25 program he inherited into a regular conference contender and NCAA participant. Only three BYU coaches have had more 20-win seasons.

- Stan Watts had 6 seasons of 20 wins in 23 years of coaching
- Roger Reid had 6 seasons of 20 wins in 8 years of coaching
- G.Ott Romney had 5 seasons of 20 wins in 9 years of coaching

#### **FIVE STRAIGHT POSTSEASON INVITES**

BYU earned its fifth straight postseason invitation in 2003-04, including its third NCAA Tournament berth in the last four years. The Cougars earned their second consecutive NCAA at large invitation after finishing the year with the MWC's best RPI rating and strength of schedule ranking. The Cougars also had the league's top win with its victory over Big 12 Champion and NCAA Final Four participant Oklahoma State.

#### **LOOKING AT THE LAST FIVE YEARS**

Year	Overall Record	Pre-League	MWC Games	Home Games	MWC Tourney	Postseason
2003-04	21-9 (.700)	10-3 (.769)	10-4 (.714)	13-0 (1.000)	1-1 (.500)	NCAA 0-1
2002-03	23-9 (.719)	11-4 (.733)	11-3 (.786)	13-1 (.929)	1-1 (.500)	NCAA 0-1
2001-02	18-12 (.600)	10-3 (.769)	7-7 (.500)	16-0 (1.000)	0-1 (.000)	NIT 1-1
2000-01	24-9 (.727)	11-4 (.733)	10-4 (.714)	15-0 (1.000)	3-0 (1.000)	NCAA 0-1
1999-00	22-11 (.667)	11-2 (.846)	<u>7-7 (.500)</u>	14-2 (.875)	2-1 (.667)	NIT 2-1
TOTALS	108-50 (.684)	53-16 (.768)	45-25 (.643)	71-3 (.959)	7-4 (.636)	3-5 (.375)

#### **CONFERENCE TITLES**

BYU has won two regular season MWC titles (2001 and 2003) and one MWC Tournament crown (2001) during the five years of the Mountain West Conference. BYU finished second in the regular season this year and was the 2000 MWC Tournament runner-up.

#### **MWC SUCCESS**

With BYU's 10-4 conference record last year, Steve Cleveland now has the most MWC wins of any coach. He passed Wyoming's Steve McClain last season and now has 45 MWC wins compared to McClain's 41.

#### **BYU SUCCESS EVIDENT BY MWC AWARDS**

BYU players have earned 15 All-MWC honors in the five years of the league, including last year when Rafael Araujo (1st team), Mark Bigelow (2nd team) and Mike Hall (3rd team) were recognized. Two players, Mekeli Wesley in 2001 and Rafael Araujo last year, have earned MWC Player of the Year accolades, while two others, Travis Hansen in 2003 and Mike Hall last year, have been named Defensive Player of the Year Cougar coach Steve Cleveland was named MWC Coach of the Year in 2003.

#### **NONCONFERENCE SUCCESS**

BYU has had the best success of any MWC team against nonconference competition in the five years of the league. Cleveland has coached BYU to a 56-21 (.727) record against nonconference teams in the five years of the MWC, including the league's only unbeaten home nonconference record at 39-0. Overall, the Cougars have defeated 40 straight non-conference opponents in the Marriott Center since starting the streak with a 61-59 win over Utah State as a member of the WAC on Jan. 2, 1999. BYU has also achieved top nonconference wins with victories over nationally ranked opponents Oklahoma State (2003-04) and Stanford (2001-02).

#### **PLAYERS IN THE PROS**

In the past five years the BYU program has helped several players go on to professional basketball opportunities. Rafael Araujo was the No. 8 overall pick in this year's NBA draft, selected by the Toronto Raptors. Travis Hansen was the second-round pick of the Atlanta Hawks in 2003. After playing one year with the Hawks he signed a lucrative one-year contract to play in Spain. Others to play professionally over the past five years include Mekeli Wesley (Belgium), Terrell Lyday (France), Trent Whiting (Italy), Eric Nielsen (Spain) and Silester Rivers (Chile). In addition to Araujo, Mark Bigelow and Luiz Lemes joined the professional ranks overseas from last year's team.

#### **BYU TOPS MWC IN ATTENDANCE**

BYU led the Mountain West Conference in attendance and was ranked 11th nationally in home attendance after averaging 15,300 in 13 home games in 2003-04. The prior season in 2002-03, BYU averaged the 17th largest crowd in the nation overall at 14,468 and had the nation's largest percentage increase over the prior season (during the 2002 Olympic Games hosted in Salt Lake City). Last year BYU had a seasonhigh 22,718 attendance vs. Utah, the largest crowd since 1992 and the 21st largest crowd ever in the Marriott Center.

YEAR	OVERALL ATTENDANCE	PRE-LEAGUE	MWC GAMES
2003-04	15,300	13,340	16,981
2002-03	14,468	13,355	15,581
2001-02	8,630	6,810	11,043
* 1997-98	8,430	6,647	9,767





#### **BYU NCAA RESULTS**

1950 Western Regional Semis (Kansas City)

Baylor 56, BYU 55

Western Consolation (Kansas City)

BYU 83, UCLA 62

1951 West First Round (Kansas City)

BYU 68, San Jose State 61
West Regional Semifinals (Kansas City)

Kansas State 64, BYU 54

West Regional Consolation (Kansas City)

Washington 80, BYU 67

1957 West Regional Semifinals (Corvallis, Ore)

California 86, BYU 59

West Regional Consolation (Corvalis, Ore)

BYU 65. Idaho State 54

1965 West Regional Semifinals (Provo) UCLA 100, BYU 76

West Regional Consolation (Provo) Oklahoma City 112, BYU 102

1969 West First Round (Las Cruces, NM) New Mexico State 74, BYU 62

1971

West First Round (Logan, UT) BYU 91, Utah State 82 West Reg. Semifinals (Salt Lake)

UCLA 91, BYU 73

West Reg. Consolation (Salt Lake) Pacific 84, BYU 81

1972 West First Round (Pocatello, Idaho) Long Beach State 95, BYU 90

1979 West Second Round (Tuscon, Ariz.) (4) San Francisco 86 (5) BYU 63

1980 West First Round (Ogden, Utah) (6) Clemson 71 (3) BYU 66

1981 East Regional (Providence, R.I.) (6) BYU 60, (11) Princeton 51 (6) BYU 78, (3) UCLA 55

East Regional Semifinals (Atlanta) (6) BYU 51, (2) Notre Dame 50 West Regional Finals (Atlanta) (1) Virginia 74, (6) BYU 60

1984 Mideast Regional (Birmingham, Ala.) (8) BYU 84, (9) UAB 68 (1) Kentucky 93, (8) BYU 68

1987 SE First Round (Birmingham, Ala.) (7) New Orleans 83, (10) BYU 79

1988 Mideast Regional (Birmingham, Ala.) (4) BYU 98, (13) NC-Charlotte 92 (OT) (5) Louisville 97, (4) BYU 76

1990 East First Round (Hartford, Conn.) (5) Clemson 49, (12) BYU 47

1991 West First Round (Salt Lake) (10) BYU 61, (7) Virginia 48 West Second Round (Salt Lake) (2) Arizona 76, (10) BYU 61

1992 West First Round (Boise, Idaho) (7) LSU 94, (10) BYU 83

1993 Midwest First Round (Chicago) (7) BYU 80, (10) SMU 71 Midwest Second Round (Chicago) (2) Kansas 90, (7) BYU 76

1995 Midwest First Round (Memphis,Tenn) (9) Tulane 76, (8) BYU 70

2001 West First Round (San Diego, Calif.) (5) Cincinnati 84, (12) BYU 59

2003 South First Round (Spokane, Wash.) (5) Connecticut 58, (12) BYU 53

2004 Phoenix Region First Round (Denver, Colo.) (5) Syracuse 80, (12) BYU 75

#### WINNING BASKETBALL TRADITION

With its all-time record of 1471-940 (.610), BYU is No. 19 all-time in Division I victories. The Cougars rank 36th all-time in winning percentage among all Division I basketball programs. The Cougars have had 82 winning seasons in their 102 years of basketball and have made 30 postseason appearances, including 21 NCAA bids, and won 26 conference championships.

- · With its win at UNLV last year to conclude the regular season, BYU achieved its 28th 20-win season. The Cougars have averaged 20 wins every 2.7 years (BYU has played 76 seasons in which it has played at least 20 games in a season).
- · Last year was BYU coach Steve Cleveland's fourth 20-win season in his seven years in Provo since rebuilding the program from its 1-25 season in 1996-97. Cleveland has the second-highest percentage of 20 win seasons (57%) in BYU history behind Roger Reid (75%). Only three BYU coaches have had more than four seasons of 20 wins:

Stan Watts had 6 seasons of 20 wins in 23 years of coaching Roger Reid had 6 seasons of 20 wins in 8 years of coaching G.Ott Romney had 5 seasons of 20 wins in 9 years of coaching

#### CLEVELAND NO. 2 ON MARRIOTT CENTER VICTORY LIST; NO. 2 IN ALL-TIME BYU WINS ON HORIZON

Cougar head coach Steve Cleveland has guided BYU to the second-most Marriott Center wins. He needs nine more Marriott Center wins to have the most ever by a BYU coach. With his 84-18 record in the Cougars' home arena, he is currently second, having passed Frank Arnold's 81 victories with his win vs. New Mexico last year. Roger Reid has the most Marriott Center wins with 92. Ladell Andersen is fourth with 71. With a 129-87 overall record in his seven season in Provo, Cleveland is fifth on BYU's career coaching victories list but is only 24 wins from moving into second. He needs nine wins to move into fourth. He moved past Ladell Andersen (114-71 record from 1983-89) last season. Legendary Cougar coach Stan Watts has the most wins in school history with 372 triumphs from 1949-72. Ott Romney (1927-35) and Roger Reid (1989-96) both achieved 152 victories and Frank Arnold (1975-83) is currently fourth with 137 wins.

#### BYU AMONG 14 TEAMS TO HAVE PLAYER DRAFT EACH OF THE LAST TWO SEASONS

BYU is one of 14 teams to have at least one player drafted in each of the last two NBA drafts. Former BYU center Rafael Araujo was the No. 8 overall pick in the 2004 draft, being selected by the Toronto Raptors Former BYU guard Travis Hansen was the No. 37 pick overall, taken in the second round by the Atlanta Hawks in the 2003 draft. Following is the list of teams that have had a player drafted the past two seasons (number of players drafted in parenthesis): Arizona (2), BYU (2), Connecticut (3), Duke (3), Georgia (2), Gonzaga (2), Memphis (2), Minnesota (2), Missouri (2), Oregon (2), Stanford (3), Texas (2), UCLA (2), Xavier

#### **NCAA TOURNAMENT TRADITION**

BYU gained an at-large bid to the NCAA Tournament after making a solid case for entry into the annual championship field. The Cougars achieved 21 wins even though they played more games (16) away (8-8 record) from home than they did in the Marriott Center where BYU was a perfect 13-0. The Cougars finished the season strong, winning nine straight games until being upset 54-51 by Utah in the MWC Tournament semifinals. BYU had an RPI of 31 and strength of schedule rated No. 35 when selected. BYU had quality wins, including a neutral court victory over nationally ranked and Final Four qualifier Oklahoma State, the Big 12 champs.

- BYU made its 21st NCAA Tournament appearance. The Cougars have an 11-24 record in the NCAA Tournament.
- BYU coach Steve Cleveland has guided the Cougars to the NCAA Tournament three out of the last four seasons, including back-to-back appearances the last two years. In his seventh year at BYU. Cleveland has quided the Cougars to postseason play in each of the past five seasons. He has returned the Cougar program to an annual tournament participant since taking over a program that was 1-25 the season before his

BYU senior Rafael Araujo was named to the Basketball Times All-America Second Team and was an Associated Press honorable mention pick last season. Regarded as the nation's No. 2 center by Basketball Times, Araujo earned second-team honors while Connecticut center Omeka Okafor received first-team accolades and Duke center Shelden Williams was selected to the third team. Araujo led the Cougars in scoring last season at 18.4 points per game and pulled down a team-leading 10.1 boards per game, which ranks 11th nationally. He had the fourth highest combined points and rebounds averages in the nation last year. The MWC Co-Player of the Year, Araujo also topped BYU in steals (1.4 spg) and blocks (0.8 bpg) and led all MWC players in steals in league action. The 6-foot-11 280-pound native of Sao Paulo, Brazil, recorded 16 double-doubles games, the fifth best single-season total all-time at BYU, while leading the Cougars to a 21-9 record and their second straight at-large NCAA Tournament berth. Araujo was joined on the second team by Wisconsin point guard Devin Harris, North Carolina wing Rashad McCants, Providence forward Ryan Gomes, and Mississippi State forward Lawrence Roberts. Araujo is the 19th Cougar basketball player to earn All-America honors and the first since 2001 when Mekeli Wesley earned Associated Press honorable mention honors. Araujo was also named an honorable mention AP selection, as Okafor was the only center selected to the three AP teams. Araujo is the first Cougar since Mike Smith in 1988 to receive second-team honors. He recorded career highs of 32 points and 17 rebounds in BYU's win over now No. 3 Oklahoma State and finished his season with 24 points and 12 rebounds against defending national champion Syracuse in the first round of the NCAA Tournament.





Steve Cleveland is entering his eighth year at the helm of the Cougars in 2004-05. During his tenure at BYU, Cleveland has proven to be a first-rate recruiter, an excellent coach and player developer, and above all. a winner.

Cleveland has guided BYU to five straight postseason appearances and four 20-win seasons in the last five years. Only three other BYU coaches have ever achieved more 20-win seasons. He ws recognized as the Mountain West Conference's top strategist in the 2004 Street & Smith College Basketball Preview. He was honored as the MWC Coach of the Year in 2002-03,

as voted by the league's coaches and media members, after guiding BYU to a share of the MWC regular season title and a 23-9 record.

In 2003-04, Cleveland coached the Cougars to a 76-71 win over then No. 25 and 2004 Final Four team Oklahoma State in the Delta Center. The Cougars finished second in the Mountain West Conference and advanced to the NCAA Tournament before losing 80-75 to defending national champion Syracuse. In 2002-03, Cleveland's team finished 23-9 and tied for the MWC title before earning an NCAA invite. In 2001-02, Cleveland coached BYU to a win over No. 13 Stanford and advanced to the second round of the NIT despite having lost four starters and six of his top seven players from the prior season. In 2000-01, Cleveland guided BYU to its first NCAA tournament bid since 1995, its first conference regular season title since 1993 and its first conference tournament championship since 1992. While rebuilding a program that finished 1-25 before his arrival, he has posted records of 9-21, 12-16, 22-11, 24-9, 18-12, 23-9 and 21-9. The 1999-2000, 2000-2001 and 2002-03 seasons all rank among the school's best years ever in terms of wins. In fact, since BYU's first season in 1903, only five BYU teams have ever recorded more wins than the 24-9 team in 2000-01.

Cleveland has brought the magic of the Marriott Center back in Provo. BYU averaged 15,300 fans in 2003-04, including the largest crowd (22,718) since 1992, to rank 11th nationally. BYU had the nation's largest percentage increase in attendance in 2003. The Cougars owned the nation's longest homecourt victory streak for much of the 2002 and 2003 seasons until it finally ended at 44 games. BYU has won 62 of its last 63 games at home, including unbeaten seasons in 2001, 2002 and 2004.

Cleveland's teams have traditionally been prepared to play their best at the end of the season. BYU ended the 2003-04 season on a nine-game winning streak through February and March until losing in the MWC semifinal game, earning its third NCAA bid in the last four years. BYU has been to the post-

season five straight years. In 2001-02 BYU won in the first round of the NIT before losing at eventual NIT champion Memphis. In 2000-01, BYU won five straight games on the road to secure a share of the MWC regular season title and earn the automatic NCAA bid by claiming the MWC Tournament in Las Vegas. The Cougars won six of their last eight games the prior season, including two MWC tournament wins and two NIT victories. In Cleveland's first year, BYU completed a rare sweep of No. 15 New Mexico and UTEP on the road to earn a WAC tournament berth. The road sweep of New Mexico and UTEP was the first for BYU since 1990-91 and the 83-62 upset of nationally ranked New Mexico in the Pit ended the Lobos' 41-game home winning streak. In Cleveland's second season the Cougars had a blowout win over UTEP before a 90-74 conference tournament upset victory over TCU to achieve BYU's first conference tournament win since 1994.

Cleveland's teams have advanced to the finals of the MWC tournament in two of the five seasons the event has been played, winning the title in 2001.

As a recruiter, Cleveland has made a similar impact on BYU's program. Cleveland's recruits have proven they are not only committed to Cleveland's vision but also are the kind of players to help make that vision a reality in Provo. Cleveland and his staff have been able to attract top talent and develop them into better players.

Cleveland's recruits have been honored with a string of conference newcomer or major awards in their first seasons at BYU. Eight players have been honored in Cleveland's seven years as the Cougar coach, including five who have been singled out as either the conference newcomer or freshman of the year. The last two years Rafael Araujo was named the Newcomer of the Year by the conference media members in a poll conducted by the Las Vegas Review-Journal (the MWC no longer has such an award) and Mike Hall was named MWC Defensive Player of the Year. Listed below is the list of award winners in their first season at BYU.

- Mike Hall (2003-2004 Defensive Player of the Year, All-MWC Third Team)
- Rafael Araujo (2002-2003 Newcomer of the Year by MWC media poll)
- Jared Jensen (2001-2002 MWC Co-Freshman of the Year)
- Trent Whiting (2000-2001 MWC Newcomer Team, 2nd Team All-MWC)
- Terrell Lyday (1999-2000 MWC Newcomer of the Year, All-Tournament Team)
- Mark Bigelow (1998-99 WAC Freshman of the Year, Newcomer Team, 2nd Team All-WAC)
- Mekeli Wesley (1997-98 WAC Newcomer Team)
- Ron Selleaze (1997-98 WAC Newcomer of the Year, Newcomer Team, 2nd Team All-WAC)

In October 2001, Cleveland signed a multi-year contract extension with BYU. Before taking the helm with the Cougars on March 11, 1997, Cleveland compiled a 157-77 record at Fresno City College in Fresno, Calif. Cleveland was named coach of the year two times while at FCC and led the Rams to post-season playoffs in each of his seven seasons in Fresno. Cleveland coached 10 years at Fresno's Clovis West High School, compiling a 180-70 record.

#### **PLAYING CAREER**

Cleveland played college basketball at UC Irvine and was the Anteaters' MVP and leading scorer his senior season in 1975-76. Prior to attending UC Irvine, Cleveland was Fresno City College's Most Outstanding Player in 1973-74. Cleveland received a B.A. degree in social science from UC Irvine in 1976, and received a Master's in education administration from Fresno Pacific in 1979.

#### PFRSANAI

Cleveland, 52, was born in the Los Angeles area and spent most of his life in Fresno, Calif. He served a full-time mission for the Church of Jesus Christ of Latter-day Saints to England from 1971-73. Cleveland was the first head basketball or football coach at BYU to have served a church mission. Cleveland and his wife Kip have three children: sons Casey and Skyler and daughter Katie.

#### **CLEVELAND'S BYU LEDGER**

BRIGHAM YOUNG	UNIVERSI	TY				
Year	W	L	Pct.	Conf. Conf. Tour	ney	NCAA/NIT
2003-04	21	9	.700	10-4 (2nd MWC)	1-1	O-1 NCAA
2002-2003	23	9	.719	11-3 (T-1st MWC)	1-1	O-1 NCAA
2001-2002	18	12	.600	7-7 (T-4th MWC)	0-1	1-1 NIT 2000-
2001	24	9	.727	10-4 (T-1st MWC)	3-0	O-1 NCAA
1999-2000	22	11	.667	7-7 (sixth MWC)	2-1	2-1 NIT
1998-1999	12	16	.429	6-8 (fifth WAC)	1-1	
1997-1998	9	21	.300	4-10 (sixth WAC)	0-1	
Totals	129	87	.597	55-43 (.561)	8-6 (.571)	3-5 (.375)





#### MIKE HALL 6-3 • 205 • senior • guard San Bernardino, Calif.

HALL OF LATE: Averaged a team-leading 14.5 points while adding 3.5 rebounds per game in BYU's two exhibition wins ... Shot .625 from the floor, including .429 on threes ... Scored team-best 16 points in 27 minutes vs. BYU-Hawaii ... Shot 6-of-7 with 13 points in 24 minutes vs. Calgary.

WORTHY OF NOTE: A 6-foot-3 guard from San Bernardino, Calif., Hall is an MWC Player of the Year candidate as a senior ... He earned MWC Defensive Player of the Year honors and All-MWC Third Team last year ... He is BYU's top returning scorer with the departure of NBA lottery pick Rafael Araujo and four-year starter Mark Bigelow ... Hall joined BYU as a junior from Dixie

State College, where he was a first-team NJCAA All-American and Scenic West Athletic Conference and NJCAA Region 18 Player of the Year ... Hall began his college career at Pepperdine University in 2000-2001, playing 18 games for Jan van Breda Kolff in his final season coaching the Waves ... Last year filled the position vacated by graduated All-MWC guard Travis Hansen, who was selected by the Atlanta Hawks in the 2003 NBA Draft ... An unselfish, team-oriented player, Hall is an aggressive, slashing offensive scorer, solid rebounder and strong defender ... Last year he had 20 double-figure scoring games, including nine of the last 11 outings ... BYU was 15-5 when he scores in double digits ... Against Syracuse in the NCAA Tournament he had 17 points on 6-of-9 shooting, including 3-of-3 treys, while equaling his season high of 4 assists ... Against the Orangemen he not only hit from long range but had two head-turning dunks, including an ally-oop from Luiz Lemes ... He led BYU with 21 points on 8-of-10 shooting vs. Utah ... His dunk over MWC Co-Player of the Year Nick Welch of Air Force was the ESPN Play of the Day ... He had 16 points vs. New Mexico while holding Danny Granger to 9 points and 3 rebounds (Granger came in averaging 21 and 9) ... He shot 50 percent or better in 17 games .. Scored career-high 22 points vs. Weber State on 8-of-12 shooting.

PERSONAL: Born August 1982 in San Bernardino, Calif. ... parents are Clarance and Sharon Hogue ... brother Marcus Hall ... three-year-old son named Elijah Michael ... said he chose BYU because of good coaches, perfect fit for his position, good school, great community and fan support ... said the most influential people in his sports career are his stepfather and mother ... recreation management major.

				TC	πΔι			R-PTS					RERO	INDS										
Opponent	Date	GS	Min	FG	FGA	Pct	3FG	FGA	Pct	FT	FΤΑ	Pct	Off	Def	Tot	Ava	PF	FO	Α	TO	Blk	Stl	Pts	Δv
SOUTHERN UTAH UNIVERSITY	11-21-03		27	7	8	.875	1	1	1.000	1	1	1.000	5	1	6	6.0	0	0	1	2	0	2	16	16.
at California	11-26-03		26	7	13	.538	0	2	.000	3	3	1.000	1	2	3	4.5	4	0	1	1	0	2	17	16.
UTAH VALLEY STATECOLLEGE	11/29/03	*	33	7	14	.500	1	4	.250	4	5	.800	6	2	8	5.7	1	0	2	2	1	0	19	173
at BOISE STATE	12/2/03	*	26	2	4	.500	0	0	.000	3	5	.600	0	1	1	4.5	3	0	0	0	0	0	7	14.
s Oklahoma State University	12/06/03	*	24	3	8	.375	1	4	.250	3	4	.750	1	2	3	4.2	4	0	1	2	0	1	10	13.
WESTERN OREGON	12/10/03	*	30	5	9	.556	0	2	.000	3	3	1.000	5	1	6	4.5	2	0	4	2	2	1	13	13.
SOUTHERN CALIFORNIA	12/13/03	*	32	2	6	.333	1	4	.250	4	7	.571	2	1	3	4.3	1	0	3	5	0	0	9	13.
WEBER STATE UNIVERSITY	12/20/03	*	29	8	12	.667	1	3	.333	5	5	1.000	3	2	5	4.4	1	0	4	1	1	2	22	14
at Utah State	12-23-03	*	36	6	10	.600	0	3	.000	3	4	.750	1	2	3	4.2	3	0	2	4	1	2	15	14.
ıs Idaho Sta te	Dec. 29	*	35	6	9	.667	0	1	.000	3	3	1.000	3	3	6	4.4	0	0	2	4	0	2	15	14.
et Santa Clara	Dec. 30	*	34	4	8	.500	3	5	.600	2	2	1.000	1	0	1	4.1	3	0	2	6	0	0	13	14.
SAINT MARY'S COLLEGE	01/02/04	*	33	2	9	.222	1	2	.500	0	2	.000	1	3	4	4.1	1	0	3	1	1	2	5	13.
at NC State Wolfpack	01/07/04	*	32	1	4	.250	0	1	.000	2	2	1.000	0	2	2	3.9	4	0	0	2	0	0	4	12.
at SAN DIEGO STATE	01-12-04	*	31	5	11	.455	2	3	.667	3	4	.750	1	3	4	3.9	0	0	1	3	1	2	15	12.
COLORADO STATE	01/17/03	*	26	3	9	.333	1	3	.333	2	4	.500	2	2	4	3.9	3	0	0	1	0	3	9	12.
JNIV OF WYOMING	1/19/04	*	34	3	8	.375	0	2	.000	0	0	.000	2	0	2	3.8	1	0	4	1	2	2	6	12.
at Air Force	1/24/04	*	24	0	3	.000	0	0	.000	2	2	1.000	1	1	2	3.7	1	0	2	1	0	2	2	11.
at New Mexico	01-26-04	*	38	7	13	.538	2	3	.667	5	8	.625	1	1	2	3.6	2	0	3	0	0	0	21	12
at Utah	01/31/04	*	34	3	11	.273	0	2	.000	2	2	1.000	0	1	1	3.5	4	0	1	2	1	2	8	11.
UNLV	02/07/04	*	32	3	13	.231	0	2	.000	10	10	1.000	3	1	4	3.5	0	0	2	1	1	1	16	12
SAN DIEGO STATE	2/09/04	*	41	6	10	.600	0	2	.000	8	9	.889	2	3	5	3.6	2	0	2	4	0	5	20	12.
at Wyoming Cowboys	2-14-04	*	29	5	6	.833	2	3	.667	1	2	.500	0	1	1	3.5	1	0	0	3	0	1	13	12.
at Colorado Sta te	02-16-04	*	32	5	9	.556	1	4	.250	3	4	.750	2	4	6	3.6	1	0	1	2	0	2	14	12.
JNIV. OF NEW MEXICO	02/21/04	*	36	7	11	.636	1	1	1.000	1	4	.250	2	3	5	3.6	2	0	0	2	0	2	16	12.
AIR FORCE ACADEMY	02/23/04	*	32	1	4	.250	0	2	.000	5	8	.625	0	3	3	3.6	5	1	2	1	1	1	7	12.
UNIVERSITYOF UTAH	03/01/04	*	37	8	10	.800	0	0	.000	5	7	.714	0	3	3	3.6	2	0	2	0	0	2	21	12.
at UNLV	03/06/04	*	29	3	5	.600	1	2	.500	5	6	.833	1	1	2	3.5	4	0	2	3	1	0	12	12.
s Wyoming	03-11-04	*	33	3	10	.300	1	4	.250	6	8	.750	2	2	4	3.5	2	0	2	0	0	2	13	12.
s Utah	03-12-04	*	37	3	9	.333	1	1	1.000	2	5	.400	0	3	3	3.5	1	0	1	1	0	0	9	12.
s Syracuse	03-18-04	*	31	6	9	.667	3	3	1.000	2	5	.400	0	2	2	3.5	2	0	4	1	1	1	17	12.

#### BYU CAREER HIGHS:

FG MADE: 8 vs. Weber St., vs. Utah (2004) FG ATT: 14 vs. UVSC (2004) FG%: 875 (7-8) vs. SUU (2004) 3FG MADE: 3 at SOU, vs. Syracuse (2004) 3FG ATT: 5 at SOU (2004) 3FG%: 1,000 (33) vs. Syracuse

POINTS: 22 vs. Weber St. (2004).


FT MADE: 10 vs. UNI.V (2004) FT ATT: 10 vs. UNI.V (2004) FT %: 1,000 (10-10) vs. UNI.V (2004)

REB: 8 vs. LVSC (2004)
ASSISTS: 4 (4 times) last vs.
Syracuse (2004)
STEALS: 5 vs. SDSU (2004)
BLOCKS: 2 vs. WOU, vs.
Wyoming (2004)
MINUTES: 41 vs. SDSU (2004)

#### **HALL YEAR-BY-YEAR STATS**

YEAR GP GS MIN FTA TOT AVG AVG FG FGA PCT 3FG FGA PCT FT PCT OFF DEF PF FO A AVG TO BLK STL PTS AVG 2003-04 131 265





JARED JENSEN
6-9 • 250 • senior • forward/center
West Haven, Utah

**JENSEN OF LATE**: Averaged 10 points and 4.5 rebounds in BYU's two exhibition wins ... Shot .583 from the floor ... Scored 10 points in both games, logging only 14 minutes vs. BYU-Hawaii and 16 minutes vs. Calgary.

WORTHY OF NOTE: Jensen is an all-conference candidate who will play a much larger role as a senior with the departure of NBA lottery pick Rafael Araujo ... Jensen has played power forward much of the past two years with Araujo in the lineup but Jensen now has the opportunity to return to his more natural position at center ... He made 58 starts over his first three seasons ... Jensen earned All-MWC honorable mention in 2002-03 and MWC Co-Freshman of the Year honors in 2001-02 when he finished first in the Mountain West Conference with a team-leading 59.1 field goal percentage (sixth

single-season best percentage in school history) ... A talented offensive player in the low-post, he can receive almost any entry pass with exceptionally soft hands ... He came to the Cougars as the most prized high school recruit from the state of Utah, earning the 2001 Deseret News Mr. Basketball Award, scoring 25.8 points and pulling down 13 rebounds per game at Fremont High School ... A smart player with a total understanding of the BYU's defensive scheme, he also finishes well when given the opportunity, shooting 58 percent from the floor for his career ... Last year Jensen appeared in 27 of 30 games, with 8 starts, and averaged 3.8 points and 2.1 rebounds while shooting .536 from the floor and .724 from the line in 12.1 minutes per game ... After missing three games – all BYU losses – due to a back sprain he suffered against Wyoming in Provo, Jensen returned and BYU went on a nine-game winning streak to finish the regular season with a second-place MWC placement ... The depth and defense he provided in the post with contributions not always evident on a stat sheet were demonstrated as BYU went 10-1 in MWC games with Jensen suited up and and 0-3 without him ... He made several big buckets with 6 points and 4 rebounds in only eight minutes at UNLV in the regular season finale ... He went 14-17 (.824) from the line in MWC games ... He missed the first game of his career at Air Force after playing in 78 straight games for BYU, including 58 starts ... In part due to his recovery from an earlier hand injury and then his back, he saw more limited playing time as a junior, logging more than 20 minutes in a game only three times after averaging 20 minutes or better his first two years ... He played 22 minutes vs. CSU in Provo, scoring 8 points and equaling a career high with a game-high 10 rebounds.

PERSONAL: Born March 1983 in Ogden, Utah ... parents are Arnold and Ruth Jensen ... married Shaylee P. Jensen in April 2004 in the Logan Temple ... started as a young child playing basketball with his parents ... recruited by Stanford, Utah, Weber State ... construction management major.

Jared Jensen – 200	03-04 Ga	m	e-b	y-G	an	16																		
Opponent	Date	GS	Min	FG	FGA	Pct	3FG	FGA	Pct	FT	FTA	Pct	Off	Def	Tot	Avg	PF	FO	Α	TO	Blk	Stl	Pts	Avg
SOUTHERN UTAH UNIVERSITY	11-21-03	*	16	1	1	1.000	0	0	.000	2	3	.667	0	2	2	2.0	1	0	0	1	0	0	4	4.0
at California	11-26-03	*	21	0	2	.000	0	0	.000	4	4	1.000	1	1	2	2.0	4	0	0	2	1	0	4	4.0
UTAH VALLEY STATE COLLEGE	11/29/03		16	0	0	.000	0	0	.000	2	2	1.000	0	1	1	1.7	2	0	1	1	1	0	2	3.3
at BOISE STATE	12/2/03		8	3	4	.750	0	0	.000	2	2	1.000	1	0	1	1.5	1	0	0	1	0	0	8	4.5
vs Oklahoma Sta te University	12/06/03		5	0	0	.000	0	0	.000	1	2	.500	0	0	0	1.2	0	0	0	1	0	0	1	3.8
WESTERN OREGON	12/10/03		12	2	3	.667	0	0	.000	1	2	.500	1	0	1	1.2	0	0	0	0	0	0	5	4.0
SOUTHERN CALIFORNIA	12/13/03	*	16	1	3	.333	0	0	.000	1	2	.500	0	3	3	1.4	3	0	1	0	1	0	3	3.9
WEBER STATE UNIVERSITY	12/20/03	*	23	1	3	.333	0	0	.000	1	2	.500	1	3	4	1.8	4	0	0	1	0	0	3	3.8
at Utah State	12-23-03	*	12	5	7	.714	0	0	.000	0	1	.000	1	0	1	1.7	3	0	0	0	1	0	10	4.4
vs Idaho State	Dec. 29	*	17	2	3	.667	0	0	.000	3	5	.600	1	0	1	1.6	3	0	1	2	0	1	7	4.7
at Santa Clara	Dec. 30		14	3	5	.600	0	0	.000	0	0	.000	1	1	2	1.6	5	1	0	0	0	0	6	4.8
SAINT MARY'SCOLLEGE	01/02/04	*	15	0	1	.000	0	0	.000	3	4	.750	1	0	1	1.6	4	0	0	1	1	0	3	4.7
at NC State Wolfpack	01/07/04	*	7	1	1	1.000	0	0	.000	2	2	1.000	1	1	2	1.6	3	0	0	2	0	0	4	4.6
at SAN DIEGO STATE	01-12-04		11	1	5	.200	0	0	.000	0	0	.000	0	1	1	1.6	2	0	0	0	0	0	2	4.4
COLORADO STATE	01/17/03		22	2	4	.500	0	0	.000	4	5	.800	2	8	10	2.1	4	0	0	4	0	1	8	4.7
UNIV OF WYOMING	1/19/04		9	2	3	.667	0	0	.000	0	0	.000	0	1	1	2.1	1	0	0	0	0	0	4	4.6
at Air Force	1/24/04		NP - In	jury																				
at New Mexico	1/26/04		NP - In	jury																				
at Utah	1/31/04		NP - In	jury																				
UNLV	02/07/04		8	1	1	1.000	0	0	.000	0	0	.000	1	2	3	2.1	2	0	0	1	1	0	2	4.5
SAN DIEGO STATE	2/09/04		13	0	1	.000	0	0	.000	0	0	.000	1	2	3	2.2	2	0	0	0	0	0	0	4.2
at Wyoming Cowboys	2-14-04		10	0	0	.000	0	0	.000	2	2	1.000	1	0	1	2.1	2	0	0	1	0	0	2	4.1
at Colorado State	02-16-04		10	1	2	.500	0	0	.000	4	4	1.000	1	1	2	2.1	2	0	1	1	0	0	6	4.2
UNIV. OF NEW MEXICO	02/21/04		9	0	0	.000	0	0	.000	3	4	.750	0	2	2	2.1	2	0	0	0	0	0	3	4.1
AIR FORCE ACADEMY	02/23/04		5	0	0	.000	0	0	.000	1	2	.500	1	1	2	2.1	1	0	0	2	0	0	1	4.0
UNIVERSITYOF UTAH	03/01/04		7	0	1	.000	0	0	.000	0	0	.000	0	1	1	2.0	0	0	0	0	0	0	0	3.8
at UNLV	03/06/04		8	2	3	.667	0	0	.000	2	4	.500	2	2	4	2.1	1	0	0	2	0	0	6	3.9
vs Wyoming	03-11-04		12	0	1	.000	0	0	.000	4	6	.667	0	3	3	2.2	2	0	0	0	1	0	4	3.9
vs Utah	03-12-04		9	2	2	1.000	0	0	.000	0	0	.000	2	0	2	2.2	0	0	1	0	1	0	4	3.9
vs Syracuse	03-18-04		13	0	0	.000	0	0	.000	0	0	.000	0	2	2	2.1	4	0	0	1	0	0	0	3.8
Totals		8	328	30	56	.536	0	0	.000	42	58	.724	20	38	58	2.1	58	1	5	24	8	2	102	3.8


#### **CAREER HIGHS:**

FG ATT: 10 (3 times) last at UNM FG%: 1.000 (6-6) vs. Rice 3FG MADE: -3FG ATT: -3FG%: -FT MADE: 9 vs. SDSU FT ATT: 12 vs. SDSU FT %: 1.000 (8-8) vs. AFA. at CSU (2002) REB: 10 vs. CSU (2004), Creighton, CSUN (2002) ASSISTS: 3 at San Diego State STEALS: 2 (5 times) last vs. CSU BLOCKS: 2 (four times) MINUTES: 32 (3 times) last at UNLV (2002-03)

POINTS: 20 at Air Force (2002) FG MADE: 7 at UNM

JENSEN YEAI	R-BY	YEA	R STA	TS																						
YEAR	GP	GS	MIN	AVG	FG	FGA	PCT	3FG	FGA	PCT	FT	FTA	PCT	OFF	DEF	TOT	AVG	PF	FO	A	AVG	TO	BLK	STL	PTS	AVG
2001-02	30	25	599	20.0	88	149	.591	0	0	.000	82	97	.845	50	56	106	3.5	73	3	6	0.2	27	13	18	258	8.6
2002-03	32	25	693	21.7	81	141	.574	0	0	.000	77	96	.802	39	66	105	3.3	99	6	14	0.4	32	9	8	239	7.5
2003-04	27	8	328	12.1	30	56	.536	0	0	.000	42	58	.724	20	38	58	2.1	58	1	5	0.2	24	8	2	102	3.8
Career Totals	89	58	1620	18.2	199	346	.575	0	0	.000	201	251	.801	109	160	269	3.0	230	10	25	0.3	83	30	28	599	6.8





TERRY NASHIF
5-10 • 165 • senior • point guard
Vancouver, Wash.

NASHIF OF LATE: Nashif is a solid floor leader with experience who will compete for starting minutes at the point. He was the primary backup as a freshman and sophomore and played in 23 of 30 gams last season as a junior. He has made seven starts in 76 appearances in his three seasons. A smart player and good distributor of the ball, he led BYU in assists (3.0) and ranked first among MWC players in Assist/TO Ratio during league games as a sophomore when he made six starts and saw his most extended playing time. He can knock down the three-pointer and is an excellent ballhandler

WORTHY OF NOTE: Nashif is a solid floor leader with experience who has earned the start at the point ... He was the primary backup as a freshman and sophomore and played in 23 of 30 games last season as a junior ... He made seven

starts in 76 appearances in his first three seasons ... A smart player and good distributor of the ball, he led BYU in assists (3.0) and ranked first among MWC players in Assist/TO Ratio during league games as a sophomore when he made six starts and saw his most extended playing time ... He can knock down the three-pointer and is an excellent ballhandler ... Last year he played a season-high 21 minutes and scored a season-high 6 points while adding 4 rebounds and 3 assists against Western Oregon ... He dished out a career-best 8 assists against Idaho State at the Cable Car Classic in 18 minutes ... As a sophomore matched up against UNLV's Marcus Banks, who went onto become an NBA first-round draft selection, Nashif had 2 blocks and 7 assists (1 turnover), adding 4 boards.

PERSONAL: Born July 1980 in Vancouver, Wash. ... parents are Bruce and Kathy Nashif ... ancestry comes from Lebanon ... served a mission for the Church of Jesus Christ of Latter-day Saints to Columbia, S.C., returning in July 2001 ... recruited by Harvard and Portland State ... engaged to marry Katie Williamson on Nov. 6, 2004 ... physical education major.

			TC	TAL		3	-PTS					REBO	DUNDS	3									
Opponent	Date	GS Min	FG	FGA	Pct	3FG	FGΑ	Pct	FT	FTA	Pct	Off	Def	Tot	Avg	PF	FO	Α	TO	Blk	Stl	Pts	Αν
SOUTHERN UTAH UNIVERSITY	11-21-03	13	0	1	.000	0	0	.000	0	0	.000	0	3	3	3.0	5	1	1	2	0	1	0	0.0
at California	11-26-03	14	1	1	1.000	1	1	1.000	0	0	.000	0	2	2	2.5	1	0	2	2	0	0	3	1.5
UTAH VALLEY STATE COLLEGE	11/29/03	16	0	2	.000	0	2	.000	0	0	.000	0	1	1	2.0	1	0	1	1	0	0	0	1.0
at BOISE STATE	12/2/03	5	0	0	.000	0	0	.000	0	0	.000	0	0	0	1.5	0	0	0	0	0	1	0	0.8
vs Oklahoma StateUniversity	12/06/03	1	0	0	.000	0	0	.000	0	0	.000	0	0	0	1.2	1	0	0	1	0	0	0	0.6
WESTERN OREGON	12/10/03	21	2	4	.500	1	2	.500	1	1	1.000	0	4	4	1.7	2	0	3	2	0	1	6	1.5
SOUTHERN CALIFORNIA	12/13/03	4	0	1	.000	0	0	.000	1	2	.500	0	0	0	1.4	0	0	1	1	0	0	1	1.4
WEBER STATE UNIVERSITY	12/20/03	13	0	2	.000	0	1	.000	0	0	.000	1	0	1	1.4	1	0	2	1	0	1	0	1.3
at Utah State	12-23-03	2	0	0	.000	0	0	.000	1	2	.500	0	0	0	1.2	1	0	0	0	0	0	1	1.2
vs Idaho State	Dec. 29	18	1	3	.333	1	3	.333	0	0	.000	0	1	1	1.2	4	0	8	0	0	1	3	1.4
at Santa Clara	Dec. 30	1	0	0	.000	0	0	.000	0	0	.000	0	0	0	1.1	0	0	0	0	0	0	0	1.3
SAINT MARYS COLLEGE	01/02/04	3	0	1	.000	0	1	.000	0	0	.000	0	1	1	1.1	0	0	0	0	0	0	0	1.2
at NC State Wolfpack	01/07/04	3	0	2	.000	0	2	.000	0	0	.000	0	0	0	1.0	0	0	0	0	0	0	0	1.1
at SAN DIEGO STATE	01-12-04	12	0	0	.000	0	0	.000	2	2	1.000	0	1	1	1.0	1	0	2	0	1	1	2	1.1
COLORADO STATE	01/17/03	8	1	1	1.000	0	0	.000	2	2	1.000	0	6	6	1.3	1	0	3	0	0	1	4	1.3
UNIV OF WYOMING	1/19/04	8	0	0	.000	0	0	.000	0	0	.000	1	0	1	1.3	0	0	1	0	0	0	0	1.3
at Air Force	1/24/04	* 13	1	2	.500	0	1	.000	0	0	.000	0	0	0	1.2	2	0	1	0	0	2	2	1.3
at New Mexico	01-26-04	7	0	1	.000	0	0	.000	0	0	.000	0	0	0	1.2	0	0	0	0	0	0	0	1.2
at Utah	1-31-04	DNP - ou	ıt mon	onucle	eosis																		
UNLV	2-7-04	DNP - ou	ıt mon	onucle	eosis																		
SAN DIEGO STATE	2-9-04	DNP - ou	ıt mon	onucle	eosis																		
at Wyoming Cowboys	2-14-04	DNP - or	aches	decisi	ion																		
at Colorado State	2-16-04	DNP - or	aches	decisi	ion																		
UNIV. OF NEW MEXICO	02/21/04	7	0	0	.000	0	0	.000	0	0	.000	0	2	2	1.2	1	0	1	0	0	0	0	1.2
AIR FORCE ACADEMY	02/23/04	0	0	0	.000	0	0	.000	0	0	.000	0	0	0	1.2	0	0	0	0	0	0	0	1.1
UNIVERSITY OF UTAH	03/01/04	0	0	0	.000	0	0	.000	0	0	.000	0	1	1	1.1	0	0	0	0	0	0	0	1.0
at UNLV	03/06/04	0	0	0	.000	0	0	.000	0	0	.000	0	0	0	1.1	0	0	0	0	0	0	0	1.0
vs Wyoming	03-11-04	DNP - or	aches	decisi	ion																		
vs Utah	03-12-04	2	0	1	.000	0	0	.000	0	0	.000	0	0	0	1.0	0	0	0	0	0	0	0	1.0
vs Syracuse	03-18-04	DNP - co	aches	decis	ion																		
Totals		1 171	6	22	.273	3	13	.231	7	9	.778	2	22	24	1.0	21	1	26	10	1	9	22	1.0

#### **CAREER HIGHS:**

POINTS: 11 at SDSU (2003) FG MADE: 3 vs. UCSB, at SDSU (2003)

FG ATT: 6 vs. UNLV (2003)
FG%: 1.000 (3-3) at SDSU (2003)
3FG MADE: 3 at SDSU (2003)
3FG ATT: 3 at SDSU (2003), vs.
ISU at Cable Car (2004)
3FG%: 1.000 (3-3)at SDSU(2003)
FT MADE: 6 vs. Rice
FT ATT: 6 vs. CSUN (2002), Rice
FT %: 1.000 (6-6) vs. Rice


ASSISTS: 8 vs. Idaho State at Cable Car (2004) STEALS: 3 at AFA BLOCKS: 2 vs. UNLV

MINUTES: 30 at SDSU (2003)

REB: 6 vs. CSU (2004)

NASHIF YEA	R-BY	-YEAI	R STAT	rs																						
YEAR	GP	GS	MIN	AVG	FG	FGA	PCT	3FG	FGA	PCT	FT	FTA	PCT	OFF	DEF	TOT	AVG	PF	FO	A	AVG	TO	BLK	STL	PTS	AVG
2001-02	21	0	60	2.9	1	3	.333	0	2	.000	9	12	.750	0	9	9	0.4	9	0	10	0.5	9	0	2	11	0.5
2002-03	32	6	470	14.7	21	61	.344	10	26	.385	17	23	.739	5	47	52	1.6	43	0	68	2.1	23	3	18	69	2.2
2003-04	23	1	171	7.4	6	22	.273	3	13	.231	7	9	.778	2	22	24	1.0	21	1	26	1.1	10	1	9	22	1.0
Career Totals	76	7	701	0.0	20	86	306	13	/11	217	33	11	750	7	78	95	11	72	1	104	13	12	1	20	100	13





GARNER MEADS
6-8 • 225 • sophomore • forward
Salt Lake City, Utah

MEADS OF LATE: Averaged 6.5 points and 4.0 rebounds in BYU's two exhibition wins .... Logged 17.5 minutes on average in the two starts.

WORTHY OF NOTE: Meads started 18 games, including 16 of the last 17 games, as a redshirt freshman in 2003-04 and showed promise of his abilities despite playing with injuries throughout much the year ... A heavily recruited McDonald's High School All-American, Meads entered his first year with BYU in 2000-01 after selecting the Cougars over Stanford and Utah, but suffered a punctured-lung injury the first week of practice and ended up deciding to redshirt ... He left to serve a two-year

LDS Church mission at the semester, splitting his redshirt season between the fall of 2000 and the winter of 2003 ... He is an outstanding student-athlete who will be looked to as a leader on and off the floor ... He can bang inside but also has a nice mid-range game and should be a key player for the Cougars as a sophomore ... Overall last year, he appeared in 29 of 30 games, averaging 4.2 points and 2.9 rebounds while shooting .540 from the floor and .644 from the line in 16 minutes per game ... He shot 59 percent in league games, which would have rated second among MWC players but he hadn't taken the minimum three shots per game ... He had four double-figure scoring games and one double-digit rebounding outing ... He played a career-best 34 minutes vs. SDSU, scoring a personal-best 19 points on 7-of-11 shooting, including an aggressive one-handed slam through traffic in transition, and added 8 rebounds. .. He recorded a double-double with 13 points and a season-best 10 rebounds vs. Wyoming in Provo, going 6-for-9 from the floor in 26 minutes ... He played well in BYU's upset over nationally ranked and eventual Final Four participant Oklahoma State with 7 rebounds, including a key offensive rebound, and 6 points while playing 26 minutes.

**PERSONAL:** Born September 1981 in Salt Lake City ... parents are Garner and LeeAnn Meads ... has three sisters and two brothers ... enjoys playing the piano, cars, Sony PlayStation, swimming, water skiing and snow skiing ... was the student body historian at Brighton High his senior year and class vice president as a sophomore ... excercise science major with a business minor.

Garner Meads – 20	03-04 6	an	ne-	by-	Ga	me																		
				TO	JTAL		3	-PTS					REBO	UNDS	3									
Opponent	Date	GS	Min	FG	FGA	Pct	3FG I	FGA	Pct	FT	FTA	Pct	Off	Def	Tot	Avg	PF	FO	Α	TO	Blk	Stl	Pts	Avg
SOUTHERN UTAH UNIVERSITY	11-21-03		14	1	1	1.000	0	0	.000	0	0	.000	0	3	3	3.0	2	0	0	2	1	0	2	2.0
at California	11-26-03		10	0	2	.000	0	0	.000	0	0	.000	0	1	1	2.0	2	0	1	0	0	0	0	1.0
UTAH VALLEY STATE COLLEGE	11/29/03		12	2	4	.500	0	0	.000	2	4	.500	0	1	1	1.7	0	0	0	0	0	1	6	2.7
at BOISE STATE	12/2/03	*	12	1	3	.333	0	0	.000	0	0	.000	1	2	3	2.0	4	0	0	1	1	0	2	2.5
vs Oklahoma State University	12/06/03	*	26	2	5	.400	0	0	.000	2	4	.500	3	4	7	3.0	3	0	1	1	0	0	6	3.2
WESTERN OREGON	12/10/03		NP - ca	oaches	decis	ion (rest i	from inj	ury)																
SOUTHERN CALIFORNIA	12/13/03		5	0	1	.000	0	0	.000	0	0	.000	0	0	0	2.5	1	0	0	0	0	0	0	2.7
WEBER STATE UNIVERSITY	12/20/03		19	1	2	.500	0	0	.000	5	6	.833	1	3	4	2.7	3	0	0	1	0	0	7	3.3
at Utah State	12-23-03		8	1	1	1.000	0	0	.000	0	0	.000	1	1	2	2.6	1	0	0	2	0	0	2	3.1
vs Idaho Sta te	Dec. 29		3	1	1	1.000	0	0	.000	0	0	.000	0	0	0	2.3	1	0	1	0	0	0	2	3.0
at Santa Clara	Dec. 30		2	0	0	.000	0	0	.000	0	0	.000	0	0	0	2.1	0	0	0	0	0	0	0	2.7
SAINT MARY'S COLLEGE	01/02/04		13	0	1	.000	0	0	.000	2	3	.667	2	1	3	2.2	3	0	0	0	0	0	2	2.6
at NC State Wolfpack	01/07/04		8	1	2	.500	0	0	.000	0	0	.000	0	0	0	2.0	1	0	1	0	1	0	2	2.6
at SAN DIEGO STATE	01-12-04	*	26	4	6	.667	0	0	.000	2	2	1.000	2	2	4	2.2	3	0	0	3	1	0	10	3.2
COLORADO STATE	01/17/03	*	11	2	3	.667	0	0	.000	0	0	.000	1	1	2	2.1	5	1	0	0	0	0	4	3.2
UNIV OF WYOMING	1/19/04	*	26	6	9	.667	0	0	.000	1	3	.333	4	6	10	2.7	4	0	1	0	0	0	13	3.9
at Air Force	1/24/04		11	2	3	.667	0	0	.000	1	1	1.000	2	3	5	2.8	4	0	0	2	0	0	5	3.9
at New Mexico	01-26-04	*	22	2	3	.667	0	0	.000	0	0	.000	0	0	0	2.6	5	1	1	1	0	0	4	3.9
at Utah	01/31/04	*	29	3	6	.500	0	1	.000	4	5	.800	3	2	5	2.8	2	0	1	1	1	1	10	4.3
UNLV	02/07/04	*	29	1	2	.500	0	0	.000	1	2	.500	1	3	4	2.8	4	0	0	2	1	0	3	4.2
SAN DIEGO STATE	2/09/04	*	34	7	11	.636	0	0	.000	5	5	1.000	5	3	8	3.1	4	0	0	2	0	1	19	5.0
at Wyoming Cowboys	2-14-04	*	20	0	2	.000	0	0	.000	0	2	.000	0	1	1	3.0	2	0	0	2	0	2	0	4.7
at Colorado Sta te	02-16-04	*	25	2	4	.500	0	0	.000	1	2	.500	3	4	7	3.2	3	0	0	1	1	1	5	4.7
UNIV. OF NEW MEXICO	02/21/04	*	8	2	2	1.000	0	0	.000	2	2	1.000	0	1	1	3.1	3	0	1	1	1	0	6	4.8
AIR FORCE ACADEMY	02/23/04	*	16	1	2	.500	0	0	.000	1	3	.333	0	0	0	3.0	1	0	0	0	0	0	3	4.7
UNIVERSITYOF UTAH	03/01/04	*	20	2	4	.500	0	0	.000	0	1	.000	2	2	4	3.0	3	0	0	3	2	2	4	4.7
at UNLV	03/06/04	*	14	1	2	.500	0	0	.000	0	0	.000	1	0	1	2.9	2	0	0	1	0	0	2	4.6
vs Wyoming	03-11-04	*	17	2	3	.667	0	0	.000	0	0	.000	1	1	2	2.9	3	0	0	0	0	1	4	4.6
vs Utah	03-12-04	*	9	0	0	.000	0	0	.000	0	0	.000	0	1	1	2.8	1	0	0	2	2	1	0	4.4
vs Syracuse	03-18-04	*	16	0	2	.000	0	0	.000	0	0	.000	2	2	4	2.9	3	0	1	0	0	1	0	4.2
Totals		18	465	47	87	.540	0	1	.000	29	45	.644	35	48	83	2.9	73	2	9	28	12	11	123	4.2

#### **CAREER HIGHS:**

POINTS: 19 vs. SDSU (2004) FG MADE: 7 vs. SDSU (2004) FG ATT: 11 vs. SDSU (2004) FG%: .667 (69) vs. Wyoming (2004)

3FG MADE: -3FG ATT: 1 at Utah (2004) 3FG%: .000 (0-1) at Utah (2004) FT MADE: 5 vs. Weber St., vs. SDSJ (2004) FT ATT: 6 vs. Weber St. (2004) FT%: 1,000 (5-5) vs. SDSJ

(2004)
PEB: 10 vs. Wyoming (2004)
ASSISTS: 1 (9 times) last vs.
Syracuse (2004)
STEALS: 2 at Wyoming, vs. Utah
(2004)

BLOCKS: 2 vs. Utah in Provo, vs. Utah at MWC (2004) MINUTES: 34 vs. SDSU (2004)

	<b>MEADS</b>	YEAR-	<b>BY-YEAR</b>	<b>STATS</b>
--	--------------	-------	----------------	--------------

YFΔR AVG FG FGA PCT 3FG FGΔ **PCT** FT FΤΔ PCT NFF NFF TOT AVG A TO BLK STL PTS 2003-04 465 160 540 nnn 45 644 35 48 83 29 03 28





MIKE ROSE 6-2 • 185 • sophomore • combo guard Houston, Texas

ROSE OF LATE: Averaged 9.0 points, fourth on the team, and 2.5 rebounds in BYU's two exhibition wins ... Started and scored 4 points in 18 minutes vs. BYU-Hawaii ... Came of the bench to score a team-best 14 points in 17 minutes vs. Calgary.

WORTHY OF NOTE: Rose is an excellent shooter out of Spring Woods High School in Houston who led the Mountain West Conference in three-point percentage (.459) as a freshman in 2003-04 ... He set the BYU record with eight treys in his first college game ... His 28 treys last year, despite mostly limited playing time, is the most by a returning player ... He is BYU's third-leading scorer returning from last season ... A strong scoring threat, he has range well beyond the three-point arc ... He utilizes a 37-inch vertical to shoot over taller defenders with a quick release at top of his leap and can

dunk off either foot ... Last year he appeared in 26 of 30 games, averaging 3.9 points and 0.7 rebounds in 7.9 minutes per game while shooting 42 percent overall from the floor ... 28 of his 34 field goals were treys ... He totaled a game- and season-high 26 points, while also dishing out a season-best 6 assists, against Southern Utah ... He was a perfect 4-for-4 from the floor, including 3-of-3 on treys for 11 points in nine minutes vs. USC ... He scored 10 points, all in his 11 first-half minutes when he made 3-of-4 treys, and played 22 minutes vs. CSU ... He scored 9 points on 3-of-4 shooting from long range vs. New Mexico in 12 minutes ... He could play a much larger role for the Cougars in 2004-05.

PERSONAL: Rose was born October 1984 ... parents are Gordon and Sharon ... has two brothers, Greg (22) and Jordan (17) ... ranked sixth in his class of 365 seniors ... was recruited by Houston, St. Louis, Utah State, Colorado State, Texas Christian, Texas A&M, Tennessee and Illinois ... is the nephew of BYU Associate Head Coach Dave Rose ... open major.

Mike Rose – 2003	-04 Gam	e-by-6	an	10																			
			TC	OTAL		3	3-PTS					REBO	UNDS	S									
Opponent	Date	GS Min	FG	FGA	Pct	3FG	FGA	Pct	FT	FTA	Pct	Off	Def	Tot	Avg	PF	FO	Α	TO	Blk	Stl	Pts	Avg
SOUTHERN UTAH UNIVERSITY	11-21-03	22	9	16	.563	8	13	.615	0	0	.000	1	1	2	2.0	0	0	6	1	0	1	26	26.0
at California	11-26-03	4	0	0	.000	0	0	.000	0	0	.000	0	0	0	1.0	0	0	0	2	0	0	0	13.0
UTAH VALLEY STATE COLLEGE	11/29/03	13	1	2	.500	0	1	.000	0	0	.000	0	1	1	1.0	0	0	0	2	0	0	2	9.3
at BOISE STATE	12/2/03	10	0	4	.000	0	2	.000	0	0	.000	0	0	0	0.8	0	0	0	0	0	1	0	7.0
vs Oklahoma State University	12/06/03	DNP - co	aches	decis	ion																		
WESTERN OREGON	12/10/03	18	5	10	.500	4	5	.800	0	0	.000	1	4	5	1.6	1	0	0	0	1	0	14	8.4
SOUTHERN CALIFORNIA	12/13/03	9	4	4	1.000	3	3	1.000	0	0	.000	0	0	0	1.3	1	0	0	1	0	0	11	8.8
WEBER STATE UNIVERSITY	12/20/03	8	0	2	.000	0	2	.000	1	3	.333	0	2	2	1.4	1	0	0	0	0	0	1	7.7
at Utah State	12-23-03	5	1	2	.500	1	2	.500	0	0	.000	0	0	0	1.3	0	0	0	0	0	0	3	7:1
vs Idaho Sta te	Dec. 29	6	1	3	.333	1	3	.333	0	0	.000	1	1	2	1.3	0	0	0	1	0	0	3	6.7
at Santa Clara	Dec. 30	1	0	0	.000	0	0	.000	0	0	.000	0	0	0	1.2	0	0	0	0	0	0	0	6.0
SAINT MARY'SCOLLEGE	01/02/04	2	0	1	.000	0	1	.000	0	0	.000	0	0	0	1.1	0	0	0	0	0	0	0	5.5
at NC State Wolfpack	01/07/04	6	1	2	.500	1	2	.500	0	0	.000	0	0	0	1.0	0	0	0	0	0	0	3	5.3
at San Diego State	1-12-04	DNP - co	aches	decis	ion																		
COLORADO STATE	01/17/03	23	3	9	.333	3	6	.500	1	2	.500	0	1	1	1.0	2	0	2	0	0	0	10	5.6
UNIV OF WYOMING	1/19/04	4	0	0	.000	0	0	.000	0	0	.000	0	0	0	0.9	2	0	0	0	0	0	0	5.2
at Air Force	1/24/04	19	2	7	.286	2	7	.286	3	3	1.000	0	0	0	0.9	1	0	0	1	0	0	9	5.5
at New Mexico	01-26-04	3	0	0	.000	0	0	.000	0	0	.000	0	0	0	0.8	1	0	1	0	0	0	0	5.1
at Utah	1-31-04	DNP-co	adhes	decis	ion																		
UNLV	02/07/04	6	0	1	.000	0	1	.000	0	0	.000	1	0	1	0.8	0	0	0	2	0	1	0	4.8
SAN DIEGO STATE	2/09/04	4	0	2	.000	0	2	.000	0	0	.000	0	0	0	0.8	0	0	0	0	0	0	0	4.6
at Wyoming Cowboys	2-14-04	2	0	0	.000	0	0	.000	0	0	.000	0	0	0	0.7	0	0	0	0	0	0	0	4.3
at Colorado State	02-16-04	5	1	2	.500	0	1	.000	0	2	.000	0	0	0	0.7	0	0	0	1	0	0	2	4.2
UNIV. OF NEW MEXICO	02/21/04	12	3	5	.600	3	4	.750	0	0	.000	0	2	2	0.8	1	0	0	1	0	0	9	4.4
AIR FORCE ACADEMY	02/23/04	13	2	4	.500	1	3	.333	1	2	.500	0	2	2	0.8	0	0	0	0	0	0	6	4.5
UNIVERSITYOF UTAH	03/01/04	2	0	1	.000	0	0	.000	0	0	.000	0	0	0	0.8	0	0	0	0	0	0	0	4.3
at UNLV	03/06/04	1	0	0	.000	0	0	.000	0	0	.000	0	0	0	0.8	1	0	0	1	0	0	0	4.1
vs Wyoming	03-11-04	DNP - co	aches	decis	ion																		
vs Utah	03-12-04	5	1	1	1.000	1	1	1.000	0	0	.000	0	1	1	0.8	0	0	0	0	0	0	3	4.1
vs Syracuse	03-18-04	3	0	3	.000	0	2	.000	0	0	.000	0	0	0	0.7	1	0	0	0	0	1	0	3.9
Totals		0 206	34	81	.420	28	61	.459	6	12	.500	4	15	19	0.7	12	0	9	13	1	4	102	3.9

#### CAREER HIGHS:

POINTS: 26 vs. SUU (2004) FG MADE: 9 vs. SUU (2004) FG ATT: 16 vs. SUU (2004) FG%: 1.000 (4-4) vs. USC (2004) 3FG MADE: 8 vs. SUU (2004) 3FG ATT: 13 vs. SUU (2004) 3FG%: 1.000 (3-3) vs. USC (2004) FT MADE: 3 at AFA (2004) FT ATT: 3 vs. Weber St., at AFA (2004)FT%: 1.000 (3-3) at AFA (2004) REB: 5 vs. WOU (2004) ASSISTS: 6 vs. SUU (2004) STEALS: 1 (4 times) last vs. Syracuse (2004) BLOCKS: 1 vs. WOU (2004) MINUTES: 23 vs. CSU (2004)

<b>ROSE YEAR-BY-YEAR ST</b>	ATS
-----------------------------	-----

FGΔ PCT FTA PCT OFF TOT ΔVG FG NFF PF FO A AVG TO BLK STL PTS 2003-04





AUSTIN AINGE 6-2 • 180 • sophomore • point guard Gilbert, Ariz.

AINGE OF LATE: Scored 8 points and pulled down a team-high 9 rebounds with 5 assists in BYU's first exhibition against BYU-Hawaii ... Did not play against Calgary while resting from an ankle injury sustained against BYU-Hawaii.

WORTH OF NOTE: Ainge has had the misfortune of being injured just prior to the start of the season the past two years ... He redshirted in 2002-03 and saw mostly limited action last year after returning ... He is a a smart player and leader and a good three-point shooter ... A point guard with an excellent understanding of the game, he is the son of former BYU All-American, NBA All-Star, and Phoenix Suns head coach Danny Ainge, who is currently the executive director of basketball oper-

ations for the Boston Celtics ... Last year he missed the first nine games with an injury before making his college debut, hitting his only shot to score two points and grabbing one rebound in two minutes vs. Idaho State at the Cable Car Classic ... He saw his first extended playing time vs. CSU in Provo, logging a season-best 10 minutes, including first-half action for the first time, while scoring a season-best 6 points on 2-of-3 shooting and adding a season-high 2 assists ... also played 10 minutes at Air Force ... Appeared in eight games overall, averaging 1.3 points, 0.4 rebounds and 0.8 assists in 4.5 minutes per outing.

PERSONAL: Born September 1981.... parents are Danny and Michelle Ainge .... has three brothers and two sisters ... first cousin Erik Ainge is a freshman quarterback at Tennessee ... served mission for the Church of Jesus Christ of Latter-day Saints to the Dominican Republic ... married Crystal Bluth of Gilbert, Ariz., on April 26, 2003 ... international relations major.

•		_	TC	TAL		3	PTS					REBO	UNDS										
Opponent	Date	GS Min	FG	FGA	Pct	3FG	FGA	Pct	FT	FTA	Pct	Off	Def	Tot	Avg	PF	FO	Α	TO	Blk	Stl	Pts	Δv
SOUTHERN UTAH UNIVERSITY	11-21-03	DNP - ou	ıt injury	1																			
at California	11-26-03	DNP - ou	ıt injury	1																			
UTAH VALLEY STATE COLLEGE	11-29-03	DNP - ou	ıt injury	1																			
at Boise Sta te	12-02-03	DNP - ou	ıt injury	1																			
vs Oklahoma State University	12/06/03	DNP - ou	ıt injury	1																			
vs WESTERN OREGON UNIVERSITY	12/10/03	DNP - ou	ıt injury	1																			
vs SOUTHERN CALIFORNIA	12/13/03	DNP - ou	ıtinjury	,																			
WEBER STATE UNIVERSITY	12/20/03	DNP - ou	ıt injury	,																			
at Utah State	12/23/03	DNP - ou	ıt injury	,																			
vs Idaho State	Dec. 29	2	1	1	1.000	0	0	.000	0	0	.000	0	1	1	1.0	0	0	0	0	0	0	2	2.0
at Santa Clara	Dec. 30	DNP - co	aches	decis	ion																		
SAINT MARY'SCOLLEGE	01/02/04	1	0	0	.000	0	0	.000	0	0	.000	0	0	0	0.5	0	0	1	0	0	0	0	1.0
at NC StateWolfpack	01/07/04	2	0	1	.000	0	0	.000	0	0	.000	0	0	0	0.3	2	0	0	0	0	0	0	0.7
at San Diego State	1-12-04	DNP - co	aches	decis	ion																		
DOLORADO STATE	01/17/03	10	2	3	.667	1	2	.500	1	2	.500	0	0	0	0.3	2	0	2	1	0	0	6	2.0
JNIV OF WYOMING	1/19/04	1	0	0	.000	0	0	.000	0	0	.000	0	0	0	0.2	0	0	1	0	0	0	0	1.6
at Air Force	1/24/04	10	0	1	.000	0	1	.000	0	0	.000	0	0	0	0.2	2	0	0	1	0	0	0	1.3
at New Mexico	1-26-04	DNP - co	aches	decis	ion																		
at Utah	1-31-04	DNP - co	aches	decis	ion																		
UNLV	2-7-04	DNP - co	aches	decis	ion																		
SAN DIEGO STATE	2/09/04	4	1	2	.500	0	1	.000	0	0	.000	0	2	2	0.4	0	0	1	2	0	0	2	1.4
at Wyoming Cowboys	2-14-04	DNP - co	aches	decis	ion																		
at Colorado Sta te	2-16-04	DNP - co	aches	decis	ion																		
JNIV. OF NEW MEXICO	02/21/04	6	0	0	.000	0	0	.000	0	0	.000	0	0	0	0.4	0	0	1	2	1	0	0	1.3
AIR FORCE ACADEMY	02/23/04	DNP-co	aches	decis	ion																		
UNIVERSITYOF UTAH	03/01/04	DNP-co	aches	decis	ion																		
at UNLV	03/06/04	DNP-co	aches	decis	ion																		
vs Wvomina	03-11-04	DNP-co	aches	decis	ion																		
vs Utah	03-12-04	DNP - co	aches	decis	ion																		
vs Syracuse	03-18-04	DNP-co	aches	decis	ion																		
Totals		0 36	4	8	.500	1	4	.250	1	2	.500	п	3	3	0.4	Б	Π	Б	Б	1	п	10	1.3

#### **CAREER HIGHS:**

POINTS: 6 vs. CSU (2004)
FG MADE: 2 vs. CSU (2004)
FG ATT: 3 vs. CSU (2004)
FG%: .667 (2:3) vs. CSU (2004)
3FG MADE: 1 vs. CSU (2004)
3FG ATT: 2 vs. CSU (2004)
3FG%: .500 (1:2) vs. CSU (2004)
FT MADE: 1 vs. CSU (2004)
FT ATT: 2 vs. CSU (2004)
FT %: .500 (1:2) vs. CSU (2004)
FT%: .500 (1:2) vs. CSU (2004)
ASSTS: 2 vs. CSU (2004)
STEALS: BLOOKS: 1 vs. New Mexico (2004)
MIN: 10 vs. CSU, at AFA (2004)

**AINGE YEAR-BY-YEAR STATS** VFΔR GP GS MIN FGΔ FGΔ FΤΔ NFF TOT AVG PF FN A AVG TO RIK STI PTS AVE ΔVG FG PCT 3FG PCT FT PCT NFF 2003-04 36 4.5 Π 0.8 .500 .250 2 .500 3 0.4 6 6 1 0 8 0 3 6





**DEREK DAWES** 6-11 • 275 • sophomore • center Salt Lake City, Utah

**DAWES OF LATE:** Averaged 3.0 points and 4.0 rebounds in 13. 5 minutes in BYU's two exhibition wins ... Shared team-high honores with 6 rebounds vs. Calgary.

WORTHY OF NOTE: Dawes was a redshirt in 2003-04 after returning from a two-year LDS Church mission in August ... One of the most sought-after centers in the West out of Cottonwood High School (Salt Lake City), where he averaged 19 points, 14 rebounds and 8 blocked shots per game his senior year ... He appeared in 23 of 33 games, with one start, as a freshman on BYU's 24-9 2001 MWC Championship team before leaving to serve a two-year mission ... He redshirted last year ... He is an active player who runs the floor well, is a good free-throw shooter and has range to the three-point arc ... He has

good shot blocking ability ... He averaged 1.1 points and 2.0 rebounds in 6.7 minutes per game as a freshman ... shared team-high honors with a season-best 7 rebounds in season-opening win over Elon College, also adding a season-high 6 points on 3-5 shooting in 12 minutes ... Grabbed a rebound in 20 of 23 appearances despite some limited minutes.

PERSONAL: Born October 1981 in Salt Lake City ... parents are Larry and Susan Dawes ... has two younger siblings, Cassidy 21 and Kelsey 16 ... is an Eagle scout ... graduated from Cottonwood High School ... served two-year mission for the Church of Jesus Christ of Latter-day Saints in New Hampshire ... recruited by Ohio State, Arizona State, Florida and San Diego State ... pre-communications major.

#### **CAREER HIGHS:**

POINTS: 6 vs Elon College (11/21/00) FG MADE: 3 vs Elon College [11/21/00] FG ATT: 5 vs Elon College [11/21/00] FG %: .600 (3-5) vs. Elon College [11/21/00] 3FG ATT:-FT MADE: 3 vs Idaho (01/02/01) FT ATT: 4 (twice) last vs Texas A& M-Corpus Christi (01/06/01) FT%: .750 (3-4) vs. Idaho (01/02/01) REB: 7 vs Elon College (11/21/00) ASSISTS: 2 vs Wyoming (02/15/01) STEALS: 1 vs San Diego St. [01/13/01] BLOCKS: 2 at Arizona St. (12-02-00) MINUTES: 15 (twice) vs Wyoming [03/09/01] at Utah (02/24/01)

DAWES CAR	EER 1	OTA	LS																							
YEAR	GP	GS	MIN	AVG	FG	FGA	PCT	3FG	FGA	PCT	FT	FTA	PCT	OFF	DEF	TOT	AVG	PF	FO	A	AVG	TO	BLK	STL	PTS	AVG
2000-01	23	1	155	6.7	8	22	.364	0	0	.000	10	15	.667	19	27	46	2.0	25	0	2	0.1	9	8	1	26	1.1
Career Totals	23	1	155	6.7	8	22	.364	0	0	.000	10	15	.667	19	27	46	2.0	25	0	2	0.1	9	8	1	26	1.1






JOSHUA BURGESS 6-8 • 230 • junior • forward Irvine, Calif.

BURGESS OF LATE: Played in both exhibition games, logging an average of 4.0 minutes per game ... He went 0-4 from the floor.

**WORTHY OF NOTE:** Burgess joined the team in fall 2003 as a sophomore after playing at Irvine Valley College in 2003 ... He practiced with the team while sitting out due to transfer rules .... He is an aggressive rebounder with a good shooting touch with three-point range.

PERSONAL: Burgess was born March 1981 in Sandy, Utah ... parents are Kenneth and Sandi Burgess ... has three brothers and one sister ... brother Chris played at Duke and Utah before playing professionally overseas ... brother David is a freshman team-

mate at BYU this season and first cousin Sam Burgess is a sophomore who has joined the team after returning from a two-year mission ... sister Angela played on BYU's women's basketball team from 1998-99 ... served a two-year mission for the Church of Jesus Christ of Latter-day Saints in San Pablo, Philippines from August 2000 to July 2002 ... fitness and wellness management major.



JIMMY BALDERSON 6-6 • 200 • sophomore • guard Magrath, Alberta, Canada

BALDERSON OF LATE: Did not play in exhibition games with plans to redshirt this season.

WORTHY OF NOTE: Balderson is a 6-foot-6 guard who averaged 4.0 points per game and 1.5 rebounds per game as a freshman at BYU prior to serving a two-year mission for the Church of Jesus Christ of Latter-day Saints ... He returned in August ... A talented scorer, he has excellent range from the three-point arc and has good size. ... He plans to redshirt to allow time to get back into playing condition after his missionary service ... Balderson played in 27 of 30 games as a freshman reserve on BYU's 18-12 team that advanced to the second round of the NIT, logging 8.5 minutes per game while shooting .487 from the floor ... 306 [11-of-36] on threes and .657 from the line ... His 48.7 percent shooting from the floor led all BYU perimeter players ...

He was seventh on the team in scoring ... He appeared in all 14 league games, averaging 3.6 points and 1.3 rebounds in 8.3 minutes ... He scored double-digit points in three games ... He led BYU in scoring, rebounds and steals with season highs of 19 points, 7 rebounds and 3 steals in BYU's win over Fort Lewis College ... he totaled 14 points and 6 rebounds in a loss at Air Force and scored 11 points with 2 rebounds and a season-high 2 assists in a home win over Southern Utah ... He came off the bench cold in the closing moments of regulation at Pepperdine and promptly hit a three-pointer from the corner as time expired to send the game into overtime ... He scored in 21 of his 27 appearances and grabbed in a rebound in 17 outings.

PERSONAL: Born August 1983 in Magrath, Alberta, Canada ... parents are Wes and Lorraine Balderson ... one of seven children, three boys ... oldest brother was Canadian Interuniverstiy Player of the Year in Canada as shooting guard, while other brother currently plays football at the University of Alberta and little sister Debbie currently plays basketball for Lethbridge Community College ... served a two-year mission for the Church of Jesus Christ of Latter-day Saints in the Marshall Islands speaking Marshallese ... Business Finance major.

#### DAVID BURGESS / 6-10 · 265 · freshman · center

BURGESS OF LATE. Averaged 7.0 points and 4.0 rebounds in 7.5 minutes per game in BYU's two exhibition wins.

SUMMARY: Burgess is a 6-foot-10, 265-pound center considered one of the best big men coming out of high school in the country. He is a strong low-post player and aggressive rebounder who can make an impact as a college freshman. After his junior year, he was the only high school player to compete on the 19-Under USA Basketball World Championships Team that finished 7-1, losing only to eventual champion Australia, and won the 2003 Global Games in Dallas with a 5-0 record. He was selected to the 18-Under USA Albert Schweitzer Team after his senior season for a tournament held in Germany.



BEFORE BYU (Woodbridge HS): Burgess averaged 19 points, 13 rebounds, 4 blocked shots and 3 assists as a senior at Woodbridge High School in Irvine, Calif., to earn All-California First Team honors ... He was on the All-California Third Team as a junior when he averaged 16.5 points, 11 rebounds, 3 blocked shots and 3 assists ... He was first-team All-Orange County as a senior and All-CIF First Team as a junior and senior ... He was All-CIF Second Team as a sophomore, when he averaged 12 points, 8 rebounds and 2 blocked shots ... A four-year letterwinner, Burgess is one of just three players to ever play on the varsity team as a freshman at Woodbridge when he averaged 5 points, 5 rebounds and 1 blocked shot on his way to being named the team's Most Improved Player and an honorable mention All-City (Irvine) Team selection ... He was the team MVP his final three seasons and was the City and Sea View League MVP as both a junior and senior.



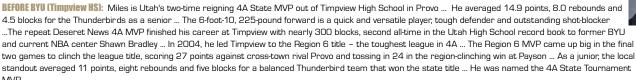
PERSONAL: Burgess is a native of Irvine, Calif. ... His parents are Kenneth and Sandi Burgess ... He has three brothers and one sister ... His older brother Joshua is also on the BYU team, as well as his first cousin Sam Burgess ... His older brother Chris played Division I basketball at Duke two years and Utah two years before playing professionally overseas ... sister Angela played on BYU's women's basketball team from 1998-99 ... Among the many schools that recruited Burgess were UCLA, Louisville, Gonzaga, Florida, Oregon, Oregon State, Utah and San Diego State.

CLEVELAND ON BURGESS: "David is an intelligent and strong low-post player who will have an immediate impact on our program," Cleveland said. "He is an aggressive rebounder and has a solid understanding of offensive low-post play. I'm excited about coaching David and helping him reach his full potential as a player."

#### CHRIS MILES / 6-11 • 235 • freshman • forward

MILES OF LATE: Averaged 1.5 points and 0.5 rebounds in 7.0 minutes in BYU's two exhibtion wins ... attempted only one field goal and went 3-of-4 from the line.

SUMMARY: Miles is Utah's two-time reigning 4A State MVP out of Timpview High School in Provo. He was ranked as high as the No. 2 post player in the West. He is an excellent shot-blocker and defender who runs the floor well. He has worked hard during the summer and has the ability to be a significant contributor.





54

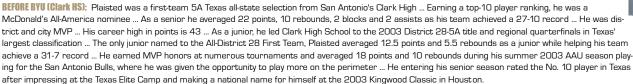
PERSONAL: Miles is a native of Provo, Utah ...He was invited to the NBA Players Camp during the summer of 2003, where he was rated No. 47 among the nation's top high school players ... He was ranked as high as the No. 2 post player in the West ... Gonzaga, Utah State, Utah, Kansas, Oregon State, Connecticut, UCLA, Wyoming and Texas Tech also recruited Miles.

**CLEVELAND ON MILES:** "Chris is an excellent defender and has developed into an outstanding shot-blocker," Cleveland said. "He runs the floor as well as any big man I've coached. Chris has shown real improvement with his offensive skill development and will be a major contributor in the program."

#### TRENT PLAISTED / 6-11 · 220 · freshman · forward

PLAISTED OF LATE. Averaged 5.5 points and 3.0 rebounds in 10.5 minutes in BYU's two exhibtion wins ... Totaled 8 points and 6 rebounds vs. BYU-Hawaii.

SUMMARY: Plaisted is a 6-foot-10, 220-pound left-handed forward who was a first-team 5A Texas all-state selection from San Antonio's Clark High. Long and athletic, Plaisted runs the floor well and has a soft shooting touch to 18 feet. He could play the three and the four position in college and has the ability to contribute immediately. He is a good shot-blocker and solid rebounder:





44

PERSONAL: Born in October 1986 in California ... Plaisted hails from San Antonio, Texas ... Parents are John and Sherry Plaisted ... He is the youngest of five children, having three sisters and one brother ... Among schools recruiting Plaisted were Florida State, Stanford, Kansas, Oklahoma State, Washington State, Texas A&M, Utah, Arkansas, New Mexico. Texas Tech. and Vanderbilt.

CLEVELAND ON PLAISTED "I love Trent's ability to put the ball on the floor and attack the basket," Cleveland said. "He's left handed and very crafty around the basket. Trent will play on the perimeter and continue to develop his outside shooting skills. Trent is 6-foot-10 with great feet and has the potential to be an outstanding defender."



#### JOSHUA REISMAN / 6-1 • 180 • junior • guard

REISMAN OF LATE: Played in one of two exhibtions, totaling 4 points, 3 rebounds and 3 assists as the reserve point guard vs. Calgary.

SUMMARY: Reisman is a 6-foot-1 point guard who transferred from San Jose City College in San Jose, Calif., after signing with BYU in the spring. He has the ability to play either the point or shooting guard positions. Reisman comes to Provo with two years of eligibility remaining after using a redshirt season and playing as a freshman at Gonzaga prior to junior college.

BEFORE BYU (San Jose City College): A 6-foot-1 guard from San Jose City College in San Jose, Calif., Reisman (pronounced Reese-mun) averaged 14.2 points, 3.0 rebounds and 2.2 assists as a sophomore at San Jose City College where he was an first-team all-leage player in 2003-04 ... Playing with a freshly healed broken wrist, Reisman shot 43 percent from the floor; 33 percent from three point range, and 71 percent from the free throw line while helping the Jaguars to a 19-9 record ... He posted season highs of 28 points, six rebounds and six assists playing primarily the shooting guard position ... coached by Percy Carr. [Gonzaga]: Reisman redshired the 2001-02 season in Spokane before playing in 30 of 33 games for the 2002-03 Gonzaga team that advanced to the second round of the NCAA Tournament before a double-overtime defeat to top-seeded Arizona in Salt Lake City ... He experienced the Maui Invitational, where Gonzaga faced Kentucky, Utah an Indiana ... Reisman scored a season-high 12 points against Long Beach State while averaging 3.2 points and 1.1 rebounds in 10 minutes per game as a reserve behind Gonzaga All-American Blake Stepp.

5

[Mount Vernon HS]: Reisman was the Washington State 3A Player of the Year at Mount Vernon High School prior to signing with Gonzaga University ... A first-team all-state player, he led his team to a 27-0 record and the 3A State title ... was a McDonald's All-America nominee and League Co-MVP ... coached by Mac Fraser.

PERSONAL: Born in January 1982 ... Reisman hails from the State of Washington ... His mother is Deborah Reisman ... has two bothers and one sister ... hobbies include art, writing poetry and music ...his sports heroes include Michael Jordan, Muhammad Ali and Tiger Woods ... chose to attend BYU to get a degree, grow as a person and fulfill basketball dreams.

CLEVELAND ON REISMAN: "Josh (Reisman) and Keena (Young) will provide much needed depth on the guard line. Josh is a combo guard with good offensive skills. He can shoot the ball. He will compete at both guard positions."

#### KEENA YOUNG / 6-6 • 205 • sophomore • forward/guard

REISMAN OF LATE: Averaged 3.0 points and 4.5 rebounds in 13.5 minutes in BYU's two exhibition wins.

SUMMARY: Young is a 6-foot-6 swingman who transferred from South Plains College in Levelland, Texas, after signing with BYU in the spring. He has a good midrange offensive game. With his size and ability as a defender and rebounder he will contribute on the wing to replace departed four-year starter Mark Bigelow. As a sophomore, Young has four seasons to play three for the Cougars.

BEFORE BYU (South Plains College): A 6-foot-6 guard/forward from South Plains College in Levelland, Texas, Young averaged 9.9 points, 7.2 rebounds and 2.1 assists as a freshman at South Plains College in 2003-04 as an honorable mention all-league selection ... A good mid-range shooter, the 6-foot-6 swingman shot 47 percent from the floor while helping the Texans achieve a 24-9 record and second-place finish in the Western Junior College Athletic Conference ... coached by Steve Green.



[Ozen HS]: Young was a four-year letterman, three-time all-region and two-time Texas All-State player at Ozen High School where he averaged 18 points and 10 rebounds as a senior ... helped his team to the 2000 State title and top-10 national ranking ... coached by Andre Boutte.

PERSONAL: Born April 1985 in Beaumont, Texas ... son of Cleveland and Lavella Young ... has one brother, Torri ... Enjoys Playstation ... signed out of high school with the University of Memphis along with classmate Kendrick Perkins but decided to attend South Plains College after Perkins chose to enter the 2003 NBA draft ... Prior to signing with BYU he had verbally committed to Texas Tech ... pre-Law major.

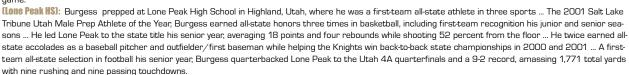
CLEVELAND ON YOUNG: "Josh (Reisman) and Keena (Young) will provide much needed depth on the guard line. Keena has the size and potential to develop into a significant contributor. He has a good mid-range game and has an opportunity to provide critical help at the 3-position as a defender and offensive rebounder."

#### SAM BURGESS / 6-3 • 190 • sonhomore • quard

REISMAN OF LATE: Averaged 8.5 points and 1.5 rebounds in 24.5 minutes in BYU's two exhibition wins, including a start against Calgary.

SUMMARY: Burgess is a 6-foot-3, 190-pound shooting guard who averaged 17.2 points per game during his one year at Snow College (Utah) prior to committing to BYU. After playing at Snow, he left to serve a two-year mission for the Church of Jesus Christ of Latter-day Saints in Spokane, Wash., returning in May 2004. He is an excellent shooter and strong defender with the capability to also play some point guard. He has four years of eligibility to play three.

**BEFORE BYU (Snow College):** Sam Burgess played at Snow College (Utah) as a freshman prior to his mission and led the Scenic West Athletic Conference in three-point accuracy in 2001-02, making 49 percent (95-192) of his long range attempts while shooting 53 percent overall from the floor ... He shot 79 percent from the free throw line ... A second-team All-SWAC Region 18 selection as a freshman, Burgess finished seventh in the league in scoring at 17.2 points per game.



PERSONAL: Born in November 1982, Burgess is a native of Alpine, Utah ... Parents are Andrew and Wealtha Burgess ... He is one of six children ... Two of his current teammates on BYU's team are his first cousins – brothers Joshua and David Burgess ... He served a two-year mission for the Church of Jesus Christ of Latter-day Saints in Spokane, Wash.

CLEVELAND ON BURGESS: "Sam is an outstanding three-point shooter and a strong defender. I love his competitive and confident approach to the game. Sam will be a great asset to our program."

#### BROCK REICHNER / 6-4 · 205 · junior · guard

REISMAN OF LATE: Played in one of two exhibtions, totaling 3 points and 1 rebound vs. Calgary.

SUMMARY: Reichner unites with the Cougars this fall as a junior after being one of Salt Lake Community College's major contributors in 2004. The 6-foot-4 Reichner adds to BYU's backcourt a solid shooter and talented defender and rebounder, Reichner played at the College of Eastern Utah and served a two-year mission for the Church of Jesus Christ of Latter-day Saints before transferred to SLCC for his sophomore year.

**BEFORE BYU (Salt Lake Community College):** Reichner earned honorable mention honors ... leading free throw shooter in SWAC at 89 percent ... averaged 10.5 points, 4.5 rebounds and 2.1 assists ... earned Academic All-American honors ... coached by Norm Parish.

[College of Eastern Utah]: Reichner made region honorable mention ... averaged 10.5 points, 3.7 rebounds and 2.4 assists ... 87 percent free throw shooter ... coached by Brian Zollinger.

(Timpview): Reichner earned all-league and first-team all-state honors as a senior ... was John Wooden Player of the Month ... averaged 17.0 points, 5.3 rebounds and 2.7 assists while leading his team to 4A State Championship... coached by Don Chamberlain.

PERSONAL: Reichner was born July 1981 in Rexburg, Idaho ... parents are Mark and Irene Reichner ... married to Chanell Rose, who was a member of the BYU women's basketball team (2000-2003) and is the daughter of BYU associate head coach Dave Rose ... youngest of three brothers and two sisters ... brother David played at Utah and is now an assistant coach at San Jose State ... served a two year mission for the Church of Jesus Christ of Latter-day Saints in Portugal Lisbon South mission from October 2000 to December 2002 ... international relations major.











12

THE LAST TIME

5 PLAYERS SCORE IN DOUBLE FIGURES
2/9/04 vs. SDSU Hall (20),
Meads (19), Lemes (11), Bigelow (10), Woodberry (10)

**6 PLAYERS SCORE IN DOUBLE FIGURES** 

11/24/99 vs. SUU 92-64 W, Lyday 15, Wesley 14, Rivers 14, Vranes 13, Nielsen 12, Cooper 10

A PLAYER RECORD A DOUBLE-DOUBLE

3/18/04 vs. Syracuse at NCAA Tournament (Denver) Rafael Araujo, 24 points, 12 rebounds

TWO PLAYERS RECORD A DOUBLE-DOUBLE

1/23/99 vs. CS Northridge Mark Bigelow 23 points, 11 rebounds Nathan Cooper 15 points, 10 rebounds

TWO DOUBLE-DIGIT REBOUNDERS

12/30/03 at Santa Clara (Cable Car Classic) Rafael Arauio-12. Jake Shoff-12

TWO PLAYERS FOULED OUT

2/23/04 vs. Air Force Hall, Shoff

THREE OR MORE PLAYERS FOULED OUT

12/30/03 at Santa Clara (Cable Car Classic) Araujo, Jensen, Shoff

A PLAYER EJECTED FROM THE GAME

11/23/02 vs. Kansas State Travis Hansen (2 technical fouls)

A BYU PLAYER RECEIVED A TECHNICAL FOUL 3/12/04 vs. Utah at MWC - Rafael Araujo

A BYU COACH RECEIVED A TECHNICAL FOUL

3/3/03 at UNM - Steve Cleveland

AN OPPONENT COACH RECEIVED A TECHNICAL FOUL

12/13/03 vs USC - USC coach Henry Bibby

AN OPPONENT PLAYER RECEIVED A TECHNICAL FOUL

1/17/04 vs. CSU - CSU's Ronnie Clark

AT LEAST TWO PLAYERS SCORED 20+ POINTS

2/23/04 at UNLV

Luiz Lemes-23, Rafael Araujo-21

THREE PLAYERS SCORED 20+ POINTS

1/16/03 vs. UNLV Rafael Araujo-22 Mark Bigelow-21; Travis Hansen-20

FOUR PLAYERS SCORED 20+ POINTS

1/13/79 vs. UNM D. Ainge-27; Scott Runia-25; Devin Durrant-20; Alan Taylor-20.

TWO PLAYERS SCORED 25+ POINTS

3/1/01 at New Mexico

Terrell Lyday-26; Mekeli Wesley-25

A PLAYER SCORED 30+ POINTS

12/06/03 vs. Oklahoma State (at Delta Center)

Rafael Arauio-32

PLAYER ATTEMPTED 20 OR MORE FIELD GOALS

3/20/03 21, Travis Hansen vs. Connecticut (8-21)

A PLAYER WITH 5 STEALS 2/9/04 vs. SDSU - Mike Hall

A PLAYER HAD DOUBLE-DIGIT ASSISTS

2/7/04 vs. UNLV Luiz Lemes-12

A PLAYER MADE DOUBLE-DIGIT FREE THROWS

2/7/04 vs. UNLV Mike Hall - 10-of-10

A PLAYER 100% AT FT LINE (MIN. 8 ATTS) /7/04 UNLV - Mike Hall (10-10)

A PLAYER 100% FROM FLOOR (MIN. 5 ATTS)

1/02/03 vs. Pepperdine Jake Shoff (6-6)

A PLAYER 100% ON TREYS (MIN. 3 ATTS)

18/04 vs. Syracuse at NCAA - Mike Hall (3-3)

DID NOT MAKE A TREY (240 STRAIGHT GAMES WITH 3)

11/22/96 vs. CS Fullerton (0-9)

LAST TIME OPPONENT DID NOT MAKE A TREY

12/14/02 Utah State (0-5)

**BYU SCORED 100 POINTS** 

vs. Fort Lewis 101-53 W

**BYU SCORED 90 POINTS** 

12/29/03 vs. ISU at Cable Car 90-66 W

BYU SCORED 110 POINTS

/28/95 vs. Morgan State 110-69 W

BYU SCORED LESS THAN 50 POINTS IN A GAME

11/26/03 at Cal 46-47 L

HELD OPPONENT TO LESS THAN 50 POINTS IN A GAME

BYU SCORED LESS THAN 40 POINTS IN A GAME

HELD OPPONENT TO LESS THAN 40 POINTS IN A GAME

2/3/03 vs. Air Force 65-33 W

SHOT 60% FG

2/23/04 vs. Air Force, (.639) won, 67-61

**OPPONENT SHOT 60% FG** 

1/24/04 @ Air Force 72.5 percent

SHOT 70% FG IN A HALF

2/23/04 vs. Air Force, (.824) 14-17 (13-13 inside the

**SHOT 100% FT** 

1955 vs. Wichita St. 12-for-12

**SHOT 90% FT** 

11/21/03 vs. SUU 92.3 percent 12-for-13

SHOT LESS THAN 50% FT

12/23/03 @ Utah State 43.8 percent (7-16)

**SHOT 60% THREE-POINTERS** 

3/12/04 vs. Utah @MWC Tourney, 62.5 percent 5-for-8

SHOT 70% THREE-POINTERS

@ Air Force 73.3 percent 11-for-15

HAD SIX OR FEWER TURNOVERS

3/10/00 vs. Utah. 6

FEWEST TEAM FOULS IN A GAME 00 vs. Florida International 11

OPPONENT SCORED LESS THAN 20 POINTS IN FIRST HALF

3/1/04 vs. Utah, 19 (BYU led 26-19)

SCORED LESS THAN 20 POINTS IN THE FIRST HALF 1/24/04 @ Air Force, 19 (trailed 19-42)

SCORED LESS THAN 20 POINTS IN THE SECOND HALF

**SCORED OVER 50 POINTS IN FIRST HALF** 11/30/02 vs. Rice. 56

**SCORED OVER 50 POINTS IN SECOND HALF** 

12/29/03 vs. ISU at Cable Car, 51

**SCORED OVER 60 POINTS IN FIRST HALF** 

**SCORED OVER 60 POINTS IN SECOND HALF** 12/28/95 vs. Morgan St. 61

**ALLOWED OVER 50 POINTS IN A HALF** 

12/23/03 at Utah State - 51 (first half)

**WON BY 50 POINTS** 

2/25/93 vs. Sacramento State (50) 128-78 W

**WON BY 40 POINTS** 

12/12/01 vs. Fort Lewis (48) 101-53 W

**WON BY 30 POINTS** 

12/10/03 vs. Western Oregon (36) 92-56 W

**WON BY 25 POINTS** 

1/17/04 vs. CSU (29) 82-53 W

**LOST BY 25 POINTS** 

'04 @ NC State (27) 89-62 L

PLAYED OVERTIME GAME 9/04 vs. SDSU 83-69 W

**WON GAME IN SINGLE OVERTIME** 2/9/04 vs SDSH 83-69 W

LOST IN OVERTIME

3/14/03 vs. CSU at MWC 80-86 L

**PLAYED A DOUBLE OT GAME** 

3/5/88 vs. Utep 80-83 L 20T

PLAYED A TRIPLE OT GAME

2/28/98 @ Utep 76-75 W 30T

**WON 15 STRAIGHT GAMES** 

**WON 10 STRAIGHT GAMES** 

**WON 9 STRAIGHT GAMES** 

**WON 6 STRAIGHT GAMES** 003-04 (twice)

**LOST 3 STRAIGHT GAMES** 

2004 @ AFA, @ UNM, @ Utah

**LOST 4 STRAIGHT GAMES** 999 Fresno St., @ UTEP, @ UNM, Utah

**IOST 5 STRAIGHT** 

**LOST 10 STRAIGHT GAMES** 

1996-97 (21) - school record

WENT TO AN NCAA GAME

/18/04 vs. Syracuse 75-80 L

**WON AN NCAA GAME** 3/18/93 vs. SMU 80-71 W Then lost to Kansas 76-90 in second round

**WON TWO NCAA GAMES** 

1980-81 Princeton 60-51, UCLA 78-55, Notre Dame 51-50 Then lost to Virginia 60-74 L

**WON THREE NCAA GAMES** 

Same as above

**WON FOUR NCAA GAMES** 

**PLAYED IN THE NIT** 

2001-2002 Season

**WON AN NIT GAME** 3/14/02 vs. UC Irvine 78-55 W

**WON TWO NIT GAMES** 

1999-00 Bowling Green 81-54, So. Illinois 82-57 Then lost to Notre Dame in quarterfinals

WON THREE NIT GAMES 1965-66 NIT CHAMPIONS

1950-51 NIT CHAMPIONS

WON CONFERENCE TOURNEY

**WON CONFERENCE REGULAR SEASON** 

2002-03 Tied with Utah

WON CONFERENCE REGULAR SEASON OUTRIGHT

APPEARED ON ESPN

3/1/04 vs. Utah, 70-57 W

APPEARED ON ESPN 2 /04 @ NC State, 89-62 L

APPEARED ON ESPN+PLUS

3/12/04 vs. Utah at MWC. 51-54 L

**APPEARED ON CBS** 3/15/03 vs. Syracuse 75-80 L

APPEARED ON ABC

3/6/04 at UNLV, 89-88 W

WAS RANKED IN THE TOP-25 AP POLL 1992-93 Season Ranked 21 st

FINISHED SEASON RANKED IN THE TOP-25 POLL 1987-88 Season 19th (AP), 17th (UPI)



# 2004-05 BYU Cougars Exhibition Stats Brigham Young Combined Team Statistics (as of Nov 16, 2004) All games

OVERALL

RECORD:

HOME

AWAY

NEUTRAL

## Player GP-GS Min-Avg FG-FGA Pct 3FG-FGA Pct FT-FTA Pct Off Def Tot Avg PF FO A TO Blk Stl Pts  1 HALL, Mike 2-2 51 25.5 10-16 .625 3-7 .429 6-6 1.000 6 1 7 3.5 4 0 6 5 0 5 29 2  2 JENSEN, Jared 2-2 30 15.0 7-12 .583 0-0 .000 6-9 .667 4 5 9 4.5 7 1 0 3 1 2 20 2  10 NASHIF, Terry 2-2 45 22.5 7-11 .636 2-2 1.000 3-4 .750 0 7 7 3.5 3.5 4 0 6 19  2 ROSE, Mike 2-1 35 17.5 8-18 .444 2-9 .222 0-0 .000 0 5 5 2.5 1 0 0 1 0 1 0 0 18  20 BURGESS, Sam 2-1 49 24.5 5-13 .385 0-7 .000 7-8 .875 1 2 3 1.5 3 0 1 1 1 1 3 17  3 AINGE, Austin 1-0 24 24.0 2-5 .400 0-2 .000 4-5 .800 0 9 9 9.0 0 0 5 3 0 1 1 1 1 3 17  41 MEADS, Garner 2-0 15 7.5 5-8 .625 0-0 .000 4-8 .500 5 3 8 4.0 1 0 0 1 0 1 1 4  41 MEADS, Garner 2-2 35 17.5 5-9 .556 0-0 .000 3-6 .500 3 5 8 4.0 6 1 0 1 3 4 13  44 PLAISTED, TRENT 2-0 21 10.5 3-4 .750 0-0 .000 5-7 .714 1 5 6 3.0 6 0 0 3 0 0 1  52 REISMAN, Joshua. 1-0 14 14.0 2-6 .333 0-2 .000 0-0 .000 1 8 9 4.5 2 0 2 2 1 4 6  43 DAWES, Derek 2-0 27 13.5 3-7 .429 0-0 .000 2-4 .500 4 8 8 4.0 2 0 0 1 3 1 6  42 REICHNER, Brock. 1-0 5 5.0 1-1 1.000 1-1 1.000 0-0 .000 0 1 1 1 1.0 0 0 0 0 0 0 1 3	RECORD: ALL GAMES CONFERENCE NON-CONFEREN			(2- (0-	0)		(2-0 (0-0	)		(0	WAY (-0)				((	EU1 0 - 0 0 - 0	))	L		
## Player	NON-CONFEREN	CE		-			(2-0	,							•	<b>J</b> – C	,,			
DI RALL, Mike. 2-2 512,5 10-16 625 3-7 .429 6-6 1.000 6 1 7 3.5 4 0 6 5 0 5 29  25 ZENSEN, Jaraed. 2-2 2 30 15.0 7-12 588 0-0 .000 6-9 .667 4 5 9 4.57 7 1 0 3 1 2 20  10 NASHIP, Terry. 2-2 45 22.5 7-11 6.36 2-2 1.000 3-4 .750 0 7 7 3.5 3 0 15 8 0 6 19  26 ROSE, Mike. 2-1 35 17.5 8-18 .444 2-9 .222 0-0 .000 0 0 5 5 2.3 10 0 0 1 1 0 0 1 18  20 BURGESS, Sam. 2-1 49 24.5 5-13 .385 0-7 .000 7-8 .875 1 2 3 1.5 3 0 1 1 1 3 37  21 AINDE, AUSTINIA 1-0 24 24.0 2-5 .400 0 -2 .000 4-5 .800 0 9 9 9.0 0 5 5 3 0 1 1 1 1 3 37  23 HURGESS, DAVIAL 2-0 15 7.5 5-8 .625 0-0 .000 3-6 .500 3 5 8 4.0 1 0 0 1 1 0 14  44 READS, GARGES. 2-2 35 17.5 5-9 .555 0-0 .000 3-6 .500 3 5 8 4.0 1 0 0 1 1 0 14  44 READS, GARGES. 2-0 21 10.5 3-4 .750 0-0 .000 3-6 .500 3 5 8 4.0 1 0 0 1 1 0 14  44 FLAISTED, TRENT. 2-0 21 10.5 3-4 .750 0-0 .000 5-7 .714 1 5 6 3.0 6 0 0 3 0 0 1 1  50 REISMAN, JOHN. 1-0 1 4 14.0 2-6 .333 0-2 .000 0-0 .000 0-0 3 3 3.0 2 0 1 4  40 YOUNG, Keena. 2-0 27 13.5 3-7 .429 0-0 .000 0-2 .000 1 8 9 4.5 2 0 2 2 1 1 4 6  43 DARRES, DEROK. 2-0 2-0 27 13.5 3-7 .429 0-0 .000 0-2 .000 1 8 9 4.5 2 0 0 0 1 3 1 1 3 1 5  34 BURGESS, JOHN. 2-0 6 4 .000 0-1 .000 3-4 .750 1 0 1 0.5 5 0 0 4 0 0 3 3  40 BURGESS, JOHN. 2-0 6 4 .000 0-1 .000 3-4 .750 1 0 1 0.5 5 0 0 4 0 0 3 3  40 BURGESS, JOHN. 2-0 6 4 .001 0-1 .000 0-0 .000 3-4 .750 1 0 1 0.5 5 0 0 4 4 0 0 3  40 BURGESS, JOHN. 2-0 6 4 .001 1 1 122  TEAM STATISTICS  BY OFF  BAY OFF  BAY OFF  BAY OFF  BAY OFF  BAY OFF  CORNON. 4-8 4-8 4-8 4-8 4-8 4-8 4-8 4-8 4-8 4-8	<del>-</del>	_			3FG-FGA	Pct							PF	FO	A	TO	Blk	Stl	Pts	Avg
10 MASHIF, Terry 2-2		51 25.5			3-7	.429	6-6													14.5
02 ROSE, Mike																		_		10.0
20 BURGESS, Sam																				9.5
13 AINCE, Austin. 1-0																				
34 BURGESS, David 2-0 15 7.5 5-8 .625 0-0 .000 4-8 .500 5 3 8 8.0 1 0 0 1 1 1 0 14 44 MEADS, GARRINE . 2-2 3517.5 5-9 .556 0-0 .000 3-6 .500 3 5 6 8.0 6 0 1 3 4 13 4 134 44 MEADS, GARRINE . 2-0 21 10.5 3-4 .750 0-0 .000 5-7 .714 1 5 6 3.0 6 0 0 3 2 0 1 1 4 03 YOUNG, Keena 2-0 27 13.5 3-7 .429 0-0 .000 0-0 .000 0 1 8 9 4.5 2 0 2 2 1 1 4 6 6 10 3 MEDIAN . 2-1 1 1 1 1 1 1 1 1 1 1 1 1 1 1 1 1 1 1																				8.0
44 MEADS, Garner. 2-2 35 17.5 5-9 .556 0-0 .000 3-6 .500 3 5 8 4.0 6 1 0 1 3 4 13 4 13 48 14 151 TREMT. 2-0 21 10.5 3-4 .750 0-0 .000 5-7 .714 1 5 6.0 6 0 3 0 6 0 3 0 1 1 05 REISMAN, JOSHNAA. 1-0 14 14.0 2-6 .333 0-2 .000 0-0 .000 0 3 3 3 3.0 2 0 2 2 2 1 4 6 4 30 YOUNG, Keena. 2-0 27 13.5 3-7 .42 9 0-0 .000 0 0-2 .000 1 8 4 8 4.0 2 0 0 2 2 2 1 4 6 4 4 8 840.0 2 0 0 1 3 1 6 6 1 8 1 1 1 1 1 1 1 1 1 1 1 1 1 1 1																				7.0
44 PILASTED, TRENT. 2-0 21 10.5 3-4 .750 0-0 .000 5-7 .71.4 1 5 6 3.0 6 0 0 3 2 0 0 1 1 4 0 5 REISMAN, Joshua. 1-0 14 14.0 2-6 .33 0 -2 10.0 0 0 0 0 0 0 3 3.0 0 2 1 4 0 3 YOUNG, Keena. 2-0 27 13.5 3-7 .429 0-0 .000 0 -2 .000 1 8 9 4.5 2 0 2 2 1 4 6 6 12 REICHNER, Brook. 1-0 5 5.0 1 -1 1.000 0-0 .000 0 2-4 .500 4 4 8 4 0 2 0 0 1 3 1 6 1 2 REICHNER, Brook. 1-0 5 5.0 1 -1 1.000 1-1 1.000 0-0 .000 0 1 1 1.0 1 0 0 0 0 0 1 3 1 6 1 1.0 1 0 0 0 0 0 0 0 0 0 0 0 0 0 0 0 0																				6.5
03 TOMON, Keena. 2-0 27 13.5 3-7 429 0-0 .000 0-2 .000 1 8 9 4.5 2 0 2 2 1 4 6 6 13 DAMES, Derek. 2-0 27 13.5 2-4 .500 0-0 .000 2-4 .500 4 8 4 0.0 2 0 0 1 3 1 6 6 12 EXICINER, Brock. 1-0 5 5.0 1-1 1.000 1-1 1.000 0-0 .000 3-4 .500 4 8 4 0.0 2 0 0 1 3 1 5 1 6 6 12 EXICINER, Brock. 1-0 5 5.0 1-1 1.000 1-0 .000 0-0 .000 0 1 1 1.0 1 0 0 0 0 0 1 3 1 6 1 0 0 0 1 1 3 1 6 6 12 EXICINER, Brock. 1-0 5 5.0 1 4 0.00 1-1 1.000 1-0 .000 0-0 .000 1 1 1.0 1 0 1 0 0 0 0 1 1 3 1 0 0 0 1 1 1 1 0 0 1 0 0 0 1 1 1 1																				
43 DAMES, Derek. 2-0 27 13.5 2-4 500 0-0 .000 2-4 500 4 8 8 4.0 2 0 0 1 3 1 6 12 REICHINE, Rocck. 1-0 5 5.0 1-1 1.000 1-1 1.000 1-0 .000 0 1 1 1.00 1 0 0 0 0 1 3 3 5 MILES, Chris. 2-0 14 7.0 0-1 .000 0-0 .000 3-4 .750 1 0 1 0.1 0.5 5 0 0 4 0 0 3 0 1 0 1 0.5 5 0 0 0 4 0 0 3 0 1 0 1 0 0 0 0 0 0 0 0 0 0 0 0 0		14 14.0	2-6	.333	0-2	.000	0-0	.000	0	3	3	3.0	2	0	3	2	0	1	4	4.0
12 RECIONER, Brock. 1-0 5 5.0 1-1 1.000 1-1 1.000 0-0 0.00 0 1 1 1.0 1 0 0 0 0 1 3 3 54 MILES, Chris. 2-0 14 7.0 0-1 0.00 0-0 0.000 3-4 7.50 1 0 1 0.5 5 0 0 4 0 0 3 3 04 BURGESS, Joshua. 2-0 8 4.0 0-4 0.00 0-1 0.00 0-0 0.00 0 0 0 0 0 0 0 0 0 0 1 0 1 0 0 0 TEAM. 0 0 0 6 6 3.0 0 0 0 0 0 0 0 0 0 0 0 0 0 0 0 0 0 0	03 YOUNG, Keena 2-0	27 13.5	3-7	. 429	0-0	.000	0-2	.000	1	8	9	4.5	2	0	2	2	1	4	6	3.0
54 MILES, Chris. 2-0 14 7.0 0-1 .000 0-0 .000 3-4 .750 1 0 1 0.5 5 0 0 4 0 0 3 3 04 SURGESS, Joshua. 2-0 8 4.0 0-4 .000 0-1 .000 0-0 .000 0 0 0 0 0 0 0 2 0 1 0 1 0 0 0 TEAM.	43 DAWES, Derek 2-0	27 13.5	2-4	.500	0-0	.000	2-4	.500	4	4			2	0	0	1	3	1	6	3.0
Q4 BURGESS, Joshua.   2-0   8 4.0   0-4   0.00   0-1   0.00   0-0   0.00   0   0   0   0   0   0   0   0																				3.0
TEAM																				1.5
Total		8 4.0	0-4	.000	0-1	.000	0-0	.000						0	1		1	0	0	0.0
Total									U	6	6	3.0	U			0				
Opponents.         2         400         41-121         .339         11-41         .268         29-43         .674         24         44         68         34.0         52         - 26         41         0         15         122         TEAM STATISTICS         BY         OPP         DATE         OPPONENT         W/L         SCOR ATTENT           SCORING.         171         122         11/5/04         BRIGHAM YOUNG -HAWAII         W         85-70         97'           Points per game.         85.5         61.0         11/12/04         CALGARY DINOS         W         86-52         95'           Scoring margin.         +24.5         -         -         FIELD GOALS-ATT.         60-119         41-121         4			60-119	.504	8-31	.258	43-63	. 683	26	64	90 4	 5.0	45	2	33	35	11	28	171	85.5
SCORING																				
SCORING	TEAM STATISTICS	В	SY	OP	P	DATE	B	OE	PONENT	,					W	/L	sc	ORE	ATTE	ND
Points per game				10	-															
Scoring margin												MATT								
FIELD GOALS-ATT. 60-119 41-121 Field goal pct504 .339 3 POINT FG-ATT. 8-31 11-41 3-point FG pct258 .268 3-pt FG made per game .4.0 .5.5 FREE THROWS-ATT. 43-63 .29-43 Free throw pct683 .674 REBOUNDS90 .68 Rebounds per game .45.0 .34.0 Rebounding margin .11.0 ASSISTS .33 .26 Assists per game .16.5 .13.0 TURNOVERS .35 .41 Turnovers per game .17.5 .20.5 Turnover margin .+3.0 Assist/turnover ratio .0.9 .0.6 STEALS .28 .15 Steals per game .14.0 .7.5 BLOCKS .11 .0 Blocks per game .5.5 .0.0 WINNING STREAK .2 Home win streak .2 ATTENDANCE .19347 .0 Home games-Avg/Game .2-9674 .0-0 Neutral site-Avg/Game 0-0  SCORE BY PERIODS: .1st 2nd Total							2/04	C.	шогич	DIMO					"		00	, 52	,,,	72
Field goal pct				41-12	1															
3-point FG pct.																				
3-pt FG made per game. 4.0 5.5 FREE THROWS-ATT. 43-63 29-43 Free throw pct. 683 .674 REBOUNDS. 90 68 Rebounds per game. 45.0 34.0 Rebounding margin. +11.0 - ASSISTS. 33 26 Assists per game. 16.5 13.0 TURNOVERS. 35 41 Turnovers per game. 17.5 20.5 Turnover margin. +3.0 - Assist/turnover ratio. 0.9 0.6 STEALS. 28 15 Steals per game. 14.0 7.5 BLOCKS. 11 0 Blocks per game. 5.5 0.0 WINNING STREAK. 2 - Home win streak. 2 - ATTENDANCE. 19347 0 Home games-Avg/Game. 2-9674 0-0 Neutral site-Avg/Game 0-0  SCORE BY PERIODS: 1st 2nd Total	3 POINT FG-ATT	8-3	1	11-43	1															
FREE THROWS-ATT.	3-point FG pct	.25	8	.26	В															
Free throw pct.       683       674         REBOUNDS.       90       68         Rebounds per game.       45.0       34.0         Rebounding margin.       +11.0       -         ASSISTS.       33       26         Assists per game.       16.5       13.0         TURNOVERS.       35       41         Turnover per game.       17.5       20.5         Turnover margin.       +3.0       -         Assist/turnover ratio.       0.9       0.6         STEALS.       28       15         Steals per game.       14.0       7.5         BLOCKS.       11       0         BLOCKS.       11       0         WINNING STREAK.       2       -         ATTENDANCE.       19347       0         Home win streak.       2       -         ATTENDANCE.       19347       0         Neutral site-Avg/Game.       2-9674       0-0         Neutral site-Avg/Game.       2-9674       0-0	3-pt FG made per game	4.	0																	
REBOUNDS																				
Rebounds per game       45.0       34.0         Rebounding margin       +11.0       -         ASSISTS       33       26         Assists per game       16.5       13.0         TURNOVERS       35       41         Turnovers per game       17.5       20.5         Turnover margin       +3.0       -         Assist/turnover ratio       0.9       0.6         STEALS       28       15         Steals per game       14.0       7.5         BLOCKS       11       0         Blocks per game       5.5       0.0         WINNING STREAK       2       -         Home win streak       2       -         ATTENDANCE       19347       0         Home games-Avg/Game       2-9674       0-0         Neutral site-Avg/Game       -       0-0         SCORE BY PERIODS:       1st 2nd Total	<del>-</del>																			
Rebounding margin																				
ASSISTS																				
Assists per game																				
TURNOVERS																				
Turnover margin																				
Assist/turnover ratio. 0.9 0.6 STEALS	Turnovers per game	17.	5	20.	5															
STEALS       28       15         Steals per game       14.0       7.5         BLOCKS       11       0         Blocks per game       5.5       0.0         WINNING STREAK       2       -         Home win streak       2       -         ATTENDANCE       19347       0         Home games-Avg/Game       2-9674       0-0         Neutral site-Avg/Game       -       0-0         SCORE BY PERIODS:       1st 2nd Total	Turnover margin	+3.	0		-															
Steals per game       14.0       7.5         BLOCKS       11       0         Blocks per game       5.5       0.0         WINNING STREAK       2       -         Home win streak       2       -         ATTENDANCE       19347       0         Home games-Avg/Game       2-9674       0-0         Neutral site-Avg/Game       -       0-0         SCORE BY PERIODS:       1st 2nd Total	Assist/turnover ratio																			
BLOCKS																				
Blocks per game 5.5 0.0 WINNING STREAK																				
WINNING STREAK																				
Home win streak 2 - ATTENDANCE				0.0	-															
ATTENDANCE					_															
Home games-Avg/Game 2-9674 0-0 Neutral site-Avg/Game 0-0  SCORE BY PERIODS: 1st 2nd Total																				
Neutral site-Avg/Game       -       0-0         SCORE BY PERIODS:       1st 2nd Total	_																			
			-	0-0	0															
		1st	2nd																	
DII 9 10 10 10 10 10 10 10 10 10 10 10 10 10		Q5	76 -																	
Opponents																				

Official Basketball Box Score -- GAME TOTALS -- FINAL STATISTICS Brigham Young -Hawaii vs Brigham Young 11/5/04 7:05 at Provo, Utah

11/5/04 /:05 at Provo, Uta	an 												
VISITORS: Brigham Young -	 Hawaii												
VISITORS: Brigham Toung -	TOT-FG	3-PT		DET	BOUN	IDC							
## Dlavor Namo			FT-FTA				ישת	TP	7	ШΟ	BLK	c	MTN
## Player Name	8-22			_		7				_			
		1-3	8-9	2	5	-	4	25	4	3	0	0	33
50 SMYLIE, Austin f	2-4	0-1	6-8	0	6	6	5	10	2	2	0	2	24
12 OPUNUI, Shawn g	2-7	1-3	4-5	0	1	1	3	9	1	2	0	0	33
13 STOWELL, Michale g	5-11	2-4	4-7	5	1	6	3	16	1	1	0	1	33
20 PETERSON, Paul g	0-3	0-1	0-0	0	2	2	3	0	2	3	0	0	16
05 DALEY, Dean	0-2	0-2	0-0	0	0	0	2	0	0	0	0	1	9
10 WATKINS, Thomas	2-7	2-6	0-0	1	1	2	3	6		1	0	2	27
21 SOLIS, Jason	0-2	0-1	2-2	1	1	2	2	2		1	0	0	13
40 FELLARS, C.J	1-2	0-0	0-1	2	2	4	5	2	0	2	0	0	10
55 SMITH, Micah	0-1	0-0	0-0	1	0	1	1	0	0	0	0	0	2
TEAM				3	2	5							
Totals	20-61	6-21	24-32	15	21	36	31	70	17	15	0	6	200
TOTAL FG% 1st Half: 7-24	29.2%	2nd #	alf: 13	-37	35	<b>1</b>	Ca	me:	32	<b>ጸ</b> ջ	ישת	ADE	<b>.</b>
3-Pt. FG% 1st Half: 2-9		2nd H			33.			me:				EBS	
F Throw % 1st Half: 18-24		2nd H	_	-12 -8		_		me:				ева 2	•
r intow o ist nair. 10-24	73.00	ZIIG R	arr. 0.	· U	, 5.	<b>U</b> -0	Ga	e .	, 5	. 0 0		_	
HOME TEAM: Brigham Young													
	TOT-FG	3-PT			BOUN	_							
## Player Name	FG-FGA		FT-FTA	_		TOT	PF	ΤP	A		BLK		MIN
01 HALL, Mike f	4-9	2-5	6-6	3	1	4	4	16	2	3	0	2	27
41 MEADS, Garner f	3-4	0-0	0-2	2	3	5	5	6	0	1	2	2	16
52 JENSEN, Jared c	4-6	0-0	2-5	4	3	7	5	10	0	1	0	1	16
02 ROSE, Mike g	2-8	0-5	0-0	0	4	4	1	4	0	1	0	0	18
10 NASHIF, Terry g	4-5	1-1	0-0	0	1	1	3	9	6	2	0	1	19
03 YOUNG, Keena	2-3	0-0	0-2	0	3	3	1	4	1	2	0	1	13
04 BURGESS, Joshua	0-1	0-1	0-0	0	0	0	1	0	0	0	0	0	2
13 AINGE, Austin	2-5	0-2	4-5	0	9	9	0	8	5	3	0	1	24
20 BURGESS, Sam	3-8	0-4	4-5	0	2	2	2	10	1	1	1	2	30
34 BURGESS, David	1-1	0-0	3-6	3	0	3	1	5	0	1	0	0	4
43 DAWES, Derek	1-2	0-0	0-0	1	1	2	1	2	0	0	1	1	13
44 PLAISTED, TRENT	2-3	0-0	4-4	1	5	6	3	8	0	2	0	0	14
54 MILES, Chris	0-0	0-0	3-4		0	1	1	_	0	1	0	0	4
TEAM													
Totals	28-55	3-18	26-39	15	32	47	28	85	15	18	4	11	200
TOTAL FG% 1st Half: 19-34	55 QS	2nd =	alf: 9	-21	42	<b>Q</b> S	Ga	me:	50	Q٥	ישת	ADE	ı.
3-Pt. FG% 1st Half: 19-34												EBS	
												ьь: 4	,
F Throw % 1st Half: 6-14	4 <b>∠</b> . Уб	∠na H	атт: ZU.	-25	δU.	Uf	Ga	me:	00	. <i>1</i> ठ		-1	
Officials, David Wall, Chi	own Tob		n Niele										
Officials: David Hall, Sha Technical fouls: Brigham					i ah-	.1.	<b>D</b> ~÷	ah	n V-	<b></b>	~_ U ^ '	т т	
Mike.	roung -r	.awall-	SIOMETIT	, M.	LCIIS	ıте.	DI.T	gnai	u I(	ung	-пA.	··· ,	
Attendance:													

Score by Periods	1st	2nd	To	otal
Brigham Young -Hawaii	34	36	-	70
Brigham Young	44	41	_	85

6-14 3-13 1-3 0-3 2-5 4-7 0-0 0-0 1-2 1-5	0-0 0-1 1-2 0-5 1-3 0-0 0-2 2-4 0-0 0-0 0-0 1-3	FT-FTA 0-0 0-1 2-6 2-2 0-0 0-0 0-0 0-0 0-0 0-0 1-2	OF 0 0	DE 2 2 3 3 1 0 3 1 0 2		5 2 4 0 0 1 0 2 0	TP 0 6 15 8 3 0 4 10 0	A 0 0 3 2 0 0 0 0 2 0	TO 2 2 5 7 3 0 4 1 1 0	BLK 0 0 0 0 0 0 0	1 2 0 0 1 0 3 0	MI 2 3 2 1 1 1
0-0 3-8 6-14 3-13 1-3 0-3 2-5 4-7 0-0 0-0 1-2 1-5	0-0 0-1 1-2 0-5 1-3 0-0 0-2 2-4 0-0 0-0 0-0 1-3	0-0 0-1 2-6 2-2 0-0 0-0 0-0 0-0 0-0	0 0 6 0 0 0 1 0 0	2 2 3 3 1 0 3 1 0	2 9 3 1 1 3 1 0	5 2 4 0 0 1 0 2 0	0 6 15 8 3 0 4 10 0	0 0 3 2 0 0 0 0	2 2 5 7 3 0 4 1	0 0 0 0 0 0 0	1 2 0 0 1 0 3 0	2 3 3 2 1 1
3-8 6-14 3-13 1-3 0-3 2-5 4-7 0-0 0-0 1-2 1-5	0-1 1-2 0-5 1-3 0-0 0-2 2-4 0-0 0-0 0-0 1-3	0-1 2-6 2-2 0-0 0-0 0-0 0-0 0-0 0-0	0 6 0 0 0 1 0 0	2 3 3 1 0 3 1	2 9 3 1 1 3 1 0	2 4 0 0 1 0 2 0	6 15 8 3 0 4 10 0	0 3 2 0 0 0 0	2 5 7 3 0 4 1	0 0 0 0 0 0	2 0 0 1 0 3 0	2 3 3 2 1 1
6-14 3-13 1-3 0-3 2-5 4-7 0-0 0-0 1-2 1-5	1-2 0-5 1-3 0-0 0-2 2-4 0-0 0-0 0-0 1-3	2-6 2-2 0-0 0-0 0-0 0-0 0-0 0-0	6 0 0 1 0 0 0	3 3 1 0 3 1	9 3 1 1 3 1	4 0 0 1 0 2 0	15 8 3 0 4 10 0	3 2 0 0 0 0 2	5 7 3 0 4 1	0 0 0 0 0	0 0 1 0 3 0	3 2 1 1
3-13 1-3 0-3 2-5 4-7 0-0 0-0 1-2 1-5	0-5 1-3 0-0 0-2 2-4 0-0 0-0 0-0	2-2 0-0 0-0 0-0 0-0 0-0 0-0	0 0 0 1 0 0 0	3 1 0 3 1 0	3 1 1 3 1	0 0 1 0 2 0	8 3 0 4 10 0	2 0 0 0 0 2	7 3 0 4 1	0 0 0 0 0 0	0 1 0 3 0	3 2 1 1 1
1-3 0-3 2-5 4-7 0-0 0-0 1-2 1-5	1-3 0-0 0-2 2-4 0-0 0-0 0-0	0-0 0-0 0-0 0-0 0-0 0-0	0 0 1 0 0 0	3 1 0 3 1	3 1 1 3 1	0 1 0 2 0	3 0 4 10 0 0	0 0 0 0 2	3 0 4 1	0 0 0 0	1 0 3 0	2 1 1 1
0-3 2-5 4-7 0-0 0-0 1-2 1-5	0-0 0-2 2-4 0-0 0-0 0-0 1-3	0-0 0-0 0-0 0-0 0-0 0-0	0 1 0 0 0	1 0 3 1 0	1 1 3 1	1 0 2 0 0	0 4 10 0 0	0 0 0 2	0 4 1 1	0 0 0	0 3 0 0	1 1 1
2-5 4-7 0-0 0-0 1-2 1-5	0-2 2-4 0-0 0-0 0-0 1-3	0-0 0-0 0-0 0-0 0-0	1 0 0 0	0 3 1 0	1 3 1 0	0 2 0 0	4 10 0 0	0 0 2	4 1 1	0 0	3 0 0	1 1
4-7 0-0 0-0 1-2 1-5	2-4 0-0 0-0 0-0 1-3	0-0 0-0 0-0 0-0	0 0 0	3 1 0	3 1 0	2 0 0	10 0 0	0	1 1	0	0	1
0-0 0-0 1-2 1-5	0-0 0-0 0-0 1-3	0-0 0-0 0-0	0 0	1 0	1	0 0	0 0	2	1	0	0	
0-0 1-2 1-5	0-0 0-0 1-3	0-0 0-0	0	0	0	0	0			_		
1-2 1-5	0-0 1-3	0-0	0	_	-		_	U				
1-5	1-3		_				•	_	_	0	1	-
		1-2	U	•		2 5	2 4	2	0	0	1	1
1-60	E-20		_	2	2	5	4	0	1	0	0	1
1-60		F 11	2	1	3	01	F 0	_	26	^	^	20
	5-20	5-11	9	23	32	21	52	9	26	0	9	20
2.1%	2nd Ha	lf: 12-	-32	37.	<b>5</b> %	Gar	ne:	35	. 0%	DE	ADI	3
3.3%	2nd Ha	lf: 2-	-11	18.	<b>2</b> %	Gar	ne:	25	. 0 ક	R	EBS	3
6.7%	2nd Ha	lf: 3-	-8	37.	<b>5</b> %	Gar	ne:	45	. 5ક		2	
OT-FG	3-PT		REE	BOUN	DS							
G-FGA F	G-FGA	FT-FTA	OF	DE	TOT	PF	TР	A	TO	BLK	s	M]
6-7	1-2	0-0	3	0	3	0	13	4	2	0	3	2
2-5	0-0	3-4	1	2	3	1	7	0	0	1	2	1
3-6	0-0	4-4	0	2	2	2	10	0	2	1	1	1
3-6	1-1	3-4	0	6	6	0	10	9	6	0	5	2
2-5	0-3	3-3	1	0	1	1	7	0	0	0	1	1
6-10	2-4	0-0	0	1	1	0	14	0	0	0	0	1
1-4	0-0	0-0	1	5	6	1	2	1	0	1	3	1
0-3	0-0	0-0	0	0	0	1	0	1	0	1	0	
2-6	0-2	0-0	0	3	3	2	4	3	2	0	1	1
1-1	1-1	0-0	0	1	1	1	3	0	0	0	1	
4-7	0-0	1-2	2	3	5	0	9	0	0	1	0	1
1-2	0-0	2-4	3	3	6	1	4	0	1	2	0	1
1-1	0-0	1-3	0	0	0	3	3	0	1	0	0	
0-1	0-0	0-0	0	0	0	4	0	0	3	0	0	1
				6	_							
				6	6							
2-64	5-13	17-24	11	32	_	17	86	18	17	7	17	20
				32	43							
6.7%	2nd Ha	17-24 alf: 10- alf: 2-	-31	32 32.	<b>43</b>	Gar	86 me:	50	. 0%	DE	17 ADI EBS	3
	6.7% OT-FG G-FGA F 6-7 2-5 3-6 3-6 2-5 6-10 1-4 0-3 2-6 1-1 4-7 1-2 1-2	6.7% 2nd Ha  DT-FG 3-PT  G-FGA FG-FGA  6-7 1-2  2-5 0-0  3-6 1-1  2-5 0-3  6-10 2-4  1-4 0-0  0-3 0-0  2-6 0-2  1-1 1-1  4-7 0-0  1-2 0-0  1-1 0-0	OT-FG 3-PT G-FGA FG-FGA FT-FTA 6-7 1-2 0-0 2-5 0-0 3-4 3-6 0-0 4-4 3-6 1-1 3-4 2-5 0-3 3-3 6-10 2-4 0-0 1-4 0-0 0-0 0-3 0-0 0-0 0-3 0-0 0-0 0-3 0-0 0-0 1-1 1-1 0-0 4-7 0-0 1-2 1-2 0-0 2-4 1-1 0-0 1-3	0.7% 2nd Half: 3-8  OT-FG 3-PT REF G-FGA FG-FGA FT-FTA OF 6-7 1-2 0-0 3 2-5 0-0 3-4 1 3-6 0-0 4-4 0 3-6 1-1 3-4 0 2-5 0-3 3-3 1 6-10 2-4 0-0 0 1-4 0-0 0-0 1 0-3 0-0 0-0 0 1-4 0-0 0-0 1 0-3 0-0 0-0 0 1-1 1-1 0-0 0 1-7 0-0 1-2 2 1-2 0-0 2-4 3 1-1 0-0 1-3 0	0.7% 2nd Half: 3-8 37.  OT-FG 3-PT REBOUN  G-FGA FG-FGA FT-FTA OF DE  6-7 1-2 0-0 3 0  2-5 0-0 3-4 1 2  3-6 0-0 4-4 0 2  3-6 1-1 3-4 0 6  2-5 0-3 3-3 1 0  6-10 2-4 0-0 0 1  1-4 0-0 0-0 1 5  0-3 0-0 0-0 0 0  2-6 0-2 0-0 0 3  1-1 1-1 0-0 0 1  4-7 0-0 1-2 2 3  1-2 0-0 2-4 3 3  1-1 0-0 1-3 0 0	OT-FG 3-PT REBOUNDS G-FGA FG-FGA FT-FTA OF DE TOT 6-7 1-2 0-0 3 0 3 2-5 0-0 3-4 1 2 3 3-6 0-0 4-4 0 2 2 3-6 1-1 3-4 0 6 6 2-5 0-3 3-3 1 0 1 6-10 2-4 0-0 0 1 1 1-4 0-0 0-0 1 5 6 0-3 0-0 0-0 0 0 0 2-6 0-2 0-0 0 3 3 1-1 1-1 0-0 0 1 1 4-7 0-0 1-2 2 3 5 1-2 0-0 2-4 3 3 6 1-1 0-0 1-3 0 0 0	6.7% 2nd Half: 3-8 37.5% Gar OT-FG 3-PT REBOUNDS G-FGA FG-FGA FT-FTA OF DE TOT PF 6-7 1-2 0-0 3 0 3 0 2-5 0-0 3-4 1 2 3 1 3-6 0-0 4-4 0 2 2 2 3-6 1-1 3-4 0 6 6 0 2-5 0-3 3-3 1 0 1 1 6-10 2-4 0-0 0 1 1 0 1-4 0-0 0-0 1 5 6 1 0-3 0-0 0-0 0 0 0 0 1 2-6 0-2 0-0 0 3 3 2 1-1 1-1 0-0 0 1 1 1 4-7 0-0 1-2 2 3 5 0 1-2 0-0 2-4 3 3 6 1 1-1 0-0 1-3 0 0 0 3	OT-FG 3-PT REBOUNDS G-FGA FG-FGA FT-FTA OF DE TOT PF TP 6-7 1-2 0-0 3 0 3 0 13 2-5 0-0 3-4 1 2 3 1 7 3-6 0-0 4-4 0 2 2 2 10 3-6 1-1 3-4 0 6 6 0 10 2-5 0-3 3-3 1 0 1 1 7 6-10 2-4 0-0 0 1 1 0 14 1-4 0-0 0-0 1 5 6 1 2 0-3 0-0 0-0 0 0 0 1 1 0 2-6 0-2 0-0 0 3 3 2 4 1-1 1-1 0-0 0 1 1 1 3 4-7 0-0 1-2 2 3 5 0 9 1-2 0-0 2-4 3 3 6 1 4 1-1 0-0 1-3 0 0 0 3 3	OT-FG 3-PT REBOUNDS G-FGA FG-FGA FT-FTA OF DE TOT PF TP A 6-7 1-2 0-0 3 0 3 0 13 4 2-5 0-0 3-4 1 2 3 1 7 0 3-6 0-0 4-4 0 2 2 2 10 0 3-6 1-1 3-4 0 6 6 0 10 9 2-5 0-3 3-3 1 0 1 1 7 0 6-10 2-4 0-0 0 1 1 0 14 0 1-4 0-0 0-0 1 5 6 1 2 1 0-3 0-0 0-0 0 0 0 0 1 0 1 2-6 0-2 0-0 0 3 3 2 4 3 1-1 1-1 0-0 0 1 1 1 3 0 4-7 0-0 1-2 2 3 5 0 9 0 1-2 0-0 2-4 3 3 6 1 4 0 1-1 0-0 1-3 0 0 0 3 3 0	OT-FG 3-PT REBOUNDS G-FGA FG-FGA FT-FTA OF DE TOT PF TP A TO 6-7 1-2 0-0 3 0 3 0 13 4 2 2-5 0-0 3-4 1 2 3 1 7 0 0 3-6 0-0 4-4 0 2 2 2 10 0 2 3-6 1-1 3-4 0 6 6 0 10 9 6 2-5 0-3 3-3 1 0 1 1 7 0 0 6-10 2-4 0-0 0 1 1 0 14 0 0 1-4 0-0 0-0 1 5 6 1 2 1 0 0-3 0-0 0-0 0 0 0 1 1 0 1 0 0-3 0-0 0-0 0 0 0 1 1 1 0 1 0-3 0-0 0-0 0 3 3 2 4 3 2 1-1 1-1 0-0 0 1 1 1 3 0 0 1-2 0-0 2-4 3 3 6 1 4 0 1 1-1 0-0 1-3 0 0 0 3 3 0 1	6.7% 2nd Half: 3-8 37.5% Game: 45.5%  OT-FG 3-PT REBOUNDS  G-FGA FG-FGA FT-FTA OF DE TOT PF TP A TO BLK 6-7 1-2 0-0 3 0 3 0 13 4 2 0 2-5 0-0 3-4 1 2 3 1 7 0 0 1 3-6 0-0 4-4 0 2 2 2 2 10 0 2 1 3-6 1-1 3-4 0 6 6 0 10 9 6 0 2-5 0-3 3-3 1 0 1 1 7 0 0 0 6-10 2-4 0-0 0 1 1 0 14 0 0 0 1-4 0-0 0-0 1 5 6 1 2 1 0 1 0-3 0-0 0-0 0 0 0 1 1 0 1 0 1 0-3 0-0 0-0 0 0 0 1 1 1 0 1 0 1 0-3 0-0 0-0 0 0 0 1 1 1 0 1 0 1 0-3 0-0 0-0 0 0 0 0 1 1 1 0 1 0-4 0-0 0-1 2 2 3 5 0 9 0 0 1 0-2 0-0 2-4 3 3 6 1 4 0 1 2 0-1 0-0 1-3 0 0 0 3 3 0 1 0	20.7% 2nd Half: 3-8 37.5% Game: 45.5% 2  DT-FG 3-PT REBOUNDS  G-FGA FG-FGA FT-FTA OF DE TOT PF TP A TO BLK S  6-7 1-2 0-0 3 0 3 0 13 4 2 0 3  2-5 0-0 3-4 1 2 3 1 7 0 0 1 2  3-6 0-0 4-4 0 2 2 2 2 10 0 2 1 1  3-6 1-1 3-4 0 6 6 0 10 9 6 0 5  2-5 0-3 3-3 1 0 1 1 7 0 0 0 1  6-10 2-4 0-0 0 1 1 0 14 0 0 0 0  1-4 0-0 0-0 1 5 6 1 2 1 0 1 3  0-3 0-0 0-0 0 0 0 1 0 1 0 1 0 1  0-3 0-0 0-0 0 0 0 1 1 1 1 0 1  1-1 1-1 0-0 0 1 1 1 3 0 0 0 1  4-7 0-0 1-2 2 3 5 0 9 0 0 1 0  1-2 0-0 2-4 3 3 6 1 4 0 1 2 0  1-1 0-0 1-3 0 0 0 3 3 0 1 0

Exhibition game

## 2003-04 BYU Cougars Final Stats BYU Cougars Combined Team Statistics (as of Jul 27, 2004) All games

RECORD: ALL GAMES CONFERENCE NON-CONFEREN			OVE (21- (10- (11-	-4)		HOMI (13-0) (7-0)	O)		(	AWA 5-7 3-4 2-3	7) L)			(	EU1 3-2 0-0 3-2	2)	L		
		•		3-PT	•			•		UNDS-									
## Player GP-GS	MinAvg					FT-FTA		Off			_	PF	FO	A	TO	Blk	Stl	Pts	Avg
55 ARAUJO, Rafael 30-30			.573	8-30		122-169	.722				10.1	94	3	37	87	25	43	552	18.4
03 BIGELOW, Mark 30-30	956 31.9	129-300	.430	41-141	.291	104-129	.806	27	86	113	3.8	65	1	85	50	13	24	403	13.4
01 HALL, Mike 30-28		131-265	.494	24-69	.348	98-134	.731	48	56	104	3.5	60		54	58	14	42	384	12.8
04 LEMES, Luiz 30-30			.441	36-85		48-64	.750	10	81	91		51		136	71	5	38	262	8.7
00 WOODBERRY, Kevin 30-5	666 22.2		. 395	30-80	. 375		. 688	11	45		1.9	45	0	63	34		19	150	5.0
41 MEADS, Garner 29-18			.540	0-1	.000	29-45 6-12	. 644	35	48	83 19		73	2	9	28 13	12 1	11 4	123	4.2 3.9
02 ROSE, Mike 26-0 52 JENSEN, Jared 27-8	206 7.9 328 12.1	34-81	.420 .536	28-61 0-0	.459 .000		.500 .724	4 20	15 38	58		12 58	1	5	24	8	2	102 102	3.8
05 SHOFF, Jake 27-0	342 12.7	30-49	.612	0-0	.000		.567	30	43		2.7		5	11		6	14		
12 ROBERTS, Marc 5-0	43 8.6	2-6	.333	0-3	.000	4-6	. 667	2	5	7		1	0	3	2	Ö	1	8	1.6
13 AINGE, Austin 8-0	36 4.5	4-8	.500	1-4	.250	1-2	.500	0	3	3	0.4	6	0	6	6	1	0	10	1.3
15 DRESSER, Mike 5-0	12 2.4	2-3	. 667	0-0	.000	1-2	.500	0	1	1	0.2	0	0	1	0	0	1	5	1.0
10 NASHIF, Terry 23-1	171 7.4	6-22	.273	3-13	. 231	7-9	.778	2	22	24	1.0	21	1	26	10	1	9	22	1.0
TEAM								40	42	82	2.7	1			3				
Total		764-1571				501-692			701	1017	33 9	566	14						
Opponents 30		703-1561				382-548												1966	
TEAM STATISTICS		3Y	OPI		DATE	:		PPONE							I/L		CORE	ATTE	
SCORING	220		1966			21-03		OUTHER				SITY			1		3-54	137	
Points per game	73.	3	65.5	5	11-2	26-03	at C	alifo	rnia						L	46	6-47	106	504
Scoring margin	+7.	8	-	-	11/2	29/03	ט'.	TAH V	ALLEY	STA	re co	LLEGI	2	V	1	84	1-65	136	524
FIELD GOALS-ATT	764-157	1 70	3-1561	<u>.</u>	12/2	2/03	at B	OISE S	STATE	:				V	1	75	5-69	69	908
Field goal pct	.48		. 450			06/03		klahor			Jnive	rsity	?	V			5-71	162	
3 POINT FG-ATT	171-48		.78-507			.0/03		ESTER						V			2-56	103	
3-point FG pct	.35		.351 5.9			.3/03		OUTHER EBER S				πv		V.			5-61 5-65	156 127	
3-pt FG made per game FREE THROWS-ATT	5. 501-69		3.3 82-548			20/03 23-03		tah Si		ONI	VERSI:	LI		V	L		1-76	102	
Free throw pct	.72		. 697		Dec.			daho S		•				V			0-66		903
REBOUNDS	101		851		&Dec.			anta (						V			3-66		418
Rebounds per game	33.	9	28.4	ļ	01/0	2/04	S	AINT N	ARY'	s coi	LLEGE			V	1	70	)-55	138	327
Rebounding margin	+5.	5	-	-	01/0	7/04	at N	C Stat	te Wo	lfpa	ck				L	62	2-89	125	548
ASSISTS	4.4	15	372	2	*01-1	2-04	at S	AN DIE	EGO S	TATE					L	61	L-65	102	293
Assists per game	14.		12.4		*01/1			OLORAI						V	ī		2-53	176	
TURNOVERS	40		436		*1/19			NIV OI		MING				V			3-64	142	
Turnovers per game	13.		14.5		*1/24			ir For							L		2-74 3-65		359 540
Turnover margin Assist/turnover ratio	+0. 1.		0.9		*01-2 *01/3		at No	ew Mez tah	TCO						L L		5-65 5-64	155 144	
STEALS	20		197		*02/0	· .		EVADA	- T.2	S VE	GAS			V	_		1-61	170	
Steals per game	6.		6.6		*2/09			AN DIE							7 OT			116	
BLOCKS	9		65		*2-14			yomin						V	1		7-53	102	
Blocks per game	3.	3	2.2		*02-1			olora	-	-				V	1		9-73		526
WINNING STREAK		0	-		*02/2			NIV. (						V			3-71		367
Home win streak		.3	-		*02/2			IR FO						V			7-61		152
ATTENDANCE	19890		173193		*03/0	· .		NIVERS	SITY	OF U	l'AH			V			)-57	227	
Home games-Avg/Game	13-1530		.2-9895		*03/0		at U							V Te			9-88		641 328
Neutral site-Avg/Game		- 5	-10891	-		.1-04 .2-04	vs W	yoming tah	3					V	L		9-74 L-54		328 653
SCORE BY PERIODS:		2nd C	T T	otal		.8-04		yracus	se						L		5-80		286
BYU CougarsOpponents	1033		.6 - 2 -	2200 1966															