

BYU Athletic Communications • 30 SFH • Provo, Utah • (801) 422-8999 • Fax: (801) 422-0633 • www.byucougars.com Contact Information • Brent Johnson • mvolleyball_sid@byu.edu • (801) 361-7551 • Secondary Contact • Jeff Reynolds • jeff_reynolds@byu.edu • (801) 422-4909



2007 SCHEDULE/SCOREBOARD Opponent Cal-Baptist W, 3-0 Jan 5 Jan 6 Cal-Baptist W, 3-1 Jan 12 Jan 13 Jan 19 at StanfordW. 3-0 Jan 20 at StanfordW, 3-0 Jan 26 Jan 27 No. 13 Loyola-Chicago*......W, 3-0 No. 2 UC Irvine W, 3-0 Feb 2 Feb 3 No. 2 UC Irvine L, 3-2 at Cal-BaptistL, 3-0 Feb 13 at No. 2 Pepperdine.....L, 3-2 Feb 15 Feb 17 at No. 2 Pepperdine......L, 3-0 Feb 23 No. 12 Hawaii W. 3-0 Feb 24 March 2 at USC W, 3-1 March 3 at USC W, 3-0 at UC Santa Barbara7 p.m. March 9 at UC Santa Barbara7 p.m. March 10 at Cal. State Northridge7 p.m. March 23 at Cal. State Northridge7 p.m. March 24 March 29 March 30 April 6 UC San Diego......7 p.m. April 7 at University of the Pacific7 p.m. April 13 April 14 at University of the Pacific7 p.m. April 21-28 MPSF PlayoffsTBA NCAA ChampionshipsTBA May 3-5

*Outrigger Tournament at the University of Hawai'i

	Founded:	Oct. 15, 1875
	Elevation:	4,553 feet
	Enrollment:	
	Nickname:	
	Mascot:	•
	Colors:	
	2006 Record	
	2006 MPSF Record	
	MPSF Finish:	
	Co-Interim Head Coaches	
	Oo-interim ricad obacites	Ryan Millar (BYU, 2001)
	Seasons	, , ,
	Records at BYU	
	Career Records	
	Assistant Coach (Seasons)	
	Assistant Coach (Seasons)	ROD NellSOII (FIISI)
	LIEDIA DEL ATIONO	
	MEDIA RELATIONS	
	Primary Contact	
	Office Phone	' '
	Mobile Phone	(801) 361-7551
	Office FAX	' '
	Email	.mvolleyball_sid@byu.edu
	Secondary Contact	Jeff Reynolds
	Office Phone	(801) 422-4909
	Email	jeff_reynolds@byu.edu
1	I .	

#3 BYU (I3-4, 9-3) at #4 UCSB (I4-6, I0-5)

Robertson Gym (4,000) • Santa Barbara, Calif.



March 9 and IO, 2007 7 and 7 p.m. (PST)



Match Information

START TIME	
SITE:	Santa Barbara, Calif., Robertson Gym (4,000)
TELEVISION:	none
LIVE STATS:	none
LIVE INTERNET VIDEO:	none
THE SERIES:	BYU leads, 20-15
IN SANTA BARBARA:	UCSB leads, 9-7
LAST MEETING:	Jan. 21, 2006, BYU won, 3-0

ROAD PLAY CONTINUES IN SANTA BARBARA

Having won four consecutive matches to offset a streak of four straight losses previously, BYU heads back out on the road for a crucial showdown with No. 4 UC Santa Barbara. The Gauchos are fourth in MPSF play, just a half-game behind third-place BYU. UCSB is led by Evan Patak, who is second in the MPSF and fourth nationally in kills per game, averaging 5.77. Patak also leads the nation with 85 service aces. Patak's 85 aces are more than double the person in second place.

SERIES INFORMATION



BYU and UC Santa Barbara have battled fairly evenly since the Cougars officially started Division I play in 1990. BYU holds a 20-15 series advantage over the Gauchos thanks mostly to a 10-match winning streak between 1998 and 2003. UCSB beat BYU in seven of the first eight matches and won 12 of the first 17 the two teams played.

Last season, BYU won two in a row against the Gauchos, getting revenge against UCSB for knocking them out of the tournament in 2005. BYU will look to extend its streak to four over the Gauchos. The Cougars have won 15 of the last 18 matches between the two teams.

MATCH COVERAGE

Every home match will have a free live stats feed option. The live stats feed can be accessed by visiting the men's volleyball schedule page at www.byucougars.com. The direct link is http://www.byucougars.com/Schedule.jsp?SP=201&YR=2006. The live stats can be launched by clicking on the "Live Stats" link for the appropriate game.

Also available for the second season in a row is a live video feed through CSTV All-Access. Users must subscribe to this service. More information, such as cost and direct links to the CSTV All-Access page can be found by visiting the schedule page and cliking on the "Live Video" link. UC Santa Barbara will not have live stats or video this weekend.

POST-MATCH MEDIA AVAILABILITY

Players and coaches will be available to the media after the 10-minute cooling off period. Unless otherwise requested, Coach Shawn Patchell will be available for Friday evening home matches and coach Ryan Millar will be available for Saturday evening home matches. You are welcome to make additional interview requests to Brent Johnson.

LUCKY NUMBER .300

BYU is a perfect 13-0 this season in matches that they hit over .300. Conversely, the Cougars are 0-4 in matches where they hit under .300.



age 2 • BYU Volleyball 2007

COACHES OR PLAYERS?

BYU's entire coaching staff is coaching at its alma mater. Co-interim head coaches Ryan Millar and Shawn Patchell both starred for the Cougars in their playing days while assistant coach Rob Neilson played for earned All-MPSF honors for BYU just last season.

COUGARS IN PRESEASON RANKINGS

For the second consecutive season, BYU made an appearance in the preseason top-5. Last season the Cougars were ranked preseason No. 1. This year, BYU starts the season ranked second behind reigning Mountain Pacific Sports Federation regular season champion UC Irvine.

CSTV/AVCA DIVISION I-II MEN'S COACHES POLL

RK	SCHOOL	POINTS	RECORD	LAST WEEK
1	Pepperdine (15)	234	14-1	1
2	UC Irvine (1)	224	19-3	2
3	BYU	209	13-4	3
4	UC Santa Barbara	182	14-6	4
5	UCLA	169	11-8	5
6	Penn State	165	9-2	6
7	Ohio State	151	15-1	7
8	Pacific	117	11-9	9
9	Cal State Northridge	105	10-9	11
10	IPFW	97	9-5	8
11	Loyola-Chicago	84	14-3	10
12	Long Beach State	68	7-9	14
13	Southern California	53	6-11	12
14	Hawai'i	43	3-11	13
15	Ball State	14	10-6	15

MOLTEN/VOLLEYBALL MAGAZINE MEDIA POLL

	MOLIEM, TOLLE I DALL MAGALINE MEDIA I GLE									
RK	SCHOOL	RECORD	POINTS	LAST WEEK						
1	Pepperdine (6)	14-1	69	1						
2	UC Irvine	19-3	62	2						
3	BYU (1)	13-4	58	3						
4	UCSB	14-6	48	4						
5	Penn State	9-2	40	5						
6	Ohio State	15-1	30	6						
6	UCLA	11-8	30	7						
8	Loyola-Chicago	14-3	13	9						
9	IPFW	9-5	11	8						
9	Cal St. Northridge	10-9	11	NR						

BYU IN THE MPSF TOURNAMENT

Since 1993, BYU has qualified for the MPSF postseason tournament in 12 of 13 seasons including nine 10 consecutive trips. The Cougars all-time record ing the MPSF tournament is 15-10. BYU has wone the MPSF tournament three times and hold an 8-5 record in the first round, 4-4 record in the semifinals and a perfect 3-0 record in tournament finals. BYU has lost in the first round of the MPSF tourney in two consecutive seasons including a 3-1 setback to Long Beach State last year. The Cougars won consecutive MPSF tournament championships in 2003 and 2004.

EVERY THREE YEARS...

Since BYU's first national championship in 1999, the Cougars have won the NCAA tournament a total of three times (1999, 2001 and 2004). Since the '99 season, BYU has won the NCAA Championship at least once every three years.

BYU IN THE NCAA TOURNAMENT

The Cougars have made four NCAA tournament appearances in the program's history. Impressively, BYU has brought home the hardware in three of its four NCAA tournament appearances. The Cougars boast a 7-1 overall record in NCAA tournament play and a perfect 4-0 record in national semifinal matches. The Cougars only loss in the NCAA tournament was in 2003 when they lost to Lewis in a five-game thriller.

BYU has earned automatic bids to the Final Four by winning the MPSF tournament three times: 1999, 2003 and 2004.

ALL-AMERICANS

With Russell Holmes being named a Second Team AVCA All-American last year, it marked the 14th consecutive season the Cougars have had an All-American. Since 1993, 20 different players have earned 36 citations, 13 of which are first-team honors and 12 of which are second-team honors.

20-WIN SEASONS

After finishing the 2006 season with a 18-9 record, BYU was held without 20 wins for the first time since the 2000 season. The Cougars have recorded eight 20-win seasons. The first BYU team to record 20 wins was the 1994 team. The 1994 team finished its season with a 21-6 record and advanced to the final of the MPSF Tournament, losing to Stanford in four games.

PRESEASON EXHIBITION

BYU finished its exhibition schedule having won four of six matches. The Cougars previously played against four of Canada's best teams in Edmonton, Alberta, going 2-2 including a victory over defending Canadian Collegiate Champion Trinity Western. Impressively, the Cougars won two matches against Canada's best with just one week of practice whereas the Canadian teams had been practicing for two months.

After the Canadian tournament, BYU played two home matches against conference rival Pepperdine. The Cougars won both matches in four games.

LAST WEEK RECAP

FRIDAY--A balanced attack and a strong block performance led No. 3 BYU to a four-set victory over No. 12 USC 30-26, 30-24, 28-30 and 30-21. The Cougars had four players reach double-digits in kills led by Robby Stowell's 18 on a .400 hitting percentage. Rodnei Santos added a career high in kills with 11 and block assists with seven while swinging at a team-best .714 clip. Russell Holmes also had an efficient night from the middle, collecting eight kills while hitting .438.

SATURDAY--Yosleyder Cala's near-record performance and an overall offensive onslaught led No. 3 BYU to a dominating sweep over No. 12 USC, 30-22, 30-22 and 30-25. The win gives the Cougars a weekend sweep of the Trojans and pushes BYU's overall winning streak to 12 over USC. Cala led the Cougars with 19 kills on just 21 swings while committing no errors. Cala's .905 hitting performance is second all-time in BYU rally scoring history. Not far behind Cala, Robby Stowell knocked down 17 kills while hitting at a .727 clip. As a team, BYU hit an astounding .571 while committing only nine hitting errors. Ivan Perez had nine kills and hit .615 while Russell Holmes had seven and swung .600.

STO "WELL DONE"

In the first two matches of his collegiate career, 18-year-old true freshman Robby Stowell led BYU to a weekend sweep of three-time defending NAIA champion Cal-Baptist. In his first match, Stowell recorded 11 kills—good for second on the team in the three-game sweep—against only three attack errors. Stowell hit .400, recorded a service ace, five digs and three block assists. On Saturday evening, Stowell recorded a double-double with 17 kills and 10 digs. He recorded a .429 hitting percentage on Saturday and picked up two block assists.

Stowell's weekend totals included 28 kills (a team-best four KPG) on a .417 hitting percentage. He started all seven games in the two matches and was second on the team over the weekend with 15 digs.

HOT HITTING

The Cougars got off to a hot start hitting the ball against Cal-Baptist. Ivan Perez, Russell Holmes and Robby Stowell all hit over .400 in BYU's first two matches. Perez hit .488 (26-5-43) for the Cougars while Holmes hit .452 (18-4-31) and Stowell hit at a .417 clip (28-8-48).



age 3 • BYU Volleyball 2007

NEAR RECORD PERFORMANCES

BYU dominated UCLA in its Friday match. Two players had near-record setting nights in hitting percentage. Yosleyder Cala had the fifth best hitting night in BYU history when he posted a .789 hitting percentage (15-0-19). Not far behind him, Russell Holmes posted the sixth best performance when he hit at a .786 clip (12-1-14).

As a team, the Cougars had a top-10 performance all time in hitting performance as they hit .500 collectively (51-12-78). The performance was witnessed by one of the top-15 largest crowds to watch a BYU volleyball match (5,537).

SPREADING THE WEALTH

Redshirt freshman setter Yamil Perez has been spreading the wealth evenly in the early going for the Cougars. Against UCLA, four different BYU players had double figures in kills with only Ivan Perez doing in twice. Along with Perez, Yosleyder Cala, Russell Holmes and Robby Stowell posted double-digit kills in a match.

Yamil Perez has kept the Cougars' opponents off balance as several BYU players posted double-digits in swings. The Cougars hit .500 against UCLA on Friday night while three BYU players posted over .500 hitting percentages.

DOMINATING START

BYU is off to its most dominating start in program history (in terms of sets won vs. sets lost) in its first nine matches. BYU has won 27 sets against only one loss. Previous to this season, the next best start in school history was the 2001 championship season when the Cougars started 10-0. In its first nine matches, BYU won 27 sets while losing three sets (two against Lewis and one against UCLA). The Cougars swept eight of their first 10 matches in 2001. This season BYU swept eight of its first nine matches and 10 of 13 matches overall.

"ALL-RETURNING" TEAM

Last season BYU had one All American and five All-MPSF performers. Three of the five return this season including second team AVCA All American Russell Holmes. Holmes was also second team All-MPSF. Ivan Perez earned an MPSF honorable mention citation last season and was the first BYU player to be named to an All America team as a freshman two seasons ago. Yosleyder Cala was named to the All-MPSF third team last year.

SEASON AWARDS

Russell Holmes -- AVCA National Player of the Week (Jan. 29) Outrigger Hotels Invitational Tournament MVP

Holmes led his team to two top-15 sweeps this weekend at the Outrigger Hotels Invitational at Hawai'i, as the Cougars' record improves to 8-0 to begin the 2007 season. Against then-No. 9 Penn State on Friday, Holmes planted 11 kills on 15 attempts, hitting .667. He also added two digs and six total blocks. The next night against then-No. 13 Loyola-Chicago, the Cougar captain tallied seven kills on 13 attempts, hitting .462, and added five total blocks.

Yosleyder Cala -- Outrigger Hotels Invitational All-Tournament Team

- 22 kills, three service aces, seven digs and three blocks in tournament
- 14 kills on .423 against Loyola Chicago

Robby Stowell -- Outrigger Hotels Invitational All-Tournament Team

- Led the team with 23 kills and 3.83 kills per game at the tournament
- Recorded seven digs and eight total blocks on the weekend

Yamil Perez -- Outrigger Hotels Invitational All-Tournament Team

- Led BYU to a .409 team hitting percentage while recording 79 assists
- Averaged 13.17 assists per game while also recording eight digs

Yosleyder Cala -- AVCA National Player of the Week (Mar. 5)

Cala's strong play lead the Cougars to two wins over Southern California last week. In BYU's Friday night match against the Trojans, Cala scored 13 kills with a .333 hitting percentage, adding a team best seven digs, three aces and four total blocks in BYU's four-game win. On Saturday night, Cala was even better, as he led the Cougars with 19 kills on 21 attempts with zero errors for a career-high .905 hitting percentage. He also posted two aces and five digs in the three-game sweep of the Trojans. For the week, Cala averaged 4.57 kills, a .583 hitting percentage, 1.71 digs and .7 blocks per game.

Robby Stowell -- Molten MPSF Player of the Week

Stowell from San Juan Capistrano, Calif., played a major role in the Cougars' two wins at USC. Friday, he posted 18 kills at .400 with seven digs and five blocks. Saturday, he attacked with a career-high .727 clip (17-1-22) while adding five more blocks. Stowell totaled 35 kills in seven games and hit .538.

BRING OUT THE BROOMS

With the Cougars sweep over Loyola-Chicage Jan. 27, it marked a record sixth consecutive match BYU won in straight sets. Previously the record was in 2001 when the Cougars sweept five consecutive matches. The record for sweeps in a season was the 1999, 30-1 National Championship squad that sweept 20 matches. With the Cougars sweep over UC Irvine, they upped their record to seven consecutive sweeps.

"SMITH PSYCHOS"

Duke University has coined the term "Cameron Crazies" for their basketball home court presence. The Smith Fieldhouse may soon need to adopt its own moniker. The Smith Fieldhouse has been packed in each of BYU's last four matches. In fact, the Cougars have set a record with four consecutive over-capacity crowds. BYU has had crowds over the capacity of 5,000 at the Smith Fieldhouse in each of the last four home matches.

ALL-OUTRIGGER HOTELS INVITATIONAL

Over half of BYU's starting line up was recognized for their efforts last weekend by being named to the Outrigger Hotels Invitational's All-Tournament team. Russell Holmes, who was also named AVCA National Player of the Week, was also named the tournament's Most Outstanding Player. Also recognized was outside hitter Yosleyder Cala, opposite hitter Robby Stowell and setter Yamil Perez.

PATCHELL NAMED USA VOLLEYBALL ASSISTANT

The U.S. Boys' Youth National Team will be guided by University of Hawai'i Assistant Coach Tino Reyes. He will be assisted by Brigham Young University Co-Head Coach Shawn Patchell and Stanford University Assistant Coach Ken Shibuya. The U.S. Boys' Youth National qualified for the 2007 FIVB World Championships Aug. 15-26 in Mexico by finishing second at the 2006 NORCECA Continental Boys' Youth Championship.

During the summer of 2005, Patchell coached the US World University Games team and in 2006, he was part of the U.S. Boys' Youth National Team coaching staff.

SEASON'S TWO BEST KILL PERFORMANCES...

The two weekend matches against Hawaii showcased BYU's two best individual kill efforts...all in the same night. On Friday evening, Yosleyder Cala set a team season high with 26 kills on .639 hitting. Not far behind him was Ivan Perez, who notched the second best team kill total with 23 while hitting .529.

OFFENSIVE ONSLAUGHT

BYU's hitting performance in Saturday evening's three-set sweep of USC ranks third all-time in BYU rally scoring history. The Cougars hit .571



age 4 • BYU Volleyball 2007

(61-9-91) as a team. BYU was led by Yosleyder Cala's .905 (19-0-21) hitting percentage, while Robby Stowell hit .727 (17-1-22). Russell Holmes and Ivan Perez also hit over .600 on the evening. The Cougars all-time best hitting performance was also against USC on Jan. 31, 2001 when BYU hit .655 (42-4-48).

HOLMES RECORD WATCH

Russell Holmes created a wall in the Saturday evening Hawaii match. In the sweep, Holmes knocked down seven block assists and a career-high four block solos in just three sets. The four block solos ranks second alone all-time in BYU history. The Cougars record for block solos is five by Kevin Hambly on Feb. 29, 1992 against Ball State. Holmes is currently second in the nation with 17 block solos. He is just five block solos away from tying the record of 22 held by co-head coach Ryan Millar.

SEASON HIGHLIGHTS

vs. Cal-Baptist (Jan. 5-6, 2007)

FRIDAY--The No. 2 ranked BYU Men's Volleyball team began the 2007 campaign the same way they did the 2006 season by beating Cal Baptist in three games 30-26, 30-18, 30-25 in front of 1,631 fans at the Smith Fieldhouse Friday night. Junior Ivan Perez had a team-best 13 kills on .550 hitting percentage while All-American Russell Holmes had seven kills and on a team-high .636 hitting percentage. Freshman Robby Stowell had a stellar performance in his first match as a Cougar with 11 kills, five digs and three blocks.

SATURDAY--Freshmen Robby Stowell and Andrew Stewart paced a balanced BYU attack as the Cougars cruised to a 3-1 victory over Cal-Baptist 30-24, 30-20, 24-30, 30-21. BYU (2-0) hit over .400 in the first two games before struggling in game three and only hitting .105. The Cougars finished the match hitting at a .338 mark.

vs. UCLA (Jan. 12-13, 2007)

FRIDAY--For the first time since 2003, No. 2 BYU took No. 3 UCLA down in three straight games, as the Cougars remained undefeated 30-28, 30-22 and 30-26. Sophomore Yosleyder Cala led BYU with game-highs of 15 kills and an astounding .789 hitting percentage. Juniors Ivan Perez (11 kills) and Russell Holmes (12 kills) combined for 23 of BYU's 51 total kills. Freshman Robby Stowell received game-high honors in digs with eight on the night. As a team, BYU recorded 27 digs to UCLA's 13. The Cougars hit .500 for the match while holding the Bruins to 41 kills on .330 hitting.

SATURDAY--For only the third time in the programs history, and the first time since 2003, the No. 2 BYU men's volleyball team completed a weekend sweep of No. 3 UCLA 30-21, 30-23 and 33-31 Saturday night at the Smith Fieldhouse. Freshman Robby Stowell led the Cougar charge Saturday night. He finished with a career-high 19 kills with five blocks while hitting .654. Ivan Perez also enjoyed a strong night with 16 kills on .542 hitting. Yamil Perez controlled the hard-hitting offense with 46 assists.

at Stanford (Jan. 19-20)

FRIDAY--BYU extended its winning streak over Stanford to seven consecutive matches as the Cougars swept the Cardinal, 30-23, 30-25 and 30-28. The sweep marks the third consecutive match between the two teams that BYU won in three straight games. BYU was led by Yosleyder Cala's 11 kills on .450 hitting. The middle tandem of Rodnei Santos and Russell Holmes had an efficient night hitting .750 and .667, respectively. Senior Scott Cox also hit well on the night, swinging at a .444 clip.

SATURDAY-BYU's perfect season start continued, as the Cougars swept Stanford for the second consecutive night and the fourth consecutive match overall, 30-24, 30-20 and 30-28. van Perez led BYU with 14 kills while hitting .524 (14-3-21) while Rodnei Santos registered his second consecutive .750 (6-0-8) hitting performance. Perez added six digs and three service aces on the night. BYU hit .374 on the match while holding the Cardinal to just a .219 performance. Russell Holmes led Cougar blockers with four while adding seven kills and hitting .438 (7-0-16).

Outrigger Hotels Invitational (Jan. 26-27)

FRIDAY--Russell Holmes and Robby Stowell, coupled with hot serving, led No. 2 BYU to a dominating sweep over No. 9 Penn State (1-2), 30-22, 30-23, 30-18. The sweep was the fifth consecutive for the Cougars. Holmes dominated the middle, leading the Cougars in kills (11), blocks (six) and hitting percentage (.667). Stowell added 11 kills of his own while swinging at a .474 mark. Ivan Perez (four aces) and Yosleyder Cala (three aces) were dominating behind the service line.

SATURDAY--It was the eighth consecutive victory and sixth consecutive sweep for No. 2 BYU as the Cougars swept No. 13 Loyola-Chicago, 30-16, 30-22 and 30-22. The dominating BYU win came just one night after the Ramblers upset No. 3--and tournament host--Hawaii in five games. Interestingly, BYU did not trail at any point in any of the sets against Loyola Chicago. Russell Holmes was named the tournament's Most Outstanding Player. Yosleyder Cala, Robby Stowell and Yamil Perez were also named to the Outrigger Hotels Invitational's All-Tournament team.

vs. UC Irvine (Feb. 2-3)

FRIDAY--BYU avenged last season's loss to No. 2 UC Irvine in a three-set sweep, 30-21, 30-22 and 30-27 Friday night at the Smith Fieldhouse. With the victory, BYU improves to 9-0 overall and 5-0 in MPSF play. The win set the tone for the weekend series between the two clubs who will face each other again Saturday night. Last season, the Cougars took a No. 1 ranking into the Anteaters' home and were swept 2-0 in a weekend series. This year, the match-up got off to a decidedly different outcome behind Yosleyder Cala, Ivan Perez and Robby Stowell, who combined for 27 of BYU's 38 kills. The trio each had nine kills in front of a crowd of 5,753, the largest of the season and ninth largest in Smith Fieldhouse history. Junior Russell Holmes recorded a game-high six total blocks.

SATURDAY--No. 1 BYU didn't have enough to complete the weekend sweep against No. 2 UC Irvine losing 3-2, as the Cougars went the distance for the first time this season 30-26, 23-30, 31-33, 31-29 and 8-15. Robby Stowell led BYU with a career-high 22 kills, while Ivan Perez recorded 20 kills for the night.

at Cal-Baptist (Feb. 13)

TUESDAY--In a battle of top-ranked teams, the NAIA prevailed over the NCAA as Cal-Baptist swept No. 1 BYU, 30-25, 30-23 and 31-29. The loss was the second consecutive for the Cougars.

As the Cougars get ready for a weekend showdown with No. 2 Pepperdine, BYU played much of the match with players who normally come off the bench. The seven starters for the Cougars included only one player—Rodnei Santos—with significant starting experience. For the second consecutive match—both losses—BYU had a sub-.300 hitting day as the Lancers outhit the Cougars, .273 to .239. Scott Cox led the way for BYU, knocking down a career-high 19 kills. Cox also led the Cougars in hitting percentage (.364) and tied for the team lead in total blocks (three) and service aces (one).

at Pepperdine (Feb. 15-17)

THURSDAY--In a battle of the NCAA's two highest ranked teams No. 2 Pepperdine edged No. 1 BYU in a five-set thriller, 30-20, 27-30, 32-30, 25-30, 15-13. The Cougars were out-hit .412 to .214 in the decisive fifth set but battled to a tie at 13 before ultimately falling to the Waves. Yosleyder Cala led BYU with 20 kills and a .545 hitting percentage. Cala was the only Cougar to hit over the .300 clip.

SATURDAY—Southern California was unfriendly to No. 1 BYU, as the Cougars dropped their third consecutive match in the Golden State and fourth overall. BYU fell to No. 2 Pepperdine in three, 30-28, 30-23 and 30-21. For the second consecutive match, the Cougars were led by Yosleyder Cala who had 17 kills on .324 hitting. Ivan Perez added eight kills, four blocks, seven digs and a service ace for BYU.



Page 5 • BYU Volleyball 2007

vs Hawaii (Feb. 23-24)

FRIDAY--A hot offensive performance coupled with a strong floor defensive effort led No. 4 BYU to a 3-1 win over No. 12 Hawaii. The Cougars hit a scorching .455 compared to the Warriors' .244. BYU also combined for 53 digs. The win snapped the Cougars current four-match skid. BYU was led on the outside by Yosleyder Cala, who had a double-double with 26 kills and 11 digs. Ivan Perez added 23 kills on a .529 hitting percentage while adding eight digs. Russell Holmes led BYU's blocking with one block solo and six block assists while collecting 10 kills and two service aces.

SATURDAY--Another dominating effort from No. 4 BYU's outside hitters, coupled with a strong blocking performance led the Cougars to a three game sweep over No. 12 Hawaii, 35-33, 30-22 and 30-27. Ivan Perez led the Cougars with 15 kills on his second consecutive night of over .400 hitting. Robby Stowell and Yosleyder Cala added 13 and 12 kills, respectively. BYU also had a dominating blocking presence, led by Russell Holmes. Holmes posted a career-high four block solos and 11 total blocks.



Page 6 • BYU Volleyball 2007

MPSF PRESEASON POLL

Pl	School (1st Place votes)	2006 Rec.	2006 MPSF Finish
1	UC Irvine (7)	27-5	1
2	BYU (3)	18-9	5
Т3	Hawaii (1)	23-5	2
T3	Pepperdine	17-8	3
Т3	UCLA*	25-12	7
6	UC Santa Barbara	13-16	8
T7	Cal State Northridge	18-11	6
T7	Long Beach State	23-10	4
9	USC	11-18	9
10	Pacific	8-20	10
11	Stanford	4-24	11
12	UC San Diego	2-27	12

MPSF STANDINGS

Team	Overall Rec.	Pct.	MPSF Rec.	Pct.
Pepperdine	14-1	.933	11-1	.917
UC Irvine	19-3	.864	13-3	.813
BYU	13-4	.765	9-3	.750
UC Santa Barbara	14-6	.700	10-5	.667
UCLA	11-8	.579	9-7	.563
Cal State Northridge	10-9	.526	7-6	.538
Pacific	11-9	.550	7-7	.500
USC	6-11	.353	5-9	.357
Long Beach State	7-9	.438	4-8	.333
Hawaii	3-11	.214	3-9	.250
UC San Diego	5-12	.294	2-10	.167
Stanford	2-18	.100	1-13	.071

ALL TIME RECORDS VS. 2007 OPPONENTS

(Ca1	Rantic	F	B١	/Τ	T 1	ear	4	2	6-	.2	

Last match this season: Feb. 13 Cal-Baptist (3-0) Jan. 5, 2006: BYU (3-0); Jan. 6, 2006: BYU (3-1)

UCLA UCLA leads, 25-15

This season: Jan. 12 BYU (3-0); Jan. 13 BYU (3-0) Jan. 26, 2006: BYU (3-1); Jan. 27, 2006: UCLA (3-2)

Stanford BYU leads, 20-10

This season: Jan. 19 BYU (3-0); Jan 20 BYU (3-0) Mar. 3, 2006: BYU (3-0); Mar. 4, 2006: BYU (3-0)

Penn State Series Tied, 6-6

This season: Jan. 26 BYU (3-0) Previous match: Feb. 5, 2005: Penn State (3-2)

BYU leads, 2-0 Loyola-Chicago

This season: Jan. 27 BYU (3-0)

Previous match: Jan. 8, 2000: BYU (3-1)

UC Irvine BYU leads, 29-8

This season: Feb. 2 BYU (3-0); Feb. 3 UCI (3-2) Mar. 10, 2006: UCI (3-2); Mar. 11, 2006: UCI (3-2)

Pepperdine

Pepperdine leads, 24-16 This season: Feb. 15 Pepp. (3-2); Feb. 17 Pepp. (3-0) Feb. 3, 2006: BYU (3-1); Feb. 4, 2006: Pepperdine (3-0)

BYU leads, 23-14 This season: Feb. 23 BYU (3-1); Feb. 24 BYU (3-0)

Hawai'i

Long Beach State

Apr. 14, 2006: Hawai'i (3-0); Apr. 15: Hawai'i (3-2)

USC BYU leads, 22-7

This season: Mar. 2 BYU (3-1); Mar. 3 BYU (3-0) Feb. 10, 2006: BYU (3-1); Feb. 11, 2006: BYU (3-2)

UC Santa Barbara BYU leads, 20-15

Jan. 20, 2006: BYU (3-1); Jan. 21, 2006: BYU (3-0)

CS Northridge BYU leads, 20-14

Jan. 13, 2006: BYU (3-1); Jan. 14, 2006: BYU (3-1)

Long Beach State leads, 16-13 Apr. 6, 2006: LBS (3-2); Apr. 7, 2006: LBS (3-1)

Apr. 22, 2006: LBS (3-1) BYU leads, 20-0

UC San Diego

Feb. 16, 2006: BYU (3-0); Feb. 18 2006: BYU (3-0)

Pacific BYU leads, 12-4

Mar. 31, 2006: BYU (3-0); Apr. 1, 2006: (BYU (3-1)

HOME COURT ADVANTAGE

BYU finished its 2006 regular season with a 13-1 (.929) record at the Smith Fieldhouse. The record was the fourth best mark in Cougar history behind the 1998 (11-0, 1.000), 2004 (16-1, .941) and 1999 (15-1, .938) seasons. BYU started last season with seven consecutive home wins before losing to Pepperdine. The Cougars then ran off six straight wins to finish the season.

Attendance was also up in 2006. For the first time in program history, BYU had at least 2,000 fans in attendance at every home match. The Cougars drew an average of 3,516 fans per match, the second highest average per match. The 1999 team drew an average of 4,748.

2006 TEAM INFORMATION

Overall record in 2006:	18-9
2006 Conference Record:	14-8
Final National Ranking:	7th
Final Conference Finish:	T-4th
Letterwinners Returning/Lost:	9/5
Starters Returning/Lost:	4/4

Conference: Mountain Pacific Sports

Federation (MPSF)

Smith Fieldhouse (5,000) and Court (capacity): Marriott Center (22,700)

WHERE ARE YOU FROM?

Players come from all over the world to play with BYU's volleyball team. The Cougars have players from Brazil, Cuba, Puerto Rico and Venezuela on their roster. Six states are also represented on this year's team: California, Ohio, Idaho, Illinois, Nevada and Utah. California leads the way with 11 players hailing from the Golden State.

Breakdown by State / Country:

Brazil (2) Idaho (1) Leandro Justen Scott Cox

Rodnei Santos

Illinois (1) California (11) Ryan Oates

Ryan Boyce

Jonathan Charette Puerto Rico (2) Curtis Cohun Ivan Perez Brian Congelliere Yamil Perez

Russell Holmes

Erik Mayer Nevada (1) Chip Neff Jeff Robinson

Trevor Neff

J.D. Rasmussen Utah (3)

Andrew Stewart Trent Sorensen Robby Stowell **Bryan Stewart** Mat Taylor Cuba (1)

Yosleyder Cala Venezuela (1)

Joel Silva

Ohio (2) Reed Chilton Andy Pompei

UP NEXT

BYU will have a week off before it heads back out on the road for its third consecutive road trip to Southern California. BYU will take on Cal-State Northridge after its week off.

The next time the Cougars play at home will be Mar. 29-30 when they host Long Beach State.



Scott Cox

Bryan Stewart

Robby Stowell

Ryan Boyce

Reed Chilton

Chip Neff

Trevor Neff Yamil Perez

Brian Congelliere

Brigham Young Volleyball

Andy Pompei

Fr. 5-10140

LIB

Page 7 • BYU Volleyball 2007

	NUMERICAL ROSTI				VE	HOLEFTON C	PREMIONO COMOC:	PRONOUNCIAT	INIA2	
NO. 1	NAME	POS.	HT.	WT.	YR.		PREVIOUS SCHOOL	Vaalaudaa Cala	VO	مان الم المنامة
)	Yosleyder Cala	OH	6-8	200	So.		ba / Marcelo Salado	Yosleyder Cala Rodnei Santos	YO-	sleigh-der Call-uh
	Rodnei Santos	MB	6-6	170	Fr.		Sao Paulo, Brazil / Colegio Campos Salles			Rod-knee
	Reed Chilton	S	6-3	175	Fr.	Centerville, OH / Centerville HS		Brian Congelliere Ivan Perez		Con-ja-LEER
	Brian Congelliere	S	6-2	190	Jr.					E-von PEH-rez
	Scott Cox	OPP	6-3	195	Sr.			Andy Pompei		Pom-PAY
	Joel Silva	LIB	6-2	180	Fr.	San Fernando de Apure, Venezuela / Park Univ.		Robby Stowell		Sto-WELL
	Trent Sorensen	MB	6-7	225	Jr.	Palmdale, CA /	Highland HS	Yamil Perez	Ya	ah-MEEL PEH-rez
	Ivan Perez	OH	6-4	210	Jr.	Mayaguez, PR	/ Colegio San Benito	Jonahan Charette		Shar-ET
	Ryan Oates	MB	6-6	195	Fr.	Winfield, IL / Wh	neaton North HS			
0	Bryan Stewart	OPP	6-5	190	Sr.	Sandy, UT / Alta	a HS	Shawn Patchell		PATCH-ul
1	Russell Holmes	MB	6-8	185	Jr.		CA / Fountain Valley HS	Ryan Millar		Mill-AR
2	Andy Pompei	LIB	5-10	140	Fr.		OH / St. Edward HS	·		
3	Robby Stowell	OPP	6-7	195	Fr.		, CA / Capistrano Valley HS	RETURNING ST	ΆRTFR	(4)
4	Yamil Perez	S	6-1	175	Fr.		/ Colegio Marista	Player	Pos.	2006 Fact
5	Mat Taylor	OH	6-6	203	Fr.	Orem, UT / Orei			OH	4.01 KPG
6	Chip Neff	S	6-4	165	So.		s, CA / Thousand Oaks HS	Yosleyder Cala		
7	Andrew Stewart	OH	6-6	190	Fr.	Sandy, UT / Alta		Russell Holmes	MB	All-American
,	Andrew Stewart	OH	0-0	130	11.	Sanuy, OT / Alla	1113	Jonathan Charette	OPP	2.23 KPG
~~=	ALDUADETICAL DO	OTED						Ivan Perez	ОН	317 total kills
	ALPHABETICAL RO	_								
0.	NAME	POS.	HT.	WT.	YR.		PREVIOUS SCHOOL	STARTERS LOS	T (4)	
	Ryan Boyce	S	6-1	165	Fr.		A / Huntington Beach HS	Player	Pos.	2006 Fact
	Yosleyder Cala	OH	6-8	200	So.	Ciego Avila, Cul	ba / Marcelo Salado	Victor Batista	MB	.406 Hitting pct.
	Jonathan Charette	OPP	6-2	185	Sr.	Fullerton, CA / L	ong Beach City	Taylor Evans	OH/OPF	10+ kills 11 times
	Reed Chilton	S	6-3	175	Fr.	Centerville, OH	/ Centerville HS	Rob Neilson	S	13.11 APG
	Curtis Cohun	OH	6-6	195	Fr.	Calabasas Hills, CA / Agoura HS		Brian Rowley	LIB	2.01 DPG
	Brian Congelliere	S	6-2	190	Jr.	Newbury Park,	CA / St. Louis School	,		
	Scott Cox	OPP	6-3	195	Sr.	Blackfoot, ID / S	Snake River HS	LETTERWINNE	DC DETI	IDNING (A)
1	Russell Holmes	MB	6-8	185	Jr.	Fountain Valley.	CA / Fountain Valley HS			• •
	Leandro Justen	LIB	6-1	162	Jr.		ampos, Brazil / Missouri Valley Col.	Player	Pos.	2006 Fact
	Erik Mayer	MB	6-6	190	Fr.		A / Scotts Valley HS	Brian Congelliere	S	Stared twice
ô	Chip Neff	S	6-4	165	So.		s, CA / Thousand Oaks HS	Trent Sorensen	MB	Played in every mate
,	Trevor Neff	S	6-2	145	Fr.		s, CA / Thousand Oaks HS	Scott Cox	OPP	Three kills
	Ryan Oates	MB	6-6	195	Fr.		neaton North HS	Chip Neff	S	Played in two matche
	Ivan Perez	OH	6-4	210	Jr.	,	Colegio San Benito			
4	Yamil Perez	S	6-1	175	Fr.			LETTERWINNE	R LOST	(1)
							Colegio Marista	Player	Pos.	2006 Fact
2	Andy Pompei	LIB	5-10	140	Fr.		OH / St. Edward HS	Josh Brecheisen		Played in two matche
	J.D. Rasmussen	MB	6-6	195	Fr.		, CA / Villa Park HS	COON BICONOICON	011/011	r layou iir two matom
	Jeff Robinson	OH	6-3	192	Fr.	Las Vegas, NV		NEWCOMERC /	(0)	
	Rodnei Santos	MB	6-6	170	Fr.	,	zil / Colegio Campos Salles	NEWCOMERS (
	Joel Silva	LIB	6-2	180	Fr.		le Apure, Venezuela / Park Univ.	Player	Pos.	Yr. Ht. Wt.
	Trent Sorensen	MB	6-7	225	Jr.	Palmdale, CA /	Highland HS	Ryan Boyce	S	Fr. 6-1 165
7	Andrew Stewart	OH	6-6	190	Fr.	Sandy, UT / Alta		Leandro Lusten	LIB	Jr. 6-1 162
0	Bryan Stewart	OPP	6-5	190	Sr.	Sandy, UT / Alta	i HS	Erik Mayer	MB	Fr. 6-6 190
3	Robby Stowell	OPP	6-7	195	Fr.	Newport Beach,	, CA / Capistrano Valley HS	Trevor Neff	S	Fr. 6-2 145
	Mat Taylor	OH	6-6	203	Fr.	Orem, UT / Orei		J.D. Rasmussen	MB	Fr. 6-6 195
	,							Rodnei Santos	MB	Fr. 6-6 170
OACH	ES:							Joel Silva	LIB	Fr. 6-2 180
	oaches: Ryan Millar (BYL	J 2001) Fin	st Year: Sha	wn Patchel	I (BYU 1995) Fi	ifth Year		Robby Stowell	OPP	Fr. 6-7 195
	nt Coach: Rob Neilson (B)				. (2.0, .000),			,		
oolotai	it codon. I tob I tolloon (D	10, 2000), 1	not rour					RETURNING MI	ICCION/	DIEC (A)
RDEA	KDOWN BY POSITION	LIBERO	S (2)		BREAKDOWN	RA UI VEG	SOPHOMORES (2)	Player	Pos.	Yr. Ht. Wt.
	DE HITTERS (7)	Andy Po			FRESHMEN (14)		Yosleyder Cala	Reed Chilton	S	Fr. 6-3 175
	der Cala	Joel Silv			Ryan Boyce		Chip Neff	Jeff Robinson	OH	Fr. 6-3 192
Curtis (MIDDLE	BLOCKERS	(6)	Reed Chilton		JUNIORS (5)	Andrew Stewart	OH	Fr. 6-6 190
	o Justen	Russell I	Holmes		Curtis Cohun		Brian Congelliere	Mat Taylor	OH	Fr. 6-6 203
Ivan Pe		Erik May			Erik Mayer		Russell Holmes			
Jeff Ro		Ryan Oa			Trevor Neff		Leandro Justen	RETURNING RE	DSHIRT	S (4)
Andrew	Stewart	J.D. Ras			Ryan Oates		Ivan Perez	Player	Pos.	Yr. Ht. Wt.
Mat Tay		Rodnei S			Yamil Perez		Trent Sorensen	Curtis Cohun	OH	Fr. 6-6 195
	SITES (4)	Trent So			Andy Pompei		SENIORS (3)	Ryan Oates	MB	Fr. 6-6 195
	an Charette	SETTER	. ,		J.D. Rasmussen		Jonathan Charette	Yamil Perez		Fr. 6-1 175
Scott C	ny	Ryan Bo	vce		Jeff Robinson		Scott Cox	raiiiii Perez	S	FI. 0-1 1/5

Jeff Robinson

Rodnei Santos

Andrew Stewart

Robby Stowell

Scott Cox

Bryan Stewart



Page 8 • BYU Volleyball 2007

COACH RYAN MILLAR



Ryan Millar and Shawn Patchell were named co-interim head coaches by athletics director Tom Holmoe prior to the season.

Millar is entering his first season coaching at BYU. Millar, a four-time All-America selection and 1999 National Player of the Year, led arguably the best BYU men's volleyball team to a 30-1 record and the first of three national championships in five years.

Millar owns most of the BYU school records for rally scoring statistics. He holds single match records for kills (48), kill attempts (95), block assists (16) and total blocks. Millar's single season records include kills (648), kill attempts, (1,259), block assists (192) block solos (22) and total blocks (214). His career marks include records for kills (1,797), kills per game (5.19), kill attemps (3,338), block assists (590), block solos (72), total blocks (662) and blocks per game (1.91).

After Millar's dominating career with the Cougars, he was selected to the USA National Team. As a member of team USA, he has participated in two Olympic Games (2000 Sydney and 2004 Athens).

Most recently, in November 2006, Millar competed with the USA National Team at the World Championships in Japan.

Millar also played six years of professional volleyball in Italy. His major international competition includes the FIVB World Championship Qualifying Tournament, the NORCECA Continental Championships and the World Grand Champions Cup, where he was named "Best Blocker" of the tournament. Since his college days he has played in several places in the United States, Korea, Japan, Australia and Italy.

Millar has played under and coached with some of the best volleyball minds including former BYU head coach Carl McGown and former Olympic coaches Doug Beal and Marv Dunphy.

Millar currently owns and operates a volleyball camp called the Next Level Volleyball Camps where he coaches volleyball.

A native of Palmdale, Calif., Millar is married to Suzanne Millar. The couple has one son, Max Ryan Millar born in July 2006. Millar earned a Bachelor's degree from BYU in Sociology.

COACH SHAWN PATCHELL



Shawn Patchell and Ryan Millar were named co-interim head coaches by athletics director Tom Holmoe prior to the season.

Patchell enters his first year as head coach and fifth year on BYU's staff. Patchell came to BYU from Laguna Beach High School where he was head coach for both the boy's and girl's volleyball teams. In six seasons, Patchell's teams qualified for the CIF playoffs every year and were CIF finalists in 1998, 1999 and 2001 and state qualifiers in 1998 and 2001. The Laguna Beach Artists won

seven Pacific Coast League Titles with Patchell at the helm. In six seasons, Coach Patchell posted a 137-67 record at LBHS and twice was selected to coach the South Orange County All-Stars. Patchell also coached basketball at Irvine High School and assisted the men's volleyball team at the University of California at Irvine along with coaching at Pepperdine and Stanford during the summer.

During the summer of 2005, Patchell coached the US World University Games team and in 2006, he was an assistant coach for the Youth National Team that took second place in the 2006 NORCECA Boys Youth Continental Championship (U-19) in Bayaguana, Dominican Republic.

A member of BYU's first NCAA men's volleyball team, Patchell was a starter from 1990-93 and recorded a .398 career hitting percentage. In 1992, Patchell's junior year, he led the nation in hitting percentage at .488 and was honored as All-Academic Western Intercollegiate Volleyball Association. He was ranked fourth and 10th nationally in hitting and blocking his senior year.

Patchell played professionally in Spain for the Euro Cup qualifier and No. 1-ranked Gran Canaria Team in the Canary Islands and also represented the US in the Federation International Volleyball Association Sand Volleyball Circuit in Europe.

Patchell earned his BA in English with a minor in business management from BYU in 1993 and a master's degree in English Literature from the University of California at Irvine in 2000. He is a member of the BYU English Department where he teaches Masterpieces of American and British Literature and a composition class. Patchell taught English Literature in high schools in Kauai, Hawai'i, and Irvine and Laguna Beach, California.

Shawn and his wife Davis enjoy surfing, skiing, snowboarding, horseback riding, reading and camping with their three daughters: Jordan (9), Sage (7) and Soren (3).




BYU Photo / Mark Philbrick



Page 9 • BYU Volleyball 2007

ALL AMERICA CANDIDATES



Russell Holmes Middle Blocker 6-8, 185, Jr. Fountain Valley, CA / Fountain Valley HS

SOPHOMORE - (2006): Named to the AVCA All-America Second Team ... earned second-team All-MPSF honors ... a Student Athlete Academic Center Scholar Athlete ... started all 27 matches and was the only player on the team to play in all 104 games

... finished sixth in the nation with a .456 hitting percentage and third in MPSF play at .462 ... averaged 1.49 blocks per game, eight in the nation ... was fourth in the MPSF in blocks per game, averaging 1.53 in league play ... had 155 total blocks, tied for second most in a BYU rally scoring season ... had 143 block assists, the fifth most in a BYU season ... recorded double-digit kills 12 times ... hit .400 or better 18 times ... set a career high with 12 blocks against Cal State Northridge, Jan. 13, ranking second in school history for most blocks in a match since the rally scoring era began in 2001 ... had 11 kills against Cal State Northridge, Jan. 13 ... hit .692 and had nine kills and eight blocks against Cal State Northridge, Jan. 14 ... totaled 18 kills and eight blocks in two matches against UC Santa Barbara ... had 11 kills against UCLA, Jan. 26 ... had seven blocks in both matches against UCLA ... hit .615 and had 10 kills and five digs against Pepperdine, Feb. 4 ... had 12 kills, seven blocks, four digs and hit .526 in 3-1 win over USC, Feb. 10 ... had eight kills and five blocks in 3-2 win over USC, Feb. 11 ... averaged 2.83 kills and 2.00 blocks per game in two wins over UC San Diego, Feb. 16 and 18 ... had a season-high 13 kills and hit a season-high .800 in 3-0 win over Stanford, March 4 ... hit .700 and averaged 3.83 kills per game in two wins over Stanford \dots had 10 kills and four blocks against Ohio State, March 17 ... named to the Long Beach State Active Ankle Classic All-Tournament Team ... averaged 3.86 kills, 1.71 blocks per game and hit .615 in two matches against Pacific ... had a career-high 15 kills against Pacific, April 1 ... had 17 total blocks in two matches against Long Beach State ... recorded nine blocks against Long Beach State in the MPSF quarterfinals.

FRESHMAN - (2005): Played in 30 matches and appeared in 98 games ... started 13 matches ... recorded 107 kills while hitting .368 ... totaled 67 blocks ... had a career-high 14 kills against Penn State, Jan. 6 ... provided a big lift off the bench in a win over Long Beach State, March 26, tallying four kills, three digs and four blocks ... had a career-best five blocks on five different occasions.

Before BYU

Lettered two years in volleyball at Fountain Valley High School under Coach Tod Hanson ... team was Sunset League Champions in 2001 ... named first-team All-Sunset League ... team won the Francis Parker Tournament in 2001 ... also lettered three years in soccer ... played club volleyball for the Long Beach Club under Derrick Lusaro for two years ... club team won gold medal at 2001 Junior Olympics ... named All-American at the Junior Olympics ... named to Volleyball Magazine Fab 50 in 2001.

Personal

Born in Anaheim, Calif. ... parents are Mark and Tami Holmes ... married to Julie ... served a mission for The Church of Jesus Christ of Latter-day Saints to London, England ... started playing volleyball as a junior in high school with friends ... enjoys beach volleyball, surfing and snowboarding ... an Eagle Scout ... a pre-communications major.

ALL AMERICA CANDIDATES CONT.



Ivan Perez Outside Hitter 6-4, 210, Jr. Mayaguez, PR / Colegio San Benito

SOPHOMORE - (2006): Named honorable mention All-MPSF ... was named the Sports Imports/AVCA player of the week and the MPSF player of the week for his play against UC Santa Barbara ... played in 25 matches and started 24 ... appeared in 89 games

... was second on the team in kills per game at 3.66 ... had a team-high 326 total kills ... hit .278 on the seasom ... was second in the team with 140 digs and added 63 blocks, 15 aces and 24 assists ... had double-digit kill 16 times ... had 20-or-more kills six times ... set a season high with 23 kills against UC Santa Barbara, Jan. 20 ... hit a season-high .571 against UC Santa Barbara, Jan. 21 ... had nine digs and seven blocks against Cal State Northridge, Jan. 13 ... had seven blocks against CS Northridge, Jan. 13, and UC Irvine, March 10, a career high ... had 21 kills and hit .500 in 3-1 win over UCLA, Ja. 26 ... had 20 kills on Jan. 28 against UCLA ... had 21 kills and 11 digs against Pepperdine, Feb. 3 ... recorded 10 kills, four digs and three blocks while hitting .467 against Stanford, March 3 ... tied career high with seven blocks against UC Irvine, March 10 ... had 17 kills and tied a career high with three aces against UC Irvine, March 11 ... had 18 kills, 10 digs and five blocks against Ohio State, March 17 ... named to the Long Beach State Active Ankle Classic All-Tournament Team ... had 16 digs and four aces in two matches against Long Beach ... had 16 kills and eight digs against Hawai`i, April 15.

FRESHMAN - (2005): Named a second-team All-American by the AVCA and Asics/Volleyball Magazine, the highest national honor for a BYU freshman ... earned All-MPSF Second Team honors, the highest league honor for a BYU freshman ... named Academic All-MPSF ... set the BYU record for most kills by a freshman with 382 ... finished first on the team averaging 3.78 kills per game ... hit .331 on the season, a BYU record for freshman outside hitters ... was named MPSF Player of the Week for his efforts against Hawai'i, March 18 and 19 when he recorded 32 kills in back-to-back sweeps of the Warriors ... registered a career-high 25 kills while hitting .526 in a win over Long Beach State, March 26 ... had 24 kills against Pacific, March 12, tied for third most in a four-game BYU rally-scoring match ... hit a career-high .588 and recorded nine digs against Pacific, March 12 ... recorded a career-high 13 digs to go along with 17 kills at UC Santa Barbara, Jan. 21 ... had 10-or-more kills in 20 matches .. had 20-or-more kills four times, including 24 in BYU's MPSF Tournament quarterfinal match against UC Santa Barbara, April 23 ... had 22 kills against Long Beach State, March 25, the second most in a three-game BYU rally-scoring match ... played in 29 matches and 101 games ... finished second on the team in digs with 150 for a 1.49 per game average ... was fourth on the team with 29 aces ... tallied 75 total blocks.

Before BYU

Lettered three years at Colegio San Benito under Jose "Pepe" Velez ... team won high school league championship of Mayaguez in 2002 ... named team MVP in 2002 ... team earned first place at the NORCECA Championship and seventh place at the World championship, under 19 division ... played club volleyball for the Torrimar club under Carlos Rivera for one year ... club team won first place at the Kentucky Junior Championship ... earned club All-America honors.

Personal

Born in Mayaguez, Puerto Rico ... started playing basketball and volleyball coach asked him to play ... enjoys dancing and listening to Puerto Rican music ... majoring in elective english with a double minor in physics and math.



Page 10 • BYU Volleyball 2007

LAST YEAR VS. UCSB

Jan. 20, 2006

Taylor Evans and Ivan Perez recorded season-high kill totals to lead the Cougars past UC Santa Barbara 3-1 (30-17, 37-35, 23-30, 32-30) Friday.

Perez had a season-high 23 kills and hit .472 while Evans had 19, a career and season high, and hit .433. It was the third time this season Perez has recorded more than 20 kills. Victor Batista and Jonathan Charette were the other two Cougars in double digits with 14 and 10, respectively. As a team, BYU hit .443 (80-22-131) and had 31 digs and 8.5 blocks.

BYU led the match 2-1 but trailed 25-20 in game four. The Cougars then scored four-straight points to cut the lead to 24-25, two on kills by Batista and Jonathan Charette and then on back-to-back Santa Barbara hitting errors. The teams then traded points until the score was 28-26 in favor of the Gauchos. A Santa Barbara service error cut the lead to one and Perez added a kill to tie the score. Patak and Batista then traded kills to keep the score tied and Patak added another to give the Gauchos their final lead. Evans then tied the score at 30 with a kill and Patak registered a hitting error to give BYU its first lead of the game at 31-30. On the next play, Perez and Batista blocked Patak to score the match-winning point.

Game one belonged to the Cougars from the opening serve. After Holmes was dug on the first attempt of the match, BYU recorded a kill on 14-straight hitting attempts and built a 25-12 lead. The Cougars were hitting .933 at that point (14-0-15). BYU put the game away with a 6-0 run that started with a service error by Max Klineman. Batista then served five-consecutive points, including an ace and two kills by Perez, who connected on his first six attempts. Evans finished the game at 30-17 with a kill and was 5-of-5. For the game, BYU hit .682 (17-2-22) and limited the Gauchos to .250 (11-5-24). It was the biggest single-game margin of victory for the Cougars since they defeated Pacific 30-17 on March 12, 2005 in game one of a 3-1 loss.

Jan. 21, 2006

The undefeated No. 2 Cougars completed the weekend against No. 8 UC Santa Barbara Saturday with a three-game sweep (30-24, 30-28, 30-24).

Ivan Perez led BYU in kills with 19, Rob Neilson had 43 assists, and Victor Batista had six block assists.

As a team, BYU hit .337 (50-15-104) and had 20 blocks and 25 digs. Neilson had a match-high 6 digs while Batista added 5.

Evan Patak dominated for the Gauchos with 18 kills and almost half of the kill attempts, while the team hit .214. Max Klineman had 41 of 46 assists and Aaron Richman had seven digs on the night.

Santa Barbara was once again disadvantaged by the crowd of 3,592 fans. Peterson commented on home court advantage.

BYU started the match with an easy 30-24 win in game one. The Cougars dominated the entire game and had their biggest lead at game point. Perez went 8-for-12 on the attack while Batista went 5-for-8. The Gauchos trickled off at the end when BYU put it away with a kill by Neilson.

Game two was a scary one for Cougar fans while they were down until game point when they achieved their first lead, then put it away after an error by the Gauchos (30-28). Santa Barbara held an average of three points ahead the entire game, but the Cougars came out on top in the end. In the fifth rally of the game, the crowd went wild as the ball went off the ceiling into deep court where Perez saved it with a free ball to land in the middle of Gauchos players, staring in amazement.

BYU led all of game three (30-24), achieving an eight-point lead late in the game at 27-19. Perez had six kills in game three, while Santa Barbara's leading hitter, Patak, had only four.

LAST YEAR VS. UCSB -- BOX SCORES

No.	8 UC Santa Barbai	ra at	No. 2	2 BY	U • Ja	an. 20,	200	b								
##	UC Santa Barbara	GP	K	Ε	TA	PCT	Α	SA	SE	RE	DIG	BS	BA	ΒE	BHE	PTS
4	Berman, Bryan	4	14	4	21	.476	0	0	2	0	6	0	3	0	0	15.5
8	Fisher, Michael	4	2	3	16	062	0	0	4	0	4	0	2	0	0	3.0
11	Klineman, Max	4	1	0	2	.500	49	0	1	0	4	0	1	0	0	1.5
21	Brunner, Theo	4	10	1	16	.562	1	0	2	0	0	0	1	1	0	10.5
33	Richman, Aaron	3	6	4	16	.125	0	0	0	1	0	1	0	0	0	7.0
40	Patak, Evan	4	29	14	52	.288	0	1	9	0	3	0	1	1	0	30.5
3	Godinez, Jared	4	8	0	10	.800	1	0	0	0	1	0	0	0	0	8.0
5	Wilson, Drew	3	0	0	0	.000	1	0	0	0	0	0	0	0	0	0.0
6	Jensen, Dane	2	1	0	1	1.000	14	0	0	0	4	0	1	0	0	1.5
12	Zakarian, Armen	4	0	0	0	.000	2	0	0	1	4	0	0	0	0	0.0
15	Otte, Derek	1	0	0	1	.000	0	0	0	0	0	0	0	0	0	0.0
22	Kennedy, David	2	0	0	2	.000	1	0	1	0	0	0	2	0	0	1.0
	Totals	4	71	26	137	.328	69	1	19	2	26	1	11	2	0	78.5

TEAM ATTACK PER GAME										
Game	K	Ε	TA	Pct						
1	11	5	24	.250						
2	21	5	37	.432						
3	18	7	37	.297						
4	21	Q	30	308						

TOTAL TEAM BLOCKS: 6.5

		_			
BYU Cougars	30	35	30	32	5-0; 3-0 MPSF
UCSB	17	37	23	30	2-4; 1-2 MPSF
GAME SCORES	1	2	3	4	TEAM RECORDS

##	BYU	GΡ	K	Е	TA	PCT	Α	SA	SE	RE	DIG	BS	BA	BE	BHE	PTS
3	CHARETTE, Jon.	4	10	6	23	.174	0	0	0	0	6	0	2	0	0	11.0
8	PEREZ, Ivan	4	23	6	36	.472	1	0	2	0	6	0	4	0	0	25.0
11	HOLMES, Russell	4	9	2	16	.438	0	0	0	0	0	0	4	1	0	11.0
14	NEILSON, Rob	4	5	0	5	1.000	66	0	0	0	7	0	1	0	0	5.5
15	BATISTA, Victor	4	14	2	21	.571	2	1	5	0	3	0	4	0	0	17.0
17	EVANS, Taylor	4	19	6	30	.433	3	1	3	0	4	0	2	2	0	21.0
7	ROWLEY, Brian	4	0	0	0	.000	3	0	0	1	5	0	0	0	0	0.0
10	COX, Scott	1	0	0	0	.000	0	0	1	0	0	0	0	0	0	0.0
19	SORENSEN, Trent	t 4	0	0	0	.000	0	0	0	0	0	0	0	1	0	0.0
	Totals	4	80	22	131	443	75	2	11	1	31	Ω	17	4	Ω	90.5

TEAM ATTACK PER GAME Game K E TA Pct 1 17 2 22 .68 2 26 9 42 .40 3 18 5 32 .40 4 19 6 35 .37

TOTAL TEAM BLOCKS: 8.5

Site: SMITH FIELDHOUSE BYU (ELAINE MICHAELIS CRT)
Date: Jan 20, 2006 Attend: 3912 Time: 2 H 16M
Referees: TOM GIVEN, LES CALLES, K. MAETANI

TEAM ATTACK PER GAME Game K E TA Pct 1 17 5 38 .316 2 17 10 32 .219 3 12 9 33 .091

TOTAL TEAM BLOCKS: 3.0

GAME SCORES

Un	IVIL OCCINES			~	J	1117	uvi i v	LUC	JI ND	9						
UC	SB Gauchos	2	4	28	24	2-5.	1-3	MP	FS							
BY	U Cougars	3	0	30	30	6-0;	4-0	MP	FS							
##	BYU	GP	K	F	TA	PCT	Α	SA	SE	RE	DIG	BS	BA	BE	BHE	PTS
3	CHARETTE, Jon.	3	9	2	20	.350	0	1	2	0	3	0	3	0	0	11.5
8	PEREZ, Ivan	3	19	3	28	.571	1	0	2	0	3	0	3	0	0	20.5
11	HOLMES, Russell	3	7	2	14	.357	2	0	1	0	2	0	4	1	0	9.0
14	NEILSON, Rob	3	1	0	3	.333	43	0	0	0	6	0	0	0	1	1.0
15	BATISTA, Victor	3	8	3	22	.227	2	1	3	0	5	0	6	1	0	12.0
17	EVANS, Taylor	3	5	5	16	.000	1	2	4	1	2	0	3	1	0	8.5
7	ROWLEY, Brian	3	0	0	0	.000	0	0	0	1	4	0	0	0	0	0.0
10	COX, Scott	1	1	0	1	1.000	0	0	0	0	0	0	0	0	0	1.0
18	GOMES, Rodrigo	2	0	0	0	.000	0	0	0	0	0	0	0	0	0	0.0
19	SORENSEN, Trent	t 2	0	0	0	.000	0	0	0	0	0	0	1	0	0	0.5
	Totals	3	50	15	104	.337	49	4	12	2	25	0	20	3	1	64.0

TEAM ATTACK PER GAME

Game K E TA Pct
1 21 4 40 .425
2 12 6 26 .231
3 17 5 38 .316

TOTAL TEAM BLOCKS: 10.0

Site: SMITH FIELDHOUSE BYU (ELAINE MICHAELIS) Date: Jan 21, 2006 Attend: 3592 Time: 1H 35M

Referees: LES CALLES, MAILE JEWKES



Page 11 • BYU Volleyball 2007

2007 MPSF MEN'S VOLLEYBALL STATISTICS

MPSF MATCHES ONLY

Through March 5, 2007

Note: A Player Must Compete In At Least 50 % of Team's Conference Games To Be Ranked

HITTING PERCENTAGE (Minimum 3 TA/GP)							KILLS							
# PLAYER, YR, SCHOOL	GP	K	Е	TA	PCT.		#	PLAYER, YR, SCHOOL	GP K	KPG				
1 David Smith, SR, UCI		144	19	225	0.556		1	Paul Carroll, SO, PEPP	48 288					
2 Theo Brunner, SR, UCSB	57	174	30	287	0.502		2	Evan Patak, SR, UCSB	57 340	5.96				
3 Yosleyder Cala, SO, BYU	39	167	37	284	0.458		3	Juan Figueroa, JR, USC	54 274	5.07				
4 Aaron Harrell, JR, UCI		128	22	233	0.455		4	Paul Lotman, JR, LBSU	48 211	4.40				
5 David Kennedy, SR, UCSB	55	132	32	226	0.442		5	Yosleyder Cala, SO, BYU	39 167	4.28				
6 James Lischer, SR, CSN	49	119	23	222	0.432		6	Dan Rhodes, SR, CSN	28 117	4.18				
7 Rodnei Santos, FR, BYU	39	70	19	120	0.425		7	Pekka Seppanen, JR, PAC	54 221	4.09				
8 Greg Gaudino, SR, PEPP	48	94	24	165	0.424		8	Jim Clar, SO, HAW	43 171	3.98				
9 Teddy Liles, SR, LBSU	45	89	28	153	0.399		9	Steve Klosterman, SR, UCLA	61 233					
10 Russell Holmes, JR, BYU	41	88	24	164	0.390		9	Robby Stowell, FR, BYU	42 161	3.82				
BLOCKING								ACES						
# PLAYER, YR, SCHOOL	GP	BC	ВА	ТВ	BPG		#	PLAYER, YR, SCHOOL	GP A	APG				
1 Tom Hulse, SR, PEPP	48	8	89	97	2.02		1	Evan Patak, SR, UCSB	57 68	1.19				
2 Dio Dante, SR, HAW	42	13	60	73	1.74		2	Paul Carroll, SO, PEPP	48 29	0.60				
	59	7	84	91	1.54		3		58 22	0.38				
3 David Smith, SR, UCI3 Russell Holmes, JR, BYU	41	, 11	52	63	1.54		3	Matt Webber, SR, UCI	48 18	0.38				
	30	2	39	41			5	Paul Lotman, JR, LBSU Jayson Jablonsky, SR, UCI	59 21					
		4	72	76	1.37		6	Aaron Harrell, JR, UCI	51 18	0.36				
6 Matt Bawasa FB HAW	58	4			1.31			Pekka Seppanen, JR, PAC		0.31				
6 Matt Rawson, FR, HAW 8 Dan Hammer, SR, PAC	39		47 50	51 62	1.31		6			0.31				
	50	12			1.24		6 9	Eric Vance, SO, CSN Bryan Berman, SR, UCSB	48 15	0.31				
9 Rodnei Santos, FR, BYU	39	2 2	46	48 43	1.23				52 15	0.29				
10 Kevin McNiff, FR, CSN	37	2	41	43	1.16		10 10	Steve Klosterman, SR, UCLA Paul George, SR, UCLA	61 15 61 15	0.25 0.25				
DIGS								BISTS						
# DIAVED VD COHOOL	CD	_	DDC				ш	DI AVED VD SCHOOL	CD A	ADC				
# PLAYER, YR, SCHOOL	GP		DPG				#	PLAYER, YR, SCHOOL	GP A	APG				
1 Eric Leserman, SO, UCSD		132	3.07				1	Yamil Perez, FR, BYU	35 478					
2 Dustin Watten, SO, LBSU		112					2	Jimmy Killian, JR, USC	53 693					
3 Eric Kalima, SR, HAW			2.43				3	Jonathan Winder, SO, PEPP	30 391					
4 Luke Morris, SO, USC		129	2.39				4	Bart Kowalski, SR, UCSB	55 700					
5 Tony Ker, JR, UCLA		144	2.36				5	Brian Thornton, SR, UCI	59 750					
6 Joel Silva, FR, BYU	40	90	2.25				6	Garrett Morales, SR, PAC	51 634					
7 Ben Brockman, JR, UCSB	44	94	2.14				7	Connor Eaton, FR, LBSU	38 464					
8 Tanner Sutherland, SR, PEPP		87	2.12				8	Travis Bleumling, JR, CSN	38 462					
9 Andreas Baboulidis, SR, PAC			2.07				9	Brian Beckwith, SR, HAW	42 504					
10 Eric Vance, SO, CSN	48	92	1.92				10	Brooks Dierdorff, SR, UCSD	43 505	11.74				
POINTS														
# PLAYER, YR, SCHOOL	GP	V	Α	BS	ВА	PTS PPG								
				_										
1 Evan Patak, SR, UCSB		340	68	5	40	433.0 7.60								
2 Paul Carroll, SO, PEPP		288	29	5	35	339.5 7.07								
3 Juan Figueroa, JR, USC4 Paul Lotman, JR, LBSU		274	10	1	34	302.0 5.59								
* *		211	18	2	27	244.5 5.09								
5 Pekka Seppanen, JR, PAC		221	17	4	37	260.5 4.82								
6 Yosleyder Cala, SO, BYU		167	8	1	21	186.5 4.78								
7 Steve Klosterman, SR, UCLA		233	15	2	59	279.5 4.58								
8 Dan Rhodes, SR, CSN		117	5	0	10	127.0 4.54								
9 Jayson Jablonsky, SR, UCI	59	221	21	7	34	266.0 4.51								
10 Matt Webber, SR, UCI				_										
TO Mail Webber, Sri, OCI		208	22	9	40	259.0 4.47								



Page 12 • BYU Volleyball 2007

MPSF TEAM STATISTICS

LUIT	TIN.	-	DE	RCE	NIT	^	CE
пп		ıu		RUE	NI.	м	GE

TEAM GP K Ε TA PCT. 1 UC SANTA BARBARA 57 918 278 1778 0.360 2 BYU 42 678 226 1273 0.355 3 UC IRVINE 59 904 290 1787 0.344 4 PEPPERDINE 48 766 267 1565 0.319 5 UCLA 61 944 350 1981 0.300 6 CAL STATE NORTHRIDGE 49 720 266 1608 0.282 7 LONG BEACH STATE 48 682 288 1468 0.268 8 USC 55 824 362 1768 0.261 9 PACIFIC 54 818 366 1751 0.258 10 HAWAII 45 620 267 1470 0.240 11 UC SAN DIEGO 43 590 292 1387 0.215

46 582 353 1500 0.153

KILLS

#	TEAM	GP	K	KPG
1	BYU	42	678	16.14
2	UC SANTA BARBARA	57	918	16.11
3	PEPPERDINE	48	766	15.96
4	UCLA	61	944	15.48
5	UC IRVINE	59	904	15.32
6	PACIFIC	54	818	15.15
7	USC	55	824	14.98
8	CAL STATE NORTHRIDGE	49	720	14.69
9	LONG BEACH STATE	48	682	14.21
10	HAWAII	45	620	13.78
11	UC SAN DIEGO	43	590	13.72
12	STANFORD	46	582	12.65

BLOCKING

12 STANFORD

#	TEAM	GP	BS	ВА	ТВ	BPG	
1	HAWAII	45	31	265	163.5	3.63	
2	PEPPERDINE	48	20	288	164.0	3.42	
3	BYU	42	23	219	132.5	3.15	
4	UC IRVINE	59	32	302	183.0	3.10	
5	UCLA	61	23	314	180.0	2.95	
6	PACIFIC	54	41	218	150.0	2.78	
7	USC	55	34	234	151.0	2.75	
8	CAL STATE NORTHRIDGE	49	26	206	129.0	2.63	
9	UC SANTA BARBARA	57	25	247	148.5	2.61	
10	LONG BEACH STATE	48	22	204	124.0	2.58	
11	UC SAN DIEGO	43	19	169	103.5	2.41	
12	STANFORD	46	19	157	97.5	2.12	

ACES

#	TEAM	GP	Α	APG
1	UC SANTA BARBARA	57	113	1.98
2	UC IRVINE	59	97	1.64
3	PEPPERDINE	48	67	1.40
4	UCLA	61	75	1.23
4	LONG BEACH STATE	48	59	1.23
6	PACIFIC	54	56	1.04
6	CAL STATE NORTHRIDGE	49	51	1.04
8	BYU	42	38	0.90
9	USC	55	45	0.82
10	STANFORD	46	37	0.80
11	UC SAN DIEGO	43	33	0.77
12	HAWAII	45	33	0.73

DIGS

# TEAM	GP	D	DPG
1 PEPPERDINE	48	469	9.77
2 PACIFIC	54	511	9.46
3 UC SANTA BARBARA	57	525	9.21
4 HAWAII	45	414	9.20
5 UCLA	61	559	9.16
6 CAL STATE NORTHRIDGE	49	447	9.12
6 BYU	42	383	9.12
8 UC IRVINE	59	527	8.93
9 UC SAN DIEGO	43	382	8.88
10 STANFORD	46	396	8.61
11 USC	55	461	8.38
12 LONG BEACH STATE	48	385	8.02

ASSISTS

#	TEAM	GP	Α	APG
1	BYU	42	656	15.62
2	UC SANTA BARBARA	57	863	15.14
3	PEPPERDINE	48	724	15.08
4	UCLA	61	896	14.69
5	PACIFIC	54	784	14.52
6	UC IRVINE	59	849	14.39
7	USC	55	783	14.24
8	CAL STATE NORTHRIDGE	49	675	13.78
9	LONG BEACH STATE	48	647	13.48
10	UC SAN DIEGO	43	558	12.98
11	HAWAII	45	578	12.84
12	STANFORD	46	543	11.80



Page 13 • BYU Volleyball 2007

₩		rage to Bro volicyball 2007
Match 1 - BYU 3, Cal-Baptist 0 Cal-Baptist vs #2 Brigham Young Univ. (Jan 05, 2007 at Provo, Utah) ## Cal-Baptist vs #2 Brigham Young Univ. (Jan 05, 2007 at Provo, Utah) ## Cal-Baptist vs #2 Fix PCT A SA SE RE DIG BS BA BE BHE 3 GUNTHOR, Urs 3 8 2 13 .462 0 2 4 0 0 0 0 3 0 0 4 SPENCE, Corey 3 4 1 11 .273 2 0 1 0 1 0 1 1 0 1 0 0 0 5 AWUDU, Shamsu 3 6 10 31 .129 0 0 2 1 1 3 0 5 0 0 6 SUN, Yukai 2 2 5 13 .231 0 0 3 1 0 0 0 0 0 0 0 0 0 9 BUELFRING, Dan 3 2 2 5 000 26 0 2 0 8 0 0 2 1 23 VETTER, Romain 3 6 2 12 .333 0 0 0 0 0 0 1 2 0 0 17 CAPYLAR, Clement 3 0 0 0 .000 2 0 0 0 5 0 0 0 1 9 MENDOZA, David 2 3 5 14 .143 0 0 3 0 1 0 1 0 1 0 0 Totals 3 31 27 99 .040 30 2 15 2 18 2 11 2 2 TEAM ATTACK PER GAME Game K E TA Pct Game K E TA Pct 1 11 6 31 .161	## UCLA Bruins vs #2 Brigham Young Univ. (Jan 12, 2007 at Provo, Utah) ## UCLA Bruins vs #2 Brigham Young Univ. (Jan 12, 2007 at Provo, Utah) ## UCLA Bruins vs #2 Brigham Young Univ. (Jan 12, 2007 at Provo, Utah) ## UCLA Bruins vs #2 Brigham Young Univ. (Jan 12, 2007 at Provo, Utah) ## UCLA Bruins vs #2 Brigham Young Univ. (Jan 12, 2007 at Provo, Utah) ## UCLA Bruins vs #2 Brigham Young Univ. (Jan 12, 2007 at Provo, Utah) ## UCLA Bruins vs #2 Brigham Young Univ. (Jan 12, 2007 at Provo, Utah) ## UCLA Bruins vs #2 Brigham Young Univ. (Jan 12, 2007 at Provo, Utah) ## UCLA Bruins vs #2 Brigham Young Univ. (Jan 12, 2007 at Provo, Utah) ## UCLA Bruins vs #2 Brigham Young Univ. (Jan 12, 2007 at Provo, Utah) ## UCLA Bruins vs #2 Brigham Young Univ. (Jan 12, 2007 at Provo, Utah) ## UCLA Bruins vs #2 Brigham Young Univ. (Jan 12, 2007 at Provo, Utah) ## UCLA Bruins vs #2 Brigham Young Univ. (Jan 12, 2007 at Provo, Utah) ## UCLA Bruins vs #2 Brigham Young Univ. (Jan 12, 2007 at Provo, Utah) ## UCLA Bruins vs #2 Brigham Young Univ. (Jan 12, 2007 at Provo, Utah) ## UCLA Bruins vs #2 Brigham Young Univ. (Jan 12, 2007 at Provo, Utah) ## UCLA Bruins vs #2 Brigham Young Univ. (Jan 12, 2007 at Provo, Utah) ## UCLA Bruins vs #2 Brigham Young Univ. (Jan 12, 2007 at Provo, Utah) ## UCLA Bruins vs #2 Brigham Young Univ. (Jan 12, 2007 at Provo, Utah) ## UCLA Bruins vs #2 Brigham Young Univ. (Jan 12, 2007 at Provo, Utah) ## UCLA Bruins vs #2 Bright Vs #2 Univ. (Jan 12, 2007 at Provo, Utah) ## UCLA Bruins vs #2 Drovo, Utah) ## UCLA Bruins vs #2 Drovo, Utah ## UCLA Bruins vs #2 Drovo,	Match 5 - BYU 3, Stanford 0 **Brigham Young Link; vs Stanford (Jan. 19, 2007 at Stanford University) **Brigham Young Link; vs Stanford (Jan. 19, 2007 at Stanford University) **Brigham Young GP K E TA PCT A SA SE RE DIG BS BA BE BHE 2 SANTOS, Rodnel 2 6 0 8 7.500 0 0 2 0 0 0 0 0 0 0 0 0 0 0 0 0 0 0 0 0 0 0 0 0 0 0 0 0 0 0 0 0 0 0 0 0 0 0 0 0 0 0 0 0 0 0 0 0 0 0 0 0 0 0 0 0 0 0 0 0 0 0 0 0 0 0 0 0 0 0 0 </td
2 10 11 38 -026 3 10 10 30 .000	TEAM ATTACK PER GAME Game K E TA Pct	TEAM ATTACK PER GAME
TOTAL TEAM BLOCKS: 7.5 GAME SCORES 1 2 3 TEAM RECORDS Cal-Baptist 26 18 25 0-2 Brigham Young Univ. 30 30 30 1-0	1 16 6 31 .323 2 11 5 27 222 3 17 4 30 .433 TOTAL TEAM BLOCKS: 7.0	Game K E TA Pct 1 15 4 31 355 2 16 9 36 .194 3 22 8 38 .368
## Brigham Young Univ. GP K E TA PCT A SA SE RE DIG BS BA BE BHE 7 SORENSEN, Trent 3 5 2 11 273 0 0 3 0 0 1 4 0 0	GAME SCORES 1 2 3 TEAM RECORDS UCI.A Bruins 28 22 26 3-0,1-0 MPSF	TOTAL TEAM BLOCKS: 13.5 GAME SCORES 1 2 3 TEAM RECORDS
8 PEREZ, Ivan 3 13 2 20 .550 1 0 4 1 4 0 3 0 0 11 HOLMES, Russell 3 7 0 11 .636 1 0 2 0 1 1 6 0 0 13 TOTAL SUBJECT AND A 11 HOLMES, Russell 3 7 0 11 .636 1 0 2 0 1 1 6 0 0 1 1 1 1 1 1 1 1 1 1 1 1 1 1	Brigham Young Univ. 30 30 30 2-2,0-1 MPSF	Brigham Young Univ. 30 30 30 5-0, 3-0 Stanford 23 25 28 0-6, 0-3 ## Stanford GP K E TA PCT A SA SE RE DIG BS BA BE BHE 5 Romero, Evan 3 13 10 30 .100 1 1 0 0 0 1 0 1 0 1 7 Williams, Brandon 3 2 5 11273 2 0 1 0 2 0 2 0 1 9 Ceran, Matt 3 15 3 36 .333 0 0 1 1 5 0 2 0 0 1 10 Skinner, Brian 3 2 6 12333 0 0 0 0 5 0 2 0 0 0 12 Shoji, Kawika 3 1 1 4 .000 29 1 1 0 5 1 1 1 0
TEAM ATTACK PER GAME Game K E TA Pct 1 15 3 28 .429 2 15 6 29 .310 3 14 8 28 .214 TOTAL TEAM BLOCKS: 13.0	1 CALA, Yosleyder 3 15 0 19 .789 0 0 5 0 3 0 2 0 0 5 5 0 0 3 0 2 0 0 0 0 0 0 0 0 0 0 0 0 0 0 0	14 Werner, Garrett 3 5 3 11 .182 2 0 0 0 1 0 4 0 0 3 Groppi, Miki 2 0 0 0 .000 0 0 2 0 0 0 0 0 0 0 4 Howell, Ed 1 0 0 0 .000 0 0 0 0 0 1 0 1 0 1 0 1 1 Lindberg, Brian 3 0 0 0 0.000 0 0 0 1 6 0 0 0 0 0 13 Palacios, Jason 3 0 0 0 .000 0 0 0 0 1 0 0 0 0 0 0 0 0 0
Site: Provo, Utah (Smith Fieldhouse) Date: Jan 05, 2007 Attend: 1631 Time: 1H 37M Referees: Tom Given, Daphne Nelson, Ryan Mortensen Match 2 - BYU 3, Cal-Baptist 1	TEAM ATTACK PER GAME Game K E TA Pct 1 14 7 28 .250 2 20 2 28 .643	TEAM ATTACK PER GAME Game K E TA Pct 1 14 12 34 .059 2 11 9 37 .054 3 13 7 33 .182
## Cal-Baptist GP K E TA PCT A SA SE RE DIG BS BA BE BHE 3 GUNTHOR, Urs 4 3 0 9 .333 0 1 2 0 0 0 3 1 0 4 SPENCE, Corey 4 7 9 26 .077 0 0 0 1 11 0 2 0 0 5 AWUDU, Shamsu 4 19 5 35 .400 0 1 3 0 7 0 2 0 0 9 BUEHRING, Dan 4 0 1 5 .200 41 0 1 0 3 0 2 1 1 23 VETTER, Romain 4 3 6 15 .200 1 0 2 0 3 1 4 0 0 99 MENDOZA, David 1 0 0 1 .000 0 0 0 0 1 0 0 0 0	3 17 3 22 .636 TOTAL TEAM BLOCKS: 8.0 Site: Provo, Utah (Smith Fieldhous) Date: Jan 12, 2007 Attend: 5537 Time: 1h 46m Referees: Les Calles, Maile Jewkes	TOTAL TEAM BLOCKS: 8.0 Site: Stanford University (Maples Pavilion) Date: Jan 19, 2007 Attend: 545 Time: 1:40 Referees: Ray Mink, Eric Asami
2 ANDERS, Bryan 3 0 0 0 000 0 0 0 0 0 0 0 0 0 0 0 0 0	#3 UCLA Bruins vs #2 Brigham Young Univ. (Jan 13, 2007 at Provo, Utah) ## UCLA Bruins GP K E TA PCT A SA SE RE DIG BS BA BE BHE 7 Garrett Muagututia 3 2 2 8 .000 0 2 1 0 4 0 2 1 0 14 Steve Klosterman 5 7 18 .1111 0 0 3 0 3 0 3 0 4 0 0	Match 6 - BYU 3, Stanford 0 Stanford Quarter ## Brigham Young Univ vs Stanford (Jan 20, 2007 at Stanford, CA) ## Brigham Young GP K E TA PCT A SA SE RE DIG BS BA BE BHE 1 CALA, Yosleyder 3 8 14 .357 2 2 1 0 4 0 3 0 0 2 SANTOS, Rodnel 3 6 0 8 750 0 2 0 1 0 3 1 0 8 PEREZ, Ivan 3 14 3 21 .524 0 3 5 0 6 0 2 1 0 1 0 0 0 0 0 0 0 0 0 0 0 0 0 0 0 0 0 0 0 0 0 0 0 0 0 0 0 0 0 0 <
Game K E TA Pct 1 14 6 41 195 2 10 6 30 133 3 11 6 26 192 4 9 8 26 .038 TOTAL TEAM BLOCKS: 8.0	15 Matt Wade 3 1 0 4 250 42 0 0 0 3 0 2 2 0 19 Jamie Diefenbach 3 13 4 24 .375 0 0 0 0 0 1 6 0 0 21 Paul George 3 7 4 18 .167 1 0 4 2 3 0 1 0 0 51 Shaun Nichols 3 11 0 17 .647 0 0 2 0 1 0 2 0 0 1 Tony Ker 3 0 0 0 0 0 0 0 0 0 0 0 0 0 0 0 0 0 0 0 0 0 0 0 0 0 0 0 0 0 0 0 0 0 0 0 0 0 0 0 0 0 0 0 0 0 0 0 0 0 0 0 0 0 0 0 0 0 0 0 0 0 0 0 0	13 STOWELL, Robby 3 9 7 25 .080 1 0 3 0 2 0 1 0 1 14 PEREZ, Yamil 3 3 0 4 .750 39 1 2 0 5 1 2 0 0 5 COX, Scott 2 0 0 0 .000 0 0 0 0 0 0 0 0 0 6 SILVA, Joel 3 0 0 0 .000 2 0 0 0 11 0 0 0 7 SORENSEN, Trent 1 1 1 1 3 .000 0 1 1 0 1 0 0 0 0 12 POMPEI, Andy 2 0 0 0 .000 0 0 0 1 0 1 0 0 0 Totals 3 48 14 91 .374 45 6 17 0 31 1 15 2 1
GAME SCORES 1 2 3 4 TEAM RECORDS Cal-Baptist 24 20 30 21 0-3 Brigham Young Univ. 30 30 24 30 2-0	25 Kevin Ker 3 0 0 0 0.000 0 0 0 1 0 0 0 0 0 3 1 0 0 0 0 0 0 0	TEAM ATTACK PER GAME Game K E TA Pct 1 17 4 25 .520 2 15 3 28 .429 3 16 7 38 237
## Brigham Young Univ. GP K E TA PCT A SA SE RE DIG BS BA BE BHE 7 SORENSEN, Trent 4 7 2 13 .3851 0 5 0 0 0 2 1 0 8 PEREZ, Ivan 4 13 3 23 .4351 1 1 1 4 0 0 0 0	1 14 7 27 259 2 12 9 34 .088 3 18 7 40 .275	TOTAL TEAM BLOCKS: 8.5
11 HOLMES, Russell 4 11 4 20 3500 1 5 0 1 2 2 0 0 1 3 STOWELL, Robby 4 17 5 28 4290 0 1 0 10 0 2 0 0 14 PEREZ, Yamil 4 2 2 5 .00059 0 3 0 4 1 1 1 0	TOTAL TEAM BLOCKS: 9.5	GAME SCORES 1 2 3 TEAM RECORDS Brigham Young Univ. 30 30 30 6-0, 4-0 Stanford 24 2 28 0-7, 0-4
17 STEWART, Andrew 4 16 7 33 2730 0 2 1 6 0 1 0 0 4 CONGELLIERE, Brian 1 0 0 0 0 .0004 0 0 0 0 0 0 0 0 0 0 5 COX, Scott 3 0 0 1 .0000 0 0 0 1 0 0 0 0 0 6 SILVA, Joel 3 0 0 0 .0000 0 0 0 7 0 0 0 0 10 STEWART, Bryan 1 1 0 2 5000 0 1 0 0 0 0 0 0 12 POMPEI, Andy 3 0 0 0 .0001 0 0 1 5 0 0 0 0 15 TAYLOR, Mat 3 4 2 11 .1821 1 4 0 3 0 0 0 0 Totals 47 125 138 336 7 3 22 3 41 3 8 2 0	GAME SCORES 1 2 3 TEAM RECORDS UCLA Bruins 21 22 31 23 (0-2 MPSF) Brigham Young Univ. 30 30 33 4-0 (2-0 MPSF) #3 UCLA Bruins vs #2 Brigham Young Univ. (Jan 13, 2007 at Provo. Utah) ## Brigham Young GP K E TA PCT A SA SE RE DIG BS BA BE BHE 2 SANTOS, Rodnei3 6 1 10 -500 1 0 0 0 0 7 1 0 8 PEREZ, Ivan 3 16 3 24 -542 0 0 3 0 4 0 1 1 0	## Stanford GP K E TA PCT A SA SE RE DIG BS BA BE BHE 5 Romero, Evan 3 16 10 36 .167 1 0 2 0 4 0 3 0 0 7 Williams, Brandon 3 7 1 9 .667 0 0 5 0 1 0 3 0 0 9 Ceran, Matt 3 10 3 28 .250 0 0 2 3 1 0 0 1 1 0 10 Skinner, Brian 3 3 2 12 .083 1 0 1 0 5 1 2 0 0 2 2 Shoit, Kawika 3 1 0 5 .200 30 0 5 0 4 0 1 0 1
TEAM ATTACK PER GAME Game K E TA Pct 1 20 3 37 .459 2 19 5 32 .438 3 15 11 38 .105 4 17 6 29 .379	11 HOLMES, Russell 3	14 Werner, Garrett 3 2 1 5 200 0 0 1 0 1 0 2 0 0 2 1 6 1 1 1 1 1 1 1 1 1 1 1 1 1 1 1 1 1
TOTAL TEAM BLOCKS: 7.0	6 SILVA, Joel 3 0 0 0 .000 2 0 0 2 7 0 0 0 0 7 SORENSEN, Trent 3 0 0 1 .000 0 0 0 0 0 0 0 0 0 0 12 POMPEI, Andy 1 0 0 0 .000 0 0 0 1 0 0 0 0 0 0 12 POMPEI, Andy 1 0 0 0 .000 0 0 0 1 1 0 0 0 0	TEAM ATTACK PER GAME Game K E TA Pct 1 13 5 27 .296
Site: Provo, Utah (Smith Fieldhouse) Date: Jan 06, 2007 Attend: 1825 Time: 1H 58M Referees: DAPHNE NELSON, TOM GIVEN, MAETINI	Totals 3 54 18 98 .367 53 4 10 3 25 1 22 5 0 TEAM ATTACK PER GAME	2 11 6 34 .147 3 15 7 35 .229
	Game K E TA Pct 1 17 3 27 .519 2 15 6 30 .300 3 22 9 41 .317 TOTAL TEAM BLOCKS: 12.0	TOTAL TEAM BLOCKS: 7.0 Site: Stanford, CA (Burnham Pavilion) Date: Jan 20, 2007 Attend: 837 Time: 1:35 Referees: Kent Kitade, Ray Mink

Site: Provo, Utah (Smith Fieldhouse) Date: Jan 13, 2007 Attend: 5366 Time: 1h 44m Referees: Maile Jewkes, Burt Fuller



Page 14 • BYU Volleyball 2007

		,
Match 7 - Bry U 3, Penn State 0 #2 Brigham Young GP K E TA PCT A SA SE RE DIG BS BA BE BHE 1 CALA, Yosleyder SE RE DIG BS BA BE BHE 1 CALA, Yosleyder SE RE DIG BS BA BE BHE 1 CALA, Yosleyder SE RE DIG BS BA BE BHE 1 CALA, Yosleyder SE RE DIG BS BA BE BHE 1 CALA, Yosleyder SE RE DIG BS BA BE BHE 1 CALA, Yosleyder SE RE DIG BS BA BE BHE 1 CALA, Yosleyder SE RE DIG BS BA BE BHE 1 CALA, Yosleyder SE RE DIG BS BA BE BHE 1 CALA, Yosleyder SE RE DIG BS BA BE BHE 1 CALA, Yosleyder SE RE DIG BS BA BE BHE 1 CALA, Yosleyder SE RE DIG BS BA BE BHE 1 CALA, Yosleyder SE RE DIG BS BA BE BHE 1 CALA, Yosleyder SE RE DIG BS BA BE BHE 1 CALA, Yosleyder SE RE DIG BS BA BE BHE 1 CALA, Yosleyder SE RE DIG BS BA BE BHE 1 CALA, Yosleyder SE RE DIG BS BA BE BHE 1 CALA, Yosleyder SE RE DIG BS BA BE BHE 1 CALA, Yosleyder SE NA BE SE SE BHE 1 CALA, Yosleyder SE NA BE SE SE BHE 1 CALA, Yosleyder SE NA BE SE SE BHE 1 CALA, Yosleyder SE NA BE SE SE SE DIG SE SE SE SE DIG SE SE SE SE SE SE DIG SE SE SE SE SE DIG SE	Match 9 - BYU 3, UC Irvine 0 Volleybill Box Score Ta PCT A SA SE RE DIG BS BA BE BHE 2 Wilson, Taylor 3 2 5 11 -273 1 0 2 0 1 0 0 0 2 Wilson, Taylor 3 2 5 11 -273 1 0 2 0 1 0 0 0 7 Thomton, Brian 3 1 0 2 500 34 0 2 0 2 0 1 0 0 11 Jablonsky, Jayson 3 6 6 16 000 1 1 3 0 3 0 2 0 0 13 Webber, Matt 3 7 7 20 000 0 0 3 1 10 0 1 0 15 Smith, David 3 8 2 14 429 1 0 3 0 1 0 1 3 1 0 15 Isheller, John 3 5 2 10 300 0 0 3 0 1 0 0 15 Sheller, John 3 5 2 10 300 0 0 3 0 1 0 0 16 Reinholm, Cole 2 4 2 7 286 0 1 3 2 1 0 0 0 16 Spittle, Nick 1 0 0 0 0 0 0 0 0 0	Match 11 - Cal-Baptist 3, BYU 0 Volleyball Box Score ## BYU Cougars of Cal-Baptist (02/13/07 at Riverside, CA) ## BYU Cougars of Cal-Baptist (02/13/07 at Riverside, CA) ## BYU Cougars of Cal-Baptist (02/13/07 at Riverside, CA) SE RE DIG BS BA BE BHE 2 SANTOS, Rodnei 3 6 3 10 300 0 0 0 0 0 0 0 0 0 0 0 0 0 0 0 0 0 0 0 0 0 0 0 0 0 0 0 0 0 0 0 0 0 0 0 0 0 0 0 0 0 0 0 0 0 0 0 0 0 0 0 0 0 0 0 0 0 0 0 0 0 0 0 0 0 0 0 0 0 0 0 0 0
2 12 7 26 .192 3 19 0 29 .655	1 13 13 35 .000 2 12 9 28 .107 3 16 5 33 .333	Game K E TA Pct 1 14 7 27 259 2 10 7 27 .111
TOTAL TEAM BLOCKS: 9.0 GAME SCORES 1 2 3 TEAM RECORDS	TOTAL TEAM BLOCKS: 5.5	3 18 7 34 .324 TOTAL TEAM BLOCKS: 9.0
Brigham Young Univ. 30 30 30 7-0, 1-0 OHI Penn State 22 23 18 1-2, 0-1 OHI	GAME SCORES 1 2 3 TEAM RECORDS UCI 21 22 27 10-2, 5-2 Brigham Young Univ. 30 30 30 9-0, 5-0	GAME SCORES 1 2 3 TEAM RECORDS BYU Cougars 25 23 29 9-2
### Penn State GP K E TA PCT A SA SE RE DIG BS BA BE BHE BE Smith, Aaron 3 4 3 9 .1111 1 0 2 1 7 0 2 0 0 0 10 Gutor, Alex 3 9 9 26 .000 1 2 1 1 1 4 0 1 2 0 10 0 10 Gutor, Alex 3 9 9 26 .000 1 2 1 1 1 4 0 1 1 2 0 11 4 Anderson, Matt 3 6 7 22 .045 0 0 2 2 1 0 0 2 0 0 0 3 0 0 14 Anderson, Matt 3 6 7 22 .045 0 0 2 2 1 0 0 2 0 0 0 0 0 0 0 0 1 0 0 0 0	## BYU GP K E TA PCT A SA SE RE DIG BS BA BE BHE 1 CALA, Yosleyder 3 9 4 20 .250 1 0 2 2 4 0 1 0 0 0 2 2 SANTOS, Rodnei 3 6 0 7 .857 0 0 1 0 0 1 4 0 0 0 8 PEREZ, Ivan 3 9 2 14 .500 0 0 4 0 4 0 4 0 3 1 0 0 11 H OLMES, Russell 3 5 2 12 .250 1 2 3 0 1 1 1 5 1 0 0 13 STOWELL, Robby 3 9 3 18 .333 0 0 2 2 0 5 0 1 1 5 5 1 0 0 13 STOWELL, Robby 3 0 1 1 0.000 36 2 3 0 3 0 4 1 0 0 0 14 PEREZ, Yamil 3 0 0 1 0.000 36 2 3 0 3 0 4 1 0 0 0 0 0 0 0 0 0 0 0 0 0 0 0 0 0	Cal-Baptist 30 30 31 10-5
TOTAL TEAM BLOCKS: 4.5	TOTAL TEAM BLOCKS: 11.0 Site: Smith Fieldhouse BYU (Elaine Michaelis)	Game K E TA Pct 1 16 6 34 .294
Site: Honolulu, HI (Stan Sheriff Center) Date: Jan 26, 2007 - Attend: Time: 1:39 Referees: Wayne Lee, Dan Hironaka 13th Outriger Hotels Invitational	Date: Feb 02, 2007 Attend: 5753 Time: 1h 40m Referees: Burt Fuller, Tom Given, Maetani Match 10 - UC Irvine 3, BYU 2 Volleyball Box Score	2 13 5 26 308 3 13 7 28 214 TOTAL TEAM BLOCKS: 11.0 Site: Riverside, CA (Van Dyne Gym) Date: 02/13/07 Attend: 915 Time: 1:30
Match 8 - BYU 3, Loyola-Chicago 0 #2 Brigham Young Univ. vs #13 Loyola-Chicago (Jan 27, 2007 at Honolulu, HI) ## Brigham Young GP K E TA PCT A SA SE RE DIG BS BA BE BHE I CALA, Yosleyder 3 14 3 26 423 0 0 2 0 3 0 3 0 0 0 2 0 3 0 3 0 0 0 0	## UC Invine vs #1 BYU Cougars (Feb 03, 2007 at Provo, Utah) ## UC Invine GP K E TA PCT A SA SE RE DIG BS BA BE BHE 1 Steller, Jon 1 1 3 6 -333 0 0 1 0 0 0 0 0 0 0 0 0 7 Thornton, Brian 5 1 1 5 .000 58 0 2 0 3 0 3 0 0 11 Jablonsky, Jayson 5 21 5 42 .381 1 2 6 0 10 0 2 0 0 13 Webber, Matt 5 14 3 28 .393 0 2 2 1 2 2 6 0 0 13 Webber, Matt 5 14 3 28 .393 0 2 2 1 2 2 6 0 0 13 Webber, Matt 5 14 3 28 .393 0 2 2 1 2 2 6 0 0 13 Webber, Matt 5 14 3 28 .393 0 2 2 1 2 2 2 6 0 0 13 Webber, Matt 5 14 3 28 .393 0 0 2 2 1 0 1 0 1 0 0 2 14 Harrell, Aaron 5 13 5 28 286 1 0 1 0 1 0 5 2 3 0 0 21 Harrell, Aaron 5 13 5 28 286 1 0 1 0 1 0 5 2 3 0 0 3 Ammerman, Ryan 4 0 0 0 0.000 3 0 0 0 0 0 2 0 0 5 Reinholm, Cole 5 8 5 19 .158 0 1 4 3 6 0 1 0 0 6 Spittle, Nick 4 0 0 0 0.000 0 0 0 0 1 0 0 0 0 6 Spittle, Nick 4 0 0 0 0.000 0 0 0 0 1 0 0 0 0 Totals 5 68 23 144 312 64 5 17 4 32 4 27 2 0 **TEAM ATTACK PER GAME** Game K E TA Pct 1 11 7 30 .133 2 17 2 27 .5566 3 1 15 7 36 .222 4 1 17 6 36 .306 5 8 1 15 .467	Match 12 - Pepperdine 3, BYU 2 Volleyball Box Score ## BYU Cougars vs #2 Pepperdine (Feb 15, 2007 at Malibu, Calif.) ## BYU Cougars of P K E TA PCT A SA SE RE DIG BS BA BE BHE 1 CALA, Yosleyder 5 20 2 33 .545 1 0 5 0 3 0 0 2 SANTOS, Rodnei 5 8 3 20 .250 0 0 2 0 1 0 0 0 0 0 0 0 0 1 0 6 0 0 8 PEREZ, Ivan 9 9 5 12 11 3 0 0 1 4 1 0 11 HOLMES, Russell 5 5 15 13 .000 1 1 3 0 0 1 4 1 0 0 1 4 1 0 0 1 4 1
3 13 6 30 .233 TOTAL TEAM BLOCKS: 13.0	TOTAL TEAM BLOCKS: 17.5 GAME SCORES 1 2 3 4 5 TEAM RECORDS	3 15 4 31 .355 4 12 7 27 .185
GAME SCORES 1 2 3 TEAM RECORDS Brigham Young Univ. 30 30 8-0, 2-0 OHI	UC Irvine 24 30 33 29 15 11-2; 6-2 MPSF BYU Cougars 30 23 31 31 8 9-1;5-1; MPSF	5 6 3 14 .214 TOTAL TEAM BLOCKS: 11.5
High House Hig	## BYU Cougars GP K E TA PCT A SA SE RE DIG BS BA BE BHE 1 CALA, Yosleyder 5 16 9 34 2.06 2 0 7 2 6 0 1 1 0 2 SANTOS, Rodnei 5 11 4 18 389 2 1 1 0 1 1 4 0 0 8 FEREZ, Ivan 5 20 10 44 227 2 1 4 3 6 0 4 0 0 11 HOLMES, Russell 5 9 1 17 471 0 0 3 0 1 1 7 0 0 13 STOWELL, Robby 5 22 9 44 2.95 0 2 2 0 6 0 3 1 0 14 PEREZ, Yamil 5 1 0 2 5000 72 0 4 0 6 1 2 2 0 5 COX, Scott 5 0 0 0 0.000 0 0 1 0 0 0 0 0 0 6 SILVA, Joel 5 0 0 0 0.000 0 0 0 0 1 0 0 0 0 12 POMPEI, Andy 1 0 0 0 0.000 0 0 0 0 0 0 0 0 0 0 12 POMPEI, Andy 1 0 0 0 0.000 0 0 0 0 0 0 0 0 0 0 Totals	GAME SCORES 1 2 3 4 5 TEAM RECORDS BYU Cougars 20 30 30 30 13 9-3 (5-2 MPSF) Pepperdine 30 27 32 25 15 10-1 (8-1 MPSF) ## Pepperdine GP K E TA PCT A SA SA SE RE DIG BS BA BE BHE 1 GAUDINO, Greg 5 10 1 14 .643 3 0 4 4 0 3 0 2 1 0 0 9 SCHLEPFENBACH 5 18 8 33 .303 2 2 8 0 5 0 1 0 0 0 11 GROBE, John 5 14 9 32 .156 2 2 2 2 7 0 2 1 0 12 CARROLL, Paul 5 22 11 44 .255 0 1 9 1 4 0 1 0 0 14 HULSE, Tom 5 6 4 14 .143 0 2 2 0 7 0 2 0 1 0 13 WINDER, Jonathan 5 3 2 6 .167 59 0 2 0 7 0 2 0 1 10 SUTHERLAND, Tan 5 0 0 0 .000 0 0 0 0 8 0 0 0 0 1 TEAM TOTALS 5 73 36 1444 .257 66 7 27 4 34 0 12 2 1
TEAM ATTACK PER GAME	1 18 5 35 .371	TEAM ATTACK DED CAME
Game K E TA Pct 1 10 9 28 .036 2 15 11 38 .105 3 12 10 36 .056	2 15 5 27 .370 3 20 10 39 .256 4 20 7 38 .342 5 6 6 20 .000	TEAM ATTACK PER GAME Game K E TA Pct 1 18 6 26 .462 2 12 7 28 .179
1 10 9 28 .036 2 15 11 38 .105	2 15 5 27 .370 3 20 10 39 .256 4 20 7 38 .342	Game K E TA Pct 1 18 6 26 .462



Brigham Young Volleyball Page 15 • BYU Volleyball 2007

TM		Page 15 • BYU Volleyball 2007
Match 13 - Pepperdine 3, BYU 0 Volleyball Box Score	Match 15 - BYU 3, Hawaii 0 #12 HAWAII Warriors vs #4 BYU Cougars (Feb 24, 2007 at Provo, Utah)	Match 17 - BYU 3, USC 0 #3 BYU Cougars vs #12 USC (Mar 03, 2007 at USC)
## BYU Cougars vs #2 Pepperdine (Feb 17, 2007 at Malibu, Calif.) ## BYU Cougars vs #2 Pepperdine (Feb 17, 2007 at Malibu, Calif.) ## BYU Cougars GP K E TA PCT A SA SE RE DIG BS BA BE BHE 1 CALA, Yosleyder 3 17 6 34 324 0 0 0 2 0 3 1 1 1 0 0 2 SANTOS, Rodnei 2 1 1 1 6 .000 0 0 0 0 0 0 0 0 3 0 0 4 CONGELLERE, Br 3 0 0 0 .000 30 0 1 0 1 0 1 0 2 0 1 8 PEREZ, Ivan 3 8 7 26 .038 0 1 0 2 7 0 4 1 0 11 HOLMES, Russell 3 8 5 16 .188 2 0 5 0 1 1 1 3 0 0 13 STOWELL, Robby 3 6 4 15 .133 0 0 1 1 0 0 0 2 2 0 0 0 13 STOWELL, Robby 3 6 4 15 .133 0 0 1 1 0 0 0 2 2 0 0 0 5 COX, Scott 3 3 2 5 .200 0 0 1 0 0 2 0 0 0 0 5 SILVA, Joel 3 0 0 0 .000 1 0 0 3 11 0 0 0 0 6 SILVA, Joel 3 0 0 0 .000 1 0 0 3 11 0 0 0 0 7 SORENSEN, Trent 3 1 0 3 3.33 0 0 0 2 2 0 0 0 0 0 14 NEFF, Chip 2 0 0 0 0 .000 10 0 2 0 0 0 0 0 17 STEWART, Andrew 1 1 0 1 1.000 0 0 1 0 0 0 0 0 17 STEWART, Andrew 1 1 0 1 1.000 0 0 1 0 0 0 0 0 1 Totals 3 45 25 106 .189 43 1 12 7 7 7 2 2 15 1 1	## HAWAII Warriors GP K E TA PCT A SA SE RE DIG BS BA BE BHE	## BYU Cougars GP K E TA PCT A SA SE RE DIG BS BA BE BHE 1 CALA, Vosleyder 3 19 0 21 .905 0 2 1 0 5 0 1 0 0 2 SANTOS, Rodnei 3 4 3 9 .111 1 0 .0 1 0 3 0 4 0 0 8 PEREZ, Ivan 3 9 1 1 13 .615 4 0 2 1 1 8 0 2 1 0 11 HOLMES, Russell 3 7 1 10 .600 1 0 3 0 1 0 3 0 0 13 STOWELL, Robby 3 17 1 2 22 .727 0 0 3 0 1 0 3 0 0 1 14 PEREZ, Yamil 3 1 0 3 .333 43 0 1 0 3 0 1 1 0 5 0 0 14 PEREZ, Yamil 3 1 0 0 3 .333 43 0 1 0 0 3 0 1 1 0 0 15 COX, Scott 3 1 2 6 .167 0 0 2 0 1 0 0 0 0 0 5 COX, Scott 1 1 1 1 3 .000 1 0 1 0 0 0 0 0 5 COX, Scott 1 1 1 1 3 .000 1 0 1 0 0 0 0 0 12 POMPEL, Andy 1 0 0 0 0 .000 0 0 0 0 1 0 0 0 0 0 0 15 TAYLOR, Mat 1 0 0 0 0 .000 0 0 0 0 0 0 0 0 0 0 17 STEWART, Andrew 1 2 0 4 .500 1 0 0 0 0 1 0 0 0 17 STEWART, Andrew 1 2 0 4 .500 1 0 0 0 0 1 0 0 0 10 Cotals 3 61 9 91 .571 57 2 14 2 28 0 16 20
TEAM ATTACK PER GAME Game K E TA Pct 1 17 10 44 .159 2 13 8 31 .161 3 15 7 31 .258	2 10 9 36 .028 3 13 9 41 .098 TOTAL TEAM BLOCKS: 10.0 GAME SCORES 1 2 3 TEAM RECORDS	TEAM ATTACK PER GAME Game K E TA Pct 1 19 3 28 .571 2 20 3 34 .500 3 22 3 29 .655
TOTAL TEAM BLOCKS: 9.5 GAME SCORES 1 2 3 TEAM RECORDS	HAWAII Warriors 33 22 27 3-11, 3-9 ,MPSF BYU Cougars 35 30 30 11-4, 7-3 ,MPSF	TOTAL TEAM BLOCKS: 8.0 GAME SCORES 1 2 3 TEAM RECORDS
BYU Cougars 28 23 21 9-4 (5-3 MPSF) Pepperdine 30 30 30 11-1 (9-1 MPSF)	## BYU Cougars GP K E TA PCT A SA SE RE DIG BS BA BE BHE 1 CALA Yosleyder 3 12 3 23 .391 0 0 4 0 2 0 0 0 0 0 7 SORENSEN Trent 2 0 6 333 2 0 2 1 0 1 1 0 0	BYU Cougars 30 30 30 13-4, 9-3 MPSF USC 22 22 25 6-11, 5-9 MPSF
## Pepperdine	7 SORENSEN, Trent 2 2 0 6 6 333 2 0 2 1 1 0 1 1 0 0 8 PEREZ, IVAN 3 15 5 25 400 0 0 2 2 2 4 0 6 0 0 0 11 HOLMES, Russell 3 3 2 9 .111 1 1 5 0 1 4 7 0 0 113 STOWIELL, Robby 3 13 5 22 364 0 0 1 0 4 4 7 0 0 0 12 STOWIELL, Robby 3 13 5 22 364 0 0 1 0 4 0 2 0 0 0 14 PEREZ, Yamil 3 1 1 2 .000 0 44 0 3 0 8 0 2 2 0 0 14 PEREZ, Yamil 3 2 2 4 .000 0 40 0 0 5 5 0 0 0 0 0 5 5 COX, Sooth 3 0 1 1 -1.000 0 0 2 0 1 0 0 0 0 0 0 5 5 COX, Sooth 3 0 1 1 -1.000 0 0 2 0 1 0 0 0 0 0 6 SILVA, Joel 3 0 8 19 92 .315 48 1 19 3 3 39 5 18 2 0 0 1 TEMA ATTACK PER GAME Game K E TA Pct	## USC GP K E TA PCT A SA SE RE DIG BS BA BE BHE 6 Matt Pavlovich 2 4 2 13 .154 0 0 2 1 1 0 0 2 0 8 Andrew Vermon 3 9 1 177 .471 0 0 1 0 1 1 2 1 0 9 Jonathan Hackett 2 4 2 10 .200 0 0 1 1 0 1 1 2 1 0 0 0 1 3 Jana Figueroa 3 18 8 33 .303 0 1 3 0 3 0 1 0 0 0 0 0 0 1 1 0 0 1 0 0 0 0
Game K E TA Pct 1 14 9 42 .119 2 11 4 23 .304 3 17 3 27 .519	1 18 5 27 481 2 15 6 30 .300 3 15 8 35 .200	17 Matt Mosko 1 0 0 0 .000 0 0 0 0 0 0 0 0 0 0 0 0 0
TOTAL TEAM BLOCKS: 10.0	TOTAL TEAM BLOCKS: 14.0 Site: Provo, Utah (Smith Fieldhouse)	TEAM ATTACK PER GAME Game K E TA Pct 1 12 7 26 .192
Site: Malibu, Calif. (Firestone Fieldhouse) Date: Feb 17, 2007 Attend: 2506 Time: 1:29 Referees: John Martin, Kim Pickering	Date: Feb 24, 2007 Attend: 2905 Time: 1h 50m Referees: Maile Jewkes, Les Calles	2 15 5 31 .323 3 16 4 35 .343
Match 14 - BYU 3, Hawaii 1 #12 HAWAII Warriors vs #4 BYU Cougars (Feb 23, 2007 at Provo, Utah) ## HAWAII Warriors GP K E TA PCT A SA SE RE DIG BS BA BE BHE BHE	Match 16 - BYU 3, USC 1	TOTAL TEAM BLOCKS: 5.0 Site: USC (Galen Center) Date: Mar 03, 2007 Attend: 450 Time: 1:25 Referees: Larry Schwartz, Burt Fuller
TOTAL TEAM BLOCKS: 14.5	TOTAL TEAM BLOCKS: 12.0 GAME SCORES 1 2 3 4 TEAM RECORDS	
GAME SCORES 1 2 3 4 TEAM RECORDS HAWAII Warriors 30 22 22 24 3-10, 38 MPSF BYU Cougars 28 30 30 30 10-14, 6-3 MPSF	BYU Cougars 30 30 28 30 12-4, 8-3 MPSF USC 26 24 30 21 6-10, 5-8 MPSF	
## BYU Cougars GP K E TA PCT A SA SE RE DIG BS BA BE BHE 1 CALA, Yosleyder 4 26 3 36 639 0 1 4 4 2 11 0 3 0 0 0 2 SANTOS, Rodnei 3 3 2 5 200 2 0 0 0 2 2 0 2 0 0 0 4 CONGELLIERE, Br 1 0 0 0 1 0 000 21 0 0 0 1 0 2 2 0 2 0	## USC GP K 6 TA PCT A SA SE RE DIG BS BA BE BHE 1 C.J. Schellenberg 2 2 2 6 6 10 -400 1 0 1 0 2 0 0 0 6 Matt Pavlovich 4 8 8 22 .000 1 0 5 2 6 6 1 0 2 0 0 2 8 Andrew Vernon 4 9 4 18 .278 0 0 2 0 0 2 1 0 0 2 1 0 0 1 3 Juan Figurera 4 21 7 41 .341 1 1 0 6 0 4 0 0 1 0 0 1 0 0 1 3 Juan Figurera 4 21 7 41 .341 1 1 0 0 6 0 4 0 1 0 0 0 1 1 Juan Figurera 4 5 5 15 .000 1 1 3 0 0 0 2 0 0 0 2 0 0 0 1 1 0 0 0 1 1 1 1	
TEAM ATTACK PER GAME Game K E TA Pct 1 21 3 37 486 2 21 8 36 .361 3 21 6 32 .469 4 21 2 38 .500	Game K E TA Pct 1 14 10 37 .108 2 11 7 27 .148 3 19 5 29 .483 4 9 8 28 .036 TOTAL TEAM BLOCKS: 6.0	
TOTAL TEAM BLOCKS: 10.5	Site: USC (Galen Center) Date: Mar 02, 2007 Attend: 450 Time: 2:00	
Site: Provo, Utah (Smith Fieldhouse) Date: Feb 23, 2007 Attend: 2771 Time: 2H 20M Referees: Les Calles, Maile Jewkes	Date: Mar UZ, 2007 Attend: 450 Time: 2:00 Referees: Joe Sloat, Greg Leung	



Page 16 • BYU Volleyball 2007

ALL-AMERICAN RUSSELL HOLMES

By: Brent Johnson BYU Athletics Communications

Peer pressure doesn't always have to be negative. Just ask BYU middle blocker Russell Holmes.

Holmes, who demands attention with his 6-foot-8 frame, didn't start playing volleyball until he was a junior in high school. It was then that Holmes followed a friend's suggestion to give the sport a try.

Volleyball Beginnings

"I started playing volleyball as a junior in high school," Holmes said. "I had a friend who was on the volleyball team while I was playing varsity soccer. My friend suggested that I should come and try out."

If the learning curve was steep, Holmes didn't show it as he made an immediate impact on his various teams that caught the attention of NCAA recruiters. Holmes lettered twice at Fountain Valley High School and was named first-team All-Sunset League. He also played club volleyball for the Long Beach Club and went to the Junior Olympics. He was heralded as an All-American at the Junior Olympics and was named to the Volleyball Magazine Fab 50 in 2001.

"Based on my height and athletic ability, my friends helped convince me to play and were the biggest influence on me early on," Holmes said.

Ironically, Holmes had all his success in just two years of competitive volleyball. He earned more soccer letters (three) than volleyball letters while in high school.

"You can start playing volleyball at such a young age in Southern California," Holmes said. "It is a lot bigger there and it helps that you can go to the beaches and play."

Coming to BYU


As a high school star, Holmes got a lot of attention from colleges. Former BYU head coach Carl McGown recruited Holmes heavily as he came out of high school. For Holmes, the choice to come to BYU was a no-brainer.

"I always wanted to be affiliated with BYU," he said. "My older sister came to BYU, and I really looked up to her. I always wanted to come here and be involved in athletics. As I progressed in volleyball and got better and I saw that BYU had built such a great volleyball program, I new it was the right place. The LDS [The Church of Jesus Christ of Latter-day Saints] environment helped solidify my decision."

The fact that Holmes came out of high school in 2001, the same year the Cougars won their second National Championship in three years, further encouraged him to make the decision to come to RVII

"I wanted to be a part of a great program," Holmes added. "Seeing BYU win the National Championship made me excited to come here."

Holmes's dream came true when he signed with the Cougars out of high school. He notes that his most memorable volleyball moment was not on the court or towering above the net, but it was in his home



with a pen in hand signing his letter of intent with BYU.

Holmes put off his playing career when he decided to serve a church mission right out of high school. He spent two years in London, England, doing what he called the most important work of his life.

Upon returning, Holmes was asked to redshirt as a freshman in 2004. The Cougars

went on to win their third National Championship in six years

"Because of my competitive nature, I would have liked to have played a larger role on the National Championship team," Holmes said. "But I learned from those that won that year. I tried to learn what I need to know and what I need to do to help my team compete at that level and to hopefully get another championship. Seeing from the outside ended up being a good experience because I could see how winning affected the guys."

Holmes began to get his chance to shine as a redshirt freshman in 2005. He played in all 30 matches, starting 13. On March 26, Holmes came off the bench to spark his team in a win over No. 7 Long Beach State. He tallied four kills, four blocks and three digs in the 3-2 victory.

Last season as a sophomore, Holmes entered the year with high expectations. He delivered, earning second-team AVCA All-America and second-team All-MPSF honors while leading the Cougars to a No. 1 ranking. Holmes's 155 blocks were second most in a BYU rally scoring season.

"Russell deserved the all-conference and All-American honors last year because of his dedication and consistency," BYU co-interim head coach Shawn Patchell said. "He has the possibility of being first team All-American and even national player of the year if he continues to work hard and leads by example."

Holmes doesn't dwell on his personal accomplishments. In fact, he attributes most of his

success to other people.

"I couldn't pinpoint one single person that had the biggest influence on my playing career," Holmes said. "My parents were key in supporting what I did and making sure I could get into all of the camps and clubs. Also, since I didn't start playing until I was 17, I have had great coaches teach me what I need to know fundamentally to succeed."

Holmes adds that his current coaches help him improve on the court while his wife, Julie, helps him maintain balance off the court.

"Life is very busy as a married student athlete," he said. "But it is also a lot of fun. Before we met, my wife didn't even follow volleyball. Now, she has a bigger heart than I do for volleyball. She is a great support system. She is motivating and encouraging and is always there for me."

Holmes's selfless play is evident when asked what his goals for the upcoming season will be.

"Our goal is to win a National Championship," he said.

When asked what personal goals he has, the conversation swings back to the team.

"My personal goal would be to help this team in any way possible to be champions," Holmes said. "I would like to help my team by improving as a leader and helping the underclassman coming in."

High Hopes

Looking to the 2007 season, the Cougars have a lot of returning talent from a team that was ranked preseason No. 1 a year ago. BYU will draw heavily on Holmes for his ability and leadership.

BYU has won a National Championship at least every third year since 1999, winning national crowns in 1999, 2001 and 2004. This season the Cougars will look to maintain their championship prowess going for a fourth championship in eight years.

What can BYU fans expect to see from the 2007 version of Cougar men's volleyball?

"Some exciting volleyball," Holmes says. "We have a lot of talent on our team and they can expect a lot of wins."

What should fans expect to see from Holmes?

"Russell has shown early on that he will be a leader on this year's team." Co-interim head coach Ryan Millar said. "His presence on the court will be a valuable asset to this teams success."

As a returning All-American, Holmes has only played volleyball since 2001. And that doesn't take into account the two years away from the sport on his mission. In his amazing rise from a 17-year-old soccer player that hadn't thought of playing volleyball to a junior leader on one of the best men's volleyball programs in the nation, Holmes keeps everything in perspective.

"I'm just a laid back guy," Holmes says. "I like to hang out with my wife and my friends."


Hanging out with the right friends six years ago helped change Holmes's life and helped maintain BYU men's volleyball as a dominant program.

BYU volleyball fans can give a collective thanks to positive peer pressure.



Page 17 • BYU Volleyball 2007

BYU DOES IT WITH TWO



Ryan Millar

By: Ray Dise For CSTV.com

When one thinks of famous coaches from famous teams in men's collegiate volleyball, singular names come to mind - Scates, Beal, Dunphy, McGown.

Rarely does one refer to famous coaching tandems. Double billing is usually associated with singers more than coaches.

Which is why the situation at Brigham Young University is interesting.

"It is unique to say the least," said Ryan Millar who along with Shawn Patchell forms the duo that serves as co-interim head coaches for the No. 3 Cougars. "It is not something that I would highly recommend but it is just the way that it played out this year and our administration thought it was the best solution to the problem of finding a new head coach after coach [Tom] Peterson resigned. It is in both of our best interests to do as well as we can because both of our names are on the line here."

Having their team in the No. 1 spot in the nation for three weeks earlier this season has reflected well on both of the former Cougars who are now competing for the head coaching position at their alma mater.

Patchell, who played from 1990-93 and was a member of the first NCAA men's volleyball team at BYU, has the most coaching experience of the two, having served as an assistant for the previous five seasons under Peterson and six seasons as the head volleyball coach for the boy's and girl's teams at Laguna Beach High School.

Millar, probably the most decorated player in Cougar history including three first-team All-America selections and the 1999 Player of the Year award during his time in Provo from 1996-99, holds a lot of school records but is in the process of transferring what he learned from playing under a number of great coaches at BYU and on the Olympic team to the current Cougar squad.

"As a player it is more individualistic," Millar said. "What I got out of playing was entirely up to me. The coaches are going to teach me about the things that they think are the right way to play volleyball, but when it comes down to it I am the one that determined how much work I would put forth into play, how much advice I take and use in my game, and as a coach, you are more as a teacher role and more of a motivator role. It is an interesting dynamic that I really like to dissect and look at. I like to take the things that make me a good player and make those things help me be a good coach. This is definitely what I want to do for a long time down the road."

Brigham Young, which is 7-1 overall and 5-1 in Mountain Pacific Sports Federation (MPSF) play at home but only 2-3, 2-2 MPSF on the road, begins an important six match road swing that will go a long way to determining where the Cougars are seeded in the MPSF tournament.

"We have a young team," said Patchell. "And when you take a young team on the road, it is a learning experience. So far, it has been a struggle to win on the road. The good news about a young team is that we have matured quickly and so we'll see how it goes against USC. On the road it is hard, but it is something that a team has to do to make sure that we play well in the playoffs. As far as the playoffs, it is out of our hands now, having lost two to Pepperdine, but because of the parity in the league we have a great chance to play at home in the first round and possibly host the playoffs if we start doing our job on the road."

The co-head coaches are also doing good job of blending the diverse group of players on the BYU roster.

"I think that our team believes in accountability and role playing," Patchell said. "The guys have been accountable about how hard they have worked in the off-season and they understand their role on the team. It is defined for them and that is really what it takes in volleyball to win. Not everyone is going to be able to get thirty kills a night. And I think that our guys are continuing to define their role on the floor and regardless of the culture or background, we have a pretty tight knit family."



Shawn Patchell



Page 18 • BYU Volleyball 2007

00	07	CT	ATC
ZU	U/	ST/	41 S

RECORD:	OVERALL		AWAY	NEUTRAL												
ALL MATCHES	13-4	7-1	4-3	2-0												
CONFERENCE	9-3	5-1	4-2	0-0												
NON-CONFERENCE	4-1	2-0	0-1 ATTACK	2-0	SET	SERVE			DIG		DI O	CKING				
##	G		K K/Game	E TA Pct		ame SA SE SA	/Gm P)E [DIG Dig/G	RS		otal B/	2ama	RE	RHE	Points
6 SILVA, Joel	52		1 0.02	0 1 1.000	10 0.19				120 2.31	0	0 0				1	1.0
10 STEWART, Brya			1 1.00	0 2 .500	0 0.00	0 1 0.0				0	0 0				0	1.0
1 CALA, Yosleydei			197 4.19	46 343 .440	6 0.13				3 1.34	1	26 2				0	222.0
2 SANTOS, Rodne			84 1.75	23 148 .412	10 0.21	1 12 0.0			24 0.50	3	57 6				0	116.5
11 HOLMES, Russe	ell 56		126 2.25	33 232 .401	13 0.23	8 55 0.1	4 0) 2	21 0.38	17	71 8	8 1.5	7	2	0	186.5
8 PEREZ, Ivan	54		193 3.57	62 357 .367	16 0.30	14 39 0.2	6 1	4 8	32 1.52	5	43 4	8.0	9	6	0	233.5
13 STOWELL, Robl	oy 55		212 3.85	76 401 .339	3 0.05	7 30 0.1			77 1.40	2	40 4		6	4	4	241.0
5 COX, Scott	47		31 0.66	14 59 .288	0.00					0	4 4				0	35.0
7 SORENSEN, Tre			25 0.58	11 63 .222	7 0.16					2	16 1				0	35.0
15 TAYLOR, Mat	8		7 0.88	4 19 .158	1 0.12					0	2 2				0	9.0
17 STEWART, Andr12 POMPEI, Andy	ew 20 22		38 1.90 0 0.00	27 93 .118 0 0 .000	1 0.05 5 0.23				23 1.15 20 0.91	1	6 7 0 0			•	0	44.0 0.0
14 PEREZ, Yamil	50		11 0.22	11 31 .000	674 13.4				70 1.40	4	25 2				6	38.5
14 NEFF, Chip	3		0 0.00	0 0 .000	10 3.33					0	0 0				0	0.0
4 CONGELLIERE,			1 0.06	2 9111	137 8.56				12 0.75	0	7 7				2	4.5
TEAM	Dilair 10		1 0.00	2 0 .111	107 0.00	0 0 0.0	7		12 0.70	Ü	' '	0.1	-	'	_	4.0
BYU COUGARS	58		927 15.98	309 1758 .352	893 15.4	0 57 281 0.9	8 5	7 5	37 9.26	35	297 1	83.53.1	6	34	13	1167.5
Opponents	58		768 13.24	404 1826 .199	723 12.4	7 57 248 0.9	8 5	7 4	120 7.24	33	211 1	38.52.3	9	42	10	963.5
TEAM STATISTICS	BYU	OPP		DATE		OPPONENT		W/L	SCORE			E-BY-G				ATTEND
ATTACK				Jan 05, 2007		CAL-BAPTIST		W	3-0		,	30-18,3				1631
Kills	927	768		Jan 06, 2007		CAL-BAPTIST		W	3-1			30-20,2		30-21	l	1825
Errors	309	404		*Jan 12, 2007		#3 UCLA BRU		W	3-0			30-22,3				5537
Total Attacks Attack Pct	1758 .352	1826 .199		*Jan 13, 2007 *Jan 19, 2007		#3 UCLA BRU at Stanford		W W	3-0 3-0			30-23,3 30-25,3				5366 545
Kills/Game	16.0	13.2		*Jan 20, 2007		at Stanford		W	3-0			30-20,3				837
SET	10.0	10.2		Jan 26, 2007		vs #9 Penn Sta		W	3-0			30-23,3				-
Assists	893	723		Jan 27, 2007		vs #13 Loyola-		W	3-0			30-22,3				-
Assists/Game	15.4	12.5		*Feb 02, 2007		#2 UCI		W	3-0			30-22,3				5753
SERVE				*Feb 03, 2007		#2 UC IRVINE	L	L	2-3			23-30,3		31-29	9,8-15	5603
Aces	57	57		Feb 13, 2007		at Cal-Baptist	L	L	0-3		25-30,	23-30,2	9-31			915
Errors	281	248		*Feb 15, 2007		at #2 Pepperdi			2-3			30-27,3		30-25	5,13-15	2128
Aces/Game	1.0	1.0		*Feb 17, 2007		at #2 Pepperdi			0-3			23-30,2				2506
SERVE RECEPTIONS				*Feb 23, 2007		#12 HAWAII		W	3-1			30-22,3		30-24	1	2771
Errors	57	57		*Feb 24, 2007		#12 HAWAII		W	3-0			30-22,3		00 04		2905
Errors/Game DEFENSE	1.0	1.0		*Mar 02, 2007 *Mar 03, 2007		at # 12 USC at #12 USC		W W	3-1 3-0		,	30-24,2 30-22,3	,	00-21	I	450 450
Digs	537	420		IVIAI 03, 2001		al #12 030	,	v v	3-0		30-22,	30-22,3	10-23			430
Digs/Game	9.3	7.2														
BLOCKING	0.0															
Block Solo	35	33														
Block Assist	297	211														
Total Blocks	183.5	138.5														
Blocks Per Game	3.2	2.4														
Block Errors	34	42														
BALL HANDLING ERR	1. 13	10														
ATTENDANCE	24204	7004														
Total	31391	7831														
Dates/Avg Per Date Neutral site #/Avg	8/3924 2/0	7/1119														
Current win streak	4	_														
Home win streak	2	_														