BYU COUGAR VOLLEYBALL

MPSF Tournament • BYU vs. Long Beach State- April 22

3 National Titles • 4 NCAA Final Four Appearances • 1 National Player of the Year • 3 MPSF Championships • 35 AVCA All-America Citations 51 All-MPSF Citations • Five-consecutive 20-win seasons

Athletic Communications • 30 Smith Fieldhouse • Provo, Utah • 84602 • 801-422-8948 • fax 801-422-0633

2006 BYU SCHEDULE all times local to site

JANUARY	0.15 (5.4
6 - Fri. 7 - Sat.	Cal Baptist W, 3-1 Cal Baptist W, 3-0
7 - Sat. 13 - Fri.	*No. 5 CS Northridge
14 - Sat.	*No. 5 CS Northridge
20 - Fri	*No. 8 UC Santa Barbara
21 - Sat.	*No. 8 UC Santa Barbara
26 - Thu.	*at UCLA
28 - Sat.	*at UCLA L, 2-3
20 04.	4,002 2,20
FEBRUARY	(
3 - Fri.	*Pepperdine
4 - Sat.	*Pepperdine L, 0-3
10 - Fri.	*USCW, 3-1
11 - Sat.	*USCW, 3-2
16 - Thu.	*at UC San Diego
18 - Sat.	*at UC San Diego
MADOU	
MARCH	
3 - Fri.	*Stanford
4 - Sat.	*Stanford
10 - Fri.	*at UC Irvine
11 - Sat. 17 - Fri.	*at UC Irvine
17 - FII. 18 - Sat.	at Long Beach Tournament (Rutgers-Newark) W, 3-0
31 - Fri	*Pacific
01 111.	1 40110
APRIL	
1 - Sat.	*Pacific
6 - Thu.	*at Long Beach State L, 2-3
7 - Fri.	*at Long Beach State L, 1-3
14 - Fri.	*at Hawai`i
15 - Sat.	*at Hawai`i L, 2-3
22 - Sat.	MPSF First Round (at Long Beach) 7:30 p.m.
27 - Thu.	MPSF Tournament - Semifinals TBA
29 - Sat.	MPSF Tournament - Finals

^{*} Denotes Mountain Pacific Sports Federation match

195

Blackfoot, Idaho / UVSC

MATCH NOTES

MPSF QUARTERFINALS: NO. 5 BYU (18-8, 14-8 MPSF) at NO. 3 LONG BEACH STATE (21-9, 14-8 MPSF)

Saturday, April 22, 2006 • 7 p.m. PT

The Walter Pyramid (5,000) • Long Beach, California

Coaches: BYU, Tom Peterson (at BYU: 90-29 in fourth year, career: 342-159)
Long Beach, Alan Knipe (at Long Beach: 119-64 in sixth year, career: same)
Series: Long Beach leads 15-13, including two wins in Long Beach this season

TV: None

Radio: Visit www.longbeachstate.com to access a live broadcasts

COUGARS TO PLAY AT LONG BEACH FOR MPSF QUARTERFINALS

With the regular season in the books, the Cougars will head to Long Beach State to play the 49ers in a quarterfinal match of the Mountain Pacific Sports Federation tournament, Saturday, April 22 in the Walter Pyramid. BYU concluded the regular season at 18-8 overall and 14-8 in the MPSF while Long Beach finished 21-9 overall and 14-8 in league play.

"It's do or die," BYU coach Tom Peterson said. "The Fieldhouse was good for us this season but playing on the road hasn't been. We need to get back on track. We ended the season playing two tough teams and we didn't play good enough to win. We have the ability to rise to the occasion so we think we have a shot at it. We cannot let anything bother us. We just need to play our game."

The Cougars and 49ers finished the regular season going in different directions. BYU dropped its last four matches while Long Beach won its last four to tie the Cougars for fourth in the MPSF. Both teams' streaks started when the 49ers defeated BYU twice in Long Beach, April 6 and 7.

The 49ers currently own a 15-13 advantage in the league series, including an 8-5 edge in Long Beach. The Cougars have won the last three postseason meetings between the schools, including the 2004 NCAA and MPSF Tournament Championship matches and the 1999 NCAA Championship match. Prior to those matches, Long Beach was 2-0 against BYU in postseason play, earning victories in the 1994 and 1998 MPSF tournaments.

Peterson said his team needs to stay in system to defeat Long Beach.

"We have to be able to serve and serve receive with them," he said. "They have a few guys that can really blast the ball on the serve. We have the arms offensively to be good so if we can pass well, we'll be okay."

Robert Tarr leads Long Beach by averaging 4.98 kills per game and Duncan Budinger is second, averaging 3.75 kills. Tarr and Tyler Hildebrand were first-team All-Americans last season while Budinger was a second-team All-American in 2005.

Yosleyder Cala leads BYU by averaging 3.95 kills per game and Ivan Perez is second at 3.73. Russell Holmes has a team-best .459 hitting percentage and leads the Cougars in blocks per game at 1.46.

The winner of the match will advance to the MPSF semifinals in Irvine, Calif. and play No. 1 seed UC Irvine.

Recorded first kill of career, the match winner, in win over UCSB (1/21/06)

PROBABLE STARTERS - BYU

Scott Cox

Pos.	No.	Name	Ht.	Wt.	Yr.	Hometown / Prev. School	K/G	Blk/G	Dig/G	Note
OH	8	Ivan Perez	6-4	210	So.	Mayaguez, Puerto Rico / Colegio San Benito	3.73	0.72	1.56	Recorded 18 kills, 10 digs and five blocks against Ohio State (3/17/06)
OH	1	Yosleyder Cala	6-8	200	Fr.	Ciego Avila, Cuba / Marcelo Salado	3.95	0.70	1.25	Had 21 kills, six aces and nine digs at Hawai'i (4/15/06)
OPP	3	Jonathan Charette	6-2	185	Jr.	Fullerton, Calif. / Long Beach City College	2.28	0.75	0.89	Had 12 kills, four digs and hit .417 against Pacific (4/1/06)
S	14	Rob Neilson	6-3	180	Sr.	Pacific Palisades, Calif. / Pacific Palisades	0.52	0.67	13.21 (ast)	Averaged 16.71 assists and set BYU to .385 hitting percentage against Pacific
MB	15	Victor Batista	6-6	170	Sr.	Tamayo Dom. Rep. / Maria Antonio Gomez	2.51	1.16	0.56	Hit .564 and averaged 1.57 blocks and 3.86 kills against Pacific
MB	11	Russell Holmes	6-8	185	So.	Fountain Valley, Calif. / Fountain Valley HS	2.43	1.46	0.45	Hit .615 and averaged 1.71 blocks and 3.86 kills against Pacific
LIB	7	Brian Rowley	6-0	175	Sr.	San Diego Calif. / Mt. Carmel HS	0.02	0.00	2.01	Had 15 digs at Hawai'i (4/15/06), second-most in BYU rally scoring history
BENCH PLAYERS - BYU										
Pos.	No.	Name	Ht.	Wt.	Yr.	Hometown / Prev. School	K/G	Blk/G	Dig/G	Note
OH	17	Taylor Evans	6-2	175	Sr.	Alamo, Calif. / Monte Vista HS	2.12	0.35	1.14	Had 16 digs in seven games at the Long Beach Tournament
S	5	Brian Congelliere	6-2	190	So.	Newbury Park, Calif. / St. Louis School	0.21	0.53	7.37 (ast)	Had 32 assists and two blocks in two games against UCSD (2/16/06)
OH	18	Rodrigo Gomes	6-2	200	Fr.	Rio de Janiero, Brazil / Impacto	0.78	0.09	0.56	Had a career-high 13 kills in win over Ohio State (3/17/06)
MB	19	Trent Sorensen	6-7	225	So.	Palmdale, Calif. / Highland HS	0.20	0.16	0.15	Had five kills, two blocks and hit .500 in win over Stanford (3/4/06)

0.00



2006 BYU QUICK FACTS

UNIVERSITY INFO:

Elevation:
Enrollment:
Founded:
Owner: The Church of Jesus Christ of Latter-day Saints
Colors:
Nickname:
Mascot: Cosmo (the Cougar)
Affiliation: NCAA Division I
Conference: Mountain Pacific Sports Federation
Arena: Smith Fieldhouse (5,000)
President:
Athletic Director:
Tickets:
10R013
VOLLEYBALL STAFF:
Head Coach: Tom Peterson (BYU, 1978)
BYU Record/Years: 90-29/4th season
Office Phone:
Career Record/years:
Assistant Coaches: Grayson DuBose (BYU, 1993)
Shawn Patchell (BYU, 1993)
Volunteer Coach:
Trainer:
Trainor
VOLLEYBALL FACTS:
2005 Overall Record:
Conference Record/Finish:
Final National Ranking: 8th
Starters Returning/Lost:
Lettermen Returning/Lost:
Newcomers:
101100110101
BYU HISTORY:
First Year of NCAA Volleyball:
Overall all-time record:
Winning Seasons:
MPSF Championships:
NCAA Tournament Appearances:
Last NCAA Appearance:
Result: Defeated Long Beach, 3-2, in title match
ATHLETIC COMMUNICATIONS:
Primary Volleyball Contact: Kyle Chilton
Phone:
E-mail: mvolleyball_sid@byu.edu
Fax:
Homepage: www.byucougars.com
Homepage: www.byucougars.com Press row phone: 801-422-0358
Homepage: www.byucougars.com Press row phone: 801-422-0358 Mailing Address: BYU Athletic Media Relations
Homepage: www.byucougars.com Press row phone: 801-422-0358

Location: Provo, Utah 84602



LAST MATCHES - BYU vs. Hawai'i

BYU dropped two matches to Hawai`i, April 14 and 15, and is now 18-8 overall and 14-8 in the MPSF heading into the postseason conference tournament. The Cougars ran into the perfect storm in the first match as Hawai`i was on fire and BYU struggled. The match ended with the Warriors winning 3-0 (30-14, 30-21). Russell Holmes had six kills and three blocks and hit .500. Hawai`i had three players record double-digit kill totals, led by Jose Delgado, who had 14. The Cougars were much improved Saturday, taking game one, 30-27, before dropping the next two. BYU won game four, 30-26, but then dropped the fifth, 15-12. The Cougars out-hit the Warriors .321 to .286 and also had more digs, 50-40. Yosleyder Cala had 21 kills, nine digs and six aces to lead BYU.

THE POLIC

BYU fell to No. 5 in the CSTV/AVCA Division I-II Men's Coaches Top 15 Poll after back-to-back losses to No. 2 Hawai'i. The Cougars were previously No. 4 and prior to that, held the second spot in the AVCA poll four-consecutive weeks. Prior to the No. 2 ranking, BYU held the top spot for four-straight weeks, starting Feb. 13 after two wins over USC, but fell to second after two five-game losses to current No. 1 UC Irvine.

CSTV/AVCA Division I-II Men's Coaches Top 15 Poll #15

Rank	School (First-Place Votes)	Total Points	2006 Record	Last Week
1	UC Irvine (15)	239	27-3	1
2	Hawai'i (1)	225	23-4	2
3	Long Beach State	191	21-9	5
4	Pepperdine	190	16-7	6
5	BYU	183	18-8	4
6	Cal State Northridge	165	18-10	3
7	UCLA	150	20-12	7
8	Loyola-Chicago	119	22-6	9
9	UC Santa Barbara	116	13-15	8
10	IPFW	95	20-6	12
11	Penn State	78	18-8	10
12	Southern California	64	11-18	11
13	George Mason	52	22-5	13
14	Ball State	33	20-6	14
15	Ohio State	17	19-11	15

Others receiving points and listed on two or more ballots: None.

BYU IN THE WEEKLY POLLS

CSTV/AVCA	1/9 4th	1/16 2nd													4/17 5th	4/24	5/1	5/8
Volleyball Magazine	1st	1st	1st	2nd	N/A	1st	1st	1st	N/A	2nd	2nd	N/A	N/A	3rd	3rd			

THE BIG FELLAS GET IT DONE

BYU middle blockers Victor Batista and Russell Holmes dominated Pacific both matches last weekend. In the first match, Batista had 15 kills and three blocks while hitting .545 and Holmes had 12 kills and five blocks and hit .526. In the second match, Holmes had 15 kills and six blocks and hit .700 and Batista had 12 kills and eight blocks and hit .588. For the weekend, they combined to hit .590 (54-8-78) and average 7.71 kills and 3.29 blocks per game.

COUGARS AMONG NATIONAL LEADERS

Following is a list of where several Cougars and the BYU team rank in the top-20 in various statistical categories in the NCAA and the MPSF.

Player	Statistic	NCAA*	MPSF*
Russell Holmes	Hitting Pct.	7 (.459)	3 (.462)
	Blocking	9 (1.46)	4 (1.53)
Rob Neilson	Assists	8 (13.21)	5 (13.35)
Team	Hitting Pct.	6 (.329)	T-2 (.327)

*NCAA rankings include all matches. MPSF rankings include league matches only.



MOUNTAIN PACIFIC SPORTS FEDERATION

STANDINGS

	Co	nfer	ence	Ove	Overall			
Team	W	L	Pct.	W	L	Pct.		
*UC Irvine	20	2	.909	27	3	.900		
*Hawai'i	19	3	.864	23	4	.852		
*Pepperdine	15	7	.682	16	7	.696		
*Long Beach State	14	8	.636	21	9	.700		
*Brigham Young	14	8	.636	18	8	.692		
*CS Northridge	13	9	.591	18	10	.643		
*UCLA	12	10	.546	20	12	.625		
*UC Santa Barbara	9	13	.409	13	15	.464		
USC	7	15	.318	11	18	.379		
Pacific	6	16	.273	8	20	.286		
Stanford	2	20	.091	4	24	.143		
UC San Diego	1	21	.046	2	27	.069		
*Clinched MPSF Tournamer	nt berth							

RESULTS

Wed., Apr. 12
*UC Irvine d. CS Northridge, 3-0
*UCLA d. UCSB, 3-0

Fri., Apr. 14

*Hawaii d. BYU, 3-0

*UCSD d. Stanford, 3-1

*UCLA at CS Northridge, 3-1

*LBSU d. Pacific, 3-0

Sat., Apr. 15

*Hawaii d. BYU, 3-2

*Pacific d. UC San Diego, 3-1

*UC Irvine d. UCSB, 3-0

*Long Beach State d. Stanford. 3-0

*Long Beach State d. Stanford. 3-0

*Denotes MPSF match

UPCOMING MATCHES

MPSF Tournament Wed., Apr. 19 (8) UCSB at (7) UCLA, 7 p.m.

Sat., Apr. 22 UCSB/UCLA at (2) Hawai'i, 7 p.m. (5) BYU at (4) Long Beach St., 7:30 p.m. (6) CSUN at (3) Pepperdine, 7 p.m.

MPSF PLAYERS OF THE WEEK

Jan. 9	Tyler Hildebrand, LBSU
Jan. 16	Matt Webber, UC Irvine
Jan. 23	Ivan Perez, BYU
Jan. 30	Jonathan Winder, Pepperdine
Feb. 6	Juan Figueroa, USC
Feb. 13	Jayson Jablonsky, UC Irvine
Feb. 20	Jose Delgado, Hawai'i
Feb. 27	Andy Hein, Pepperdine
Mar. 6	Eric Vance, CS Northridge
Mar. 13	Duncan Budinger, LBSU and Pekka Seppanen, Pacific
Mar. 20	Brian Waite, CS Northridge
Mar. 27	Juan Figueroa, USC
Apr. 3	Nick Sheftic, UCLA
Apr. 10	Robert Tarr, Long Beach State
Apr. 17	Lauri Hakala, Hawai'i

AMERICAN VOLLEYBALL COACHES ASSOCIATION

SPORTS IMP	ORTS/AVCA NATIONAL PLAYERS OF THE WEEK
Jan. 16	Duncan Budinger, LBSU
Jan. 23	Ivan Perez, BYU

Jan. 16	Duncan Budinger, LBSU
Jan. 23	Ivan Perez, BYU
Jan. 30	Hudson Bates, George Mason
Feb. 6	Matt Proper, Penn State
Feb. 13	Jayson Jablonsky, UC Irvine
Feb. 20	Dan Rhodes, CS Northridge
Feb. 27	Marc Honore, Saint Francis Univ.
Mar. 6	John Albertson, Ohio State
Mar. 13	Duncan Budinger, LBSU
Mar. 20	Jayson Jablonsky, UC Irvine
Mar. 27	James Grunst, Loyola University-Chicago
Apr. 3	Nick Sheftic, UCLA
Apr. 10	Chris Gaskill, Lees-McRae College
Apr. 17	Lauri Hakala, Hawai`i

BYU'S 2006 RECORD WHEN...

Overall	BYU loses first two games
MPSF	BYU's attack pct. is over .500
vs. Ranked teams	BYU's attack pct. is .400500 4-0
At home	BYU's attack pct. is .300400
On the road	BYU's attack pct. is .200300 4-5
At a neutral site	BYU's attack pct. is under .2000-1
A match goes 3 games 8-2	BYU has more digs
A match goes 4 games	BYU has more team blocks
A match goes 5 games	on Wednesday
BYU win's first game13-3	on Thursday
BYU win's first two games 9-1	on Fridays
BYU loses first game	on Saturdays

BYILVS. LONG BEACH STAT COMPARISON

BYU VS. LUNG BEACH ST	AI CUMPAKI	SUN
Team Statistics	BYU	Long Beach
Overall Record	18-8	21-9
MPSF Record	14-8	14-8
Attack		
Kills	1575	1826
Errors	560	649
Total Attacks	3087	3609
Attack Pct.	.329	.326
Kills/Game	15.8	16.2
Set		
Assists	1497	1702
Attempts	3056	N/A
Assist Pct.	.490	N/A
Assists/Game	15.0	15.1
Serve		
Aces	109	158
Errors	460	406
Attempts	2762	N/A
Serve Pct.	.833	N/A
Aces/Game	1.1	1.4
Serve Receptions		
Errors	105	104
Errors/Game	1.0	0.9
Attempts	2157	N/A
Reception Pct.	.951	N/A
Defense		
Digs	881	1028
Digs/Game	8.8	9.1
Blocking		
Block Solo	36	56
Block Assist	517	564
Total Blocks	294.5	338.0
Blocks/Game	2.9	3.0
Block Errors	85	90
Ball Handling Errors	21	5
Attendance		
Total	49224	15614
Dates / Avg Per Date	14/3516	14/1115
Neutral site #/Avg	2/0	0/0
Current Win Streak	0	4
Home Win Streak	6	4

HOME COURT ADVANTAGE

BYU finished its home regular season with a 13-1 record, a winning percentage of .929. The record ranks fourth in Cougar history behind the 1998 (11-0, 1.000), 2004 (16-1, .941) and 1999 (15-1, .938) seasons. BYU started with seven-consecutive home wins before losing to Pepperdine and finished with six wins in a row. The Cougars also set a new attendance mark in 2006, as at least 2,000 fans attended every home match for the first time in school history. BYU is averaging 3,516 fans per match, the second highest average in school history, behind the 1999 season when 4,748 attended each match. The Cougars will host a first round MPSF tournament match if they finish in the top four of the regular season standings.

PEREZ SWEEPS PLAYER OF THE WEEK AWARDS (Jan. 23)

Ivan Perez swept the national and league weekly honors by being named the American Volleyball Coaches Association and Mountain Pacific Sport Federation Player of the Week for his play in then-No. 2 BYU's back-to-back wins over then-No. 8 UC Santa Barbara. On Jan. 20, the sophomore from Puerto Rico had a season-high 23 kills, hit .472 (23-6-36) and recorded six digs and four blocks in leading the Cougars to a 3-1 win over Santa Barbara. BYU started the match with 14 kills on 15 attempts, including Perez going six-for-six. Perez continued his hot play by pounding out a match-high 19 kills and hitting a season-high .571 (19-3-28) on Jan. 21. For the weekend, Perez averaged 6.00 kills per game, hit .516 (42-9-64) and had 46 service return attempts without and error. In 2005, Perez was an AVCA second-team All-American.

CAN YOU DIG IT?

Brian Rowley had the best defensive weekend of his career when BYU defeated USC in back-to-back matches on Friday and Saturday, Feb. 10 and 11. On Friday, he tied his career high with 14 digs in BYU's 3-1 win. On Saturday, he tied the BYU rally scoring record with 16 digs in the Cougars' come-frombehind, 3-2, win. BYU lost games one and two on Saturday but dominated USC in games three, four and five to capture the win and improve to 9-1 at home. Rowley recorded 14 digs twice last season.



2005 REVIEW

FINAL NATIONAL RANKINGS

The Cougars finished the 2005 season with a top-10 national ranking for the ninth-consecutive season, dating back to 1997 when BYU finished fourth. The Cougars have finished in the top-10 in 12 of their 16 seasons since joining the NCAA.

USA Today/CSTV Top 15 Division I-II Coaches Poll

Rank	School	Total Pts.	Rec.	Prev.
1	Pepperdine (16)	240	25-2	1
2	UCLA	219	26-6	4
3	Long Beach State	206	22-10	3
4	Penn State	190	30-4	2
5	UC Santa Barbara	174	16-14	5
6	Cal State Northridge	155	19-14	6
7	Hawai'i	147	19-9	7
8	BYU	132	20-10	8
9	Ohio State	119	24-8	9
10	Loyola-Chicago	91	26-3	10
11	Stanford	81	11-15	11
12	UC Irvine	64	9-20	12
13	Pacific	48	12-18	13
14	George Mason	34	19-10	14
15	Ball State	20	17-15	15

VOLLEYBALL FACTS:

2005 Overall Record: 20-10

Conference Record/Finish: 15-7 / 3rd in MPSF

Final National Ranking: 8th

Record vs Top-10 teams: 10-8

All-Time Record in NCAA Tournament Play: 7-1 All-Time Record in MPSF Tournament Play: 15-9

2005 ALL-MPSF PERFORMERS:

Michael Burke (Second Team)

Victor Batista (Second Team)

Ivan Perez (Second Team)

Rob Neilson (Honorable Mention)

2005 AVCA ALL-AMERICA PERFORMERS:

Michael Burke (Second Team) Ivan Perez (Second Team)

2005 ASICS ALL-AMERICA PERFORMERS:

Michael Burke (First Team) Victor Batista (Second Team) Ivan Perez (Second Team)

2005 MPSF FINAL REGULAR SEASON STANDINGS

	MPS	SF	OVER/	ALL			
TEAM	W	L	Pct.	W	L	Pct.	
Pepperdine	20	2	.909	23	2	.920	
UCLA	18	4	.818	25	5	.833	
BYU	15	7	.682	20	10	.667	
Hawai'i	15	7	.682	19	9	.679	
Long Beach State	14	8	.636	22	10	.688	
UC Santa Barbara	13	9	.591	16	14	.533	
CS Northridge	10	12	.455	19	14	.576	
Stanford	10	12	.455	11	15	.423	
UC Irvine	7	15	.318	9	20	.310	
Pacific	6	16	.273	12	18	.400	
USC	3	19	.136	6	23	.207	
UC San Diego	1	21	.045	2	24	.077	

MATCH-BY-MATCH STATS

Date	Opponent	Score	W/L	Att.	Kills	Assists	Digs	Blocks	W-L	MPSF
1/6/06	Cal Baptist	3-1	W	2348	Perez (21)	Neilson (54)	Rowley (11)	Batista (7)	1-0	0-0
1/7/06	Cal Baptist	3-0	W	2598	Evans (15)	Neilson (41)	Neilson (9)	Batista, Holmes (3)	2-0	0-0
1/13/06	CS Northridge	3-1	W	4386	Charette (16)	Neilson (49)	Perez (9)	Holmes (12)	3-0	1-0
1/14/06	CS Northridge	3-1	W	4337	Perez (21)	Neilson (65)	Rowley (11)	Holmes (8)	4-0	2-0
1/20/06	UC Santa Barbara	3-1	W	3912	Perez (23)	Neilson (66)	Neilson (7)	Bat., Hol., Per. (4)	5-0	3-0
1/21/06	UC Santa Barbara	3-0	W	3592	Perez (19)	Neilson (43)	Neilson (6)	Batista (6)	6-0	4-0
1/26/06	at UCLA	3-1	W	745	Perez (21)	Neilson (54)	Evans (9)	Holmes (7)	7-0	5-0
1/28/06	at UCLA	2-3	L	1750	Perez (20)	Neilson (52)	Evans, Perez (8)	Holmes (7)	7-1	5-1
2/3/06	Pepperdine	3-1	W	5395	Perez (21)	Neilson (60)	Perez (11)	Holmes (6)	8-1	6-1
2/4/06	Pepperdine	0-3	L	5682	Cala (20)	Neilson (50)	Five with 5	Batista (3)	8-2	6-2
2/10/06	USC	3-1	W	3263	Charette, Evans (13)	Neilson (58)	Rowley (14)	Holmes, Charette (7)	9-2	7-2
2/11/06	USC	3-2	W	2718	Cala (26)	Neilson (56)	Rowley (16)	Batista, Holmes (5)	10-2	8-2
2/16/06	at UC San Diego	3-0	W	92	Evans (13)	Congelliere (32)	Perez (6)	Holmes (5)	11-2	9-2
2/18/06	at UC San Diego	3-0	W	640	Holmes (9)	Congelliere (26)	Evans (5)	Holmes (7)	12-2	10-2
3/3/06	Stanford	3-0	W	3728	Cala (12)	Neilson (38)	Cala (5)	Holmes (4)	13-2	11-2
3/4/06	Stanford	3-0	W	1757	Cala, Holmes (13)	Congelliere (28)	Rowley (9)	Holmes (3)	14-2	12-2
3/10/06	at UC Irvine	2-3	L	2817	Cala (32)	Neilson (71)	Cala (14)	Batista (10)	14-3	12-3
3/11/06	at UC Irvine	2-3	L	800	Cala (18)	Neilson (57)	Neilson (9)	Batista, Holmes (8)	14-4	12-4
3/17/06	Ohio State	3-1	W		Perez (18)	Neilson (39)	Evans, Perez (10)	Perez (5)	15-4	12-4
3/18/06	Rutgers-Newark	3-0	W		Cala, Charette (12)	Neilson (27)	Evans (6)	Batista (5)	16-4	12-4
3/31/06	Pacific	3-0	W	3206	Batista (15)	Neilson (54)	Neilson (8)	Holmes (5)	17-4	13-4
4/1/06	Pacific	3-0	W	2034	Cala, Hol., Char. (15)	Neilson (63)	Neilson (7)	Batista (7)	18-4	14-4
4/6/06	Long Beach State	2-3	L	1476	Cala (19)	Neilson (60)	Neilson (9)	Holmes (9)	18-5	14-5
4/7/06	Long Beach State	1-3	L	1459	Batista (14)	Neilson (40)	Rowley (9)	Holmes (8)	18-6	14-6
4/14/06	at Hawai'i	0-3	L	5414	Cala (7)	Neilson (24)	Rowley, Neilson (6)	Holmes (3)	18-7	14-7
4/15/06	at Hawai'i	2-3	L	6826	Cala (21)	Neilson (69)	Rowley (15)	Batista (6)	18-8	14-8

2006 TEAM SEASON HIGHS

	_			
I hree	-Gam	e M	latc	hes

Kills	56 vs. Pepperdine (2-4), vs. Pacific (3-31)
Attack%	.573 (50-7-75) vs. UC San Diego (2-16)
Assists	56 vs. Pacific (3-31)
Digs	33 vs. Pepperdine (2-4)
Aces	9 vs. Rutgers-Newark (3-18)
Total Blocks	12.0 vs. UC San Diego (2-18)

Four-Game Matches

Kills	80 vs. UC Santa Barbara (1-20)
Attack%	.450 (65-16-109) vs. UCLA (1-26)
Assists	75 vs. UC Santa Barbara (1-20)
Digs	44 vs. Cal State Northridge (1-14)
Aces	9 vs. UCLA (1-26)
Total Blocks	24.0 vs. Cal State Northridge (1-14)

Five-Game Matches

Kills	80 vs. UC Irvine (3-10), vs. Hawai`i (4-15)
Attack%	.385 (73-23-130) vs. USC (2-11)
Assists	77 vs. UC Irvine (3-10)
Digs	50 vs. Hawai`i (4-15)
Aces	9 vs. Hawai`i (4-15)
Total Blocks	19.0 vs. UC Irvine (3-10)

MPSF PRESEASON COACHES' POLL

BYU was picked to finish first in the Mountain Pacific Sports Federation for the 2006 season in the firstever MPSF Preseason Men's Volleyball Coaches' Poll. The Cougars finished third in the MPSF at 15-7 last season and were 20-10 overall and ranked No. 8 in the final USA Today/CSTV Coaches' poll.

"It's a great honor to think other coaches think so highly of our program," BYU coach Tom Peterson said. "Obviously it's a good challenge for us to live up to those expectations. Of course the idea is to be in that same spot at the end of the season."

Team	Points (First-place votes)	2005 team record	2005 MPSF finish
Brigham Young	28 points (6)	20-10 (15-7 MPSF)	#3
UCLA	37 points (3)	26-6 (18-4 MPSF)	#2
Long Beach State	40 points (1)	22-10 (14-8 MPSF)	#5
Pepperdine	47 points (1)	25-2 (20-2 MPSF)	#1 MPSF Champ
Hawai`i	49 points	19-9 (15-7 MPSF)	#4
Cal State Northridge	78 points (1)	19-13 (10-12 MPSF)	#7
UC Santa Barbara	78 points	16-14 (13-9 MPSF)	#6
UC Irvine	80 points	9-20 (7-15 MSPF)	#9
Pacific	113 points	12-18 (14-8 MPSF)	#10
USC	119 points	6-23 (3-19 MPSF)	#11
Stanford	123 points	11-15 (10-12 MPSF)	#8
UC San Diego	144 points	2-24 (1-21 MPSF)	#12
	Brigham Young UCLA Long Beach State Pepperdine Hawai`i Cal State Northridge UC Santa Barbara UC Irvine	Brigham Young 28 points (6) UCLA 37 points (3) Long Beach State 40 points (1) Pepperdine 47 points (1) Hawai'i 49 points Cal State Northridge 78 points (1) UC Santa Barbara 78 points UC Irvine 80 points Pacific 113 points USC 119 points Stanford 123 points	Brigham Young 28 points (6) 20-10 (15-7 MPSF) UCLA 37 points (3) 26-6 (18-4 MPSF) Long Beach State 40 points (1) 22-10 (14-8 MPSF) Pepperdine 47 points (1) 25-2 (20-2 MPSF) Hawai'i 49 points 19-9 (15-7 MPSF) Cal State Northridge 78 points (1) 19-13 (10-12 MPSF) UC Santa Barbara 78 points 16-14 (13-9 MPSF) UC Irvine 80 points 9-20 (7-15 MSPF) Pacific 113 points 12-18 (14-8 MPSF) USC 119 points 6-23 (3-19 MPSF) Stanford 123 points 11-15 (10-12 MPSF)



LAST YEAR'S BOXES VS. LONG BEACH

1st Match Site: Provo UT 84602 (Smith Fieldhouse) Date: Mar 25, 2005 Attend: 2948 Time: 2h Referees: TOM GIVEN, LES CALLES, MAETANI

##	LBSU	GP	K	Е	TA	PCT	Α	SA	SE	RE	DIG	BS	BA	BE	BHE	PTS
5	HILDEBRAND, Tyl.	3	1	0	2	.500	53	1	0	0	4	0	2	1	0	3.0
8	HAGSTROM, N.	3	3	3	9	.000	0	0	2	1	8	0	1	0	0	3.5
13	LILES, Teddy	3	9	1	14	.571	0	0	1	0	2	2	4	0	0	13.0
14	SLITI, Yassir	3	16	4	37	.324	0	0	3	0	1	0	3	0	0	17.5
17	BUDINGER, Dun.	3	12	1	17	.647	0	1	1	0	1	0	2	0	0	14.0
24	TARR, Robert	3	15	3	27	.444	0	1	3	2	4	1	2	2	0	18.0
1	CALDWELL, Tyler	2	0	0	0	.000	0	0	0	0	0	0	0	0	0	0.0
20	MUNOZ, Paul	3	0	0	0	.000	2	0	0	0	11	0	0	0	2	0.0
22	CAPE, Kevin	2	0	0	0	.000	0	0	0	0	0	0	0	0	0	0.0
	Totals	3	56	12	106	.415	55	3	10	3	31	3	14	3	2	69.0

TEAM ATTACK PER GAME E TA 6 46 4 25 2 35 Game K 24 .391 13 19 .486

TOTAL TEAM BLOCKS: 10.0

GAME SCORES	1	2	3	TEAM RECORDS
Long Beach State	40	30	30	15-7; 9-6 MPFS
Brigham Young	38	25	27	14-8; 9-6 MPFS

##	BYU	GΡ	K	Е	TA	PCT	Α	SA	SE	RE	DIG	BS	BA	BE	BHE	PTS
3	BURKE, Michael	3	12	3	21	.429	0	0	1	0	3	0	4	1	0	14.0
8	PEREZ, Ivan	3	22	6	41	.390	0	0	3	0	6	0	5	1	0	24.5
9	PATTERSON, Ca.	3	7	3	17	.235	3	1	4	1	5	0	1	1	1	8.5
14	NEILSON, Rob	3	5	2	9	.333	50	0	3	0	3	0	2	1	0	6.0
15	BATISTA, Victor	3	8	3	17	.294	0	2	4	0	1	0	3	1	0	11.5
17	EVANS, Taylor	3	8	4	16	.250	1	0	4	0	3	1	1	0	0	9.5
6	HEYES, Matt	2	0	0	0	.000	0	0	0	0	0	0	0	0	0	0.0
7	ROWLEY, Brian	3	0	0	0	.000	3	0	0	2	10	0	0	0	0	0.0
11	HOLMES, Russell	3	0	0	0	.000	0	0	0	0	0	0	0	0	0	0.0
	Totals	3	62	21	121	.339	57	3	19	3	31	1	16	5	1	74.0

TEAM ATTACK PER GAME Game K 1 26 2 16 E TA 5 42 10 36 TA Pct 42 .500 .167 20 6 43

TOTAL TEAM BLOCKS: 9.0

2nd Match

Site: Provo, Ut (Smith Field house)
Date: Mar 26, 2005 Attend: 2413 Time: 2H 30M Referees: LES CALLES TOM GIVEN

##	LBSU	GP	K	Ε	TA	PCT	Α	SA	SE	RE	DIG	BS	BA	BE	BHE	PTS
5	HILDEBRAND, T.	5	1	3	10	200	58	0	0	0	6	1	1	0	0	2.5
8	HAGSTROM, N.	5	7	6	16	.062	0	0	5	1	5	1	2	1	0	9.0
13	LILES, Teddy	5	10	3	20	.350	1	2	3	0	2	1	3	0	0	14.5
14	SLITI, Yassir	5	19	14	43	.116	0	0	6	1	5	0	3	0	0	20.5
17	BUDINGER, Dun.	5	14	3	25	.440	1	0	0	0	2	0	3	2	0	15.5
24	TARR, Robert	5	16	9	31	.226	0	0	4	3	8	1	3	2	0	18.5
1	CALDWELL, Tyler	5	0	0	0	.000	1	0	0	1	1	0	0	0	0	0.0
9	HUTTON, Norm	1	0	0	1	.000	0	0	0	0	0	0	0	0	0	0.0
20	MUNOZ, Paul	5	0	0	0	.000	1	0	0	1	2	0	0	0	0	0.0
22	CAPE, Kevin	1	0	0	0	.000	0	0	0	0	0	0	0	0	0	0.0
	Totals	5	67	38	146	.199	62	2	18	7	31	4	15	5	0	80.5

TEAM A	ATTA	CK P	ER G	AME
Game	K	Ε	TA	Pct
1	25	7	49	.367
2	8	8	24	.000
3	13	6	24	.292
4	15	11	35	.114
5	6	6	14	.000

TOTAL TEAM BLOCKS: 11.5

GAME SCORES	1	2	3	4	TEAN	1 RECORDS
Long Beach State	36	22	30	23	10	15-8, 9-7 MPSF
Brigham Young	34	30	26	30	15	15-8, 10-6MPSF

##	BYU	GP	K	Ε	TA	PCT	Α	SA	SE	RE	DIG	BS	BA	BE	BHE	PTS
3	BURKE, Michael	5	9	2	19	.368	0	0	3	0	0	3	4	2	0	14.0
8	PEREZ, Ivan	5	25	5	38	.526	1	3	3	1	5	1	1	0	0	29.5
9	PATTERSON, Cas	. 3	6	4	14	.143	3	1	3	0	2	0	1	1	0	7.5
14	NEILSON, Rob	5	3	2	6	.167	61	1	6	0	4	2	3	1	0	7.5
15	BATISTA, Victor	5	12	3	23	.391	3	1	5	0	4	0	8	2	0	17.0
17	EVANS, Taylor	5	12	9	30	.100	2	1	3	0	5	1	4	0	0	16.0
2	STEWART, Bryan	1	0	0	0	.000	0	0	0	0	0	0	0	0	0	0.0
6	HEYES, Matt	3	0	0	0	.000	0	0	2	0	0	0	0	0	0	0.0
7	ROWLEY, Brian	5	0	0	0	.000	0	0	0	1	7	0	0	0	0	0.0
11	HOLMES, Russell	5	4	1	5	.600	0	0	0	0	3	0	4	0	0	6.0
	Totals	5	71	26	135	.333	70	7	25	2	30	7	25	6	0	97.5

TEAM.	atta	CK F	PER G	AME
Game	K	Ε	TA	Pct
1	20	8	44	.273
2	18	2	26	.615
3	11	9	25	.080
4	14	4	27	.370
5	8	3	13	.385

TOTAL TEAM BLOCKS: 19.5

A LOOK AT LONG BEACH

Long Beach State has won its last four matches and is 21-9 overall and 14-8 in the Mountain Pacific Sports Federation. The 49ers are tied with BYU at fourth in the MPSF but own the tie breaker, having won the two matches between the teams this season. Long Beach's win streak started with two wins over the Cougars and then defeated Pacific and Stanford to clinch the fourth seed in the postseason tournament. Robert Tarr leads Long Beach by averaging 4.98 kills per game and Duncan Budinger is second, averaging 3.75 kills. Tarr and Tyler Hildebrand were first-team All-Americans last season while Budinger was a second-team All-American in 2005.

LAST TIME VS. LONG BEACH

BYU dropped two matches to Long Beach State earlier this season on April 6 and 7. The Cougars jumped out to a 2-0 lead in the first match with 31-29 and 30-26 wins in games one and two. BYU then went flat, falling 30-26 and 30-22, in games three and four. The Cougars led 8-7 in game five but then fell behind 11-9 and could not recover as the 49ers went on to win 15-13. Yosleyder Cala had 19 kills and five blocks while Russell Holmes had 11 kills and nine blocks. BYU won game one 31-29 the second night but then Long Beach came back and won the next three games to win 3-1. Victor Batista led the Cougars with 14 kills and five blocks.

LONG BEACH'S TOP PLAYERS

Pos.	No.	Name	Ht.	Wt.	Yr.	Hometown / Prev. School	K/G	Blk/G	Dig/G
OH	24	Robert Tarr	6-6	205	Sr.	Rockledge, Fla. / Rockledge HS	4.98	0.80	1.68
MB	17	Duncan Budinger	6-8	213	Sr.	Encinitas, Calif. / La Costa Canyon HS	3.75	0.99	0.92
MB	13	Teddy Liles	6-8	237	Jr.	Tuscon, Ariz. / Salpointe Catholic HS	2.01	1.38	0.35
OH	2	Paul Lotman	6-7	225	So.	Lakewood, Calif. / Los Alamitos HS	2.07	0.72	1.64
S	5	Tyler Hildebrand	6-4	193	Sr.	Mesa, Ariz. / Red Mountain HS	13.58 (ast)	0.80	1.24

SERIES NOTES VS. LONG BEACH

The Cougars and 49ers will meet for the 29th time in the history of the series when they square off in the MPSF Tournament quarterfinals in The Walter Pyramid. Long Beach leads the series, 15-13 and owns an 8-5 advantage at home. The teams split two matches in Provo last season but the Cougars defeated the 49ers four times in 2004, including wins in the MPSF championship match and the NCAA championship match. Those four wins capped a seven-match win streak for BYU over Long Beach. The 49ers won seven of the first eight meetings in the series.

Overall Series Record: 13-15 BYU Record in Provo: 6-6 BYU Record in Long Beach, Calif.: 5-8 BYU Record at Neutral Sites: 2-1 BYU Record under Tom Peterson: 7-3 Longest BYU win streak: 7 Longest Long Beach win streak: 5

Match-by-Match Results:

	•	viaten Kesui					
	Date	Location	W	L	3 Games	4 Games	5 Games
	1/6/90	Away		1		1-3	
	1/18/91	Home		1		1-3	
	3/28/92	Away		1	0-3		
	1/1/93	Home		1		1-3	
	1/28/93*	Neutral		1	0-3		
	1/15/94	Away	1			3-1	
	1/27/95	Home		1			2-3
	1/26/96	Away		1	0-3		
3	3/21/97	Home	1			3-1	
2	2/4/98	Away	1			3-1	
4	1/18/98	Away		1		1-3	
3	3/19/99	Home		1			2-3
5	5/8/99~	Neutral	1		3-0		
2	2/2/00	Away		1			2-3
3	3/23/01	Home	1			3-1	
3	3/24/01	Home		1		1-3	
2	2/6/02	Away		1	0-3		
2	2/8/02	Away	1				3-2
3	3/28/03	Home	1			3-1	
3	3/29/03	Home	1		3-0		
1	1/28/04	Away	1				3-2
1	1/30/04	Away	1				3-2
5	5/1/04*	Home	1				3-1
5	5/8/04~	Neutral	1				3-2
3	3/25/05	Home		1	0-3		
3	3/26/05	Home	1				3-2
4	1/6/06	Away		1			2-3
4	1/7/06	Away		1		1-3	
	RECORD	H: 6-6	13	15	2-5	6-6	5-4
		A: 5-8					

N: 2-1



ROSTER BREAKDOWN

RETURNING STARTERS (6):

Victor Batista MB/OH Sr. 3.53 kpg, 38 aces, 108 digs, 97 blks

 Taylor Evans
 OH/OPP
 Sr.
 2.31 kpg, 33 aces, 92 digs

 Russell Holmes
 MB
 So.
 1.09 kpg, 368 pct, 67 blk

 Rob Neilson
 S
 Sr.
 2,670 ast, .340 pct, 137 digs, 98 blks

 Ivan Perez
 OH
 So.
 3.78 kpg, .331 pct, 150 digs, 75 blks

Brian Rowley LIB Sr. 206 digs, 25 ast

STARTERS LOST (2):

Michael Burke MB 6-8 2.52 kpg, .460 pct, 144 blk
Casey Patterson OPP 6-6 2.45 kpg, 35 aces, 127 digs

LETTERWINNERS RETURNING (9):

Victor Batista MB/OH Sr. 3.53 kpg, 38 aces, 108 digs, 97 blks

Brian Congelliere S So. 5 gp, 4 ast

 Taylor Evans
 OH/OPP
 Sr.
 2.31 kpg, 33 aces, 92 digs

 Russell Holmes
 MB
 So.
 1.09 kpg, .368 pct, 67 blk

Rob Neilson S Sr. 2,670 ast, .340 pct, 137 digs, 98 blks Ivan Perez OH So. 3.78 kpg, .331 pct, 150 digs, 75 blks

Brian Rowley LIB Sr. 206 digs, 25 ast
Bryan Stewart OPP/MB Jr. 39 gp, 11 kills, 1 aces

LETTERWINNERS LOST (3):

 Rob Congelliere
 OH
 6-4
 14 gp, 5 kills, 6 digs

 Michael Burke
 MB
 6-8
 2.52 kpg, .460 pct, 144 blk

 Casey Patterson
 OPP
 6-6
 2.45 kpg, 35 aces, 127 digs

OTHER RETURNING PLAYERS (2):

Scott Cox OPP 6-3 Jr.
Trent Sorensen MB 6-7 So.

RETURNING FROM LDS MISSIONS (2):

Shaun Mauina OH 6-1 Fr. (Redshirt in 2003)
Chip Neff S 6-4 Fr. (Redshirt in 2003)

NEWCOMERS (10):

Joshua Allen OH 6-4 Jr.

Signed out of Golden West College (Hacienda Heights, Calif.)

Josh Brecheisen OPP 6-4 Jr.

Walkon

Yosleyder Cala OH 6-8 Fr.

Signed out of Cuba

Jonathan Charette OPP 6-2 Jr.

Signed out of Long Beach City (Fullerton, Calif.)

Curtis Cohun OH 6-5 Fr.

Signed out of Agoura HS (Calabasas Hills, Calif.)

Rodrigo Gomes OH 6-2 Fr.

Signed out of Impacto (Rio de Janiero, Brazil)

Ryan Oates MB 6-6 Fr.

Signed out of Wheaton HS (Wheaton, III.)
S 6-1 Fr.

Yamil Perez S 6-1 Fi

Signed out of Colegio Marista (Guaynabo, Puerto Rico)

Andy Pompei LIB 5-10 Fr.

Signed out of Fairview Park HS (Fairview, Ohio)

Quentin Smith OPP 6-6 Fr.

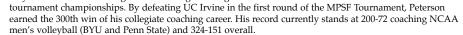
Va'a Futi Tavana

Signed out of Skyline HS (Sandy, Utah)
OH 6-8 Fr.

Signed out of Kauai HS (Kalheo, Hawai'i)

Tom Peterson, coach of two NCAA national championship teams, BYU alum and 1994 NCAA Coach of the Year, enters his fourth year as the head coach of the Cougar men's volleyball program. In 2005, he led BYU to a 20-10 overall record and a third-place finish in the MPSF at 15-7 despite returning just two starters from the 2004 National Championship team. It was the Cougar's fourth-consecutive 20-win season and third in three years under Peterson. He coached four All-MPSF performers and three All-Americans in 2005.

Peterson guided the Cougars to one of their most successful seasons in 2004, leading BYU to a 29-4 record and a first-place finish at the NCAA Tournament while coaching four All-Americans and the school's first AVCA National Player of the Year. He also guided the Cougars to regular-season and MPSF-



With a victory over Lewis in the NCAA Semifinals, Peterson led BYU to its fourth National Championship match in six years. After splitting the first four games with Long Beach State, the Cougars came back from a 10-6 deficit and saved two 49er match points to win the decisive fifth game, 19-17. A native of Orem, Utah, Peterson came to BYU in 2002 with over 20 years of volleyball coaching experience, including 17 years as a collegiate head coach. In 1983, he was an assistant to women's coach Elaine Michaelis. In 1984, Peterson assumed the head-coaching duties of the BYU men's volleyball club team, guiding the Cougars to three consecutive National Collegiate Club Championships from 1986-88.

After five seasons at BYU as coach of the club team, Peterson was hired as the head coach of the Penn State NCAA men's volleyball team (1989-94). He guided Penn State to five NCAA Final Four appearances in six years, including a National Championship in 1994. That National Championship victory was one of Peterson's most memorable coaching experiences, as it was "a thrill to be the first non-California team to win." The Nittany Lions earned a 25-3 (.893) record in 1994 and Peterson was named the NCAA Men's Volleyball Coach of the Year. During his six years at Penn State, Peterson guided the Nittany Lions to a 128-50 (.719) overall record.

His next coaching stop was a three-season stint as the head women's coach at Salt Lake Community College, where he posted an 83-38 (.686) record from 1996-98. He had been working full-time as a physical education teacher at SLCC when he was asked to start a women's volleyball team. The team was ranked No. 7 in its first year.

After SLCC he coached the Utah State women's team for two seasons, leading the team to a 22-10 record in 2000, only his second year with the program. That season, the Aggies earned an NCAA Tournament berth for the first time in program history, advancing to the second round. Peterson guided Utah State to as high as No. 17 in the national polls and finished ranked No. 22, marking the program's first top-25 ranking. The University of New Mexico then hired Peterson as the head coach of its women's team. He coached the Lobos for one season before returning to BYU in 2002.

Education has always been important to Peterson, who holds a doctoral degree in physical education administration, curriculum and instruction from BYU with a minor in educational psychology (1992). He earned his bachelor's degree in physical education and his secondary teaching certificate from BYU in 1978. In 1982 Peterson earned a master's degree in professional leadership from BYU. He currently teaches sports psychology at BYU. Peterson is married to the former Sheryl Rice of Bakersfield, Calif. Sheryl is also active in the volleyball circle, having served as the director of the Lobo Volleyball League in Albuquerque, one of the largest recreational volleyball programs in the country. Outside of volleyball, the Petersons enjoy traveling, yard sales and gardening.

THE PETERSON FILE

- Coach of the 2004 (BYU) and 1994 (Penn State) NCAA National Champions
- First coach in NCAA history to win a National Championship at two different schools
- 1994 NCAA Coach of the Year and 2003 MPSF Co-Coach of the Year
- Seven Final Four appearances as a head coach
- Led BYU to both MPSF regular-season and post-season tournament championships
- Coached the first non-California team to win the NCAA National Championship in 1994 (Penn State)
- Spent five years as the head coach of the BYU men's club volleyball team from 1984-1988, winning three-consecutive National Collegiate Club Championships

CAREER RI	ECORD	
Year	School	Record
2005	BYU	20-10
2004	BYU	29-4
2003	BYU	23-7
2001	New Mexico (Women's)	5-20
2000	Utah State (Women's)	22-10
1999	Utah State	14-12
1998	Salt Lake Community (Women's)	33-14
1997	Salt Lake Community	25-11
1996	Salt Lake Community	25-13
1994	Penn State	25-3
1993	Penn State	21-5
1992	Penn State	17-13
1991	Penn State	28-6
1990	Penn State	20-12
1989	Penn State	17-11
Totals		(Overall) 324-151
		(NCAA Men's) 200-71



2006 BYU NUMERICAL ROSTER

NO.	NAME	HT.	WT.	POS.	YR.	HOMETOWN / PREVIOUS SCHOOL
1	Yosleyder Cala	6-8	200	OH	Fr.	Ciego Avila, Cuba / Marcelo Salado
2	Bryan Stewart	6-5	190	OPP/MB	Jr.	Sandy, Utah / Alta HS
3	Jonathan Charette	6-2	185	OPP	Jr.	Fullerton, Calif. / Long Beach City
5	Brian Congelliere	6-2	190	S	So.	Newbury Park, Calif. / St. Louis School
6	Shaun Muaina	6-1	195	OH	Fr.	Henderson, Nev. / Basic High School
7	Brian Rowley	6-0	175	LIB	Sr.	San Diego, Calif. / Mt. Carmel HS
8	Ivan Perez	6-4	210	OH	So.	Mayaguez, Puerto Rico / Colegio San Benito
9	Josh Brecheisen	6-2	195	OPP	Sr.	Livermore, Calif. / Granada HS
10	Scott Cox	6-3	195	OPP	Jr.	Blackfoot, Idaho / UVSC
11	Russell Holmes	6-8	185	MB	So.	Fountain Valley, Calif. / Fountain Valley HS
12	Andy Pompei	5-10	140	LIB	Fr.	Fairview Park, Ohio / St. Edward HS
14	Rob Neilson	6-3	180	S	Sr.	Pacific Palisades, Calif. / Pacific Palisades
15	Victor Batista	6-6	170	OH/MB	Sr.	Tamayo, Dominican Republic / Maria Antonio Gomez HS
17	Taylor Evans	6-2	175	OH/OPP	Sr.	Alamo, Calif. / Monte Vista HS
18	Rodrigo Gomes	6-2	200	OH	Fr.	Rio de Janiero, Brazil / Impacto
19	Trent Sorensen	6-7	225	MB	So.	Palmdale, Calif. / Highland HS
	Joshua Allen	6-4	180	OH	Jr.	Hacienda Heights, Calif. / Golden West Col.
	Curtis Cohun	6-5	195	OH	Fr.	Calabasas Hills, Calif. / Agoura HS
	Chip Neff	6-4	165	S	Fr.	Thousand Oaks, Calif. / Thousand Oaks HS
	Ryan Oates	6-6	195	MB	Fr.	Winfield, III. / Wheaton North HS
	Yamil Perez	6-1	175	S	Fr.	Guaynabo, Puerto Rico / Colegio Marista
	Quentin Smith	6-6	200	OPP	Fr.	Sandy, Utah / Skyline, HS
	Futi Tavana	6-8	250	OH	Fr.	Kalaheo, Hawai'i / Kauai HS

Head Coach: Tom Peterson, 4th year (BYU, 1978)

Assistant Coaches: Grayson DuBose (BYU, 1995), Shawn Patchell (BYU, 1995)

Volunteer Assistant: Chris Gorny (BYU, 2005)

PRONUNCIATION GUIDE

Victor Batista
Ba-TEE-sta
Josh Brecheisen
BREEK-sen
Yosleyder Cala
Yo-SLAY-der CA-la
Jonathan Charette
Shar-ET

Curtis Cohun Coh-HOON Brian Congelliere Con-ja-LEER

Rodrigo Gomes
Rod-REE-go GO-mes
Shaun Muaina

Mo-l-na
Ivan Perez
E-von PEH-rez
Yamil Perez
Yah-MEEL PEH-rez
Andy Pompei
Pom-PAY

Futi Tavana FOO-tee Tah-VAH-nah

Grayson DuBose Doo-BOES Shawn Patchell PATCH-ul

BREAKDOWN BY (JLASS		BREAKDOWN BY F	USITION	
FRESHMAN			OUTSIDE HITTER		
Yosleyder Cala	6-8	OH	Joshua Allen	6-4	OH
Curtis Cohun	6-5	OH	Yosleyder Cala	6-8	OH
Rodrigo Gomes	6-2	OH	Curtis Cohun	6-5	OH
Shaun Muaina	6-1	OH	Taylor Evans	6-2	OH
Chip Neff	6-4	S	Rodrigo Gomes	6-2	OH
Ryan Oates	6-6	MB	Shaun Muaina	6-1	OH
Yamil Perez	6-1	S	Ivan Perez	6-4	OH
Andy Pompei	5-10	LIB	Futi Tavana	6-8	OH
Quentin Smith	6-6	OPP			
Futi Tavana	6-8	OH	OPPOSITE HITTER		
			Josh Brecheisen	6-2	OPP
SOPHOMORE			Jonathan Charette	6-2	OPP
Brian Congelliere	6-2	S	Scott Cox	6-3	OPP
Russell Holmes	6-8	MB	Quentin Smith	6-6	OPP
Ivan Perez	6-4	OH	Bryan Stewart	6-5	OPP / MB
Trent Sorensen	6-7	MB			
Tronc coronoon	0.1	5	MIDDLE BLOCKER	0.0	MD / OU
JUNIOR			Victor Batista	6-6	MB / OH
Joshua Allen	6-4	ОН	Russell Holmes	6-8	MB
Jonathan Charette	6-2	OPP	Ryan Oates Trent Sorensen	6-6 6-7	MB MB
Scott Cox	6-3	OPP	Trent Sorensen	0-7	IVIB
Bryan Stewart	6-5	OPP / MB	SETTER		
2. jun otomart		5 , mb	Brian Congelliere	6-2	S
SENIOR			Chip Neff	6-4	S
Victor Batista	6-6	OH / MB	Rob Neilson	6-3	S
Josh Brecheisen	6-2	OP OP	Yamil Perez	6-1	S
Taylor Evans	6-2	OH	TAITIII T GIGZ	0-1	0
Rob Neilson	6-3	S	LIBERO		
Brian Rowley	6-0	S LIB	Andy Pompei	5-10	LIB
Dian Nowicy	0-0	LID	Brian Rowley	6-0	LIB



2006 SEASON BOX SCORES

Match 1

Cal Baptist at BYU • Jan. 6, 2006 ## Cal Baptist GP K Cal Baptist GP K E AJANAKO, Seidu 4 13 7 GUNTHOR, Urs 4 14 2 SPENCE, Corey 4 19 4 PCT SA SE RE DIG BS BA BE BHE PTS .158 .462 .484 38 26 31 0 3 22 0 0 0 2 0 0 0 0 0 0 4 0 0 0 0 19.5 0 2 11 0.0 3.0 14.0 AWUDU Shamsu 1 .000 0 5 5 0 0 0 0 4 3 PLUNKETT, Eric 4 VETTER, Romain 4 .667 .273 0 0 0 0 0 5 2 9 0 10 23 VETTER, Romain 4 11 5
6 SUN, Yukai 4 8 5
9 BUEHRING, Dan 2 0 0
12 HAGSTROM, Tyler 4 0 0
41 ANDERS, Bryan 1 0 0
Totals....... 4 67 23 23 1 0 0 .130 6 0 0 1 0 9.5 0 0 0 0 2 .000 0 3 0 0 0.0 0 .000 0 0.0 144 306 63 2 43

TEAM ATTACK PER GAME K E 17 6 17 3 19 6 14 8 Game TA Pct 32 .34 .344

37

TOTAL TEAM BLOCKS: 7.5

GAME SCORES 2 TEAM RECORDS 26 30 30 26 CBU Lancers BYU Cougars 27 30 26 30 0-2 NAIA 1-0;0-0 MPFS

BYU GP K
CHARETTE, Jon. 4 8
PEREZ, Ivan 4 21
HOLMES, Russell 4 6
NEILSON, Rob 4 3
BATISTA, Victor 4 10
EVANS, Taylor 4 14
ROWLEY Rign 4 14 5 5 3 1 2 4 TA 22 42 14 5 19 29 0 0 131 PCT .136 A 0 2 RE DIG BS BA BE BHE PTS 0 0 0 0 1 2 3 7 2 1 0 0 0 1 0 0 2 9.0 22.5 .381 .214 .400 .421 .345 9.0 5.5 15.5 4 5 7 1 0 1 14 NEILSON, Rob 15 BATISTA, Victor 17 EVANS, Taylor 54 1 0 0 0 0 4 4 4 5 4 0 0 0 2 0 0 2 6 11 1 43 2 1 0 0 15.5 0 0 0 0 62 20 ROWLEY, Brian .000 0.0 SORENSEN, Trent 2 60 23 Totals..... .321

TEAM ATTACK PER GAME K E TA Pct 15 4 27 .40 Game 407 16 8 18 4 13 4 37 38 29

TOTAL TEAM BLOCKS: 12.5

Site: Smith Fieldhouse BYU (Elaine Michaelis) Date: Jan 06, 2006 Attend: 2348 Time: 2H 5M Referees: Tom Given, Les Calles, Maetani

Match 2

Cal Baptist at BYU • Jan. 7, 2006 ## Cal Baptist GP K al Bapits at BYU - Jan. 7, 2006
Call Bapits GP K E
AJANAKO, Seidu 3 16 6
GUNTHOR, IVs 3 9 6
SPENCE, Corey 3 10 6
SUN, Yukai 3 2 4
FULUNKETT, Eric 3 0 0
VETTER, Romain 3 7 1
SCOTIA, Dan 2 1 2
HAGSTROM, Tyler 3 0 0 PCT SA SE RE DIG BS BA BE BHE PTS .303 .500 .190 0 0 0 0 0 0 0 0 33 18 21 7 1 14 5 0 0 0 0 1 2 0 1 1 0 0 0 0 0 0 1 1 0 0 2 10.0 3.5 1.5 7.0 1.0 - 286 1 0 2 0 7 1 0 45 2 3 2 3 1 11 PLUNKETT, Eric 3 23 VETTER, Romain 3 7 SCOTIA, Dan 2 12 HAGSTROM, Tyler 3 Totals....... 2 .000 39 .429 1 -.200 0 0 1 0 0 0 0 0 0 0 .000 0.0 19 99 42 2

TEAM ATTACK PER GAME TA Pct 32 .219 30 37 .233 18 6

TOTAL TEAM BLOCKS: 2.5

GAME SCORES 2 TEAM RECORDS 22 27 30 BYU Cougars 30

GP K E 3 6 0 3 12 6 TA 14 24 SA SE RE DIG BS BA BE BHE PTS 0 5 0 4 0 2 0 0 7.0 1 3 0 6 0 2 0 0 14.0 ## BYU PCT A .429 2 .250 0 CHARETTE, Jon. 3 PEREZ, Ivan 3 PEREZ, Ivan HOLMES, Russell 3 NEILSON, Rob 3 BATISTA, Victor 3 .538 .500 0 3 0 9.5 1.5 8 1 9 15 0 0 0 51 1 0 0 1 13 2 16 22 0 0 0 0 0 1 0 0 0 0 0 0 0 1 0 0 0 0 .562 10.5 15 BATISTA, Victor 0 3 2 0 0 17 FVANS Taylor 636 17.0 1 0 0 0 0 0 CONGELLIERE, B. 1 ROWLEY, Brian 3 COX, Scott 2 .000 3 1 0 0 4 0 0 28 0 0 0 0 0 0 0 2 0 0 0 0 2 10 COX, Scott 0.0 19 SORENSEN, Trent 3 Totals....... 3 -1.000 0 92

TEAM ATTACK PER GAME TA 28 Pct .607 K 18

16 3 17 5 29 35

TOTAL TEAM BLOCKS: 6.5

Site: Smith Fieldhouse BYU (Elaine Michaelis) Date: Jan 07, 2006 Attend: 2598 Time: 1H 30N Referees: Maile Jewkes, Tom Given, Maetani

No. 5 Cal State Northridge at No. 4 BYU • Jan. 13, 2006
CS Northridge GP K E TA PCT A SA
1 Kneubuhl, Isaac A 6 6 6 PCT A SA SE RE DIG BS BA -.087 1 0 5 1 8 0 0 GP K 4 6 4 12 4 13 3 10 BE BHE PTS E 8 3 9 6 0 0 2 0 TA 23 29 27 21 2 0 0 11 0 7.0 13.5 14.5 12.5 9.0 3.0 0.0 0 0 0 0 5 2 4 1 1 0 0 0 0 0 1 0 0 0 0 0 0 0 2 0 0 0 0 0 0 0 1 0 0 0 0 0 0 0 .391 0 .138 0 Waite, Brian Rhodes, Dan .037 0 Hanson, Cary Bluemling, Travis .143 2 .500 50 9 1 0 0 6 0 57 4 1 0 0 0 1 .143 2 .500 50 .000 0 Bellante, Matt 0 0 0 Pedraza, Seb. 10 0.0 .364 0 Schneider, Aaron Totals..... 37 136 .147 55 18 2 37 65.5

E 6 10 13 Game K 15 TA 29 34 39 34 Pct .310 .088 .000 3 16 8 .235

TOTAL TEAM BLOCKS: 7.5

GAME SCORES 2 3 TEAM RECORDS CSN Matadors 30 24 26 30 24 30 24 30 2-2; 0-1 MPFS 3-0; 1-0 MPFS BYU Cougars

PCT .367 .032 GP K 4 14 4 10 3 9 ## RYU TA 30 31 18 4 11 SA SE RE DIG BS BA BE BHE PTS 0 0 1 4 5 0 17.0 13.5 CHARETTE, Jon. 0 0 0 0 0 5 9 0 4 3 3 8 0 32 0 0 2 2 1 0 0 5 0 0 1 0 0 1 0 0 0 PEREZ, Ivan .556 1 .500 49 .455 1 .071 0 19.0 6.5 12.0 13.0 HOLMES Russell 4 10 11 NEILSON, Rob BATISTA, Victor 3 7 10 2 5 3 49 0 0 1 4 4 4 15 BATISTA, Victor 17 EVANS, Taylor 7 ROWLEY, Brian 28 0 0 122 8 0 0 24 0 0 19 0 0 55 .000 0 0 0 1 0.0 0 0 53 2 SORENSEN, Trent 2 Totals..... .254

TEAM ATTACK PER GAME K 14 TA 34 Game E 7 .206 35 24 29 14 .171

TOTAL TEAM BLOCKS: 24.0

Site: Smith Fieldhouse BYU (Elaine Michaelis) Date: Jan 13 2006 Attend: 4386 Time: 2 H 5 M Referees: Burt Fuller, Daphne Nelson, Maetani

Match 4

No. 5 Cal State Northridge at No. 4 BYU •
CS Northridge GP K E TA
1 Kneubuhl, Isaac 4 10 5 19 Jan. 14, 2006 PCT A SA SA SE RE DIG BS BA
0 1 0 7 1 3
1 0 0 1 0 2
0 2 0 1 2 3
0 1 0 0 0 1
1 6 0 2 0 3 GP K E 4 10 5 2 7 1 4 16 6 2 2 7 TA 19 13 30 13 PCT A .263 0 .462 1 .333 1 BE BHE PTS 12.5 9.0 19.5 2.5 0 0 0 0 0 1 1 0 2 4 1 0 2 0 0 0 0 1 0 0 0 0 0 0 0 0 0 Waite, Brian 16 6 2 7 7 4 2 3 7 0 0 0 15 3 0 0 66 29 0 2 7 4 4 2 5 33 Rhodes, Dan -.385 1 9.5 2.5 11.5 Hanson, Cary Bluemling, Travis Bellante, Matt 24 5 10 .125 0 -.200 60 .700 0 .000 1 6 1 0 0 2 0 13 4 4 3 4 4 4 5 1 0 1 1 1 0 0 0 4 0 29 0 143 Pedraza, Seb. 0.0 Vance, Eric Schneider, Aaron .414 0 1 .000 0 1 .259 64 5 Totals..... .259

TEAM ATTACK PER GAME TA Pct Game K E 16 10 .167 .171 .389 36 15 9 21 7 14 3 35 36 36 .306

TOTAL TEAM BLOCKS: 14.0

2 GAME SCORES TEAM RECORDS 25 30 2-3; 0-2 MPFS 4-0; 2-0 MPFS CSN Matadors 28 30 26 25 30

GP K 4 9 4 21 PCT A .115 0 .421 0 Ε TA PCT SA SE RE DIG BS BA BE BHE PTS CHARETTE, Jon. 4 PEREZ, Ivan 4 26 38 13 2 0 1 0 0 0 1 0 3 0 3 1 0 4 0 0 0 0 10 5 13.0 21.5 1 0 6 9 0 13 0 1 4 18 5 28 11 7 29 0 2 2 0 0 0 0 0 0 68 26 140 11 HOLMES, Russ 14 NEILSON, Rob 15 BATISTA, Victor 17 EVANS, Taylor 7 ROWLEY, Brian HOLMES, Russell 4 692 0 14.0 0 0 0 3 1 0 3.0 22.0 14.0 -.250 65 .464 1 .138 0 NEILSON, Rob BATISTA, Victor 10 ROWLEY, Brian -1.000 1 0 11 0 0 44 0.0 0.0 0.0 0 10 COX, Scott 1 19 SORENSEN, Trent 3 .000 0 Totals... .300 67

TEAM ATTACK PER GAME Game K 17 E 7

TA 32 35 32 41 .312 .314 .250 .317 6 7 6 19

TOTAL TEAM BLOCKS: 15.5

Site: Smith Fieldhouse BYU Date: Jan 14, 2006 Attend: 4337 Time: 2H 7M Referees: Daphne Nelson, Burt Fuller, Maetani

Match 5

 Match 5
 S
 C
 2 BYU ⋅ Jan. 20, 2006

 ## UC Santa Barbara at No. 2 BYU ⋅ Jan. 20, 2006
 ## UC Santa Barbara at No. 2 BYU ⋅ Jan. 20, 2006

 ## UC Santa Barbara at No. 2 BYU ⋅ Jan. 20, 2006
 ## UC Santa Barbara at No. 2 BYU ⋅ Jan. 20, 2006

 ## UC Santa Barbara at No. 2 BYU ⋅ Jan. 20, 2006
 # 1 A Y C 2 0 6 4 0 4 1 0 4 2 0 0 0 1 0 9 0 3 0 0 1 0 0 0 0 0 0 0 0 4 0 0 0 1 0 0 1 0 0 1 0 0 0 0 2 4 1 2 0 9 0 0 0 0 1 0 0 0 0 0 3 2 1 1 0 0 1 0 0 1 0 0 2 11 0 0 1 0 1 0 3.0 1.5 10.5 2 1 10 6 29 8 0 1 0 0 71 3 0 1 4 14 0 0 0 0 0 0 26 -.062 0 0 .500 49 0 .562 1 0 .125 0 0 .288 0 1 .800 1 0 0 0 0 0 7.0 40 Patak, Evan 3 Godinez, Jared 5 Wilson, Drew .000 0 0 0.0 0 1 0 1 2 1.000 14 0 Jensen, Dane 1.5 0 0 0 .000 14 .000 2 .000 0 0 0 15 Otte, Derek 0 0 0.0 22 Kennedy, David 1.0 137 69

TEAM ATTACK PER GAME TA Pct 24 .250 37 .432 37 .297 39 .308 K 11 21 5 5 7

TOTAL TEAM BLOCKS: 6.5

GAME SCORES TEAM RECORDS 2 37 3 23 UCSB 2-4; 1-2 MPSF BYU Cougars 30 35 30 32 5-0: 3-0 MPSE

GP K 4 10 PCT A .174 0 .472 1 .438 0 E 6 6 2 0 2 SA SE RE DIG BS BA P K E TA 10 6 23 23 6 36 9 2 16 5 0 5 14 2 21 19 6 30 0 0 0 0 0 0 80 22 131 A SE RE DIG 0 0 6 2 0 6 0 0 0 0 0 7 5 0 3 3 0 4 0 1 5 1 0 0 0 0 0 11 1 31 CHARETTE, Jon. 4
PEREZ, Ivan 4
HOLMES, Russell 4 0 0 0 0 0 2 4 1 4 2 0 0 0 17 0 1 0 0 2 0 1 0 PEREZ, Ivan HOLMES, Russell .472 1 0 .438 0 0 1.000 66 0 25.0 11.0 14 NEILSON, Rob 4 15 BATISTA, Victor 4 5.5 .571 2 1 0 17.0 0 0 0 0 0 17 EVANS, Taylor 7 ROWLEY, Brian 10 COX, Scott .433 3 .000 3 .000 0 21.0 0 0 0 0.0 19 SORENSEN Trent 4 000 0

TEAM ATTACK PER GAME K E 17 2 26 9 18 5 19 6 TA Pct 22 .682 Game 42 32 35 .405

TOTAL TEAM BLOCKS: 8.5

Site: SMITH FIELDHOUSE BYU (ELAINE MICHAELIS CRT) Date: Jan 20, 2006 Attend: 3912 Time: 2 H 16M Referees: TOM GIVEN, LES CALLES, K. MAETANI

Match 6

Jan. 21, 2006

PCT A SA SE RE DIG BS BA
-0.991 1 0 3 0 3 0 0 0
0.000 0 2 1 0 5 0 0
0.000 2 2 3 3 0 2
0.000 41 0 1 0 2 0 0
0.000 41 0 1 0 0 1 0 1
1.116 1 0 2 0 2 0 2
0.000 1 0 0 0 0 2 0
0.000 2 0 0 0 1 6 0
0.000 0 0 0 1 6 0 0
0.000 0 0 1 0 1 6 0 0
0.000 0 0 1 0 1 6 0 0 BE 0 0 0 3.0 6.0 4 4 13 10 0 15 0 0 2 6 2 13 18 13 43 0 0 0 0 0 0 0 0 0 0 0 0 0 0 0 0 0 .667 0 0 .000 41 0 .308 0 0 .116 1 0 .000 1 0 .000 2 0 .000 0 0 .667 0 0 .214 46 2 6.5 40 Patak Evan 0 19.0 18 13 43 0 0 0 0 0 0 0 0 0 5 1 6 46 24 103 Wilson, Drew Jensen, Dane 0.0 3 3 0 1 11 6 7 32 0 1 6 12 Zakarian, Armen 0 0.0 0 0 2 Richman, Aaron Totals......

TTACn . K E 17 5 TEAM ATTACK PER GAME TA 38 32 Pct .316 Game .219 12 9 33

TOTAL TEAM BLOCKS: 3.0

TEAM RECORDS GAME SCORES UCSB Gauchos 30 6-0; 4-0 MPFS BYU Cougars 30

PCT A .350 0 .571 1 .357 2 .333 43 E 2 3 2 0 3 5 0 0 0 0 15 BYU CHARETTE, Jon. 3
PERF7, Ivan 3 9 19 7 1 20 28 14 3 22 16 0 1 0 0 1 0 2 1 0 3 4 0 0 0 0 0 0 0 1 1 0 3 2 6 0 0 0 0 0 0 0 0 0 0 3 4 0 6 3 0 0 1 20 0 0 1 0 PEREZ, Ivan 3 HOLMES, Russell 3 NEILSON, Rob 3 20.5 9.0 1.0 12.0 .227 2 1 .000 1 2 .000 0 0 1.000 0 0 15 BATISTA, Victor 8 5 0 1 0 0 50 5 2 4 0 0 1 1 0 0 17 EVANS, Taylor 3 7 ROWLEY, Brian 3 10 COX, Scott 1 18 GOMES, Rodrigo 2 0 8.5 0.0 1.000 0 1.0 0 .000 0 0 0 0.0 19 SORENSEN, Trent 2 Totals....... 3 0 0 000 0 0 0 25

TEAM ATTACK PER GAME K E 21 4 12 6 17 5 TA 40 Pct Game .425 26 38 .231

TOTAL TEAM BLOCKS: 10.0

Site: SMITH FIELDHOUSE BYU (ELAINE MICHAELIS) Date: Jan 21, 2006 Attend: 3592 Time: 1H 35M Referees: LES CALLES, MAILE JEWKES



Match 7

No. 2 BYU at No. 6 UCLA • Jan. 26, 2006 ## BYU TA 15 34 20 3 17 19 PCT A 0 2 0 SA SE RE DIG BS BA BE BHE PTS 533 0 10.5 1 0 0 1 5 4 3 2 3 0 0 1 0 0 0 2 3 2 8 3 9 5 0 0 0 0 0 0 0 0 0 0 0 1 1 .500 3 7 250 14.5 .333 .471 .474 0 4 3 0 0 1 5 4 3 0 0 0 0 0 0 0 0 0 17 EVANS, Taylor 16.5 0.0 1.0 1.0 0 1 0 0 65 0 1 0 0 .000 0 0 0 0 0 0 1.000 .000 .000 0 0 19 SORENSEN, Trent 4 0.0 Totals. 16 109 .450 60 19 23 TEAM ATTACK PER GAME
Game K E TA Pct TA 27 31 22 Game K 13 6 6 1 .259 20 15 .452

17 3 TOTAL TEAM BLOCKS: 11.5

29 .483

GAME SCORES 2 TEAM RECORDS 30 26 BYU Cougars UCLA Bruins 30 14 30 7-0 (5-0) 24 4-4 (0-2)

GP K E 4 2 1 4 7 2 3 10 6 4 4 2 4 11 2 4 11 3 A 38 1 0 ## LICLA TA SA SE RE DIG BS BA BE BHE PTS Dennis Gonzalez 4 Steve Klosterman 4 9 16 23 .111 .312 0 0 0 0 0 0 0 1 2 3 4 5 3 1 0 1 1 0 1 10 Damien Scott .174 0 1 0 0 10.5 7.5 12.0 12.5 15 David Russell 12 16 24 167 0 3 1 0 0 21 Paul George 27 Nick Scheftic .562 2 2 0 5 4 0 1 3 0 0 0 0 0 55 21 3.0 5.0 0.0 Tony Ker Sean O'Malley 3 9 2 4 0 .667 .111 0 0 0 0 0 0 0 0 0 0 0 0 0 0 0 0 0 .111 0 -.500 0 0 0 0 0 0 4 0 0 0 3 9 0 0 0 0 0 0 0 0 0 Blake Taylor 0 0 0 3 17 D.J. Stromath .750 0 3.0 32 Matt Wade 33 Eric Chaghouri .000 0.0 118 22 Totals. .288 50 TEAM ATTACK PER GAME

Κ 16 TA 27 32 Pct .444 4 3 6 8 13 .312 10 16 27 32 148

TOTAL TEAM BLOCKS: 4.0

Site: UCLA (Pauley Pavilion)
Date: Jan 26, 2006 Attend: 745 Time: 2:00 Referees: Tony Chan, Marvin Hall

Match 8

No. 2 BYU at No. 6 UCLA • Jan. 28. 2006 BYU GP K E
CHARETTE, Jon. 5 10 6
PEREZ, Ivan 5 20 8 TA 20 41 A SA SE RE DIG BS BA BE BHE PTS ## RYII 0 0 1 4 3 2 5 5 0 0 1 0 2 1 3 5 3 20 8 7 3 2 1 11 3 14 6 0 0 0 0 0 0 0 0 .293 22.5 8 PEREZ, IVAN 5
11 HOLMES, Russell 5
14 NELISON, Rob 5
15 BATISTA, Victor 5
17 EVANS, Taylor 5
7 ROWLEY, Brian 5
10 COX, Scott 1
18 GOMES, Redrino 1 .267 .333 .333 .296 11.0 3.5 14.0 15 3 24 27 0 0 0 6 3 4 0 0 0 0 0 0 1 0 0 0 0 0 0 0 0 0 0 0 0 0 0 1 0 0 4 0 0 1 0 0 0 0 14.0 8 7 0 0 0 0 0 0 0 0 0 0 0 1 64 28 .000 0.0 10 COX, Scott 18 GOMES, Rodrigo .000 19 SORENSEN, Trent 5 -.500 0 0 0.0 132 59 22

.032 15 28 23 3 .429 15 522 13 28

TOTAL TEAM BLOCKS: 11.5

GAME SCORES

BYU Cougars

32 Matt Wade

2 22 3 30 4 26 7-1 (5-1) 5-4 (1-2) 19 UCLA Bruins 26 30 25 30 A SA 60 0 2 0 2 1 0 4 PCT .500 SE RE DIG BS BA BE BHE PTS Dennis Gonzalez 5
Steve Klosterman 5
Damien Scott 5
David Russell 5 3 16 0 0 1 2 0 6 30 0 2 5.0 2 4 5 6 7 7 8 4 3 2 7 4 3 2 7 0 0 0 .400 2 .308 2 18.5 10 Damien Scott 15 David Russell .308 18.0 14 10 26 21 21 Paul George 27 Nick Scheftic 1 Tony Ker 2 Sean O'Malley .222 .423 .000 16.0 18.0 0.0 14 8 14 3 0 0 1 1 0 0 0 0 0 0 0 0 72 24 27 26 0 2 0 0 0 3 0 0 0 2 4 0 0 0 0 0 0 1 0 0 0 0 0 0 0 0 0 0 1 0 0 0 0 0 0 4 .000 0 0 0 0 0 0 0 0 0 1 0 0 0 0 1 1.0 Blake Taylor Ryan Ratelle 0 0 1 .000 0 0 0 0.0 .000 0.0

.000

.000

68 32

138

TEAM RECORDS

33 Eric Chaghouri Totals Totals....... 5 12
TEAM ATTACK PER GAME
Game K E TA Pct TA 30 24 28 32 Game K 14 7 3 8 3 .233 13 12 .417 22 .594

3 TOTAL TEAM BLOCKS: 15.0

Site: UCLA (Pauley Pavilion)
Date: Jan 28, 2006 Attend: 1750 Time: 2:13 Referees: Scott Hogue, Larry Schwartz

24

PCT A SA SE RE DIG BS .421 0 0 6 0 2 1 .000 3 0 1 0 6 0 BA BE BHE PTS TA 19 25 27 9 8 39 1 0 0 0 1 14.0 10.0 14.5 6 0 0 2 0 0 1 1 0 4 0 0 0 1 .370 0 5 0 7 2 11 0 33 0 0 0 0 .222 2 .125 43 .231 0 7.0 6.0 19.0 0 0 3 17 0 0 54 8 6 4 0 15 16 9 Winder, Jonath Parfitt, John Winder, Jonathan 4 Parfitt, John 4 Schleppenbach, J. 4 43 0 0 0 0 0 1 0 0 8 1 0 0 0 0 3 -1.000 3 0.0 0 2 19 Stalzer, Aaron 2 .000 0 0.0 128

TEAM ATTACK PER GAME Pct .560 .343 K 14 18 TA 25 35 31 37 6 000 13 10

TOTAL TEAM BLOCKS: 15.5

2 28 3 22 30 GAME SCORES 4 21 TEAM RECORDS Pepperdine Waves 5-1: 5-1 MPSF BYU Cougars 20 30 30 8-1: 6-1 MPSF

GP K 4 13 1 21 8 3 1 1 7 3 PCT A SA .429 2 0 .342 0 0 .263 0 0 .000 60 0 TA 21 38 19 CHARETTE, Jon. 4 PFRFZ. Ivan 4 1 4 1 0 0 1 3 0 0 0 0 0 1 0 0 0 0 4 11 5 3 4 1 PEREZ, Ivan 4 HOLMES, Russell 4 8 23.0 11.5 1.5 10.5 5.0 12.0 11 HOLMES, Russe 14 NEILSON, Rob 1 0 0 0 0 0 0 0 0 0 2 1 1 2 7 3 15 5 2 15 10 4 21 0 0 0 0 0 0 0 0 0 0 0 0 65 25 131 0 3 4 3 0 0 1 0 .267 2 .200 0 .286 0 .000 0 15 BATISTA, Victor 17 EVANS, Taylor 2 0 2 0 0 0 0 0 0 0 0 EVANS, Taylor CALA, Yosleyder ROWLEY, Brian 0 0 0 0 0 3 0.0 8 0 0 0 39 10 COX, Scott 1 18 GOMES, Rodrigo 2 19 SORENSEN, Trent 3 .000 0 .000 0 0.0 0 0 17 0.5 .000 0 Totals. .305 64

Game TA

K 15 20 15 E 9 33 41 30 .182 .341 27 15 2 .481

TOTAL TEAM BLOCKS: 9.5

Site: SMITH FIELDHOUSE BYLL(FLAINE MICHAELIS) Date: Feb 03, 2006 Attend: 5395 Time: 2H 5M Referees: MAILE JEWKES, LES CALLES, MAETANI

Match 10

No. 2 BYU vs. No. 1 Pepperdine ## Pepperdine GP K PCT A .375 2 .429 0 .091 0 GP K E 3 10 4 2 7 1 3 7 5 TA 16 14 22 7 7 SA SE RE DIG BS BA BE BHE PTS 3 Hein, Andy 11 Grobe, Jon 12 Carroll, Paul 14 Hulse, Tom 12.0 7.5 9.5 10.0 0 0 1 4 1 0 0 0 0 0 0 0 0 0 0 0 0 0 0 0 0 2 0 0 0 0 0 0 0 0 0 1 0 0 0 0 0 0 0 7 7 5 1 5 0 2 .714 15 Winder, Jonathan 16 Parfitt, John 9 Schleppenbach, J. Winder, Jonathan 3 Parfitt, John 3 Schleppenbach, J. 3 -.143 42 .188 1 -1.000 0 3.5 13.0 0.0 0 0 0 2 0 9 4 3 7 2 0 30 0 0 0 12 0 9 0 51 32 1 12 .667 0 .000 0 .279 46 10 Sutherland, Tanner 3 10.0 20

TEAM ATTACK PER GAME

K E TA 13 6 39 16

TOTAL TEAM BLOCKS: 13.5

1 2 30 30 28 28 TEAM RECORDS GAME SCORES 32 30 Pepperdine Waves BYU Cougars 8-2: 6-2 MPSF

BYU GP K CALA, Yosleyder 3 20 CHARETTE, Jon. 3 9 PEREZ, Ivan 2 7 RE DIG BS 0 5 0 0 5 0 TA 40 22 17 13 6 .350 0 1 0 0 20.0 0 0 0 0 3 .273 0 10.0 PEREZ, Ivan 2 HOLMES, Russell 3 .118 0 .615 1 0 5 5 5 2 4 2 0 0 33 0 0 0 0 1 0 0 .333 50 0 .111 1 0 -1.000 1 0 3.5 9.0 0.0 1.0 14 NEILSON, Rob 3 2 3 1 2 7 0 1 3 18 1 3 0 0 117 15 7 17 BATISTA, Victor ROWLEY, Brian 0 0 0 0 0 0 0 0 2 EVANS, Taylor .000 0 0 0 56 18 GOMES, Rodrigo 19 SORENSEN, Tren 0 0 24 0 15 .000 .274 54 0

TEAM ATTACK PER GAME TA 37 Game K 19 E 9 .270 21 8 40 .325 40 225

TOTAL TEAM BLOCKS: 5.5

0.0

22

Site: SMITH FIELDHOUSE BYU (ELAINE MICHAELIS) Date: Feb 04, 2006 Attend: 5682 Time: 1H 50M Referees: TOM GIVEN, MAILE JEWKES, MAETANI / JA: SH

Match 11

No. 2 BYU vs. No. 13 USC • Feb. 10, 2006 ## USC GP K E TA I TA PCT 22 .091 GP K 4 8 4 11 4 17 4 12 4 6 4 1 2 0 4 0 3 0 4 55 SA SE RE DIG BS BA BE BHE PTS PCT A .091 0 E 6 2 10 11 0 0 1 0 0 30 C.J. Schellenberg 4 0 10.5 12.5 20.5 12.5 10.5 4.0 0.0 0 0 1 0 6 0 1 0 3 2 4 1 4 0 2 0 3 0 0 0 1 0 24 3 1 2 3 6 1 0 0 1 0 0 0 0 0 0 5 3 1 7 2 0 0 0 21 0 0 0 0 0 1 0 Andrew Vernon Juan Figueroa 18 38 34 14 2 3 0 0 .500 0 .184 0 .029 0 .429 0 14 Joao Grangeiro 17 Matt Mosko 18 Jimmy Killian 6 Matt Pavlovich 7 Luke Morris 0 .500 52 -.333 0 5 2 9 0 29 2 0 0 .000 2 0 0.0 11 Gio Altamura 000 0 0.0

TEAM ATTACK PER GAME K E 12 8 15 8 15 7 13 7 Pct .143 Game TA 28 37 36 30 .189 .222

TOTAL TEAM BLOCKS: 11.5

2 30 28 3 27 30 GAME SCORES 4 25 30 USC Trojans 24 30 7-5; 4-3; MPSF

SA SE RE DIG BS BA BE BHE PTS
0 3 0 4 0 7 1 0 16.5
1 2 1 6 0 1 7 1 0 12.5
1 2 0 4 0 7 1 0 0 12.5
0 2 0 4 0 3 0 1.5
0 4 0 1 0 5 2 0 12.5
1 4 0 1 0 5 2 0 12.5
1 4 2 5 0 1 0 0 0 1.0
0 0 1 1 4 0 0 0 0 1.0
0 0 1 14 0 0 0 0 0 1.0
0 1 0 0 0 0 0 0 0 0.0
0 0 0 0 0 0 0 0 0 0.0
0 1 8 4 39 0 24 4 0 76.0 PCT A .364 0 .074 1 .526 0 CHARETTE, Jon. 4
PEREZ, Ivan 4
HOLMES, Russell 4 5 22 9 27 2 19 2 4 2 21 6 28 2 3 0 1 0 0 0 1 28 126 CHARETTE, Jon. 4 13 4 11 4 12 4 0 4 10 4 13 4 1 2 0 t 3 0 4 61 -.500 58 0 .381 1 .250 0 -.333 0 1.000 0 .000 0 0 .000 0 0 .262 60 3

TEAM ATTACK PER GAME

TA Pct 29 .31 Game K 15 E 6 .310 8 7 7 31 37 16 29 .310

TOTAL TEAM BLOCKS: 12.0

Site: SMITH FIELDHOUSE BYU (FLAINE MICHAELIS) Date: Feb 10, 2006 Attend: 3263 Time: 2H 17M
Referees: TOM GIVEN, LES CALLES, MAETANI ; JA ; SH

Match 12

| Match 12 | No. 2 BYU vs. No. 13 USC + Feb. 11, 2006 | William USC | Feb. 11, 2006 | William USC | Feb. 11, 2006 | William USC | Feb. 12, 2006 | William USC | William US PCT A -.111 0 0 6.5 0 1 0 2 1 2 0 3 5 4 3 0 0 0 3 0 0 0 0 1 3 1 3 5 1 0 0 2 0 3 6 4 8 5 0 0 0 0 30 0 2 1 0 0 1 0 .400 0 .150 0 .375 3 .235 1 12.0 19.0 21.0 0 12.0 0 1 0 0 0 0 3 .333 45 0 6.5 3.0 .125 0 .000 2 0 0 1 0 5 0 5 0 0 22 0.0 000 0 0 10 .000 0 .000 0 .213 51 0 0

TEAM ATTACK PER GAME

Game K E TA Pct
1 11 9 25 .086
2 17 3 33 .424
3 9 8 28 .034
4 13 8 35 .143
5 8 1 15 .463 .080 .424 .036 .143 3 4 5

TOTAL TEAM BLOCKS: 18.0

2 30 28 GAME SCORES TEAM RECORDS Pepperdine Waves BYU Cougars 30 28 32 30

467

GP K
2 4
5 8
5 4
5 6
7 17
5 26
1 0
1 0
4 4
2 0
7 73 PCT A .000 0 -.083 0 SA SE RE DIG BS BA BE BHE PTS E 4 5 1 0 1 7 TA 11 12 15 CHARETTE, Jon. PEREZ, Ivan 1 0 0 0 1 5 3 5 3 2 3 0 0 0 0 22 2 2 3 2 7 1 0 0 0 0 0 1 1 0 1 0 3 1 0 0 0 0 0 0 0 0 0 5 0 2 1 0 0 0 4.5 10.5 5.5 8.5 19.5 HOLMES Russell 5 467 0 1.000 56 .357 3 .345 0 14 NEILSON, Rob 15 BATISTA, Victor 4 14 29 37 0 0 0 8 0 0 0 0 3 0 5 5 0 16 17 EVANS, Taylor 0 .622 0 .000 7 .000 3 30.0 1.5 0.0 CALA Yoslevder 3 0 0 0 2 0 0 0 0 0 0 0 0 1 CONGELLIERE, B. 1 ROWLEY, Brian 5 0 1 0 2 0 0 4 0 10 COX, Scott .000 0 0 0.0 0 0 0 4 18 GOMES, Rodrigo 4 19 SORENSEN, Trent 2 .250 2 .000 0 4 0 130

23

Pct Game

TA 31 35 29 24 11 K 11 17 19 E 10 .032 .314 .483 .583 6 5 2 0 16 10 909

TOTAL TEAM BLOCKS: 12.0

Site: SMITH FIELDHOUSE BYU (ELAINE MICHAELES)
Date: Feb 11, 2006 Attend: 2718 Time: 2H 38M
Referees: LES CALLES, DAPHNE NELSON, MAETANI, JA, ??

23



Match 13

No			UC Sar															
##	BYU	l		GF	K	Ε	TA	PCT	Α	SA	SE	RE	DIG	BS	BA	BE	BHE	PTS
1	CAL	A, Yo	sleyder	2	8	0	12	.667	0	0	2	0	4	0	0	0	0	8.0
5	CON	IGELI	LIERE,	B. 2	1	0	1	1.000	32	0	3	0	1	0	2	0	0	2.0
8	PER	REZ, I	van	2	4	0	6	.667	1	0	1	0	6	0	2	0	0	5.0
11	HOL	MES,	Russe	II 3	8	1	9	.778	1	0	3	0	1	0	5	0	0	10.5
15	BAT	ISTA,	Victor	2	5	0	8	.625	2	0	2	0	1	1	0	0	0	6.0
17	EVA	NS, T	aylor	3	13	0	17	.765	0	0	1	0	4	0	1	0	0	13.5
3	CHA	RETT	ΓE, Jon.	. 2	4	1	8	.375	0	0	3	1	3	0	2	0	0	5.0
7	RO\	VLEY,	Brian	3	1	1	2	.000	1	0	1	0	4	0	0	0	0	1.0
18	GOI	MES,	Rodrigo	2	3	2	6	.167	0	0	0	1	3	0	0	0	0	3.0
19	SOF	RENSI	EN, Tre	nt 2	3	2	6	.167	0	1	2	0	2	0	2	0	0	5.0
20	NEF	F, Ch	ip	1	0	0	0	.000	12	0	3	0	2	0	0	1	0	0.0
	Tota	ls		3	50	7	75	.573	49	1	21	3	31	1	14	1	0	59.0
TE	AM A	TTAC	K PER	GAM	E													
Ga	ime	K	E	TA	Pct													
1		19	0	25	.760													
2		16	3	27	.481													
3		15	4	23	.478													

TOTAL TEAM BLOCKS: 8.0

BYU Cougars	30	30	30		\М Н 2. 9-2			5	
UC San Diego	16	23	19						
## UC San Diego	GP K	Е	TA	PCT	Α	SA	SE	RE	DIC

PCT A SA .100 0 0 -.167 0 0 .143 0 0 .200 16 1 -.143 0 0 -.250 1 0 0 0 0 0 1 0 0 0 0 0 2 0 0 1 1 0 0 0 1 1 1 0 1 2 0 0 3.0 3.5 1.5 1.0 -.250 1 0 0 0 .000 0 0 0 0 .062 0 0 2 0 .000 1 0 0 .200 0 1 0 0 .000 6 0 2 0 -.167 0 1 4 0 -.667 0 0 0 0 .012 24 3 12 1 0.0 4.0 0.0 0 1 4 3 0 0 1 15 0 0 0 0 0 0 0 0 0 2 0 3 0 9 0 0 0 1 0 0 0 4 7.0 0.0 3.5 0.0

Totals...... 3 25
TEAM ATTACK PER GAME
Game K E TA Pct
1 9 7 28 .071
2 9 10 34 -029
3 7 7 23 .000

TOTAL TEAM BLOCKS: 4.5

Site: La Jolla, Calif. (RIMAC Arena) Date: Feb 16, 2006 Attend: 92 Time: 1:10 Referees: Kim Pickering, Patsy Malta

Match 14

No.	1 B	/U at	UC Sar	ı Die	go•F	eb. 1	18, 20	06										
##	BYU	ı		GF	K	Ε	TA	PCT	Α	SA	SE	RE	DIG	BS	BA	ΒE	BHE	PTS
3	CHA	RETT	ΓE, Jon.	. 5	10	6	20	.200	1	3	4	0	3	0	5	3	0	15.5
8	PER	REZ, I	/an	5	20	8	41	.293	3	1	3	2	8	0	3	1	0	22.5
11	HOL	MES,	Russe	II 5	7	3	15	.267	0	0	2	1	2	1	6	0	0	11.0
14	NEI	SON	, Rob	5	2	1	3	.333	52	0	2	0	5	0	3	0	0	3.5
15	BAT	ISTA,	Victor	5	11	3	24	.333	2	1	5	0	3	0	4	1	0	14.0
17	EVA	NS, T	aylor	5	14	6	27	.296	1	0	5	0	8	0	0	0	0	14.0
7	ROV	VLEY,	Brian	5	0	0	0	.000	0	0	0	4	7	0	0	0	0	0.0
10	CO)	(, Sco	tt	1	0	0	0	.000	0	0	0	0	0	0	0	0	0	0.0
18	GOI	MES, I	Rodrigo	1	0	0	0	.000	0	0	1	0	0	0	0	0	0	0.0
19	SOF	RENSE	EN, Tre	nt 5	0	1	2	500	0	0	0	0	1	0	0	0	0	0.0
	Tota	ls		5	64	28	132	.273	59	5	22	7	37	1	21	5	0	80.5
TEA	AM A	TTAC	K PER	GAM	E													
Gar	me	K	Е	TA	Pct													
1		14		25	.320													

TOTAL TEAM BLOCKS: 12.0

GA	INIE S	SUUR	EO		- 1		2	3	IEA	uvi r	EUC	JKD;	>						
BY	U Co	ugars			3	0	30	30	12-2	2, 10	-2 M	PSF							
UC	San	Dieg	0		2	7	21	26	1-12	2, 0-	MP	SF							
##	UC:	San E	Diego		GΡ	K	Е	TA	PCT	Α	SA	SE	RE	DIG	BS	BA	BE	BHE	PTS
1	REU	JTER.	Mike		3	5	6	18	056	2	2	2	0	2	0	1	0	0	7.5
7	DAZ	ΖE, Jo	n		3	2	4	10	200	0	0	2	0	5	0	1	0	0	2.5
13	BOV	νĖ, Β	renden		2	7	6	18	.056	0	0	4	0	0	0	1	0	0	7.5
20	DIE	RDOF	RFF, Br		3	0	1	4	250	20	0	3	0	6	0	3	0	0	1.5
21	WEI	NDLE	R, Joh	n	3	3	2	6	.167	0	0	6	0	0	0	3	0	0	4.5
24	SMI	TH, G	arret		3	3	3	9	.000	0	0	1	0	1	0	2	1	0	4.0
2	HAF	RDY, F	Russ		2	3	6	10	300	0	1	1	0	2	0	1	0	0	4.5
9	SEX	TON.	Josep	h	3	0	0	0	.000	1	0	0	1	8	0	0	0	0	0.0
10	SAY	ERS,	Chris		2	3	4	11	091	0	0	0	0	3	0	1	0	0	3.5
	Tota	ls			3	26	32	86	070	23	3	19	1	27	0	13	1	0	35.5
TE	AM A	TTAC	K PER	GA	AME														
Gai	me	K	Ε	TΑ	۱ ۱	Pct													
1		11	6	23		.217													
2		6	9	25		12	0												
3		9	17	38		21	1												

TOTAL TEAM BLOCKS: 6.5

Site: La Jolla, Calif. (RIMAC Arena) Date: Feb 18, 2006 Attend: 640 Time: 1:25 Referees: Kent Kitade, Patsy Malta

M	atch 15															
No	. 1 BYU vs. Stanfor	rd • N	1arch	13, 2	2006											
##	Stanford	GP	K	Ε	TA	PCT	Α	SA	SE	RE	DIG	BS	BA	BE	BHE	PTS
2	Ahlfeldt, Chris	3	1	2	9	111	1	0	0	1	3	0	0	1	0	1.0
5	Manov, Nick	3	7	2	20	.250	1	1	2	0	1	0	1	0	0	8.5
8	Clayton, William	3	2	3	8	125	0	0	2	0	1	0	0	0	0	2.0

Match 15
No. 1 BYU vs. Stanford
2 Ahlfeldt, Chris
5 Manov, Nick
8 Clayton, Nilliam
13 Jacobs, Jeremy
14 Ceran, Matt
15 Reddy, Ben
7 Williams, Brando
11 Lindberg, Brian
16 Keller, Jarod
Totals....... 0 0 0 0 0 0 0 0 2.0 2.0 3.5 13.0 1.0 0.0 2 3 8 1 0 1 3 1 4 13 7 33 1 0 4 0 0 0 0 0 0 28 15 79 1.000 24 0 1.000 24 0 .500 0 0 .182 1 0 .250 0 0 .000 0 0 .000 0 0 .165 27 1 4 0 1 0 2 0 2 0 0 5 0 1 13 7 3 1 0 1 2 0 12 0 0 0 0 0 1 0 0 0 3 0 0 0 0 0 Williams, Brandon 1 TEAM ATTACK PER GAME K E TA Pct 10 5 21 .238 10 4 35 .171 8 6 23 .087

TOTAL TEAM BLOCKS: 2.0

GAME SCORES	1	2	3	TEAM RECORDS
Stanford Cardinal	16	23	23	4-15; 2-11; MPSF
RVII Cougars	30	30	30	13-2: 11-2: MPSF

ı	##	BYU	GΡ	K	Е	TA	PCT	Α	SA	SE	RE	DIG	BS	BA	BE	BHE	PTS
I	1	CALA, Yosleyder	2	12	0	14	.857	2	1	4	0	5	0	0	0	0	13.0
I	8	PEREZ, Ivan	3	10	3	15	.467	1	1	4	1	4	0	3	0	0	12.5
I	11	HOLMES, Russell	3	10	1	15	.600	1	2	4	0	1	0	4	0	0	14.0
I	14	NEILSON, Rob	3	2	1	5	.200	38	0	0	0	2	0	1	0	0	2.5
I	15	BATISTA, Victor	3	8	0	9	.889	0	1	4	0	2	0	0	0	0	9.0
I	17	EVANS, Taylor	3	5	1	9	.444	0	1	1	0	4	0	1	0	0	6.5
I	3	CHARETTE, Jon.	1	2	2	5	.000	0	0	1	0	3	0	0	0	0	2.0
I	5	CONGELLIERE, B.	. 2	0	0	0	.000	7	0	0	0	2	0	0	0	0	0.0
I	6	MUAINA, Shaun	1	2	1	3	.333	0	0	0	0	0	0	0	0	0	2.0
I	7	ROWLEY, Brian	2	0	0	0	.000	0	0	0	0	2	0	0	0	0	0.0
I	10	COX, Scott	1	0	0	0	.000	0	0	1	0	0	0	0	0	0	0.0
I	18	GOMES, Rodrigo	1	2	2	4	.000	0	1	1	0	2	0	0	0	0	3.0
I	19	SORENSEN, Trent	2	2	0	3	.667	0	0	0	0	1	0	1	0	0	2.5
I		Totals	3	55	11	82	.537	49	7	20	1	28	0	10	0	0	67.0

TEAM ATTACK PER GAME Game K E TA Pct 1 20 0 25 .80 2 19 5 30 .46 3 16 6 27 .37 .800 .467 .370

TOTAL TEAM BLOCKS: 5.0

Site: SMITHFIELDHOUSE BYU (ELAINE MICHAELIS) Date: Mar 03, 2006 Attend: 3728 Time: 1:29
Referees: DAPHNE NELSON, MAILE JEWKES, MAETANI, AJ,

Match 16

No	. 1 BYU vs. Stanford	d•N	larch	4, 2	006											
##	Stanford	GP	K	Ε	TA	PCT	Α	SA	SE	RE	DIG	BS	BA	BE	BHE	PTS
2	Ahlfeldt, Chris	3	5	2	12	.250	0	0	1	2	4	0	4	0	0	7.0
5	Manov, Nick	1	1	0	4	.250	0	0	0	0	0	0	0	0	0	1.0
7	Williams, Brandon	1	0	0	2	.000	1	0	0	0	0	0	0	1	0	0.0
8	Clayton, William	1	2	1	5	.200	0	0	1	0	0	0	0	0	0	2.0
13	Jacobs, Jeremy	1	1	0	2	.500	6	0	2	0	1	0	0	1	0	1.0
15	Reddy, Ben	3	12	11	31	.032	0	1	4	0	1	1	2	0	0	15.0
1	Meredith, Jesse	2	12	1	15	.733	0	1	4	0	0	0	1	0	0	13.5
3	Groppi, Miki	2	1	0	1	1.000	31	2	6	0	1	0	2	1	0	4.0
6	Ekins, John	3	6	4	14	.143	1	0	1	0	2	0	0	0	0	6.0
11	Lindberg, Brian	1	0	0	0	.000	0	0	0	0	0	0	0	0	0	0.0
14	Ceran, Matt	2	2	0	5	.400	0	0	0	0	3	0	1	1	0	2.5
16	Keller, Jarod	3	0	0	0	.000	0	0	0	0	2	0	0	0	0	0.0
	Totals	3	42	19	91	.253	39	4	19	2	14	1	10	4	0	52.0
TE	AM ATTACK PER G	AME	Ξ													

TEAM A	ATTAC	K PE	r gan	ΛE
Game	K	Ε	TA	Pct
1	9	8	29	.034
2	15	6	33	.273
3	18	5	29	.448

TOTAL TEAM BLOCKS: 6.0

GAME SCORES	1	2	3	TEAM RECORDS
Stanford Cardinal	15	31	30	4-16; 2-12; MPSF
RYLL Courars	30	33	32	14-2: 13-2: MPSF

ı	###	DIU	GГ	r.		IM	FUI	м	ЭH	SΕ	ΝE	DIG	DO	DA	DE	DUE	FIO
I	1	CALA, Yosleyder	3	13	2	19	.579	0	0	4	1	3	0	2	0	0	14.0
I	8	PEREZ, Ivan	2	6	4	11	.182	1	0	3	0	4	0	0	1	0	6.0
I	11	HOLMES, Russell	3	13	1	15	.800	1	0	3	0	0	0	3	0	0	14.5
I	14	NEILSON, Rob	1	1	0	1	1.000	12	0	0	0	2	0	0	0	0	1.0
I	15	BATISTA, Victor	3	3	0	4	.750	1	0	0	0	0	0	1	1	0	3.5
I	17	EVANS, Taylor	3	5	2	12	.250	0	0	2	0	1	0	0	1	0	5.0
I	3	CHARETTE, Jon.	1	4	0	5	.800	1	0	0	0	0	0	2	0	0	5.0
I	5	CONGELLIERE, B	. 3	3	0	5	.600	28	1	1	0	4	0	1	0	2	4.5
I	7	ROWLEY, Brian	3	0	0	0	.000	3	0	0	2	9	0	0	0	0	0.0
I	18	GOMES, Rodrigo	3	1	0	2	.500	1	1	4	0	2	0	1	0	0	2.5
I	19	SORENSEN, Trent	3	5	1	8	.500	0	0	0	1	1	0	2	0	0	6.0
I		Totals	3	54	10	82	.537	48	2	17	4	26	0	12	3	2	62.0
ı	TE	AM ATTACK DED C	A B AC														

TEAM ATTACK PER GAM Game K E TA 1 17 1 21 2 20 6 33 3 17 3 28 Game K 1 17 .762 .424

TOTAL TEAM BLOCKS: 6.0

Site: SMITH FIELDHOUSE BYU (ELAINE MICHAELIS) Date: Mar 04, 2006 Attend: 1757 Time: 1:42 Referees: MAILE JEWKES, DAPHNE NELSON, MAETANI, JA, SH

Match 17

1	No.	1 BYU at No. 2 UC	Irvi	ne • 1	Marc	h 10,	2006										
1	##	BYU	GP	K	Ε	TA	PCT	Α	SA	SE	RE	DIG	BS	BA	ΒE	BHE	PTS
1	1	CALA, Yosleyder	5	32	8	54	.444	2	2	7	0	14	0	5	2	0	36.5
1	8	PEREZ, Ivan	5	14	7	41	.171	2	0	1	2	6	0	7	0	0	17.5
1	11	HOLMES, Russell	5	10	4	26	.231	0	0	5	0	2	0	7	1	0	13.5
1	14	NEILSON, Rob	5	3	0	5	.600	71	0	0	0	8	1	3	0	1	5.5
1	15	BATISTA, Victor	5	13	4	21	.429	1	0	3	0	2	0	10	1	0	18.0
1	17	EVANS, Taylor	4	2	1	4	.250	0	0	2	1	1	0	1	0	1	2.5
1	3	CHARETTE, Jon.	5	5	3	11	.182	1	0	4	1	3	0	3	1	0	6.5
1	7	ROWLEY, Brian	5	0	0	0	.000	0	0	0	3	8	0	0	0	0	0.0
1	18	GOMES, Rodrigo	2	1	0	1	1.000	0	0	2	0	0	0	0	0	0	1.0
1	19	SORENSEN, Trent	5	0	0	0	.000	0	0	0	0	0	0	0	0	0	0.0
1		TEAM									3						
1		Totals	5	80	27	163	.325	77	2	24	10	44	1	36	5	2	101.0

TEAM A	ATTAC	K PE	R GAN	1E
Game	K	Ε	TA	Pct
1	15	6	32	.281
2	15	6	33	.273
3	23	1	38	.579
4	20	9	36	.306
5	7	5	24	.083
TOTAL	TEAM	BLO	CKS: 1	9.0

GAME SCORES	- 1	2	3	4	5	TEAM RECORDS
BYU Cougars	24	30	30	34	13	14-3, 12-3
UC Irvine	30	28	27	36	15	18-3, 11-2

##	UC Irvine	GP	K	Е	TA	PCT	Α	SA	SE	RE	DIG	BS	BA	BE	BHE	PTS
7	Thornton, Brian	5	0	0	0	.000	62	1	2	0	11	0	3	0	1	2.5
10	Spittle, Paul	5	16	5	33	.333	0	0	2	1	10	0	2	2	0	17.0
11	Jablonsky, Jayson	5	17	6	36	.306	1	4	3	0	7	0	1	1	0	21.5
13	Webber, Matt	5	25	11	50	.280	0	1	6	0	3	1	2	0	0	28.0
15	Smith, David	5	8	6	19	.105	0	1	2	0	2	1	4	2	0	12.0
21	Harrell, Aaron	5	6	3	15	.200	2	2	1	0	1	0	4	0	0	10.0
8	Asuka, Brent	5	0	0	0	.000	5	0	0	1	11	0	0	0	0	0.0
12	Simpson, Brett	4	0	0	0	.000	0	1	1	0	2	0	0	0	0	1.0
18	Ammerman, Ryan	1	0	0	0	.000	0	0	0	0	0	0	0	0	0	0.0
	Totals	5	72	31	153	.268	70	10	17	2	47	2	16	5	1	92.0

TEAM.	ATTAC	K PE	R GAN	1E
Game	K	Ε	TA	Pct
1	15	5	26	.385
2	15	10	32	.156
3	18	3	38	.395
4	17	10	36	.194
5	7	3	21	.190
TOTAL	TEAM	DI O	VC. 1	0.0

Site: Irvine, CA (Bren Center)
Date: Mar 10, 2006 Attend: 2817 Time: 2:35 Referees: Mike Farish, Bob Oshita

Match 18

No.	1 BYU at No. 2 UC	Irvir	ne • 1	Marc	h 10,	2006										
##	BYU	GP	K	Ε	TA	PCT	Α	SA	SE	RE	DIG	BS	BA	ΒE	BHE	PTS
1	CALA, Yosleyder	5	18	10	45	.178	1	1	5	0	7	0	6	0	0	22.0
3	CHARETTE, Jon.	5	12	3	23	.391	1	0	3	0	6	0	4	1	0	14.0
8	PEREZ, Ivan	5	17	7	38	.263	0	3	5	0	2	1	2	0	0	22.0
11	HOLMES, Russell	5	8	2	13	.462	2	0	3	0	1	0	8	0	0	12.0
14	NEILSON, Rob	5	3	1	6	.333	57	1	0	0	9	0	6	0	1	7.0
15	BATISTA, Victor	5	6	3	14	.214	1	2	6	0	1	0	8	3	0	12.0
7	ROWLEY, Brian	1	0	0	0	.000	0	0	0	0	0	0	0	0	0	0.0
17	EVANS, Taylor	5	0	0	0	.000	0	0	0	5	5	0	0	0	0	0.0
18	GOMES, Rodrigo	5	1	1	2	.000	0	1	3	0	1	0	0	0	0	2.0
19	SORENSEN, Trent	5	0	0	0	.000	0	0	0	0	0	0	0	0	0	0.0
	TEAM									1						
	Totals	5	65	27	141	270	62	8	25	6	32	1	34	4	1	91 0

TEAM A	ATTAC	K PE	r gan	1E
Game	K	Ε	TA	Pct
1	12	9	35	.086
2	18	2	28	.571
3	15	3	32	.375
4	16	8	31	.258
5	4	5	15	067
TOTAL	TEAM	BLO	CKS: 1	8.0

GAME SCORES	1	2	3	TEAM	M REC	CORDS
BYU Cougars	29	30	30	24	10	14-4, 12-4
UC Irvine	31	26	26	30	15	19-3, 12-2

##	UC Irvine	GP	K	Ε	TA	PCT	Α	SA	SE	RE	DIG	BS	ВА	BE	BHE	PTS
7	Thornton, Brian	5	1	0	1	1.000	57	1	0	0	6	2	2	0	0	5.0
10	Spittle, Paul	5	9	8	29	.034	0	0	2	3	5	0	3	0	0	10.5
11	Jablonsky, Jayson	5	17	5	31	.387	0	1	5	2	5	0	2	2	0	19.0
13	Webber, Matt	5	20	13	43	.163	1	3	4	1	4	0	5	0	0	25.5
15	Smith, David	5	5	4	14	.071	3	1	4	0	2	2	5	2	0	10.5
21	Harrell, Aaron	5	14	1	20	.650	0	0	1	0	3	0	5	0	0	16.5
2	Wilson, Taylor	1	0	0	0	.000	0	0	1	0	0	0	0	0	0	0.0
8	Asuka, Brent	5	0	0	0	.000	1	0	0	2	10	0	0	0	0	0.0
12	Simpson, Brett	4	0	0	0	.000	0	0	1	0	0	0	0	0	0	0.0
18	Ammerman, Ryan	1	0	0	0	.000	0	0	0	0	0	0	0	0	0	0.0
25	Rangel, Steffin	1	0	0	0	.000	0	0	0	0	0	0	0	0	0	0.0
	Totals	5	66	31	138	254	62	6	18	8	35	4	22	4	0	87.0

TEAM ATTACK PER GAME

Game	n	E	IA	PCI
1	16	10	32	.188
2	16	3	25	.520
3	15	10	41	.122
4	11	5	26	.231
5	8	3	14	.357
TOTAL	TEAM	BLO	CKS: 1	5.0

Site: Irvine, CA (Crawford Court)
Date: Mar 11, 2006 Attend: 800 Time: 2:28 Referees: Verna Klubnikin, Alvin Dong



Match 19

No. 2 BYU vs. Ohio State • March 17, 2006 A 1 46 TA 27 ## Ohio State GP K E 4 11 6 PCT SA SE RE DIG BS BA BE BHE PTS Katz Stuart .185 0 3 2 2 0 0 0 0 0 0 0 0 0 0 4 Mathews, Daniel 0 6.5 21 Albertson, John .571 17.5 0 0 0 0 0 0 .040 .600 .143 8 25 15 14 0 3 0 0 3 1 11.0 Dreven, Layne 16 Hankey, Matt 0 5 0 0 4 0 0 55 3 0 0 0 1 7.5 0 0 10 Meske, Dan .000 0 0 0 0 0 0 3 0.0 0.0 5.5 0.5 .000 0 0 0 0 0 2 0 5 Stevens, Sam Cole, Andy -1.000 0 0 4 15 Martin, Conor 3 (Totals....... 4 5 TEAM ATTACK PER GAME 0 .000 0 19 120 52 20 15 Game

TA Pct 34 .47 25 .24 25 .12 K 20 11 E 4 5 .471 5 .120 16 5 36

TOTAL TEAM BLOCKS: 10.5

GAME SCORES 3 21 30 TEAM RECORDS 30 27 24 30 30 32 15-5 15-4 BYU Cougars

BYU GP K CALA, Yosleyder 2 4 CHARETTE, Jon. 4 7
 SA
 SE
 RE
 DIG
 BS
 BA
 BE
 BHE
 PTS

 0
 0
 0
 0
 2
 0
 0
 5.0

 3
 2
 0
 3
 0
 2
 1
 0
 11.0

 1
 2
 2
 10
 0
 5
 1
 0
 21.5
 ## BYU E 4 7 TA 13 18 PCT .000 A 0 1 3 2 5 4 0 0 1 1 1 0 .000 0 0 21.5 12.0 2.0 PEREZ, Ivan HOLMES, Russell 18 32 15 375 0 0 .467 10 0 39 1 14 NEILSON, Rob 4 3 0 0 NEILSON, ROB 4 2 1
BATISTA, Victor 4 10 5
CONGELLIERE, B.2 0 0
COX, Scott 2 0 0
EVANS, Taylor 4 0 0
GOMES, Rodrigo 4 13 6
SORENSEN, Trent 3 2 0
TEAM 3 .250 .000 .000 .000 15 BATISTA Victor 20 1 0 0 24 2 5 0 0 0 0 0 4 0 0 0 1 1 2 0 0 0 1 0 0 14.0 5 CONGELLIERE, B.2 10 COX, Scott 2 0 0 0 0 0 0 1 0.0 10 17 FVANS, Taylor 0.0 .292 4 TEAM 4 66 32 128 .266 61 8 13 4 39 Totals. 0 19 5

TEAM ATTACK PER GAME
Game K E TA Pct E 8 6 8 K 15 TA 35 .200 14 18 19 27 30 36 296 .250

TOTAL TEAM BLOCKS: 9.5

Site: Long Beach State (Walter Pyramid) Date: Mar 17, 2006 Attend: Time: 1:55

Match 20

 Match 20

 Mo. 2 BYU vs. Rutgers-Newark • March 18, 2006

 ## Rutgers-Newark GP K
 E TA
 PCT
 /
 PCT
 PCT
 PCT
 PCT
 /
 PCT
 PCT
 PCT
 PCT
 PCT</td SA SE RE DIG BS 1 2 2 11 1 0 2 0 4 0 0 2 1 12.5 1 0 0 0 0 0 0 0 0 0 0 0 0 0 0 1.5 7.5 11.0 24 0 1 0 0 0 0 0 6.5 2 0 0 3 0 3 0 9 -1.000 0 .000 1 0 0 1 0.0 0 0 0 27 22 83 .060 26 8 24 19 40.5

TEAM ATTACK PER GAME 5 11 Game TA Pct 24 .08 .083 30

TOTAL TEAM BLOCKS: 10.5

GAME SCORES TEAM RECORDS Rutgers-Newark BYU Cougars 15 21 24 30 7-12 16-4

TA 18 23 12 GP K Ε ## BYU PCT Α SA SE RE DIG BS BA BE BHE PTS CALA, Yosleyder 3 CHARETTE, Jon. 3 PEREZ, Ivan 2 CALA Yoslevder 12 12 .556 0 2 2 2 6 1 0 0 0 0 0 0 0 0 0 0 0 .333 0 5 6 2 3 5.5 HOLMES Russell 3 8 2 8 625 n 8.5 14 NEILSON, Rob 15 BATISTA, Victor 1.000 0 27 0 3.0 0 1 1 0 2 0 15 0.0 2.0 2.0 CONGELLIERE, B. 1 0 2 1 0 5 1 49 0 5 5 0 14 2 97 .000 10 0 0 0 0 0 0 0 0 0 2 0 0 0 0 1 0 0 0 0 6 MUAINA, Shaun 2 10 COX, Scott 2 17 EVANS, Taylor 3 18 GOMES, Rodrigo 2 5 0 6 4 1 30 .000 0 3 1 12 0 0 2 9 0 2 0 0.0 .214 0 1 44 0 .351

TEAM ATTACK PER GAME TA 34 Game K E 19 5 15 5 15 5 .412 28 35 357

TOTAL TEAM BLOCKS: 8.5

Date: Mar 18, 2006 Attend: Time: 1:17 Referees: Ron Stahl, Larry Schwartz

-333 31 0 0 0 5 0 2
286 0 0 0 0 1 1 0
-714 0 0 1 0 0 0 0 1
1.188 1 1 4 0 4 0 0 GP K 3 0 2 4 2 0 3 7 BE BHE PTS 0 0 0 0 3 1 0 0 0 0 4 0 0 0 0 0 0 0 0 0 0 0 Gentry, Blake 0.5 Adamson, Brian 0 4 2 3 7 0 0 0 2 8.0 14.5 7.5 0.0 Baboulidis, And. 4 3 0 0 0 0 0 0 Seppanen, Pekka Chen-Byerley, S. 10 4 0 0 0 0 3 1 0 .292 0 .300 0 3 0 0 0 .000 Morales, co....
Forbes, Joe 1
Cunningham, Drew 1
Hammer, Dan 2
Cornell, Matt 3 Morales, Garrett -1.000 0 0.5 0 0 0 0 0 3 0 1 19 .000 0 0 16 Cornell, Matt .368 0 0 0 10.5 35 20 88 .170 33

TEAM ATTACK PER GAME Game K E
1 10 9
2 11 4
3 14 7 TA 30 24 Pct .033 34 .206

TOTAL TEAM BLOCKS: 8.5

RYU

GAME SCORES 2 3 TEAM RECORDS Pacific Tigers 28 25 30 23 30 7-16, 5-12 MPSF 17-4, 13-4 MPSF BYU Cougars

PCT A .417 0 -.053 0 13 24 5 2 2 CALA, Yosleyder CHARETTE, Jon. 0 15.0 7.0 14.5 3.5 17.5 2 4 2 3 6 0 0 0 0 0 0 0 0 2 0 0 0 0 6 12 HOLMES, Russell 3 19 526 0 .000 54 .545 1 -.286 0 NEILSON, Rob 0 0 0 0 0 0 0 15 BATISTA, Victor 18 GOMES, Rodrigo 0 0 0 0 2 0 2 0 0 7 1 3 2.0 2 0 0 0 7 0 CONGELLIERE, B.1 0 0 0 0 12 0 105 .000 0 .000 0 0.0 0.0 0.0 0 0 0 1 0 0 0 0 0 0 0 0 0 MUAINA, Shaun ROWLEY, Brian .000 BRECHEISEN, J. .000 0 0.0 EVANS, Taylor 2 SORENSEN, Trent 3 .500 0 .000 0 Totals..... 56 21 .333 56 17 29 0

SA SE RE DIG BS BA BE BHE PTS

TEAM ATTACK PER GAME TΑ Game K E 16 12 39 .103 .514

TOTAL TEAM BLOCKS: 8.5

Site: SMITH FIELDHOUSE (ELAINE MICHAELIS CRT) Date: Mar 31, 2006 Attend: 3206 Time: 1:40 Referees: BURT FULLER, LES CALLES, K. MAETANI,

Match 22

No. 2 BYU vs. No. 15 Pacific • April 1, 2006
Pacific GP K E TA P
2 Hazelett, Mitch 4 1 0 2 . GP K 4 1 4 10 TA PCT A SA SE RE DIG BS BA
2 .500 52 0 2 0 3 0 0
16 .375 0 1 2 0 0 1 2
41 .268 2 1 3 1 2 0 2 BE BHE PTS 1.0 3 0 2 0 3 7 0 0 1 0 0 0 Forbes, Joe 22.0 4.5 9.0 10.5 20 4 7 10 41 9 16 Adamson, Brian 9 9 Adamson, Brian 13 Seppanen, Pekka 14 Chen-Byerley, S. 16 Cornell, Matt 1 Morales, Garrett 4 Gentry, Blake .333 0 .188 0 0 0 0 0 0 0 0 2 23 .130 0 0 0 0 1 19 000 0 0 0 0.0 1.0 0 0 0 8 0 0 1 6 0 0 1 2 0 1 9 0 1 0 0 0 5 Cunningham, Drew 5 11 Baboulidis, And. 4 0.5 -1.000 0 .105 0 0 0 60 32 127 220 55 13 27

TEAM ATTACK PER GAME K 16 TA 30 35 Pct .333 13 29 .138 15 10 33 152

TOTAL TEAM BLOCKS: 6.5

30 4 27 30 GAME SCORES 3 23 30 Pacific Tigers 7-17; 5-13 MPSI BYU Cougars 28

GP K 4 15 4 15 4 15 SA SE RE DIG BS BA PCT BE BHE PTS CALA, Yosleyder 4 CHARETTE, Jon. 4 HOLMES, Russell 4 28 24 20 .357 .417 .700 17.5 17.0 19.0 0 1 0 CALA, Yoslevder 6 3 3 2 2 0 1 0 0 0 0 0 3 0 0 0 0 11 HOLMES, Russ 14 NEILSON, Rob 7 5.5 17.0 10.0 .750 63 0 0 0 4 17 3 12 9 0 2 0 0 71 15 BATISTA, Victor 17 EVANS, Taylor 7 ROWLEY, Brian .588 0 .208 3 .000 1 0 0 2 4 0 5 5 1 0 0 24 0 3 0 1 0.0 9 BRECHEISEN, J. 1 18 GOMES, Rodrigo 2 19 SORENSEN, Trent 3 333 0 0 0 0 1 0 2 0 0 0 0 .000 0 0 1 1 -1.000 0 0 19 121 .430 69 1 Totals.... 20 4 30

E 2 Game K 20 TA Pct .621 29 34 24 34 16 15 .265 20

TOTAL TEAM BLOCKS: 16.0

Site: SMITH FIELDHOUSE (ELAINE MICHAELIS CRT) Date: Apr 01, 2006 Attend: 2034 Time: 2:11
Referees: LES CALLES, BURT FULLER, K. MAETANI, JA,SH

Match 23

No. 2 BYU at No. 7 Long Beach • April 6, 2006 ## BYU GP K E TA PCT GP K E TA PCT 5 19 10 34 .265 4 4 3 15 .067 5 15 11 37 .108 PCT A .265 2 .067 1 SA SE RE DIG BS BA SA SE RE DIG 0 4 0 4 1 2 1 1 2 4 1 8 0 2 0 1 0 0 0 9 2 4 0 4 0 0 3 7 1 1 0 0 CALA, Yoslevder 0 0 21.5 19 10 4 3 15 11 11 3 4 2 13 4 0 0 6 3 0 0 0 0 72 36 0 0 1 2 2 0 0 0 0 5 1 0 7 2 0 0 0 0 CHARETTE, Jon. PEREZ, Ivan 5.5 18.0 .108 2 HOLMES, Russell 5 20 7 21 0 12 0 0 0 3 0 0 0 1 1 0 0 0 16.5 .400 2 0 .286 60 0 .429 1 2 .000 0 0 .250 1 1 .000 0 0 14 NEILSON Rob 0 7.0 15 BATISTA, Victor 7 ROWLEY, Brian 15.0 0.0 ROWLEY, Brian
 EVANS, Taylor 0 7.0 18 GOMES, Rodrigo 4 19 SORENSEN, Trent 5 0 0 0 0.0 Totals.. 146 .247 69 6 19 6 34 15 TEAM ATTACK PER GAME

K 16 Pct .081 Game E 13 TA 37 35 31 29 14 286 19 9 6 7 1 .290 .290 .207 3 4 5

TOTAL TEAM BLOCKS: 12.5

GAME SCORES 2 TEAM RECORDS 31 29 30 26 26 30 22 30 13 18-5 (14-5) 18-9 (11-8)

PCT A .500 52 .182 0 GP K
5 6
3 5
1 0
5 9
5 14
5 21
5 0
5 1
3 0
3 10 ## IRSU E 1 3 2 3 4 7 0 1 0 4 0 0 1 PCT SA SE RE DIG BS BA BE BHE PTS Hildebrand, Tyler Valdez, Francisco 2 10 11 0 0 7 0 3 2 1 7 7 2 0 3 0 4 0 0 2 9.5 6.0 0 10 Shea, Luke -1.000 0 0 0 0 0 1 0 0 0 2 0 0 0.5 15 29 38 .400 1 .345 0 14.5 17.5 13 Liles, Teddy 0 0 2 0 2 0 0 0 0 2 3 3 0 0 0 1 4 0 0 0 0 0 2 4 3 4 .345 0 .368 0 .000 4 17 Budinger, Duncar 24 Tarr, Robert 24.0 Caldwell, Tyler 0 0.0 0 4 0 20 0 0 7 0 1 0 0 0 0 Lotman, Paul Watten, Dustin .000 2 .000 0 5.5 0.0 0 0 4 0 0 Hutton, Norm .300 2 1 0 0 12.0 11 May, Justin 14 Fabry, Daniel 22 Cape, Kevin 1 0 0 0 3 0 0 0 2 2 1 7 5 68 26 136 000 0 0 0.0 .000 0 .000 0 0.0 15 6 Totals.. .309 60 6

TEAM ATTACK PER GAME

Game K E TA Pct

1 12 13 37 -.02 -.027 28 29 24 .250 .310 .583 11 16 0 18 13 .722

TOTAL TEAM BLOCKS: 18.5

Site: Long Beach State (Walter Pyramid) Date: Apr 06, 2006 Attend: 1476 Time: 2:12 Referees: Verna Klubnikin, Scott Hogue

Match 24

PK E 12 6 2 0 8 5 8 2 0 0 14 3 0 0 0 0 3 2 8 4 0 0 555 22 .188 0 .143 1 2 1 3 1 0 1 2 0 4 0 1 0 0 0 0 2 0 2 6 3 8 3 8 0 9 2 8 0 1 0 0 1 1 1 0 0 1 0 0 5 5 3 0 7 1 0 0 0 0 0 0 0 4.5 10.0 12.5 .143 .333 0 40 0 0 0 7 0 0 0 0 0 0 0 0 2 0 0 1.5 17.0 0.0 .000 0 4 0 .440 0 .000 7 .000 0 4 0 0 0 2 0 0 0 2 0 0.0 .100 0 .211 0 .000 0 4.0 11.0 136 13 22 49 5 10

TEAM ATTACK PER GAME Game K E TA Pct Game K 13 6 8 4 26 36 .346 38 .158 36

LBSU

GAME SCORES TEAM RECORDS 28 30 24 30 BYU Cougars Long Beach State 31 29 27 30

SA SE RE DIG BS BA BE BHE PTS
0 5 2 9 1 0 0 0 5.0
7 2 3 0 4 0 2 0 0 6.0
0 0 0 2 0 6 1 0 13.0
2 2 0 4 0 8 0 2 0 0 6.0
0 0 0 2 0 6 1 0 13.0
2 2 0 4 0 2 1 0 14.0
2 4 1 10 0 5 0 0 25.5
0 0 1 111 0 0 0 0 0 0.0
2 0 0 0 0 0 0 0 0 0 0.0
2 0 0 0 0 0 0 0 0 0 0.0
2 0 0 0 0 0 0 0 0 0 0.0
5 10 18 5 49 1 17 2 0 88.5 GP K
4 4
4 3
4 20
4 10
4 11
1 21
0 0
0 0
0 0
0 0
69 30 PCT A SA -.077 2 0 .500 57 2 TA 13 Lotman, Paul Hildebrand, Tyler Hutton, Norm 12 49 .163 1 18 21 48 .444 .381 .271 Liles, Teddy 0 17 Budinger, Duncan 24 Tarr Robert 8 0 0 0 0 0 0 30 Caldwell, Tyler Watten, Dustin .000 0 0 0 0 4 0 0 Valdez, Francisco 4 .000 10 Shea Luke .000 0 65

PCT

TEAM ATTACK PER GAME TA 42 41 K 18 Pct .143 E 12 10 6 2 Game 15 .122 263

TOTAL TEAM BLOCKS: 9.5 Site: Long Beach State (Walter Pyramid)
Date: Apr 07, 2006 Attend: 1459 Time: 1:59 Referees: Kim Pickering, Bob Oshita



```
Match 25
No. 4 BYU at No. 2 Hawai'i • April 14, 2006
                               3 35 27 103 .078 34 4 9 4 20 0
       Totals.....
 TEAM ATTACK PER GAME

        TEAM ATTACK PER GAME

        Game
        K
        E
        TA
        Pct

        1
        9
        12
        31
        -.097

        2
        15
        7
        36
        .222

        3
        11
        8
        36
        .083

 TOTAL TEAM BLOCKS: 5.5
                             1 2 3 TEAM RECORDS
14 21 21 18-7, 14-7 MPSF
 GAME SCORES
 BYU Cougars
                            30 30 30 22-4, 18-3 MPSF
 Hawai`i
                            GP K E TA PCT A SA SE RE DIG BS BA BE BHE PTS 3 14 4 23 .435 0 1 2 1 3 0 2 0 0 16.0 3 13 1 19 .632 1 1 1 0 0 4 0 2 0 0 15.0 3 11 1 19 .526 0 0 2 0 3 1 2 0 0 13.0 3 1 1 0 1 1.000 39 0 3 0 6 0 3 0 0 2.5
    Delgado, Jose
Hakala, Lauri
Carere, Matt
  10 Beckwith, Brian
                             3 5 0 9
3 3 0 4
1 0 0 0
3 0 0 0
                                                          .556 1 0 1
.750 0 2 2
.000 0 0 0
                                                                                                  0 0 0
                                                                                                        2
4
0
0
 16 La Barre, Maulia
                                                                                                                0 0 0
                                                                                                                      0 0 0
     Dante, Dio
Carney, Sean
                                                                                     0 0 1
                                                                                           0 0 9

    Carney, Sear
    Reft, Alfred

       TEAM
       Totals.....
                               3 47 6 75 .547 42 4 11 4 28 1
 TEAM ATTACK PER GAME
            K E TA Pct
14 1 22 .591
16 2 22 .636
17 3 31 .452
 Game
 TOTAL TEAM BLOCKS: 8.5
Site: Honolulu, HI (Stan Sheriff Center)
Date: Apr 14, 2006 Attend: 5414 Time: 1:32
Referees: Ernie Ho, Dickson Chun
 Match 26
No. 4 BYU at No. 2 Hawai'i • April 15, 2006
  TEAM ATTACK PER GAME
            K E TA Pct
18 6 32 .375
16 11 40 .125
18 3 30 .500
19 6 39 .333
9 3 18 .333
 Game
                                    .375
.125
.500
                                      333
 TOTAL TEAM BLOCKS: 11.0
                              1 2
30 26
27 30
                                                  3 TEAM RECORDS
25 30 12 18-8, 14-8 MPSF
30 26 15 23-4, 19-3 MPSF
 GAME SCORES
 BYU Cougars
 Hawai`i
                              GP K E TA
5 15 9 33
5 21 5 40
5 5 6 31
5 2 1 6
5 11 0 13
5 5 1 9
1 0 0 0
4 1 0 1
5 0 0 0
2 2 0 7
                                                         PCT A SA SE RE DIG BS BA BE BHE TS.

.182 1 2 2 2 7 0 3 1 0 18.5

.400 1 1 2 0 3 1 5 1 0 25.5

.032 0 3 1 0 8 0 2 0 0 9.0

.167 54 0 2 0 5 0 3 0 0 3.5

.846 0 1 1 0 0 0 1 5 1 0 15.5
     Delgado, Jose
 8 Hakala Lauri
      Carere, Matt
Beckwith, Brian
 16 La Barre, Maulia
                                                         .846 0 1 1 0 0

.444 0 1 4 0 5

.000 0 0 0 0 2

1.000 1 0 0 0 9

.286 0 0 0 2
 19 Dante, Dio
4 Kalima, Eric
                                                                                                  0
0
0
0
                                                                                                        6
0
0
0
  6 Carney, Sean
11 Reft, Alfred
                                                                                                                              1.0
 13 Bender, Matt
TEAM
                                5
5 62 22 140 .286 57 8 12 9 40 2 25 3 0
       Totals.....
 TEAM ATTACK PER GAME
                            TA Pct
31 .22
31 .22
32 .43
35 .20
11 .45
            K E
13 6
11 4
18 4
15 8
5 0
 Game
                                     .226
.226
.438
                                      .200
 TOTAL TEAM BLOCKS: 14.5
Site: Honolulu, HI (Stan Sheriff Center)
Date: Apr 15, 2006 Attend: 6826 Time: 2:44
```

Referees: Dickson Chun, Dan Hironaka







Jonathan Charette • 6-2 • OPP • Junior • Fullerton, Calif. / Long Beach City College

CHARETTE IN 2006: Recorded 14 kills, six blocks and five digs against Cal State Northridge, Jan. 13 ... had six blocks against Cal State Northridge, Jan. 14 ... hit .429 (6-0-14) against Cal Baptist, Jan. 7 ... had 19 total kills in two matches against UC Santa Barbara ... recorded 13 kills while hitting .429 in a 3-1 win over Pepperdine, Feb. 3 ... had 13 kills, a career-high seven blocks and hit .364 in 3-1 win over USC, Feb. 10 ... had four kills, two blocks and hit .800 in 3-0 win over Stanford, March 4 ... had 12 kills, six digs and four blocks against UC Irvine, March 11 ... had three aces against Ohio State, March 17 ... recorded 12 kills against Rutgers-Newark ... had 15 kills and hit .417 against Pacific, April

BEFORE BYU: Played two years at Long Beach City College ... coached by Randy Totorpe ... named state MVP as a freshman ... named conference MVP as a sophomore ... played at Pearl City High School ... coached by Reid Shigimasa ... named first-team all-league and first-team all-state ... played for the Hawai'i All Stars under Rick Tune one year.


PERSONAL: Born October 1984 in Fullerton, Calif. ... mother is Donna.

2006 Mat	ch-by-Match Statistic	s														
			ATTA	CK			SET	SERVE		PASS	DEF	BLOCK				GEN
Date	Opponent	GP	K	E	TA	Pct	A	SA	SE	RE	DIG	BS	BA	BE	Total	BHE
Jan 6, 2006	Cal Baptist	4	8	5	22	.136	0	0	2	0	3	0	2	1	2	1
Jan 7, 2006	Cal Baptist	3	6	0	14	.429	2	0	5	0	4	0	2	0	2	0
Jan. 13, 2006	Cal State Northridge	4	14	3	30	.367	0	0	4	0	5	0	6	0	6	0
Jan. 14, 2006	Cal State Northridge	4	9	6	26	.115	0	1	2	0	7	0	6	1	6	0
Jan. 20, 2006	UC Santa Barbara	4	10	6	23	.174	0	0	0	0	6	0	2	0	2	0
Jan. 21, 2006	UC Santa Barbara	3	9	2	20	.350	0	1	2	0	3	0	3	0	3	0
Jan. 26, 2006	at UCLA	4	9	1	15	.533	0	1	1	0	2	0	1	0	1	0
Jan. 28, 2006	at UCLA	5	10	6	20	.200	1	3	4	0	3	0	5	3	5	0
Feb. 3, 2006	Pepperdine	4	13	4	21	.429	2	0	1	0	4	0	3	1	3	0
Feb. 4, 2006	Pepperdine	3	9	3	22	.273	0	0	2	0	5	0	2	0	2	0
Feb. 10, 2006	USC	4	13	5	22	.364	0	0	3	0	4	0	7	1	7	0
Feb. 11, 2006	USC	2	4	4	11	.000	0	1	2	0	0	0	0	0	0	0
Feb. 16, 2006	at UC San Diego	2	4	1	8	.375	0	0	3	1	3	0	2	0	2	0
Feb. 18, 2006	at UC San Diego	2	3	2	9	.111	0	0	2	0	1	0	1	0	1	0
Mar. 3, 2006	Stanford	1	2	2	5	.000	0	0	1	0	3	0	0	0	0	0
Mar. 4, 2006	Stanford	1	4	0	5	.800	1	0	0	0	0	0	2	0	2	0
Mar. 10, 2006	at UC Irvine	5	5	3	11	.182	1	0	4	1	3	0	3	1	3	0
Mar. 11, 2006	at UC Irvine	5	12	3	23	.391	1	0	3	0	6	0	4	0	4	0
Mar. 17, 2006	LBSU Tournament (Ohio State)	4	7	7	18	.000	1	3	2	0	3	0	2	1	2	0
Mar. 18, 2006	LBSU Tournament (RutNew.)	3	12	6	23	.261	0	1	2	0	1	0	3	0	3	0
Mar. 31, 2006	Pacific	3	6	7	19	053	0	0	4	0	2	0	2	0	2	0
Apr. 1, 2006	Pacific	4	15	5	24	.417	0	1	3	0	4	0	2	1	2	0
Apr. 6, 2006	Long Beach State	5	4	3	15	.067	1	1	2	1	1	0	1	1	1	0
Apr. 7, 2006	Long Beach State	4	2	0	14	.143	1	1	1	0	3	0	3	0	3	0
Apr. 14, 2006	at Hawai'i	3	6	6	19	.000	0	0	1	0	0	0	1	0	1	0
Apr. 15, 2006	at Hawai'i	2	2	0	4	.500	0	0	1	0	1	0	0	0	0	0
Totals		87	198	90	443	.244	11	14	57	3	77	0	65	12	65	1

2006 Season and Career Highs
Kills
Season: 15 vs. Pacific, 4/1/06
Career: 15 vs. Pacific, 4/1/06
Attempts
Season: 30 vs. CS Northridge, 1/13/06
Career: 30 vs. CS Northridge, 1/13/06
Hitting Percentage
Season: .429 (twice)
Career: .429 (twice)
Digs
Season: 7 vs. CS Northridge, 1/14/06
Career: 7 vs. CS Northridge, 1/14/06
Block Solos
Season: N/A
Career: N/A
Block Assists
Season: 7 vs. USC, 2/10/06
Career: 7 vs. USC, 2/10/06
Total Blocks
Season: 7 vs. USC, 2/10/06
Career: 7 vs. USC, 2/10/06
Aces
Season: 3 (twice)
Career: 3 (twice)

2006 Per Game Averages

Games played: 87 Kills per game: 2.28 Assists per game: 0.13 Service aces per game: 0.16 Digs per game: 0.89 Blocks per game: 0.75



Brian Congelliere • 6-2 • S • Sophomore • Newbury Park, Calif. / St. Louis School

CONGELLIERE IN 2006: Played in one game against Cal Baptist, Jan. 7, and recorded three assists ... had career highs of seven assists and three blocks against USC, Feb. 11 ... had 32 assists and two blocks in win over UC San Diego, Feb. 16 ... had 26 assists in win over UC San Diego, Feb. 18 ... had 28 assists, three kills and four digs in 3-0 win over Stanford, March 4 ... had 14 assists against Ohio State and 10 against Rutgers-Newark in the Long Beach Tournament.

CONGELLIERE IN 2005: Played in five games ... recorded two assists against UC Santa Barbara (Jan. 22) ... registered four assists on the season.

PERSONAL: Born November 1982 ... parents are Joel Congelliere and Charla Fowler ... served a mission for The Church of Jesus Christ of Latter-day Saints in Vera Cruz, Mexico ... brother Rob played for BYU ... enjoys playing the guitar and reading.

Baptist Baptist State Northridge State Northridge Santa Barbara Santa Barbara JCLA JCLA poperdine	GP DNP 1 DNP DNP DNP DNP DNP DNP	ATTA(K)	CK E 0	TA 0	Pct .000	SET A	SERVE SA 0	SE 0	PASS RE 0	DEF DIG	BLOCK BS 0	BA 0	BE 0	Total 0	GEN BHE 0
Baptist Baptist State Northridge State Northridge Santa Barbara Santa Barbara JCLA JCLA poperdine	DNP 1 DNP DNP DNP DNP DNP DNP DNP DNP DNP														
Baptist State Northridge State Northridge Santa Barbara Santa Barbara JCLA JCLA Joperdine peerdine	1 DNP DNP DNP DNP DNP DNP DNP	0	0	0	.000	3	0	0	0	0	0	0	0	0	0
State Northridge State Northridge Santa Barbara Santa Barbara JCLA JCLA poperdine pperdine	DNP DNP DNP DNP DNP DNP DNP	0	0	0	.000	3	0	0	0	0	0	0	0	0	0
State Northridge Santa Barbara Santa Barbara JCLA JCLA JOCHA Upperdine Upperdine	DNP DNP DNP DNP DNP DNP														
Santa Barbara Santa Barbara JCLA JCLA perdine perdine	DNP DNP DNP DNP DNP														
Santa Barbara JCLA JCLA perdine perdine	DNP DNP DNP DNP														
JCLA JCLA operdine operdine	DNP DNP DNP														
JCLA operdine operdine	DNP DNP														
pperdine pperdine	DNP														
pperdine															
1	W- 1 TW														
	DNP														
C	DNP														
С	1	0	0	0	.000	7	0	0	0	0	0	3	1	3	0
JC San Diego	2	1	0	1	1.000	32	0	3	0	1	0	2	0	2	0
JC San Diego	3	0	0	2	.000	26	0	1	0	0	0	3	0	3	2
nford	2	0	0	0	.000	7	0	0	0	2	0	0	0	0	0
nford	3	3	0	5	.600	28	1	1	0	4	0	1	0	1	2
JC Irvine	DNP														
JC Irvine	DNP														
SU Tournament (Ohio State)	2	0	0	1	.000	14	0	0	0	1	0	0	0	0	1
SU Tournament (RutNew.)	1	0	0	0	.000	10	0	0	0	1	0	0	0	0	1
ific	1	0	0	0	.000	0	0	0	0	0	0	0	0	0	0
ific	DNP														
ng Beach State	DNP														
ng Beach State	1	0	0	0	.000	7	0	0	0	0	0	0	0	0	0
	2	0	0	0	.000	6	0	0	0	1	0	1	0	1	0
ławai'i	DNP														
	19	4	0	9	.444	140	1	5	0	10	0	10	1	10	6
C J J n n J J Si si si si si si si si	IC San Diego IC San Diego IC San Diego Iford Iford IC Irvine IC Irvine U Tournament (Ohio State) U Tournament (RutNew.) Iffic Iffic Ig Beach State	perdine DNP C DNP C 1 C 1 C San Diego 2 C San Diego 3 Inford 2 Inford 3 C Irvine DNP U Tournament (Ohio State) 2 U Tournament (RutNew.) 1 Infic DNP g Beach State DNP g Beach State 1 Iawai'i 2	perdine DNP	perdine DNP DNP C 1 0 0 0 C San Diego 2 1 0 0 C San Diego 3 0 0 Offord 2 0 0 Offord 3 3 0 C Irvine DNP U Tournament (Ohio State) 2 0 0 U Tournament (RutNew.) 1 0 0 Offic DNP g Beach State DNP g Beach State DNP g Beach State 1 0 0 Lawarii DNP	Perdine	perdine DNP DNP C 1 0 0 0 0 0 0 000 C San Diego 2 1 0 0 0 2 .000 G San Diego 3 0 0 2 .000 Inford 2 0 0 0 0 .000 Inford 3 3 0 5 5 .600 C Irvine DNP U Tournament (Ohio State) 2 0 0 1 .000 UT Tournament (RutNew.) 1 0 0 0 .000 Inford 1 0 0 0 .000 Inford 2 0 0 0 0 .000 Inford 2 0 0 0 0 .000 Inford 0 0 0 0 0 0 .000 Inford 0 0 0 0 0 0 0 .000 Inford 0 0 0 0 0 0 0 .000 Inford 0 0 0 0 0 0 0 0 0 0 0 0 0 0 0 0 0 0 0	perdine DNP	perdine DNP	Perdine	Perdine	Perdine	perdine DNP	perdine DNP	Perdine DNP	perdine DNP

2006 Season and Career Highs Kills Season: 3 vs. Stanford, 3/4/06 Career: 3 vs. Stanford, 3/4/06 Hitting Percentage Season: 1.000 at UC San Diego, 2/16/06 Career: 1.000 at UC San Diego, 2/16/06 Assists Season: 32 at UC San Diego, 2/16/06 Oigs Season: 32 at UC San Diego, 2/16/06 Digs Season: 4 vs. Stanford, 3/4/06 Career: 32 at UC San Diego, 2/16/06 Block Solos Season: N/A Career: N/A Block Assists Season: 3 (twice) Career: N/A

2006 Per Game Averages

Games played: 19 Kills per game: 0.21 Assists per game: 7.37 Service aces per game: 0.05 Digs per game: 0.53 Blocks per game: 0.53





Brian Rowley • 6-0 • LIB • Senior • San Diego, Calif. / Mt. Carmel HS

ROWLEY IN 2006: Had 11 digs against Cal Baptist, Jan. 6, and Cal State Northridge, Jan. 14 ... did not record a return error in the first three matches of the season ... totaled nine digs and three assists in two wins over UC Santa Barbara ... had seven digs against UCLA, Jan. 28 ... recorded eight digs in a 3-1 win over Pepperdine, Feb. 3 ... had 14 digs in 3-1 win against USC, Feb. 10 ... set career high and tied BYU rally scoring record with 16 digs in win over USC, Feb. 11 ... had nine digs and three assists in 3-0 win over Stanford, March 4 ... had seven digs in 3-0 win over Pacific, March 31 ... had nine digs against Long Beach State, April 7 ... had 15 digs at Hawai'i, April 15.

ROWLEY IN 2005: Played in all 30 matches and 109 of 111 games ... led the team in digs with 206 and a 1.89 average ... is second at BYU for most digs in a rally-scoring season ... had 10-or-more digs seven times ... recorded a career-high 14 at USC, March 4, and at Stanford, April 15 ... registered 12 digs in BYU's MPSF Tournament quarterfinal match against UC Santa Barbara, April 23 ... added two kills and 25 assists ... had just 26 return errors, less than one per match and third best in the MPSF.

PERSONAL: Born in Provo, Utah on April 16, 1981 ... parents are Thomas and JoLynn Rowley ... married to the former DeLana Earl ... they have a daughter, Madelyn ... served a mission for The Church of Jesus Christ of Latter-day Saints to Salta, Argentina ... graduated in civil engineering ... started playing volleyball in middle school with mother and friends ... enjoys beach volleyball, surfing and computer programming ... recipient of the Edwin S. Hinckley Scholarship at BYU.

2006 Mat	ch-by-Match Statist	ics														
			ATT	ACK			SET	SERVI	Е	PASS	DEF	BLOCK				GEN
Date	Opponent	GP	K	E	TA	Pct	A	SA	SE	RE	DIG	BS	BA	BE	Total	BHE
Jan 6, 2006	Cal Baptist	4	0	0	0	.000	1	0	0	0	11	0	0	0	0	0
Jan 7, 2006	Cal Baptist	3	0	0	0	.000	1	0	0	0	4	0	0	0	0	0
Jan. 13, 2006	Cal State Northridge	4	0	0	0	.000	1	0	0	0	8	0	0	0	0	0
Jan. 14, 2006	Cal State Northridge	4	0	2	2	-1.000	1	0	0	4	11	0	0	0	0	0
Jan. 20, 2006	UC Santa Barbara	4	0	0	0	.000	3	0	0	1	5	0	0	0	0	0
Jan. 21, 2006	UC Santa Barbara	3	0	0	0	.000	0	0	0	1	4	0	0	0	0	0
Jan. 26, 2006	at UCLA	4	0	0	0	.000	2	0	0	2	5	0	0	0	0	0
Jan. 28, 2006	at UCLA	5	0	0	0	.000	0	0	0	4	7	0	0	0	0	0
Feb. 3, 2006	Pepperdine	4	0	0	0	.000	0	0	0	0	8	0	0	0	0	0
Feb. 4, 2006	Pepperdine	2	0	1	1	-1.000	1	0	0	0	4	0	0	0	0	0
Feb. 10, 2006	USC	4	1	0	1	1.000	0	0	0	1	14	0	0	0	0	0
Feb. 11, 2006	USC	5	0	0	0	.000	3	0	0	0	16	0	0	0	0	0
Feb. 16, 2006	at UC San Diego	3	1	1	2	.000	1	0	1	0	4	0	0	0	0	0
Feb. 18, 2006	at UC San Diego	2	0	0	0	.000	0	0	0	1	4	0	0	0	0	0
Mar. 3, 2006	Stanford	2	0	0	0	.000	0	0	0	0	2	0	0	0	0	0
Mar. 4, 2006	Stanford	3	0	0	0	.000	3	0	0	2	9	0	0	0	0	0
Mar. 10, 2006	at UC Irvine	5	0	0	0	.000	0	0	0	3	8	0	0	0	0	0
Mar. 11, 2006	at UC Irvine	1	0	0	0	.000	0	0	0	0	0	0	0	0	0	0
Mar. 17, 2006	LBSU Tournament (Ohio Sta	te) DNP														
Mar. 18, 2006	LBSU Tournament (RutNev	v.) DNP														
Mar. 31, 2006	Pacific	3	0	0	0	.000	1	0	0	2	7	0	0	0	0	0
Apr. 1, 2006	Pacific	4	0	0	0	.000	1	0	0	3	5	0	0	0	0	0
Apr. 6, 2006	Long Beach State	5	0	0	0	.000	0	0	0	3	7	0	0	0	0	0
Apr. 7, 2006	Long Beach State	4	0	0	0	.000	0	0	0	2	9	0	0	0	0	0
Apr. 14, 2006	at Hawai'i	3	0	0	0	.000	0	0	0	0	6	0	0	0	0	0
Apr. 15, 2006	at Hawai'i	5	0	0	0	.000	0	0	0	2	15	0	0	0	0	0
Totals		86	2	4	6	333	19	0	1	32	173	0	0	0	0	0

2006 Season and Career Highs
Kills
Season: 1 (twice)
Career: 1 (four times)
Attempts
Season: 2 (twice)
Career: 2 (twice)
Hitting Percentage
Season: 1.000 vs. USC, 2/10/06
Career: 1.000 (three times)
Digs
Season: 16 vs. USC, 2/10/06
Career: 16 vs. USC, 2/10/06
Assists
Season: 3 (three times)
Career: 3 (three times)
Block Assists
Season: N/A
Career: N/A
Total Blocks
Season: N/A
Career: N/A
Aces
Season: N/A
Career: N/A

2006 Per Game Averages

Games played: 86 Kills per game: 0.02 Assists per game: 0.22 Service aces per game: 0.00 Digs per game: 2.01 Blocks per game: 0.00



Ivan Perez • 6-4 • OH • Sophomore • Mayaguez, Puerto Rico / Colegio San Benito

PEREZ IN 2006: Set a season high with 23 kills against UC Santa Barbara, Jan. 20 ... hit a season-high. 571 against Santa Barbara, Jan. 21 ... has registered 21 kills on four occasions ... had nine digs and seven blocks against Cal State Northridge, Jan. 13 ... seven blocks against CS Northridge, Jan. 13 ... seven blocks against CS Northridge, Jan. 13 ... seven blocks against UCIA ... had 21 kills and 11 digs against Pepperdtine, Feb. 3 ... recorded IO kills, four digs and three blocks while hitting, 467 against and 10 ... tied career high with seven blocks against UC I vine, March 10 ... had 17 kills and tied a career high with three aces against UC I vine, March 11 ... had 18 kills, 10 digs and five blocks against UCI vine, March 11 ... had 18 kills, 10 digs and five blocks against UCI vine, March 11 ... had 18 kills, 10 digs and five blocks against UCI vine, March 11 ... had 18 kills, 10 digs and five blocks against UCI vine, March 11 ... had 18 kills, 10 digs and five blocks against UCI vine, March 11 ... had 18 kills, 10 digs and five blocks against UCI vine, March 11 ... had 18 kills, 10 digs and five blocks against UCI vine, March 11 ... had 18 kills, 10 digs and five blocks against UCI vine, March 11 ... had 18 kills, 10 digs and five blocks against UCI vine, March 11 ... had 18 kills, 10 digs and five blocks against UCI vine, March 11 ... had 18 kills, 10 digs and five blocks against UCI vine, March 11 ... had 18 kills, 10 digs and five blocks against UCI vine, March 11 ... had 18 kills, 10 digs and five blocks against UCI vine, March 11 ... had 18 kills, 10 digs and five blocks against UCI vine, March 11 ... had 18 kills, 10 digs and five blocks against UCI vine, March 11 ... had 18 kills, 10 digs and five blocks against UCI vine, March 11 ... had 18 kills, 10 digs and five blocks against UCI vine, March 11 ... had 18 kills, 10 digs and five blocks against UCI vine, March 11 ... had 18 kills, 10 digs and five blocks against UCI vine, March 11 ... had 18 kills, 10 digs and five blocks against UCI vine,

PEREZ IN 2005: Named a second-team All-American by the AVCA and Asics, the highest national honor for a BYU freshman ... earned All-MPSF Second Team honors, the highest league honor for a BYU freshman ... set the BYU record for most kills by a freshman with 382 ... finished first on the team averaging 3.78 kills per game ... hit .331 on the season, a BYU record for freshman outside hitters ... was named MPSF Player of the Week for his efforts against Hawa'i, March 18 and 19 when he recorded 32 kills in back-to-back sweeps of the Warriors ... registered a career-high 25 kills while hitting .526 in a win over Long Beach State, March 26 ... had 24 kills against Pacific, March 12, the for third most in a four-game BYU rally-scoring match ... hit a career-high .588 and recorded nine digs against Pacific, March 12 ... recorded a career-high 13 digs to go along with 17 kills at UC Santa Barbara, Jan. 21.

PERSONAL: Born February 1985 in Mayaguez, Puerto Rico ... majoring in electrical engineering ... started playing basketball and volleyball coach asked him to play ... enjoys dancing and listening to Puerto Rican music.

			ATTA	CV			SET	SERV	7	PASS	DEF	BLOCK				GEN
Date	Opponent	GP	K	E	TA	Pct	A	SA	SE	RE	DIG	BS	BA	BE	Total	BHE
an 6, 2006	Cal Baptist	4	21	5	42	.381	2	0	3	0	7	0	3	0	3	0
an 7, 2006	Cal Baptist	3	12	6	24	.250	0	1	3	0	6	0	2	0	2	0
an. 13, 2006	Cal State Northridge	4	10	9	31	.032	1	0	5	0	9	0	7	0	7	0
an. 14, 2006	Cal State Northridge	4	21	5	38	.421	0	0	1	0	4	0	1	0	1	0
an. 20, 2006	UC Santa Barbara	4	23	6	36	.472	1	0	2	0	6	0	4	0	4	0
an. 21, 2006	UC Santa Barbara	3	19	3	28	.571	1	0	2	0	3	0	3	0	3	0
an. 26, 2006	at UCLA	4	21	4	34	.500	2	0	5	0	3	0	3	0	3	0
an. 28, 2006	at UCLA	5	20	8	41	.293	3	1	3	2	8	0	3	1	3	0
Feb. 3, 2006	Pepperdine	4	21	8	38	.342	0	0	4	0	11	0	4	1	4	1
Feb. 4, 2006	Pepperdine	2	7	5	17	.118	0	0	3	0	5	0	1	1	1	0
Feb. 10, 2006	USC	4	11	9	27	.074	1	1	2	1	6	0	1	0	1	0
eb. 11, 2006	USC	2	4	5	12	083	0	0	2	0	1	0	1	0	1	0
eb. 16, 2006	at UC San Diego	2	4	0	6	.667	1	0	1	0	6	0	2	0	2	0
Feb. 18, 2006	at UC San Diego	2	6	5	12	.083	0	0	4	0	2	0	1	0	1	0
Mar. 3, 2006	Stanford	3	10	3	15	.467	1	1	4	1	4	0	3	0	3	0
Mar. 4, 2006	Stanford	2	6	4	11	.182	1	0	3	0	4	0	0	1	0	0
Mar. 10, 2006	at UC Irvine	5	14	7	41	.171	2	0	1	2	6	0	7	0	7	0
Aar. 11, 2006	at UC Irvine	5	17	7	38	.263	0	3	5	0	2	1	2	0	3	0
Mar. 17, 2006	LBSU Tournament (Ohio State)	4	18	6	32	.375	3	1	2	2	10	0	5	1	5	0
Mar. 18, 2006	LBSU Tournament (RutNew.)	2	5	1	12	.333	1	0	2	0	5	0	1	0	1	0
Mar. 31, 2006	Pacific	DNP														
Apr. 1, 2006	Pacific	DNP														
Apr. 6, 2006	Long Beach State	5	15	11	37	.108	2	2	4	1	8	1	0	1	1	0
Apr. 7, 2006	Long Beach State	4	8	5	18	.167	1	2	3	1	8	0	0	0	0	0
Apr. 14, 2006	at Hawai'i	3	8	4	17	.235	0	0	0	1	1	0	2	1	2	0
Apr. 15, 2006	at Hawai'i	5	16	9	36	.194	1	2	5	2	8	0	3	0	3	0
Totals		85	317	135	643	.283	24	14	69	13	133	2	59	7	61	1

2006 Season and Career Highs

2006 Per Game Averages

Games played: 85 Kills per game: 3.73 Assists per game: 0.28 Service aces per game: 0.16 Digs per game: 1.56 Blocks per game: 0.72





Russell Holmes • 6-8 • MB • Sophomore • Fountain Valley, Calif. / Fountain Valley HS

HOLMES IN 2006: Set a career high with 12 blocks against Cal State Northridge, Jan. 13, ranking second in school history for most blocks in a match since the rally scoring era began in 2001 ... had 11 kills against Cal State Northridge, Jan. 13 ... hit. 692 and had nine kills and eight blocks against Cal State Northridge, Jan. 14 ... totaled 18 kills and eight blocks in two matches against UC Santa Barbara ... had 11 kills against UCLA, Jan. 26 ... had seven blocks in both matches against UCLA ... hit. 615 and had 10 kills and five digs against Pepperdine, Feb. 4 ... had 12 kills, seven blocks, four digs and hit. 526 in 3-1 win over USC, Feb. 10 ... had eight kills and five dight kills and five blocks in 3-2 win over USC, Feb. 11 ... averaged 2.83 kills and 2.00 blocks per game in two wins over UC San Diego, Feb. 16 and 18 ... had a season-high 13 kills and five blocks per game in two wins over Stanford ... had 10 kills and four blocks against Ohio State, March 17 ... averaged 3.86 kills, 1.71 blocks per game and hit .615 in two matches against Pacific ... had a career-high 15 kills against Pacific, April 1 ... had 17 total blocks in two matches against Long Beach State.

HOLMES IN 2005: Played in 30 matches and appeared in 98 games ... started 13 matches ... recorded 107 kills while hitting .368 ... totaled 67 blocks ... had a career-high 14 kills against Penn State, Jan. 6 ... provided a big lift off the bench in a win over Long Beach State, March 26, tallying four kills, three digs and four blocks ... had a career-best five blocks on five different occasions ... had 10 kills and seven blocks against UC Irvine, March 10 ... recorded eight kills and eight blocks against UC Irvine, March 11.

PERSONAL: Born July 1982 in Anaheim, Calif. ... parents are Mark and Tami Holmes ... married to Julie Holmes May 14, 2005 ... served a mission for The Church of Jesus Christ of Latter-day Saints to London, England ... started playing volleyball as a junior in high school with friends ... enjoys beach volleyball, surfing and snowboarding ... an Eagle Scout.

2006 Mat	ch-by-Match Statistic	S														
			ATTA	.CK			SET	SERVI	E	PASS	DEF	BLOCK				GEN
Date	Opponent	GP	K	E	TA	Pct	A	SA	SE	RE	DIG	BS	BA	BE	Total	BHE
Jan 6, 2006	Cal Baptist	4	6	3	14	.214	2	0	1	0	4	1	4	0	5	0
Jan 7, 2006	Cal Baptist	3	8	1	13	.538	0	0	1	0	0	0	3	1	3	0
Jan. 13, 2006	Cal State Northridge	4	11	1	18	.556	1	1	0	0	0	2	10	1	12	0
Jan. 14, 2006	Cal State Northridge	4	9	0	13	.692	0	1	0	0	3	0	8	0	8	0
Jan. 20, 2006	UC Santa Barbara	4	9	2	16	.438	0	0	0	0	0	0	4	1	4	0
Jan. 21, 2006	UC Santa Barbara	3	7	2	14	.357	2	0	1	0	2	0	4	1	4	0
Jan. 26, 2006	at UCLA	4	11	6	20	.250	0	0	4	0	2	0	7	1	7	0
Jan. 28, 2006	at UCLA	5	7	3	15	.267	0	0	2	1	2	1	6	0	7	0
Feb. 3, 2006	Pepperdine	4	8	3	19	.263	0	0	1	0	5	1	5	0	6	1
Feb. 4, 2006	Pepperdine	3	10	2	13	.615	1	0	2	0	5	0	1	0	1	0
Feb. 10, 2006	USC	4	12	2	19	.526	0	1	2	0	4	0	7	1	7	0
Feb. 11, 2006	USC	5	8	1	15	.467	0	0	3	0	0	0	5	0	5	0
Feb. 16, 2006	at UC San Diego	3	8	1	9	.778	1	0	3	0	1	0	5	0	5	0
Feb. 18, 2006	at UC San Diego	3	9	2	16	.438	0	0	6	0	1	1	6	0	7	0
Mar. 3, 2006	Stanford	3	10	1	15	.600	1	2	4	0	1	0	4	0	4	0
Mar. 4, 2006	Stanford	3	13	1	15	.800	1	0	3	0	0	0	3	0	3	0
Mar. 10, 2006	at UC Irvine	5	10	4	26	.231	0	0	5	0	2	0	7	1	7	0
Mar. 11, 2006	at UC Irvine	5	8	2	13	.462	2	0	3	0	1	0	8	0	8	0
Mar. 17, 2006	LBSU Tournament (Ohio State)	4	10	3	15	.467	0	0	1	0	2	0	4	1	4	0
Mar. 18, 2006	LBSU Tournament (RutNew.)	3	6	1	8	.625	1	1	1	0	2	1	1	0	2	0
Mar. 31, 2006	Pacific	3	12	2	19	.526	0	0	2	0	2	0	5	0	5	0
Apr. 1, 2006	Pacific	4	15	1	20	.700	1	0	3	0	0	1	6	1	7	0
Apr. 6, 2006	Long Beach State	5	11	3	20	.400	2	0	2	0	1	2	7	0	9	0
Apr. 7, 2006	Long Beach State	4	8	2	18	.333	0	0	1	0	3	1	7	0	8	0
Apr. 14, 2006	at Hawai'i	3	6	0	12	.500	1	0	1	0	1	0	3	0	3	0
Apr. 15, 2006	at Hawai'i	5	11	3	21	.381	1	0	4	0	1	1	4	0	5	0
Totals		100	243	52	416	.459	17	6	56	1	45	12	134	9	146	1

2006 Season and Career Highs
Kills
Season: 15 vs. Pacific, 4/1/06
Career: 15 vs. Pacific, 4/1/06
Attempts
Season: 26 at UC Irvine, 3/10/06
Career: 30 vs. Penn State, 1/6/05
Hitting Percentage
Season: .800 vs. Stanford, 3/4/06
Career: .818 at UCSB, 1/21/05
Digs
Season: 5 (twice)
Career: 5 (twice)
Block Solos
Season: 2 (twice)
Career: 3 at UCSB, 1/22/05
Block Assists
Season: 10 vs. CS Northridge, 1/13/06
Career: 10 vs. CS Northridge, 1/13/06
Total Blocks
Season: 12 vs. CS Northridge, 1/13/06
Career: 12 vs. CS Northridge, 1/13/06
Aces
Season: 2 vs. Stanford, 3/4/06
Career: 2 (twice)

2006 Per Game Averages

Games played: 100 Kills per game: 2.43 Assists per game: 0.17 Service aces per game: 0.06 Digs per game: 0.45 Blocks per game: 1.46



Rob Neilson • 6-4 • S • Senior • Pacific Palisades, Calif. / Pacific Palisades Charter

NELSON IN 2006: Recorded 65 assists against Cal State Northridge, Jan. 14 ... set a career high with 10 digs versus Cal State Northridge, Jan. 14 ... had season-highs of 66 assists and five kills while setting BYU to a .443 hitting percentage against UC Santa Barbara, Jan. 20 ... had 54 assists, eight digs and five blocks in 3-1 win over UCLA, Jan. 26 ... had 110 assists in two matches against Pepperdine ... set BYU to a .855 hitting percentage in 3-2 win over USC, Feb. 11 ... also had 56 assists, four kills and hit 1.000 in 3-2 win over USC ... had 38 assists and set BYU to a .537 hitting percentage against Stanford, March 4 ... had a career-high 71 assists and eight digs against UC Irvine, March 10 ... recorded 57 assists, nine dight olicy blocks versus UC Irvine, March 11 ... averaged 16.71 assists and set team to a .385 hitting percentage in two wins over Pacific ... had two block solos against Long Beach, April 6 ... totaled 17 digs in two matches against Long Beach State.

NELSON IN 2005: Earned All-MPSF Honorable Mention status ... named Academic All-MPSF ... was named the USA Today/AVCA National Player of the Week for his play against Hawai'i, March 18 and 19 ... recorded 1,467 assists, the sixth most in BYU history and fourth most during the rally-scoring era ... his 19 block solos rank fifth all-time at BYU for most in one season ... recorded a career-high 68 assists against Penn State, Jan. 6 and against UC Santa Barbara, April 23 ... had 37 assists, eight digs and seven blocks in a three-game victory over Hawai'i, March 19 ... set career highs in blocks in back-to-back matches against Hawai'i, March 18 and 19 with seven the first night and nine the next ... hit .340 while recording 85 kills ... had 137 digs and 98 blocks on the season for averages of 1.23 and 0.88.

PERSONAL: Born October 1980 in Whittier, Calif. ... parents are Margaret and Robert Neilson ... the youngest of five children ... served a mission for The Church of Jesus Christ of Latter-day Saints in Croatia ... sister Kari played soccer at BYU in the mid 1990s ... enjoys all sports including tennis, basketball and homerun derby ... neuroscience major.

2006 Mat	ch-by-Match Statistic	es														
			ATTA	ACK			SET	SERV	E	PASS	DEF	BLOCK				GEN
Date	Opponent	GP	K	E	TA	Pct	A	SA	SE	RE	DIG	BS	BA	BE	Total	BHE
Jan 6, 2006	CBU LANCERS	4	3	1	5	.400	54	0	1	0	9	0	5	0	5	0
Jan 7, 2006	CBU LANCERS	3	1	0	2	.500	41	0	1	0	9	0	1	1	1	1
Jan. 13, 2006	Cal State Northridge	4	3	1	4	.500	49	0	2	0	4	2	3	0	5	1
Jan. 14, 2006	Cal State Northridge	4	0	1	4	250	65	0	1	0	10	1	4	0	5	0
Jan. 20, 2006	UC Santa Barbara	4	5	0	5	1.000	66	0	0	0	7	0	1	0	1	0
Jan. 21, 2006	UC Santa Barbara	3	1	0	3	.333	43	0	0	0	6	0	0	0	0	1
Jan. 26, 2006	at UCLA	4	2	1	3	.333	54	0	3	0	8	0	5	1	5	0
Jan. 28, 2006	at UCLA	5	2	1	3	.333	52	0	2	0	5	0	3	0	3	0
Feb. 3, 2006	Pepperdine	4	1	1	2	.000	60	0	0	0	3	0	1	0	1	0
Feb. 4, 2006	Pepperdine	3	2	1	3	.333	50	0	1	0	5	1	1	3	2	0
Feb. 10, 2006	USC	4	0	2	4	500	58	0	1	0	4	0	3	0	3	0
Feb. 11, 2006	USC	5	4	0	4	1.000	56	0	2	0	3	0	3	0	3	0
Feb. 16, 2006	at UC San Diego	DNP														
Feb. 18, 2006	at UC San Diego	DNP														
Mar. 3, 2006	Stanford	3	2	1	5	.200	38	0	0	0	1	0	1	0	1	0
Mar. 4, 2006	Stanford	1	1	0	1	1.000	12	0	0	0	2	0	0	0	0	0
Mar. 10, 2006	at UC Irvine	5	3	0	5	.600	71	0	0	0	8	1	3	0	4	1
Mar. 11, 2006	at UC Irvine	5	3	1	6	.333	57	1	0	0	9	0	6	0	6	1
Mar. 17, 2006	LBSU Tournament (Ohio State)) 4	2	1	3	.333	39	0	0	0	5	0	0	0	0	0
Mar. 18, 2006	LBSU Tournament (RutNew.)	2	2	0	2	1.000	27	0	0	0	3	0	2	0	2	0
Mar. 31, 2006	Pacific	3	1	1	2	.000	54	2	3	0	8	0	1	0	1	0
Apr. 1, 2006	Pacific	4	3	0	4	.750	63	0	3	0	7	1	3	0	4	1
Apr. 6, 2006	Long Beach State	5	4	2	7	.286	60	0	0	0	9	2	2	1	4	0
Apr. 7, 2006	Long Beach State	4	0	0	0	.000	40	0	0	0	8	1	1	0	2	0
Apr. 14, 2006	at Hawai'i	3	0	1	3	333	24	0	1	0	6	0	1	0	1	1
Apr. 15, 2006	at Hawai'i	5	2	0	3	.667	69	0	0	0	8	0	2	0	2	0
Totals		91	47	16	83	.373	1202	3	22	0	148	9	52	6	61	7
iotais		91	4/	10	0.3	.3/3	1202	3		U	148	9	32	0	01	

2006 Season and Career Highs Season: 5 vs. UC Santa Barbara, 1/20/06 Career: 7 vs. Penn State, 1/6/05 Hitting Percentage Season: 1.000 (three times) Career: 1.000 (three times) Assists Season: 71 at UC Irvine. 3/10/06 Career: 71 at UC Irvine, 3/10/06 Digs Season: 10 vs. CS Northridge, 1/14/06 Career: 10 vs. CS Northridge, 1/14/06 Block Solos Season: 2 (twice) Career: 2 (five times) Block Assists Season: 6 at UC Irvine, 3/10/06 Career: 8 vs. Hawai'i, 3/19/05 Total Blocks Season: 6 at UC Irvine, 3/10/06 Career: 9 vs. Hawai'i, 3/19/05 Aces Season: 2 vs. Pacific, 3/31/06 Career: 3 at UCSB, 1/21/05

2006 Per Game Averages

Games played: 91 Kills per game: 0.52 Assists per game: 13.21 Digs per game: 1.63 Blocks per game: 0.67





Victor Batista • 6-6 • MB • Senior • Tamayo, Dominican Rep. / Maria Antonio Gomez HS

BATISTA IN 2006: Had a season-high 18 kills against Cal State Northridge, Jan. 14 ... tied career-high of nine blocks against Cal State Northridge, Jan. 13 ... hit .562 against Cal Baptist, Jan. 7 ... had 14 kills and hit a season-best .571 against UC Santa Barbara, Jan. 20 ... had nine kills, four aces and four blocks in 3-1 win over UCLA, Jan. 26 ... had 10 kills and five blocks in 3-1 win over USC, Feb. 10 ... had eight kills and hit. 889 in 3-0 win against Stanford, March 3 ... had 13 blocks and a career-high 10 blocks against UC Irvine, March 10 ... had 15 kills and hit .545 against Pacific, March 31 ... had 12 kills, five digs and eight blocks against Pacific, April 1.

BATISTA IN 2005: Earned All-MPSF Second Team honors as an outside hitter ... recorded 10-or-more kills in 22 matches ... had 20-or-more kills in four matches ... was first on the team in total kills with 388 and second in kills per game at 3.53 ... led the team with 38 service aces while averaging 0.35 per game ... his 0.39 aces per game in league play were eighth in the MPSF ... ranks fifth all-time for aces in a season at BYU, third since rally scoring was started in 2001 ... posted a career-high and BYU rally-scoring record for kills in a three-game match with 23 against UC Santa Barbara, Jan. 22 ... hit .656 (23-2-32) in that match ... set a career-high in digs with nine versus Cal Baptist, Jan. 14 ... hit .316, added 108 digs, 97 total blocks and 27 assists while playing in 110 games and 30 matches.

PERSONAL: Born in Tamayo, Dominican Republic ... son of Ramona Lemos ... married to Nikki ... majoring in computer science ... started playing volleyball in his hometown ... enjoys

2006 Ma	tch-by-Match Statisti	CS														
			ATTA	CK			SET	SERV	E	PASS	DEF	BLOCK				GEN
Date	Opponent	GP	K	E	TA	Pct	A	SA	SE	RE	DIG	BS	BA	BE	Total	BHE
Jan 06, 2006	Cal Baptist	4	10	2	19	.421	1	2	5	0	2	0	7	1	7	0
Jan 07, 2006	Cal Baptist	3	9	0	16	.562	1	0	4	1	2	0	3	0	3	1
Jan. 13, 2006	Cal State Northridge	4	7	2	11	.455	1	0	5	0	3	1	8	2	9	0
Jan. 14, 2006	Cal State Northridge	4	18	5	28	.464	1	1	3	0	1	1	4	3	5	0
Jan. 20, 2006	UC Santa Barbara	4	14	2	21	.571	2	1	5	0	3	0	4	0	4	0
Jan. 21, 2006	UC Santa Barbara	3	8	3	22	.227	2	1	3	0	5	0	6	1	6	0
Jan. 26, 2006	at UCLA	4	9	1	17	.471	1	4	2	1	3	0	4	0	4	0
Jan. 28, 2006	at UCLA	5	11	3	24	.333	2	1	5	0	3	0	4	1	4	0
Feb. 3, 2006	Pepperdine	4	7	3	15	.267	2	2	3	0	3	0	3	0	3	0
Feb. 4, 2006	Pepperdine	3	7	5	18	.111	1	0	4	0	2	1	2	2	3	0
Feb. 10, 2006	USC	4	10	2	21	.381	1	0	4	0	1	0	5	2	5	0
Feb. 11, 2006	USC	5	6	1	14	.357	3	0	7	0	1	0	5	5	5	0
Feb. 16, 2006	at UC San Diego	2	5	0	8	.625	2	0	2	0	1	1	0	0	1	0
Feb. 18, 2006	at UC San Diego	2	4	1	7	.429	0	0	1	0	2	0	3	0	3	1
Mar. 3, 2006	Stanford	3	8	0	9	.889	0	1	4	0	2	0	0	0	0	0
Mar. 4, 2006	Stanford	3	3	0	4	.750	1	0	0	0	0	0	1	0	1	0
Mar. 10, 2006	at UC Irvine	5	13	4	21	.429	1	0	3	0	2	0	10	1	10	0
Mar. 11, 2006	at UC Irvine	5	6	3	14	.214	1	2	6	0	1	0	8	3	8	0
Mar. 17, 2006	LBSU Tournament (Ohio State)	4	10	5	20	.250	3	2	5	0	2	0	4	2	4	0
Mar. 18, 2006	LBSU Tournament (RutNew.)	2	3	1	8	.250	0	0	2	0	0	1	4	0	5	0
Mar. 31, 2006	Pacific	3	15	3	22	.545	1	1	6	0	0	0	3	2	3	0
Apr. 1, 2006	Pacific	4	12	2	17	.588	0	0	2	0	5	2	6	1	8	0
Apr. 6, 2006	Long Beach State	5	13	4	21	.429	1	2	4	0	4	0	0	1	0	0
Apr. 7, 2006	Long Beach State	4	14	3	25	.440	0	0	4	0	0	1	4	0	5	0
Apr. 14, 2006	at Hawai'i	3	5	3	14	.143	1	1	1	0	2	0	1	1	1	0
Apr. 15, 2006	at Hawai'i	5	16	4	26	.462	4	1	8	0	4	1	5	1	6	0
Totals		97	243	62	442	.410	33	22	98	2	54	9	104	30	113	2

2006 Season and Career Highs
Kills Season: 18 vs. CS Northridge, 1/14/06 Career: 23 at UCSB, 1/22/05 Attempts Season: 28 vs. CS Northridge, 1/14/06 Career: 45 at UCSB, 1/21/05 Hitting Percentage Season: 889 vs. Stanford, 3/3/06 Career: 889 vs. Stanford, 3/3/06 Digs Season: 5 (twice) Career: 9 vs. Cal Baptist, 1/14/05 Block Solos Season: 2 vs. Pacific, 4/1/06 Career: 2 (six times) Block Assists Season: 10 at UC Irvine, 3/10/06 Career: 10 at UC Irvine, 3/10/06
Season: 4 at UCLA, 1/26/06 Career: 4 at UCLA, 1/26/06

2006 Per Game Averages

Games played: 97 Kills per game: 2.51 Assists per game: 0.34 Service aces per game: 0.23 Digs per game: 0.56 Blocks per game: 1.16



Taylor Evans • 6-2 • OH • Senior • Alamo, Calif. / Monte Vista HS

EVANS IN 2006: Had 15 kills and hit a career-high .636 against Cal Baptist, Jan. 7 ... has recorded 10-or-more kills in nine matches ... had a career-high eight digs against Cal State Northridge, Jan. 14 ... recorded a career-high 19 kills against UC Santa Barbara, Jan. 20 ... had 12 kills, three aces, three blocks and hit .474 against UCLA, Jan. 26 ... had 17 kills, five digs and four blocks in 3-2 win over USC, Feb. 11 ... had 13 kills on 17 error-less swings against UC San Diego, Feb. 16 ... had five kills and hit .444 in 3-0 win against Stanford, March 3 ... had 10 digs and 30 serve receptions without an error against Ohio State, March 17.

EVANS IN 2005: Had 10-or-more kills in 11 matches ... set the BYU rally-scoring record with seven aces against USC, March 4 ... set career-highs with 17 kills and six digs in a win over UCLA, Jan. 28 ... recorded a career-high five block assists against Hawai'i, March 19 ... finished the season with 245 kills for an average of 2.31 per game ... recorded 92 digs and 36 blocks ... finished third on the team with 33 aces.

PERSONAL: Born June 11, 1981 in Salem, Oregon ... parents are Brian and Sharlene Evans of Orem, Utah ... married to Lauren Evans on the women's volleybal... served a mission for The Church of Jesus Christ of Latter-day Saints to Vina del Mar, Chile ... married to Lauren Richards, a member of the BYU women's volleyball team ... started playing volleyball with his dad when he was eight years old ... economics and history major ... plans to study law or public policy after graduating.

2006 Mat	ch-by-Match Statistic	S														
			ATTA	CK			SET	SERV	E	PASS	DEF	BLOCK				GEN
Date	Opponent	GP	K	E	TA	Pct	A	SA	SE	RE	DIG	BS	BA	BE	Total	BHE
Jan 06, 2006	Cal Baptist	4	14	4	29	.345	0	1	4	2	6	0	1	0	1	0
Jan 07, 2006	Cal Baptist	3	15	1	22	.636	1	1	1	1	3	0	2	0	2	0
an. 13, 2006	Cal State Northridge	4	10	8	28	.071	0	1	3	1	3	0	4	1	4	0
an. 14, 2006	Cal State Northridge	4	11	7	29	.138	0	1	3	1	8	1	2	1	3	0
an. 20, 2006	UC Santa Barbara	4	19	6	30	.433	3	1	3	0	4	0	2	2	2	0
an. 21, 2006	UC Santa Barbara	3	5	5	16	.000	1	2	4	1	2	0	3	1	3	0
Jan. 26, 2006	at UCLA	4	12	3	19	.474	1	3	3	1	9	0	3	1	3	0
Jan. 28, 2006	at UCLA	5	14	6	27	.296	1	0	5	0	8	0	0	0	0	0
Feb. 3, 2006	Pepperdine	3	5	2	15	.200	0	0	4	1	4	0	0	1	0	0
Feb. 4, 2006	Pepperdine	3	1	1	3	.000	0	0	1	1	2	0	0	0	0	0
eb. 10, 2006	USC	4	13	6	28	.250	0	1	4	2	5	0	1	0	1	0
eb. 11, 2006	USC	5	17	7	29	.345	0	0	1	1	5	1	3	0	4	0
Feb. 16, 2006	at UC San Diego	3	13	0	17	.765	0	0	1	0	4	0	1	0	1	0
Feb. 18, 2006	at UC San Diego	3	6	3	17	.176	0	1	5	0	5	0	1	1	1	0
Mar. 3, 2006	Stanford	3	5	1	9	.444	0	1	1	0	4	0	1	0	1	0
Mar. 4, 2006	Stanford	3	5	2	12	.250	0	0	2	0	1	0	0	1	0	0
Mar. 10, 2006	at UC Irvine	4	2	1	4	.250	0	0	2	1	1	0	1	0	1	1
Mar. 11, 2006	at UC Irvine	5	0	0	0	.000	0	0	0	5	5	0	0	0	0	0
Mar. 17, 2006	LBSU Tournament (Ohio State)	4	0	0	0	.000	0	0	0	0	10	0	0	0	0	0
Mar. 18, 2006	LBSU Tournament (RutNew.)	3	0	0	0	.000	2	0	0	0	6	0	0	0	0	0
Mar. 31, 2006	Pacific	2	7	1	12	.500	0	1	0	2	3	0	2	1	2	0
Apr. 1, 2006	Pacific	4	9	4	24	.208	3	0	2	0	5	0	2	0	2	0
Apr. 6, 2006	Long Beach State	5	6	3	12	.250	1	1	1	0	0	0	0	0	0	0
Apr. 7, 2006	Long Beach State	4	3	2	10	.100	0	0	0	0	2	1	0	0	1	0
Apr. 14, 2006	at Hawai'i	3	3	5	16	125	2	1	1	1	2	0	1	0	1	0
Apr. 15, 2006	at Hawai'i	5	11	6	24	.208	0	0	3	0	4	0	1	1	1	0
Totals		97	206	84	432	.282	15	16	54	21	111	3	31	11	34	1

Kills Season: 19 vs. UC Santa Barbara, 1/20/06 Career: 19 vs. UC Santa Barbara, 1/20/06 Attempts Season: 30 vs. UC Santa Barbara, 1/20/06 Career: 39 vs. UCLA, 1/28/05 Hitting Percentage Season: 76s at UC San Diego, 2/16/06 Career: .765 at UC San Diego, 2/16/06 Digs Season: 10 vs. Ohio State, 3/17/06 Career: 10 vs. Ohio State, 3/17/06 Block Solos Season: 1 (twice) Career: 1 (seven times) Block Assists

2006 Season and Career Highs

Season: 4 vs. CS Northridge, 1/13/06 Career: 5 vs. Hawai'i, 3/21/05 Total Blocks Season: 4 (twice) Career: 5 (twice)

Aces Season: 3 at UCLA, 1/26/06 Career: 7 at USC, 3/4/05

2006 Per Game Averages

Games played: 97 Kills per game: 2.12 Assists per game: 0.15 Service aces per game: 0.16 Digs per game: 1.14 Blocks per game: 0.35





Trent Sorensen • 6-7 • MB • Sophomore • Palldale, Calif. / Highland HS

SORENSEN IN 2006: Had a block and a dig against Cal Baptist, Jan. 6 ... had one block against UC Santa Barbara that gave BYU a 29-28 lead in game two, Jan. 21 ... had three kills, one ace, two digs and two blocks against UC San Diego, Feb. 16 ... had five kills and two blocks against Stanford, March 4 ... hit .545 and had three blocks in two wins over Stanford ... had one kill and two aces against Rutgers-Newark, March 18.

SORENSEN IN 2005: Practiced with the first team in 2004 ... has shown great strides in practice ... could compete for playing time at in the middle in 2006.

PERSONAL: Born November 1983 in Fontana, Calif. ... parents are Que and Darleen Sorensen ... served a mission for The Church of Jesus Christ of Latter-day Saints to Mexico City ... enjoys hiking, swimming, and camping.

2006 Ma	tch-by-Match Statisti	CS														
			ATTA	ACK			SET	SERV	E	PASS	DEF	BLOCK	(GEN
Date	Opponent	GP	K	E	TA	Pct	A	SA	SE	RE	DIG	BS	BA	BE	Total	BHE
Jan 06, 2006	Cal Baptist	2	0	0	0	.000	0	0	0	0	1	0	1	0	1	0
Jan 07, 2006	Cal Baptist	3	0	1	1	-1.000	0	0	0	0	0	0	0	0	0	0
Jan. 13, 2006	Cal State Northridge	2	0	0	0	.000	0	0	0	0	0	0	0	0	0	0
Jan. 14, 2006	Cal State Northridge	3	0	0	0	.000	0	0	0	0	0	0	0	0	0	0
Jan. 20, 2006	UC Santa Barbara	4	0	0	0	.000	0	0	0	0	0	0	0	0	0	0
Jan. 21, 2006	UC Santa Barbara	2	0	0	0	.000	0	0	0	0	0	0	1	0	1	0
Jan. 26, 2006	at UCLA	4	0	0	0	.000	0	0	0	0	0	0	0	1	0	0
Jan. 28, 2006	at UCLA	5	0	1	2	500	0	0	0	0	1	0	0	0	0	0
Feb. 3, 2006	Pepperdine	3	0	0	0	.000	0	0	0	0	0	0	1	0	1	0
Feb. 4, 2006	Pepperdine	1	0	0	0	.000	0	0	0	0	0	0	0	0	0	0
Feb. 10, 2006	USC	3	0	0	1	.000	0	0	0	0	0	0	0	0	0	0
Feb. 11, 2006	USC	2	0	0	0	.000	0	0	0	0	0	0	0	0	0	0
Feb. 16, 2006	at UC San Diego	2	3	2	6	.167	0	1	2	0	2	0	2	0	2	0
Feb. 18, 2006	at UC San Diego	2	2	1	5	.200	0	0	0	0	1	0	2	0	2	0
Mar. 3, 2006	Stanford	2	2	0	3	.667	0	0	0	0	1	0	1	0	1	0
Mar. 4, 2006	Stanford	3	5	1	8	.500	0	0	0	1	1	0	2	0	2	0
Mar. 10, 2006	at UC Irvine	5	0	0	0	.000	0	0	0	0	0	0	0	0	0	0
Mar. 11, 2006	at UC Irvine	5	0	0	0	.000	0	0	0	0	0	0	0	0	0	0
Mar. 17, 2006	LBSU Tournament (Ohio State)	3	2	0	2	1.000	1	0	0	0	2	0	1	0	1	0
Mar. 18, 2006	LBSU Tournament (RutNew.)	2	1	0	2	.500	1	2	1	0	1	0	1	1	1	0
Mar. 31, 2006	Pacific	3	0	0	0	.000	0	0	0	0	1	0	0	0	0	0
Apr. 1, 2006	Pacific	3	0	1	1	-1.000	0	0	0	0	0	0	0	0	0	0
Apr. 6, 2006	Long Beach State	5	0	0	0	.000	0	0	0	0	0	0	0	0	0	0
Apr. 7, 2006	Long Beach State	2	0	0	0	.000	0	0	0	0	0	0	0	0	0	0
Apr. 14, 2006	at Hawai'i	1	0	0	0	.000	0	0	0	0	0	0	0	0	0	0
Apr. 15, 2006	at Hawai'i	3	0	0	0	.000	0	0	0	0	0	0	0	0	0	0
Totals		75	15	7	31	.258	2	3	3	1	11	0	12	2	12	0

2006 Season and Career Highs
Kills
Season: 3 at UC San Diego, 2/16/06
Career: 3 at UC San Diego, 2/16/06
Attempts
Season: 6 at UC San Diego, 2/16/06
Career: 6 at UC San Diego, 2/16/06
Hitting Percentage
Season: 1.000 vs. Rutgers-Newark, 3/18/06
Career: 1.000 vs. Rutgers-Newark, 3/18/06
Digs
Season: 2 (twice)
Career: 2 (twice)
Block Solos
Season: N/A
Career: N/A
Block Assists
Season: 2 (twice)
Career: 2 (twice)
Total Blocks
Season: 2 (twice)
Career: 2 (twice)
Aces
Season: 2 vs. Rutgers-Newark, 3/18/06
Career: 2 vs. Rutgers-Newark, 3/18/06

2006 Per Game Averages

Games played: 75 Kills per game: 0.20 Digs per game: 0.15 Blocks per game: 0.16 Aces per game: 0.04



Scott Cox \cdot 6-3 \cdot OPP \cdot Junior \cdot Blackfoot, Idaho / UVSC

COX IN 2006: Had first kill of career, the match winner against UC Santa Barbara, Jan. 21 ... had one kill and one ace against Rutgers-Newark, March 18.

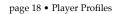
COX IN 2005: Practiced with the team in 2005.

PERSONAL: Born December 1981 in Blackfoot, Idaho ... parents are Randy and Pam Cox ... served a mission for The Church of Jesus Christ of Latter-day Saints in Lima, Peru ... enjoys white water rafting and mountain biking ... started playing volleyball seriously for the first time when he joined the UVSC club team ... pre-athletic training major.

				ATTA	CK		SET	SERVE		PASS	DEF	BLOCK				GEN
Date	Opponent	GP	K	E	TA	Pct	A	SA	SE	RE	DIG	BS	BA	BE	Total	BHE
an. 6, 2006	Cal Baptist	DNP														
Jan 07, 2006	Cal Baptist	2	0	0	0	.000	0	0	0	0	0	0	0	0	0	0
Jan. 13, 2006	Cal State Northridge	DNP														
Jan. 14, 2006	Cal State Northridge	1	0	0	0	.000	0	0	0	0	0	0	0	0	0	0
Jan. 20, 2006	UC Santa Barbara	1	0	0	0	.000	0	0	1	0	0	0	0	0	0	0
Jan. 21, 2006	UC Santa Barbara	1	1	0	1	1.000	0	0	0	0	0	0	0	0	0	0
Jan. 26, 2006	at UCLA	1	1	0	1	1.000	0	0	0	0	0	0	0	0	0	0
Jan. 28, 2006	at UCLA	1	0	0	0	.000	0	0	0	0	0	0	0	0	0	0
Feb. 3, 2006	Pepperdine	1	0	0	0	.000	0	0	1	0	0	0	0	0	0	0
Feb. 4, 2006	Pepperdine	DNP														
Feb. 10, 2006	USC	DNP														
Feb. 11, 2006	USC	1	0	0	0	.000	0	0	1	0	0	0	0	0	0	0
Feb. 16, 2006	at UC San Diego	DNP														
Feb. 18, 2006	at UC San Diego	DNP														
Mar. 3, 2006	Stanford	1	0	0	0	.000	0	0	1	0	0	0	0	0	0	0
Mar. 4, 2006	Stanford	DNP														
Mar. 10, 2006	at UC Irvine	DNP														
Mar. 11, 2006	at UC Irvine	DNP														
Mar. 17, 2006	LBSU Tournament (Ohio State)		0	0	0	.000	0	0	1	0	0	0	0	0	0	0
Mar. 18, 2006	LBSU Tournament (RutNew.)	2	1	1	5	.000	0	1	1	0	0	0	0	0	0	0
Mar. 31, 2006	Pacific	DNP														
Apr. 1, 2006	Pacific	DNP														
Apr. 6, 2006	Long Beach State	DNP														
Apr. 7, 2006	Long Beach State	DNP														
Apr. 14, 2006	at Hawai'i	DNP														
Apr. 15, 2006	at Hawai'i	DNP														
Totals		14	3	1	7	.286	0	1	6	0	0	0	0	0	0	0

2006 Season and Career Highs
Kills
Season: 1 (twice)
Career: 1 (twice)
Attempts
Season: 1 (twice)
Career: 1 (twice)
Hitting Percentage
Season: 1.000 (twice)
Career: 1.000 (twice)
Digs
Season: N/A
Career: N/A
Block Solos
Season: N/A
Career: N/A
Block Assists
Season: N/A
Career: N/A
Total Blocks
Season: N/A
Career: N/A
Aces
Season: N/A
Career: N/A

2006 Per Game Averages Games played: 14 Kills per game: 0.21 Aces per game: 0.07







Rodrigo Gomes • 6-2 • OH • Freshman • Rio de Janiero, Brazil / Impacto

GOMES IN 2006: Saw first action of his career against UC Santa Barbara, Jan. 21 ... had an ace at UCLA, Jan. 26 ... had 13 kills, two aces and four digs against Ohio State, March 17 ... had eight kills, eight digs, two blocks and two aces against Long Beach, April 7.

PERSONAL: Born in Rio de Janeiro ... parents are Francisco Carlos da Silva Gomes and Luzia de Souza Gomes ... started playing volleyball with his father on the beach ... pre-management major.

			ATTACK				SET	own.	CEDITE			BY 0.01/				
_	_							SERVE		PASS	DEF	BLOCK				GEN
Date	Opponent	GP	K	E	TA	Pct	A	SA	SE	RE	DIG	BS	BA	BE	Total	BHE
an 06, 2006	Cal Baptist	DNP														
Jan 07, 2006	Cal Baptist	DNP														
an. 13, 2006	Cal State Northridge	DNP														
an. 14, 2006	Cal State Northridge	DNP														
an. 20, 2006	UC Santa Barbara	DNP														
Jan. 21, 2006	UC Santa Barbara	2	0	0	0	.000	0	0	0	0	0	0	0	0	0	0
Jan. 26, 2006	at UCLA	2	0	0	0	.000	0	1	1	0	0	0	0	0	0	0
lan. 28, 2006	at UCLA	1	0	0	0	.000	0	0	1	0	0	0	0	0	0	0
Feb. 3, 2006	Pepperdine	2	0	0	0	.000	0	0	0	0	0	0	0	0	0	0
Feb. 4, 2006	Pepperdine	1	0	0	0	.000	0	0	1	0	0	0	0	0	0	0
eb. 10, 2006	USC	2	0	0	0	.000	0	0	1	0	0	0	0	0	0	0
Feb. 11, 2006	USC	4	4	2	8	.250	2	0	3	2	4	0	0	0	0	0
Feb. 16, 2006	at UC San Diego	2	3	2	6	.167	0	0	0	1	3	0	0	0	0	0
Feb. 18, 2006	at UC San Diego	2	2	1	5	.200	0	0	0	1	1	0	1	0	1	0
Mar. 3, 2006	Stanford	1	2	2	4	.000	0	1	1	0	2	0	0	0	0	0
Mar. 4, 2006	Stanford	3	1	0	2	.500	1	1	4	0	2	0	1	0	1	0
Mar. 10, 2006	at UC Irvine	5	1	1	2	.000	0	1	3	0	1	0	0	0	0	0
Mar. 11, 2006	at UC Irvine	2	1	0	1	1.000	0	0	2	0	0	0	0	0	0	0
Mar. 17, 2006	LBSU Tournament (Ohio State)		13	6	24	.292	0	2	2	0	4	0	1	0	1	0
Mar. 18, 2006	LBSU Tournament (RutNew.)	2	5	2	14	.214	0	0	3	2	4	0	0	0	0	0
Mar. 31, 2006	Pacific	1	2	4	7	286	0	0	0	0	0	0	0	0	0	0
Apr. 1, 2006	Pacific	2	0	0	0	.000	0	0	1	0	0	0	0	0	0	0
Apr. 6, 2006	Long Beach State	4	0	0	0	.000	0	0	2	0	0	0	0	0	0	0
Apr. 7, 2006	Long Beach State	4	8	4	19	.211	0	2	2	2	8	0	2	0	2	0
Apr. 14, 2006	at Hawai'i	3	0	2	4	500	0	0	1	0	0	0	0	0	0	0
Apr. 15, 2006	at Hawai'i	5	1	0	2	.500	0	0	2	0	0	0	0	0	0	0
Totals		54	42	27	98	.153	3	8	30	8	30	0	5	0	5	0

2006 Season and Career Highs
Kills
Season: 13 vs. Ohio State, 3/17/06
Career: 13 vs. Ohio State, 3/17/06
Attempts
Season: 24 vs. Ohio State, 3/17/06
Career: 24 vs. Ohio State, 3/17/06
Hitting Percentage
Season: .292 vs. Ohio State, 3/17/06
Career: .292 vs. Ohio State, 3/17/06
Digs
Season: 8 at Long Beach, 4/7/06
Career: 8 at Long Beach, 4/7/06
Block Solos
Season: N/A
Career: N/A
Block Assists
Season: 2 at Long Beach, 4/7/06
Career: 2 at Long Beach, 4/7/06
Total Blocks
Season: 2 at Long Beach, 4/7/06
Career: 2 at Long Beach, 4/7/06
Aces
Season: 2 (twice)
Career: 2 (twice)

2006 Per Game Averages

Games played: 54 Kills per game: 0.78 Assists per game: 0.06 Digs per game: 0.56 Blocks per game: 0.09 Aces per game: 0.15



Yosleyder Cala • 6-8 • OH • Freshman • Ciego Avila, Cuba / Marcelo Salado

CALA IN 2006: Made his BYU debut against Pepperdine, Feb. 3, and had 10 kills, including the last two in BYU's game-two win ... had 20 kills against Pepperdine, Feb. 4, the fourth-most kills in a three-game rally-scoring match in BYU history ... had 26 kills in 3-2 win over USC, Feb. 11 ... had eight digs and hit .667 ... had 12 kills and hit .857 against Stanford, March 3 ... hit .697 in two wins against Stanford ... had 32 kills, 14 dig, both career highs, while hitting .444 against UC Irvine, March 10 ... had 12 kills and hit .556 against Rutgers-Newark, March 18 ... had 28 kills, nine blocks, eight digs and hit .385 in two matches against Pacific.

PERSONAL: Born Oct. 1983 in Cuba ... parents are Gladys Gerard and Rafael Cala ... has two sisters and one brother ... one sister plays for the Cuban national team ... attended high school at Marcelo Salado ... plans to study computer science.

ZUUU Mat	ch-by-Match Statistic	.3														
				ATTA	.CK		SET	SERVI	Ξ	PASS	DEF	BLOCK				GEN
Date	Opponent	GP	K	E	TA	Pct	A	SA	SE	RE	DIG	BS	BA	BE	Total	BHE
Jan. 6, 2006	Cal Baptist	DNP														
Jan 07, 2006	Cal Baptist	DNP														
Jan. 13, 2006	Cal State Northridge	DNP														
Jan. 14, 2006	Cal State Northridge	DNP														
Jan. 20, 2006	UC Santa Barbara	DNP														
Jan. 21, 2006	UC Santa Barbara	DNP														
Jan. 26, 2006	at UCLA	DNP														
Jan. 28, 2006	at UCLA	DNP														
Feb. 3, 2006	Pepperdine	3	10	4	21	.286	0	2	3	0	1	0	0	0	0	0
Feb. 4, 2006	Pepperdine	3	20	6	40	.350	1	0	1	0	5	0	0	0	0	0
Feb. 10, 2006	USC	4	1	2	3	333	0	0	0	0	1	0	0	0	0	0
Feb. 11, 2006	USC	5	26	3	37	.622	0	3	2	1	5	0	2	2	2	0
Feb. 16, 2006	at UC San Diego	2	8	0	12	.667	0	0	2	0	4	0	0	0	0	0
Feb. 18, 2006	at UC San Diego	2	6	1	11	.455	0	0	4	1	4	0	2	0	2	0
Mar. 3, 2006	Stanford	2	12	0	14	.857	2	1	4	0	5	0	0	0	0	0
Mar. 4, 2006	Stanford	3	13	2	19	.579	0	0	4	1	3	0	2	0	2	0
Mar. 10, 2006	at UC Irvine	5	32	8	54	.444	2	2	7	0	14	0	5	2	5	0
Mar. 11, 2006	at UC Irvine	5	18	10	45	.178	1	1	5	0	7	0	6	0	6	0
Mar. 17, 2006	LBSU Tournament (Ohio State)	2	4	4	13	.000	0	0	0	0	0	0	2	0	2	0
Mar. 18, 2006	LBSU Tournament (RutNew.)	3	12	2	18	.556	2	4	0	1	2	0	1	0	1	0
Mar. 31, 2006	Pacific	3	13	3	24	.417	0	0	2	0	5	0	4	0	4	0
Apr. 1, 2006	Pacific	4	15	5	28	.357	1	0	6	1	3	0	5	0	5	1
Apr. 6, 2006	Long Beach State	5	19	10	34	.265	2	0	4	0	4	0	5	1	5	0
Apr. 7, 2006	Long Beach State	4	12	6	32	.188	0	0	2	4	6	1	5	0	6	0
Apr. 14, 2006	at Hawai'i	3	7	6	18	.056	0	2	3	0	1	0	1	0	1	0
Apr. 15, 2006	at Hawai'i	5	21	7	43	.326	1	6	6	4	9	0	3	0	3	0
Totals		63	249	79	466	.365	12	21	55	13	79	1	43	5	44	1

2006 Season and Career Highs Kills Season: 32 at UC Irvine, 3/10/06 Career: 32 at UC Irvine, 3/10/06 Attempts Season: 54 at UC Irvine, 3/10/06 Career: 54 at UC Irvine, 3/10/06 Hitting Percentage Season: 85 vs. Stanford, 3/3/06 Career: 57 vs. Stanford, 3/3/06 Digs Season: 14 at UC Irvine, 3/10/06 Career: 14 at UN Irvine, 3/10/06 Block Solos Season: 14 at Long Beach, 4/7/06 Block Assists Season: 6 at UC Irvine, 3/10/06 Career: 6 at UC Irvine, 3/10/06 Career: 6 twice) Career: 6 (twice) Career: 6 (twice) Career: 6 thawai'i, 4/15/06 Career: 6 at Hawai'i, 4/15/06

2006 Per Game Averages

Games played: 63 Kills per game: 3.95 Assists per game: 0.19 Service aces per game: 0.33 Digs per game: 1.25 Blocks per game: 0.70





Chip Neff \cdot 6-4 \cdot 5 \cdot Freshman \cdot Thousand Oaks, Calif. / Thousand Oaks HS

NEFF IN 2006: Played in both matches against UC San Diego ... had 12 assists and two digs in 3-0 win on Feb. 16.

PERSONAL: Born in Mission Oaks, Calif. ... parents are Joe and Karen ... got started in the sport playing beach volleyball in Malibu, Calif. ... served a mission for The Church of Jesus Christ of Latter-day Saints in Chile ... open major.

2006 Ma	tch-by-Match Statist	ics														
			ATT	ACK			SET	SERVI	E	PASS	DEF	BLOCK				GEN
Date	Opponent	GP	K	E	TA	Pct	A	SA	SE	RE	DIG	BS	BA	BE	Total	BHE
Jan 06, 2006	Cal Baptist	DNP														
Jan 07, 2006	Cal Baptist	DNP														
Jan. 13, 2006	Cal State Northridge	DNP														
Jan. 14, 2006	Cal State Northridge	DNP														
Jan. 20, 2006	UC Santa Barbara	DNP														
Jan. 21, 2006	UC Santa Barbara	DNP														
Jan. 26, 2006	at UCLA	DNP														
Jan. 28, 2006	at UCLA	DNP														
Feb. 3, 2006	Pepperdine	DNP														
Feb. 4, 2006	Pepperdine	DNP														
Feb. 10, 2006	USC	DNP														
Feb. 11, 2006	USC	DNP														
Feb. 16, 2006	at UC San Diego	1	0	0	0	.000	12	0	3	0	2	0	0	1	0	0
Feb. 18, 2006	at UC San Diego	1	0	0	0	.000	7	0	1	0	1	0	2	1	2	1
Mar. 3, 2006	Stanford	DNP														
Mar. 4, 2006	Stanford	DNP														
Mar. 10, 2006	at UC Irvine	DNP														
Mar. 11, 2006	at UC Irvine	DNP														
Mar. 17, 2006	LBSU Tournament (Ohio State	e) DNP														
Mar. 18, 2006	LBSU Tournament (RutNew.) DNP														
Mar. 31, 2006	Pacific	DNP														
Apr. 1, 2006	Pacific	DNP														
Apr. 6, 2006	Long Beach State	DNP														
Apr. 7, 2006	Long Beach State	DNP														
Apr. 14, 2006	at Hawai'i	DNP														
Apr. 15, 2006	at Hawai'i	DNP														
Totals		2	0	0	0	.000	19	0	4	0	3	0	2	2	2	1

2006 Season and Career Highs
Kills
Season: N/A
Career: N/A
Hitting Percentage
Season: N/A
Career: N/A
Assists
Season: 12 at UC San Diego, 2/16/06
Career: 12 at UC San Diego, 2/16/06
Digs
Season: 2 at UC San Diego, 2/16/06
Career: 2 at UC San Diego, 2/16/06
Block Solos
Season: N/A
Career: N/A
Block Assists
Season: 2 at UC San Diego, 2/18/06
Career: 2 at UC San Diego, 2/18/06
Total Blocks
Season: 2 at UC San Diego, 2/18/06
Career: 2 at UC San Diego, 2/18/06
Aces
Season: N/A
Career: N/A
•

2006 Per Game Averages

Games played: 2 Kills per game: 0.00 Assists per game: 9.50 Digs per game: 1.50 Blocks per game: 1.00 Aces per game: 0.00



Josh Brecheisen • 6-2 • OH/OPP • Senior • Livermore, Calif. / Granada HS

BRECHEISEN IN 2006: Played in both matches against Pacific ... had two kills in the second match, April 1, including the match winner ... registered a dig in both games in which he appeared.

PERSONAL: Earned two letters at Granada High School playing for Daryl Petrilli ... also lettered two years in football ... named honorable mention all-league as a junior and first-team allleague as a senior ... lettered two years in football.

			ATT	ACK			SET	SERVE		PASS	DEF	BLOCK				GEN
Date	Opponent	GP	K	E	TA	Pct	A	SA	SE	RE	DIG	BS	BA	BE	Total	BHE
an 06, 2006	Cal Baptist	DNP														
an 07, 2006	Cal Baptist	DNP														
an. 13, 2006	Cal State Northridge	DNP														
an. 14, 2006	Cal State Northridge	DNP														
an. 20, 2006	UC Santa Barbara	DNP														
an. 21, 2006	UC Santa Barbara	DNP														
an. 26, 2006	at UCLA	DNP														
an. 28, 2006	at UCLA	DNP														
Feb. 3, 2006	Pepperdine	DNP														
Feb. 4, 2006	Pepperdine	DNP														
Feb. 10, 2006	USC	DNP														
Feb. 11, 2006	USC	DNP														
Feb. 16, 2006	at UC San Diego	DNP														
Feb. 18, 2006	at UC San Diego	DPN														
Mar. 3, 2006	Stanford	DNP														
Mar. 4, 2006	Stanford	DNP														
Mar. 10, 2006	at UC Irvine	DNP														
Mar. 11, 2006	at UC Irvine	DNP														
Mar. 17, 2006	LBSU Tournament (Ohio Sta	te) DNP														
Mar. 18, 2006	LBSU Tournament (RutNev	v.) DNP														
Mar. 31, 2006	Pacific	1	0	0	0	.000	0	0	0	0	1	0	0	0	0	0
Apr. 1, 2006	Pacific	1	2	1	3	.333	0	0	0	0	1	0	0	0	0	0
Apr. 6, 2006	Long Beach State	DNP														
Apr. 7, 2006	Long Beach State	DNP														
Apr. 14, 2006	at Hawai'i	DNP														
Apr. 15, 2006	at Hawai'i	DNP														
Totals		2	2	1	3	.333	0	0	0	0	2	0	0	0	0	0

2006 Season and Career Highs

Kills

Season: 2 vs. Pacific, 4/1/06 Career: 2 vs. Pacific, 4/1/06

Career: 2 vs. Pacific, 4/1/06 Attempts Season: 3 vs. Pacific, 4/1/06 Career: 3 vs. Pacific, 4/1/06 Hitting Percentage Season: 333 vs. Pacific, 4/1/06 Digs Season: 1 (twice) Career: 1 (twice)

Block Solos Season: N/A Career: N/A Block Assists Season: N/A Career: N/A Total Blocks

Season: N/A Career: N/A Aces Season: N/A Career: N/A

2006 Per Game Averages

Games played: 2 Kills per game: 1.00 Assists per game: 0.00 Digs per game: 1.00 Blocks per game: 0.00 Aces per game: 0.00



Brigham Young University - Volleyball BYU Cougars Combined Team Statistics (as of Apr 16, 2006) All matches

RECORD:		OVER		ı		OME 3-1)		WAY 3-7)		NEUTRAL (2-0)									
CONFEREN	CE.					(14-	3)		(1	1-1)		(3-7)		(0-0))		
NON-CONF	EREI	NCE				(4-)		(2-0)		(0-0)		(2-0)		
			_							~====						_					
## STATS SUMMARY	G	K	к/G	E	TA	Pct	۱s A 		SA	SERVE SE		RE					BLOCKIN Total	_		BHE	Points
11 HOLMES, Russell	100		2.43	52	416		17		6	56	0.06	1	45		12			1.46	9	1	328.0
5 CONGELLIERE, Brian 15 BATISTA, Victor	19 97		0.21 2.51	0 62	9 442		140	7.37	1 22	5 98	0.05	0 2	10 54	0.53		10 104	10 113	0.53 1.16	1 30	6 2	10.0 326.0
14 NEILSON, Rob	91		0.52	16	83			13.21	3	22	0.03	0	148	1.63	9	52	61	0.67	6	7	85.0
1 CALA, Yosleyder	63	249	3.95	79	466			0.19	21	55	0.33	13	79	1.25	1		44	0.70	5	1	292.5
9 BRECHEISEN, Josh	2	2	1.00	1	3	. 333	0	0.00	0	0	0.00	0	2	1.00	0	0	0	0.00	0	0	2.0
10 COX, Scott	14		0.21	1	7		0		1	6	0.07	0	0	0.00	0	0	0	0.00	0	0	4.0
8 PEREZ, Ivan	85	317		135	643		24		14	69	0.16	13	133	1.56	2	59	61	0.72	7	1	362.5
17 EVANS, Taylor 19 SORENSEN, Trent	97 75		2.12 0.20	84 7	432 31		15 2		16 3	54 3	0.16	21 1	111 11	1.14 0.15	3	31 12	34 12	0.35	11 2	1	240.5
6 MUAINA, Shaun	4		1.00	2	8	.250	0		0	0	0.00	0		1.25	0	0	0	0.10	0	0	4.0
3 CHARETTE, Jonathan	87		2.28	90	443		11		14	57	0.16	3	77	0.89	0	65	65	0.75	12	1	244.5
18 GOMES, Rodrigo	54	42	0.78	27	98	.153	3		8	30	0.15	8	30	0.56	0	5	5	0.09	0	0	52.5
20 NEFF, Chip	2	0	0.00	0	0	.000	19	9.50	0	4	0.00	0	3	1.50	0	2	2	1.00	2	1	1.0
7 ROWLEY, Brian TEAM	86		0.02	4	6		19		0	1	0.00	32 11	173	2.01	0	0	0	0.00	0	0	2.0
BYU COUGARS Opponents					3087 3081			14.97 12.94		460 419	1.09			8.81 7.51				2.94	85 70		1978.5 1733.5
orponents.																					
TEAM STATISTICS	В		OPP		DAT	E 		PPONENT				N/L	SCORE	SCOR	E-BY	-GAN	Æ			AT	TEND
ATTACK					Jan	06	С	BU LANG	CERS		V	N	3-1	30-2	6,26	-30,	,30-27,	30-26			2348
Kills	157	5	1379		Jan	07	С	BU LANC	CERS		V	ī	3-0	30-2	2,30	-26,	,30-27				2598
Errors	56		636		Jan		#	5 CSN N	(ATADO	RS	V	N	3-1				,30-24,				4386
Total Attacks	308		3081		Jan			5 CSN N	(ATADO	RS	V		3-1				,26-30,				4337
Attack Pct	. 32		.241		Jan			8 UCSB			V.		3-1				,30-23,	32-30			3912
Kills/Game	15.	8	13.8		Jan Jan			8 UCSB CLA Bru		os	V V		3-0 3-1				30-24	20-24			3592 745
SET	149	7	1294		Jan			CLA Bru			,	L	2-3				,30-14, ,30-25,		17-1	a	1750
Attempts	305		2990		Feb			1 PEPPE		WAVES	S 17		3-1				,30-23, ,30-22,		-, -		5395
Assist Pct	.49		. 433		Feb			1 PEPPE				L	0-3				,30-32				5682
Assists/Game	15.	0	12.9	4	Feb	10	#	13 USC	TROJA	NS	V	N	3-1	30-2	4,28	-30,	,30-27,	30-25			3263
SERVE				4	Feb	11	#	13 USC	TROJA	NS	V	N	3-2	25-3	0,26	-30,	,30-20,	30-22,	15-1	1	2718
Aces	10		105		Feb			C San I	-		V		3-0				,30-19				92
Errors	46		419		Feb			C San I	-		V.		3-0				,30-26				640
Attempts Serve Pct	276 . 83		2576 .837		Mar Mar			TANFORI TANFORI			V V		3-0 3-0				,30-23 ,32-30				3728 2025
Aces/Game	1.		1.0		Mar Mar			C Irvir		INAT	,	L	2-3		,	,	,32-30 ,30-27,	34-36	13-1		2023 2817
SERVE RECEPTIONS		-	0		Mar			C Irvir				L	2-3				,30-26,				800
Errors	10	5	109		Mar			11 Ohio		е	V		3-1		,	,	,30-21,	,			-
Errors/Game	1.	0	1.1		Mar	18	vs R	utgers-	-Newar	k	V	N	3-0				30-24				-
Attempts	215	7	2301	,	Mar	31	#	15 PACI	FIC T	IGERS	V	N	3-0		,	,	,30-23				3206
Reception Pct	. 95	1	. 953		Apr			15 PAC			V	-	3-1				,30-23,				2034
DEFENSE	00	•	751		Apr			7 Long				L	2-3				,26-30,		13-1		1476
Digs Digs/Game	88: 8.		751 7.5		Apr Apr			7 Long 2 Hawai		State	3	L L	1-3 0-3				,27-30, ,21-30	24-30			1459 5414
BLOCKING	0.	0	7.5		Apr			2 Hawai				L	2-3				,21-30 ,25-30,	30-26	12-1		6826
Block Solo	3	6	44						_			_			.,		, _ 0 00 ,			•	0020
Block Assist	51	7	411																		
Total Blocks	294.		249.5																		
Blocks Per Game	2.		2.5																		
Block Errors	8.		70																		
BALL HANDLING ERRORS ATTENDANCE	2	T	17																		
Total	4922	4	22019																		
	1322		/2202																		
Neutral site #/Avg	2/																				
Current win streak		0	-																		
Home win streak		6	-																		