BYU VS. Pacific - March 31 & April 1 National Titles - 4 NCAA Final Four Appearances - 1 National Player of the Year - 3 MPSF Championships - 35 AVCA All-America Citations 1 All-MPSF Citations - Five-consecutive 20-win seasons - 214-56 (.793) since 1997, best in the NCAA

Athletic Communications • 30 Smith Fieldhouse • Provo, Utah • 84602 • 801-422-8948 • fax 801-422-0633

2006 BYU SCHEDULE JANUARY 6 - Fri. Cal BaptistW, 3-1 7 - Sat. Cal BaptistW. 3-0 *No. 5 CS NorthridgeW, 3-1 13 - Fri. 14 - Sat. *No. 5 CS NorthridgeW, 3-1 20 - Fri 21 - Sat *No. 8 UC Santa BarbaraW. 3-0 26 - Thu. 28 - Sat. *at UCLA..... L. 2-3 FFBRUARY 3 - Fri 4 - Sat 10 - Fri. *USC......W, 3-1 11 - Sat. *USC.....W, 3-2 16 - Thu. *at UC San DiegoW, 3-0 18 - Sat. MARCH 3 - Fri. *Stanford.....W. 3-0 4 - Sat 10 - Fri *at UC Irvine L, 2-3 11 - Sat *at UC Irvine L, 2-3 17 - Fri at Long Beach Tournament (Ohio State) W, 3-1 18 - Sat at Long Beach Tournament (Rutgers-Newark). W, 3-0 31 - Fri. APRIL 1 - Sat. *Pacific......8 p.m. 6 - Thu *at Long Beach State 7:30 p.m. 7 - Fri. 14 - Fri. *at Hawai`i7 p.m. 15 - Sat. *at Hawai`i7 p.m. 22 - Sat MPSF Tournament - First Round TBA 27 - Thu MPSF Tournament - Semifinals TBA 29 - Sat. MPSF Tournament - Finals..... TBA The television and radio schedule is yet to be determined * Denotes Mountain Pacific Sports Federation match **PROBABLE STARTERS - BYU**

MATCH NOTES

NO. 2 BYU COUGARS (16-4, 12-4 MPSF) vs. NO. 15 PACIFIC TIGERS (7-15, 5-11 MPSF) Friday and Saturday, March 31 and April 1, 2006 • 7 p.m. and 8 p.m. MST Smith Fieldhouse (5,000) • Provo, Utah

Coaches:	BYU, Tom Peterson (at BYU: 88-25 in fourth year, career: 340-155)
	Pacific, Joe Wortmann (at Pacific: 150-216 in 14 year, career: same)
Series:	BYU leads, 14-5, including last season's split in Stockton, Calif.
TV:	Live on CougarTV, Friday and Saturday
Radio:	None
Web:	Live stats broadcast is available both nights at www.byucougars.com/volleyball_m/

COUGARS TO FACE PACIFIC AT HOME

Looking to secure a top spot in the Mountain Pacific Sports Federation, the No. 2 Cougars will play two league matches at home against the University of Pacific, Friday and Saturday at 7 p.m. and 8 p.m. The matches will be the final home contests of the regular season for BYU, which is 16-4 overall and second in the MPSF at 12-4.

"I think they're a team that you worry about," BYU coach Tom Peterson said. "They've defeated some good teams. They can beat us if we don't play well. They're fighting for a spot in the league tournament while we're fighting for a high seed and to host at least one match. There is a lot at stake this weekend."

Following the match on Saturday, the Cougars will honor their five seniors, Brian Rowley, Victor Batista, Taylor Evans, Rob Neilson and Josh Brecheisen.

Pacific comes to Provo with an overall record of 7-15, including a 5-11 mark in the MPSF. The No. 15 Tigers are coming off two 3-0 losses to third-ranked Hawai`i at home. Prior to having a bye last weekend, the Cougars defeated Ohio State and Rutgers-Newark in the Long Beach State Active Ankle Classic.

BYU has clinched a spot in the tournament and is currently third in the league standings. The top seed hosts the semifinals and finals and has a bye in the quarterfinals. Seeds two, three and four host a quarterfinal match. The tournament champion earns an automatic berth to the NCAA Final Four.

The Cougars lead the all-time series against Pacific at 14-5, including 9-0 in Provo. The teams split the season series in 2005, with BYU winning the first meeting 3-0 and the Tigers taking the second in four games.

Brian Adamson leads Pacific in kills per game at 4.34 while Andreas Baboulidis and Pekka Seppanen are second and third at 3.40 and 3.13 kills per game, respectively. Simon Chen-Byerley leads the Tigers in blocks per game (1.16) and hitting percentage (.342) while Mitch Hazelett sets the team to a .251 hitting percentage.

The Cougars rely on several players for offensive production as six players average two-or-more kills per game, led by Yosleyder Cala at 4.15 and Ivan Perez at 3.97.

Following its matches with Pacific, BYU will head to Long Beach State and play two matches against the 49ers, April 6 and 7.

Pos.	No.	Name	Ht.	Wt.	Yr.	Hometown / Prev. School	K/G	Blk/G	Dig/G	Note
OH	8	Ivan Perez	6-4	210	So.	Mayaguez, Puerto Rico / Colegio San Benito	3.97	0.81	1.59	Recorded 18 kills, 10 digs and five blocks against Ohio State (3/17/06)
OH	1	Yosleyder Cala	6-8	200	Fr.	Ciego Avila, Cuba / Marcelo Salado	4.15	0.51	1.31	Set career-highs with 32 kills and 14 digs against UC Irvine (3/10/06)
OPP	3	Jonathan Charette	6-2	185	Jr.	Fullerton, Calif. / Long Beach City College	2.43	0.84	0.99	Had 12 kills, six digs and four blocks against UC Irvine (3/11/06)
S	14	Rob Neilson	6-3	180	Sr.	Pacific Palisades, Calif. / Pacific Palisades	0.55	0.70	13.31 (ast)	Recorded a career-high 71 assists against UC Irvine (3/10/06)
MB	15	Victor Batista	6-6	170	Sr.	Tamayo Dom. Rep. / Maria Antonio Gomez	2.30	1.23	0.53	Had 13 kills and a career-high 10 blocks against UC Irvine (3/10/06)
MB	11	Russell Holmes	6-8	185	So.	Fountain Valley, Calif. / Fountain Valley HS	2.37	1.43	0.49	Averaged 3.83 kills and hit .700 in two matches against Stanford
LIB	7	Brian Rowley	6-0	175	Sr.	San Diego Calif. / Mt. Carmel HS	0.03	0.00	2.00	Tied BYU rally scoring record with 16 digs against USC (2/11/06)
BENCH PLAYERS - BYU										
Pos.	No.	Name	Ht.	Wt.	Yr.	Hometown / Prev. School	K/G	Blk/G	Dig/G	Note
OH	17	Taylor Evans	6-2	175	Sr.	Alamo, Calif. / Monte Vista HS	2.26	0.36	1.28	Had 16 digs in seven games at the Long Beach Tournament
S	5	Brian Congelliere	6-2	190	So.	Newbury Park, Calif. / St. Louis School	0.27	0.60	8.47 (ast)	Had 32 assists and two blocks in two games against UCSD (2/16/06)
OH	18	Rodrigo Gomes	6-2	200	Fr.	Rio de Janiero, Brazil / Impacto	0.89	0.09	0.63	Had a career-high 13 kills in win over Ohio State (3/17/06)
MB	19	Trent Sorensen	6-7	225	So.	Palmdale, Calif. / Highland HS	0.26	0.21	0.17	Had five kills, two blocks and hit .500 in win over Stanford (3/4/06)
OPP	10	Scott Cox	6-3	195	Jr.	Blackfoot, Idaho / UVSC	0.21	0.00	0.00	Recorded first kill of career, the match winner, in win over UCSB (1/21/06)



page 2 • BYU Notes

2006 BYU QUICK FACTS

LIVILV	/FDC	ITV	INT	· ^

UNIVERSITY INFO:
Location: Provo, Utah 84602
Elevation:
Enrollment:
Founded: Oct. 15, 1875
Owner: The Church of Jesus Christ of Latter-day Saints
Colors: Blue and White
Nickname: Cougars
Mascot: Cosmo (the Cougar)
Affiliation: NCAA Division I
Conference: Mountain Pacific Sports Federation
Arena: Smith Fieldhouse (5,000)
President: Cecil O. Samuelson (Utah, 1966)
Athletic Director:
Tickets:

VOLLEYBALL STAFF:

Head Coach:	Tom Peterson (BYU, 1978)
BYU Record/Years:	
Office Phone:	
Career Record/years:	
Assistant Coaches:	Grayson DuBose (BYU, 1993)
	Shawn Patchell (BYU, 1993)
Volunteer Coach:	Chris Gorny (BYU, 2005)
Trainer:	Blain Empey

VOLLEYBALL FACTS:

2005 Overall Record:
Conference Record/Finish: 15-7 / 3rd in MPSF
Final National Ranking:8th
Starters Returning/Lost:
Lettermen Returning/Lost:
Newcomers:

BYU HISTORY:

First Year of NCAA Volleyball:
Overall all-time record:
Winning Seasons:
MPSF Championships:
NCAA Tournament Appearances:
Last NCAA Appearance:
Result:

ATHLETIC COMMUNICATIONS:

	-
Primary Volleyball Contact:	Kyle Chilton
Phone:	
E-mail:	mvolleyball_sid@byu.edu
Fax:	
Homepage:	www.byucougars.com
Press row phone:	
Mailing Address:	. BYU Athletic Media Relations
-	30 Smith Fieldhouse
	Provo, Utah 84602



LAST MATCHES - BYU vs. Ohio State and Rutgers-Newark

The Cougars improved to 16-4 overall after defeating Ohio State and Rutgers-Newark at the Long Beach State Active Ankle Classic, March 17 and 18. BYU defeated Ohio State 3-1 in the first match behind 18 kills, 10 digs and five blocks from Ivan Perez. The Buckeyes took the first game, 30-27, but the Cougars bounced back to take games two, three and four (30-24, 30-21, 32-30) to claim the match. Rodrigo Gomes came off the bench to register a career-high 13 kills while Taylor Evans played libero and had 10 digs, a career high. In BYU's sweep of Rutgers-Newark (30-15, 30-21, 30-24), the Cougars out-hit the Scarlet Knights .351 to .060. Yosleyder Cala and Jonathan Charette had 12 kills apiece. Russell Holmes and Perez were named to the Active Ankle Classic all-tournament team.

THE POLLS

BYU maintained its No. 2 ranking in the CSTV/AVCA Division I-II Men's Coaches Top 15 Poll and the Molten/*Volleyball* poll after two wins in the Long Beach Active Ankle Classic, March 17 and 18, and a week off. The Cougars held the top spot for four-straight weeks, starting Feb. 13 after two wins over USC, but feel to second after two five-game losses to current No. 1 UC Irvine.

CSTV/AVCA Division I-II Men's Coaches Top 15 Poll #9

School (First-Place Votes)	Total Points	2006 Record	Last Week
UC Irvine (15)	239	21-3	1
BYU	223	16-4	2
Hawai'i (1)	210	16-4	3
Cal State Northridge	187	15-8	6
Pepperdine	174	13-6	4
Long Beach State	167	17-7	5
UC Šanta Barbara	138	12-11	7
UCLA	118	14-12	8
Southern California	105	11-14	12-tie
Loyola-Chicago	102	17-6	10
Penn State	83	13-7	9
IPFW	57	16-5	12-tie
Ohio State	55	16-7	11
George Mason	40	18-5	15
Pacific	19	7-14	14
	UC Irvine (15) BYU Hawai'i (1) Cal State Northridge Pepperdine Long Beach State UC Santa Barbara UCLA Southern California Loyola-Chicago Penn State IPFW Ohio State George Mason	UC Irvine (15) 239 BYU 223 Hawai'i (1) 210 Cal State Northridge 187 Pepperdine 174 Long Beach State 167 UC Santa Barbara 138 UCLA 118 Southern California 105 Loyola-Chicago 102 Penn State 83 IPFW 57 Ohio State 55 George Mason 40	UC Irvine (15) 239 21-3 BYU 223 16-4 Hawai'i (1) 210 16-4 Cal State Northridge 187 15-8 Pepperdine 174 13-6 Long Beach State 167 17-7 UC Santa Barbara 138 12-11 UCLA 118 14-12 Southern California 105 11-14 Loyola-Chicago 102 17-6 Penn State 83 13-7 IPFW 57 16-5 Ohio State 55 16-7 George Mason 40 18-5

Others receiving points and listed on two or more ballots: Ball State (16-5) 3.

BYU IN THE WEEKLY POLLS

	1/9	1/16	1/23	1/30	2/6	2/13	2/20	2/27	3/6	3/13	3/20	3/27	4/3	4/10	4/17	4/24	5/1	5/8
CSTV/AVCA	4th	2nd	2nd	2nd	2nd	1st	1st	1st	1st	2nd	2nd	2nd						
Volleyball Magazine	1st	1st	1st	2nd	N/A	1st	1st	1st	N/A	2nd	2nd							

ALL-TOURNAMENT TEAM

Russell Holmes and Ivan Perez were named to the Long Beach State Active Ankle Classic after leading the Cougars to wins over Ohio State and Rutgers-Newark. Perez had a match-high 18 kills to go with 10 digs and five blocks against Ohio State. He finished the weekend with 23 kills for a 3.83 per game average, 15 digs and six blocks while hitting .364. Russell Holmes had 10 kills and four blocks against Ohio State and hit .522 for the weekend.

STRONG SERVING IN LONG BEACH

The Cougars had their best serving weekend of the season when they defeated Ohio State and Rutgers-Newark at the Long Beach Tournament. Against Ohio State they had eight aces, including three from Jonathan Charette (tying his career high) and two apiece from Victor Batista and Rodrigo Gomes (a career high). On Saturday, BYU tied a team season-high with nine aces, led by Yosleyder Cala's four, a career high. The 17 aces was the highest weekend total for the Cougars this season.

COUGARS AMONG NATIONAL LEADERS

Following is a list of where several Cougars and the BYU team rank in the top-20 in various statistical categories in the NCAA and the MPSF.

Player	Statistic	NCAA*	MPSF*
Russell Holmes	Hitting Pct.	6 (.454)	2 (.457)
	Blocking	9 (1.43)	3 (1.53)
Ivan Perez	Kills	20 (3.97)	NR
Rob Neilson	Assists	5 (13.31)	5 (13.54)
Team	Hitting Pct.	2 (.345)	1 (.347)

*NCAA rankings include all matches. MPSF rankings include league matches only.

CALA-BRATE GOOD TIMES

Yosleyder Cala had one of the best matches by any player in the nation this season on Friday, March 10, against UC Irvine. For the match, he had 32 kills, a BYU team-season high and a career high for the freshman outside hitter. He also had a career-best 14 digs, added five blocks and two aces and hit .444 for the match.



MOUNTAIN PACIFIC SPORTS FEDERATION

STANDINGS									
	Co	nfere	ence	Ove	erall				
Team	W	L	Pct.	w	L	Pct.			
*UC Irvine	14	2	.875	21	3	.875			
Hawai'i	14	2	.813	17	4	.810			
*Brigham Young	12	4	.750	16	4	.800			
*Pepperdine	13	6	.684	13	6	.684			
Long Beach State	10	6	.625	17	7	.708			
CS Northridge	10	7	.588	15	8	.652			
UC Santa Barbara	8	9	.471	12	11	.522			
UCLA	6	10	.375	14	12	.539			
USC	7	12	.368	11	14	.440			
Pacific	5	11	.313	7	15	.318			
Stanford	2	14	.125	4	18	.182			
UC San Diego	0	16	.000	1	21	.046			
*Clinched MPSF Tournament b	berth								
RESULTS									
RESULIS									
Fri., Mar. 24									
*USC d. Pepperdine, 3-0									
*CS Northridge d. Long Beach S	State,	3-2							
Sat., Mar. 25									
*Hawaii at Pacific, 3-0									
Mon., Mar. 27									
*Hawaii at Pacific, 3-0									
*Denotes MPSF match.									
UPCOMING MATCHE	S								
	0								
Wed., Mar. 29			Sat., Apr.						
*Hawaii at Stanford 7 p.m.						JC Irvine 7 p.m			
Cal Baptist at USC 7 p.m.			*UC San Diego at UCLA 7 p.m. *Pacific at BYU 8 p.m.						
			*Pacific at	BYU	8 p.m.				
Thu., Mar. 30									
*Hawaii at Stanford 7 p.m.									
*UC San Diego at UC Irvine 7 p	o.m.								
Ed. Max 21									
Fri., Mar. 31 *Long Beach State at UCLA 7 p									
*Pacific at BYU 7 p.m.).m.								
*UCSB at CS Northridge 7 p.m.									
ooob at oo Noranage / p.m.									
*Denotes MPSF match.									
MPSF PLAYERS OF T	THE	WFF	ĸ						
Jan. 9			Tyler Hildebi	and. I	BSU				
Jan. 16			Matt Webbe						
Jan. 23			van Perez,						
Jan. 30			Jonathan W			rdine			
Feb. 6			Juan Figuero						
Feb. 13			Jayson Jable			vine			
Feb. 20			Jose Delgad						
Feb. 27			Andy Hein, F						
<u>Mar. 6</u> Mar. 13			Eric Vance,						
			Brian Waite,						
Mar. 27									
Apr. 3									
Apr. 10									
Apr. 17									

AMERICAN VOLLEYBALL COACHES ASSOCIATION

SPORTS IMPORTS/AVCA NATIONAL PLAYERS OF THE WEEK

Jan. 16	Duncan Budinger, LBSU
Jan. 23	Ivan Perez, BYU
Jan. 30	Hudson Bates, George Mason
Feb. 6	Matt Proper, Penn State
Feb. 13	Jayson Jablonsky, UC Irvine
Feb. 20	Dan Rhodes, CS Northridge
Feb. 27	Marc Honore, Saint Francis Univ.
Mar. 6	John Albertson, Ohio State
Mar. 13	Duncan Budinger, LBSU
Mar. 20	Jayson Jablonsky, UC Irvine
Mar. 27	James Grunst, Loyola University-Chicago
Apr. 3	· · · ·
Apr. 10	
Apr. 17	

BYU'S 2006 RECORD WHEN...

0 1/ 1/ 1
Overall
MPSF12-4
vs. Ranked teams
At home
On the road
At a neutral site2-0
A match goes 3 games
A match goes 4 games
A match goes 5 games
BYU win's first game11-1
BYU win's first two games
BYU loses first game

RYILVS PACIFIC STAT COMPADICON

BYU vs. PACIFIC STAT C	BYU vs. PACIFIC STAT COMPARISON									
Team Statistics	BYU	Pacific								
Overall Record	16-4	7-15								
MPSF Record	12-4	5-11								
Attack										
Kills	1206	1163								
Errors	406	507								
Total Attacks	2317	2612								
Attack Pct.	.345	.251								
Kills/Game	15.9	14.9								
Set										
Assists	1144	1105								
Attempts	2288	N/A								
Assist Pct.	.500	N/A								
Assists/Game	15.1	14.2								
Serve										
Aces	80	90								
Errors	353	330								
Attempts	2142	N/A								
Serve Pct.	.835	N/A								
Aces/Game	1.1	1.2								
Serve Receptions										
Errors	69	102								
Errors/Game	0.9	1.3								
Attempts	1588	1872								
Reception Pct.	.957	.946								
Defense										
Digs	671	714								
Digs/Game	8.8	9.2								
Blocking										
Block Solo	20	60								
Block Assist	410	340								
Total Blocks	225.0	230.0								
Blocks/Game	3.0	2.9								
Block Errors	70	43								
Ball Handling Errors	18	5								
Attendance										
Total	43984	2159								
Dates / Avg Per Date	12/3665	10/216								
Neutral site #/Avg	2/0	3/31								
Current Win Streak	2	0								
Home Win Streak	4	0								

THE ATTENDANCE RACE

BYU fans continued to show their support for the men's volleyball team at the last home matches as several thousands showed up to cheer on the Cougars when they played Stanford. On Friday, March 3, 3,728 attended the match, the sixth-largest home crowd of the season. On Saturday, despite playing at the same time of the final home game of the season for men's basketball, 2,025 came out to support the Cougars. BYU sold out both of its matches against Pepperdine and over 4,300 fans attended each night against Cal State Northridge and over 3,500 attended each night against UC Santa Barbara. The Cougars are now averaging 3,643 fans per match, second best in the NCAA.

PEREZ SWEEPS PLAYER OF THE WEEK AWARDS (Jan. 23)

Ivan Perez swept the national and league weekly honors by being named the American Volleyball Coaches Association and Mountain Pacific Sport Federation Player of the Week for his play in then-No. 2 BYU's back-to-back wins over then-No. 8 UC Santa Barbara. On Jan. 20, the sophomore from Puerto Rico had a season-high 23 kills, hit .472 (23-6-36) and recorded six digs and four blocks in leading the Cougars to a 3-1 win over Santa Barbara. BYU started the match with 14 kills on 15 attempts, including Perez going six-for-six. Perez continued his hot play by pounding out a match-high 19 kills and hitting a season-high .571 (19-3-28) on Jan. 21. For the weekend, Perez averaged 6.00 kills per game, hit .516 (42-9-64) and had 46 service return attempts without and error. In 2005, Perez was an AVCA second-team All-American.

CAN YOU DIG IT?

Brian Rowley had the best defensive weekend of his career when BYU defeated USC in back-to-back matches on Friday and Saturday, Feb. 10 and 11. On Friday, he tied his career high with 14 digs in BYU's 3-1 v rally scoring record with 16 digs in the Cougars' come-fromnd two on Saturday but dominated USC in games three, four and behi five 9-1 at home. Rowley recorded 14 digs twice last season.

0-0

.0-0

2-0

.7-1

BYU loses first two games1-3 BYU's attack pct. is under .200.....

BYU has more team blocks 11-2 on Wednesday

on Thursday

on Fridays

on Saturdays

page 3 • BYU Notes

win. On Saturday, he tied the BY	U
nd, 3-2, win. BYU lost games one a	ın
to capture the win and improve to	, 9



2005 REVIEW

FINAL NATIONAL RANKINGS

The Cougars finished the 2005 season with a top-10 national ranking for the ninth-consecutive season, dating back to 1997 when BYU finished fourth. The Cougars have finished in the top-10 in 12 of their 16 seasons since joining the NCAA.

USA Today/CSTV Top 15 Division I-II Coaches Poll

Rank	School	Total Pts.	Rec.	Prev.
1	Pepperdine (16)	240	25-2	1
2	UCLA	219	26-6	4
3	Long Beach State	206	22-10	3
4	Penn State	190	30-4	2
5	UC Santa Barbara	174	16-14	5
6	Cal State Northridge	155	19-14	6
7	Hawai'i	147	19-9	7
8	BYU	132	20-10	8
9	Ohio State	119	24-8	9
10	Loyola-Chicago	91	26-3	10
11	Stanford	81	11-15	11
12	UC Irvine	64	9-20	12
13	Pacific	48	12-18	13
14	George Mason	34	19-10	14
15	Ball State	20	17-15	15

VOLLEYBALL FACTS:

2005 Overall Record: 20-10 Conference Record/Finish: 15-7 / 3rd in MPSF Final National Ranking: 8th Record vs Top-10 teams: 10-8 All-Time Record in NCAA Tournament Play: 7-1 All-Time Record in MPSF Tournament Play: 15-9

2005 ALL-MPSF PERFORMERS:

Michael Burke (Second Team) Victor Batista (Second Team) Ivan Perez (Second Team) Rob Neilson (Honorable Mention)

2005 AVCA ALL-AMERICA PERFORMERS:

Michael Burke (Second Team) Ivan Perez (Second Team)

2005 ASICS ALL-AMERICA PERFORMERS:

Michael Burke (First Team) Victor Batista (Second Team) Ivan Perez (Second Team)

2005 MPSF FINAL REGULAR SEASON STANDINGS

	MPS	SF	OVER/	OVERALL						
TEAM	W	L	Pct.	W	L	Pct.				
Pepperdine	20	2	.909	23	2	.920				
UCLA	18	4	.818	25	5	.833				
BYU	15	7	.682	20	10	.667				
Hawai'i	15	7	.682	19	9	.679				
Long Beach State	14	8	.636	22	10	.688				
UC Santa Barbara	13	9	.591	16	14	.533				
CS Northridge	10	12	.455	19	14	.576				
Stanford	10	12	.455	11	15	.423				
UC Irvine	7	15	.318	9	20	.310				
Pacific	6	16	.273	12	18	.400				
USC	3	19	.136	6	23	.207				
UC San Diego	1	21	.045	2	24	.077				

MATCH-BY-MATCH STATS Date

IVIAI UN	-DI-IWAIGH SI	AIJ								
Date	Opponent	Score	W/L	Att.	Kills	Assists	Digs	Blocks	W-L	MPSF
1/6/06	Cal Baptist	3-1	W	2348	Perez (21)	Neilson (54)	Rowley (11)	Batista (7)	1-0	0-0
1/7/06	Cal Baptist	3-0	W	2598	Evans (15)	Neilson (41)	Neilson (9)	Batista, Holmes (3)	2-0	0-0
1/13/06	CS Northridge	3-1	W	4386	Charette (16)	Neilson (49)	Perez (9)	Holmes (12)	3-0	1-0
1/14/06	CS Northridge	3-1	W	4337	Perez (21)	Neilson (65)	Rowley (11)	Holmes (8)	4-0	2-0
1/20/06	UC Santa Barbara	3-1	W	3912	Perez (23)	Neilson (66)	Neilson (7)	Bat., Hol., Per. (4)	5-0	3-0
1/21/06	UC Santa Barbara	3-0	W	3592	Perez (19)	Neilson (43)	Neilson (6)	Batista (6)	6-0	4-0
1/26/06	at UCLA	3-1	W	745	Perez (21)	Neilson (54)	Evans (9)	Holmes (7)	7-0	5-0
1/28/06	at UCLA	2-3	L	1750	Perez (20)	Neilson (52)	Evans, Perez (8)	Holmes (7)	7-1	5-1
2/3/06	Pepperdine	3-1	W	5395	Perez (21)	Neilson (60)	Perez (11)	Holmes (6)	8-1	6-1
2/4/06	Pepperdine	0-3	L	5682	Cala (20)	Neilson (50)	Five with 5	Batista (3)	8-2	6-2
2/10/06	USC	3-1	W	3263	Charette, Evans (13)	Neilson (58)	Rowley (14)	Holmes, Charette (7)	9-2	7-2
2/11/06	USC	3-2	W	2718	Cala (26)	Neilson (56)	Rowley (16)	Batista, Holmes (5)	10-2	8-2
2/16/06	at UC San Diego	3-0	W	92	Evans (13)	Congelliere (32)	Perez (6)	Holmes (5)	11-2	9-2
2/18/06	at UC San Diego	3-0	W	640	Holmes (9)	Congelliere (26)	Evans (5)	Holmes (7)	12-2	10-2
3/3/06	Stanford	3-0	W	3728	Cala (12)	Neilson (38)	Cala (5)	Holmes (4)	13-2	11-2
3/4/06	Stanford	3-0	W	1757	Cala, Holmes (13)	Congelliere (28)	Rowley (9)	Holmes (3)	14-2	12-2
3/10/06	at UC Irvine	2-3	L	2817	Cala (32)	Neilson (71)	Cala (14)	Batista (10)	14-3	12-3
3/11/06	at UC Irvine	2-3	L	800	Cala (18)	Neilson (57)	Neilson (9)	Batista, Holmes (8)	14-4	12-4
3/17/06	Ohio State	3-1	W		Perez (18)	Neilson (39)	Evans, Perez (10)	Perez (5)	15-4	12-4
3/18/06	Rutgers-Newark	3-0	W		Cala, Charette (12)	Neilson (27)	Evans (6)	Batista (5)	16-4	12-4
3/31/06	Pacific									
4/1/06	Pacific									
4/6/06	Long Beach State									
4/7/06	Long Beach State									
4/14/06	at Hawai'i									
4/15/06	at Hawai'i									

2006 TEAM SEASON HIGHS

Three-Game Matches

Pepperdine (2-4)
50-7-75) vs. UC San Diego (2-16)
Pepperdine (2-4)
Pepperdine (2-4)
Rutgers-Newark (3-18)
s. ŬC San Diego (2-18)

Four-Game Matches

Kills	80 vs. UC Santa Barbara (1-20)
Attack%	.450 (65-16-109) vs. UCLA (1-26)
Assists	75 vs. UC Santa Barbara (1-20)
Digs	44 vs. Cal State Northridge (1-14)
Aces	9 vs. UCLA (1-26)
Total Blocks	24.0 vs. Cal State Northridge (1-14)

Five-Game Matches

Kills	80 vs. UC Irvine (3-10)
Attack%	.385 (73-23-130) vs. USC (2-11)
Assists	77 vs. UC Irvine (3-10)
Digs	44 vs. UC Irvine (3-10)
Aces	8 vs. UC Irvine (3-11)
Total Blocks	19.0 vs. UC Irvine (3-10)

MPSF PRESEASON COACHES' POLL

BYU was picked to finish first in the Mountain Pacific Sports Federation for the 2006 season in the firstever MPSF Preseason Men's Volleyball Coaches' Poll. The Cougars finished third in the MPSF at 15-7 last season and were 20-10 overall and ranked No. 8 in the final USA Today/CSTV Coaches' poll.

"It's a great honor to think other coaches think so highly of our program," BYU coach Tom Peterson said. "Obviously it's a good challenge for us to live up to those expectations. Of course the idea is to be in that same spot at the end of the season."

Rank	Team	Points (First-place votes)	2005 team record	2005 MPSF finish
No. 1	Brigham Young	28 points (6)	20-10 (15-7 MPSF)	#3
No. 2	UCLA	37 points (3)	26-6 (18-4 MPSF)	#2
No. 3	Long Beach State	40 points (1)	22-10 (14-8 MPSF)	#5
No. 4	Pepperdine	47 points (1)	25-2 (20-2 MPSF)	#1 MPSF Champ
No. 5	Hawai`i	49 points	19-9 (15-7 MPSF)	#4
No. 6T	Cal State Northridge	78 points (1)	19-13 (10-12 MPSF)	#7
No. 6T	UC Santa Barbara	78 points	16-14 (13-9 MPSF)	#6
No. 8	UC Irvine	80 points	9-20 (7-15 MSPF)	#9
No. 9	Pacific	113 points	12-18 (14-8 MPSF)	#10
No. 10	USC	119 points	6-23 (3-19 MPSF)	#11
No. 11	Stanford	123 points	11-15 (10-12 MPSF)	#8
No. 12	UC San Diego	144 points	2-24 (1-21 MPSF)	#12

2006 BYU Men's Volleyball

page 4 • BYU Notes



LAST YEAR'S BOXES VS. PACIFIC

2006 BYU Men's Volleyball page 5 • Opponent Information

1st Match Site: Stockton, Calif. (Spanos Center) Date: Mar 11, 2005 Attend: 550 Time: 1:33 Referees: Mickey Matthews, Eric Asami
 PCT
 A
 SA
 SE
 RE
 DIG
 BS
 BA
 BE
 BHE
 TTS

 .294
 0
 0
 0
 0
 0
 5
 1
 0
 10.5

 .208
 1
 0
 4
 0
 3
 0
 2
 0
 10.5

 .208
 1
 0
 4
 0
 3
 0
 2
 0
 0
 10.5

 .208
 0
 2
 0
 3
 0
 1
 0
 10.5

 .200
 35
 5
 1
 6
 0
 1
 0
 10.5

 .200
 35
 2
 0
 3
 0
 3
 0
 3
 3.5

 .545
 1
 1
 1
 1
 0
 1
 0
 1.5

 .200
 0
 0
 0
 0
 0
 0
 0
 0
 0
 0
 0
 0
 0
 0
 0
 0 ## BYU GPK E TA
 EYU
 Michael
 3
 8
 3

 PEREZ, Ivan
 3
 11
 6

 PATTERSON, Ca.
 3
 6
 5

 NEILSON, Rob
 3
 2
 1

 BATISTA, Victor
 3
 8
 2

 VELISON, Rob
 3
 7
 4

 ROWLEY, Brian
 3
 0
 0
 17 24 11 5 11 13 0 14 NEILSON, Rob 15 BATISTA, Victor 17 EVANS, Taylor 7 ROWLEY, Brian 11 HOLMES, Russell 3 0 0 Totals...... 3 42 21 .000 1 0 0 0 .259 39 8 13 3 0 81 TEAM ATTACK PER GAME K E TA Pct 12 8 26 .154 15 8 30 .233 15 5 25 .400 Game 2 3 TOTAL TEAM BLOCKS: 6.0 1 2 30 30 25 28 3 30 24 GAME SCORES TEAM RECORDS 10-6, 5-4 MPSF 11-11, 5-9 MPSF Brigham Young Pacific

 ##
 Pacific
 GP
 K
 E
 TA

 2
 HAZELETT, Mitch
 3
 0
 1
 2

 3
 BRIZUELA, Maur.
 3
 4
 5
 15

 1
 METZ, Bryson
 3
 7
 4
 14

 13
 DAUBURS, Nils
 3
 5
 3
 10

 14
 CHEN-EYERLEY
 3
 0
 4
 9

 5
 CUNNINGHAM, D.2
 0
 4
 9

 5
 CUNNINGHAM, D.2
 0
 0
 0

 18
 GONZALES, Mike
 3
 0
 0
 0

 TEAM
 TALEXANDER, Brad1
 1
 0
 0
 0

 PCT
 A
 SA
 SE
 RE
 DIG
 BS
 BA
 BE
 BHE
 TIS

 -.500
 35
 0
 5
 0
 0
 0
 5
 0
 1
 2.5

 -.067
 0
 4
 4
 3
 0
 3
 0
 5.5

 466
 0
 4
 0
 4
 0
 2
 0
 0
 2.6

 2040
 0
 2
 2
 1
 0
 0
 1
 0
 2
 0
 0
 2.1
 TA 2 15 35 14 10 5.5 21.0 9.5 7.5 4.0 0.0 1.0 .200 0 0 4 0 3 1 3 0 0 0 0 0 0 8 0 0 0 0 0 0 0 0 9 ADAMSON, Brian 1 0 18 GONZALES, Mike 3 0 TEAM 0 0 0 0.0 Õ Ő Ő õ 0.0

0 0 12 3

0 0.0

56.0

0 0

22 Ō

3 3 36 19 87 .195 35 3 19 8 17 1 22 0 2 51.0 Totals..... TEAM ATTACK PER GAME Game K E TA Pct 1 10 7 26 .115 2 14 4 32 .312 3 12 8 29 .138

TOTAL TEAM BLOCKS: 12.0

2nd Match

Site: Stockton, Calif. (Spanos Center) Date: Mar 12, 2005 Attend: 547 Time: 1:54 Referees: John Kinyon, Ray Mink

## BYU 3 BURKE, Michael 4 PERSZ, Ivan 9 PATTERSON, Cas 14 NELSON, Rob 15 BATISTA, Victor 17 EVANS, Taylor 2 STEWART, Bryan 6 HEVES, Matt 7 ROWLEY, Brian 11 HOLMES, Russell TEAM Totals	4 4 4 4 2 1 4 2 1 2	K E 7 4 24 4 6 5 1 8 2 10 6 0 0 0 0 0 0 0 0 58 2	TA 16 34 17 7 19 26 0 0 0 0 0 0 119	PCT .188 .588 .571 .316 .154 .000 .000 .000 .000 .000	43 0 2 0	SA 2 1 0 3 0 0 0 0 11	SE 2 4 3 4 4 0 0 0 0 19	RE 0 1 2 0 0 2 0 0 1 0 1 7	DIG 1 9 1 3 2 0 0 13 0 32	BS 0 0 1 0 0 0 0 0 0 1	BA 3 1 1 1 0 0 0 0 8	BE 0 2 0 3 0 0 0 0 5	BHE 0 1 0 1 0 0 0 1 0 3	PTS 10.5 26.5 5.5 6.5 11.5 13.0 0.5 0.0 0.0 0.0 74.0
TEAM ATTACK PER G Game K E TA 1 17 4 25 2 14 6 30 3 16 6 31 4 11 7 33 TOTAL TEAM BLOCKS	Pct .520 .261 .323 .12	7 3												
TOTAL TEAM BLOCK	5: 5.0													
GAME SCORES Brigham Young Pacific	1 30 17		3 26 30		11-	7, 6	5 M	ore PSF MPSI						
## Pacific 2 HAZELET, Mitch 3 BRIZUELA, Maur. 6 ZODROW, Brian 11 METZ, Bryson 13 DAUBURS, Nils 14 CHEN-BYERLEY 5 CUNNINGHAM, d. 7 ALEXANDER, Brai 18 GONZALES, Mike TEAM Totals	4 4 4 4 2 61 4	K E 2 2 10 3 20 4 5 2 10 1 8 0 0 0 0 0 0 0 55 1	TA 4 23 37 11 17 15 0 0 0 2 107	PCT .000 .304 .432 .273 .529 .533 .000 .000 .000 .000	0 2	SA 0 1 2 0 2 1 0 1 0 7	SE 2 3 0 9 0 1 0 1 8	RE 0 1 0 3 0 2 1 0 1 3 11	DIG 5 4 5 5 1 0 1 0 11 32	BS 0 1 0 0 0 0 0 1	BA 1 3 2 6 3 0 0 0 18	BE 2 0 0 1 0 0 0 0 3	BHE 2 0 0 1 1 0 0 0 4	PTS 2.5 13.5 23.5 6.0 15.0 10.5 0.0 1.0 0.0 72.0
TEAM ATTACK PER G Game K E TA 1 8 1 19 2 17 3 30 3 14 1 24 4 16 7 34 TOTAL TEAM BLOCKS	Pct .361 .461 .542 .261	7 2 5												

A LOOK AT PACIFIC

Pacific comes to Provo with a record of 7-15 overall and 5-11 in the Mountain Pacific Sports Federation. The Tigers are coming off back-to-back three-game losses to No. 3 Hawai'i. Prior to playing the Warriors, Pacific had won consecutive matches for the first time in 2006 by beating Cal State Northridge and UC Santa Barbara, both MPSF matches. The Tigers' other league wins came against UC San Diego, Stanford and USC. Brian Adamson leads Pacific in kills, averaging 4.34 per game. Simon Chen-Byerley leads in blocks per game at 1.16 and Mitch Hazelett quaterbacks the offense and averages 12.23 assists per game.

LAST TIME VS. PACIFIC

BYU and Pacific played twice in Stockton, Calif. in 2005. The Cougars swept the first match (30-25, 30-28, 30-24). Ivan Perez led te Cougars with 11 kills while Victor Batista added eight kills and hit .545. BYU out-hit Pacific, .259 to .195. The Cougars took game one in the second match in commanding fashion, winning 30-17. Pacific turned the tides, winning the next three games (30-24, 30-26, 30-25) to win the match. Perez had a big night for BYU, recording 24 kills, nine digs and hitting .588. Brian Zodrow had 20 kills for the Tigers while hitting .432.

PACIFIC'S TOP PLAYERS

Pos.	No.	Name	Ht.	Wt.	Yr.	Hometown / Prev. School	K/G	Blk/G	Dig/G
OH	9	Brian Adamson	6-9	_	Sr.	Arlington Heights, III. / Prospect HS	4.18	0.71	1.11
OH	11	Andreas Baboulidis	s 6-3	—	Jr.	Ruesselsheim, Germany / FH Wiesbaoten	3.56	0.58	1.55
OH	13	Pekka Seppanen	6-2	_	So.	Kuopio, Finland / Katelli HS	3.17	0.53	2.09
S	2	Mitch Hazelett	6-5	—	Jr.	Roanoke, Ind. / Bishop Luers HS	12.2 (ast)	0.70	1.14
MB	14	Simon Chen-Byerley	6-5	_	So.	Northfield, III / New Trier HS	1.68	1.19	0.32

SERIES NOTES VS. PACIFIC

The Cougars and Tigers will meet for the 20th and 21st time in the history of the series when they square off Friday and Saturday in the Smith Fieldhouse. BYU owns a 9-0 advantage in Provo against Pacific. Five of those home wins have been sweeps while the other four went to four games. Last season, the Cougars and Tigers split two matches in Stockton. The first was a BYU sweep and the second was a four-game win for Pacific.

Overall Series Record: 14-5 BYU Record in Provo: 9-0 BYU Record in Stockton, Calif.: 5-5 BYU Record at Neutral Sites: 0-0 BYU Record under Tom Peterson: 4-2 Longest BYU win streak: 4 Longest Pacific win streak: 1

Match-by-Match Results:

Match-Dy-P	viatch Results					
Date	Location	W	L	3 Games	4 Games	5 Games
2/6/93	Home	1		3-0		
2/18/94	Away	1		3-0		
1/28/95	Home	1		3-0		
2/17/96	Away		1		1-3	
3/22/97	Home	1			3-1	
3/31/98	Away	1		3-0		
1/22/99	Home	1			3-1	
4/24/99*	Home	1		3-0		
1/18/00	Away		1			2-3
3/30/01	Away	1		3-0		
3/31/01	Away		1			2-3
1/18/02	Home	1			3-1	
1/19/02	Home	1			3-1	
1/20/03	Away		1			2-3
1/21/03	Away	1				3-2
2/6/04	Home	1		3-0		
2/7/04	Home	1		3-0		
3/11/05	Away	1		3-0		
3/12/05	Away		1		1-3	
RECORD	H: 9-0	14	5	9-0	4-2	1-3
	A: 5-5					



ROSTER BREAKDOWN

MB/OH Sr. 3.53 kpg, 38 aces, 108 digs, 97 blks Taylor Evans OH/OPP Sr. 2.31 kpg, 33 aces, 92 digs Russell Holmes MB So. 1.09 kpg, .368 pct, 67 blk Rob Neilson S Sr. 2,670 ast, .340 pct, 137 digs, 98 blks Ivan Perez OH So. 3.78 kpg, .331 pct, 150 digs, 75 blks

STARTERS LOST (2):

Brian Rowley

	- (_).		
Michael Burke	MB	6-8	2.52 kpg, .460 pct, 144 blk
Casey Patterson	OPP	6-6	2.45 kpg, 35 aces, 127 digs

Sr. 206 digs, 25 ast

LETTERWINNERS RETURNING (9):

LIB

Victor Batista	MB/OH	Sr.	3.53 kpg, 38 aces, 108 digs, 97 blks
Brian Congelliere	S	So.	5 gp, 4 ast
Taylor Evans	OH/OPP	Sr.	2.31 kpg, 33 aces, 92 digs
Russell Holmes	MB	So.	1.09 kpg, .368 pct, 67 blk
Rob Neilson	S	Sr.	2,670 ast, .340 pct, 137 digs, 98 blks
Ivan Perez	OH	So.	3.78 kpg, .331 pct, 150 digs, 75 blks
Brian Rowley	LIB	Sr.	206 digs, 25 ast
Bryan Stewart	OPP/MB	Jr.	39 gp, 11 kills, 1 aces

LETTERWINNERS LOST (3):

Rob Congelliere	OH	6-4 14	1 gp, 5 kills, 6 digs
Michael Burke	MB	6-8 2.	52 kpg, .460 pct, 144 blk
Casey Patterson	OPP	6-6 2.	45 kpg, 35 aces, 127 digs

OTHER RETURNING PLAYERS (2):

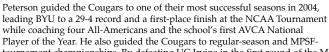
			· ·
Scott Cox	OPP	6-3	Jr.
Trent Sorensen	MB	6-7	So.

RETURNING FROM LDS MISSIONS (2):

Shaun Mauina	ОН	6-1	Fr. (Redshirt in 2003)
Chip Neff	S	6-4	Fr. (Redshirt in 2003)

NEWCOMERS	(10):		
Joshua Allen	OH	6-4	Jr.
	Signed out	t of Gold	len West College (Hacienda Heights, Calif.)
Josh Brecheisen	OPP	6-4	Jr.
	Walkon		
Yosleyder Cala	OH	6-8	Fr.
	Signed o	ut of C	uba
Jonathan Charette	OPP	6-2	Jr.
	Signed o	ut of Lo	ong Beach City (Fullerton, Calif.)
Curtis Cohun	OH	6-5	Fr.
	Signed o	ut of A	goura HS (Calabasas Hills, Calif.)
Rodrigo Gomes	OH	6-2	Fr.
	Signed o	ut of In	npacto (Rio de Janiero, Brazil)
Ryan Oates	MB	6-6	Fr.
	Signed o	ut of W	/heaton HS (Wheaton, III.)
Yamil Perez	S	6-1	Fr.
	Signed ou	It of Co	olegio Marista (Guaynabo, Puerto Rico)
Andy Pompei	LIB	5-10	Fr.
	Signed o	ut of Fa	airview Park HS (Fairview, Ohio)
Quentin Smith	OPP	6-6	Fr.
	Signed o	ut of S	kyline HS (Sandy, Utah)
Va'a Futi Tavana	OH	6-8	Fr.
	Signed o	ut of K	auai HS (Kalheo, Hawai`i)

Tom Peterson, coach of two NCAA national championship teams, BYU alum and 1994 NCAA Coach of the Year, enters his fourth year as the head coach of the Cougar men's volleyball program. In 2005, he led BYU to a 20-10 overall record and a third-place finish in the MPSF at 15-7 despite returning just two starters from the 2004 National Championship team. It was the Cougar's fourthconsecutive 20-win season and third in three years under Peterson. He coached four All-MPSF performers and three All-Americans in 2005.



tournament championships. By defeating UC Irvine in the first round of the MPSF Tournament, Peterson earned the 300th win of his collegiate coaching career. His record currently stands at 200-72 coaching NCAA men's volleyball (BYU and Penn State) and 324-151 overall.

With a victory over Lewis in the NCAA Semifinals, Peterson led BYU to its fourth National Championship match in six years. After splitting the first four games with Long Beach State, the Cougars came back from a 10-6 deficit and saved two 49er match points to win the decisive fifth game, 19-17. A native of Orem, Utah, Peterson came to BYU in 2002 with over 20 years of volleyball coaching experience, including 17 years as a collegiate head coach. In 1983, he was an assistant to women's coach Elaine Michaelis. In 1984, Peterson assumed the head-coaching duties of the BYU men's volleyball club team, guiding the Cougars to three consecutive National Collegiate Club Championships from 1986-88.

After five seasons at BYU as coach of the club team, Peterson was hired as the head coach of the Penn State NCAA men's volleyball team (1989-94). He guided Penn State to five NCAA Final Four appearances in six years, including a National Championship in 1994. That National Championship victory was one of Peterson's most memorable coaching experiences, as it was "a thrill to be the first non-California team to win." The Nittany Lions earned a 25-3 (.893) record in 1994 and Peterson was named the NCAA Men's Volleyball Coach of the Year. During his six years at Penn State, Peterson guided the Nittany Lions to a 128-50 (.719) overall record.

His next coaching stop was a three-season stint as the head women's coach at Salt Lake Community College, where he posted an 83-38 (.686) record from 1996-98. He had been working full-time as a physical education teacher at SLCC when he was asked to start a women's volleyball team. The team was ranked No. 7 in its first year.

After SLCC he coached the Utah State women's team for two seasons, leading the team to a 22-10 record in 2000, only his second year with the program. That season, the Aggies earned an NCAA Tournament berth for the first time in program history, advancing to the second round. Peterson guided Utah State to as high as No. 17 in the national polls and finished ranked No. 22, marking the program's first top-25 ranking. The University of New Mexico then hired Peterson as the head coach of its women's team. He coached the Lobos for one season before returning to BYU in 2002.

Education has always been important to Peterson, who holds a doctoral degree in physical education administration, curriculum and instruction from BYU with a minor in educational psychology (1992). He earned his bachelor's degree in physical education and his secondary teaching certificate from BYU in 1978. In 1982 Peterson earned a master's degree in professional leadership from BYU. He currently teaches sports psychology at BYU. Peterson is married to the former Sheryl Rice of Bakersfield, Calif. Sheryl is also active in the volleyball circle, having served as the director of the Lobo Volleyball League in Albuquerque, one of the largest recreational volleyball programs in the country. Outside of volleyball, the Petersons enjoy traveling, yard sales and gardening.

THE PETERSON FILE

• Coach of the 2004 (BYU) and 1994 (Penn State) NCAA National Champions

- First coach in NCAA history to win a National Championship at two different schools
- 1994 NCAA Coach of the Year and 2003 MPSF Co-Coach of the Year
- Seven Final Four appearances as a head coach
- Led BYU to both MPSF regular-season and post-season tournament championships
- Coached the first non-California team to win the NCAA National Championship in 1994 (Penn State)

• Spent five years as the head coach of the BYU men's club volleyball team from 1984-1988, winning threeconsecutive National Collegiate Club Championships

CAREER R	ECORD	
Year	School	Record
2005	BYU	20-10
2004	BYU	29-4
2003	BYU	23-7
2001	New Mexico (Women's)	5-20
2000	Utah State (Women's)	22-10
1999	Utah State	14-12
1998	Salt Lake Community (Women's)	33-14
1997	Salt Lake Community	25-11
1996	Salt Lake Community	25-13
1994	Penn State	25-3
1993	Penn State	21-5
1992	Penn State	17-13
1991	Penn State	28-6
1990	Penn State	20-12
1989	Penn State	17-11
Totals		(Overall) 324-151
		(NCAA Men's) 200-71

www.byucougars.com

2006 BYU Men's Volleyball

page 6 • Head Coach Tom Peterson





page 7 • Roster Breakdown

2006 BYU NUMERICAL ROSTER

NO.	NAME	HT.	WT.	POS.	YR.
1	Yosleyder Cala	6-8	200	OH	Fr.
2	Bryan Stewart	6-5	190	OPP/MB	Jr.
3	Jonathan Charette	6-2	185	OPP	Jr.
5	Brian Congelliere	6-2	190	S	So.
6	Shaun Muaina	6-1	195	OH	Fr.
7	Brian Rowley	6-0	175	LIB	Sr.
8	Ivan Perez	6-4	210	OH	So.
10	Scott Cox	6-3	195	OPP	Jr.
11	Russell Holmes	6-8	185	MB	So.
12	Andy Pompei	5-10	140	LIB	Fr.
14	Rob Neilson	6-3	180	S	Sr.
15	Victor Batista	6-6	170	OH/MB	Sr.
17	Taylor Evans	6-2	175	OH/OPP	Sr.
18	Rodrigo Gomes	6-2	200	OH	Fr.
19	Trent Sorensen	6-7	225	MB	So.
	Joshua Allen	6-4	180	OH	Jr.
	Josh Brecheisen	6-2	195	OPP	Sr.
	Curtis Cohun	6-5	195	OH	Fr.
	Chip Neff	6-4	165	S	Fr.
	Ryan Oates	6-6	195	MB	Fr.
	Yamil Perez	6-1	175	S	Fr.
	Quentin Smith	6-6	200	OPP	Fr.
	Futi Tavana	6-8	250	OH	Fr.

Head Coach: Tom Peterson, 4th year (BYU, 1978) Assistant Coaches: Grayson DuBose (BYU, 1995), Shawn Patchell (BYU, 1995) Volunteer Assistant: Chris Gorny (BYU, 2005)

BREAKDOWN BY CLASS

FRESHMAN

FRESHMAN		
Yosleyder Cala	6-8	OH
Curtis Cohun	6-5	OH
Rodrigo Gomes	6-2	OH
Shaun Muaina	6-1	OH
Chip Neff	6-4	S
Ryan Oates	6-6	MB
Yamil Perez	6-1	S
Andy Pompei	5-10	LIB
Quentin Smith	6-6	OPP
Futi Tavana	6-8	OH
SOPHOMORE		
Brian Congelliere	6-2	S
Russell Holmes	6-8	MB
Ivan Perez	6-4	OH
Trent Sorensen	6-7	MB
JUNIOR		
Joshua Allen	6-4	OH
Jonathan Charette	6-2	OPP
Scott Cox	6-3	OPP
Bryan Stewart	6-5	OPP / MB
SENIOR		
Victor Batista	6-6	OH / MB
Josh Brecheisen	6-2	OP
Taylor Evans	6-2	OH
Rob Neilson	6-3	S
Brian Rowley	6-0	LIB

HOMETOWN / PREVIOUS SCHOOL
Ciego Avila, Cuba / Marcelo Salado
Sandy, Utah / Alta HS
Fullerton, Calif. / Long Beach City
Newbury Park, Calif. / St. Louis School
Henderson, Nev. / Basic High School
San Diego, Calif. / Mt. Carmel HS
Mayaguez, Puerto Rico / Colegio San Benito
Blackfoot, Idaho / UVSC
Fountain Valley, Calif. / Fountain Valley HS
Fairview Park, Ohio / St. Edward HS
Pacific Palisades, Calif. / Pacific Palisades
Tamayo, Dominican Republic / Maria Antonio Gomez HS
Alamo, Calif. / Monte Vista HS
Rio de Janiero, Brazil / Impacto
Palmdale, Calif. / Highland HS
Hacienda Heights, Calif. / Golden West Col.
Livermore, Calif. / Granada HS
Calabasas Hills, Calif. / Agoura HS
Thousand Oaks, Calif. / Thousand Oaks HS
Winfield, III. / Wheaton North HS
Guaynabo, Puerto Rico / Colegio Marista
Sandy, Utah / Skyline, HS
Kalaheo, Hawai`i / Kauai HS

OUTSIDE HITTER Joshua Allen Yosleyder Cala Curtis Cohun Taylor Evans Rodrigo Gomes Shaun Muaina Ivan Perez Futi Tavana	6-4 6-8 6-5 6-2 6-2 6-1 6-4 6-8	он он он он он он он
OPPOSITE HITTER Josh Brecheisen Jonathan Charette Scott Cox Quentin Smith Bryan Stewart	6-2 6-2 6-3 6-6 6-5	OPP OPP OPP OPP OPP / MB
MIDDLE BLOCKER Victor Batista Russell Holmes Ryan Oates Trent Sorensen	6-6 6-8 6-6 6-7	MB / OH MB MB MB
SETTER Brian Congelliere Chip Neff Rob Neilson Yamil Perez	6-2 6-4 6-3 6-1	S S S S
LIBERO Andy Pompei Brian Rowley	5-10 6-0	LIB LIB

www.byucougars.com

PRONUNCIATION GUIDE

Victor Batista Ba-TEE-sta Josh Brecheisen BREEK-sen Yosleyder Cala Yo-SLAY-der CA-la Jonathan Charette Shar-ET **Curtis Cohun** Coh-HOON Brian Congelliere Con-ja-LEER **Rodrigo Gomes** Rod-REE-go GO-mes Shaun Muaina Mo-I-na Ivan Perez E-von PEH-rez Yamil Perez Yah-MEEL PEH-rez Andy Pompei Pom-PAY Futi Tavana FOO-tee Tah-VAH-nah

Grayson DuBose Doo-BOES Shawn Patchell PATCH-ul



page 8 • 2006 Box scores

2006 SEASON BOX SCORES	Match 3 No. 5 Cal State Northridge at No. 4 BYU • Jan. 13, 2006
Match 1 Cal Baptist at BYU - Jan. 6, 2006 ## Cal Baptist at BYU - Jan. 6, 2006 ## Cal Baptist at BYU - Jan. 6, 2006 ## Cal Baptist at BYU - Jan. 6, 2006 FK FK FK PCT A SA SE RE DIG BS BA BE BHE PTS AJANAKAS Solut 1 7 38 .158 2 0 6 0 7 0 2 0 14.0 3 GUNTHOR, Urs 4 14 2 28 .462 2 0 6 0 7 0 2 0 1 0 0 1.65 AWUDU, Shamsu 1 0	## CS Northridge GP K E TA PCT A SA SE RE DIG BS BA BE BHE 1 Kneubuhl, Isaac 4 6 8 23 .087 1 0 5 1 8 0 2 0 1 3 Lischer, James 4 12 3 23 .391 0 0 4 0 0 3 2 0 4 Waite, Brian 4 13 9 29 .138 0 4 0 0 3 0 0 1 4 0 0 3 0 0 1 4 0 0 3 0 0 1 0
41 ANDERS, Bryan 1 0 0 0 0.00 0 1 0	TEAM ATTACK PER GAME Came K E TA Pct 1 15 6 29 310 2 13 10 34 .088 3 13 13 39 .000 4 16 8 34 .235
3 19 6 41 .317 4 14 8 37 .162 TOTAL TEAM BLOCKS: 7.5	TOTAL TEAM BLOCKS: 7.5 GAME SCORES 1 2 3 4 TEAM RECORDS CSN Matadors 30 26 24 24 2-2; 0-1 MPFS
GAME SCORES 1 2 3 4 TEAM RECORDS CBU Lancers 26 30 27 26 0-2 NAIA BYU Cougars 30 26 30 30 1-0:0-0 MPFS	BYU Cougars 24 30 30 30 3-0; 1-0 MPFS ## BYU GP K E TA PCT A SA SE RE DIG BS BA BE BHE 3 CHARETTE, Jon. 4 14 3 30 .367 0 0 4 0 5 0 6 0 0
## BVU GP K E TA PCT A SA SE RE DIG BS BA BE BHE PTS 3 CHARETTE, Jon. 4 8 5 22 .136 0 0 2 0 3 0 2 1 1 9.0 8 PEREZ, Ivan 4 21 5 42 381 2 0 3 0 7 0 3 0 0 2.2.5 14 HELISON, Rob. 4 3 1 5 42 1 1 0 9 0 5 0 0 5.5 15 BATISTA, Victor 4 10 2 19 42.1 1 2 0 1 0 0 5.5 15 BATISTA, Victor 4 10 2 19 42.1 1 2 5 0 2 0 7 1 0	8 PEREZ, Ivan 4 10 9 31 .032 1 0 5 0 9 0 7 0 0 11 HOLMES, Russell 1 1 18 .556 1 1 0 0 2 0 4 2 3 0 1 15 BATISTA, Victor 4 7 2 11 .455 1 0 5 0 3 1 4 .500 49 0 2 0 4 2 3 0 1 15 BATISTA, Victor 4 7 2 11 .455 1 0 5 0 1 3 0 4 1 0 7 ROWLEY, Brian 0 8 20 0
7 ROWLEY, Brian 4 0 0 .000 1 0 0 1 0	TEAM ATTACK PER GAME Game K E TA Pet 1 14 7 34 .206 2 14 8 35 .171 3 11 7 24 .167 4 16 2 .9 .483
2 16 8 37 216 3 18 4 38 368 4 13 4 29 310	TOTAL TEAM BLOCKS: 24.0
TOTAL TEAM BLOCKS: 12.5	Site: Smith Fieldhouse BYU (Elaine Michaelis) Date: Jan 13, 2006 Attend: 4386 Time: 2 H 5 M Referees: Burt Fuller, Daphne Nelson, Maetani
Site: Smith Fieldhouse BYU (Elaine Michaelis) Date: Jan 06, 2006 Attend: 2348 Time: 2H 5M Referees: Tom Given, Les Calles, Maetani	Match 4
Match 2 Cal Baptist at BYU+Jan. 7, 2006 ## Cal Baptist at BYU+Jan. 7, 2006 FK E TA PCT A SA SE RE DIG BS BA BE BHE PTS AJANAKO, Seidu 3 16 6 33 .303 0 0 7 0 8 0 1 0 0 16.5 3 GURTHOR, Urs 3 9 0 18 500 0 2 1 0 0 1.00 4 9 0 10.0 0 1 0	No. 5 Cal State Northindge at No. 4 BYU- Jan. 14, 2006 THM SA A A A A A B
TEAM ATTACK PER GAME Game K E TA Pot 1 13 6 32 219 2 14 7 30 233 3 18 6 37 .324	TEAM ATTACK PER GAME Game K E TA Pct 1 16 0 36 .167 2 15 9 35 .171 3 21 7 36 .389 4 14 3 36 .306
TOTAL TEAM BLOCKS: 2.5	TOTAL TEAM BLOCKS: 14.0
GAME SCORES 1 2 3 TEAM RECORDS CBU Lancers 22 62 70 31, NAIA BYU Cougars 30 30 20 2-0;0-0 MPFS	GAME SCORES 1 2 3 4 TEAM RECORDS CSN Matadors 28 25 30 25 23, 0-2 MPFS BYU Cougars 30 30 26 30 4-0; 2-0 MPFS
## BYU GP K E TA PCT A SA SE RE DIG BS BA BE BHE PTS 3 CHARETTE, Jon. 3 6 0 14 429 2 5 0 4 0 2 0 0 7.0 8 PEREZ, Ivan 3 12 6 24 250 0 1 3 0 6 0 2 0 0 7.0 14 HELISON, Rob 3 1 0 2 500 41 1 0 0 1 1 0 1 10 9 0 1 10 1	## BYU GP K E TA PCT A SA SE RE DIG BS BA BE BHE 3 CHARETTE, Jon. 4 9 6 26 .115 0 1 2 0 7 0 6 1 0 0 1 0 0 1 0 0 1 0 0 1 0 0 1 0 0 1 0 0 1 0 0 1 0 0 1 0 0 1 0 0 1 0 0 1 0 0 1 0 0 1 0 0 1 0 0 1 0 0 1 0 0 1 1 4 0 0 1 1 4 0 0 1 1 3 1 1 1 3 0 1 1 1
TEAM ATTACK PER GAME Game K E TA Pct 1 18 1 28 .607 2 16 3 29 .448 3 17 5 35 .343	TEAM ATTACK PER GAME Game K E TA Pct 1 17 7 32 .312 2 17 6 35 .314 3 15 7 32 .250 4 19 6 41 .317
TOTAL TEAM BLOCKS: 6.5	TOTAL TEAM BLOCKS: 15.5 Site: Smith Fieldhouse BYU
Stle: Smith Fieldhouse BYU (Elaine Michaelis) Date: Jan 07, 2006 Attend: 2598 Time: 1H 30M Referees: Maile Jewkes, Tom Given, Maetani	Stet: smin Friedhouse BYO Date: Jan 14, 2006 Attend: 4337 Time: 2H 7M Referees: Daphne Nelson, Burt Fuller, Maetani

BHE 1 0 0 0 0 0 1 0 0 2	PTS 7.0 13.5 14.5 12.5 9.0 3.0 0.0 6.0 0.0 65.5	Watch 5 %0.8 UC Santa Barbara at No. 2 BYU+Jan. 20, 2006 ## UC Santa Barbara at No. 2 BYU+Jan. 20, 2006 ## UC Santa Barbara at No. 2 BYU+Jan. 20, 2006 # Berman, Bryan 1 4 21 Af6 0 0 0 0 0 15.5 8 Brisher, Michael 4 2 1 4/6 0 0 2 0 6 0 3 0 0 15.5 8 Fisher, Michael 4 2 500 49 0 1 0 0 1.5 21 Brunner, Theo 4 1 0 2 20 0 0 1 0 0 1.5 31 Richman, Aaron 3 6 4 16 1.25 0 0 1 0
		Game K E TA Pct 1 1 5 24 250 2 21 5 37 432 3 18 7 37 297 4 21 9 39 308
		TOTAL TEAM BLOCKS: 6.5 GAME SCORES 1 2 3 4 TEAM RECORDS
BHE 0	PTS 17.0	UCSB 17 37 23 30 2-4; 1-2 MPSF BYU Cougars 30 35 30 32 5-0; 3-0 MPSF
0 0 1 0 0 0 1	13.5 19.0 6.5 12.0 13.0 0.0 0.0 81.0	## BYU CP K E TA PCT A SAS RE DIG BE BHE PIE PTS 3 CHARETTE, Jon. 4 10 6 2 3 1 0
		TEAM ATTACK PER GAME Game K E TA Pct 1 17 2 22 682 2 26 9 42 405 3 18 5 32 406 4 19 6 35 .371
		TOTAL TEAM BLOCKS: 8.5
		Site: SMITH FIELDHOUSE BYU (ELAINE MICHAELIS CRT) Date: Jan 20, 2006 Attend: 3912 Time: 2 H 16M Referees: TOM GIVEN, LES CALLES, K. MAETANI
BHE 0 0 0 0 0 0 0 0 0 0 0	PTS 12.5 9.0 19.5 2.5 9.5 2.5 11.5 0.0 17.0 85.0	Match 6 B Mo. 8 UC Santa Barbara GP K E TA PCT A SA SE RE DIG BS B BE BHE PTS 3 Odinez, Jared 2 3 4 11 -091 1 0 3 0 3 0
		TEAM ATTACK PER GAME Game K E TA Pct 1 17 5 38 .316 2 17 10 32 .219 3 12 9 .33 .091
		TOTAL TEAM BLOCKS: 3.0 GAME SCORES 1 2 3 TEAM RECORDS
BHE 0	PTS 13.0	UCBB Gauchos 24 28 24 25, 1-3 MPFS BYU Cougars 30 30 30 6-0; 4-0 MPFS
	21.5 14.0 3.0 22.0 14.0 0.0 0.0 0.0 87.5	## BYU GP K E TA PCT A SA SE RE DIG BS B C C3 O 0 3 0 0 1.1 3 PEREZ, Ivan 3 9 2 24 1 0 2 0 1 0 2 0 1 0 0 0 0 0 0 0 0 0 0 1 1 0 <
		TEAM ATTACK PER GAME Game K E TA Pct 1 21 4 40 .425 2 12 6 26 .231 3 17 5 38 .316
		TOTAL TEAM BLOCKS: 10.0 Site: SMITH FIELDHOUSE BYU (ELAINE MICHAELIS)
		Date: Jan 2: Jon



page 9 • 2006 Box scores

2006 SEASON BOX SCORES CONT'D	Match 9 No. 2 BYU vs. No. 1 Pepperdine • Feb. 3, 2006	Match 11 No. 2 BYU vs. No. 13 USC • Feb. 10, 2006
Match 7 No. 2 BYU at No. 6 UCLA + Jan. 26, 2006 ## BYU GP K F A S RE DIG BS BA BE	##P Pepperdime GP K E TA PCT A SA SE RE DIG BS BA BE BHE PTS 3 Hein, Andy 4 10 2 19 421 0 0 6 0 2 1 0 10 0 6 0 2 1 0 10 10 10 10 10 11 0 10 11 0 10 11 0 10 11 0 10 14.0 11 10 14.1 14 13 3 27 370 0 1 5 2 5 0 1 10 14.5 14 Hulse, form 4 3 2 8 .125 43 0 0 0 1 0 6 0 1 0 0 1 10 0 1 0 0 1 10 9 2 70 0 1 0 0 </td <td>## BYU CP K E TA PCT A SA SE RE DIG BS AB BE BHE PTS 1 C.J. Schelenberg 4 6 22 0 0 0 0 0 0 0 0 0 0 0 0 0 0 0 0 0 0 1 0 2 0 3 0 0 125 13 Janao Grangerio 4 17 10 38 184 0 1 3 2 3 1 3 0 0 125 14 Janao Grangerio 4 2 1 3 2.30 0 0 1 0</td>	## BYU CP K E TA PCT A SA SE RE DIG BS AB BE BHE PTS 1 C.J. Schelenberg 4 6 22 0 0 0 0 0 0 0 0 0 0 0 0 0 0 0 0 0 0 1 0 2 0 3 0 0 125 13 Janao Grangerio 4 17 10 38 184 0 1 3 2 3 1 3 0 0 125 14 Janao Grangerio 4 2 1 3 2.30 0 0 1 0
TEAM ATTACK PER GAME Game K E TA Pct 1 13 6 27 .259 2 20 6 31 .452 3 15 1 22 .636 4 17 3 29 .483 TOTAL TEAM BLOCKS: 11.5	2 10 0 0 0.00 3 9 9 0.00 0 4 13 10 37 .081 TOTAL TEAM BLOCKS: 15.5	1 12 0 8 37 199 3 15 7 36 222 4 4 13 7 30 200 TOTAL TEAM BLOCKS: 11.5 GAME SCORES 1 2 3 4 TEAM RECORDS USC Trojans 24 30 27 25 7.5; 4-3; MPSF BYU Cougars 30 28 30 30 9-2; 7-2; MPSF
GAME SCORES 1 2 3 TEAM RECORDS BYU Cougars 24 30 30 30 70 (5-0) UCLA BURNIS 30 26 14 24 44 (0-2) ## UCLA GP K E TA PCT A SA SE RE DIG BS BA BE BHE PTS 3 Dennis Gonzalez 4 2 1 9 .111 38 0 1 0 4 0 1 2 0 2.5 9 Steve Klosterman 4 7 2 16 .312 1 0 2 2 0	## BVU GP K E TA PCT A SA SE RE DIG BS BA BE BHE PTS 3 CHARETTE, Jon. 4 13 4 21 4/29 2 0 1 0 4 0 3 1 0 14.5 8 PEREZ, Ivan 4 1 8 3 20 0 4 0 1 1 1 1 1 1 1 1 1 1 1 1 1 1 1 1 2 0 0 1 0 1 1 1 1 1 1 1 1 1 1 1 1 1 2 0 0 0 0 1	## BYU GP K E TA PCT A SA SE RE DIG BS BA BE BHE PTS 3 CHARETTE, Jon. 4 13 5 22 .364 0 3 0 4 0 7 1 0 16.5 8 PEREZ, Ivan 4 11 9 27 .074 1 2 1 6 0 1 0 0 1.25 11 HOLMES, Russell 4 12 2 19 .560 58 0 2 0 4 0 7 1 0 1.5 14 NEILSON, Rob 4 0 2 21 .361 1 4 0 1 0 1 5 2 0 1 0 1.5 14 NEILSON, Rob 4 0 2 2 .333 0 0 0 0 0
17 D.J. Stromath 1 3 0 4 .750 0	TEAM ATTACK PER GAME Game K TA Pct 1 15 9 33 .182 2 20 6 41 .341 3 15 8 .203 .23 4 15 2 .27 .481 TOTAL TEAM BLOCKS: 9.5 .5 .5 .23 Site: SMITH FIELDHOUSE BYU (LAINE MICHAELIS) .206 Attend: 5395 Time: 2H 5M Pater Feb 30, 2006 Attend: 5395 Time: 2H 5M	TEAM ATTACK PER GAME Game K E TA Pct 1 15 6 29 .310 2 12 8 31 .129 3 18 7 .297 .4 4 16 7 .293 .310 TOTAL TEAM BLOCKS: 12.0 Site: SMITH FIELDHOUSE BYU (ELAINE MICHAELIS)
Site: UCLA (Pauley Pavilion) Date: Jan. 26, 2006 Attend: 745 Referees: Tony Chan, Marvin Hall Match B Mo. 2 BVU at No. 6 UCLA • Jan. 28, 2006 ## BYU GP K E TA PCT A SA SE E BHE PTS 3 CHARETTE, Jon. 5 10 6 20 200 1 3 4 0 5 3 0 15.5 3 CHARETTE, Jon. 5 10 6 20 200 1 3 4 0 3 1 0 22.5 11 HOLMES, Russell 5 7 3 15 20 2 1 5 0 3 0 0 3 0 0 1 14	Match 10 No. 2 BYU vs. No. 1 Pepperdine • Feb. 3, 2006 ## Pepperdine GP K E TA PCT A SA SE RE DIG BS BA BE BHEPTS 3 Heir, Andy 3 10 4 16 375 2 0 4 0 3 0 4 0 1 12.0 11 Grobe, Jon 2 7 1 14 .429 0 1 0 1 0 0 7.5 12 Carroll, Paul 3 7 5 22 .01 1 1 0 0 7.5 12 Carroll, Paul 3 7 .714 1 0 1 3 0 9 0 0 0 0 3 0 <th>Match 12 No. 2 BVU vs. No. 13 USC • Feb. 11, 2006 ## USC Feb. 11, 2006 1. C.J. Schellenberg 4 5 7 18 -111 0 2 0 3 0 0 6.5 8 Andrew Vernon 5 7 18 -111 0 0 0 1 0 6 2 0 12.0 13 Juan Figuena 5 15 400 0 0 0 0 3 2 4 0 12.0 13 Juan Figuena 5 17 5 32 375 3 2 3 0 6 2 0 12.0 14< Joad Grangeiro 5 17 5 32 375 3 2 3 0 0 0 1 0 0 0 1 0 0 1 0 0 0 1 0 0 0 0 0 <t< th=""></t<></th>	Match 12 No. 2 BVU vs. No. 13 USC • Feb. 11, 2006 ## USC Feb. 11, 2006 1. C.J. Schellenberg 4 5 7 18 -111 0 2 0 3 0 0 6.5 8 Andrew Vernon 5 7 18 -111 0 0 0 1 0 6 2 0 12.0 13 Juan Figuena 5 15 400 0 0 0 0 3 2 4 0 12.0 13 Juan Figuena 5 17 5 32 375 3 2 3 0 6 2 0 12.0 14< Joad Grangeiro 5 17 5 32 375 3 2 3 0 0 0 1 0 0 0 1 0 0 1 0 0 0 1 0 0 0 0 0 <t< th=""></t<>
Game K E TA Pot 1 9 5 22 .182 2 12 11 31 .032 3 15 3 28 .429 4 15 3 23 .522 5 13 6 28 .250 TOTAL TEAM BLOCKS: 11.5 .52 .50	3 22 8 43 .326 TOTAL TEAM BLOCKS: 13.5 GAME SCORES 1 2 3 TEAM RECORDS Pepperdine Waves 30 30 32 6-1; 6-1 MPSF BYU Cougars 28 28 30 8-2; 6-2 MPSF ## BYU GP K E TA PCT A SA SA BE BHE PTS	2 17 3 3.424 3 9 8 28 036 4 13 8 35 .143 5 8 1 15 .467 TOTAL TEAM BLOCKS: 18.0 GAME SCORES 1 2 3 TEAM RECORDS Pepperdine Waves 30 30 32 6-1; 6-1 MPSF
GAME SCORES 1 2 3 4 5 TEAM RECORDS BYU Cougars 30 22 30 26 17 7-1 (5-1) UCLA Bruins 26 30 25 30 19 5-4 (1-2) ## UCLA GP K E TA PCT A SA SE RE DIG S 0 4 1 1 1 0 18.5 3 Dennis Gonzalez 5 16 4 30 400 2 0 4 1 1 3 0 16.500 10 Damine Scott 5 16 2 2 1 7 0 2 0 1 0 18.5 15 David Russell 5 10 2 1 31 0 4 6 0 2 0 1 1 1 1 1 1 1 1 1 1 1 <td>1 CALA, Yosleyder 3 20 6 40 350 1 0 1 0 5 0 0 0 200 3 CHARETTE, Jon. 3 9 3 22 273 0 0 2 0 5 0 2 0 0 10.0 8 PEREZ, Ivan 2 7 5 17 118 0 0 2 0 5 0 1 0 5 1 0 0 10.0 14 0 0 0 1 0 1 0 1 0 1 0 1 0 1 0 1 0 1 0 1 0 1 0 1 0</td> <td>BYU Cougars 28 28 30 8-2; 6-2 MPSF ## BYU GP K E TA PCT A SA SE RE DIG BS BA BE BHE PTS 3 CHARETTE, Jon. 2 4 4 11 000 0 1 2 0 0 0 0 0 5.0 8 PEREZ, Ivan 2 4 5 12 -0.80 0 0 0 0 0 5.0 0 1 0 0 5 0 0 1.0 1 0 0 5 0 1 0 5 0 0 1.0 0 0 5 0 0 1.0 0 5 5 0 5 1.5 1 1.4 357 3 0 7 0 1 0 5 0 1.5 7 2 0 3.1 0 1.5</td>	1 CALA, Yosleyder 3 20 6 40 350 1 0 1 0 5 0 0 0 200 3 CHARETTE, Jon. 3 9 3 22 273 0 0 2 0 5 0 2 0 0 10.0 8 PEREZ, Ivan 2 7 5 17 118 0 0 2 0 5 0 1 0 5 1 0 0 10.0 14 0 0 0 1 0 1 0 1 0 1 0 1 0 1 0 1 0 1 0 1 0 1 0 1 0	BYU Cougars 28 28 30 8-2; 6-2 MPSF ## BYU GP K E TA PCT A SA SE RE DIG BS BA BE BHE PTS 3 CHARETTE, Jon. 2 4 4 11 000 0 1 2 0 0 0 0 0 5.0 8 PEREZ, Ivan 2 4 5 12 -0.80 0 0 0 0 0 5.0 0 1 0 0 5 0 0 1.0 1 0 0 5 0 1 0 5 0 0 1.0 0 0 5 0 0 1.0 0 5 5 0 5 1.5 1 1.4 357 3 0 7 0 1 0 5 0 1.5 7 2 0 3.1 0 1.5
2 13 3 24 417 3 12 8 28 .143 4 22 3 32 .594 5 11 3 24 .333 TOTAL TEAM BLOCKS: 15.0 Site: UCLA (Pauley Pavilion) Date: Jan 28, 2006 Attend: 1750 Time: 2:13 Referees: Scott Hogue, Larry Schwartz	Date: Feb 04, 2006 Attend: 5682 Time: 1H 50M Referees: TOM GIVEN, MAILE JEWKES, MAETANI / JA; SH	3 19 3 29 .403 4 16 2 24 .583 5 10 0 11 .909 TOTAL TEAM BLOCKS: 12.0 Site: SMITH FIELDHOUSE BYU (ELAINE MICHAELES) Date: Feb 11, 2006 Attend: 2718 Time: 2H 38M Referees: LES CALLES, DAPHNE NELSON, MAETANI, JA, ??



page 10 • 2006 Box scores

2006 SEASON BOX SCORES CONT'D	Match 15 No. 1 BYU vs. Stanford • March 3, 2006	Match 17 No. 1 BYU at No. 2 UC Irvine • March 10, 2006
Match 13 No. 18 YU at UC San Diego • Feb. 16, 2006 ## BYU GP K E TA SA SA B CONGELLIERE, B.2 1 0 2 0	### Standord CP K E TA PCT A SASE RE DIG BE BHE PTT PTS 2<	## BVU CPK E TA PCT A SASE RE <dig< th=""> BB BE BHE PTS 1 CALA, Yosquef 5 34 7 41 .171 2 0 1 0 1 0 1 0 1 0 0 0 0 1 0 1 0</dig<>
GAME SCORES 1 2 3 TEAM RECORDS BYU Cougars 30 30 30 11-2, 9-2 MPSF UC San Diego 16 23 19 1-11, 0-8 MPSF	## BYU GP K E TA PCT A SA SE DIG BS BA BE BHE PTS 1 CALA, Yosleyder 2 12 0 14 .857 2 1 4 0 5 0 0 0 13.0 8 PEREZ, Ivan 3 10 3 15 .467 1 1 4 1 4 0 3 0 0 12.5	GAME SCORES 1 2 3 4 5 TEAM RECORDS BYU Cougars 24 30 30 34 13 14-3, 12-3 UC Ivine 30 28 27 36 15 18-3, 11-2
## UC San Diego GP K F TA PCT A SA SE RE DIG BS BA BE BH PCT A SA SE RE DIG BS BA BE BH PCT A SA SE RE DIG BS BA BE BH PTI O 0 0 1 0 2 0 0 7.0 2 HARDY, Russ 1 2 3 6 -167 0 0 0 1 0<	11 HOLMES, Russell 3 10 1 15 600 1 2 4 0 1 10 1 0 0 2 1 10 0 2 1 10 0 0 2 1 0 0 0 2 1 10 0 0 0 2 1 0 </td <td>## UC Invine GP K E TA PCT A SA SE E DI B C TO O</td>	## UC Invine GP K E TA PCT A SA SE E DI B C TO O
2 9 10 34 -029 3 7 7 23 .000 TOTAL TEAM BLOCKS: 4.5	Site: SMITHFIELDHOUSE BYU (ELAINE MICHAELIS) Date: Mar 03, 2006 Attend: 3728 Time: 1:29 Referees: DAPHNE NELSON, MAILE JEWKES, MAETANI, AJ,	5 7 3 21 .190 TOTAL TEAM BLOCKS: 10.0
Site: La Jolla, Calif. (RIMAC Arena) Date: Feb 6, 2006. Attend: 92 Time: 1:10	Match 16 No. 1 BYU vs. Stanford • March 4, 2006	Site: Irvine, CA (Bren Center) Date: Mar 10, 2006 Attend: 2817 Time: 2:35 Referees: Mike Farish, Bob Oshita
Referees: Kim Pickering, Patsy Malta Match 14 No. 1 BYU at UC San Diego + Feb. 18, 2006 ## BYU GP K E TA PCT A SA SE RE DIG BS BA BE BHE PTS 3 CHARETTE, Jon. 5 10 6 20 200 1 3 4 0 3 0 5 3 0 155 8 PEREZ, Ivan 5 20 8 41 293 3 1 3 2 8 0 3 1 0 225 11 HOLMER, Russell 5 7 3 15 267 0 0 2 1 2 1 6 1 0 0 0 11.0 14 NELISON, Rob 5 2 1 3 .333 52 0 2 0 5 0 3 0 4 1 0 14.0 17 EVAND, 5 14 6 27 296 1 0 5 0 8 0 0 0 0 14.0 7 ROWLEY, Brian 5 0 0 0 .0000 0 0 4 7 0 0 0 0 0 0.0 16 GATER GAME TEAM ATTACK PER GAME Game K E TA Pct 1 4 6 25 .320 2 3 8 7 30 .033	### Standard CP K E TA PCT A SASE RE DIG BE BHE PTF PTS 2 Ahlfeldt, Chris 3 5 12 250 0	Match 18 No. 1 BYU at No. 2 UC Irvine • March 10, 2006 ## BYU CP K E TA SA S BA BE HE PTS 1 CALA, Yosleyder 5 18 10 15 1 5 0 7 0 6 0 0 220 1 HAARETTE, Jon. 5 12 3 23 391 1 0 3 0 6 0 0 220 1 HOLMES, Russell 5 8 2 13 .462 0 3 0 1 0
TOTAL TEAM BLOCKS: 12.0 GAME SCORES 1 2 3 TEAM RECORDS	GAME SCORES 1 2 3 TEAM RECORDS Stanford Cardinal 15 31 30 4-16; 2-12; MPSF BYU Cougars 30 33 32 14-2; 13-2; MPSF	5 4 5 15 -067 TOTAL TEAM BLOCKS: 18.0
BYU Caugars 30 30 30 12-2, 10-2, MPSF ## UC San Diego 27 21 26 1-12, 0-9, MPSF ## UC San Diego GP K E TA PCT A SA SE RE DIG BS BA BE BHE PTS ## UC San Diego GP K E TA PCT A SA SE RE DIG BS BA BE BHE PTS 7 DAZE, Jon 3 2 4 10 -200 0 2 0 1 0 0 7.5 20 DIERDORFF, Br. 3 0 1 4 -250 20 0 3 0 0 1.5 21 WENDLER, John 3 3 9 0 0 0 0 0 0 0 0 0 0 0 1.40 4.0 24	## BYU GP K E TA PCT A SA SE PE DIG BS BA BE BHE PTS 1 CALA, Yosleyder 3 13 2 19 .579 0 0 4 1 3 0 2 0 0 14.0 8 PEREZ, Ivan 2 6 11 .152 0 3 0 <td< td=""><td>GAME SCORES 1 2 3 TEAM RECORDS BYU Cougars 29 30 24 10 14.4, 12.4 UC Irvine 31 26 26 30 15 19.3, 12.2 ## UC Irvine 31 26 26 30 15 19.3, 12.2 ## UC Irvine S 5 1 0 1 1.000 57 1 0 0 6 2 2 0 5.0 10 Splite, Paul 5 9 8 29 .034 0 1 2 5 0 2 2 0 10.5 11 Jabionsky, Jayson 5 1 37 1 3 4 1 4 0 2 2 0 10.5 15 Smith, David 5 2 13 13 1 4 0 0 0 0 0 0 0 0 0 0<</td></td<>	GAME SCORES 1 2 3 TEAM RECORDS BYU Cougars 29 30 24 10 14.4, 12.4 UC Irvine 31 26 26 30 15 19.3, 12.2 ## UC Irvine 31 26 26 30 15 19.3, 12.2 ## UC Irvine S 5 1 0 1 1.000 57 1 0 0 6 2 2 0 5.0 10 Splite, Paul 5 9 8 29 .034 0 1 2 5 0 2 2 0 10.5 11 Jabionsky, Jayson 5 1 37 1 3 4 1 4 0 2 2 0 10.5 15 Smith, David 5 2 13 13 1 4 0 0 0 0 0 0 0 0 0 0<
Date: Feb 18, 2006 Attend: 640 Time: 1:25 Referees: Kent Kitade, Patsy Malta	Referees: MAILE JEWKES, DAPHNE NELSON, MAETANI, JA, SH	4 11 5 26 .231 5 8 3 14 .357 TOTAL TEAM BLOCKS: 15.0 Site: Irvine, CA (Crawford Court) Date: Mar 11, 2006 Attend: 800 Time: 2.28 Referees: Verna Klubnikia, Abin Dong



2006 SEASON BOX SCORES CONT'D

Match 19 No. 2 BYU vs. Ohio State • March 17, 2006 ## Ohio State GP K E TA PCT A SA SE RE DIG BA BE BHE PTS 2 Katz, Stuart 4 11 6 27 .185 1 0 3 0 4 0 1 10 11.0 4 Mathews, Daniel 4 0 7 .571 46 1 2 0 4 1 1 2 6.5

2 Katz, Stuart 4 Mathews, Daniel 5 Albertson, John 13 Klein, Robert 14 Dreven, Layne 16 Hankey, Matt 1 Meske, Dan 6 Bersen, Brett 9 Stevens, Sam 12 Cole, Andy 15 Martin, Conor TCEAM ATTACK PERC Game K E	4 11 4 4 4 13 4 8 4 10 3 5 4 0 1 0 4 4 1 0 3 0 4 55 SAME FA Pct	6 0 1 7 1 3 0 0 0 1 0 19	27 7 21 25 15 14 0 10 1 0 120	.185 .571 .040 .600 .143 .000 .000 .400 -1.000 .000 .300	1	0 1 0 0 0 0 0 0 0 0 4	3 2 3 2 5 1 0 1 1 0 20	0 0 2 0 0 1 0 4 8	4 3 0 2 0 0 2 0 5 23	0 1 0 0 1 0 0 0 0 3	0 1 7 0 0 3 0 0 3 1 0 15	1 0 0 0 0 0 0 0 0 0 0 2	0 2 0 0 0 0 0 0 0 0 2	11.0 6.5 17.5 11.0 10.0 7.5 0.0 0.0 5.5 0.5 0.0 69.5
1 20 4 3 2 11 5 2 3 8 5 2	34 .47 25 .24 25 .12 36 .30	0 0												
TOTAL TEAM BLOCK	S: 10.5 1	2	3	4	TE	AM	REC		19					
Ohio State BYU Cougars	30 27	24 30	21 30	30 32	15 15	-5	I LO							
## BYU 1 CALA, Yosleyder 3 CHARETTE, Jon. 8 PEREZ, Ivan 11 HOLMES, Russell 4 NELISON, Rob 15 BATISTA, Victor 5 CONGELLIERE, E 10 COX, Sott 17 EVANS, Taylor 10 COX, Sott 18 GOMES, Rodrigo 9 SORENSEN, Tren Totals	4 2 4 10 3.2 0 2 0 4 0 4 13	E 4 7 6 3 1 5 0 0 0 6 0 32	TA 13 18 32 15 3 20 1 0 0 24 2 128	PCT .000 .000 .375 .467 .333 .250 .000 .000 .000 .292 1.000 .266	A 0 1 3 0 39 3 14 0 0 1 61	SA 0 3 1 0 0 2 0 0 2 0 8	SE 0 2 2 1 0 5 0 1 0 2 0 13	RE 0 0 2 0 0 0 0 0 0 0 2 4	DIG 0 3 10 2 5 2 1 0 10 4 2 39	BS 0 0 0 0 0 0 0 0 0 0 0 0 0 0 0	BA 2 2 5 4 0 4 0 0 1 1 1	BE 0 1 1 0 2 0 0 0 0 0 5	BHE 0 0 0 0 0 1 0 0 0 0	PTS 5.0 11.0 21.5 12.0 2.0 14.0 0.0 0.0 0.0 15.5 2.5 83.5
1 15 8 3 2 14 6 2	GAME FA Pct 35 .20 27 .29 30 .33	6												
	.25													
 Pink, Andrew Ainsworth, Gray. McGowan, Danny Honsberger, Brian Honsberger, Brian Honsberger, Frici Richardson, Henry Wolfe, Derek Haugan, Clinton Totals TEAM ATTACK PER C 	Attend: Ron Staf GP K 3 7 3 6 3 6 3 6 3 6 3 6 3 6 3 6 3 0 3 1 3 27 GAME	Time	e: 1:55		A 1 24 0 0 0	SA 1 0 1 1 0 0 0 3	SE 2 2 0 2 0 0 8	RE 2 0 1 3 0 3 0 9	DIG 11 4 1 0 6 0 2 0 24	BS 1 0 0 0 0 0 1	BA 7 1 8 1 0 1 19	BE 0 2 1 0 1 0 0 4	BHE 0 0 0 0 0 0 0 0	PTS 12.5 1.5 7.5 11.0 6.5 0.0 0.0 1.5 40.5
1 7 5 2 2 9 11 2 3 11 6 3	FA Pct 24 .08 2906 30 .16	69												
TOTAL TEAM BLOCK GAME SCORES Rutgers-Newark BYU Cougars	1 15 30	2 21 30	3 24 30	TEA 7-12 16-4	2	ECO	ORD	S						
## BYU 1 CALA, Yosleyder 3 CHARETTE, Jon. 8 PEREZ, Ivan 11 HOLMES, Russell 4 NELISON, Rob 5 CONGELLIERE, E 6 MUAINA, Shaun 10 COX, Scott 17 EVANS, Taylor 18 GOMES, Rodrigo 19 SORENSEN	3 12 2 5 3 6 2 2 2 3 3.1 0 2 2 2 1 3 0 2 5	6 1 0 1 0 1 0 2 0	18 23 12 8 2 8 0 5 5 0 14 2	PCT .556 .261 .333 .625 1.000 .250 .000 .200 .000 .200 .000 .214 .500 .351	2 0 1 27 0 10 0 0 2 0 1	4 1 0 1 0 0 0 1 0 2	0 2 1 0 2 0 1 0 3 1	$\begin{smallmatrix} 1 \\ 0 \\ 0 \\ 0 \\ 0 \\ 0 \\ 0 \\ 0 \\ 0 \\ 0 \\$	2 1 5 2 3 0 1 5	BS 0 0 1 0 1 0 0 0 0 0 0 2	1 3 1 2 4 0 0 0	0 0 0 0 0 0 0 0 0 0 0 0 1	0 0 0 0 1 0 0 0 0 0 0	PTS 16.5 14.5 5.5 8.5 3.0 6.0 0.0 2.0 2.0 0.0 5.0 3.5 66.5
TEAM ATTACK PER C Game K E 1 19 5 3 2 15 5 2		7												
TOTAL TEAM BLOCK														
Site: Long Beach State	e (Walter	Pyra	mid)											

Site: Long Beach State (Walter Pyramid) Date: Mar 18, 2006 Attend: Time: 1:17 Referees: Ron Stahl, Larry Schwartz page 11 • 2006 Box scores







Jonathan Charette • 6-2 • OPP • Junior • Fullerton, Calif. / Long Beach City College


CHARETTE IN 2006: Recorded 14 kills, six blocks and five digs against Cal State Northridge, Jan. 13 ... had six blocks against Cal State Northridge, Jan. 14 ... hit .429 (6-0-14) against Cal Baptist, Jan. 7 ... had 19 total kills in two matches against UC Santa Barbara ... recorded 13 kills while hitting .429 in a 3-1 win over Pepperdine, Feb. 3 ... had 13 kills, a career-high seven blocks and hit .364 in 3-1 win over USC, Feb. 10 ... had four kills, two blocks and hit .800 in 3-0 win over Stanford, March 4 ... had 12 kills, six digs and four blocks against UC Irvine, March 11 ... had three aces against Ohio State, March 17 ... recorded 12 kills against Rutgers-Newark.

BEFORE BYU: Played two years at Long Beach City College ... coached by Randy Totorpe ... named state MVP as a freshman ... named conference MVP as a sophomore ... played at Pearl City High School ... coached by Reid Shigimasa ... named first-team all-league and first-team all-state ... played for the Hawai'i All Stars under Rick Tune one year.

PERSONAL: Born October 1984 in Fullerton, Calif. ... mother is Donna.

2006 Match-by-Match Statistics

2006 Mat	tch-by-Match Statist	ics														2006 Season and Career	Highs
			ATT	ACK			SET	SERV	F	PASS	DEF	BLOCK				CEN	ingno
Date	Opponent	GP	K	E	TA	Pct	A	SA	SE	RE	DIG	BS	BA	BE	Total	Kills	10/04
Jan 6, 2006	Cal Baptist	4	8	5	22	.136	0	0	2	0	3	0	2	1	2	BHE Season: 14 vs. CS Northridge, 1/ Career: 14 vs. CS Northridge, 1/	
Jan 7, 2006	Cal Baptist	3	6	0	14	.429	2	0	5	0	4	0	2	0	2	0 Attempts	13700
Jan. 13, 2006	Cal State Northridge	4	14	3	30	.367	0	0	4	0	5	0	6	0	6	0 Season: 30 vs. CS Northridge, 1/	
Jan. 14, 2006	Cal State Northridge	4	9	6	26	.115	õ	1	2	0	7	0	6	1	6	0 Career: 30 vs. CS Northridge, 1/	13/06
Jan. 20, 2006	UC Santa Barbara	4	10	6	23	.174	0	0	0	0	6	0	2	0	2	0 Hitting Percentage	
Jan. 21, 2006	UC Santa Barbara	3	9	2	20	.350	0	1	2	0	3	0	3	0	3	0 Season: .429 (twice) 0 Career: .429 (twice)	
Jan. 26, 2006	at UCLA	4	9	1	15	.533	õ	1	1	0	2	0	1	0	1	0 Digs	
Jan. 28, 2006	at UCLA	5	10	6	20	.200	1	3	4	0	3	0	5	3	5	0 Season: 7 vs. CS Northridge, 1/1	4/06
Feb. 3, 2006	Pepperdine	4	13	4	21	.429	2	0	1	0	4	0	3	1	3	0 Career: 7 vs. CS Northridge, 1/1	4/06
Feb. 4, 2006	Pepperdine	3	9	3	22	.273	0	0	2	0	5	0	2	0	2	0 Block Solos	
Feb. 10, 2006	USC	4	13	5	22	.364	0	0	3	0	4	0	7	1	7	Season: N/A	
Feb. 11, 2006	USC	2	4	4	11	.000	0	1	2	0	0	0	0	0	0	0 Career: N/A 0 Block Assists	
Feb. 16, 2006	at UC San Diego	2	4	1	8	.375	0	0	3	1	3	0	2	0	2	0 Season: 7 vs. USC, 2/10/06	
Feb. 18, 2006	at UC San Diego	2	3	2	9	.111	0	0	2	0	1	0	1	0	1	0 Career: 7 vs. USC, 2/10/06	
Mar. 3, 2006	Stanford	1	2	2	5	.000	0	0	1	0	3	0	0	0	0	0 Total Blocks	
Mar. 4, 2006	Stanford	1	4	0	5	.800	1	0	0	0	0	0	2	0	2	0 Season: 7 vs. USC, 2/10/06	
Mar. 10, 2006	at UC Irvine	5	5	3	11	.182	1	0	4	1	3	0	3	1	3	Career: 7 vs. USC, 2/10/06	
Mar. 11, 2006	at UC Irvine	5	12	3	23	.391	1	0	3	0	6	0	4	0	4	0 Aces 0 Season: 3 (twice)	
Mar. 17, 2006	LBSU Tournament (Ohio Sta	te) 4	7	7	18	.000	1	3	2	0	3	0	2	1	2	0 Career: 3 (twice)	
Mar. 18, 2006	LBSU Tournament (RutNew	v.) 3	12	6	23	.261	0	1	2	0	1	0	3	0	3	0	
Mar. 31, 2006	Pacific																
Apr. 1, 2006	Pacific															2006 Per Game Average	s
Apr. 6, 2006	Long Beach State																
Apr. 7, 2006	Long Beach State															Games played: 67	
Apr. 14, 2006	at Hawai'i															Kills per game: 2.43 Assists per game: 0.13	
Apr. 15, 2006	at Hawai'i															Service aces per game: 0.16	
Totals		67	163	69	348	.270	9	11	45	2	66	0	56	10	56	1 Digs per game: 0.99 Blocks per game: 0.84	



Brian Congelliere • 6-2 • S • Sophomore • Newbury Park, Calif. / St. Louis School

SELLIERE IN 2006: Played in one game against Cal Baptist, Jan. 7, and recorded three assists ... had career highs of seven assists and three blocks against USC, Feb. 11 ... had 32 assists and two blocks in win over UC San Diego, Fb. 16 ... had 26 assists in win over UC San Diego, Fb. 18 ... had 28 assists, three kills and four digs in 3-0 win over Stanford, March 4 ... had 14 assists against Ohio State and 10 against Rutgers-Newark in the Long Beach Tournament.

- E

CONGELLIERE IN 2005: Played in five games ... recorded two assists against UC Santa Barbara (Jan. 22) ... registered four assists on the season.


PERSONAL: Born November 1982 ... parents are Joel Congelliere and Charla Fowler ... served a mission for The Church of Jesus Christ of Latter-day Saints in Vera Cruz, Mexico ... brother Rob played for BYU ... enjoys playing the guitar and reading.

2006 Ma	tch-by-Match Statisti	CS															2006 Season and Career Highs
			A 77 77	ACK			SET	SERV		PASS	DEF	BLOCK				GEN	2000 Seuson and Career rights
		CD	K	E	TA	Pct		SERV	SE	RE	DEF	BLOCK	BA	DE	<i>m</i> , 1	BHE	Kills
Date	Opponent	GP	K	Е	IA	Pct	А	SA	SE	KE	DIG	BS	ВA	BE	Total	BHE	Season: 3 vs. Stanford, 3/4/06
Jan. 6, 2006	Cal Baptist	DNP															Career: 3 vs. Stanford, 3/4/06
Jan 7, 2006	Cal Baptist	1	0	0	0	.000	3	0	0	0	0	0	0	0	0	0	Hitting Percentage
Jan. 13, 2006	Cal State Northridge	DNP															Season: 1.000 at UC San Diego, 2/16/06 Career: 1.000 at UC San Diego, 2/16/06
Jan. 14, 2006	Cal State Northridge	DNP															Assists
Jan. 20, 2006	UC Santa Barbara	DNP															Season: 32 at UC San Diego, 2/16/06
Jan. 21, 2006	UC Santa Barbara	DNP															Career: 32 at UC San Diego, 2/16/06
Jan. 26, 2006	at UCLA	DNP															Digs
Jan. 28, 2006	at UCLA	DNP															Season: 4 vs. Stanford, 3/4/06
Feb. 3, 2006	Pepperdine	DNP															Career: 1 (twice)
Feb. 4, 2006	Pepperdine	DNP															Block Solos
Feb. 10, 2006	USC	DNP															Season: N/A Career: N/A
Feb. 11, 2006	USC	1	0	0	0	.000	7	0	0	0	0	0	3	1	3	0	Block Assists
Feb. 16, 2006	at UC San Diego	2	1	0	1	1.000	32	0	3	0	1	0	2	0	2	0	Season: 3 (twice)
Feb. 18, 2006	at UC San Diego	3	0	0	2	.000	26	0	0	0	0	0	3	0	3	2	Career: 3 (twice)
Mar. 3, 2006	Stanford	2	0	0	0	.000	7	0	0	0	2	0	0	0	0		Total Blocks
Mar. 4, 2006	Stanford	3	3	õ	5	.600	28	1	1	0	4	0	1	0	1	2	Season: 3 (twice)
,	at UC Irvine	DNP		-				-	-		-		-		-	-	Career: 3 (twice)
	at UC Irvine	DNP															Aces
	LBSU Tournament (Ohio State		0	0	1	.000	14	0	0	0	1	0	0	0	0	1	Season: N/A
	LBSU Tournament (RutNew.		0	0	0	.000	10	0	0	0	1	0	0	0	0		Career: N/A
Mar. 31, 2006		.) 1	0	0	0	.000	10	0	0	0	1	0	0	0	0		
	Pacific																2006 Per Game Averages
Apr. 1, 2006																	2000 I el Galile Avelages
Apr. 6, 2006	Long Beach State																Games played: 15
Apr. 7, 2006	Long Beach State																Kills per game: 0.27
Apr. 14, 2006																	Assists per game: 8.47
Apr. 15, 2006	at Hawai'i																Service aces per game: 0.07
Totals		15	4	0	9	.444	127	1	4	0	9	0	9	1	9		Digs per game: 0.60
																	Blocks per game: 0.60



1 **F**

page 13 • Player Profiles



Brian Rowley • 6-0 • LIB • Senior • San Diego, Calif. / Mt. Carmel HS

ROWLEY IN 2006: Had 11 digs against Cal Baptist, Jan. 6, and Cal State Northridge, Jan. 14 ... did not record a return error in the first three matches of the season ... totaled nine digs and three assists in two wins over UC Santa Barbara ... had seven digs against UCLA, Jan. 28 ... recorded eight digs in a 3-1 win over Pepperdine, Feb. 3 ... had 14 digs in 3-1 win against USC, Feb. 10 ... set career high and tied BYU rally scoring record with 16 digs in win over USC, Feb. 11 ... had nine digs and three assists in 3-0 win over Stanford, March 4.

ROWLEY IN 2005: Played in all 30 matches and 109 of 111 games ... led the team in digs with 206 and a 1.89 average ... is second at BYU for most digs in a rally-scoring season ... had 10-or-more digs seven times ... recorded a career-high 14 at USC, March 4, and at Stanford, April 15 ... registered 12 digs in BYU's MPSF Tournament quarterfinal match against UC Santa Barbara, April 23 ... added two kills and 25 assists ... had just 26 return errors, less than one per match and third best in the MPSF.

PERSONAL: Born in Provo, Utah on April 16, 1981 ... parents are Thomas and JoLynn Rowley ... married to the former DeLana Earl ... they have a daughter, Madelyn ... served a mission for The Church of Jesus Christ of Latter-day Saints to Salta, Argentina ... graduated in civil engineering ... started playing volleyball in middle school with mother and friends ... enjoys beach volleyball, surfing and computer programming ... recipient of the Edwin S. Hinckley Scholarship at BYU.

2006 Ma	tch-by-Match Statist	ics														2	006 Season and Career Higl
			ATT	ACK			SET	SERV	Е	PASS	DEF	BLOCK				GEN	ills
Date	Opponent	GP	Κ	Е	TA	Pct	А	SA	SE	RE	DIG	BS	BA	BE	Total		Season: 1 (twice)
Jan 6, 2006	Cal Baptist	4	0	0	0	.000	1	0	0	0	11	0	0	0	0	0	Career: 1 (four times)
Jan 7, 2006	Cal Baptist	3	0	0	0	.000	1	0	0	0	4	0	0	0	0		ttempts
an. 13, 2006	Cal State Northridge	4	0	0	0	.000	1	0	0	0	8	0	0	0	0		Season: 2 (twice)
an. 14, 2006	Cal State Northridge	4	0	2	2	-1.000	1	0	0	4	11	0	0	0	0		Career: 2 (twice) litting Percentage
Jan. 20, 2006	UC Santa Barbara	4	0	0	0	.000	3	0	0	1	5	0	0	0	0		Season: 1.000 vs. USC, 2/10/06
an. 21, 2006	UC Santa Barbara	3	0	0	0	.000	0	0	0	1	4	0	0	0	0		Career: 1.000 (three times)
Jan. 26, 2006	at UCLA	4	0	0	0	.000	2	0	0	2	5	0	0	0	0		ligs
Jan. 28, 2006	at UCLA	5	0	0	0	.000	0	0	0	4	7	0	0	0	0		Season: 16 vs. USC, 2/10/06
Feb. 3, 2006	Pepperdine	4	0	0	0	.000	0	0	0	0	8	0	0	0	0		Career: 16 vs. USC, 2/10/06
Feb. 4, 2006	Pepperdine	2	0	1	1	-1.000	1	0	0	0	4	0	0	0	0		.ssists Season: 3 (three times)
eb. 10, 2006	USC	4	1	0	1	1.000	0	0	0	1	14	0	0	0	0		Career: 3 (three times)
eb. 11, 2006	USC	5	0	0	0	.000	3	0	0	0	16	0	0	0	0		lock Assists
Feb. 16, 2006	at UC San Diego	3	1	1	2	.000	1	0	1	0	4	0	0	0	0		Season: N/A
Feb. 18, 2006	at UC San Diego	2	0	0	0	.000	0	0	0	1	4	0	0	0	0	0	Career: N/A
Mar. 3, 2006	Stanford	2	0	0	0	.000	0	0	0	0	2	0	0	0	0		otal Blocks
Mar. 4, 2006	Stanford	3	0	0	0	.000	3	0	0	2	9	0	0	0	0		Season: N/A
Mar. 10, 2006	at UC Irvine	5	0	0	0	.000	0	0	0	3	8	0	0	0	0		Career: N/A
Mar. 11, 2006		1	0	0	õ	.000	0	0	0	0	0	0	0	0	0	A	Season: N/A
	LBSU Tournament (Ohio Stat	te) DNP															Career: N/A
	LBSU Tournament (RutNew																
Mar. 31, 2006		,															
Apr. 1, 2006	Pacific															2	006 Per Game Averages
Apr. 6, 2006	Long Beach State																
Apr. 7, 2006	Long Beach State																ames played: 62
Apr. 14, 2006																	ills per game: 0.03
Apr. 15, 2006																	ssists per game: 0.27
Totals		62	2	4	6	333	17	0	1	20	124	0	0	0	0		ervice aces per game: 0.00 ligs per game: 2.00
			-	-	5			-	-			-	-	-	-		locks per game: 0.00



Ivan Perez • 6-4 • OH • Sophomore • Mayaguez, Puerto Rico / Colegio San Benito

PEREZ IN 2006: Set a season high with 23 kills against UC Santa Barbara, Jan. 20... ht a season-high. 571 against Santa Barbara, Jan. 21... has registered 21 kills on four occasions ... had nine digs and seven blocks against Cal State Northridge, Jan. 13, were a career high... had 21 kills and hit. 500 in 3-1 win over UCLA, Ja. 26... had 20 kills on Jan. 28 against UCLA... had 21 kills and 11 digs against Pepperdine, Feb 20... had 20 kills on Jan. 28 against UCLA... had 21 kills and tied a career high with seven blocks against UC Irvine, March 10... had 17 kills and tied a career high with three aces against UC Irvine, March 11... had 18 kills, 10 digs and five blocks against Ohio State, March 17.


PEREZ IN 2005: Named a second-team All-American by the AVCA and Asics, the highest national honor for a BYU freshman ... earned All-MPSF Second Team honors, the highest league honor for a BYU freshman ... set the BYU record for most kills by a freshman with 382 ... finished first on the team averaging 3.78 kills per game ... hit 331 on the season, a BYU record for freshman outside hitters ... was named MPSF Player of the Week for his efforts against Hawaï (March 18 and 19 when he recorded 32 kills in back-to-back sweeps of the Warriors ... registered a career-high 25 kills while hitting, 526 in a win over Long Beach State, March 26 ... had 24 kills against Pacific, March 12 ... recorded a career-high 13 digs to go along with 17 kills at UC Santa Barbara, Jan. 21.

PERSONAL: Born February 1985 in Mayaguez, Puerto Rico ... majoring in electrical engineering ... started playing basketball and volleyball coach asked him to play ... enjoys dancing and listening to Puerto Rican music

2006 Mat	tch-by-Match Statis	tics														2006 Seaso	n and Career Highs
			ATT	ACK			SET	SERV	E	PASS	DEF	BLOCK				GEN Kills	°,
Date	Opponent	GP	Κ	Е	TA	Pct	А	SA	SE	RE	DIG	BS	BA	BE	Total		UC Santa Barbara, 1/20/06
Jan 6, 2006	Cal Baptist	4	21	5	42	.381	2	0	3	0	7	0	3	0	3		Long Beach, 3/26/05
Jan 7, 2006	Cal Baptist	3	12	6	24	.250	0	1	3	0	6	0	2	0	2	0 Attempts	-
Jan. 13, 2006	Cal State Northridge	4	10	9	31	.032	1	0	5	0	9	0	7	0	7		Cal Baptist, 1/6/06
Jan. 14, 2006	Cal State Northridge	4	21	5	38	.421	0	0	1	0	4	0	1	0	1	0 Hitting Percen	Cal Baptist, 1/6/06
Jan. 20, 2006	UC Santa Barbara	4	23	6	36	.472	1	0	2	0	6	0	4	0	4		s. UC Santa Barbara, 1/20/06
Jan. 21, 2006	UC Santa Barbara	3	19	3	28	.571	1	0	2	0	3	0	3	0	3		t Pacific, 3/12/05
Jan. 26, 2006	at UCLA	4	21	4	34	.500	2	0	5	0	3	0	3	0	3	0 Digs	
Jan. 28, 2006	at UCLA	5	20	8	41	.293	3	1	3	2	8	0	3	1	3		Pepperdine, 2/3/06
Feb. 3, 2006	Pepperdine	4	21	8	38	.342	0	0	4	0	11	0	4	1	4		JCSB, 1/21/05
Feb. 4, 2006	Pepperdine	2	7	5	17	.118	0	0	3	0	5	0	1	1	1	0 Block Solos	C Irvine, 3/11/06
Feb. 10, 2006	USC	4	11	9	27	.074	1	1	2	1	6	0	1	0	1	0 Career: 1 (six	
Feb. 11, 2006	USC	2	4	5	12	083	0	0	2	0	1	0	1	0	1	0 Block Assists	lines)
Feb. 16, 2006	at UC San Diego	2	4	0	6	.667	1	0	1	0	6	0	2	0	2	0 Season: 7 (twi	ce)
Feb. 18, 2006	at UC San Diego	2	6	5	12	.083	0	0	4	0	2	0	1	0	1	0 Career: 7 (twi	ce)
Mar. 3, 2006	Stanford	3	10	3	15	.467	1	1	4	1	4	0	3	0	3	0 Total Blocks	
Mar. 4, 2006	Stanford	2	6	4	11	.182	1	0	3	0	4	0	0	1	0	0 Season: 7 (twi Career: 7 (twi	
Mar. 10, 2006	at UC Irvine	5	14	7	41	.171	2	0	1	2	6	0	7	0	7	0 Aces	.e)
Mar. 11, 2006	at UC Irvine	5	17	7	38	.263	0	3	5	0	2	1	2	0	3		C Irvine, 3/11/06
Mar. 17, 2006	LBSU Tournament (Ohio Sta	ate) 4	18	6	32	.375	3	1	2	2	10	0	5	1	5	0 Career: (twice	
Mar. 18, 2006	LBSU Tournament (RutNe	w.) 2	5	1	12	.333	1	0	2	0	5	0	1	0	1	0	
Mar. 31, 2006	Pacific																
Apr. 1, 2006	Pacific															2006 Per G	ame Averages
Apr. 6, 2006	Long Beach State																-
Apr. 7, 2006	Long Beach State															Games played:	
Apr. 14, 2006	at Hawai'i															Kills per game: Assists per gam	
Apr. 15, 2006	at Hawai'i															Service aces per	
Totals		68	270	106	535	.307	20	8	57	8	108	1	54	5	55	1 Digs per game Blocks per gam	: 1.59



page 14 • Player Profiles



Russell Holmes • 6-8 • MB • Sophomore • Fountain Valley, Calif. / Fountain Valley HS

HOLMES IN 2006: Set a career high with 12 blocks against Cal State Northridge, Jan. 13, ranking second in school history for most blocks in a match since the rally scoring era began in 2001 ... had 11 kills against Cal State Northridge, Jan. 13 ... hit. 692 and had nine kills and eight blocks against Cal State Northridge, Jan. 14 ... totaled 18 kills and eight blocks in two matches against UC Santa Barbara ... had 11 kills against UCLA, Jan. 26 ... had seven blocks in but matches against UCLA ... hit. 615 and had 10 kills and five digs against Pepperdine, Feb. 4 ... had 12 kills seven blocks, for digs and hit. 526 in 3-1 win over USC, Feb. 11 ... averaged 2.83 kills and 2.00 blocks per game in two wins over UCS and Jies Alexandrich 13 kills and hit a season-high. 800 in 3-0 win over USC, Feb. 11 ... averaged 2.83 kills per game in two wins over Stanford ... had 10 kills and four blocks against Ohio State, March 17.

HOLMES IN 2005: Played in 30 matches and appeared in 98 games ... started 13 matches ... recorded 107 kills while hitting ..368 ... totaled 67 blocks ... had a career-high 14 kills against Penn State, Jan. 6 ... provided a big lift off the bench in a win over Long Beach State, March 26, tallying four kills, three digs and four blocks ... had a career-best five blocks on five different occasions ... had 10 kills and seven blocks against UC Irvine, March 10 ... recorded eight kills and eight blocks against UC Irvine, March 11.

PERSONAL: Born July 1982 in Anaheim, Calif. ... parents are Mark and Tami Holmes ... married to Julie Holmes May 14, 2005 ... served a mission for The Church of Jesus Christ of Latter-day Saints to Lon-don, England ... started playing volleyball as a junior in high school with friends ... enjoys beach volleyball, surfing and snowboarding ... an Eagle Scout.

2006 Match-by-Match Statistics

2006 Mat	tch-by-Match Statist	tics														2	2006 Season and Career Highs
			ATTA	ACK			SET	SERV	Е	PASS	DEF	BLOCK				GEN	Gills
Date	Opponent	GP	К	Е	TA	Pct	A	SA	SE	RE	DIG	BS	BA	BE	Total		Season: 13 vs. Stanford, 3/4/06
Jan 6, 2006	Cal Baptist	4	6	3	14	.214	2	0	1	0	4	1	4	0	5		Career: 14 vs. Penn State, 1/6/05
Jan 7, 2006	Cal Baptist	3	8	1	13	.538	0	0	1	0	0	0	3	1	3		Attempts
Jan. 13, 2006	Cal State Northridge	4	11	1	18	.556	1	1	0	0	0	2	10	1	12		Season: 26 at UC Irvine, 3/10/06
Jan. 14, 2006	Cal State Northridge	4	9	0	13	.692	0	1	0	0	3	0	8	0	8		Career: 30 vs. Penn State, 1/6/05 litting Percentage
Jan. 20, 2006	UC Santa Barbara	4	9	2	16	.438	0	0	0	0	0	0	4	1	4		Season: .800 vs. Stanford, 3/4/06
Jan. 21, 2006	UC Santa Barbara	3	7	2	14	.357	2	0	1	0	2	0	4	1	4		Career: .818 at UCSB, 1/21/05
Jan. 26, 2006	at UCLA	4	11	6	20	.250	0	0	4	0	2	0	7	1	7		Digs
Jan. 28, 2006	at UCLA	5	7	3	15	.267	0	0	2	1	2	1	6	0	7		Season: 5 (twice)
Feb. 3, 2006	Pepperdine	4	8	3	19	.263	0	0	1	0	5	1	5	0	6		Career: 5 (twice) Block Solos
Feb. 4, 2006	Pepperdine	3	10	2	13	.615	1	0	2	0	5	0	1	0	1		Season: 2 vs. CS Northridge, 1/13/06
Feb. 10, 2006	USC	4	12	2	19	.526	0	1	2	0	4	0	7	1	7		Career: 3 at UCSB, 1/22/05
Feb. 11, 2006	USC	5	8	1	15	.467	0	0	3	0	0	0	5	0	5	0 B	Block Assists
Feb. 16, 2006	at UC San Diego	3	8	1	9	.778	1	0	3	0	1	0	5	0	5		Season: 10 vs. CS Northridge, 1/13/06
Feb. 18, 2006	at UC San Diego	3	9	2	16	.438	0	0	6	0	1	1	6	0	7		Career: 10 vs. CS Northridge, 1/13/06
Mar. 3, 2006	Stanford	3	10	1	15	.600	1	2	4	0	1	0	4	0	4	0	fotal Blocks Season: 12 vs. CS Northridge, 1/13/06
Mar. 4, 2006	Stanford	3	13	1	15	.800	1	0	3	0	0	0	3	0	3		Career: 12 vs. CS Northridge, 1/13/06
Mar. 10, 2006		5	10	4	26	.231	0	0	5	0	2	0	7	1	7		Aces
Mar. 11, 2006		5	8	2	13	.462	2	0	3	0	1	0	8	0	8	0 9	Season: 2 vs. Stanford, 3/4/06
Mar. 17, 2006			10	3	15	.467	0	0	1	0	2	0	4	1	4	0	Career: 2 (twice)
Mar. 18, 2006		w.) 3	6	1	8	.625	1	1	1	0	2	1	1	0	2	0	
Mar. 31, 2006																	
Apr. 1, 2006	Pacific															2	2006 Per Game Averages
Apr. 6, 2006	Long Beach State																Games played: 76
Apr. 7, 2006	Long Beach State																Kills per game: 2.37
Apr. 14, 2006																	Assists per game: 0.16
Apr. 15, 2006	at Hawai'i																ervice aces per game: 0.08
Totals		76	180	41	306	.454	12	6	43	1	37	7	102	8	109		Digs per game: 0.49 Blocks per game: 1.43



Rob Neilson • 6-4 • S • Senior • Pacific Palisades, Calif. / Pacific Palisades Charter

NELSON IN 2006: Recorded 65 assists against Cal State Northridge, Jan. 14 ... set a career high with 10 digs versus Cal State Northridge, Jan. 14 ... had season-highs of 66 assists and five kills while setting BYU to a. 443 hitting percentage against UC Santa Barbara, Jan. 20 ... had 54 assists, eight digs and five blocks in 3-1 win over UCLA, Jan. 26 ... had 110 assists in two matches against Pepperdine ... set BYU to a.385 hitting percentage in 3-2 win over USC, Feb. 11 ... also had 56 assists, four kills and hit 1.000 in 3-2 win over USC ... had 38 assists and set BYU to a.537 hitting percentage against Stanford, March 4 ... had a career-high 71 assists and eight digs against UC Irvine, March 10 ... recorded 57 assists, nine digs and six blocks versus UC Irvine, March 11.

NELSON IN 2005: Earned All-MPSF Honorable Mention status ... named Academic All-MPSF ... was named the USA Today/AVCA National Player of the Week for his play against Hawai'i, March 18 and 19 ... recorded 1,467 assists, the sixth most in BYU history and fourth most during the rally-scoring era ... his 19 block solos rank fifth all-time at BYU for most in one season ... recorded a career-high 68 assists against Plan State, Jan. 6 and against UC Santa Barbara, April 23 ... had 37 assists; eight digs and seven blocks in a three-game victory over Hawai'i, March 18 and 19 ... set career high for is back-to-back matches against Hawai'i, March 18 and 19 with seven the first night and nine the next ... hit .340 while recording 85 kills ... had 137 digs and 98 blocks on the season for averages of 1.23 and 0.88.

PERSONAL: Born October 1980 in Whittier, Calif. ... parents are Margaret and Robert Neilson ... the youngest of five children ... served a mission for The Church of Jesus Christ of Latter-day Saints in Croatia ... sister Kari played soccer at BYU in the mid 1990s ... enjoys all sports including tennis, basketball and homerun derby ... neuroscience major.

2006 Match-by-Ma Date Opponent Jan 6, 2006 CBU LANCE Jan 7, 2006 CBU LANCE Jan. 13, 2006 Cal State Nor Jan. 14, 2006 Cal State Nor Jan. 21, 2006 UC Santa Bai Jan. 21, 2006 UC Santa Bai	GP RS 4 RS 3 thridge 4 thridge 4 bara 4	K 3 1 3 0	EACK E 1 0 1	TA 5 2	Pct .400 .500	SET A 54	SERV SA 0	E SE	PASS RE	DEF	BLOCK				GEN Kills	n and Career Higl
Jan 6, 2006 CBU LANCE Jan 7, 2006 CBU LANCE Jan 7, 2006 CBU LANCE Jan. 13, 2006 Cal State Non Jan. 14, 2006 Cal State Non Jan. 20, 2006 UC Santa Base	RS 4 RS 3 thridge 4 thridge 4 bara 4	K 3 1 3 0	E 1 0 1	5	.400	A	SA								GEN	
Jan 6, 2006 CBU LANCE Jan 7, 2006 CBU LANCE Jan 7, 2006 CBU LANCE Jan. 13, 2006 Cal State Noi Jan. 14, 2006 Cal State Noi Jan. 20, 2006 UC Santa Bai	RS 4 RS 3 thridge 4 thridge 4 bara 4	3 1 3 0	1 0 1	5	.400			SE	RE							
Jan 7, 2006 CBU LANCE Jan. 13, 2006 Cal State Noi Jan. 14, 2006 Cal State Noi Jan. 20, 2006 UC Santa Bai	RS 3 thridge 4 thridge 4 bara 4	1 3 0	0			54				DIG	BS	BA	BE	Total		JC Santa Barbara, 1/20/
Jan. 13, 2006 Cal State Nor Jan. 14, 2006 Cal State Nor Jan. 20, 2006 UC Santa Bar	thridge 4 thridge 4 bara 4	0	1	2	.500			1	0	9	0	5	0	5		Penn State, 1/6/05
Jan. 14, 2006 Cal State Nor Jan. 20, 2006 UC Santa Bar	thridge 4 bara 4	0	-	4		41	0	1	0	9	0	1	1	1	1 Hitting Percent Season: 1.000 (
Jan. 20, 2006 UC Santa Bar	bara 4			4	.500	49	0	2	0	4	2	3	0	5	1 Season: 1.000 (Career: 1.000 (
,			1	4	250	65	0	1	0	10	1	4	0	5	0 Assists	unee unies)
an 21 2006 LIC Santa Bar		5	0	5	1.000	66	0	0	0	7	0	1	0	1		JC Irvine, 3/10/06
Jan. 21, 2000 OC Jana Dai	bara 3	1	0	3	.333	43	0	0	0	6	0	0	0	0		JC Irvine, 3/10/06
an. 26, 2006 at UCLA	4	2	1	3	.333	54	0	3	0	8	0	5	1	5	0 Digs	
Jan. 28, 2006 at UCLA	5	2	1	3	.333	52	0	2	0	5	0	3	0	3		CS Northridge, 1/14/06
Feb. 3, 2006 Pepperdine	4	1	1	2	.000	60	0	0	0	3	0	1	0	1		CS Northridge, 1/14/06
Feb. 4, 2006 Pepperdine	3	2	1	3	.333	50	0	1	0	5	1	1	3	2	0 Block Solos	S Northridge, 1/13/06
Feb. 10, 2006 USC	4	0	2	4	500	58	0	1	0	4	0	3	0	3	0 Season: 2 vs. C Career: 2 (four	
Feb. 11, 2006 USC	5	4	0	4	1.000	56	0	2	0	3	0	3	0	3	0 Block Assists	(IIIIC3)
Feb. 16, 2006 at UC San Di	ego DNF	,														C Irvine, 3/10/06
Feb. 18, 2006 at UC San Di	ego DNF	,														Iawai'i, 3/19/05
Mar. 3, 2006 Stanford	3	2	1	5	.200	38	0	0	0	1	0	1	0	1	0 Total Blocks	
Mar. 4, 2006 Stanford	1	1	0	1	1.000	12	0	0	0	2	0	0	0	0		C Irvine, 3/10/06
Mar. 10, 2006 at UC Irvine	5	3	0	5	.600	71	0	0	0	8	1	3	0	4		Iawai'i, 3/19/05
Mar. 11, 2006 at UC Irvine	5	3	1	6	.333	57	1	0	0	9	0	6	0	6	1 Aces	C Irvine, 3/10/06
	ment (Ohio State) 4	2	1	3	.333	39	0	0	0	5	0	0	0	0	0 Career: 3 at U	
	ment (RutNew.) 2	2	0	2	1.000	27	0	0	0	3	0	2	0	2		
Mar. 31, 2006 Pacific	ment (nut. 11cm) 2	~	0	~	1.000		0	Ū	0	0	0	-	0	~	°	
Apr. 1, 2006 Pacific															2006 Per G	ame Averages
Apr. 6, 2006 Long Beach S	tato															
Apr. 7, 2006 Long Beach S															Games played:	
Apr. 14, 2006 at Hawai'i	tate														Kills per game:	
Apr. 14, 2006 at Hawai'i Apr. 15, 2006 at Hawai'i															Assists per gam	
Apr. 15, 2006 at Hawai i Totals	(7		10	~	201	892		15	0	102	-	42	-	47	5 Digs per game: 5 Blocks per gam	
lotais	67	37	12	64	.391	892	1	15	0	102	5	42	5	47	5 Blocks per gam	8: 0.70



1 **F**





Victor Batista • 6-6 • MB • Senior • Tamayo, Dominican Rep. / Maria Antonio Gomez HS

ATISTA IN 2006: Had a season-high 18 kills against Cal State Northridge, Jan. 14 ... tied career-high of nine blocks against Cal State Northridge, Jan. 13 ... hit .562 against Cal Baptist, Jan. 7. .. had 14 kills and hit a season-best. 571 against UC Santa Barbara, Jan. 20 ... had nine kills, four aces and four blocks in 3-1 win over UCLA, Jan. 26 ... had 10 kills and five blocks in 3-1 win over UCLA, Jan. 26 ... had 10 kills March 10.

BATISTA IN 2005: Earned All-MPSF Second Team honors as an outside hitter ... recorded 10-or-more kills in 22 matches ... had 20-or-more kills in four matches ... was first on the team in total kills with 388 and second in kills per game at 3.53 ... led the team with 38 service aces while averaging 0.35 per game ... his 0.39 aces per game in league play were eighth in the MPSF ... ranks fifth all-time for aces in a season at BYU, third since rally scoring was started in 2001 ... posted a career-high and BYU rally-scoring record for kills in a three-game match with 23 against UC Santa Barbara, Jan. 22 ... hit .656 (23-2-32) in that match ... set a career-high in digs with nine versus Cal Baptist, Jan. 14 ... hit .316, added 108 digs, 97 total blocks and 27 assists while playing in 110 games and 30 matches.

PERSONAL: Born in Tamayo, Dominican Republic ... son of Ramona Lemos ... married to Nikki ... majoring in computer science ... started playing volleyball in his hometown ... enjoys

2006	Match-by-Match	Statistic
------	----------------	-----------

2006 Ma	tch-by-Match Statis	stics														2006 Seaso	n and Career High
			ATT	ACK			SET	SERV	Е	PASS	DEF	BLOCK				GEN Kills	
Date	Opponent	GP	Κ	Е	TA	Pct	А	SA	SE	RE	DIG	BS	BA	BE	Total		CS Northridge, 1/14/06
Jan 06, 2006	Cal Baptist	4	10	2	19	.421	1	2	5	0	2	0	7	1	7		UCSB, 1/22/05
Jan 07, 2006	Cal Baptist	3	9	0	16	.562	1	0	4	1	2	0	3	0	3	1 Attempts	
Jan. 13, 2006	Cal State Northridge	4	7	2	11	.455	1	0	5	0	3	1	8	2	9		CS Northridge, 1/14/06
Jan. 14, 2006	Cal State Northridge	4	18	5	28	.464	1	1	3	0	1	1	4	3	5	0 Hitting Percen	UCSB, 1/21/05
Jan. 20, 2006	UC Santa Barbara	4	14	2	21	.571	2	1	5	0	3	0	4	0	4		s. Stanford, 3/3/06
Jan. 21, 2006	UC Santa Barbara	3	8	3	22	.227	2	1	3	0	5	0	6	1	6		s. Stanford, 3/3/06
Jan. 26, 2006	at UCLA	4	9	1	17	.471	1	4	2	1	3	0	4	0	4	0 Digs	
Jan. 28, 2006	at UCLA	5	11	3	24	.333	2	1	5	0	3	0	4	1	4		UC Santa Barbara, 1/21/06
Feb. 3, 2006	Pepperdine	4	7	3	15	.267	2	2	3	0	3	0	3	0	3		Cal Baptist, 1/14/05
Feb. 4, 2006	Pepperdine	3	7	5	18	.111	1	0	4	0	2	1	2	2	3	0 Block Solos Season: 1 (thr	an times)
Feb. 10, 2006	USC	4	10	2	21	.381	1	0	4	0	1	0	5	2	5	0 Career: 2 (five	
Feb. 11, 2006	USC	5	6	1	14	.357	3	0	7	0	1	0	5	5	5	0 Block Assists	(lines)
Feb. 16, 2006	at UC San Diego	2	5	0	8	.625	2	0	2	0	1	1	0	0	1		UC Irvine, 3/10/06
Feb. 18, 2006	at UC San Diego	2	4	1	7	.429	0	0	1	0	2	0	3	0	3		UC Irvine, 3/10/06
Mar. 3, 2006	Stanford	3	8	0	9	.889	0	1	4	0	2	0	0	0	0	0 Total Blocks	
Mar. 4, 2006	Stanford	3	3	0	4	.750	1	0	0	0	0	0	1	0	1		UC Irvine, 3/10/066 UC Irvine, 3/10/06
Mar. 10, 2006	at UC Irvine	5	13	4	21	.429	1	0	3	0	2	0	10	1	10	0 Aces	JC IIVIIIC, 5/10/00
Mar. 11, 2006	at UC Irvine	5	6	3	14	.214	1	2	6	0	1	0	8	3	8		ICLA, 1/26/06
Mar. 17, 2006	LBSU Tournament (Ohio Sta	ate) 4	10	5	20	.250	3	2	5	0	2	0	4	2	4	0 Career: 4 at U	CLA, 1/26/06
Mar. 18, 2006	LBSU Tournament (RutNe	w.) 2	3	1	8	.250	0	0	2	0	0	1	4	0	5	0	
Mar. 31, 2006	Pacific																
Apr. 1, 2006	Pacific															2006 Per C	Game Averages
Apr. 6, 2006	Long Beach State																
Apr. 7, 2006	Long Beach State															Games played	
Apr. 14, 2006	at Hawai'i															Kills per game Assists per gar	
Apr. 15, 2006	at Hawai'i															Service aces pe	
Totals		73	168	43	317	.394	26	17	73	2	39	5	85	24	90	2 Digs per game Blocks per gam	: 0.53



Taylor Evans • 6-2 • OH • Senior • Alamo, Calif. / Monte Vista HS

EVANS IN 2006: Had 15 kills and hit a career-high .636 against Cal Baptist, Jan. 7 ... has recorded 10-or-more kills in nine matches ... had a career-high eight digs against Cal State Northridge, Jan. 14 ... recorded a career-high 19 kills against UC Santa Barbara, Jan. 20 ... had 12 kills, three aces, three blocks and hit .474 against UCLA, Jan. 26 ... had 17 State for unlege, Jan. 14. The footeet a categories of this against Ocean and a failed and the footeet and the state of th

EVANS IN 2005: Had 10-or-more kills in 11 matches ... set the BYU rally-scoring record with seven aces against USC, March 4 ... set career-highs with 17 kills and six digs in a win over UCLA, Jan. 28 ... recorded a career-high five block assists against Hawai'i, March 19 ... finished the season with 245 kills for an average of 2.31 per game ... recorded 92 digs and 36 blocks ... finished third on the team with 33 aces.

PERSONAL: Born June 11, 1981 in Salem, Oregon ... parents are Brian and Sharlene Evans of Orem, Utah ... married to Lauren Evans on the women's volleybal... served a mission for The Church of Jesus Christ of Latter-day Saints to Vina del Mar, Chile ... married to Lauren Richards, a member of the BYU women's volleyball team ... started playing volleyball with his dad when he was eight years old ... economics and history major ... plans to study law or public policy after graduating.

2006 Mat	tch-by-Match Statist	tics														20	006 Season and Career Highs
			ATT	ACK			SET	SERV	E	PASS	DEF	BLOCK				GEN V:	ills
Date	Opponent	GP	K	Е	TA	Pct	A	SA	SE	RE	DIG	BS	BA	BE	Total		Season: 19 vs. UC Santa Barbara, 1/20/06
Jan 06, 2006	Cal Baptist	4	14	4	29	.345	0	1	4	2	6	0	1	0	1	0	Career: 19 vs. UC Santa Barbara, 1/20/06
Jan 07, 2006	Cal Baptist	3	15	1	22	.636	1	1	1	1	3	0	2	0	2		ttempts
Jan. 13, 2006	Cal State Northridge	4	10	8	28	.071	0	1	3	1	3	0	4	1	4		Season: 30 vs. UC Santa Barbara, 1/20/06
Jan. 14, 2006	Cal State Northridge	4	11	7	29	.138	0	1	3	1	8	1	2	1	3		Career: 39 vs. UCLA, 1/28/05 litting Percentage
Jan. 20, 2006	UC Santa Barbara	4	19	6	30	.433	3	1	3	0	4	0	2	2	2		Season: .765 at UC San Diego, 2/16/06
Jan. 21, 2006	UC Santa Barbara	3	5	5	16	.000	1	2	4	1	2	0	3	1	3		Career: .765 at UC San Diego, 2/16/06
Jan. 26, 2006	at UCLA	4	12	3	19	.474	1	3	3	1	9	0	3	1	3		ligs
Jan. 28, 2006	at UCLA	5	14	6	27	.296	1	0	5	0	8	0	0	0	0		Season: 9 at UCLA, 1/26/06
Feb. 3, 2006	Pepperdine	3	5	2	15	.200	0	0	4	1	4	0	0	1	0		Career: 9 at UCLA, 1/26/06 lock Solos
Feb. 4, 2006	Pepperdine	3	1	1	3	.000	0	0	1	1	2	0	0	0	0		Season: 1 (twice)
Feb. 10, 2006	USC	4	13	6	28	.250	0	1	4	2	5	0	1	0	1		Career: 1 (seven times)
Feb. 11, 2006	USC	5	17	7	29	.345	0	0	1	1	5	1	3	0	4		lock Assists
Feb. 16, 2006	at UC San Diego	3	13	0	17	.765	0	0	1	0	4	0	1	0	1		Season: 4 vs. CS Northridge, 1/13/06
Feb. 18, 2006	at UC San Diego	3	6	3	17	.176	0	1	5	0	5	0	1	1	1		Career: 5 vs. Hawai'i, 3/21/05 ntal Blocks
Mar. 3, 2006	Stanford	3	5	1	9	.444	0	1	1	0	4	0	1	0	1		Season: 4 (twice)
Mar. 4, 2006	Stanford	3	5	2	12	.250	0	0	2	0	1	0	0	1	0		Career: 5 (twice)
Mar. 10, 2006		4	2	1	4	.250	0	0	2	1	1	0	1	0	1		ces
Mar. 11, 2006	at UC Irvine	5	0	0	0	.000	0	0	0	5	5	0	0	0	0		Season: 3 at UCLA, 1/26/06
Mar. 17, 2006			0	0	0	.000	0	0	0	0	10	0	0	0	0	0 0	Career: 7 at USC, 3/4/05
Mar. 18, 2006		w.) 3	0	0	0	.000	2	0	0	0	6	0	0	0	0	0	
Mar. 31, 2006																	
Apr. 1, 2006	Pacific															20	006 Per Game Averages
Apr. 6, 2006	Long Beach State															C.	ames played: 74
Apr. 7, 2006	Long Beach State																ills per game: 2.26
Apr. 14, 2006	at Hawai'i																ssists per game: 0.12
Apr. 15, 2006 Totals	at Hawai'i	74	167	63	334	.311	9	13	47	18	95	2	25	9	27	1 Di	ervice aces per game: 0.18 igs per game: 1.28
																BI	locks per game: 0.36



page 16 • Player Profiles



Trent Sorensen • 6-7 • MB • Sophomore • Palldale, Calif. / Highland HS

SORENSEN IN 2006: Had a block and a dig against Cal Baptist, Jan. 6 ... had one block against UC Santa Barbara that gave BYU a 29-28 lead in game two, Jan. 21 ... had three kills, one ace, two digs and two blocks against UC San Diego, Feb. 16 ... had five kills and two blocks against Stanford, March 4 ... hit .545 and had three blocks in two wins over Stanford ... had one kill and two aces against Rutgers-Newark, March 18.

SORENSEN IN 2005: Practiced with the first team in 2004 ... has shown great strides in practice ... could compete for playing time at in the middle in 2006.

PERSONAL: Born November 1983 in Fontana, Calif. ... parents are Que and Darleen Sorensen ... served a mission for The Church of Jesus Christ of Latter-day Saints to Mexico City ... enjoys hiking, swimming, and camping.

2006 Match-by-Match Statistics

2006 Ma	tch-by-Match Statisti	ics														2	2006 Season and Career Highs
			ATT	ACK	SET	SERVE	PASS	DEF	BLOC	CK GEN						в	Kills
Date	Opponent	GP	K	Е	TA	Pct	Α	SA	SE	RE	DIG	BS	BA	BE	Total		Season: 3 at UC San Diego, 2/16/06
Jan 06, 2006	Cal Baptist	2	0	0	0	.000	0	0	0	0	1	0	1	0	1	0	Career: 3 at UC San Diego, 2/16/06
Jan 07, 2006	Cal Baptist	3	0	1	1	-1.000	0	0	0	0	0	0	0	0	0		Attempts
Jan. 13, 2006	Cal State Northridge	2	0	0	0	.000	0	0	0	0	0	0	0	0	0		Season: 6 at UC San Diego, 2/16/06
Jan. 14, 2006	Cal State Northridge	3	0	0	0	.000	0	0	0	0	0	0	0	0	0		Career: 6 at UC San Diego, 2/16/06 Hitting Percentage
Jan. 20, 2006	UC Santa Barbara	4	0	0	0	.000	0	0	0	0	0	0	0	0	0		Season: 1.000 vs. Rutgers-Newark, 3/18/06
Jan. 21, 2006	UC Santa Barbara	2	0	0	0	.000	0	0	0	0	0	0	1	0	1		Career: 1.000 vs. Rutgers-Newark, 3/18/06
Jan. 26, 2006	at UCLA	4	0	0	0	.000	0	0	0	0	0	0	0	1	0		Digs
Jan. 28, 2006	at UCLA	5	0	1	2	500	0	0	0	0	1	0	0	0	0		Season: 2 (twice)
Feb. 3, 2006	Pepperdine	3	0	0	0	.000	0	0	0	0	0	0	1	0	1		Career: 2 (twice)
Feb. 4, 2006	Pepperdine	1	0	0	0	.000	0	0	0	0	0	0	0	0	0		Block Solos
Feb. 10, 2006	USC	3	0	0	1	.000	0	0	0	0	0	0	0	0	0		Season: N/A Career: N/A
Feb. 11, 2006	USC	2	0	0	0	.000	0	0	0	0	0	0	0	0	0		Block Assists
Feb. 16, 2006	at UC San Diego	2	3	2	6	.167	0	1	2	0	2	0	2	0	2		Season: 2 (twice)
Feb. 18, 2006	at UC San Diego	2	2	1	5	.200	0	0	0	0	1	0	2	0	2		Career: 2 (twice)
Mar. 3, 2006	Stanford	2	2	0	3	.667	0	0	0	0	1	0	1	0	1		Total Blocks
Mar. 4, 2006	Stanford	3	5	1	8	.500	0	0	0	1	1	0	2	0	2		Season: 2 (twice)
Mar. 10, 2006	at UC Irvine	5	0	0	0	.000	0	0	0	0	0	0	0	0	0		Career: 2 (twice)
Mar. 11, 2006		5	õ	0	0	.000	0	0	0	0	0	0	0	0	0		Aces Season: 2 vs. Rutgers-Newark, 3/18/06
Mar. 17, 2006		.) 3	2	0	2	1.000	1	0	0	0	2	0	1	0	1		Career: 2 vs. Rutgers-Newark, 3/18/06
Mar. 18, 2006			1	0	2	.500	1	2	1	0	1	0	1	1	1	0 L	
Mar. 31, 2006	Pacific	/ -	-		-		-	-	-		-		-	-	-		
Apr. 1, 2006	Pacific															2	2006 Per Game Averages
Apr. 6, 2006	Long Beach State																
Apr. 7, 2006	Long Beach State																Games played: 58
Apr. 14, 2006	at Hawai'i																Kills per game: 0.26
Apr. 15, 2006	at Hawai'i																Digs per game: 0.17
Totals		58	15	6	30	.300	2	3	3	1	10	0	12	2	12		Blocks per game: 0.21 Aces per game: 0.05
101415		50	15	0	50	.500	-	5	5		10	Ū	12	-	12	• F	tes per game. 0.05



Scott Cox • 6-3 • OPP • Junior • Blackfoot, Idaho / UVSC

COX IN 2006: Had first kill of career, the match winner against UC Santa Barbara, Jan. 21 ... had one kill and one ace against Rutgers-Newark, March 18.

COX IN 2005: Practiced with the team in 2005.


PERSONAL: Born December 1981 in Blackfoot, Idaho ... parents are Randy and Pam Cox ... served a mission for The Church of Jesus Christ of Latter-day Saints in Lima, Peru ... enjoys white water rafting and mountain biking ... started playing volleyball seriously for the first time when he joined the UVSC club team ... pre-athletic training major.

2006 Mat	ch-by-Match Statist	ics														2006 Season and	Career Hig
				ATTA	CK	SET	SERV	E PASS	DEF	BLOCK	GEN					Kills	
Date	Opponent	GP	Κ	Е	TA	Pct	А	SA	SE	RE	DIG	BS	BA	BE	Total	BHE Season: 1 (twice)	
an. 6, 2006	Cal Baptist	DNP														Career: 1 (twice)	
an 07, 2006	Cal Baptist	2	0	0	0	.000	0	0	0	0	0	0	0	0	0	0 Attempts	
n. 13, 2006	Cal State Northridge	DNP														Season: 1 (twice)	
in. 14, 2006	Cal State Northridge	1	0	0	0	.000	0	0	0	0	0	0	0	0	0	0 Career: 1 (twice) Hitting Percentage	
n. 20, 2006	UC Santa Barbara	1	0	0	0	.000	0	0	1	0	0	0	0	0	0	0 Season: 1.000 (twice)	
n. 21, 2006	UC Santa Barbara	1	1	0	1	1.000	0	0	0	0	0	0	0	0	0	0 Career: 1.000 (twice)	
n. 26, 2006	at UCLA	1	1	0	1	1.000	0	0	0	0	0	0	0	0	0	0 Digs	
n. 28, 2006	at UCLA	1	0	0	0	.000	0	0	0	0	0	0	0	0	0	0 Season: N/A	
eb. 3, 2006	Pepperdine	1	0	0	0	.000	0	0	1	0	0	0	0	0	0	0 Career: N/A	
eb. 4, 2006	Pepperdine	DNP														Block Solos Season: N/A	
eb. 10, 2006	USC	DNP														Career: N/A	
eb. 11, 2006	USC	1	0	0	0	.000	0	0	1	0	0	0	0	0	0	0 Block Assists	
eb. 16, 2006	at UC San Diego	DNP														Season: N/A	
eb. 18, 2006	at UC San Diego	DNP														Career: N/A	
far. 3, 2006	Stanford	1	0	0	0	.000	0	0	1	0	0	0	0	0	0	0 Total Blocks	
far. 4, 2006	Stanford	DNP														Season: N/A	
		DNP														Career: N/A	
,	at UC Irvine	DNP														Aces Season: N/A	
			0	0	0	.000	0	0	1	0	0	0	0	0	0	0 Career: N/A	
			1	1	5	.000	0	1	1	0	0 0	0	0	0	0	0	
far. 31, 2006	Pacific				0	.000	0			0	0	0	0	0	0	°	
pr. 1, 2006	Pacific															2006 Per Game	Averages
pr. 6, 2006	Long Beach State																8
pr. 7, 2006	Long Beach State															Games played: 14	
pr. 14, 2006	at Hawai'i															Kills per game: 0.21	
pr. 14, 2006 pr. 15, 2006	at Hawai'i															Aces per game: 0.07	
pr. 13, 2006 otals	at Hawal I	14	3	1	7	.286	0	1	6	0	0	0	0	0	0	0	
Julis		14	3	1	/	.200	U	1	0	U	U	U	U	U	U		



2006 Season and Career Highs

page 17 • Player Profiles



Rodrigo Gomes • 6-2 • OH • Freshman • Rio de Janiero, Brazil / Impacto GOMES IN 2006: Saw first action of his career against UC Santa Barbara, Jan. 21 ... had an ace at UCLA, Jan. 26 ... had 13 kills, two aces and four digs against Ohio State, March 17.

PERSONAL: Born in Rio de Janeiro ... parents are Francisco Carlos da Silva Gomes and Luzia de Souza Gomes ... started playing volleyball with his father on the beach ... pre-management major.

2006	Match-by-Match Statistics
------	---------------------------

	-																2000 Season and Career ringhs
			ATTA	CK	SET	SERVE	PASS	DEF	BLOC	k gen							Kills
Date	Opponent	GP	Κ	Е	TA	Pct	А	SA	SE	RE	DIG	BS	BA	BE	Total	BHE	Season: 13 vs. Ohio State, 3/17/06
Jan 06, 2006	Cal Baptist	DNP															Career: 13 vs. Ohio State, 3/17/06
Jan 07, 2006	Cal Baptist	DNP															Attempts
Jan. 13, 2006	Cal State Northridge	DNP															Season: 24 vs. Ohio State, 3/17/06
Jan. 14, 2006	Cal State Northridge	DNP															Career: 24 vs. Ohio State, 3/17/06 Hitting Percentage
Jan. 20, 2006	UC Santa Barbara	DNP															Season: .292 vs. Ohio State, 3/17/06
Jan. 21, 2006	UC Santa Barbara	2	0	0	0	.000	0	0	0	0	0	0	0	0	0	0	Career: .292 vs. Ohio State, 3/17/06
Jan. 26, 2006	at UCLA	2	0	0	0	.000	0	1	1	0	0	0	0	0	0	0	Digs
Jan. 28, 2006	at UCLA	1	0	0	0	.000	0	0	1	0	0	0	0	0	0	0	Season: 4 (three times)
Feb. 3, 2006	Pepperdine	2	0	0	0	.000	0	0	0	0	0	0	0	0	0	0	Career: 4 (three times
Feb. 4, 2006	Pepperdine	1	0	0	0	.000	0	0	1	0	0	0	0	0	0	0	Block Solos Season: N/A
Feb. 10, 2006	USC	2	0	0	0	.000	0	0	1	0	0	0	0	0	0	0	Career: N/A
Feb. 11, 2006	USC	4	4	2	8	.250	2	0	3	2	4	0	0	0	0	0	Block Assists
Feb. 16, 2006	at UC San Diego	2	3	2	6	.167	0	0	0	1	3	0	0	0	0	0	Season: 1 (three times)
Feb. 18, 2006	at UC San Diego	2	2	1	5	.200	0	0	0	0	1	0	1	0	1	0	Career: 1 (three times)
Mar. 3, 2006	Stanford	1	2	2	4	.000	0	1	1	0	2	0	0	0	0	0	Total Blocks
Mar. 4, 2006	Stanford	3	1	0	2	.500	1	1	4	0	2	0	1	0	1	0	Season: 1 (three times) Career: 1 (three times)
Mar. 10, 2006	at UC Irvine	5	1	1	2	.000	0	1	3	0	1	0	0	0	0	0	Aces
Mar. 11, 2006	at UC Irvine	2	1	0	1	1.000	0	0	2	0	0	0	0	0	0	0	Season: 2 vs. Ohio State, 3/17/06
Mar. 17, 2006	LBSU Tournament (Ohio State)	4	13	6	24	.292	0	2	2	0	4	0	1	0	1	0	Career: 2 vs. Ohio State, 3/17/06
Mar. 18, 2006	LBSU Tournament (RutNew.)	2	5	2	14	.214	0	0	3	2	4	0	0	0	0	0	
Mar. 31, 2006	Pacific																
Apr. 1, 2006	Pacific																2006 Per Game Averages
Apr. 6, 2006	Long Beach State																
Apr. 7, 2006	Long Beach State																Games played: 35
Apr. 14, 2006	at Hawai'i																Kills per game: 0.89 Assists per game: 0.09
Apr. 15, 2006	at Hawai'i																Digs per game: 0.63
Totals		35	13	9	28	.143	3	4	17	4	14	0	2	0	2	0	Blocks per game: 0.09
																	Aces per game: 0.17



Yosleyder Cala • 6-8 • OH • Freshman • Ciego Avila, Cuba / Marcelo Salado

CALA IN 2006: Made his BYU debut against Pepperdine, Feb. 3, and had 10 kills, including the last two in BYU's game-two win ... had 20 kills against Pepperdine, Feb. 4, the fourth-most kills in a three-game rally-scoring match in BYU history ... had 26 kills in 3-2 win over USC, Feb. 11 ... had eight digs and hit .667 ... had 12 kills and hit .857 against Stanford, March 3 ... hit .697 in two wins against Stanford ... had 32 kills, 14 dig, both career highs, while hitting .444 against UC Irvine, March 10 ... had 12 kills and hit .556 against Rutgers-Newark, March 18.

PERSONAL: Born Oct. 1983 in Cuba ... parents are Gladys Gerard and Rafael Cala ... has two sisters and one brother ... one sister plays for the Cuban national team ... attended high school at Marcelo Salado ... plans to study computer science.

2006 Ma	tch-by-Match Statist	tics															2006 Season and Career Hig
				ATTA	ACK	SET	SERV	/E PASS	DEF	BLOC	K GEN						Kills
Date	Opponent	GP	Κ	Е	TA	Pct	А	SA	SE	RE	DIG	BS	BA	BE	Total	BHE	Season: 32 at UC Irvine, 3/10/06
Jan. 6, 2006	Cal Baptist	DNP															Career: 32 at UC Irvine, 3/10/06
Jan 07, 2006	Cal Baptist	DNP															Attempts
Jan. 13, 2006	Cal State Northridge	DNP															Season: 54 at UC Irvine, 3/10/06
Jan. 14, 2006	Cal State Northridge	DNP															Career: 54 at UC Irvine, 3/10/06 Hitting Percentage
Jan. 20, 2006	UC Santa Barbara	DNP															Season: .857 vs. Stanford, 3/3/06
Jan. 21, 2006	UC Santa Barbara	DNP															Career: .857 vs. Stanford, 3/3/06
Jan. 26, 2006	at UCLA	DNP															Digs
Jan. 28, 2006	at UCLA	DNP															Season: 14 at UC Irvine, 3/10/06
Feb. 3, 2006	Pepperdine	3	10	4	21	.286	0	2	3	0	1	0	0	0	0	0	Career: 14 at UN Irvine, 3/10/06
Feb. 4, 2006	Pepperdine	3	20	6	40	.350	1	0	1	0	5	0	0	0	0	0	Block Solos Season: N/A
Feb. 10, 2006	USC	4	1	2	3	333	0	0	0	0	1	0	0	0	0	0	Career: N/A
Feb. 11, 2006	USC	5	26	3	37	.622	0	3	2	1	5	0	2	2	2	0	Block Assists
Feb. 16, 2006	at UC San Diego	2	8	0	12	.667	0	0	2	0	4	0	0	0	0	0	Season: 6 at UC Irvine, 3/10/06
Feb. 18, 2006	at UC San Diego	2	6	1	11	.455	0	0	4	1	4	0	2	0	2	0	Career: 6 at UC Irvine, 3/10/06
Mar. 3, 2006	Stanford	2	12	0	14	.857	2	1	4	0	5	0	0	0	0	0	Total Blocks
Mar. 4, 2006	Stanford	3	13	2	19	.579	0	0	4	1	3	0	2	0	2	0	Season: 6 at UC Irvine, 3/11/06
Mar. 10, 2006	at UC Irvine	5	32	8	54	.444	2	2	7	0	14	0	5	2	5	0	Career: 6 at UC Irvine, 3/11/06 Aces
Mar. 11, 2006	at UC Irvine	5	18	10	45	.178	1	1	5	0	7	0	6	0	6	0	Season: 3 vs. USC, 2/11/06
Mar. 17, 2006	LBSU Tournament (Ohio Sta	ite) 2	4	4	13	.000	0	0	0	0	0	0	2	0	2	0	Career: 3 vs. USC, 2/11/06
	LBSU Tournament (RutNew		12	2	18	.556	2	4	0	1	2	0	1	0	1	0	
Mar. 31, 2006	Pacific	-															
Apr. 1, 2006	Pacific																2006 Per Game Averages
Apr. 6, 2006	Long Beach State																j v
Apr. 7, 2006	Long Beach State																Games played: 39
Apr. 14, 2006																	Kills per game: 4.15
Apr. 15, 2006																	Assists per game: 0.21 Service aces per game: 0.33
Totals		39	162	42	287	.418	8	13	32	4	51	0	20	4	20	0	Digs per game: 1.31
																	Blocks per game: 0.60



page 18 • Player Profiles



Chip Neff • 6-4 • S • Freshman • Thousand Oaks, Calif. / Thousand Oaks HS

GOMES IN 2006: Played in both matches against UC San Diego ... had 12 assists and two digs in 3-0 win on Feb. 16.

PERSONAL: Born in Mission Oaks, Calif. ... parents are Joe and Karen ... got started in the sport playing beach volleyball in Malibu, Calif. ... served a mission for The Church of Jesus Christ of Latter-day Saints in Chile ... open major.

2006 Ma	tch-by-Match Statist	tics															2006 Season and Career Highs
			ATT	ACK	SET	SERVE	PASS	DEF	BLOC	K GEN							Kills
Date Jan 06, 2006 Jan 07, 2006 Jan. 13, 2006 Jan. 14, 2006 Jan. 20, 2006 Jan. 21, 2006 Jan. 26, 2006 Jan. 28, 2006	Opponent Cal Baptist Cal Baptist Cal State Northridge Cal State Northridge UC Santa Barbara UC Santa Barbara at UCLA	GP DNP DNP DNP DNP DNP DNP DNP DNP	K	Ε	TA	Pct	Α	SA	SE	RE	DIG	BS	BA	BE	Total	BHE	Season: N/A Career: N/A Hitting Percentage Season: N/A Career: N/A Assists Season: 12 at UC San Diego, 2/16/06 Career: 12 at UC San Diego, 2/16/06 Digs Season: 2 at UC San Diego, 2/16/06
Mar. 17, 2006	at UC San Diego at UC San Diego Stanford Stanford		0 0	0 0	0 0	.000 .000	12 7	0 0	3 1	0 0	2 1	0 0	0 2	1 1	0 2	0 1	Career: 2 at UC San Diego, 2/16/06 Block Solos Season: N/A Career: N/A Block Assists Season: 2 at UC San Diego, 2/18/06 Career: 2 at UC San Diego, 2/18/06 Total Blocks Season: 2 at UC San Diego, 2/18/06 Career: 2 at UC San Diego, 2/18/06 Acces Season: N/A Career: N/A
Mar. 31, 2006 Apr. 1, 2006 Apr. 6, 2006 Apr. 7, 2006 Apr. 14, 2006 Apr. 15, 2006 Totals	Pacific Long Beach State Long Beach State at Hawai'i	2	0	0	0	.000	19	0	4	0	3	0	2	2	2	1	2006 Per Game Averages Games played: 2 Kills per game: 9.50 Digs per game: 1.50 Blocks per game: 1.00 Aces per game: 1.00



BLOCKING.....Block Solo.....

Block Assist.....

Total Blocks.....

Blocks Per Game...

Block Errors.....

BALL HANDLING ERRORS

ATTENDANCE..... Total....

Neutral site #/Avg

Current win streak

Home win streak...

Dates/Avg Per Date 12/3665

20

410

225.0

3.0

43984

2/0

2

4

70 18 33

301

59

16

6844

_

-

6/1141

183.5

2.4

page 19 • Team Statistics

Brigham Young University - Volleyball BYU Cougars Combined Team Statistics (as of Mar 18, 2006) All matches

RECORD:					Ċ	OVER	ALL		н	OME			A	WAY			N	EUTR	RAL		
ALL MATCH	IES			••		(16-4	1)		(1	1-1)		(3 - 3)		(2 - 0))		
CONFERENC						(12-4	1) 1)		i	3 - 3)		i	0 - 0))		
						•			•	2-0			ì	0-0	'		ì				
NON-CONFI	SRE	NCE	• • • •	••		(4-())		C	2-0)		C	0-0)		(2 - 0))		
		1				1	1 01	am I		GEDVE	1			~	I			a	1		
## STATS SUMMARY	G	 K	А К/G	E	 ТА	Pct	SI A		SA		SA/G	DF					Fotal	G		סטס	Points
## 51A15 5000AK1	-																				
11 HOLMES, Russell	76	180	2.37	41	306	.454	12	0.16	6	43	0.08	1	37	0.49	7	102	109	1.43	8	1	244.0
5 CONGELLIERE, Brian	15	4	0.27	0	9	.444	127	8.47	1	5	0.07	0	9	0.60	0	9	9	0.60	1	6	9.5
1 CALA, Yosleyder	39	162	4.15	42	287	.418	8	0.21	13	32	0.33	4	51	1.31	0	20	20	0.51	4	0	185.0
15 BATISTA, Victor	73	168	2.30	43	317	.394	26	0.36	17	73	0.23	2	39	0.53	5	85	90	1.23	24	2	232.5
14 NEILSON, Rob	67	37	0.55	12	64	.391	892	13.31	1	15	0.01	0	102	1.52	5	42	47	0.70	5	5	64.0
17 EVANS, Taylor	74	167	2.26	63	334	.311	9	0.12	13	47	0.18	18	95	1.28	2	25	27	0.36	9	1	194.5
8 PEREZ, Ivan	68	270	3.97	106	535	.307	20	0.29	8	57	0.12	8	108	1.59	1	54	55	0.81	5	1	306.0
19 SORENSEN, Trent	58	15	0.26	6	30	.300	2	0.03	3	3	0.05	1	10	0.17	0	12	12	0.21	2	0	24.0
10 COX, Scott	14	3		1	7	.286	0	0.00	1	6	0.07	0	0	0.00	0	0	0	0.00	0	0	4.0
3 CHARETTE, Jonathan	67		2.43	69	348	.270	9		11	45	0.16	2	66	0.99	0	56	56	0.84	10	1	202.0
6 MUAINA, Shaun	3		1.33	2	8	.250	0	0.00	0	0	0.00	0	5	1.67	0	0	0	0.00	0	0	4.0
18 GOMES, Rodrigo	35		0.89	17	66	.212	3	0.09	6	22	0.17	6	22	0.63	0	3	3	0.09	0	0	38.5
20 NEFF, Chip	2	0	0.00	0	0	.000	19	9.50	0	4	0.00	0	3	1.50	0	2	2	1.00	2	1	1.0
7 ROWLEY, Brian	62	2	0.03	4	6	333	17	0.27	0	1	0.00	20	124	2.00	0	0	0	0.00	0	0	2.0
TEAM												7									
BYU COUGARS			15.87		2317			15.05	80	353	1.05	69	671	8.83			225.0	2.96	70		1511.0
Opponents	76	1038	13.66	500	2359	.228	982	12.92	69	342	0.91	80	559	7.36	33	301 1	183.5	2.41	59	16	1290.5
TEAM STATISTICS	F	BY	OPP		DATE	2	01	PPONENT			Þ	¶∕L	SCORE	SCOR	E-BY	-GAM	R			ΔТ	TEND
ATTACK					Jan	06	CI	BU LANC	ERS		V	1	3-1	30-2	6,26	-30,	30-27,	30-26			2348
Kills	120	6	1038		Jan	07	CI	BU LANC	ERS		V	1	3-0	30-2	2,30	-26,	30-27				2598
Errors	40	6	500	*	Jan	13	#!	5 CSN M	ATADO	RS	v	1	3-1	24-3	0,30	-26,	30-24,	30-24			4386
Total Attacks	231	.7	2359	*	Jan	14	#!	5 CSN M	ATADO	RS	V	1	3-1	30-2	8,30	-25,	26-30,	30-25			4337
Attack Pct	.34	5	.228	*	Jan	20	#3	B UCSB			V	1	3-1	30-1	7,35	-37,	30-23,	32-30			3912
Kills/Game	15.	9	13.7		Jan		#3	B UCSB	GAUCH	OS	v		3 - 0	30-2	4,30	-28,	30-24				3592
SET					Jan		at U	CLA Bru	ing								1 1 1	20 24			745
Assists	114	1									v		3-1		0,30	-					1750
Attempts			982		Jan			CLA Bru	ins			I L	2-3	30-2	6,22	-30,	30-25,	26-30,	17-1	.9	
Assist Pct	228	8	2296	*	Feb	03	#:	1 PEPPE	ins RDINE		5 P	L V	2-3 3-1	30-2 20-3	6,22 0,30	-30, -28,	30-25, 30-22,	26-30,	17-1		5395
	.50	88 00	2296 .428	*	Feb Feb	03 04	#: #:	1 PEPPE 1 PEPPE	ins RDINE RDINE	WAVE	5 P 5	L 7 L	2-3 3-1 0-3	30-2 20-3 28-3	6,22 0,30 0,28	-30, -28, -30,	30-25, 30-22, 30-32	26-30, 30-21	17-1		5395 5682
Assists/Game		88 00	2296	*	Feb Feb Feb	03 04 10	#: #: #:	1 PEPPE 1 PEPPE 13 USC	ins RDINE RDINE TROJA	WAVE:	5 P 5 P		2-3 3-1 0-3 3-1	30-2 20-3 28-3 30-2	6,22 0,30 0,28 4,28	-30, -28, -30, -30,	30-25, 30-22, 30-32 30-27,	26-30, 30-21 30-25			5395 5682 3263
Assists/Game SERVE	.50 15.	88 00 1	2296 .428 12.9	* * * *	Feb Feb Feb	03 04 10 11	#: #: #: #:	1 PEPPE 1 PEPPE 13 USC 13 USC	ins RDINE RDINE TROJA TROJA	WAVE:	5 D 5 D D		2-3 3-1 0-3 3-1 3-2	30-2 20-3 28-3 30-2 25-3	6,22 0,30 0,28 4,28 0,26	-30, -28, -30, -30, -30,	30-25, 30-22, 30-32 30-27, 30-27,	26-30, 30-21			5395 5682 3263 2718
Assists/Game SERVE Aces	.50 15.	88 00 1 80	2296 .428 12.9 69	* * * *	Feb Feb Feb Feb Feb	03 04 10 11 16	#: #: #: at U(1 PEPPE 1 PEPPE 13 USC 13 USC C San D	ins RDINE RDINE TROJA TROJA iego	WAVE:	5 D 5 D D		2-3 3-1 0-3 3-1 3-2 3-0	30-2 20-3 28-3 30-2 25-3 30-1	6,22 0,30 0,28 4,28 0,26 6,30	-30, -28, -30, -30, -30, -30,	30-25, 30-22, 30-32 30-27, 30-20, 30-19	26-30, 30-21 30-25			5395 5682 3263 2718 92
Assists/Game SERVE Aces Errors	.50 15. 8 35	88 00 1 80 53	2296 .428 12.9 69 342	* * * * *	Feb Feb Feb Feb Feb	03 04 10 11 16 18	#: #: #: at U(at U(1 PEPPE 1 PEPPE 13 USC 13 USC C San D C San D	ins RDINE RDINE TROJA TROJA iego iego	WAVES NS NS	5 D 5 D D D		2-3 3-1 0-3 3-1 3-2 3-0 3-0	30-2 20-3 28-3 30-2 25-3 30-1 30-2	6,22 0,30 0,28 4,28 0,26 6,30 7,30	-30, -28, -30, -30, -30, -30, -23, -21,	30-25, 30-22, 30-32 30-27, 30-20, 30-19 30-26	26-30, 30-21 30-25		.1	5395 5682 3263 2718 92 640
Assists/Game SERVE Aces Errors Attempts	.50 15. 8 35 214	88 00 1 80 53	2296 .428 12.9 69 342 1930	* * * *	Feb Feb Feb Feb Feb Mar	03 04 10 11 16 18 03	#: #: #: at U(at U(S:	1 PEPPE 1 PEPPE 13 USC 13 USC C San D C San D TANFORD	ins RDINE RDINE TROJA TROJA iego iego CARD	WAVE NS NS INS	5 D 5 D D D D	L 7 7 7 7 7 7 7 7 7 7 7 7 7 7 7 7 7 7 7	2-3 3-1 0-3 3-1 3-2 3-0 3-0 3-0 3-0	30-2 20-3 28-3 30-2 25-3 30-1 30-2 30-1	6,22 0,30 0,28 4,28 0,26 6,30 7,30 6,30	-30, -28, -30, -30, -30, -23, -21, -23,	30-25, 30-22, 30-32 30-27, 30-20, 30-19 30-26 30-23	26-30, 30-21 30-25		.1	5395 5682 3263 2718 92 640 3728
Assists/Game SERVE Aces Errors Attempts Serve Pct	.50 15. 35 214 .83	88 00 1 80 53 82 85	2296 .428 12.9 69 342 1930 .823	* * * * * *	Feb Feb Feb Feb Feb Mar Mar	03 04 10 11 16 18 03 04	#: #: #: at U(at U(S'	1 PEPPE 1 PEPPE 13 USC 13 USC C San D C San D FANFORD FANFORD	ins RDINE RDINE TROJA TROJA iego iego CARD CARD	WAVE NS NS INS	5 D 5 D D D	L 7 7 7 7 7 7 7 7 7 7	2-3 3-1 0-3 3-1 3-2 3-0 3-0 3-0 3-0 3-0	30-2 20-3 28-3 30-2 25-3 30-1 30-2 30-1 30-1	6,22 0,30 0,28 4,28 0,26 6,30 7,30 6,30 5,33	-30, -28, -30, -30, -30, -23, -21, -23, -31,	30-25, 30-22, 30-32 30-27, 30-20, 30-20, 30-19 30-26 30-23 32-30	26-30, 30-21 30-25 30-22,	15-1	.1	5395 5682 3263 2718 92 640 3728 2025
Assists/Game SERVE Aces Errors Attempts Serve Pct Aces/Game	.50 15. 8 35 214	88 00 1 80 53 82 85	2296 .428 12.9 69 342 1930	* * * * * * * *	Feb Feb Feb Feb Feb Mar Mar Mar	03 04 10 11 16 18 03 04 10	#: #: at U(at U(S' S' at U(1 PEPPE 1 PEPPE 13 USC 13 USC C San D C San D FANFORD FANFORD C Irvin	ins RDINE RDINE TROJA TROJA iego iego CARD CARD e	WAVE NS NS INS	5 D 5 D D D D	L 4 4 4 4 7 7 7 7	2-3 3-1 0-3 3-1 3-2 3-0 3-0 3-0 3-0 3-0 2-3	30-2 20-3 28-3 30-2 25-3 30-1 30-2 30-1 30-1 24-3	6,22 0,30 0,28 4,28 0,26 6,30 7,30 6,30 5,33 0,30	-30, -28, -30, -30, -30, -23, -21, -23, -31, -28,	30-25, 30-22, 30-32 30-27, 30-20, 30-19 30-26 30-23 32-30 30-27,	26-30, 30-21 30-25 30-22, 34-36,	15-1 13-1	.1	5395 5682 3263 2718 92 640 3728 2025 2817
Assists/Game SERVE Errors Attempts Serve Pct Acces/Game SERVE RECEPTIONS	.50 15. 35 214 .83 1.	88 00 1 80 53 82 85 1	2296 .428 12.9 69 342 1930 .823 0.9	* * * * * * * *	Feb Feb Feb Feb Feb Mar Mar Mar Mar	03 04 10 11 16 18 03 04 10 11	#: #: #: at U(at U(S' S' at U(at U(1 PEPPE 1 PEPPE 13 USC 13 USC C San D C San D TANFORD TANFORD C Irvin C Irvin	ins RDINE RDINE TROJA TROJA iego CARD CARD e e	WAVE NS NS DINAL DINAL	5 D 5 D D D D D D D D	L I I I I I I I L	2-3 3-1 0-3 3-1 3-2 3-0 3-0 3-0 3-0 2-3 2-3	30-2 20-3 28-3 30-2 25-3 30-1 30-1 30-1 24-3 29-3	6,22 0,30 0,28 4,28 0,26 6,30 7,30 6,30 5,33 0,30 1,30	-30, -28, -30, -30, -23, -21, -23, -31, -28, -26,	30-25, 30-22, 30-32 30-27, 30-20, 30-20, 30-20, 30-26, 30-23 30-23, 30-27, 30-26,	26-30, 30-21 30-25 30-22, 34-36, 24-30,	15-1 13-1	.1	5395 5682 3263 2718 92 640 3728 2025
Assists/Game SERVE Aces Errors Attempts Serve Pct Aces/Game SERVE RECEPTIONS Errors	.50 15. 35 214 .83 1.	88 00 1 80 33 82 85 1 59	2296 .428 12.9 69 342 1930 .823	* * * * * * * *	Feb Feb Feb Feb Feb Mar Mar Mar	03 04 10 11 16 18 03 04 10 11 17	#: #: #: at U(at U(s: s: at U(vs #:	1 PEPPE 1 PEPPE 13 USC 2 San D 2 San D 7ANFORD 7ANFORD 2 Irvin 2 Irvin 11 Ohio	ins RDINE RDINE TROJA TROJA iego CARD CARD e e Stat	WAVE: NS NS UNAL UNAL e	5 D 5 D D D D	4 1 1 1 1 1 1 1 1 1 1 1 1 1	2-3 3-1 0-3 3-1 3-2 3-0 3-0 3-0 3-0 3-0 2-3	30-2 20-3 28-3 30-2 25-3 30-1 30-2 30-1 30-1 24-3 29-3 27-3	6,22 0,30 0,28 4,28 0,26 6,30 7,30 6,30 5,33 0,30 1,30 0,30	-30, -28, -30, -30, -23, -21, -23, -21, -23, -21, -28, -26, -24,	30-25, 30-22, 30-32, 30-27, 30-20, 30-20, 30-26, 30-23, 32-30, 30-27, 30-26, 30-22, 30-22, 30-22, 30-22, 30-22, 30-22, 30-22, 30-22, 30-22, 30-22, 30-22, 30-22, 30-32, 30-22, 30-32, 30-22, 30-22, 30-32, 30-22, 30-22, 30-22, 30-22, 30-22, 30-22, 30-22, 30-22, 30-20,	26-30, 30-21 30-25 30-22, 34-36, 24-30,	15-1 13-1	.1	5395 5682 3263 2718 92 640 3728 2025 2817 800
Assists/Game SERVE Errors Attempts Serve Pct Acces/Game SERVE RECEPTIONS	.50 15. 35 214 .83 1.	88 00 1 80 53 42 55 1 59 9	2296 .428 12.9 69 342 1930 .823 0.9 80	* * * * * * * *	Feb Feb Feb Feb Mar Mar Mar Mar Mar	03 04 10 11 16 18 03 04 10 11 17	#: #: #: at U(at U(s: s: at U(vs #:	1 PEPPE 1 PEPPE 13 USC 13 USC C San D C San D TANFORD TANFORD C Irvin C Irvin	ins RDINE RDINE TROJA TROJA iego CARD CARD e e Stat	WAVE: NS NS UNAL UNAL e	5 D 5 D D D D D D D D D D D D	4 1 1 1 1 1 1 1 1 1 1 1 1 1	2-3 3-1 0-3 3-1 3-2 3-0 3-0 3-0 3-0 2-3 2-3 3-1	30-2 20-3 28-3 30-2 25-3 30-1 30-2 30-1 30-1 24-3 29-3 27-3	6,22 0,30 0,28 4,28 0,26 6,30 7,30 6,30 5,33 0,30 1,30 0,30	-30, -28, -30, -30, -23, -21, -23, -21, -23, -21, -28, -26, -24,	30-25, 30-22, 30-32 30-27, 30-20, 30-20, 30-20, 30-26, 30-23 30-23, 30-27, 30-26,	26-30, 30-21 30-25 30-22, 34-36, 24-30,	15-1 13-1	.1	5395 5682 3263 2718 92 640 3728 2025 2817 800
Assists/Game SERVE Aces Errors Attempts Serve Pct Aces/Game SERVE RECEPTIONS Errors Errors/Game	.50 15. 35 214 .83 1. 6	88 90 1 80 53 42 85 1 59 9 88	2296 .428 12.9 69 342 1930 .823 0.9 80 1.1	* * * * * * * *	Feb Feb Feb Feb Mar Mar Mar Mar Mar	03 04 10 11 16 18 03 04 10 11 17	#: #: #: at U(at U(s: s: at U(vs #:	1 PEPPE 1 PEPPE 13 USC 2 San D 2 San D 7ANFORD 7ANFORD 2 Irvin 2 Irvin 11 Ohio	ins RDINE RDINE TROJA TROJA iego CARD CARD e e Stat	WAVE: NS NS UNAL UNAL e	5 D 5 D D D D D D D D D D D D	4 1 1 1 1 1 1 1 1 1 1 1 1 1	2-3 3-1 0-3 3-1 3-2 3-0 3-0 3-0 3-0 2-3 2-3 3-1	30-2 20-3 28-3 30-2 25-3 30-1 30-2 30-1 30-1 24-3 29-3 27-3	6,22 0,30 0,28 4,28 0,26 6,30 7,30 6,30 5,33 0,30 1,30 0,30	-30, -28, -30, -30, -23, -21, -23, -21, -23, -21, -28, -26, -24,	30-25, 30-22, 30-32, 30-27, 30-20, 30-20, 30-26, 30-23, 32-30, 30-27, 30-26, 30-22, 30-22, 30-22, 30-22, 30-22, 30-22, 30-22, 30-22, 30-22, 30-22, 30-22, 30-22, 30-32, 30-22, 30-32, 30-22, 30-22, 30-32, 30-22, 30-22, 30-22, 30-22, 30-22, 30-22, 30-22, 30-22, 30-20,	26-30, 30-21 30-25 30-22, 34-36, 24-30,	15-1 13-1	.1	5395 5682 3263 2718 92 640 3728 2025 2817 800
Assists/Game SERVE Aces Errors Attempts Serve Pct Aces/Game SERVE RECEPTIONS Errors Errors/Game Attempts	.50 15. 35 214 .83 1. 6 0. 158	88 90 1 80 53 42 85 1 59 9 88	2296 .428 12.9 69 342 1930 .823 0.9 80 1.1 1788	* * * * * * * *	Feb Feb Feb Feb Mar Mar Mar Mar Mar	03 04 10 11 16 18 03 04 10 11 17	#: #: #: at U(at U(s: s: at U(vs #:	1 PEPPE 1 PEPPE 13 USC 2 San D 2 San D 7ANFORD 7ANFORD 2 Irvin 2 Irvin 11 Ohio	ins RDINE RDINE TROJA TROJA iego CARD CARD e e Stat	WAVE: NS NS UNAL UNAL e	5 D 5 D D D D D D D D D D D D	4 1 1 1 1 1 1 1 1 1 1 1 1 1	2-3 3-1 0-3 3-1 3-2 3-0 3-0 3-0 3-0 2-3 2-3 3-1	30-2 20-3 28-3 30-2 25-3 30-1 30-2 30-1 30-1 24-3 29-3 27-3	6,22 0,30 0,28 4,28 0,26 6,30 7,30 6,30 5,33 0,30 1,30 0,30	-30, -28, -30, -30, -23, -21, -23, -21, -23, -21, -28, -26, -24,	30-25, 30-22, 30-32, 30-27, 30-20, 30-20, 30-26, 30-23, 32-30, 30-27, 30-26, 30-22, 30-22, 30-22, 30-22, 30-22, 30-22, 30-22, 30-22, 30-22, 30-22, 30-22, 30-22, 30-32, 30-22, 30-32, 30-22, 30-22, 30-32, 30-22, 30-22, 30-22, 30-22, 30-22, 30-22, 30-22, 30-22, 30-20,	26-30, 30-21 30-25 30-22, 34-36, 24-30,	15-1 13-1	.1	5395 5682 3263 2718 92 640 3728 2025 2817 800
Assists/Game SERVE Aces Errors Attempts Serve Pct Aces/Game SERVE RECEPTIONS Errors Errors/Game Attempts Reception Pct	.50 15. 35 214 .83 1. 6 0. 158	88 00 1 80 53 42 85 1 59 9 88 57	2296 .428 12.9 69 342 1930 .823 0.9 80 1.1 1788	* * * * * * * *	Feb Feb Feb Feb Mar Mar Mar Mar Mar	03 04 10 11 16 18 03 04 10 11 17	#: #: #: at U(at U(s: s: at U(vs #:	1 PEPPE 1 PEPPE 13 USC 2 San D 2 San D 7ANFORD 7ANFORD 2 Irvin 2 Irvin 11 Ohio	ins RDINE RDINE TROJA TROJA iego CARD CARD e e Stat	WAVE: NS NS UNAL UNAL e	5 D 5 D D D D D D D D D D D D	4 1 1 1 1 1 1 1 1 1 1 1 1 1	2-3 3-1 0-3 3-1 3-2 3-0 3-0 3-0 3-0 2-3 2-3 3-1	30-2 20-3 28-3 30-2 25-3 30-1 30-2 30-1 30-1 24-3 29-3 27-3	6,22 0,30 0,28 4,28 0,26 6,30 7,30 6,30 5,33 0,30 1,30 0,30	-30, -28, -30, -30, -23, -21, -23, -21, -23, -21, -28, -26, -24,	30-25, 30-22, 30-32, 30-27, 30-20, 30-20, 30-26, 30-23, 32-30, 30-27, 30-26, 30-22, 30-22, 30-22, 30-22, 30-22, 30-22, 30-22, 30-22, 30-22, 30-22, 30-22, 30-22, 30-32, 30-22, 30-32, 30-22, 30-22, 30-32, 30-22, 30-22, 30-22, 30-22, 30-22, 30-22, 30-22, 30-22, 30-20,	26-30, 30-21 30-25 30-22, 34-36, 24-30,	15-1 13-1	.1	5395 5682 3263 2718 92 640 3728 2025 2817 800