

BYU COUGARS 2011 MEN'S VOLLEYBALL

BYU Athletic Communications • 30 SFH • Provo, Utah Contact: Whitney Craft • 503-750-3098 • Fax: 801-422-0633 • www.BYUCougars.com

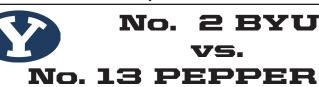
2011 BYU SCHEDULE

JANUARY		
7- Fri.	at Cal Baptist	W 3-1
7 - Fri	Long Beach State	
8 - Sat.	UC Santa Barbara	
14 - Fri.	at Stanford	-
15 - Sat.	at Stanford	-
21 - Fri.	at Pacific	
22 - Sat.	at Pacific	W 3-0
28 - Fri.	UC IRVINE	W 3-0
29 - Sat.	UC IRVINE	W 3-0
FEBRUARY		
4 - Fri.	UCLA	W 3-1
5 - Sat.	UCLA	W 3-0
11 - Fri.	at Loyola	L 2-3
12 - Sat.	at Lewis	
17 - Thu.	at UC Santa Barbara	
18 - Fri.	at UC Santa Barbara	
24 - Thu.	UC SAN DIEGO	
25 - Fri.	UC SAN DIEGO	W 3-0
MARCH		
4 - Fri.	at USC	L 2-3
5 - Sat.	at USC	
18 - Fri.	at CS Northridge	
19 - Sat.	at CS Northridge	
24 - Thu.	HAWAI	
25 - Fri.	HAWAII	
31 - Thu.	LONG BEACH STATE	W 3-1
APRIL		
1 - Fri.	LONG BEACH STATE	
8 - Fri.	at Pepperdine	
9 - Sat.	at Pepperdine	
23 - Sat.	MPSF Quarterfinals	
28 - Thu.	MPSF Semis	
30 - Sat.	MPSF Championship	ТВА
MAY		
5-7	NCAA Championships	ТВА
Home games a	re indicated by capital lettering	

2010 вуџ диіск

FACTS

Location:	Provo, Utah
	84602
Elevation:	4,553 feet
Enrollment:	
	(Daytime)
Colors:	Blue and
	White
Nickname:	Cougars
Mascot:	Cosmo
11100001	
Interim Head Coach:	
	Rob Neilson (BYU, 2006)
Interim Head Coach:	Rob Neilson (BYU, 2006) First Year
Interim Head Coach:	Rob Neilson (BYU, 2006) First Year
Interim Head Coach: BYU Record 2010 Overall Record:	Rob Neilson (BYU, 2006) First Year
Interim Head Coach: BYU Record 2010 Overall Record: 2010 Conference Record/Finish:	Rob Neilson (BYU, 2006)
Interim Head Coach: BYU Record 2010 Overall Record: 2010 Conference Record/Finish: 2010 Final National Ranking:	Rob Neilson (BYU, 2006)
Interim Head Coach: BYU Record 2010 Overall Record: 2010 Conference Record/Finish: 2010 Final National Ranking: Overall Program All-time Record:	Rob Neilson (BYU, 2006) First Year 22-9 15-7/2nd 2





APRIL 8 8 9, 2011 7:00 P.M. PT

MATCH INFORMATION

START TIME	Friday and Saturday, 7:00 p.m. PT
SITE:	
TELEVISION:	
ONLINE:	
LIVE STATS:	http://www.byucougars.com
THE SERIES:	BYU leads 27-18
ON THE ROAD:	Pepperdine leads 19-6
LAST MEETING:	March 6, home, L 0-3

MATCH OUTLOOK

Junior Robb Stowell leads the attack for BYU on 362 kills and a .331 attacking percentage. Teammates Taylor Sander, Futi Tavana and Alex DaPron join Stowell in double-digit kills with 293, 212 and 162 respectively. Tavana currently leads the team with a .459 hitting percentage and is the only players with over 100 kills for a 143 total.

Setter Joe Kauliakamoa has recorded 823 assists this season as he paces the Cougar offense, averaging 10.04 per set. Setter Ryan Boyce has recently been splitting time with Kauliakamoa for 175 total assists and a 3.89 average.

The Waves come to Provo with a 9-13 overall record after having won three of their last five matches. Pepperdine has four players currently recording triple-digit kills on the season with Maurice Torres' 320 leading the way. Chase Ross, Cory Riecks and Matt Pollock have tallied 116, 191 and 180 respectively.

Pepperdine is currently ranked ninth in the MPSF with BYU in second.

SERIES INFO

The Cougars lead the overall series against CSUN 27-19 after going 1-1 against them last season. The Waves, however, own the road record with a 19-6 advantage against BYU when playing on their home court.

MATCH COVERAGE

Live stats are available through the BYU men's volleyball schedule page. Gametracker is launched by clicking on the "Live Stats" link for the appropriate game on the schedule.

COMING OFF...

The Cougars swept their two-match series over fourth-ranked Long Beach State last weekend to stay undefeated at home.

COUGAR AWARD CORNER

MPSF Player of the Week 1/10	. Taylor Sander
MPSF Player of the Week 2/7	Robb Stowell



BYU COUGAR VOLLEYBALL ROSTER BREAKDOWN/STANDINGS

ROSTER RETURNING STAR			KDOWN		DIVISION		СН	ES POLL	
Russell Lavaja	MB	• •	216 kills, 165 blocks		-		+)		
Kevin Sagers	OH		256 kills, 108 digs	Rank	•				
Futi Tavana	MB		200 kills, 151 blocks	1	Southern Ca	illornia (16)			
Jeff Robinson	OH		42 kills, 34 digs, 24 blocks	2	BYU				
Robb Stowell	OP	Jr.	414 kills, 159 digs, 84 blocks	3	Stanford				
Otavio Souza	MB		68 kills, 44 blocks	4	UC Irvine	a			
BJ Hiapo	LIB		40 digs, 2 assists	5	Long Beach				
Ботпаро	LID	01.	40 0193, 2 2331313	6	UC Santa Ba	arbara			
LETTERWINNERS	DETII		(15).	7	UCLA				
Alex Da Pron				8	Hawai'i				
	OH		152 kills, 83 digs, 58 blocks	9	Ohio State				
BJ Hiapo	LIB		17 sp, 5 digs	10	Penn State				
Russell Lavaja	MB		216 kills, 165 blocks	11	UC San Dieg	jo			
Joe Kauliakamoa	OH		6 kills, 16 assists	12	Loyola-Chica	ago			
Jeff Robinson	OH		42 kills, 34 digs, 24 blocks	13	Pepperdine	-			
Kevin Sagers	OH		256 kills, 108 digs	14	Lewis				
Otavio Souza	MB		35 kills, 28 blocks	15	Pacific				
Andrew Stewart	OH		408 kills, 160 digs, 100 blocks						
Robb Stowell	OPP		414 kills, 159 digs, 84 blocks		RENT MPSI			35	
Futi Tavana	MB	Jr.	200 kills, 151 blocks	IAS C	F MARCH	21, 2011	J		
				1. USC		18-1, 1	7-1		
LETTERWINNERS	LOST	(2):		2.BYU		18-7, 1	4-6		
Yamil Perez	S	Sr.	1223 assists, 19 aces, 57 blks	3. STANF	ORD	17-7, 1	3-6		
Joel Silva	LIB	Sr.	249 digs, 29 assists	4. HAWAI		14-11,	12-8		
Mat Taylor	OPP	Sr.	267 kills, 94 digs, 64 blks	5. UC IRV		15-11,			
Kent Tuttle	OPF		217 kills, 81 digs, 55 blks		NTA BARBAR	13-11,			
Reed Chilton	S	Sr.	229 assists, 11 aces, 42 digs		BEACH STATE	12-12,			
Andrew Stewart	ОH		563 kills, 223 digs, 124 blocks	8. UCLA		15-11,			
Yamil Perez	S	Sr.	430 assists, 66 digs	9. PEPPE		9-13, 5			
	0	01.	-50 2331313, 00 1193		AN DIEGO	9-17, 5			
OTHER RETURNIN		VEDO	(3):	11. PACIF		10-17,			
*Alex DaPron		6-5	Sr.	12. CS NC	DRTHRIDGE	6-20, 4	1-15		
				мрет	F PRESEAS		.т.		
Ryan Boyce	S	6-1	So.	PLACE TE				010 RECORD	
Quentin Smith	MB		Jr.		USC	232	4	16-11;7th	
Erik Mayer	MB		So	2	UC Irvine	225		15-15;8th	
Tyler Heaps	S	6-6	Fr.	3	Pepperdine	200		16-10;T-5th	
Cory Jones	LIB	6-0	So.	4	Stanford	194		24-6;1st	
Trevor Neff	S	6-2	So.	5	BYU	177		22-9;2nd	
Steve Rindfleisch	OP	6-9	So.	6	Hawaii	162		19-10;4th	
Shane Tye	OP	6-5	So.	7	Ohio State	136		22-8;10th	
*Returning from reds	hirt las	t seas	on	8	Penn State	128		24-8;T-5th	
				9	UCLA	118		16-13;9th	
NEWCOMERS (4):				10	UC Santa Barbara	102		13-16;11th	
Taylor Sander	OH	6-4	Fr.	11	Long Beach State	78		12-17;12th	
Josue Rivera		6-3	Fr.	12	CS Northridge	62		23-10;3rd	
Shane Tye	OP	6-6	So.	13	Loyola-Chicago	45		20-6;13th	
Devin Young	MB	6-9	Fr.	14	Lewis	30		19-10;NR	
Devin roung	IVID	0.0	11.	15	Ball State	23		19-11;14	
				ASIC		יעזם פיא	SIO	N I-II PRESEAS	ടറ
					LO POLL (A				
				1	USC	6	_	Ohio State	
				2	BYU	7		UCLA	
				3	Stanford	8		Hawaii	
				U U	otarifora	0		i iuwuii	
				4	UC Irvine	9		Penn State	



BYU COUGAR VOLLEYBALL

	L BYU NU								NTT TR TOT	
0.	NAME	HT.	POS.	YR.			OUS SCHOOL	PRC	NUNCI	ATION GUID
	Erik Mayer	6-6	MB	So.	Mission Viego		s Valley HS	BJ Hiap	00	
	Quentin Smith	6-6	MB	Jr.	Sandy, UT / S					
	Ryan Boyce	6-1	S	So.		each, CA / H	unting Beach HS		AH-poh	
	Cameron Clifford	6-6	MB	So.	Mesa, AZ			Joe Ka	uliakamoa	
	Russell Lavaja	6-7	MB	Jr.	St. Charles, I	L / St. Charle	es North HS	KOW	-lee-ah-kah-mo	w-ah
	Josue Rivera	6-3	OH	Fr.	San Juan, Pu			Russel	l Lavaja	
	Jeff Robinson	6-4	OH	Sr.	Las Vegas, N				•	
	Joe Kauliakamoa	6-4	S	Jr.	Las Vegas, N	V / Palo Ver	de HS	lah-V		
	Otavio Souza	6-7	MB	Sr.	Florianopolis,	, Brazil / Cax	ias do Sul	Kevin S	Sagers	
)	Cory Jones	6-0	LIB	So.	Walnut Creek			SAY-g	pers	
	Kevin Sagers	6-3	OH	Sr.	Las Vegas, N			Otavio	•	
3	Robb Stowell	6-7	OP	Jr.	San Juan Ca		/ CVHS			
5	Taylor Sander	6-4	OH	Fr.	Norco, CA / N				H-vee-oh SOO	l-san
6	Trevor Neff	6-2	S	So.	Woodland Hil	Ils, CA / Thou	usand Oaks HS	Futi Tav	vana	
,	Futi Tavana	6-8	MB	Jr.	Kalaheo, HI /	Kauai HS		FOO-	tee TAH-vah-na	ah
3	BJ Hiapo	6-0	LIB	Sr.	Gilbert, AZ / L					
9	Devin Young	6-9	MB	Fr.	McMurray, PA	A / Peters To	wnship HS	Josue I		
)	Shane Tye	6-5	OP	So.			e Community College	hoe-s	ay Ree-vera	
	Alex Dapron	6-5	OH	Jr.	Valley Center			Steve F	Rindfleisch	
ļ	Steve Rindfleisch	6-9	OP	So.			o City College		flesch	
					-		, ., .,	Kine-	nesch	
	L BYU ALF									
0.	NAME HT.	POS.	YR.		OWN / PREVI					
	Ryan Boyce	6-1	S	So.		ch, CA / Hunt	ington Beach HS	Rob Ne	eilson	
	Cameron Clifford	6-6	MB	So.	Mesa, AZ			knEE	l-son	
3	Alex DaPron	6-5	OH	Jr.	Valley Center					
3	BJ Hiapo	6-0	LIB	Sr.	Gilbert, AZ / L					
)	Cory Jones	6-0	LIB	So.	Walnut Creek	k, CA / North	gate HS			
	Joe Kauliakamoa	6-4	S	Jr.	Las Vegas, N					
	Russell Lavaja	6-7	MB	Jr.	St. Charles, I	IL / St. Charle	es North HS			
	Erik Mayer	6-6	MB	So.	Mission Vleg			COACH	IES	
5	Trevor Neff	6-2	S	So.	Woodland Hil	ills, CA / Thou	usnad Öaks HS			1 de voor (DVIII 0000)
1	Steve Rindfleisch	6-9	OP	So.			o City College			n, 1st year (BYU, 2006)
	Josue Rivera	6-3	OH	Fr.	San Juan, Pu			Assistan	t Coach: Mike Da	niel
	Jeff Robinson	6-4	OH	Sr.	Las Vegas, N		ial HS	Voluntee	r Assistant: Chris	McGown, Giuseppe Vinc
1	Kevin Sagers	6-3	OH	Sr.	Las Vegas, N			Voluntoo		
5	Taylor Sander	6-4	OH	Fr.	Norco, CA / N					
	Quentin Smith	6-6	MB	Jr.	Sandy, UT / S					
	Otavio Souza	6-7	MB	Sr.	Florianopolis,		ias do Sul			
3	Robb Stowell	6-7	OP	Jr.	San Juan Ca					
7	Futi Tavana	6-8	MB	Jr.	Kalaheo, HI /					
/ D	Shane Tye	6-5	OP	Jr. So.			e Community College			
9	Devin Young	6-9	MB	50. Fr.	McMurray, PA					
2	Devili roulig	0-9	IVID	11.	wowing Pr		when the transmission of transmission of transmission of the transmission of t	1		
BR	EAKDOWI	1 BY CI	LASS							
	IMAN			SEN						
EDEOU		OH		-		6-0	LIB			
					liapo Robinson	6-0 6-4	OH			
Taylor S					Robinson	n-4	UH	1		
Taylor S					2 Concre					
Taylor S Josue F	Rivera 6-3			Kevi	n Sagers	6-3	OH			
Taylor S Josue F SOPHO	Rivera 6-3 DMORE	ОН		Kevi	n Sagers rio Souza					
Taylor S Josue F SOPHO Ryan B	Rivera 6-3 DMORE Boyce 6-1	OH S		Kevi		6-3	OH			
Taylor S Josue F SOPHC Ryan B Camero	Rivera 6-3 DMORE Boyce 6-1 on Clifford 6-6	OH S MB		Kevi Otav	rio Souza	6-3 6-7	OH MB			
Taylor S Josue F SOPHC Ryan B Camero Cory Jo	Rivera 6-3 DMORE Boyce 6-1 on Clifford 6-6 ones 6-0	OH S MB LIB		Kevi Otav	rio Souza	6-3 6-7	OH		KER	
Taylor S Josue F SOPHC Ryan B Camero Cory Jo Erik Ma	Rivera 6-3 DMORE Noyce 6-1 on Clifford 6-6 ones 6-0 ayer 6-6	OH S LIB MB		Kevi Otav BB	rio Souza	6-3 6-7	OH MB	MIDDLE BLOC		Jr
Taylor S Josue F SOPHC Ryan B Camero Cory Jo Erik Ma Trevor	Rivera 6-3 DMORE Soyce 6-1 on Clifford 6-6 ones 6-0 ayer 6-6 Neff 6-2	OH S LIB MB S		Kevi Otav BI	rio Souza	6-3 6-7 DWN E	OH MB BY POSITION	MIDDLE BLOC Russell Lavaja	6-7	Jr. So
Taylor S Josue F SOPHC Ryan B Camero Cory Jo Erik Ma Trevor Steve F	Rivera 6-3 DMORE Soyce 6-1 on Clifford 6-6 Dones 6-0 ayer 6-6 Rindfleisch 6-0	OH S LIB MB S OP		Kevi Otav BI OUT Alex	rio Souza REAKDO SIDE HITTER Da Pron	6-3 6-7 DWN E 6-5	OH MB BY POSITION Jr.	MIDDLE BLOC Russell Lavaja Cameron Cliffor	6-7 rd 6-6	So.
Taylor S Josue F SOPHC Ryan B Camero Cory Jo Erik Ma Trevor Steve F Shane	Rivera 6-3 DMORE 50000 6-1 on Clifford 6-6 6-1 oper 6-6 6-2 ayer 6-2 7 Rindfleisch 6-5 7	OH S LIB MB S OP OP		Kevi Otav BI OUT Alex Jeff	rio Souza REAKDO SIDE HITTER Da Pron Robinson	6-3 6-7 DWN E 6-5 6-4	OH MB BY POSITION Jr. Sr.	MIDDLE BLOC Russell Lavaja Cameron Cliffor Erik Mayer	6-7 rd 6-6 6-6	So. So.
Taylor S Josue F SOPHC Ryan B Camero Cory Jo Erik Ma Trevor Steve F Shane	Rivera 6-3 DMORE 50000 6-1 on Clifford 6-6 6-1 oper 6-6 6-2 ayer 6-2 7 Rindfleisch 6-5 7	OH S LIB MB S OP OP		Kevi Otav BI OUT Alex Jeff Kevi	rio Souza REAKDO SIDE HITTER Da Pron Robinson n Sagers	6-3 6-7 DWN E 6-5 6-4 6-3	OH MB BY POSITION Jr. Sr. Sr. Sr.	MIDDLE BLOC Russell Lavaja Cameron Cliffor Erik Mayer Quentin Smith	6-7 rd 6-6 6-6 6-6	So. So. Jr.
Taylor S Josue F SOPHC Ryan B Camero Cory Jo Erik Ma Trevor Steve F Shane Devin Y	Rivera 6-3 DMORE loyce 6-1 on Clifford 6-6 ones 6-7 ayer 6-7 Reff 6-7 Rindfleisch 6-7 Tye 6-5 Young 6-5	OH S LIB MB S OP OP		Kevi Otav BI Alex Jeff Kevi Josu	rio Souza REAKDO SIDE HITTER Da Pron Robinson n Sagers ne Rivera	6-3 6-7 DWN E 6-5 6-4 6-3 6-3 6-3	OH MB BY POSITION Jr. Sr. Sr. Sr. Fr.	MIDDLE BLOC Russell Lavaja Cameron Cliffor Erik Mayer Quentin Smith Otavio Souza	6-7 rd 6-6 6-6 6-6 6-7	So. So. Jr. Sr.
Taylor S Josue F SOPHC Ryan B Camero Cory Jo Erik Ma Trevor Steve F Shane Devin Y JUNIO	Rivera 6-3 DMORE boyce 6-7 boyce 6-7 6-7 on Clifford 6-6 6-7 ayer 6-6 7 Neff 6-7 7 Kindfleisch 6-7 7 Ye 6-5 7 Young 6-5 6 R 6 6	OH S LIB MB S OP OP MB		Kevi Otav BI Alex Jeff Kevi Josu	rio Souza REAKDO SIDE HITTER Da Pron Robinson n Sagers	6-3 6-7 DWN E 6-5 6-4 6-3	OH MB BY POSITION Jr. Sr. Sr. Sr.	MIDDLE BLOC Russell Lavaja Cameron Cliffor Erik Mayer Quentin Smith Otavio Souza Futi Tavana	6-7 rd 6-6 6-6 6-6 6-7 6-8	So. So. Jr. Sr. Jr.
Josue F SOPHC Ryan B Camero Cory Jo Erik Ma Trevor Steve F Shane Devin Y JUNIO Alex Da	Rivera 6-3 DMORE boyce 6-1 boyce 6-1 6-6 on Clifford 6-6 6-7 ayer 6-6 7 Neff 6-2 7 Rindfleisch 6-0 7 Ye 6-5 7 Young 6-5 7 R 2 2 a Pron 6-5 7	OH S MB LIB MB S OP OP MB OH		Kevi Otav BI Alex Jeff Josu Taylo	rio Souza REAKDO SIDE HITTER Da Pron Robinson n Sagers le Rivera or Sander	6-3 6-7 DWN E 6-5 6-4 6-3 6-3 6-3	OH MB BY POSITION Jr. Sr. Sr. Sr. Fr.	MIDDLE BLOC Russell Lavaja Cameron Cliffor Erik Mayer Quentin Smith Otavio Souza	6-7 rd 6-6 6-6 6-6 6-7	So. So. Jr. Sr.
Taylor S Josue F SOPHC Ryan B Camero Cory Jo Erik Ma Trevor Steve F Shane Devin Y JUNIO Alex Da Joe Ka	Rivera 6-3 DMORE 6-1 Boyce 6-1 on Clifford 6-2 ones 6-1 ayer 6-2 Rindfleisch 6-2 Young 6-5 Young 6-5 R 2 a Pron 6-5 uliakamoa 6-4	OH S MB LIB MB S OP OP MB OH OH		Kevi Otav BI OUT Alex Jeff Kevi Josu Taylo OPP	rio Souza REAKDO SIDE HITTER Da Pron Robinson n Sagers le Rivera or Sander POSITE	6-3 6-7 DWN E 6-5 6-4 6-3 6-3 6-3 6-4	OH MB BY POSITION Jr. Sr. Sr. Fr. Fr. Fr.	MIDDLE BLOC Russell Lavaja Cameron Cliffor Erik Mayer Quentin Smith Otavio Souza Futi Tavana Devin Young	6-7 rd 6-6 6-6 6-6 6-7 6-8	So. So. Jr. Sr. Jr.
Taylor S Josue F SOPHC Ryan B Camero Cory Jo Erik Ma Trevor I Steve F Shane Devin Y JUNIO Alex Da Joe Ka Russell	Rivera 6-3 DMORE 6-1 Soyce 6-1 on Clifford 6-2 oper 6-2 ayer 6-2 Rindfleisch 6-2 Young 6-5 Young 6-5 a Pron 6-5 uliakamoa 6-4	OH S MB LIB MB S OP OP MB OH OH MB		Kevi Otav OUT Alex Jeff Kevi Josu Taylo OPP Robl	rio Souza REAKDO SIDE HITTER Da Pron Robinson n Sagers le Rivera or Sander POSITE b Stowell	6-3 6-7 DWN E 6-5 6-4 6-3 6-3 6-3 6-4 6-7	OH MB BY POSITION Jr. Sr. Sr. Fr. Fr. Jr.	MIDDLE BLOC Russell Lavaja Cameron Cliffor Erik Mayer Quentin Smith Otavio Souza Futi Tavana Devin Young SETTER	6-7 6-6 6-6 6-6 6-7 6-8 6-9	So. So. Jr. Sr. Jr. So.
Taylor S Josue F SOPHC Ryan B Camero Cory Jo Erik Ma Trevor I Steve F Shane Devin Y JUNIOI Alex Da Joe Kai Russell Quentir	Rivera 6-3 DMORE 50yce 6-1 Joyce 6-1 6-2 on Clifford 6-2 6-2 ayer 6-4 6-2 Rindfleisch 6-1 6-2 Young 6-5 6-5 Muliakamoa 6-4 6-4 Lavaja 6-7 6-7 n Smith 6-6 6-7	OH S MB LIB MB S OP OP MB OH OH MB MB		Kevi Otav OUT Alex Jeff Kevi Josu Tayle OPP Robl Stev	rio Souza	6-3 6-7 DWN E 6-5 6-4 6-3 6-3 6-3 6-4 6-7 6-9	OH MB BY POSITION Jr. Sr. Sr. Fr. Fr. Jr. So.	MIDDLE BLOC Russell Lavaja Cameron Cliffor Erik Mayer Quentin Smith Otavio Souza Futi Tavana Devin Young SETTER Ryan Boyce	6-7 cd 6-6 6-6 6-7 6-8 6-9 6-1	So. So. Jr. Sr. Jr. So. Fr.
Taylor S Josue F SOPHC Ryan B Camero Cory Jo Erik Ma Trevor Steve F Shane Devin Y JUNIO Alex Da Joe Kai Russell Quentir Robb S	Rivera 6-3 DMORE 50000 Joyce 6-1 on Clifford 6-6 ones 6-1 ayer 6-6 Rindfleisch 6-7 Tye 6-5 Koung 6-5 Uliakamoa 6-7 I. Lavaja 6-7 n. Smith 6-7 Stowell 6-7	OH S MB LIB MB S OP OP MB OH OH MB MB OPP		Kevi Otav OUT Alex Jeff Kevi Josu Tayle OPP Robl Stev	rio Souza REAKDO SIDE HITTER Da Pron Robinson n Sagers le Rivera or Sander POSITE b Stowell	6-3 6-7 DWN E 6-5 6-4 6-3 6-3 6-3 6-4 6-7	OH MB BY POSITION Jr. Sr. Sr. Fr. Fr. Jr.	MIDDLE BLOC Russell Lavaja Cameron Cliffor Erik Mayer Quentin Smith Otavio Souza Futi Tavana Devin Young SETTER Ryan Boyce Joe Kauliakamo	6-7 6-6 6-6 6-7 6-8 6-9 6-1 0a 6-4	So. So. Jr. Sr. Jr. So. Fr. Jr.
Taylor S Josue F SOPHC Ryan B Camero Cory Jo Erik Ma Trevor Steve F Shane Devin Y JUNIOI Alex Da Joe Kai Russell Quentir	Rivera 6-3 DMORE 50000 Joyce 6-1 on Clifford 6-6 oper 6-6 ayer 6-6 Xindfleisch 6-7 Tye 6-5 Young 6-5 uliakamoa 6-4 Lavaja 6-7 Stowell 6-7	OH S MB LIB MB S OP OP MB OH OH MB MB OPP		Kevi Otav OUT Alex Jeff Kevi Josu Tayle OPP Robl Stev	rio Souza	6-3 6-7 DWN E 6-5 6-4 6-3 6-3 6-3 6-4 6-7 6-9	OH MB BY POSITION Jr. Sr. Sr. Fr. Fr. Jr. So.	MIDDLE BLOC Russell Lavaja Cameron Cliffor Erik Mayer Quentin Smith Otavio Souza Futi Tavana Devin Young SETTER Ryan Boyce	6-7 cd 6-6 6-6 6-7 6-8 6-9 6-1	So. So. Jr. Sr. Jr. So. Fr.
Taylor S Josue F SOPHC Ryan B Camero Cory Jo Erik Ma Trevor Steve F Shane Devin Y JUNIO Alex Da Joe Kai Russell Quentir Robb S	Rivera 6-3 DMORE 50000 Joyce 6-1 on Clifford 6-6 ones 6-1 ayer 6-6 Rindfleisch 6-7 Tye 6-5 Koung 6-5 Uliakamoa 6-7 I. Lavaja 6-7 n. Smith 6-7 Stowell 6-7	OH S MB LIB MB S OP OP MB OH OH MB MB OPP		Kevi Otav OUT Alex Jeff Kevi Josu Tayle OPP Robl Stev	rio Souza	6-3 6-7 DWN E 6-5 6-4 6-3 6-3 6-3 6-4 6-7 6-9	OH MB BY POSITION Jr. Sr. Sr. Fr. Fr. Jr. So.	MIDDLE BLOC Russell Lavaja Cameron Cliffor Erik Mayer Quentin Smith Otavio Souza Futi Tavana Devin Young SETTER Ryan Boyce Joe Kauliakamo Trevor Neff LIBERO	6-7 6-6 6-6 6-7 6-8 6-9 6-9 0a 6-1 6-1	So. So. Jr. Sr. Jr. So. Fr. Jr.
Taylor S Josue F SOPHC Ryan B Camero Cory Jo Erik Ma Trevor J Steve F Shane D Devin Y JUNIO Alex Da Joe Ka Russell Quentir Robb S	Rivera 6-3 DMORE 50000 Joyce 6-1 on Clifford 6-6 ones 6-1 ayer 6-6 Rindfleisch 6-7 Tye 6-5 Koung 6-5 Uliakamoa 6-7 I. Lavaja 6-7 n. Smith 6-7 Stowell 6-7	OH S MB LIB MB S OP OP MB OH OH MB MB OPP		Kevi Otav OUT Alex Jeff Kevi Josu Tayle OPP Robl Stev	rio Souza	6-3 6-7 DWN E 6-5 6-4 6-3 6-3 6-3 6-4 6-7 6-9	OH MB BY POSITION Jr. Sr. Sr. Fr. Fr. Jr. So.	MIDDLE BLOC Russell Lavaja Cameron Cliffor Erik Mayer Quentin Smith Otavio Souza Futi Tavana Devin Young SETTER Ryan Boyce Joe Kauliakamo Trevor Neff	6-7 6-6 6-6 6-7 6-8 6-9 6-1 0a 6-4	So. So. Jr. Sr. Jr. So. Fr. Jr.



BYU COUGAR VOLLEYBALL TEAM NOTES

BYU IN THE MPSF TOURNAMENT

Since 1993, BYU has qualified for the MPSF postseason tournament in 14 of 15 seasons, including 13 consecutive trips. The Cougars' all-time record in the MPSF tournament is 19-13. BYU has won the MPSF tournament three times and holds an 11-6 record in the first round, 5-5 record in the semifinals and 3-2 record in tournament finals. The Cougars won consecutive MPSF tournament championships in 2003 and 2004.

BYU IN THE NCAA TOURNAMENT

The Cougars have made four NCAA tournament appearances in the program's history. Impressively, BYU has brought home the hardware in three of its four NCAA tournament appearances. The Cougars boast a 7-1 overall record in NCAA tournament play and a perfect 4-0 record in national semifinal matches. The Cougars only loss in the NCAA tournament was in 2003 when they lost to Lewis in a five-game thriller. BYU has earned automatic bids to the Final Four by winning the MPSF tournament three times: 1999, 2003 and 2004.

ALL-AMERICANS

Since 1993, 2 different players have earned All-America 40 citations, 15 of which are first-team honors and 14 of which are second-team honors. Most recently, Andrew Stewart (First Team) and Futi Tavana (Second Team) received honors in 2010.

HOME COURT ADVANTAGE

BYU finished its 2010 season with a 12-3 record at the Smith Fieldhouse, facing teams like No. 1 Pepperdine, No. 3 Stanford, No. 7 USC and No. 3 CS Northridge. The Cougars have only lost nine home matches dating back to the 2006 season.

PRESEASON EXHIBITION

BYU finished its exhibition schedule having won all five of its games in the preseason Las Vegas tournament. The preseason opened with the annual Alumni Match. The team of current Cougars pulled out a 3-1 win over the former team. BYU then went undefeated against Lewis, UC San Diego, Cal Baptist, Grand Canyon University and Long Beach State. UC San Diego, Cal Baptist and Lewis are also 2011 opponents for the Cougar squad.

NATIONAL TEAM CONNECTION

Four current members of the men's volleyball team also played with either the Junior National Team or Youth National Team before joining the BYU squad. Joe Kauliakamoa and Russell Lavaja played with the Junior National Team before joining BYU in 2008 and current freshman Taylor Sander also played with the Junior National Team before this season began. Junior Robb Stowell played with the Youth National Team and Junior National Team before joining BYU in 2009.



Joe Kauliakamoa and Rusty Lavaja, 2009



Robb Stowell, 2005 and 2006



Taylor Sander, 2009

WHERE ARE YOU FROM?

Players come from all over the world to play with BYU's volleyball team. The Cougars have players from Brazil and Puerto Rico on their roster. Seven states are also represented on this year's team: Arizona, California, Pennsylvania, Hawaii, Illinois, Nevada and Utah. California leads the way with six players hailing from the Golden State.

BREAKDOWN BY STATE/COUNTRY:

Arizona (2) BJ Hiapo Cameron Clifford

California (9)

Ryan Boyce Alex Da Pron Tyler Heap Cory Jones Trevor Neff Erik Mayer Steve Rindfleisch Taylor Sander Robb Stowell **Nevada (3)** Jeff Robinson Kevin Sagers Joe Kauliamakoa

Puerto Rico (1) Josue Rivera

Pennsylvania (1) Devin Young

Utah (2) Quentin Smith Shane Tye **Hawaii (1)** Futi Tavana

Illinois (1) Russel Lavaja

Brazil (1) Otavio Souza



BYU COUGAR VOLLEYBALL COUGAR COACHING STAFF



INTERIM HEAD COACH ROB NEILSON

Neilson enters his third season as a coach for BYU volleyball and first season as head coach.

He took over for previous head coach Shawn Patchell mid-season last year.

Neilson has been coaching volleyball at summer camps since 2000. He played for and coached under former BYU coaches Carl McGown and Tom Peterson.

Neilson is no stranger to BYU volleyball. He was the starting setter for two years with the Cougars in 2005 and

2006. As a junior in 2005, Neilson earned All-Mountain Pacific Sports Federation Honorable Mention status while also being named Academic All-MPSF. He started every match in his junior and senior year. Neilson was named the USA Today/AVCA National Player of the Week in his junior season from his play against Hawaii.

As a senior, Neilson earned All-MPSF Honorable Mention and Academic All-MPSF honors for his second consecutive season. All totaled, Neilson played in 314 career games for BYU which is seventh in BYU history. He was a member of BYU s 2004 National Championship team.

Neilson, who was raised in Pacific Palisades, Calif., served a mission for The Church of Jesus Christ of Latter-day Saints in Croatia. He earned a BS degree in neuroscience from BYU in 2006. Neilson married Sarah Wheatly in September 2006.





ASSISTANT COACH MIKE DANIEL

Mike has coached professionally with the Utah Predators and also at the secondary level with Pleasant Grove High School where he won two state championships and six top-10 finishes.

Daniel also was on the staff for the 2000 women's national team. He teaches high school camps through the summer and has won IVA Intermountain Regionals coaching 12's, 13's, 15's and the 18's age groups.



USA Volleyball. He was an assistant coach with the Mens Junior National Team at the 2009 FIBA World Championships in India.

ASSISTANT GIUSEPPE VINCI

Vinci began working with the sport of volleyball in a small club called Pallavolo Casteggio as manager and then assistant coach as a 13-year-old. In this club he worked with various teams, one of which won a championship and advanced into the regional category. He has worked with both the mens and womens Division II Italian Professional teams and went to the 2008 Olympic Games with the Mens Italian Senior National Team.

Here in the United States, Vinci has worked with the BYU mens and womens volleyball teams, as well as



BYU COUGAR VOLLEYBALL 2010 SEASON REVIE

FINAL NATIONAL RANKINGS

The Cougars finished the 2010 season with a top-10 national ranking for the 14th consecutive season, dating back to 1997 when BYU finished fourth. The Cougars have finished in the top-10 in 17 of their 19 seasons since joining the NCAA.

AVCA DIVISION I-II COACHES POLL (FINAL)

- RANK SCHOOL Stanford 1
- 2 BYU
- 3 Cal State Northridge
- 4 Hawaiii
- 5 Pepperdine
- 6 Penn State
- 7 USC
- 8 UC Irvine 9
- UCLA 10 Ohio State
- UCSB
- 11 12 Long Beach State
- 13 Lovola-Chicago
- 14 Ball State
- 15 Lewis
- San Francisco 16

VOLLEYBALL FACTS

2010 Overall Record: 22-9 Conference Record/Finish: 15-7/T-2nd MPSF Final National Ranking: 2nd Record vs. Top-25 Teams: 17-9 All-Time Record in NCAA Tournament: N/A All-Time Record in MPSF Tournament Play: 1-1 Record in 3-set Matches: 7-4 Record in 4-set Matches: 12-2 Record in 5-set Matches: 3-3

2010 ALL-MPSF PERFORMERS

Andrew Stewart (First) Futi Tavana (Second) Robb Stowell (Third) Reed Chilton, Russell Lavaja (Honorable Mention)

2010 MPS	SF E	FIN	AL S	STAN	1DI	NGS
	OVE	RALI	_			
TEAM	W	L	Pct.	W	L	Pct.
Stanford	16	6	.727	19	6	.760
BYU	15	7	.682	21	8	.724
CS Northridge	15	7	.682	21	8	.724
Hawaii	14	8	.636	18	9	.667
Pepperdine	14	8	.636	16	9	.640
USC	13	9	.591	16	10	.615
UCLA	11	11	.500	16	13	.552
UC Irvine	10	12	.455	15	14	.517
UC Santa Barbara	9	13	.409	13	16	.448
Long Beach State	8	14	.364	12	17	.414
UC San Diego	6	16	.273	11	19	.367
Pacific	1	21	.045	9	21	.300

A LOOK BACK AT 2010

Relying on its depth and experience, the 2010 BYU men's volleyball team (22-9, 15-7 MPSF) finished the season at No. 2 in the final national rankings with a record of 17-9 against ranked teams. After going 9-6 in the first half, the Cougars finished 13-3 the last 16 matches, posting the longest winning streak in the nation with 11 from March 12-April 16 and earning its 14th-consecutive trip to the Mountain Pacific Sports Federation playoffs.

Leading the Cougars were All-American selections Andrew Stewart (first team) and Futi Tavana (second team). Stewart was also named first team All-MPSF and Tavana to the All-MPSF Second Team.

As a co-team captain. Stewart started at outside hitter in all but one match for the Cougars. As a senior he led the team with 463 kills on the season, averaging 3.92 per set. Stewart recorded double-digit kills 29 times throughout the year, leading the team in kills in 13 matches, one match leading him to an AVCA/Sports Imports National Player of the Week on March 15. His 976 kill attempts in 2010 sits second on BYU's rally scoring record list.

Sophomore middle blocker Tavana started 25-of-30 matches following his stellar season as a redshirt freshman last year. He broke the BYU all-time record for total blocks with 15 (1-14) achieved against then-No. 10 UC Santa Barbara on March 27. His 15 blocks helped BYU achieve a new all-time record for team blocks with 24.5 in the same match. His average of 1.62 blocks per set led the MPSF and ranked second nationally. A native of Kalaheo. Hawai'i, he ranked second for the Cougars with 151 blocks.

Stewart and Tavana weren't the only Cougars to rewrite the record books in 2010. Supporting his Cougars with excellent ball placement was senior setter and co-captain Reed Chilton who finished the season with 1,203 assists to rank him seventh on BYU's all-time single season assist list. Chilton earned honorable mention All-MPSF honors and was the only Cougar to be named to the MPSF All-Tournament team.

After returning from an LDS mission to the Philippines, sophomore Robb Stowell tallied the second-most kills for the Cougars with 414. He was named to the All-MPSF Third Team, while also achieving AVCA/Sports Imports National Player of the Week and MPSF Player of the Week April 5th after his performance against then-No. 8 Long Beach State. He recorded double-doubles both nights, one block away from a triple-double the first night. Stowell averaged 3.80 kills per set, hitting at a .321 clip on the season.

Sophomore middle blocker Russell Lavaia led the team on the block with 165 total blocks, placing him fourth on the rally scoring record list. Lavaja earned honorable mention All-MPSF honors and helped the team earn the most blocks as a team in BYU history. Senior libero Joel Silva and Stewart led BYU with 223 digs each on the season

As a team, the Cougars set a new team single-season record for total blocks with 423, 19.5 more than the previous record set in 2009. With Chilton leading the way, the team also tallied the second-most team single-season assists with 1,782. The Cougars were ranked No. 1 in the NCAA and the MPSF in blocks per set with 3.55, while kills per game ranked them No. 4 in the Nation with 15.80.

BYU's winning tradition at the Smith Fieldhouse continued with the Cougars earning a 12-3 home record. BYU has lost only eight home matches in the past four years.

To start off the winning ways, the Cougars traveled to Santa Barbara, Calif. for the UCSB Elephant Bar Tournament to take on No. 2 UC Irvine, No. 8 UCLA and No. 9 Cal State Northridge. BYU defeated the first two teams on Thursday 3-1, 3-2 and then fell to CSUN on Friday 1-3.

The Cougars' next three-straight wins came from Pacific with two 3-0 sweeps and a split with No. 3 and eventual National Champion Stanford. The Cougars defeated the Cardinal on the first night 3-1, and then fell at home 1-3.

Next traveling to Los Angeles, the Cougars split with No. 6 UCLA, losing the first night 0-3 and coming back to defeat the Bruins in five. Continuing their longest road schedule of the season from Jan. 29-March 1, the Cougars next took on defending national champion UC Irvine. BYU was unable to establish a weekend sweep on the road, defeating UCI 3-2 on Thursday and falling on the second night to the Anteaters 0-3.

BYU earned its first road sweep against No. 14 UC San Diego on Feb. 19-20, the Cougars coming out on top 3-1. 3-0

Despite a tsunami warning in Honolulu, Hawaii, the Cougars played at unexpected times against No. 8 Hawaii, the Warriors sweeping the Cougars 2-3 and 0-3.

Two non-conference matches were up next, No. 9 Penn State and St. Francis (Pa.) as part of the Long Beach State Active Ankle Classic. The Cougars won both of their matches in the tournament 3-1 to spark the 11-match win streak.

The last 8-of-10 regular-season matches were at home in the Smith Fieldhouse, as BYU went 9-1 to end the regular season. No. 7 Southern California was the first to come to the Fieldhouse and the Cougars won 3-1, 3-0. bringing their record to .500 (14-7).



BYU COUGAR VOLLEYBALL TRENDS/MATCH HIGHS

BYU'S RECORD WHEN...

Facing unranked opponents	
0	
In four games	
Opponent records more kills	
Opponent records higher hitting percent	
	s5-5 Is2-4
Opponent out-blocks BYU	
Opponent records more digs	
In February In March In April	
Longest win streak in 2011 Playing on Thursday Playing on Friday	
Playing on the road	

ASSISTS	
(3 games)	
(4 games)	
(5 games)	
	66, Joe Kauliakamoa vs. Hawaii (3/25)

DIGS

(4 games)	
BLOCKS	
(3 games)	
(4 games)	12, Otavio Souza vs. Cal Baptist (1/7)
(5 games)	8, Futi Tavana vs. UC San Diego (2/24)

2011 BYU TEAM HIGHS

KILLS

(3 games)	
(4 games)	
(5 games)	3
	74 vs. Hawaii (3/25)

ATTEMPTS

(3 games)	
(4 games)	
(5 games)	

ASSISTS

(3 games)	
(4 games)	
(5 games)	
DIGS	

DIGS

(3 games)	
(4 games)	
(5 games)	

BLOCKS

(3 games)	
(4 games)	17 vs. UC Santa Barbara
(5 games)	15.0 vs. UC San Diego (2/24)

HITTING PERCENTAGE

(3 games)	
(4 games)	
(5 games)	÷ , ,

SERVICE ACES

(3 games)	
(4 games)	
(5 games)	11 vs. Loyola (2/11)

HITTING PERCENTAGE BY SET

(First set)	
(Second set)	
(Third set)	
(Fourth set)	
(Fifth set)	

201 1 BYU INDIVIDUAL HIGHS

KILLS	
(3 games)	
(4 games)	
(5 games)	

ATTEMPTS

(3 games)	



BYU COUGAR VOLLEYBALL

TRENDS/2011 INFO

BYU SERIES RECORD VS. 2011 OPPONENTS Stanford BYU leads 25-1 Last season: 1- 1/122 1/23 Pacific BYU leads 25-5 Last season: 2- 1/15 1/16 UC Irvine BYU leads 34-1 Last season: 1-	1 W 3-1 L 1-3 W 3-0 W 3-0 W 3-0
Last season: 1- 1/122 1/23 Pacific BYU leads 25-5 Last season: 2- 1/15 1/16 UC Irvine BYU leads 34-1	1 W 3-1 L 1-3 W 3-0 W 3-0 2 1 W 3-2
Last season: 2-1 1/15 1/16 UC Irvine BYU leads 34-1	0 W 3-0 W 3-0 2 1 W 3-2
	1 W 3-2
2/4 2/5	LU-3
	1 L 0-3 W 3-2
Loyola BYU leads: 18-2	2
Lewis BYU leads 10-1	
UC Santa Barbara BYU leads 25-1 Last season: 2- 3/26 3/27	
UC San Diego BYU leads 28-0 Last season: 2- 2/19 2/20	0 W 3-1
USC BYU leads 26-9 Last season: 2-1 3/19 3/20	
Cal State Northridge BYU leads 26-2 Last season: 1 1/8 4/16 4/17 4/29 4/29	
Hawaii BYU leads 27-1 Last season: 0-2/26 3/1	
Long Beach State BYU leads 19-1 Last season: 2-4/1 4/2	
Pepperdine Pepperdine lead Last season: 1- 3/5 3/6	


			TREN	<u>1DS/20</u>	<u>JII INFO</u>
EYU TEA Point total by set Set 1 568 Set 2 593 Set 3 604 Set 4 326 Set 5 76					
Set 1 17 Set 2 17 Set 3 18 Set 4 14			nst UC San Diego on 2/		
Number of 3-set n Number of 4-set n Number of 5-set n Record: 18-7	natches: 8 natches: 12 natches: 5		LE FIGURE	11 8 6 18-7	
GAMES F Robb Stowell double-double vs. Cal E double-double vs. USC	Kills 19/24 Baptist (1/7)		Service aces 0/24	Blocks 0/24	
double-double vs. Haw Taylor Sander Futi Tavana Otavio Souza Alex DaPron Joe Kauliakamoa	aii (3/25) 17/23 9/25 0/25 4/25	0/23 0/25 0/25 0/25	0/23 0/25 0/25 0/25	0/23 1/25 2/25 0/25	
BJ Hiapo Kevin Sagers Ryan Boyce Jeff Robinson Trevor Neff	0/20 3/24	2/20			1
				AYU 11	
					Kevin Sagers



BYU COUGAR VOLLEYBALL SEASON/CAREER HIGHS

SEASON/CAREER HIGHS

NO.	NAME	KILLS	ATTEMPTS	HIT % (MIN. 8 ATT.)	DIGS	BLOCK ASSISTS	BLOCK SOLOS	TOTAL BLOCKS	SERVICE ACES	ASSISTS
15	Taylor Sander Career:	29 (USC 3/4/11) same	50 (USC 3/4/11) same	.600 (UCI 1/29/11) same	9 (USC 3/5/11) same	6 (twice) same		6 (twice) same	3 (four times) same	4 (USC 3/5/11) same
10	Cory Jones Career:									
1	Erik Mayer Career:									
2	Quentin Smith Career:	3 (HAW 3/25/11) same	6 (HAW 3/25/11) same		3 (CSUN 3/19/11) same	5 (CSUN 3/19/11) same		5 (CSUN 3/19/11) same	1 (twice) same	2 (HAW 3/24/11) same
5	Russell Lavaja Career:	(RS) 13 (three times)	 22 (USC, 2/7/09)	 .688 (CSUN, 3/25/09)	 6 (UCLA, 1/8/10)	 10 (Stan, 4/10/09)	 4 (Stan, 1/9/09)	 10 (Stan, 4/10/09)	 3 (Pepp, 4/16/09)	2 (three times)
16	Trevor Neff Career:				7 (CB, 1/7/11) same				3 (CB, 1/7/10) same	40 (CB, 1/7/11) same
7	Jeff Robinson Career:	 18 (UCSB, 3/29/08)	3 (PAC 1/21/11) 29 (UCSB, 3/29/08)	 .517 (UCSB, 3/29/08)	9 (CB, 1/7/11) 14 (UCLA, 1/7/10)	 2 (three times)	 1 (USCB, 1/30/09)	 3 (UCSB, 1/30/09)	 1 (two times)	3 (twice) same
8	Joe Kauliakamoa Career:	4 (twice) same	7 (twice) same	.571 (Stan 1/15/11) same	8 (three times) same	6 (UCSD 2/24/11) same	1 (four times) same	7 (UCSD 2/24/11) same	2 (CSUN 3/19/11) 2 (LBSU, 3/21/09)	66 (HAW 3/25/11) same
9	Otavio Souza Career:	8 (twice) 8 (UCLA, 1/7/10)	14 (UCSD 2/24/11) 16 (UCLA, 1/7/10)	.750 (Stan 1/14/11) same	6 (USC 3/5/11) same	13 (LBS, 1/7/11) same	2 (twice) same	12 (UCSB, 1/8/11) same	2 (UCI 1/28/11) -	2 (UCI 1/28/11) 5 (two times)
11	Kevin Sagers Career:	14 (UCSD 2/24/11) 21 (Haw, 1/22/09)	28 (UCSD 2/24/11) 32 (two times)	.455 (UCLA 2/5/11) .625 (Haw, 1/22/09)	7 (UCSB 2/18/11) 15 (UCI, 1/7/10)	2 (LEW 2/12/11) 4 (two times)	1 (twice) same	2 (LEW 2/12/11) 3 (three times)	8 (LOY 2/11/11) 3 (Penn St, 3/13/09)	6 (LBS, 1/7/11) same
24	Steve Rindfleisch Career:									
13	Robb Stowell Career:	26 (HAW 3/25/11) 26 (LBS 4/2/10)	49 (HAW 3/25/11) 46 (UCI, 2/4/10)	.722 (HAW 3/24/11) .727 (USC, 3/3/07)	12 (CB, 1/7/11) same	6 (twice) 6 (UCI, 1/7/10)	1 (twice) 2 (UCI, 1/7/10)	6 (twice) 8 (UCI, 1/7/10)	2 (twice) 2 (UCI, 1/7/10)	1 (twice) 1 (four times)
6	Josue Rivera Career:	(RS)								
20	Shane Tye Career:									
3	Ryan Boyce Career:	1 (UCSD 2/25/11) 1 (CSUN, 1/8/10)	3 (USC 3/4/11) 1 (CSUN, 1/8/10)		6 (USC 3/4/11) same	4 (UCSD 2/25/11) same	1 (LEW 2/12/11) same	4 (UCSD 2/25//11) same	 4 (CSUN, 1/8/10)	66 (USC 3/4/11) same
17	Futi Tavana Career:	15 (LBSU 3/31) 15 (two times)	22 (Stan 1/15/11) 29 (Stan, 4/11/09)	.800 (UCI 1/28/11) same	4 (Stan 114/11) 4 (UCI, 4/3/09)	9 (UCSB, 1/8/11) 13 (LBSU, 3/21/09)	2 (three times) 3 (Stan, 4/10/09)	10 (PAC, 1/22/11) 13 (LBSU, 3/21/09)		4 (UCI 1/29/11) same
18	BJ Hiapo Career:				17 (Stan, 1/15/11) 10 (UCI, 1/7/10)					1 (seven times) 19 (IPFW, 3/14/09)
23	Alex Da Pron Career:	14 (twice) 17 (LBSU, 3/21/09)	29 (Stan 1/14/11) 43 (UCI, 4/3/09)	.435 (USC 3/4/11) .556 (IPFW, 3/14/09)	9 (HAW 3/25/11) 11 (Pacific, 2/27/09)	6 (UCSB 1/8/11) 7 (two times)	 2 (Pepp, 4/16/09)	6 (UCSB 1/8/11) 7 (two times)	2 (three times) 1 (three times)	2 (two times) 2 (two times)





BYU COUGAR VOLLEYBALL MATCH-BY-MATCH

MATCH-BY	-MATCH	STARTERS	5				
MATCH	SETTER	LIBERO	OPPOSITE	OUT. HITTER	OUT. HITTER	MID. BLOCKER	MID. BLOCKER
Cal Baptist (1/7)	Neff	Robinson	Stowell	Sagers	Sander	Souza	Tavana
LBSU (1/7)	Kauliakamoa	Robinson	Stowell	Sagers	Sander	Souza	Tavana
UCSB (1/8)	Kauliakamoa	Robinson	Rindfleisch	Sagers	Sander	Souza	Tavana
Stanford (1/14)	Kauliakamoa	Hiapo	Stowell	DaPron	Sander	Souza	Tavana
Stanford (1/15)	Kauliakamoa	Hiapo	Stowell	DaPron	Sander	Souza	Tavana
Pacific (1/21)	Kauliakamoa	Hiapo	Stowell	DaPron	Sander	Souza	Tavana
Pacific (1/22)	Kauliakamoa	Hiapo	Stowell	DaPron	Sander	Souza	Tavana
UC Irvine (1/28)	Kauliakamoa	Robinson	Stowell	DaPron	Sander	Souza	Tavana
UC Irvine (1/29)	Kauliakamoa	Robinson	Stowell	DaPron	Sander	Souza	Tavana
UCLA (2/4)	Kauliakamoa	Hiapo	Stowell	DaPron	Sander	Souza	Tavana
UCLA 2/5)	Kauliakamoa	Hiapo	Stowell	DaPron	Sander	Souza	Tavana
Loyola (2/11)	Kauliakamoa	Hiapo	Stowell	DaPron	Sagers	Souza	Tavana
Lewis (2/12)	Kauliakamoa	Hiapo	Stowell	DaPron	Sagers	Souza	Tavana
UCSB (2/17)	Kauliakamoa	Hiapo	Stowell	Sagers	Sander	Souza	Tavana
UCSB (2/18)	Kauliakamoa	Hiapo	Stowell	DaPron	Sander	Souza	Tavana
UCSD (2/24)	Kauliakamoa	Hiapo	Stowell	DaPron	Sagers	Souza	Tavana
UCSD (2/25)	Boyce	Hiapo	Stowell	DaPron	Sander	Souza	Tavana
USC (3/4)	Boyce	Hiapo	Stowell	DaPron	Sander	Smith	Tavana
USC (3/5)	Boyce	Hiapo	Stowell	DaPron	Sander	Souza	Tavana
CSUN (3/18)	Boyce	Hiapo	Stowell	Sagers	Sander	Souza	Tavana
CSUN (3/19)	Kauliakamoa	Hiapo	Stowell	DaPron	Sander	Smith	Tavana
HAWAII (3/24)	Kauliakamoa	Hiapo	Stowell	DaPron	Sander	Smith	Tavana
HAWAII (3/25)	Kauliakamoa	Hiapo	Stowell	DaPron	Sander	Smith	Tavana
LBS (3/31)	Kauliakamoa	Hiapo	Stowell	DaPron	Sander	Smith	Tavana
LBS (4/1)	Kauliakamoa	Robinson	Stowell	DaPron	Sander	Souza	Tavana
PEPPERDINE (4/8)							
PEPPERDINE (4/9)							

MATCH-BY-MATCH STAT LEADERS

OPPONENT	KILLS	ATTEMPTS	ASSISTS	ACES	DIGS	BLOCKS
Cal Baptist	18-Sander	33-Sander	40-Neff	3-Neff	12-Stowell	12-Souza
LBSU*	18-Stowell	30-Stowell	6-Sagers	Two-2	9-Kauliakamoa	13-Souza
UCSB	16-Sander	28-Sander	37-Kauliakamoa	2-DaPron	6-Rindfleisch	12-Souza
Stanford	17-Sander	37-Sander	55-Kauliakamoa	3-Sander	8-Kauliakamoa	6-Souza
Stanford	16-Stowell	36-Stowell	41-Kauliakamoa	2-Stowell	7-Hiapo	6-Tavana
Pacific	20-Stowell	36-Stowell	40-Kauliakamoa	2-Sander	9-Stowell	6-Tavana
Pacific	14-Stowell	22-Stowell	37-Kauliakamoa	2-Sander	8-Hiapo	10-Tavana
UC Irvine	11-two	17-Sander	30-Kauliakamoa	2-two	5-Stowell	6-Tavana
UC Irvine	13-Sander	20-Sander	34-Kauliakamoa	2-two	7-Stowell	5-Tavana
UCLA	20-Stowell	35-Stowell	45-Kauliakamoa	1-four	7-Hiapo	7-Tavana
UCLA	17-Stowell	24-Stowell	39-Kauliakamoa	2-Sagers	5-two	6-Tavana
Loyola	19-Stowell	40-Stowell	24-Kauliakamoa	8-Sagers	5-Stowell	5-Tavana
Lewis	14-Stowell	27-Stowell	20-Kauliakamoa	1-two	6-Stowell	7-Tavana
UCSB	17-Sander	33-Stowell	40-Kauliakamoa	3-Sander	7-Hiapo	6-two
UCSB	10-two	25-Sander	29-Kauliakamoa	3-Sagers	7-Sagers	8-Tavana
UCSD	23-Stowell	45-Stowell	60-Kauliakamoa	2-DaPron	9-Hiapo	8-Tavana
UCSD	13-Sander	20-Sander	33-Boyce	4-Sander	4-Hiapo	7-Souza
USC	29-Sander	50-Sander	66-Boyce	3-Sander	12-Hiapo	5-Tavana
USC	22-Stowell	51-Stowell	45-Kauliakamoa	1-Sander	14-Hiapo	4-Souza
CSUN	17-two	31-Sander	23-Kauliakamoa	1-three	6-two	3-two
CSUN	12-Sander	21-Sander	23-Kauliakamoa	3-Sander	6-DaPron	6-two
HAWAII	14-Stowell	20-Sander	35-Kauliakamoa	3-Stowell	6-two	4-Smith
HAWAII	26-Stowell	49-Stowell	66-Kauliakamoa	1-four	10-Stowell	6-Tavana
LBS	16-Stowell	30-Stowell	51-Kauliakamoa	2-Sander	7-Kauliakamoa	4-Tavana
LBS	11-Tavana	20-Stowell	36-Kauliakamoa	1-Stowell	5-two	6-Tavana
PEPPERDINE						
DEDDEDDINE						

PEPPERDINE *Complete stats not available



BYU COUGAR VOLLEYBALL CONFERENCE STATS

BLOCKS (Minimum 1.00 per game) Team C1 G Solo Asst Total Avg/G Player _____ Futi Tavana..... BYU JR 94 15 128 143.0 1.52 Sean Daley.... PAC JR 90 16 99 115.0 1.28 Ryan Meehan..... LBSU JR 76 13 75 88.0 1.16 4. Shane Welch..... UE FR 58 8 57 65.0 1.12 59 73.0 5. Thomas Amberg..... UCLA JR 66 14 1.11 Chas Hindsley..... PAC JR 89 9 89 98.0 1.10 7. Antwain Aguillard... LBSU SR 96 17 87 104.0 1.08 8. Austin Sahn..... USC SR 63 7 61 68.0 1.08 9. Matt Pollock..... PEP JR 85 7 84 91.0 1.07 10. Otavio Souza..... BYU SR 81 9 72 81.0 1.00

BLO	ICKS	G	Solo	Asst	Total	Avg/G
1.	Pacific	93	46	447	269.5	2.90
2.	BYU	94	35	474	272.0	2.89
з.	USC	70	33	282	174.0	2.49
4.	Long Beach State	96	52	373	238.5	2.48
5.	Hawai'i	91	50	329	214.5	2.36
6.	UCLA	99	49	368	233.0	2.35
7.	Pepperdine	85	28	322	189.0	2.22
8.	UC San Diego	96	63	293	209.5	2.18
9.	Stanford	95	39	336	207.0	2.18
10.	CS Northridge	91	43	303	194.5	2.14
11.	UC Irvine	99	38	341	208.5	2.11
12.	UC Santa Barbara	84	27	269	161.5	1.92

HITTING PERCENTAGE (Minimum .200/3.0 attacks per game)

Pla	yer	Team	Cl	GI	Kills	Brrs !	Total	Pct
1.	Weston Dunlap	UCLA	JR	93	243	52	400	. 477
2.	Scott Slaughter	UCSB	SR	81	158	38	259	.463
З.	Futi Tavana	BYU	JR	94	212	46	362	. 459
4.	Drew Staker	CSUN	SO	89	170	41	307	. 420
5.	Thomas Amberg	UCLA	JR	66	136	27	261	.418
6.	Matt Pollock	PEP	JR	85	180	38	347	. 409
7.	Austin Sahn	USC	SR	63	121	34	215	. 405
8.	Cory Yoder	UCI	SR	95	312	52	643	. 404
9.	Antwain Aguillard	LBSU	SR	96	192	47	362	.401
10.	Calvin Ross	UCSD	SR	94	163	44	302	. 394

HIT	TING PERCENTAGE	G	Kills	Brrs	Total	Pct
1.	USC	70	976	270	2003	.352
2.	UC Irvine	99	1358	373	2872	.343
з.	BYU	94	1249	427	2448	.336
4.	UC Santa Barbara	84	1104	387	2181	.329
5.	Hawai'i	91	1243	408	2545	.328
6.	Stanford	95	1267	432	2671	.313
7.	UCLA	99	1257	447	2670	.303
8.	Long Beach State	96	1172	436	2661	.277
9.	Pepperdine	85	1088	443	2357	.274
10.	UC San Diego	96	1178	521	2666	.246
11.	Pacific	93	1131	482	2675	.243
12.	CS Northridge	91	1061	458	2503	.241

SER	VICE ACES	G	No.	Avg/G
1.	BYU	94	129	1.37
2.	UC Irvine	99	135	1.36
З.	UCLA	99	122	1.23
4.	UC San Diego	96	115	1.20
5.	USC	70	78	1.11
6.	UC Santa Barbara	84	89	1.06
7.	Long Beach State	96	97	1.01
8.	CS Northridge	91	89	0.98
9.	Hawai'i	91	87	0.96
10.	Pacific	93	83	0.89
11.	Pepperdine	85	75	0.88
12.	Stanford	95	78	0.82

KILLS (Minimum 2.00 per game)

Player	Team	C1	G	No.	Avg/G
 Jonas Umlauft 	UH	SO	88	492	5.59
2. Carson Clark	UCI	JR	96	447	4.66
Brad Lawson	STAN	JR	89	383	4.30
4. Murphy Troy	USC	SR	63	261	4.14
5. Maurice Torres	PEP	SO	79	320	4.05
6. Robb Stowell	BYU	JR	90	362	4.02
7. Jeff Mensel	UCSB	SR	84	327	3.89
8. Taylor Hughes	PAC	SO	90	344	3.82
9. Spencer McLachlin	STAN	SR	91	343	3.77
10. Cullen Irons	UCSB	SR	75	277	3.69





AVG.

1.56 1.52 1.32 1.30 1.28

1.00

201 1 BYU-ERS IN THE NCAA

ACES PER SET

NAME	TEAM	CLASS	TOTAL	AVG.
1. Austin Pappas	Rutgers-Newark	Jr.	53	.66
2. Phil Bannan	UC San Diego	Sr.	46	.52
3. Kenneth de Groh	Rutgers-Newark	Jr.	42	.50
4. Joseph Smalzer	Loyola	So.	41	.48
5. Angel Dache	Mount Olive	Fr.	33	.47
6. Tayor Sander	BYU	Fr.	37	.45
7. Shawn Sangrey	Ohio State	Jr.	28	.44
8. Jeff Stapleton	Princeton	Fr.	28	.42
9. Benjamin Hollies	New Haven	Jr.	19	.41
10. Joel Salva	King (TN)	Sr.	22	.41
36. Kevin Sagers	BYU	Sr.	21	.28
		0	00	05
42. Alex DaPron	BYU	Sr.	22	.25

HITTING PERCENTAGE

NAME	TEAM	CLASS	KILLS	TE	TA	PCT.
 Weston Dunlap 	UCLA	Jr.	243	52	400	.478
2. Frank Hodgson	New York U.	Sr.	208	52	375	.416
3. Matt Pollock	Pepperdine	Jr.	180	38	347	.409
4. Capriccio Nick	New York U.	Fr.	222	56	407	.408
5. Steve Battaglia	Quincy	Fr.	221	60	396	.407
16. Taylor Sander	BYU	Fr.	293	97	588	.333
18. Robb Stowell	BYU	Jr.	362	127	710	.331
BLOCKS PER SET						
NAME	TEAM	CLASS	GP	BS	BA	TOTAL
1. Shaun Sibley	George Mason	Jr.	57	3	86	89
0 Fut Tayana	DVU	la la	04	15	100	110


2. Futi Tavana	BYU	Jr.	94	15	128	143	
3. Corey Frain	IPFW	Jr.	66	13	74	87	
4. Anders Nelson	Ball State	Sr.	91	29	89	118	
5. Sean Daley	Pacific	Jr.	90	16	99	115	
22. Otavio Souza	BYU	Sr.	81	9	72	82	

KILLS PER SET					
NAME	TEAM	CLASS	GP	KILLS	AVG.
1. Jonas Umlauft	Hawaii	So.	88	492	5.59
2. Chad Mercado	Lees-McRae	Sr.	76	361	4.75
3. Joe Sunder	Penn State	Jr.	77	364	4.73
4. Carson Clark	UC Irvine	Jr.	96	447	4.66
5. Mark Jones	George Mason	So.	74	331	4.47
6. Enzo Mackenzie	Sacred Heart	Fr.	69	300	4.35
Mike Bunting	Loyola	Jr.	83	358	4.31
8. Brad Lawson	Stanford	Jr.	89	383	4.30
9. Murphy Troy	USC	Sr.	63	261	4.14
10. Darryl SHank	IPFW	Sr.	78	323	4.14
12. Robb Stowell	BYU	Jr.	90	362	4.02
24. Taylor Sander	BYU	Fr.	82	293	3.57





*Box scores for BYU's first and second matches are unavailable

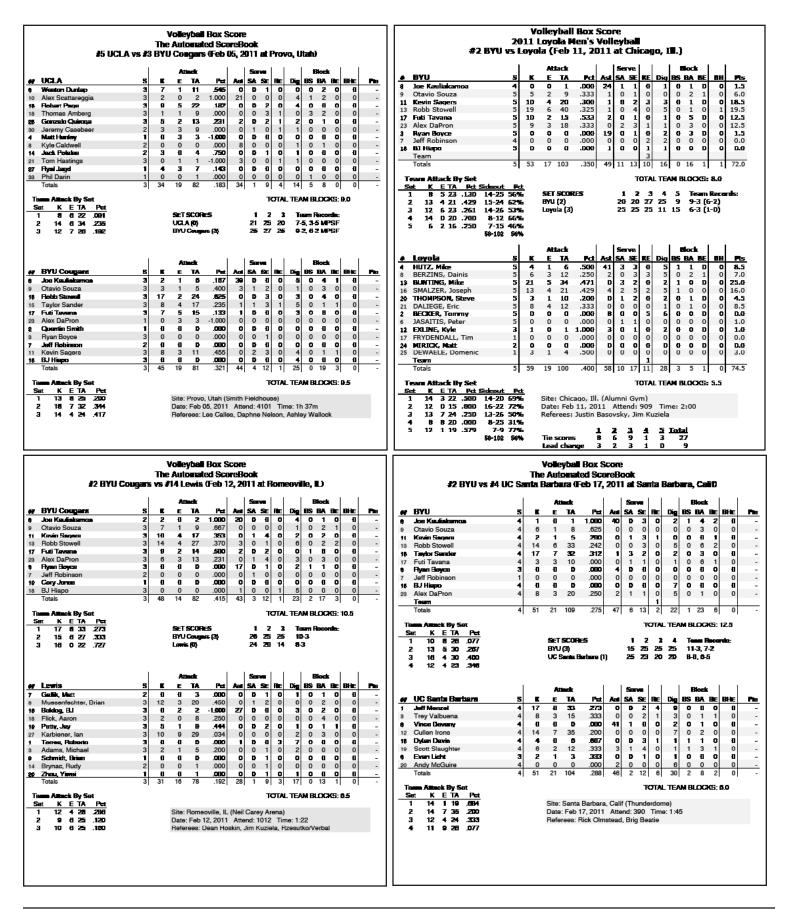




BYU COUGAR VOLLEYBALL BOX SCORES

Volleyball Box Score The Automated ScoreBook UC Irvine vs BYU Cougars (Jan 28, 2011 at Provo, Ulah)
$ \begin{array}{c c c c c c c c c c c c c c c c c c c $
ev BYU Cougans S K E TA Pet Aat Sarve Re Dig Block 9 Joa Kondialamnoa 3 1 2 4 -250 30 1 1 0 3 3 0 5 600 2 2 0 1 1 0 3 1 0 1 1 0 1 1 0 0 1 1 0 0 1 1 0 0 1 1 0 1 1 0 0 0 1 1 0 0 0 1 1 0 0 0 0 0 0 0 0 0 0 0 0 0 0 0 0 0 0 0 0 0 0 0 0 0 0 0 0 0 0 0 0 0 0 0 0 <td< th=""></td<>
Volleyball Box Score The Automated ScoreBook
#5 UCLA vs #3 BYU Congars (Feb 04, 2011 at Provo, Utat) ev UCLA Site Re Site Re Dig Block Block ev Vestor Durlap 4 1 2 1 9 5 2 9 1 0 0 0 1 1 0 0 0 0 0 0 0 0 0 0 0 0 0 0 0 0 0 0 0 0 0 0 0 0 0 0 0 0 0 0 0 0 0 0 0 0 0 0 0 0 0 0 0 0 0 0 0 0 0 0 0 0 0 0 0 0 0 0 0 0 0 0 0 0 0 0 0 0 0 0 0 0 0 0 0 0 0 0 0 0 0 0 0 0 0 0 0 0 0 0 0 0 0 0 0 0 0 0 0 0 0
Teams Attack By Set TOTAL TEAM BLOCKS: 7.5 Set K E TA Pet 1 12 7 29 .172 SET SCORES 1 2 3 4 Team Records: 2 12 19 .579 UCLA(1) 17 25 23 21 7-4,23 MPSF 3 11 4.30 .233 BYU Couges (2) 25 14 25 5 8-2,52 MPSF
4 14 6 27 288 ev BYU Cougars S E I Pat Aes Sa Sv Re Dig BS BA BE BHe Pat 6 Joe Kasáskamcan 4 1 1 3 O00 45 D 1 1 5 0 4 1 0 9 Catwio Souza 4 2 1 6 1.67 1 0 0 0 2 1 0 4 1 0 - - - Bitos 1 1 5 0 4 1 0 - - - - - - - - - - - - - - - - - - - - - - - - - - - - - - - - - - - - - - - - - - - - - - - - - <th< th=""></th<>







	Volleyball Box Score The Automated ScoreBook	Volleyball Box Score The Automated ScoreBook	
#2 BYU vs #4 UC	C Santa Barbara (Feb 18, 2011 at Santa Barbara, Calif)	#13 UC San Diego vs #2 BYU Cougars (Feb 24, 2011 at Provo, Utali)	
	Attack Serve Block	Attack Sarva Block	
ev BYU or Kaulinkamon or Catavio Souza Flohin Standar Flohin Standar Taylor Sander Tetri Tayana	S II E TA Pect Assi SA SE Dig Dig DS BA Dig Dig DS BA Dig Dig <thdig< th=""> <thdig< th=""> Dig D</thdig<></thdig<>	ev UC Sam Discipo S II e TA Ped Aat SA SE RE Dig BS BA BE BHE Pea 0 Joel Damidson 5 13 7 30 200 1 0 5 2 5 1 1 1 0 - 0 Joel Damidson 5 17 5 30 400 1 0 5 0 0 0 0 - - 9 Phil Barnuan 5 0 1 2 -500 52 0 5 0 4 2 5 0 0 - 16 Calvin Rosa 5 6 3 15 20 1 0 1 0 0 1 0 0 1 - 1 0 0 0 0 0 - - 16 Calvin Rosa 5 15 2 2	
17 Fubi Tavanas Alex DaPron Alex DaPron Querrán Smith Ryan Boyce Justif Hobisson Kevin Sagere 16 BJ Haspo	3 0 1 1 3 0 5 1 1 0 2 1 7 0 1 1 2 2 0 3 .867 0 0 1 1 0 0 1 0 0 1 0 0 1 0 0 1 0 0 1 0 0 1 0 0 1 0 0 1 0 0 1 0 0 1 0 0 1 0 0 0 0 0 0 0 0 0 0 0 0 0 0 0 0 0 0 0 0 0 0 0 0 0 0 0 0 0 0 0 0 0 0 0 0 0 0 0 0 0 0 0 0 0 0 0 0 0 0 0 0 0 0 0 0 0 0 0 0 0 0 0 0 0 0 0 0 0 0 0 0 0 0 0 0 0	22 Shane Veiga 2 4 3 10 100 0 2 0 0 0 0 0 0 0 0 0 0 0 0 0 0 0 0 0 0 0 0 0 0 0 0 0 0 0 0 0 0 0 0 0 0 0 0 0 0 0 0 0 0 0 0 0 0 0 0 0 0 0 0 0 0 0 0 0 0 0 0 0 0 0 0 0 0 0 0 0 0 0 0 0 0 0 0 0 0 0 0 0 0 0 0 0 0 0 0 0 0 0 0 0 0 0 0 0	
Team Totals Tasma Attack By Set Set K 1 11 4 2 10 320 360 320 360	3 33 12 74 284 30 4 6 7 18 2 16 5 0 - TCTTAL TEAM BLOCKS: 10.0 SET SCORES 1 2 3 Team Blocks 10.0 BYU (0) 21 2 11-4, 7-3	Transm Attack By Set TOTAL TEAM BLOCKS: 13.5 Set: K. E.TA. Pert 1 10 5 17 214 SET SCORES 1 2 3 4 5 Team Recends: 2 12 5 25 230 UC San Diago (2) 22 21 25 31 12 6-11, 3-8 MPSF 3 11 1.24 .417 BYUCexages (3) 25 25 23 29 15 12-4, 8-3 MPSF 4 16 8.32 250 25 23 29 15 12-4, 8-3 MPSF	
3 12 5 31 228	UC Santa Barbara (2) 25 25 25 96,75	5 7 3 16 250 Attack Server Block	
ey UC Santa Barbara Joff Merzel Trey Valbuena Vince Dewany Cullen Irone Dytan Davie Scott Slaughter Even Licht Andy McGuire Team Totals	Attrack Sarva Barva Barva<	eve BYU Cougans S E F TA Pect Avs SA SE BE Dig BS BE BH BE SH BE BH BE SH BE BH BE SH SH SH	
Tename Attack By Set Satt K ETA Pet 1 161 61 27 .370 2 161 5 30 .367 3 178 61 363 .353	TCTAL TEAM BLOCKS: 6.5 Site: Santa Barbara, Calif (Thunderdome) Date: Feb 18, 2011 Attend: 310 Time: 1:30 Referees: Brig Beatle, Rick Olmstead	Sart K E TA Pet 1 13 3 21 478 Site: Provo, Utah (Smith Fieldhouse) 2 16 430 Abo Date: Feb 24, 2011 Attend: 1532 Time: 2h 29m 3 17 8 33 273 Referees: Mike Farrish, Maile Jewkes, Keilah Martinez 4 15 8 33 212 5 7 4 16 .188	
≰13 UC San Die	Volleyball Box Score The Automated ScoreBook sgo vs #2 BYU Cougars (Feb 25, 2011 at Provo, Utab)	Volleyball Box Score 2011 USC Men's Volleyball #2 BYU vs #1 USC (Mar 04, 2011 at USC)	
#13 UC San Diego UC San Diego Joel Davideon Carl Eberts Phil Parsun Mike Brunsting Calvin Rose Sebastian Brady Mike Sierka Chase Friehman Chase Friehman Totals	The Automated ScoreBook	2011 USC Men's Volleyball #2 BYU vs #1 USC (Mar 04, 2011 at USC) # ETU BYU vs #1 USC (Mar 04, 2011 at USC) ge BYU vs #1 USC (Mar 04, 2011 at USC) ge BYU vs #1 USC (Mar 04, 2011 at USC) ge BYU vs #1 USC (Mar 04, 2011 at USC) ge BYU vs #1 USC (Mar 04, 2011 at USC) ge BYU vs #1 USC (Mar 04, 2011 at USC) ge BYU vs #1 USC (Mar 04, 2011 at USC) ge BYU vs #1 USC (Mar 04, 2011 at USC) ge BYU vs #1 USC (Mar 04, 2011 at USC) ge BYU vs #1 USC (Mar 04, 2011 at USC) ge BYU vs #1 USC (Mar 04, 2011 at USC) 10 0 1 1 1 100 10 0 10 10 10 10 10 10 10	
ev UC San Diego Josi Davideon Josi Davideon Josi Davideon Ville Berts Phil Parenan Mike Brunsting Sebastian Brady Mike Stoke Schase Friehman Z Vaa. Lemnan Totals Tisum Attack By Set Sat K E TA Pet 1 12 0 24 250	The Automated ScoreBook Sgo vs #2 BYU Cougars (Feb 25, 2011 at Provo, Utab) s Attack Sarve Bock Bock Pie S T Attack Sarve Bock Bock Pie 2 2 1 4 20 0 0 0 0 0 0 0 0 0 0 0 0 0 0 0 0 0 0 0 0 0 0 0 0 0 0 0 0 0 0 0 0 0 0 0 0 0 0 0 0 0 0 0 0 0 0 0 0 0 0 0 0 0 0 0 0 0 0 0 0 0 0 0 0 0 0 0 0 0 0 0 0 0 0 0 0	2011 USC Mem's Volleyball #2 BYU va #1 USC (Mar 04, 2011 at USC) gr FTI BECENCE DECENCE DECENCENCE DECENCENCE <th c<="" th=""></th>	
ev UC San Diego 9 Joid Davidson 7 Carl Eberts 9 Phil Panuar 10 Mike Brunsting 16 Gabin Reas 18 Sebastian Brady 2 Mike Sorka 5 Chase Frishman 19 Vaun Lamon Totals Totals Tame Attack By Set Set Sat K 1 12 2 8 3 9 3 9 3 20	The Automated ScoreBook sgo vs #2 BYU Cougars (Teb 25, 2011 at Provo, Utal) s Attack Save B Dig Block Block Pm 2 2 1 4 20 250 0 0 1 0 0 0 0 - 3 9 4 20 250 1 2 2 0 1 0 0 0 - 3 9 4 20 250 1 2 2 0 1 0 0 0 - 3 3 6 1 7 .714 0 3 0 0 0 - 3 4 1 8 .500 0 0 1 0 0 0 - - 3 4 1 8 .500 0 0 0 0 0 - 0 - - -	Z011 USC Men's Volleyball #2 BYU vs #1 USC (Mar 04, 2011 at USC) RECENE RECENE <th cols<="" th=""></th>	
er UC San Diego 9 Jod Davidson 2 Carl Eberts 9 Phil Parenan 10 Mike Brunsting 12 Cast Brunsting 13 Sebastian Brady 2 Mike Brunsting 14 Sebastian Brady 2 Mike Brunsting 15 Chase Friehman 16 Van Lemman 17 Totals 18 Nan Lemman 19 Cast K 2 8 4 3 9 3 2 8 4 3 9 3 2 8 4 3 9 3 9 Otavic Sourca 1 19 Potaki Sourca 1 10 Fut Sourca 1 10 Totals 1 11 Totals 1	The Automated ScoreBook Sgo vs #2 BYU Cougars (Feb 25, 2011 at Provo, Utab) s t t Sarw b Bock Bock Pie 2 2 1 4 20 20 1 0 0 0 0 0 0 0 0 0 0 0 0 0 0 0 0 0 0 0 0 0 0 0 0 0 0 0 0 0 0 0 0 0 0 0 0 0 0 0 0 0 0 0 0 0 0 0 0 0 0 0 0 0 0 0 0 0 0 0 0 0 0 0 0 0 0 0 0 0 0 0 0 0 0 0 0 0 0 0 0 0	2011 USC Men's Volleyball #2 BYU vs #1 USC (Mar 04, 2011 at USC) gr BYU 0 K F 7 4 9 7 9 7 9 7 9 7 9 7 9 7 9 7 9 7 9 9 9 9 9 9 9 9 9 9 9 9 9 9 9 9 9 9 9 9 9 9 9 9 9 9 9 9 9 9 9 9 9 9 9 9 9 9 9 9 9 9 9 9 9 9 9 9 9 9 9 9 9 9 9 9 9 9 9 9 9 9 9 9 9 9 9 9 9 9 9 9 9 9 9 9 9 9 9	
ev UC San Diego ev Joid Damidson 7 Carl Eberts 9 Phil Banuan 10 Mike Brunsting 16 Cabin Ross 18 Sebastian Brady 2 Mike Brunsting 16 Cabin Ross 18 Sebastian Brady 2 Mike Savka 5 Chase Friehman 12 Cabas Friehman 15 Chase Friehman 16 Totals Totals Totals 1 12 Cab 24 2 3 9 3 2 4 14 280 3 9 3 20 300 ev Ditavio Souza 16 Tajor Sander 17 Futi Tavana 24 Alex DaPron 18 Bullingon 11 14 14 18 Dalysagree 16 14 14 18 Hisgon 17 16 16 14 Bullingon 17	The Autionizated ScoreBook sgo vs #2 BYU Cougars (Teb 25, 2011 at Provo, Utal) s Attack Sarve R Dig Block Block Pin 2 2 1 4 20 250 0 0 1 0 0 0 - 3 9 4 20 250 1 2 2 0 1 0 0 0 - 3 3 3 6 000 2 0 1 3 0 0 - - 3 3 6 500 0 0 3 0 0 0 0 - - 3 4 1 8 375 1 0 0 3 0 0 - 0 - - 3 0 0 0 0 0 0 0 0 0 - - 3 1	2011 USC Mem's Volleyball #2 BYU va #1 USC (Mar 04, 2011 at USC) gr PTU a trace of the trace of trace of the trace of the trace of trace of the trace of trace	



BYU COUGAR VOLLEYBALL BOX SCORES

Yəlləybail Bax Soore 2011 USC Man'a Yəlləyball #2 BYU va #1 USC (Mar 05, 2011 at USC)	Volleyball Box Score 2011 Matador Men's Volleyball #2 BYU vs Northridge (Mar 18, 2011 at Northridge, Calif.)								
Z Appendix series A O O O O O O O O O O O O O O O O O O O O O O O O O O O O O O O O O O O O O O O O O O O O O O O O O O O O O O O O O O O O O O O O O O O O O O O O O O O O O O O O O O O O O O O O O O O O O O O O O O O O <tho< th=""> <tho< th=""> O <</tho<></tho<>	# BYU G K E TA Pet Ast Sa Serve Block Block BH Pts 2 Quentin Smith 2 1 0 1 1.000 0 1 0 2 0 2 0 2 0 0 3 3 0.0 0 0.000 23 1 1 0 3 0 1 1 0 3 0 1 1 0 3 0 1 1 0 3 0 1 1 0 3 0 1 1 0 3 0 1 1 0 3 0 1 1 0 3 0 1 1 0 3 0 1 1 1 1 1 1 1 1 1 1 1 1 1 1 1 1 1 1 1 1 1								
Set K E TA Pet 1 13 7 37 162 SET SCORES 1 2 8 4 Team Records 2 18 2 35 AS7 BYU 02 16 25 10 13:6; 9-5 M/RF 3 19 8 28 JI711 USC 03 25 23 25 22 15 12-1; 12-1 MPSF 4 16 8 26 222 2 15 12-1; 12-1 MPSF 5 7 5 29 .109 2 16 25 10 13:6; 9-5	Team Attack By Game TOTAL TEAM BLOCKS: 7.5 Game K E TA Pct Sideout Pct TOTAL TEAM BLOCKS: 7.5 1 15 7.28 .286 15-24 6.2% GAME SCORES 1 2 3 Team Records: 2 14 5 24 .375 15-25 60% BYU (0) 23 21 27 13-7, 9-6 MPSF 3 18 5 35 .371 19-28 67% Northridge (3) 25 25 29 6-15, 4-10 MPSF 49-77 63% 49-77 63% 49-77 63% 49-77 63%								
bit Austin Zahm 5 1 2 18 .6 1 0 1 0 1 0 1 0 1 0 1 0 1 0 1 0 1 0 1 0 1 0 1 0 1 0 1 0 1 0 1 0 1 0 1 0 1 0 1 0 1 0 1 0 1 0 1 0 1 0 1 0 1 0 1 0 1 0 1 0 1 0 1 0 1 0 1 0 1 0 1 0 1 0 1 0 1 0 1 0 1 0 1 0 1 0 0 0 0 0 0 0 0 0 0 0 0 0 0 0 0 0 0 0 0 0 0 0 0 0 0 0 0 0 0 0 0 0 0 0 0 0 0 0 0 0 0 0 <th># Northridge G K E TA Pet Attack Serve Block Plock Plock 3 Tanner Nua 3 16 3 35 .371 0 0 2 0 5 0 2 0 1 .000 46 1 2 0 3 0 1 0 0 2 0 5 0 2 0 1 .000 46 1 2 0 3 0 0 0 1.5 .267 1 2 1 3 0 0 0 1.5 .01 1.0 0 1.5 .1 .1 .15 .257 .2 1 1 .0 0 1.5 .1 .0 0 1.5 .1 .1 .1 .5 .266 1 2 0 0 0 0 .7 .5 .3 .3 0 0 0 0</th>	# Northridge G K E TA Pet Attack Serve Block Plock Plock 3 Tanner Nua 3 16 3 35 .371 0 0 2 0 5 0 2 0 1 .000 46 1 2 0 3 0 1 0 0 2 0 5 0 2 0 1 .000 46 1 2 0 3 0 0 0 1.5 .267 1 2 1 3 0 0 0 1.5 .01 1.0 0 1.5 .1 .1 .15 .257 .2 1 1 .0 0 1.5 .1 .0 0 1.5 .1 .1 .1 .5 .266 1 2 0 0 0 0 .7 .5 .3 .3 0 0 0 0								
1 13 2. 25 .449 Stbs:USC (Salen Center) 2 16 3. 28 .464 Data: Mar 25, 2011 3 11 2. 25 .356 Reference: Scott Hogue, Danald Grvis 4 13 6. 37 .189 5 9 3 18	Team Attack By Game TOTAL TEAM BLOCKS: 3.0 Game TOTAL TEAM BLOCKS: 3.0 Game K E TA Pct Sideout Pct 1 14 2 28 429 16-24 66% Site: Northridge, Calif. (The Matadome) 2 17 5 32 .375 15-21 71% Date: Mar 18, 2011 Attend: 531 Time: 1:28 3 21 7 42 .333 20-28 71% Referees: Robert Okamura, Brig Beatie Tie scores 14 2 3 Total Tie scores 14 6 5 25 Lead change 7 2 2 11								
Volleyball Box Score 2011 Matador Men's Volleyball #2 BYU vs Northridge (Mar 19, 2011 at Northridge, Calif.)	Volleyball Box Score The Automated ScoreBook #8 Hawaii vs #3 BYU Cougars (Mar 24, 2011 at Provo, Utah)								
# BYU G K E TA Pct Ast SA SE PE Dig BS BA BE BH Pts 2 Quentin Smith 3 0 0 2 .000 1 0 0 0 2.5 BIock BH Pts 3 Joc Kauliakamoa 3 2 0 4.500 32 2 10 2 0 5 0 6.5 13 Robb Stowell 3 8 4 20 .200 1 2 5 0 6 0 12.0 17 Futi Tavana 3 11 16 6.52 0 0 0 6 2 0 14.0 23 Alex DaPron 3 9 2 15 .467 1 2 2 6 0 3 0 12.5 1 Kei TA PCt Sideout 0 0 0	Attack Sarve Block Block 67 Hammini S E TA Pet Aat SA SE Block Pat 2 Sitares Welch 3 0 1 1 -1.000 0 1 1 0 1 0 1 0 1 0 1 0 1 0 1 0 1 0 1 0 1 0 1 0 1 0 1 0 1 0 1 0 1 0 1 0 1 1 1 1 1 1 1 1 1 0 1 0 1 0 0 0 0 0 0 0 1 0 1 0 0 0 0 0 0 0 0 0 0 0 0 0 0 0 0 0 0 0 0 0								
1 15 2 3 12 3 12 3 12 13 12 13 12 13 12 13 12 13 12 13 12 13 12 3 12 3 12 3 12 3 12 3 12 3 12 3 12 3 12 3 12 3 12 3 12 3 12 3 12 3 12 3 12 3 12 3 12 3 12 3 12 3 12 3 12 3 12 3 12 3 12 3 12 3 12 14 7 10 6 MPSF 3 13 15 11 17 16 19 6 16 4 11 MPSF 39 53 73% 30 53 73% 30 53 13 53 53	1 13 6 24 202 SeT SCORES 1 2 3 Team Records: 2 11 7 31 129 Hemail (0) 18 20 22 12-10, 10-7 3 12 3 21 429 BYU Couges (3) 25 25 15-7, 11-8								
# Northridge G K E TA Pct Ast SA SE RE Dig BS BA BE BH Pts 3 Tanner Nua 3 4 7 20 150 0 1 1 0 5 0 2 0 0 6.0 7 Danny Rodrick 3 0 1 2 500 22 0 1 0 6 0 1 0 0 0 0.5 9 Brandon Lebrock 3 5 1 9 84 0 0 1 3 0 0 0 5.0 13 Drew Staker 2 0 1 3 0 0 0 0 0 0 0 0 0 0 0 0 0 0 0 0 0 0 0 0 0 0 0 0 0 0 0 0 0	Attack Sarve Biock Biock e Duerán Smäh 3 2 0 3 687 2 D 3 0 1 0 4 1 0 - e Operán Smäh 3 2 0 3 687 2 D 3 0 1 0 4 1 0 - 9 Foldbuskamoa 3 1 1 2 00 3 0 1 0 4 1 0 - 15 Taylor Sander 3 14 1 18 722 1 2 0 3 0 1 0 - - 15 Taylor Sander 3 11 2 0.450 0 1 2 0 0 0 2 0 - 16 BAR Dabron 2 0 0 0 0 0 0 0 0 0								



BYU COUGAR VOLLEYBALL BOX SCORES

Volleyball Box Score The Automated ScoreBook #8 Hawaii vs #3 BYU Cougars (Mar 25, 2011 at Provo, Utah)	Volleyball Box Score The Automated ScoreBook #4 Long Beach State vs #2 BYU Cougars (Mar 31, 2011 at Provo, Utah)										
or Harmmin S K e TA Pet Au Sarve BB <	19 Brad Hemmerling 2 0 2 6 333 0 0 1 3 0 0 0 - 21 Connor Olbright 4 0 1 2 500 37 0 0 0 5 0 0 0 1 1 Kory Matsukado 2 0 0 0 0 0 0 0 0 0 0 0 0 0 0 0 0 0 0 0 0 0 0 0 0 0 0 0 0 0 0 0 0 0 0 0 0 0 0 0 0 0 0 0 0 0 0 0 0 0 0 0 0 0 0 0 0 0 0 0 0 0 0 0 0 0 0 0 0										
Sart K TA Pet Total Total <thtota< th=""> <thtota< th=""> <thtota< th=""></thtota<></thtota<></thtota<>	Team Attack By Set TOTAL TEAM BLOCKS: 5.0 Set K E TA Pct SET SCORES 1 2 3 4 Team Records: 2 17 0 25 .680 Long Beach State (1) 22 25 20 12 1.1 1.0-8 MPSF 3 13 5 31 .258 BYU Cougars (3) 25 20 25 1.7.7, 13-6 MPSF										
err Atmack Sarve Biock err Doersing Since TA Pet Aan SArve Biock Biock Biock Pan c Querrin Smith 3 U 6 5000 0 0 0 0 0 0 0 0 0 0 0 0 0 0 0 0 0 0 0 0 0 0 0 0 0 0 0 0 0 0 0 0 0 0 0 0 0 0 0 0 0 0 0 0 0 0 0 0 0 0 0 0 0 0 0 0 0 0 0 0 0 0 0 0 0 0 0 0 0 0 0 0 0 0 0 0 0 0 0 0	# BYU Cougars S K E TA Pet I Act ISA SE IRE Dig IS DA BE BA BE BA BE BA BE BA BE IRE Dig IS DA BE DA DE DH D 0 0 0 0 0 0 0 0 0 0 0 0 0 0 0 0 0 0 0 0 0 0 0 0 0 0 0 0 0 0 0 0 0 0 0 0 0 0 0 0 0 0 0 0 0 0 0 0 0 0 0 0 0 0 0 0										
2 20 5 31 484 Date: Mar 25, 2011 Attend: 2009 Time: 2h 37m 3 12 4 26 .306 Heferees: Maile Jewkes, Mike Farrish, Ashley Wallock 4 14 6 28 296 5 11 2 25 .360	Set K E TA Pct 1 14 4 27 370 Site: Provo, Utah (Smith Fieldhouse) 2 16 6 29 345 Date: Mar 31, 2011 Attend: 2191 Time: 1h 51m 3 16 4 24 .500 Referees: Daphne Nelson, Maile Jewkes, Keilah Martinez 4 12 5 21 .333										
Volleyball Box Score The Automated ScoreBook #4 Long Beach State vs #2 BYU Cougars (Apr 01, 2011 at Provo, Utah)]										
## Long Beach State K E TA Pet Ast Serve Block Block BHE PHE 2 Jim Baughman 2 3 14 000 0 0 0 0 0 0 0 0 0 0 0 0 0 0 0 0 0 0 0 0 0 0 0 0 0 0 0 0 0 0 0 0 0 0 0 0 0 0 0 0 0 0 0 0 0 0 0 0 0 0 0 0 0 0 0 0 0 0 0 0 0 0 0 0 0 0 0 0 0 0 0 0 0 0 0 0 0 0 0 0 0 0 0 0 0											
#* BYU Cougars S K E TA Pct Ast SA SE RE Dig BS BL B BHE Pits 8 Joe Kauliakamoa 3 1 0 2 .500 36 0 2 0 5 0 4 0 0 - 9 Otavio Souza 3 2 2 6 .000 0 0 1 1 0 4 0 0 - 13 Robb Stowell 3 10 5 20 250 0 1 1 3 0 4 0 0 - 15 Taylor Sander 3 8 4 17 .235 0 0 4 0 2 0 0 - 0 - 2 0 1 1 5 0 0 0 0 0 0 0 0 0 0											
Team Attack By Set TOTAL TEAM BLOCKS: 11.0 Set K E TA Pct 1 17 4.29 448 Site: Provo, Utah (Smith Fieldhouse) 2 12 5 26 .269 Date: Apr 01, 2011 Attend: 3296 Time: 1hr 33m 3 13 6 24 .292 Referees: Tom Given, Les Calles, Ashley Wallock											

The Automated ScoreBook BYU Cougars Combined Team Statistics (as of Apr 01, 2011) All matches

	RECORD:				OVERALL					HOME				Y							
	ALL GAMES			18-7					10-0				6-7		2-0						
	CONFERENCE				14-6					10-0			4-6		0-0						
	NON-CONFERENCE			4-1					0-0				2-1								
			NCE			4-1			0-0				2-1		2-0						
							0			<u> </u>											
## Player	sn	k	/ k/s	Attack e		pct		et a/s	sa	Serve se	sa/s	re	Di diq	g dig/s	bs	В ba	locking total	blk/s	be	bhe	points
	<u>sp</u> 90	362	4.02	127		.331	10		17	<u> </u>	0.19	2			3		71	0.79	11		points
	90							0.11	37	69 55		2 19		1.49		68 59		0.79		3	-
15 Taylor Sander 17 Futi Tavana	82 94	293 212	3.57 2.26	97 46		.333 .459		0.21 0.24	37	55 23	0.45 0.07	2	96 36	1.17 0.38	0 15	59 128	59 143	1.52	8 15	0	-
23 Alex DaPron	87	162	1.86	78		.439	14	0.24	22	72	0.07	14	93	1.07	0	47	47	0.54	3	1	-
19 Otavio Souza	81	98	1.21	25		.233		0.10	7	15	0.23	14	93 31	0.38	9	72	81	1.00	11	0	-
11 Kevin Sagers	74	58	0.78	32		.206		0.17	21	37	0.09	9	29	0.30	3	12	15	0.20	2	0	
8 Joe Kauliakam		41	0.70	15	79	.200		10.04	12	28	0.20	7	102	1.24	4	57	61	0.20	11	0	
24 Steve Rindfleis		12	3.00	4		.364		0.00	0	4	0.00	0	6	1.50	0	1	1	0.25	0	0	-
2 Quentin Smith	18	9	0.50	2		.304	4	0.00	2	4	0.00	0	7	0.39	0	17	17	0.23	1	0	
3 Ryan Boyce	45	2	0.04	0		.400		3.89	0	5	0.00	0	14	0.31	1	10	11	0.24	2	0	
10 Cory Jones	1	0	0.04	0		.000		0.00	0	0	0.00	0	0	0.00	0	0	0	0.24	0	0	
18 BJ Hiapo	72	0	0.00	0		.000		0.00	0	1	0.00	14		1.53	0	0	0	0.00	0	1	_
16 Trevor Neff	5	0	0.00	1		500		8.00	3	1	0.60	0	7	1.40	0	3	3	0.60	0	0	-
7 Jeff Robinson	61	0	0.00	0		.000		0.00	1	5	0.02	13	34	0.56	0	0	0	0.00	0	0	_
TEAM	-	-	0.00	-	-	.000	- 12	0.20	-	-	0.02	14	- 5	0.00	-	-	-	0.00	-	-	-
BYU COUGAF	25 94	1249	13.29	427	2448	336	1151	12.24	129	319	1.37	89	699	7.44	35	474	272.0	2.89	64	6	-
Opponents			11.01		2225			10.51		308			579	6.16			159.5	1.70		1	
oppononto	,,	1.000	11.01	101	2220	.200	1 ,00	10.01		000	0.001	1	077	0.10	07	2	107.0	1.70		.1	
Team Statistics		BY	(OPP		Dat	е	aaO	onent					Score	e Sco	ore by	set				Att.
ATTACK				<u> </u>	-	Jan			al Bap	tist			W	0.1			17,25-2	21.25-2	2		0
Kills	1	249	1	1035		Jan					ch State	è	W				18,25-2				0
Errors		427		401		Jan			C Sant				W				18,25-1		9		320
Total Attacks		448		2225		∗Jan		at #4	1 Stanf	ord			L	2-3			17,23-2			17	1017
Attack Pct		336		.285		*Jan			1 Stanf				L	1-3			25,26-2				1033
Kills/Set		13.3		11.0		∗Jan	21	at Pa	acific				W	3-1			-21,25-1				647
SET						∗Jan	22	at Pa	acific				W	3-0			17,25-2				637
Assists	1	151		988		∗Jan	28	UCI	RVINE				W	3-0			15,25-1				3306
Assists/Set	1	12.2		10.5		∗Jan	29	#7 U	IC IRV	NE			W	3-0	25-	17,25-	-22,25-2	21			2631
SERVE						*Feb	04	#5 U	ICLA				W	3-1	25-	17,14-	-25,25-2	23,25-2	1		3006
Aces		129		80		*Feb	05	#5 U	ICLA				W	3-0	25-	21,27-	-25,25-2	20			4101
Errors		319		308		Feb) 11	at Lo	oyola				L	2-3	20-	25,20-	-25,27-2	25,25-1	1,9-1	5	909
Aces/Set		1.4		0.9		Feb	12	at #1	4 Lew	is			W	3-0	26-	24,25-	20,25-1	4			1012
SERVE RECEPTION	ONS					*Feb) 17	at #4	I UC S	anta B	Barbara		W	3-1	15-	25,25-	-23,25-2	20,25-2	0		390
Errors		89		114		*Feb) 18	at #4	I UC S	anta B	Barbara		L	0-3	21-	25,23-	-25,22-2	25			310
Errors/Set		0.9		1.2		*Feb			UC SA				W				-21,23-2		1,15-	12	1532
DEFENSE						*Feb			UC SA	N DIE	GO		W				-16,25-2				2867
Digs		699		579		*Mar			I USC				L				-17,17-2				1250
Digs/Set		7.4		6.2		*Mar			I USC				L	2-3			-23,16-2		2,10-	15	3000
BLOCKING						*Mar			orthridg				L				-25,27-2				531
Block Solo		35		39		*Mar			orthridg				W				-16,25-1				503
Block Assist		474		241		*Mar			IAWAII				W				-20,25-2				1499
Total Blocks	27	72.0	1	59.5		*Mar			AWAI			_	W				-28,23-2			13	2909
Blocks/Set		2.9		1.7		*Mar					I STAT		W				-25,25-2		2		2191
Block Errors		64		41		*Apr	01	#4 L	ong e	BEACH	I STAT	E	W	3-0	25-	23,25-	-21,25-2	22			3296
Ball handling errors	3	6		1	-	_															
ATTENDANCE		000						et mato													
Total		338		1559				et mato													
Dates/Avg Per Da			13	/889	F	Kecord	1 in 5-s	et mato	cnes: 2	-4											
Neutral site #/Avg		2/0																			
Current win streat	(5		-																	
Home win streak		10		-																	