



# **2007 BYU VOLLEYBALL**

# NCAA REGIONAL Notes

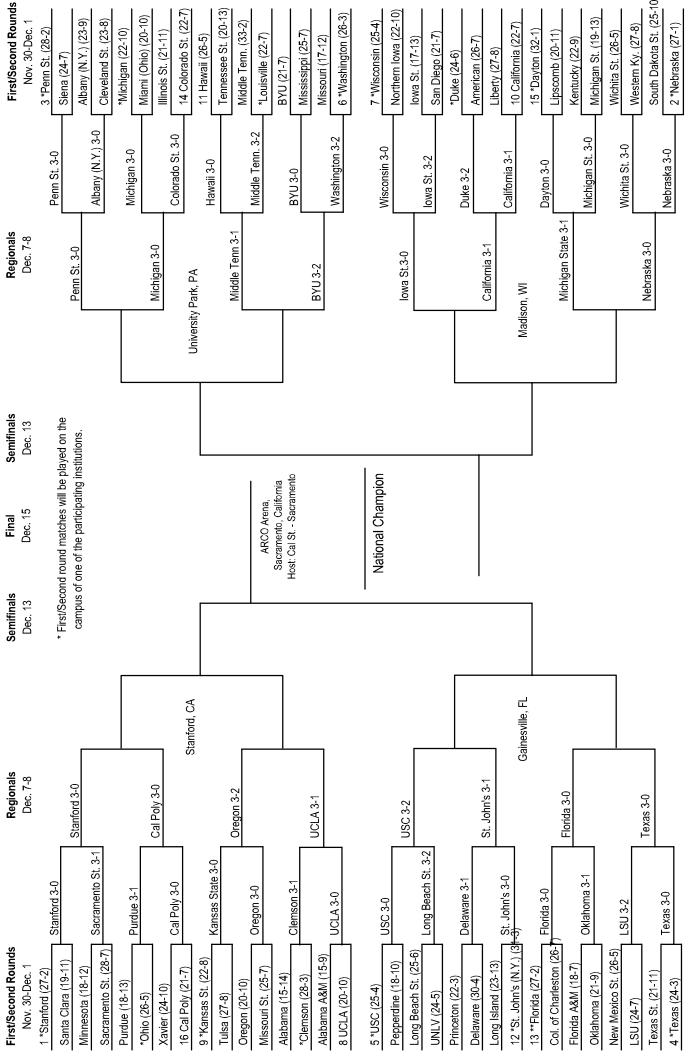








# 2007 Division I Women's Volleyball Championship



<sup>\*\*</sup>Will host Thurs.-Fri. (Nov. 29-30).



# Cougar Volleyball

#### THIS WEEK'S ACTION:

BYU at NCAA Tournament Regionals • Dec. 7-8, 2007
Live Video/Stats: http://www.byucougars.com/Schedule.jsp?SP=202&YR=2007

NCAA Regionals • Rec Hall University Park, Pa. • Penn State

# REGIONAL SEMIFINAL #1, FRIDAY 5 P.M. ET



No. 17 BYU vs.

MIDDLE TENN. ST.



## REGIONAL SEMIFINAL #2, FRIDAY 7:30 P.M. ET



No. 1 Penn State vs. Michigan



#### REGIONAL FINAL, SATURDAY 6:30 P.M. ET

#### **Cougars Advance To Regionals For First Time Since 2000**

For the first time since 2000, the BYU women's volleyball team has advanced to the NCAA Tournament Regional Semifinals, one of only 16 teams in the nation remaining in the NCAA Championship. The Cougars will be playing Middle Tennessee State in the Round of 16 on Friday at 5 p.m. ET at Penn State University. Should BYU win, the Cougars will advance to a Regional Finals matchup on Saturday at 6:30 p.m. ET against either Michigan or No. 1 and third-seeded Penn State.

The Blue Raiders are 35-2 this season after recording a second-round upset of 11th-seeded Hawaii in the NCAA Tournament to advance to the program's first-ever Regional Semifinals. Junior rightside hitter Ashley Adams leads the team with 4.29 kills per game after posting 22 against the Rainbows. She is also second on the team with 2.44 digs per game and third at 1.13 blocks per game. Junior middle Ashley Asberry paces the Wolverines and ranks eighth in the nation hitting .412 and ranks 12 nationally with 1.50 blocks per contest, helping MTSU rank sixth and seventh, respectively, in those categories.

The Cougars advanced to the Regional Semifinals for the first time since 2000 with a first-round sweep of Ole Miss (30-27, 30-21, 30-24) and a five-game upset of sixth-seeded Washington (30-28, 28-30, 25-30, 30-22, 15-13) on the Huskies' home foor. Senior Chelsea Goodman recorded double-doubles in both matches while junior Rachel Dyer led a balanced Cougar attack with a career-high 22 kills against Washington. BYU hit .331 in the weekend, bolstered by a .708 mark from sophomore Ashton Hansen.

#### **QUICK REFERENCE**

BYU 2007 Record: 23-7 BYU MWC Record: 12-4, T2nd Current AVCA Ranking: No. 17

#### **2007 SCHEDULE/RESULTS**

Date	Opponent	Place	Time/Score
Aug. 24-25	Hawkeye Challenge	Iowa City, IA	
Aug. 24	vs. Marquette		W, 3-0
Aug. 25	@ Iowa		W, 3-2
Aug. 31-Sep.	1 BYU Molten Classic	PROVO, UT	
Aug. 31	No. 10 Wisconsin		W 3-2
Sept. 1	American		W 3-0
	Northern Iowa		W 3-0
Sept. 6-8	Stanford Invitational	Stanford, CA	
Sept. 6	vs. No. 17 Cal Poly		L, 1-3
Sept. 7	vs. Saint Mary's		W, 3-0
Sept. 8	@ No. 2 Stanford		L, 1-3
Sept. 13	@ UNLV*	Las Vegas, NV	L, 0-3
Sept. 15	@ San Diego State*	San Diego, CA	W, 3-2
Sept. 18	@ Weber State	Ogden, UT	W, 3-2
Sept. 22	Colorado State*	PROVO, UT	L, 2-3
Sept. 28	@ Wyoming*	Laramie, WY	W, 3-0
Sept. 29	@ Air Force*	USAFA, CO	W, 3-0
Oct. 5	TCU*	PROVO, UT	W, 3-0
Oct. 6	New Mexico*	PROVO, UT	L, 1-3
Oct. 9	Utah Valley	PROVO, UT	W, 3-0
Oct. 12	@ Utah*	Salt Lake City, UT	W, 3-2
Oct. 18	@ No. 21 Colorado St.*	Fort Collins, CO	L, 0-3
Oct. 26	Air Force*	PROVO, UT	W, 3-0
Oct. 27	Wyoming*	PROVO, UT	W, 3-1
Nov. 1	@ TCU*	Fort Worth, TX	W, 3-1
Nov. 2	@ New Mexico*	Albuquerque, NM	W, 3-0
Nov. 9	Utah*	PROVO, UT	W, 3-0
Nov. 16	San Diego State*	PROVO, UT	W, 3-1
Nov. 17	No. 25 UNLV*	PROVO, UT	W, 3-1
Nov. 21-24	MWC Tournament	Las Vegas, NV	
Nov. 22	vs. New Mexico		W, 3-2
Nov. 23	at UNLV		L, 2-3
Nov. 30-Dec.	1 NCAA 1st/2nd Rounds	S	
Nov. 30	vs. Ole Miss	Seattle, Wash.	W, 3-0
Dec. 1	at No. 6 Washington	Seattle, Wash.	W, 3-2
Dec. 7-8	NCAA Regionals		
Dec. 7	vs. Middle Tenn. St.	University Park, Pa	. 5:30 p.m. ET
Dec. 13-15	NCAA Final Four	Sacramento, CA	TBA
I	* danat	os Mountain Wost Co	nforonco matchac

\* denotes Mountain West Conference matches.

#### **ATHLETIC COMMUNICATIONS**

Jen Connery, BYU's women's volleyball SID, will be in attendance throughout the NCAA Tournament and will be handling all media requests. She can be reached via cell phone at 208-660-8875 or email at wvolleyball\_sid@byu.edu. Should BYU advance in the Tournament, a notes update and updated cumulative statistics will be provided as a supplement to this packet.

<sup>\*\*</sup> all times listed are local to site and subject to change.

#### **2007 NUMERICAL ROSTER** 2007 ALPHABETIC ROSTER No. Name Pos. Ht. Cl. Exp. Hometown (Previous School) Name No. Pos. 1 Chelsea Goodman OH 5-11 SR 3L Mesa, Ariz. (Mountain View HS) Alessandra Beaumont 3 L/DS Rancho Sante Fe, Calif. (Torrey Pines HS) 2 Janvier Beaumont L/DS 5-7 ΙR 2L Janvier Beaumont 2 L/DS 3 Alessandra Beaumont L/DS 5-10 FR HS Rancho Sante Fe, Calif. (Torrey Pines HS) Christy Carpenter 14 ОН Ashton Hansen 1L Idaho Falls, Idaho (Idaho Falls HS) Rachel Dyer MB 4 MB 6-4 SO 44 5 Brooke Taualii L/DS Torrance, Calif. (North Torrance HS) Chelsea Goodman ОН 5-11 FR HS 1 West Valley City, Utah (Granger HS) 6 Casey Speredon RS 6-1 FR HS Ashton Hansen 4 MB 7 Christina Measom MB 6-0 FR HS Lehi, Utah (Lehi HS) Jenna Judkins 20 S 8 Marisa Vandersteen MB 6-1 SO 1L Sandy, Utah (Brighton HS) Stephanie Lau 16 DS 9 Kiana Rogers S 5-11 FR RS Diamond Springs, Calif. (Union Mine HS) Erica Lott 10 ОН 6-2 3L 7 10 Erica Lott OH SR Orem, Utah (Mountain View HS) Christina Measom MB 11 Annie Pinegar L/DS 5-8 SR 3L Pocatello, Idaho (Century HS) Catherine Parker 12 MB 12 Catherine Parker RS 6-3 SR 3L Palos Verdes, Calif. (P.V. Peninsula HS) Annie Pinegar 11 L/DS Bryn Porter OH 5-10 JR 2LCamarillo, Calif. (Thousand Oaks HS) Bryn Porter 13 ОН 13 9 Christy Carpenter OH 6-1 FR HS Cedar Hills, Utah (Lone Peak HS Kiana Rogers S 14 Amy Schlauder S 6-1 JR 2L Las Vegas, Nev. (Durango HS) Amy Schlauder 15 S 15 Stephanie Lau DS 5-10 SO SQ Edmonds, Wash. (Kamiak HS) Casey Speredon 6 RS 16 Jenna Judkins S 5-10 SR Salt Lake City, Utah (Skyline HS) Brooke Taualii 5 L/DS 20 3L Rachel Dyer MB 6-1 JR 2LEncinitas, Calif. (La Costa Canyon HS) Marisa Vandersteen 8 MB

Head Coach: Jason Watson (BYU 1995) - Third Season

Assistant Coaches: Brent Aldridge (University of South Dakota 1992)

Brooke Huebner (San Jose State 1998)

Trainer: Gaye Merrill

#### **ROSTER BREAKDOWN**

Returning Starters (6)					Others Returning (2)										
Name	Pos.	Ht.	Cl.	Pct.	KPG	DPG	BPG	Name	Pos.	Ht.	Cl.	Pct.	KPG	DPG	BPG
Janvier Beaumont	L/DS	5-7	JR	.000	0.01	2.64	0.00	Stephanie Lau*	DS	5-10	SO	.000	0.00	0.80	0.00
Rachel Dyer	MB	6-1	JR	.350	2.64	0.28	1.29	Kiana Rogers**	S	5-11	FR				
Chelsea Goodman	OH	5-11	SR	.270	4.49	3.15	0.69	* Lau did not letter follo	owing th	e 2006	seaso	on			
Erica Lott	OH	6-2	SR	.238	3.77	2.16	1.07	** Rogers redshirted du	ring the	2006 s	easor	ı			
Annie Pinegar	L/DS	5-8	SR	067	0.01	3.49	0.00	· ·	Ü						
Amy Schlauder	S	6-1	JR	.256	13.15*	2.19	0.69	Others Lost (1)							
*Assists per game								Name	Pos.	Ht.	Cl.	Pct.	KPG	DPG	BPG
								Rachel Gleed*	OH	5-10	JR				
Starters Lost (2)								*Elected to forego rema	ining eli	gibility	y; did	not pl	ay durir	ng the 20	006 season
Lindsy Hartsock	MB	6-4	GR	.389	2.29	0.58	1.37								
Kim Wilson Sorensen	OH	6-0	GR	.209	2.67	0.74	0.57	Newcomers (5)							
								Name	Pos.	Ht.	Cl.				
Returning Letterwinners	<b>(11)</b>							Alessandra Beaumont L/DS 5-10 FR							
Name	Pos.	Ht.	Cl.	Pct.	KPG	DPG	BPG	Christy Carpenter	OH	6-1	FR				
Janvier Beaumont	L/DS	5-7	JR	.000	0.01	2.64	0.00	Christina Measom	MB	6-0	FR				
Rachel Dyer	MB	6-1	JR	.350	2.64	0.28	1.29	Casey Speredon	RS	6-1	FR				
Chelsea Goodman	OH	5-11	SR	.270	4.49	3.15	0.69	Brooke Taualii	L/DS	5-11	FR				
Ashton Hansen	MB	6-4	SO	.324	1.12	0.06	1.25	01 D 11							
Jenna Judkins	S	5-10	SR	.000	0.00	1.33	0.00	Class Breakdown		DIIOM	ODE	· • • • • • • • • • • • • • • • • • • •			
Erica Lott	OH	6-2	SR	.238	3.77	2.16	1.07	SENIOR (5) Chelsea Goodman		PHOM hton H		(3)			
Catherine Parker	RS	6-3	SR	.600	0.50	0.00	0.33	Jenna Judkins		phanie					
Annie Pinegar	L/DS	5-8	SR	067	0.01	3.49	0.00	Annie Pinegar	Ma	risa Va	nders	teen			
Bryn Porter	OH	5-10	JR	.169	1.56	0.06	0.44	Erica Lott							
Amy Schlauder	S	6-1	JR	.256	13.15*	2.19	0.69	Catherine Parker		ESHM A essandr					
Marisa Vandersteen	MB	6-1	SO	.347	1.21	0.37	1.32	JUNIOR (4)		ristie C					
*Assists per game								Janvier Beaumont	Ch	ristina	Measo	m			
								Rachel Dyer		ana Rog					
Letterwinners Lost (2)								Bryn Porter		sey Spe					
Lindsy Hartsock	MB	6-4	GR	.389	2.29	0.58	1.37	Amy Schlauder		ooke Ta eturnin		shirt			
Kim Wilson Sorensen	OH	6-0	GR	.209	2.67	0.74	0.57								

#### MIDDLE TENN. ST.

#### **GENERAL INFO**

Location: Murfreesboro, Tenn.

Enrollment: 22,554 Nickname: Blue Raiders Colors: Royal Blue and White

Facility: Alumni Memorial Gym (2,000)

Conference: Sunbelt

#### **VOLLEYBALL INFO**

Series Record: First Meeting

Head Coach: Matt Peck (Michigan '80) Associate Head Coach: Jeff Motluck Assistant Coach: Amy Hendrichovsky Overall Record (Years): 650-224 (24) Record at School (Years): 107-28 (4)

2007 Overall Record: 35-2

2007 Conference Record: 16-1 (1st)

2006 Final Ranking/Postseason Finish: NR /

NCAA Second Round

#### SPORTS INFO

Volleyball Contact: Melody Stockwell

Phone: (615) 904-8115 Mobile: (615) 631-9523 Fax: (615) 898-5626

E-mail: stockwell@goblueraiders.com Website: www.goblueraiders.com

#### MIDDLE TENNESSEE STATE IN 2007

The Blue Raiders are 35-2 this season after recording a second-round upset of 11th-seeded Hawaii in the NCAA Tournament to advance to the program's first-ever Regional Semifinals. Junior rightside hitter Ashley Adams leads the team with 4.29 kills per game after posting 22 against the Rainbows. She is also second on the team with 2.44 digs per game and third at 1.13 blocks per game. Junior middle Ashley Asberry paces the Wolverines and ranks eighth in the nation hitting .412 and ranks 12 nationally with 1.50 blocks per contest, helping MTSU rank sixth and seventh, respectively, in those categories. Senior libero Alicia Lemau'u leads the team with 3.50 digs per game while sophomore setter Leslie Clark is sixth in the nation with 13.79 assists per game. As a team, the Blue Raiders outperform their opponents in every category, including kills (16.34-13.10), hitting percentage (.295-.138), assists (15.38-11.97), aces (1.65-1.34), digs (14.35-11.13) and blocks (3.34-2.49).

#### LAST OUTING

LOUISVILLE, Ky. (Dec. 1, 2007) - The Blue Raiders set school history on Saturday night advancing to the Sweet 16 for the first time in Middle Tennessee volleyball history in just its third appearance in the NCAA Tournament. Middle Tennessee defeated Hawai'i 3-1 (30-22, 30-18, 15-30, 33-32) in the second round of the NCAA Tournament hosted by Louisville to advance to the Penn State Regional of the NCAA Tournament.

Junior Ashley Adams led Middle Tennessee with 22 kills for a .306 hitting percentage. Adams also had eight block assists in the match. Junior Ashley Asberry added assistance with 18 kills for a .556 hitting percentage. Sophomore Ashley Mead also had double-digit kills for the Blue Raiders with 13.

Defensively, senior Alicia Lemau'u and freshman Izabela Kozon led Middle Tennessee with 18 and 15 digs respectively. Sophomore Sasha McGlothin posted five block assists to help at the net while sophomore Leslie Clark notched 58 assists in the match to further assist the Blue Raiders.

As a team, Middle Tennessee knocked down 69 kills for a .241 hitting percentage with 13.5 blocks while the Rainbow Wahine posted a hitting percentage of .161 with 60 kills and 12 blocks.

COMPARING THE BLUE RAIDERS AND COUGARS									
	KPG	%	APG	SAPG	DPG	BPG			
MTSU	16.34	.295	15.38	1.65	14.35	3.34			
BYU	16.30	.271	15.42	1.45	15.30	3.04			

#### 2007 Middle Tennessee State Women's Volleyball Roster

No.	Name	Pos.	Ht.	Cl.	Hometown (Previous School)
1	Megan Carter	MB/OPI	P 6-0	Jr.	Murfreesboro, Tenn. (Blackman HS)
2	Ashley Waugh	DS/L	5-6	So.	Indianapolis, Ind. (Roncalli HS)
3	Ashley Asberry	MB	5-9	Jr.	Murfreesboro, Tenn. (Oakland HS)
5	Alyssa King	S	6-0	Fr.	Rochelle, Ill. (Rochelle Township HS)
6	Stacy Oladinni	MB	6-0	Fr.	La Vergne, Tenn. (La Vergne HS)
7	Ashley Adams	OPP	6-1	Jr.	Columbus, Ohio (Marquette (Mo.) HS)
8	Alicia Lemau'u	L	5-5	Sr.	Long Beach, Calif. (Long Beach Polytechnic HS)
9	Izabela Kozon	OH	6-0	Fr.	Warsaw, Poland (XXIV LO im Cypriana Kamila Norwida)
10	Quanshell Scott	MB/OH	5-10	Sr.	Bakersfield, Calif. (Bakersfield HS)
14	Leslie Clark	S	6-0	So.	Olathe, Kan. (Olathe South HS)
15	Rachel Randolph	DS	5-6	Fr.	Murfreesboro, Tenn. (Blackman HS)
20	Sasha McGlothin	MB/OH	6-2	So.	Abilene, Texas (Abilene HS)
21	Katie Brush	DS	5-7	So.	Jackson, Tenn. (University School of Jackson)
22	Laura Brock	OH	5-9	Fr.	Chattanooga, Tenn. (East Ridge HS)
23	Ashley Mead	OH	5-9	So.	Newnan, Ga. (Landmark Christian HS)
25	Savannah Pegg	ОН	5-10	So.	Madison, Ala. (Bob Jones HS)

#### **PENN STATE**

#### **GENERAL INFO**

Location: University Park, Pa.

Enrollment: 40,709 Nickname: Nittany Lions Colors: Blue and White Facility: Rec Hall (5,812) Conference: Big Ten

#### **VOLLEYBALL INFO**

Series Record: Penn State leads, 5-4

Last Meeting: 2004 Result: PSU (3-1)

Head Coach: Russ Rose (George Williams '75)

Assistant Coaches: Dennis Hohenshelt,

Salima Rockwell

Overall Record (Years): 921-159 (29) Record at School (Years): Same 2007 Overall Record: 30-2 2007 Conference Record: 20-0 (1st) 2006 Final Ranking/Postseason Finish: No. 5 / NCAA Regional Finals

#### SPORTS INFO

Volleyball Contact: Jen Armson

Phone: (814) 865-1757 Mobile: (814) 883-1160 Fax: (814) 5463-3165 E-mail: jma19@psu.edu

Website: www.gopsusports.com

#### PENN STATE IN 2007

The Nittany Lions are 30-2 this season with sweeps of Siena and Albany in the first and second rounds, respectively, of the NCAA Tournament. Penn State entered the Tournament ranked No. 1 in the nation and received the third seed. The Nittany Lions' outside hitting duo of sophomore Megan Hodge and junior Nicole Fawcett lead the team with 4.63 and 4.50 kills per game, respectively, helping PSU rank ninth in the nation in that category (17.15 kpg). Hodge is also second on the team with 2.65 digs per contest while junior libero Roberta Holehouse paces the Nittany Lions with 3.85 dpg. PSU is second in the nation in hitting percentage as four Nittany Lions are hitting over .400 on the year led by junior middle Christa Harmotto at .489, second in the country, with 3.10 kpg. Harmotto's 1.64 blocks per game ranks fifth nationally and helps Penn State rank second in the nation at 3.82 bpg.

#### LAST OUTING

UNIVERSITY PARK, Pa. (Dec. 1, 2007) - Behind a school-record .602 hitting percentage, the top-ranked Penn State women's volleyball team pounded Albany in three games (30-15, 30-9, 30-19) Saturday night in NCAA Second Round action to advance to the NCAA Regional Semifinal match on Friday, Dec. 7 at Rec Hall.

"Tonight's match was similar to last night's in that the physical nature of some teams causes other teams some problems," said head coach Russ Rose. "We look forward to playing at home next weekend. This tournament is one-and-done and you have to be focused and concentrate, even if you have seen the team before, because it's an entirely different situation."

Junior outside hitter Nicole Fawcett (Zanesfield, Ohio) led all players with 17 kills on .538 hitting as junior middle hitter Christa Harmotto (Aliquippa, Pa.) collected 13 kills on .750 hitting and sophomore outside hitter Megan Hodge (Durham, N.C.) provided 11 kills without an error to hit .550. Redshirt freshman opposite Blair Brown (Purcellville, Va.) notched six kills on an errorless nine swings to hit .667 as sophomore setter Alisha Glass (Leland, Mich.), freshman middle hitter Arielle Wilson (Broadview, Ill.) and senior middle hitter Melissa Walbridge (Yardley, Pa.) recorded four, three and two kills, respectively. For the match, Penn State set a new rally-scoring-era hitting percentage record, attacking at a .602 clip, including hitting a combined .660 through the first two games.

COMPARING THE NITTANY LIONS AND COUGARS									
	KPG	%	APG	SAPG	DPG	BPG			
PSU	17.15	.347	15.68	1.55	13.68	3.81			
BYU	16.30	.271	15.42	1.45	15.30	3.04			

#### 2007 Penn State Women's Volleyball Roster

No.	Name	Pos.	Ht.	Cl.	Hometown (Previous School)
1	Nicole Fawcett	OH	6-4	Jr.	Zanesfield, Ohio (Benjamin Logan HS)
2	Melissa Walbridge	MH	6-3	Sr.	Yardley, Pa. (Pennsbury HS)
3	Christa Harmotto	MH	6-2	Jr.	Aliquippa, Pa. (Hopewell HS)
4	Roberta Holehouse	L/DS	5-8	Jr.	Joppa, Md. (Churchville Christian HS)
5	Alyssa D'Errico	L	5-9	Fr.	Byron, N.Y. (Byron-Bergen HS)
6	Alisha Glass	S/Opp.	6-0	So.	Leland, Mich. (Leland HS)
7	Arielle Wilson	MH	6-3	Fr.	Broadview, Ill. (Proviso East HS)
8	Kelsey Ream	MH	6-1	So.	State College, Pa. (State College Area HS)
9	Blair Brown	MH	6-4	RFr.	Purcellville, Va. (Loudoun Valley HS)
10	Caitlyn Hess	DS	5-5	Fr.	Pittsburgh, Pa. (Gibsonia HS)
11	Megan Hodge	OH	6-3	So.	Durham, N.C. (Riverside HS)
12	Jessica Yanz	S	6-0	So.	Bolingbrook, Ill. (Naperville Central HS)
13	Kara Callahan	DS	5-8	Sr.	Bloomington, Ill. (Bloomington HS)
14	Michele Osterrieder	DS	5-8	Fr.	Pittsburgh, Pa. (North Allegheny HS)
16	Kate Price	OH	6-2	Sr.	Fraser, Mich. (Fraser HS)
17	Ann Naylor	S/DS	5-10	Sr.	Los Angeles, Calif. (Harvard-Westlake HS)

#### **MICHIGAN**

#### GENERAL INFO

Location: Ann Arbor, Mich.

Enrollment: 41,042 Nickname: Wolverines Colors: Maize and Blue

Facility: Cliff Keef Arena (1,800)

Conference: Big Ten

#### **VOLLEYBALL INFO**

Series Record: Michigan leads, 1-0

Head Coach: Mark Rosen (N. Michigan '85) Associate Head Coach: Leisa Rosen Assistant Coach: Gregg Whitis Overall Record (Years): 372-159 (17)

Record at School (Years): 163-122 (10) 2007 Overall Record: 24-10

2007 Conference Record: 10-10 (T5th) 2006 Final Ranking/Postseason Finish:

NR / NCAA First Round

#### **SPORTS INFO**

Volleyball Contact: Richard Retyi

Phone: (734) 763-4423 Fax: (734) 647-1188 E-mail: rretyi@umich.edu Website: www.mgoblue.com

#### MICHIGAN IN 2007

The Wolverines are 24-10 this year after recording an upset of 14-seed Colorado State in the second round of the NCAA Tournament on Saturday, advancing to the Round of 16 for the first time in program history. Senior outside hitter Katie Bruzdzinski leads the team with 4.68 kills per game after going for 14 in the sweep of the Rams and a match-high 19 kills in a first-round sweep of Miami (Ohio). Bruzdzinzki also adds 2.65 digs per game, third on the team, and posts 0.47 aces per contest to pace the Wolverines. Junior middle blocker Beth Karpiak is second for Michigan with 3.03 kpg on a team-best .338 hitting percentage. Karpiak is also the only Wolverine averaging more than one block per game at 1.08. Senior libero Stesha Selsky is 11th in the nation with 6.03 dpg. As a team, the Wolverines outperform their opponents in kills (16.42-13.94), hitting percentage (.237-.192), assists (15.18-12.83), aces (1.40-0.94) and digs (18.14-16.12).

#### LAST OUTING

ANN ARBOR, Mich. (Dec. 1, 2007) — The University of Michigan volleyball team upset the No. 21-ranked Colorado State Rams in three straight games (30-24, 30-27, 30-23) on Saturday, advancing to the NCAA Sweet 16 for the first time in program history. In front of 1,364 fans at Crisler Arena, the Maize and Blue limited the Rams' offense throughout the contest, tallying 14 team blocks and registering six aces with just one service error.

Senior Katie Bruzdzinski (Naperville, Ill./Naperville North) led the attack for the Maize and Blue, notching a team-high 14 kills. Junior Beth Karpiak (La Grange, Ill./Lyons Township) came up big in the match, contributing nine terminations and eight blocks, while sophomore Megan Bower (Indianapolis, Ind./Cathedral) added a career-high seven blocks and tacked on eight kills in the winning effort.

Colorado State put pressure on Michigan early in the third game, trailing by no more than four points. However, with the game tied 12-12, Bruzdzinski gave the Wolverines a lead they would not relinquish. U-M quickly pulled ahead by six points aided by a pair of kills by Bower and freshman Maggie Busch's (Toledo, Ohio/Toledo Christian) first postseason ace and ended the final game with the 30-23 victory. Bower's four terminations led the Wolverine charge, with Zimmerman tacking on 10 assists. Both Bower and Miller had a pair of blocks to move U-M to the next round of NCAA play.

COMPARING THE WOLVERINES AND COUGARS									
	KPG	%	APG	SAPG	DPG	BPG			
MICH	16.42	.237	15.18	1.40	18.14	2.21			
BYU	16.30	.271	15.42	1.45	15.30	3.04			

#### 2007 Michigan Women's Volleyball Roster

Name	Pos.	Ht.	Cl.	Hometown (Previous School)
Katie Bruzdzinski	OH	6-0	Sr.	Naperville, Ill. (Naperville North HS)
Beth Karpiak	MB	6-1	Jr.	LaGrange, Ill. (Lyons Township HS)
Stesha Selsky	S/L	5-10	Sr.	Manhattan Beach, Calif. (Marymount HS)
Megan Bower	RS/L	6-1	So.	Indianapolis, Ind. (Cathedral HS)
Karlee Bruck	MB/RS	6-3	Fr.	Elyria, Ohio (Elyria HS)
Liz Raschke	S/DS	5-11	Jr.	Portage, Mich. (Portage Central HS)
Jackie Nissen	MB/RS	6-0	Fr.	Crystal Lake, Ill. (Prairie Ridge HS)
Sarah Draves	RS	6-5	Sr.	Ypsilanti, Mich. (Ypsilanti HS)
Veronica Rood	OH	6-1	So.	Temperance, Mich. (Bedford HS)
Maggie Busch	DS/L	5-7	Fr.	Toledo, Ohio (Toledo Christian HS)
Cassie Petoskey	RS	6-0	So.	Ann Arbor, Mich. (Ann Arbor Pioneer HS)
Lyndsay Miller	MB	6-2	Sr.	Ida, Mich. (Ida HS)
Kerry Hance	DS/L	5-6	Jr.	Los Angeles, Calif. (Marymount HS)
Lexi Zimmerman	S	5-10	Fr.	Barrington, Ill. (Barrington HS)
	Katie Bruzdzinski Beth Karpiak Stesha Selsky Megan Bower Karlee Bruck Liz Raschke Jackie Nissen Sarah Draves Veronica Rood Maggie Busch Cassie Petoskey Lyndsay Miller Kerry Hance	Katie Bruzdzinski OH Beth Karpiak MB Stesha Selsky S/L Megan Bower RS/L Karlee Bruck MB/RS Liz Raschke S/DS Jackie Nissen MB/RS Sarah Draves RS Veronica Rood OH Maggie Busch DS/L Cassie Petoskey RS Lyndsay Miller MB Kerry Hance DS/L	Katie BruzdzinskiOH6-0Beth KarpiakMB6-1Stesha SelskyS/L5-10Megan BowerRS/L6-1Karlee BruckMB/RS6-3Liz RaschkeS/DS5-11Jackie NissenMB/RS6-0Sarah DravesRS6-5Veronica RoodOH6-1Maggie BuschDS/L5-7Cassie PetoskeyRS6-0Lyndsay MillerMB6-2Kerry HanceDS/L5-6	Katie BruzdzinskiOH6-0Sr.Beth KarpiakMB6-1Jr.Stesha SelskyS/L5-10Sr.Megan BowerRS/L6-1So.Karlee BruckMB/RS6-3Fr.Liz RaschkeS/DS5-11Jr.Jackie NissenMB/RS6-0Fr.Sarah DravesRS6-5Sr.Veronica RoodOH6-1So.Maggie BuschDS/L5-7Fr.Cassie PetoskeyRS6-0So.Lyndsay MillerMB6-2Sr.Kerry HanceDS/L5-6Jr.



# HAVING EARNED A BERTH IN 24 OF THE 27 NCAA TOURNAMENTS, BYU BOASTS ONE OF THE NATION'S STRONGEST POSTSEASON TOURNAMENT TRADITIONS.

#### BYU's All-Time NCAA Tournament Appearances

24 years (1981-82-83-84-85-86-87-88-90-91-92-93-94-95-96-97-98-99-00-01-03-05-06-07)

1981   First Round (Rye)   Southwest Regional (Provo) defeated Western Michigan   West Regional Semi (Los Angeles) lost to UCLA   L   5-15, 4-15, 16-18   First Round (Provo) defeated Arizona State   West Regional Semi (Can Diego) lost to Stanford   L   14-16, 15-4, 12-15, 4-15   First Round (Provo) defeated Providence   West Regional Semi (Palo Alto) defeated Arizona   West Regional Final (Provo) defeated Mashington   West Regional Final (Provo) defeated West Regional Final (West Regional Final West Regional Final (West Regional Final (West Regional Final West Regional Final (West Regional Final West Regi	Year	Match	W/L	Scores
First Round (Provo) defeated Western Michigan   West Regional Semi (Los Angeles) lost to UCLA   L   E-15, 4-15, 16-18	1981	First Round (Bye)		11.15.15.10.15.4.0.15.0.15
West Regional Semi (Los Angeles) lost to UČLA   First Round (Provo) defeated Arizona State   W 15-8, 15-8, 15-12   West Regional Semi (San Diego) lost to Stanford   L 14-16, 15-4, 12-15, 4-15   1985   First Round (Provo) defeated Providence   West Regional Semi (Palo Alto) defeated Arizona   West Regional Semi (Palo Alto) defeated Arizona   West Regional Semi (Palo Alto) lost to Stanford   L 7-15, 15-10, 15-6, 8-15, 16-14   West Regional Final (Palo Alto) lost to Stanford   L 7-15, 15-10, 15-16, 15-12   West Regional Final (Provo) defeated Washington   West Regional Final (Provo) defeated Mashington   West Regional Final (Provo) defeated Mashington   West Regional Final (Provo) defeated Washington   West Regional Final (Palo Alto) lost to Stanford   L 7-15, 15-10, 15-15, 15-12   West Regional Final (Palo Alto) lost to Stanford   L 7-15, 15-11, 15-12   West Regional Final (Palo Alto) lost to Stanford   L 7-15, 15-11, 15-12   West Regional Final (Palo Alto) lost to Stanford   West Regional Final (Use Angeles) lost to UCLA   West Regional Final (Use Angeles) lost to UCLA   West Regional Final (Los Angeles) lost to UCLA   West Regional Final (Use Angeles) lost to UCLA   West Regional Final (Use Angeles) lost to UCLA   Semifinal (Madison) lost to Penn State   West Regional Final (Use Angeles) defeated Washington   West Regional F	1000	<u> </u>		
First Round (Provo) defeated Arizona State   Wisher Regional Semi (Can Diego) lost to Stanford   Life Hallow (Provo) defeated Providence   Wisher Regional Semi (Palo Alto) defeated Arizona   West Regional Semi (Palo Alto) defeated Arizona   West Regional Semi (Palo Alto) defeated Arizona   West Regional Semi (Provo) defeated Arizona   West Regional Semi (Provo) defeated Arizona   West Regional Semi (Provo) defeated Arizona State   Wisher Regional Semi (Provo) defeated Arizona State   Wisher Regional Semi (Provo) defeated Arizona State   Wisher Regional Final (Palo Alto) lost to Stanford   Life Hallow (Provo) defeated Provol Institution   West Regional Final (Palo Alto) defeated UCLA   Wisher Regional Semi (Los Angeles) lost to UCLA   Life Hallow (Provo) defeated Arizona   West Regional Semi (Los Angeles) defeated UCLA   Wisher Regional Final (Los Angeles) defeated UCLA   Wisher Regional Semi (Los Angeles) defeated UCLA   Wisher Regional Final (Los Angeles) defeated Wisher Regional Final (Los Angeles) defeated UCLA   Wisher Regional Final (Los Angeles) def	1902			
West Regional Semi (San Diego) lost to Stanford   L   14-16, 15-4, 12-15, 4-15	1983	<u> </u>		
First Round (Provo) defeated Providence   W   15-3, 15-4, 15-5			L	
West Regional Final (Palo Alto) defeated Arizona   West Regional Final (Palo Alto) lost to Stanford   L 7-15, 15-10, 15-6, 8-15, 16-14	1984	First Round (Provo) lost to San Diego State	L	13-15, 9-15, 11-15
West Regional Final (Plato Alto) lost to Stanford   L   7-15, 15-10, 9-15, 12-15	1985			
First Round (Provo) defeated Washington   West Regional Final (Provo) lost to Stanford   L   12-15, 13-15, 12-15     First Round (Provo) defeated Pepperdine   West Regional Final (Polos) lost to Stanford   L   12-15, 13-15, 12-15     West Regional Final (Palo Alto) lost to Stanford   L   West Regional Semi (Polos Alto) defeated UCLA   West Regional Final (Palo Alto) lost to Stanford   L   9-15, 6-15, 15-11, 4-15     1988		9		
West Regional Semi (Provo) defeated Arizona State   West Regional Final (Provo) lost to Stanford   Land (Provo) defeated Properdine   West Regional Final (Palo Alto) defeated UCLA   West Regional Final (Palo Alto) defeated UCLA   West Regional Final (Palo Alto) lost to Stanford   Land (Provo) defeated Arizona   West Regional Final (Palo Alto) lost to Stanford   Land (Provo) defeated Arizona   West Regional Final (Palo Alto) lost to Stanford   West Regional Final (Palo Alto) lost to Stanford   West Regional Semi (Los Angeles) lost to UCLA   Land (Provo) defeated Arizona   West Regional Semi (Los Angeles) lost to UCLA   Land (Provo) defeated State   Land (Provo) defeated West Regional Semi (Los Angeles) defeated USC   West Regional Final (Los Angeles) defeated USC   West Regional Final (Los Angeles) defeated UCLA   Semifinal (Madison) lost to Penn State   Land (Provo) defeated Mushington   West Regional Final (Los Angeles) defeated UCLA   Semifinal (Madison) lost to Penn State   Land (Provo) defeated Houston   West Regional Semi (Los Angeles) defeated West Regional Final (Univ. Park) lost to Michigan State   Land (Provo) defeated Houston   West Regional Semi (Honolulu) defeated Pacific   Mountain Regional Final (Honolulu) defeated Pacific   Mountain Regional Final (Honolulu) defeated Pacific   Mountain Regional Semi (Univ. Park) defeated Pacific   Regional Semi (Univ. Park) defeated Texa A&M   Last Regional Final (Univ. Park) defeated Feated West Regional Semi (Univ. Park) defeated West Regional Semi (Univ. Park) defeated West Regional Semi (Univ. Park) defeated West Re	1006	•		
West Regional Final (Provo) lost to Stanford   L   12-15, 13-15, 12-15	1900	9		
First Round (Provo) defeated Pepperdine   West Regional Semi (Palo Alto) defeated UCLA   West Regional Final (Palo Alto) defeated VCLA   West Regional Semi (Los Angeles) lost to UCLA   Uril 1, 15-12, 15-15, 15-15   First Round (Provo) lost to UCLA   Uril 1, 15-15, 15-15, 15-15   First Round (Provo) lost to UCLA   Uril 1, 15-16, 15-15, 15-12, 13-15   Uril 1, 15-19   Uril 1, 15-10, 15-15   Uril 1, 15-10, 15-10   Uril 1, 15-10, 15-10, 15-10, 15-10, 15-10, 15-10, 15-10, 15-10, 15-10, 15-10, 15-10, 15-10, 15-10, 15-10, 15-10, 15-10, 15-10, 15-10, 15-10, 15-10, 15-10, 15-10, 15-10, 15-10,		9		
West Regional Final (Palo Alto) lost to Stanford   L   9-15, 6-15, 15-11, 4-15	1987	9		
First Round (Provo) defeated Arizona   West Regional Semi (Los Angeles) lost to UCLA   L   7-15, 7-15, 13-15     First Round (Provo) lost to San Diego State   L   10-15, 18-15, 15-12, 13-15     First Round (Provo) lost to USC   L   7-15, 6-15, 15-1, 13-15     First Round (Provo) defeated Santa Clara   West Regional Final (Los Angeles) defeated USC   West Regional Final (Los Angeles) lost to UCLA   L   5-15, 8-15, 15-13, 13-15     First Round (Provo) defeated Washington State   West Regional Semi (Los Angeles) defeated UCLA   West Regional Semi (Los Angeles) defeated UCLA   West Regional Semi (Los Angeles) defeated UCLA   West Regional Final (Provo) defeated Houston   West Regional Final (Provo) defeated Provol UCLA   Use   West Regional Final (Provo) defeated Washington   West Regional Semi (Honolulu) defeated Provol UCLA   Use   West Regional Final (Univ. Park) defeated Final Vest   West Regional Final (Univ. Park) defeated Final Vest   West Regional Final (Univ. Park) defeated Final Vest   West Regional Final (Univ. Park) defeated Provol Uclas (Provo) defeated Wisconsin   West Regional Semi (Univ. Park) defeated Provol Uclas (Provo) defeated Wisconsin   West Regional Semi (Univ. Park) defeated Provol Uclas (Provo) defeated Wisconsin   West Regional Semi (Univ. Park) defeated Provol Uclas (Provo) defeated Wisconsin   West Regional Semi (Univ. Park) defeated Provol Uclas (Provo) defeated Wisconsin   West Regional Semi (Univ. Park) defeated Mest   West Second Round (Provo) defeated Wisconsin   West Second Round (Provo) defeated Wisconsin   West Second Round (Provo) def		West Regional Semi (Palo Alto) defeated UCLA	W	17-15, 15-4, 11-15, 15-12
West Regional Semi (Los Angeles) lost to UCLA		9		
1990	1988			
1991   First Round (Provo) defeated Santa Clara   W   15-4, 15-3, 16-14	1000	· ·		
First Round (Provo) defeated Santa Clara   West Regional Semi (Los Angeles) defeated USC   West Regional Final (Los Angeles) lost to UCLA   L   5-15, 8-15, 9-15		9		
West Regional Semi (Los Angeles) defeated USC   West Regional Final (Los Angeles) lost to UCLA   L 5-15, 8-15, 9-15				
First Round (Bye)   Second Round (Provo) defeated Washington State   West Regional Semi (Los Angeles) defeated Arizona   West Regional Final (Los Angeles) defeated UCLA   West Regional Final (Madison) lost to Penn State   Left 13-15, 15-6, 14-16, 12-15     First Round (Bye)   Second Round (Provo) defeated Houston   Second Round (East Lansing) lost to Michigan State   Left 7-15, 9-15, 7-15     First Round (Bye)   Second Round (Provo) defeated Washington   West 7-15, 9-15, 7-15     First Round (Provo) defeated Washington   West 7-15, 8-15, 15-4, 13-15, 15-13     Mountain Regional Semi (Honolulu) lost to Hawai'i   Left 7-15, 8-15, 15-4, 13-15, 15-13     First Round (Bye)   Second Round (Provo) defeated Minnesota   Left 7-15, 15-15, 15-15, 15-15     East Regional Final (Univ. Park) defeated Texas A&M   East Regional Final (Univ. Park) lost to Penn State   Left 7-15, 17-15, 17-15, 13-15, 16-14     Lest Regional Final (Univ. Park) lost to Penn State   Left 7-15, 15-15, 15-15, 15-15, 15-15, 15-15, 15-15, 15-15, 15-15, 15-15, 15-15, 15-15, 15-15, 15-15, 15-15, 15-15, 15-15, 15-15, 15-15, 15-15, 15-15, 15-15, 15-15, 15-15, 15-15, 15-15, 15-15, 15-15, 15-15, 15-15, 15-15, 15-15, 15-15, 15-15, 15-15, 15-15, 15-15, 15-15, 15-15, 15-15, 15-15, 15-15, 15-15, 15-15, 15-15, 15-15, 15-15, 15-15, 15-15, 15-15, 15-15, 15-15, 15-15, 15-15, 15-15, 15-15, 15-15, 15-15, 15-15, 15-15, 15-15, 15-15, 15-15, 15-15, 15-15, 15-15, 15-15, 15-15, 15-15, 15-15, 15-15, 15-15, 15-15, 15-15, 15-15, 15-15, 15-15, 15-15, 15-15, 15-15, 15-15, 15-15, 15-15, 15-15, 15-15, 15-15, 15-15, 15-15, 15-15, 15-15, 15-15, 15-15, 15-15, 15-15, 15-15, 15-15, 15-15, 15-15, 15-15, 15-15, 15-15, 15-15, 15-15, 15-15, 15-15, 15-15, 15-15, 15-15, 15-15, 15-15, 15-15, 15-15, 15-15, 15-15, 15-15, 15-15, 15-15, 15-15, 15-1				
Second Round (Provo) defeated Washington State   West Regional Semi (Los Angeles) defeated Arizona   West Regional Final (Los Angeles) defeated UCLA   West Regional (Madison) lost to Penn State   Lest 13-15, 15-6, 14-16, 12-15     1994   First Round (Bye)   Second Round (Provo) defeated Houston   West 15-5, 15-10, 15-8     1995   First Round (Bye)   Second Round (East Lansing) lost to Michigan State   Lest 15-7, 8-15, 15-8, 15-7     1996   First Round (Bye)   Second Round (Provo) defeated Washington   West 15-7, 8-15, 15-8, 15-7     1997   Mountain Regional Final (Honolulu) defeated Pacific   Mountain Regional Final (Honolulu) lost to Hawai'i   Lest Regional Final (Univ. Park) defeated Texas A&M   East Regional Final (Univ. Park) defeated Texas A&M   East Regional Final (Univ. Park) defeated Texas A&M   Second Round (Provo) defeated Kansas State   West 15-6, 15-10, 17-15   Second Round (Provo) defeated Kansas State   West 15-6, 15-10, 17-15   Second Round (Provo) defeated Pacific   Central Regional Final (Univ. Park) defeated Pacific   Lest 15-10, 17-15   Second Round (Provo) defeated Wisconsin   West 15-15, 15-15, 15-15   Second Round (Provo) defeated Wisconsin   West 15-15, 15-15   Second Round (Provo) defeated Wisconsin   West 15-15, 15-10, 15-6   Second Round (Provo) defeated Wisconsin   West 15-15, 15-10, 15-6   Second Round (Provo) defeated Wisconsin   West 15-15, 15-10, 15-6   Second Round (Provo) defeated Wisconsin   West 15-15, 15-10, 15-6   Second Round (Provo) defeated Wisconsin   West 15-15, 15-10, 15-6   Second Round (Provo) defeated Wisconsin   West 15-15, 15-10, 15-6   Second Round (Provo) defeated West 15-15, 15-15, 15-15, 15-15, 15-15			L	5-15, 8-15, 9-15
West Regional Semi (Los Angeles) defeated Arizona         W         15-8, 11-15, 15-9, 15-8           West Regional Final (Los Angeles) defeated UCLA         W         16-14, 17-15, 15-11           Semifinal (Madison) lost to Penn State         L         13-15, 15-6, 14-16, 12-15           1994         First Round (Bye)         Second Round (Provo) defeated Houston         W         15-5, 15-10, 5-15, 4-15, 10-15           1995         First Round (Bye)         W         15-5, 15-10, 15-8	1993		147	15.0 15.11 15.4
West Regional Final (Los Angeles) defeated UCLA         W         16-14, 17-15, 15-11           1994         First Round (Bye)         L         13-15, 15-6, 14-16, 12-15           1995         First Round (Provo) lost to Arizona         L         15-10, 5-15, 4-15, 10-15           1996         First Round (Provo) defeated Houston         W         15-5, 15-10, 15-8           Second Round (East Lansing) lost to Michigan State         L         7-15, 9-15, 7-15           1996         First Round (Bye)         V         15-7, 8-15, 15-8, 15-7           Second Round (Provo) defeated Washington Mountain Regional Semi (Honolulu) defeated Pacific Mountain Regional Final (Honolulu) lost to Hawai'i         W         15-7, 8-15, 15-8, 15-7           1997         First Round (Bye)         W         15-8, 15-9, 15-11           1998         First Round (Provo) defeated Minnesota East Regional Semi (Univ. Park) defeated Texas A&M East Regional Final (Univ. Park) lost to Penn State         L         0-15, 12-15, 10-15           1998         First Round (Provo) defeated Kansas State Central Regional Final (Univ. Park) defeated Pacific Pacific Regional Semi (Univ. Park) defeated Pacific Pacific Regional Semi (Univ. Park) defeated Regional Final Reg		<u> </u>		
Semifinal (Madison) lost to Penn State		· ·		
First Round (Bye)   Second Round (Provo) defeated Houston   Second Round (Provo) defeated Houston   W   15-5, 15-10, 15-8		9		
First Round (Provo) defeated Houston Second Round (East Lansing) lost to Michigan State   L   7-15, 9-15, 7-15	1994			· · · · · · · · · · · · · · · · · · ·
Second Round (East Lansing) lost to Michigan State		Second Round (Provo) lost to Arizona	L	15-10, 5-15, 4-15, 10-15
First Round (Bye)   Second Round (Provo) defeated Washington   Mountain Regional Semi (Honolulu) defeated Pacific   Mountain Regional Final (Honolulu) lost to Hawai'i   L 10-15, 6-15, 15-4, 13-15, 15-13	1995			
Mountain Regional Semi (Honolulu) defeated Pacific Mountain Regional Final (Honolulu) lost to Hawai'i L 10-15, 6-15, 15-4, 13-15, 15-13	1996		L	7-15, 9-15, 7-15
Mountain Regional Final (Honolulu) lost to Hawai'i				
First Round (Bye)   Second Round (Provo) defeated Minnesota   W   15-8, 15-9, 15-11     East Regional Semi (Univ. Park) defeated Texas A&M   East Regional Final (Univ. Park) lost to Penn State   L   0-15, 12-15, 10-15     1998		9		
East Regional Semi (Univ. Park) defeated Texas A&M   East Regional Final (Univ. Park) lost to Penn State   L   0-15, 12-15, 10-15	1997	9	L	10-15, 6-15, 6-15
East Regional Final (Univ. Park) lost to Penn State				15-8, 15-9, 15-11
1998         First Round (Provo) defeated Coastal Carolina         W         15-1, 15-7, 15-3           Second Round (Provo) defeated Kansas State         W         15-6, 15-10, 17-15           Central Regional Semi (Univ. Park) defeated Pacific         W         15-7, 15-5, 12-15, 16-14           Central Regional Final (Univ. Park) lost to Penn State         L         16-18, 2-15, 10-15           1999         First Round (Provo) defeated Princeton         W         15-5, 15-5, 15-5           Second Round (Provo) defeated Wisconsin         W         6-15, 15-10, 15-4, 15-9           Midwest Regional Semi (Stockton) lost to Florida         L         12-15, 8-15, 10-15           2000         First Round (Provo) defeated Hofstra         W         15-3, 15-10, 15-6           Second Round (Provo) defeated Utah State         W         15-9, 15-10, 15-10           Central Regional Semi (Lincoln) lost to Arizona         L         6-15, 6-15, 9-15           2001         First Round (Salt Lake City) lost to Utah State         L         26-30, 31-29, 23-30, 30-27, 14-16           2003         First Round (Honolulu) defeated New Mexico State         W         30-17, 30-17, 30-27           Second Round (Los Angeles) lost to Pepperdine         L         24-30, 28-30, 32-24, 29-30           2005         First Round (Los Angeles) defeated UC Santa Barbara         W <td< td=""><td></td><td>9</td><td></td><td></td></td<>		9		
Second Round (Provo) defeated Kansas State   W   15-6, 15-10, 17-15	1000	9		
Central Regional Semi (Univ. Park) defeated Pacific Central Regional Final (Univ. Park) lost to Penn State   L   16-18, 2-15, 10-15	1990			
Central Regional Final (Univ. Park) lost to Penn State   L   16-18, 2-15, 10-15				
Second Round (Provo) defeated Wisconsin   W   6-15, 15-10, 15-4, 15-9     Midwest Regional Semi (Stockton) lost to Florida   L   12-15, 8-15, 10-15     2000   First Round (Provo) defeated Hofstra   W   15-3, 15-10, 15-6     Second Round (Provo) defeated Utah State   W   15-9, 15-10, 15-10     Central Regional Semi (Lincoln) lost to Arizona   L   6-15, 6-15, 9-15     2001   First Round (Salt Lake City) lost to Utah State   L   26-30, 31-29, 23-30, 30-27, 14-16     2003   First Round (Honolulu) defeated New Mexico State   W   30-17, 30-17, 30-27     Second Round (Honolulu) lost to Hawai`i   L   19-30, 23-30, 22-30     2005   First Round (Los Angeles) lost to Pepperdine   L   24-30, 28-30, 32-24, 29-30     2006   First Round (Los Angeles) defeated UC Santa Barbara   Second Round (Los Angeles) lost to USC   L   25-30, 37-39, 19-30     2007   First Round (Seattle) defeated Ole Miss   W   30-27, 30-21, 30-24				
Midwest Regional Semi (Stockton) lost to Florida	1999	First Round (Provo) defeated Princeton	W	15-5, 15-5, 15-5
2000         First Round (Provo) defeated Hofstra Second Round (Provo) defeated Utah State Central Regional Semi (Lincoln) lost to Arizona         W         15-3, 15-10, 15-10           2001         First Round (Salt Lake City) lost to Utah State         L         6-15, 6-15, 9-15           2003         First Round (Honolulu) defeated New Mexico State Second Round (Honolulu) lost to Hawai`i         W         30-17, 30-17, 30-27           2005         First Round (Los Angeles) lost to Pepperdine First Round (Los Angeles) defeated UC Santa Barbara Second Round (Los Angeles) lost to USC         L         24-30, 28-30, 32-24, 29-30           2006         First Round (Los Angeles) lost to USC         L         25-30, 37-39, 19-30           2007         First Round (Seattle) defeated Ole Miss         W         30-27, 30-21, 30-24				6-15, 15-10, 15-4, 15-9
Second Round (Provo) defeated Utah State   W   15-9, 15-10, 15-10	0000	9		
Central Regional Semi (Lincoln) lost to Arizona   L   26-30, 31-29, 23-30, 30-27, 14-16	2000			
2001       First Round (Salt Lake City) lost to Utah State       L       26-30, 31-29, 23-30, 30-27, 14-16         2003       First Round (Honolulu) defeated New Mexico State       W       30-17, 30-17, 30-27         Second Round (Honolulu) lost to Hawai`i       L       19-30, 23-30, 22-30         2005       First Round (Los Angeles) lost to Pepperdine       L       24-30, 28-30, 32-24, 29-30         2006       First Round (Los Angeles) defeated UC Santa Barbara Second Round (Los Angeles) lost to USC       L       25-30, 37-39, 19-30         2007       First Round (Seattle) defeated Ole Miss       W       30-27, 30-21, 30-24				
2003       First Round (Honolulu) defeated New Mexico State Second Round (Honolulu) lost to Hawai`i       W       30-17, 30-17, 30-27         2005       First Round (Los Angeles) lost to Pepperdine       L       24-30, 28-30, 32-24, 29-30         2006       First Round (Los Angeles) defeated UC Santa Barbara Second Round (Los Angeles) lost to USC       W       27-30, 30-32, 30-27, 30-21, 15-12         2007       First Round (Seattle) defeated Ole Miss       W       30-27, 30-21, 30-24	2001			
Second Round (Honolulu) lost to Hawai`i L 19-30, 23-30, 22-30  Pirst Round (Los Angeles) lost to Pepperdine L 24-30, 28-30, 32-24, 29-30  First Round (Los Angeles) defeated UC Santa Barbara Second Round (Los Angeles) lost to USC L 25-30, 37-39, 19-30  Pirst Round (Seattle) defeated Ole Miss W 30-27, 30-21, 30-24				
2006       First Round (Los Angeles) defeated UC Santa Barbara Second Round (Los Angeles) lost to USC       W       27-30, 30-32, 30-27, 30-21, 15-12         2007       First Round (Seattle) defeated Ole Miss       W       30-27, 30-21, 30-24			L	
Second Round (Los Angeles) lost to USC         L         25-30, 37-39, 19-30           2007         First Round (Seattle) defeated Ole Miss         W         30-27, 30-21, 30-24				
2007 First Round (Seattle) defeated Ole Miss W 30-27, 30-21, 30-24	2006			
	2007	9 1		
	2007			

#### **ALL-TIME NCAA LISTS**

#### **Most Appearances**

1st T - (27) Penn State, Stanford

3rd T - (26) UCSB, Hawaii, Nebraska, UCLA

7th - (25) USC

8th T - (24) BYU, Pacific, Texas

#### **Most NCAA Victories**

1. Stanford (84-21)

2. Nebraska (72-22)

3. UCLA (69-23)

4. Hawai'i (62-23)

5. USC (54-21)

6. Penn State (50-25)

7. Texas (48-22)

T8. Florida (47-17)

T8. Long Beach State (47-19)

10. Pacific (46-24)

11. BYU (30-23)

12. Wisconsin (29-16)

#### **BYU Record by Round**

#### First Round

14-5 (not including five byes)

#### Second Round

7-4

#### **Regional Semifinals**

8-6

#### **Regional Finals**

1-7

#### **Championship Semifinals**

0-1

#### Championship Match

0-0

#### Overall NCAA Record

30-23

## BYU's Top National Finishes Best NCAA Finish

1993 — Final Four, National Semifinal Match, Tie for Third

#### **Best AIAW Finish**

1972 — National Championship Match, Second Place

#### **BYU NCAA All-Tournament**

NINA PUIKKONEN 1998 Central Regional

KORIE ROGERS 1998 Central Regional 1997 East Regional

AMY STEELE GANT 1997 East Regional 1996 Mountain Regional

TUMUA MATU'U 1993 West Regional

CHARLENE JOHNSON 1993 Championship Regional 1993 West Regional 1992 West Regional

DYLANN DUNCAN 1988 West Regional 1987 West Regional 1986 West Regional

MARILIISA SALMI 1987 West Regional 1986 West Regional

SARI VIRTANEN 1986 West Regional

JILL SANDERS PLUMB 1987 West Regional 1985 West Regional

RAELYN HOGLUND 1983 West Regional

LISA MOTES CONNOLLY 1981 SW Regional

#### **NCAA's or Bust**

BYU is tied for eighth in all-time appearances with its 24th selection this season and is 11th all-time in NCAA Tournament victories with a 30-23 record, including two wins this season. Prior to this year, BYU's last appearance in the NCAA Tournament was last season when the Cougars defeated UC Santa Barbara in the first round before losing to fifth-seeded USC in the second round in Los Angeles.

The Cougars have advanced to the second round in 19 of their 24 appearances, with a 14-5 first-round record and five automatic byes. The Cougars have now made 15 Sweet Sixteen appearances in their 24 bids while advancing to the round of 16 this year for the first time since 2000.

BYU vs	
Middle Tenness Overall NCAA	see St. — —
Penn State Overall NCAA	4-5 0-3
Michigan Overall NCAA	0-1 —

BYU has advanced to eight Elite Eight Regional Finals. The Cougars' top finish in the NCAA Tournament came in 1993 when BYU advanced to the NCAA Final Four before losing in the national semifinals to Penn State.

#### **Following the Cougars**

The BYU women's volleyball team will be playing Middle Tennessee State in the Regional Semifinals of the NCAA Women's Volleyball Championship on Friday at 5 p.m. ET at Penn State University. Should BYU win, the Cougars will advance to a Regional Finals matchup on Saturday at 6:30 p.m. ET against either Michigan or No. 1 and third-seeded Penn State. The information below is to assist fans in following the Cougars.

#### Tickets

Tickets for the NCAA Regional Volleyball matches, hosted by Penn State, are on sale now. Visit Penn State's website at www.gopsusports.com for pricing and ordering information.

#### All-Access/GameTracker

All-Access and GameTracker will be provided for all matches. Visit the BYU women's volleyball schedule page at www.byucougars.com to find links to both options.

#### **BYU Radio**

BYU Radio broadcast plans have not yet been announced.

#### **Additional Information**

For additional information about the tournament being hosted by the Nittany Lions, visit Penn State's website at www.gospusports.com.

# No. 6 Washington

Saturday, Dec. 1 @ Washington BYU 3-2 (30-28, 28-30, 25-30, 30-22, 15-13)

#### Upset Sends BYU Into Round of 16

SEATTLE (Dec. 1, 2007) – For the first time since 2000, the BYU women's volleyball team is headed to the NCAA Tournament Regional Semifinals after a stunning five-game upset of No. 6 Washington. The 30-28, 28-30, 25-30, 30-22, 15-13 Cougar win was just the second loss of the year for the Huskies on their home floor as Washington became the highest-seeded team to lose in this year's tournament.

"Beating Washington at home is a tremendous accomplishment," said BYU head coach Jason Watson. "We're as proud of our team as we've ever been. We were patient and composed when we could've let Washington get away from us."

Junior middle blocker Rachel Dyer led the way for BYU with a careerhigh 22 kills on .625 hitting to go along with six blocks. Senior Chelsea Goodman recorded yet another double-double, her 23rd of the season and 57th of her career, with 16 kills and 20 digs, the third time this year she has posted at least 20 digs. Three other Cougars tallied double-digit kills as Erica Lott (17), Ashton Hansen (13) and Bryn Porter (10) reached double figures. Hansen led the Cougars with a .706 attack percentage and six blocks.

The Cougars began slow in game one as they fought to find their place against the nation's sixth-ranked team. Down 18-13, BYU began to make a run, scoring four straight including back-to-back aces from Dyer to get to within one point. BYU continued to pressure Washington, eventually earning a 25-22 lead late in the game. The Huskies battled back to tie the game at 26-26, but three straight Cougar points gave BYU three game-point opportunities at 29-26. After losing the first two, the Cougars got the one that counted the most as Annie Pinegar sent a dig over that net that fell for a kill.

After an early battle in game two, the Cougars took a 7-5 lead on three straight points. Despite continued pressure by the Huskies, BYU soon had the lead up to five points at 21-16. But the Huskies responded to the BYU advance, scoring eight of the next 10 points to take their first lead since 5-4 at 24-23. From there, the two teams battled down the stretch with neither able to gain more than a one-point lead until three straight Husky scores gave them game point at 29-27. Hansen saved the first for BYU, but Washington got a kill on the next ball to take game two 30-28.

Washington came out fast and furious in game three, running up an early 5-1 lead before the Cougars called timeout. BYU scored three of the next four points out of the break but were thwarted in their comeback bid by a 5-0 Washington run leading to a 12-5 Husky lead. The advantage continued to grow for the home team until it became a 22-11 lead. The Cougars began to find life at that point, getting two kills and an ace from Goodman during a 10-3 run that cut the deficit to just four points at 25-21. But the early Husky lead proved insurmountable for BYU despite the late push as Washington got the 30-25 win.

With their backs against the wall, the Cougars came out fighting in game four, jumping out to an 8-5 lead. Three straight Husky scores knotted the score, but Lott responded with three consecutive winners of her own followed by a solo block to put BYU up 12-8. A Husky attack error kept the BYU run alive, and the Cougars soon found themselves with a 16-9 lead. A 4-0 Washington run allowed the Huskies to climb back in the game momentarily, but a .484 BYU attack percentage was too much for the Huskies as the Cougars powered to the 30-22 win.

For the third time in the last four matches, BYU found itself playing a fifth game for all the marbles. Washington scored three of the first four points, but the Cougars battled back with a 4-1 run to go up 5-4. The two teams fought tooth and nail as the lead see-sawed back and forth until BYU scored four straight points to go up 12-9. A raucous crowd tried to swing the momentum back in Washington's favor in the final stages, and the Huskies responded accordingly with back-to-back scores to cut the lead to just one point at 12-11. But Dyer came up big for the Cougars with back-to-back kills on the slide to give BYU match point at 14-12. A Cougar net call on the first point left BYU with just one more chance, but Goodman came flying in with a kill to give the Cougars a 15-13 win.

Volleyball Box Score BYU Cougars vs #6 Washington (Dec 01, 2007 at Seattle, Wash.)

##	BYU Cougars	GP	K	E	TA	PCT	A	SA	SE	RE	DIG	BS	BA	BE	BHE	PTS
1	GOODMAN, Chelsea	5	16	10	42	.143	1	1	2	0	20	0	3	0	0	18.5
4	HANSEN, Ashton	5	13	1	17	.706	2	0	0	0	0	0	6	0	0	16.0
10	LOTT, Erica	5	17	7	33	.303	0	0	1	2	12	1	2	1	0	19.0
13	PORTER, Bryn	5	10	6	33	.121	1	2	3	2	2	0	2	0	0	13.0
15	SCHLAUDER, Amy	5	2	0	4	.500	71	0	0	0	5	0	6	4	3	5.0
44	DYER, Rachel	5	22	2	32	.625	2	2	3	0	3	0	6	1	0	27.0
11	PINEGAR, Annie	5	1	0	2	.500	0	1	0	3	15	0	0	0	0	2.0
16	LAU, Stephanie	1	0	0	0	.000	0	0	0	0	0	0	0	0	0	0.0
	Totals	5	81	26	163	.337	77	6	9	7	57	1	25	6	3	100.
	TEAM ATTACK PER GAME															
		Gam	e	K	E	TA	Pct									
		1		18	7	36	.306									

4	18	2	32	.50
5	10	2	19	.42
TOTAL	TEAM	BLC	OCKS: 13.5	

GAME SCORES	1	2	3	4	5	TEAM RECORDS
BYU Cougars	30	28	25	30	15	23-7
Washington	28	30	30	22	13	27-4

##	Washington	GP	K	E	TA	PCT	Α	SA	SE	RE	DIG	BS	BA	BE	BHE	PTS
1	Mussie, Stevie	5	35	10	62	.403	0	2	3	2	7	0	0	0	0	37.0
2	Deesing, Alesha	5	7	2	19	.263	0	0	0	0	0	1	2	1	0	9.0
9	Morrison, Christal	5	14	6	49	.163	1	3	0	2	13	2	3	1	0	20.5
12	McAfee, Megan	5	0	0	0	.000	0	0	2	1	4	0	0	0	0	0.0
14	Hagglund, Jenna	5	2	1	5	.200	70	2	0	0	8	0	1	0	1	4.5
24	Swarbrick, Jessica	5	13	3	23	.435	2	0	0	0	1	1	2	2	0	15.0
5	Carlson, Kindra	2	3	1	6	.333	0	0	0	0	0	0	0	0	0	3.0
7	Miyashiro, Tamari	5	0	0	0	.000	2	0	1	0	13	0	0	0	0	0.0
8	Aratani, Ashley	5	0	0	0	.000	0	0	2	0	0	0	0	0	0	0.0
10	Perry, Becky	4	4	6	18	111	0	0	0	1	2	0	0	0	0	4.0
	Totals	5	78	20	182	260	75	7	8	6	48	4	8	4	1	93.0

TEAM A	ATTAC	K PE	R GAME	
Game	K	E	TA	Pct
1	16	5	32	.344
2	16	6	39	.256
3	19	6	46	.283
4	18	8	41	.244
5	0	4	2.4	208

TOTAL TEAM BLOCKS: 8.0

Site: Seattle, Wash. (Bank of America) Date: Dec 01, 2007 Attend: 2471 Time: 2:32 Referees: Kevin Cull, Margie Ray

# **Ole Miss**

#### Friday, Nov. 30 @ Washington BYU 3-0 (30-27, 30-21, 30-24)

#### **Cougars Cruise Into Second Round**

SEATTLE (Nov. 30, 2007) – The BYU women's volleyball team opened up the 2007 NCAA Tournament with a 30-27, 30-21, 30-24 sweep of Ole Miss in the first round, its 12th three-game win of the season.

"I thought we definitely got better as the match progressed," said BYU head coach Jason Watson. "We were able to identify some things during the match that needed to be upgraded and responded accordingly."

In recording their first NCAA sweep since 2003, the Cougars (22-7) advanced to the second round for the second straight year and play Saturday at 6 p.m. PT against the winner of the evening match between sixth-seeded Washington and Missouri.

"We felt a lot more comfortable having been here the last three years," said Watson. "We know better what to expect and how to prepare. The challenge tomorrow is to build on what we did tonight."

Senior Chelsea Goodman recorded her 22nd double-double of the year and 56th of her career with 17 kills and 13 digs, leading the way for BYU in both categories. Senior Erica Lott also posted double-digit kills with 13 while Ashton Hansen tallied nine blocks to lead the Cougar defense. BYU setter Amy Schlauder helped the Cougars record a .321 hitting percentage and improve to 12-0 on the year when attacking over .300.

Hansen got BYU off to a fast start with a kill on the first serve as the Cougars scored the first eight points of game one. Goodman's serving run included two aces and three kills from Lott until Ole Miss finally got on the board at 8-1. The Cougars continued to apply pressure to earn a 13-6 lead, however, an Ole Miss run got the Rebels to within two points at 13-11, prompting a BYU timeout. Back-to-back Cougar scores out of the break swung the momentum in BYU's favor, and the advantage quickly grew to 27-20. But the Rebels scored six of the next seven points to once again cut the lead to two points at 28-26 and prompt another Cougar timeout. Goodman came out of the break with her seventh kill of the game to give BYU game point at 29-26, and Lott put it away at 30-27.

The Cougar defense was responsible for three of the first five points of game two as BYU put up three blocks while jumping out to a 4-1 lead. However, Ole Miss was ready for the Cougar attack this time and fought back to within one at 6-5. Lott put down a winner to maintain the BYU lead, but the Rebels stayed close until finally taking their first lead of the match at 17-16 in game two. Three straight Cougar points put BYU back in front at 19-17, and the Cougars cruised after a 20-20 tie, scoring 10 of the last 11 points in the game to take a 30-21 win.

Game three was a battle from the start as the Cougars pushed for the sweep and Ole Miss fought to keep its season alive. BYU was the first to earn more than a two-point lead with a 4-0 run to go up 16-11 thanks in part to two service aces by Annie Pinegar. Ole Miss got back to within two points at 17-15, but Bryn Porter stopped the Rebel advance with a cross-court kill on the next ball. The Rebels stayed close, but the Cougars kept their composure and weathered the Ole Miss attack, posting the 30-24 win.

Volleyball Box Score Ole Miss vs BYU Cougars (Nov 30, 2007 at Seattle, Wash.)

##	Ole Miss	GP	K	E	TA	PCT	A	SA	SE	RE	DIG	BS	BA	BE	BHE	PTS
1	Jackie Jones	2	1	6	10	500	0	0	0	2	4	0	1	0	0	1.5
4	Allison Weber	3	0	0	0	.000	0	1	0	0	3	0	0	0	0	1.0
5	Rachel Kieckhaefer	3	5	2	15	.200	33	1	0	0	10	0	1	0	2	6.5
10	Emily Jones	3	5	5	17	.000	0	0	0	0	1	0	1	0	0	5.5
13	Caitlin Weiss	2	6	6	18	.000	0	1	1	0	3	0	0	0	0	7.0
20	Lauren Moffett	3	9	2	21	.333	0	2	1	0	1	4	3	1	0	16.5
3	Miranda Kitts	1	1	0	2	.500	0	0	0	0	0	0	0	0	0	1.0
6	Nicole Mahan	3	4	0	8	.500	1	0	1	0	1	0	0	0	0	4.0
8	Emily Kvitle	1	0	0	0	.000	0	0	1	0	2	0	0	0	0	0.0
11	Caitlin Keefe	3	1	2	5	200	0	0	0	0	0	0	0	0	0	1.0
12	Katie Kramer	3	14	5	35	.257	0	0	0	1	0	0	2	0	0	15.0
15	Tara Langley	3	0	0	0	.000	7	0	1	3	15	0	0	0	0	0.0
	TEAM									1						
	Totals	3	46	28	131	.137	41	5	5	7	40	4	8	1	2	59.0

TEAM A	ATTAC	K PE	R GAME	
Game	K	E	TA	Pct
1	17	6	43	.256
2	12	15	43	070
3	17	7	45	.222

TEAM RECORDS

#### TOTAL TEAM BLOCKS: 8.0

BYU	Cougars	30	30	30	22-7											
##	BYU Cougars	GP	K	Е	TA	PCT	A	SA	SE	RE	DIG	BS	BA	BE	BHE	PTS
1	GOODMAN, Chelsea	3	17	2	31	.484	1	2	3	2	13	1	3	1	0	21.5
4	HANSEN, Ashton	3	6	1	7	.714	2	0	0	1	0	1	8	0	0	11.0
10	LOTT, Erica	3	13	3	26	.385	1	1	2	0	9	0	3	0	0	15.5
13	PORTER, Bryn	3	7	2	23	.217	0	2	0	0	7	0	3	0	0	10.5
15	SCHLAUDER, Amy	3	1	1	3	.000	38	0	0	1	7	0	0	0	1	1.0
	DIFFE D 1 1			_			_	_	_	_		_		_	_	

3 48	14	106	.321	45 7
TEAM .	ATTAC	K PEF	R GAME	
Game	K	E	TA	Pct
1	18	4	39	.359
2	12	6	32	.188
3	18	4	35	.400

TOTAL TEAM BLOCKS: 11.0

Site: Seattle, Wash. (Bank of America)
Date: Nov 30, 2007 Attend: 800 Time: 1:34
Referees: Kevin Cull, Margie Ray

GAME SCORES

PINEGAR, Annie

#### **2007 QUICK FACTS**

#### UNIVERSITY INFORMATION

Location	Provo, Utah 84602
Elevation	4,553 feet
Enrollment	33,278 (Daytime)
Founded	October 15, 1875
Owned Church of Jesus Chi	rist of Latter-day Saints
Nickname	Cougars
Mascot	Cosmo
ColorsDar	rk blue, white and tan
Conference	Mountain West
Arena Smith Fieldhou	ase (5,000) wood floor
BYU President Cecil O. Sa	muelson (Utah, 1970)
Athletics DirectorTom	Holmoe (BYU, 1983)

#### **VOLLEYBALL INFORMATION**

Head Coach Jason Watson (BYU, 1995)
Office Phone
Assistant Coaches Brooke Huebner (SJSU, 1998)
Brent Aldridge (USD, 1992)
Watson Record at BYU:73-17 (.811), 3rd year
Watson Career Record
BYU's All-Time Record: 1,016-281-5 (.782)
2006 Record
2006 MWC Record
2006 NCAA Second Round
2006 Final Ranking
Starters Returning/Lost6/2
Letterwinners Returning/Lost11/2
Other Players Returning/Lost2/1
Newcomers5

#### ATHLETIC COMMUNICATIONS

Primary Volleyball Contact Jen Connery
Phone
Cell
E-mail wvolleyball_sid@byu.edu
Secondary Volleyball Contact Brett Pyne
Phone
Fax
E-mailbrett_pyne@byu.edu
Homepagewww.byucougars.com
Pressrow Phone 801-422-0358
Mailing AddressBYU Athletic Communications
30 Smith Fieldhouse

Provo, Utah 84602

#### **Weekly Notes:**

#### NCAA First and Second Rounds In Review:

The Cougars advanced to the Regional Semifinals for the first time since 2000 with a first-round sweep of Ole Miss (30-27, 30-21, 30-24) and a five-game upset of sixth-seeded Washington (30-28, 28-30, 25-30, 30-22, 15-13) on the Huskies' home foor. Senior Chelsea Goodman recorded double-doubles in both matches while junior Rachel Dyer led a balanced Cougar attack with a career-high 22 kills against Washington. BYU hit .331 in the weekend, bolstered by a .708 mark from sophomore Ashton Hansen.

#### **MWC Player of the Week - Erica Lott**

After twisting her ankle at UNLV in the semifinals of the MWC Tournament, senior rightside hitter Erica Lott came up big for the Cougars in the first and second rounds of the NCAA Tournament. She posted 13 kills on .385 hitting in a first-round sweep of Ole Miss while coming one dig away from a double-double with nine digs. Against No. 6 Washington, she tallied 17 kills on .303 hitting with 12 digs. She came up big for BYU in a must-win game four as she posted three straight kills and a solo block to give BYU an early lead it would ride to a 30-22 win. On the week, Lott averaged 3.75 kills on .339 hitting to go along with 2.62 digs per game.

#### **Winning With Watson**

BYU head coach Jason Watson has compiled an impressive 73-17 (.811) record in his three seasons at the BYU helm, including a 39-9 mark in the Mountain West Conference. Watson coached his team to the league title in 2005 while earning Coach of the Year honors and has led BYU to three straight NCAA Tournament berths. After a three-year absence prior to his hiring, Watson's teams have been ranked in 33 of 45 weekly AVCA Top 25 Coaches Polls, including a No. 9 ranking this season, the program's highest since 1999.

#### The Nation's Best ...

The Cougars' 1,016-281-5 all-time record entering the week makes them one of the best teams in the nation, ranking fourth in all-time wins through Saturday's matches. UCLA tops the list with 1,059 victories while Missouri State and Nebraska are tied for second with 1,028 wins each. The top 10 is rounded out by Long Beach St. (1,000), Penn State (972), Hawai'i (962), Texas (936), Minnesota (917) and Texas-Arlington (914).

#### **BYU Reaches 1,000-Victory Mark**

The BYU women's volleyball team celebrated a significant milestone on Sept. 15 as the Cougars became just the fourth program in NCAA volleyball history to record 1,000 wins. BYU's landmark 1,000th victory, which came at San Diego State, puts the Cougars in elite company with UCLA, Nebraska and Missouri State as the only programs to reach the 1,000-win mark. In the world of collegiate volleyball, few schools have a volleyball tradition as successful as the history of the sport at BYU, whose all-time record is now 1,014-281-5 (.782). In the 38 seasons of its recorded history prior to this year, the Cougars have only suffered one losing season and have won 20 or more matches in 31 of the past 33 seasons.

#### **Measure of Success**

The Cougars will be looking to keep several streaks alive this week as BYU is 12-0 when winning the first two games and 13-0 when attacking over .300. BYU is 21-1 when outperforming its opponents in kills, 21-2 when besting foes in hitting percentage and 14-1 when posting more aces.

#### TIMES LED (inclding ties)

#### KILLS

Goodman - 21 Lott - 6 Dyer - 5 Porter - 2

#### **ATTEMPTS**

Goodman - 27 Lott - 2 Porter - 1

#### ATTACK %

Dyer - 12 Hansen - 10 Goodman - 6 Measom - 1 Porter - 1aaa

#### ASSISTS

Schlauder - 18 Rogers - 12

#### DIGS

Pinegar - 17 Goodman - 9 Lott - 3 Judkins - 1 Porter - 1

#### **TOTAL BLOCKS**

Dyer - 16 Hansen - 15 Lott - 3 Measom - 3 Goodman - 2 Porter - 1 Rogers - 1 Schlauder - 1

#### **RECORD WHEN...**

(including ties)

#### LED IN KILLS BY

Goodman14-5
Lott 6-0
Dyer4-1
Porter

#### LED IN ATTEMPTS BY

Goodman20-7
Lott
Porter

#### LED IN ATTACK % BY

Dyer	0-2
Hansen	-3
Goodman4	-2
Measom 1	-0
n	

#### LED IN ASSISTS BY

Schlauder				.15-3
Rogers				.8-4

#### **LED IN DIGS BY**

1 III egai
Goodman8-1
Lott
Judkins 1-0
Porter

#### **LED IN BLOCKS BY**

# AVCA/CSTV Top 25 Coaches Poll: Poll #15: Dec. 3

Rk.	School	Votes	Rec.	Prev.
1	Penn State (37)	1469	30-2	1
2	Nebraska (17)	1449	29-1	2
3	Texas (5)	1381	26-3	3
4	Stanford (1)	1341	29-2	4
5	Southern California	1257	27-4	5
6	California	1191	24-7	7
7	Florida	1110	29-2	10
8	UCLA	1028	22-10	12
9	Oregon	1009	22-10	13
10	Washington	895	27-4	6
11	Cal Poly	857	23-7	17
12	Wisconsin	773	26-5	8
13	St. John's	680	33-3	18
14	Kansas State	657	23-9	11
15	Hawai'i	588	27-6	9
16	Middle Tennessee	520	35-2	NR
17	BYU	475	23-7	NR
18	Iowa State	458	19-13	NR
19	Michigan	347	24-10	NR
20	New Mexico State	292	26-6	14
21	Clemson	275	29-4	20
22	Dayton	255	33-2	15
23	San Diego	243	21-8	16
24	Michigan State	193	21-13	NR
25	Long Beach State	180	26-7	25

Others Receiving Votes: Duke 121; Oklahoma 120; Ohio 116; Colorado State 72; Purdue 38; Louisiana State 32; Louisville 26; Wichita State 19; Nevada-Las Vegas 15; Sacramento State 4.

Dropped out: Ohio (19); Colorado State (21); Duke (22); Oklahoma (23); Louisville (24)

#### Cougars in the Polls

Date	AVCA	VB Mag
Preseason	17	20
Aug. 27	15	15
Sept. 3	9	9
Sept. 10	12	11
Sept. 17	17	14
Sept. 24	23	18
Oct. 1	23	19
Oct. 8	RV	NR
Oct. 15	RV	NR
Oct. 22	NR	NR
Oct. 29	NR	NR
Nov. 5	NR	NR
Nov. 12	RV	NR
Nov. 19	RV	NR
Nov. 26	RV	RV
Dec. 3	17	TBD

## MWC in the RPI (As of Nov. 16)

Team	Ranking
UNLV	13
Colorado State	16
BYU	22
Utah	54
New Mexico	55
TCU	66
San Diego State	114
Wyoming	127
Air Force	246

#### **Comeback Kids**

BYU has played nine five-game matches this season, going 7-2 in those matches after defeating No. 6 Washington in five games in the second round of the NCAA Tournament. Three of BYU's last four matches have gone the distance. Before losing to Colorado State in five games on Sept. 22, the Cougars had won four straight matches when forcing a fifth game after being down including at Weber State (down 1-2), at San Diego State (down 0-2) and at Iowa (down 0-2) this season and against UC Santa Barbara (down 0-2) in the 2006 NCAA Tournament first round. BYU is now 17-4 in five-game matches under head coach Jason Watson.

#### **Double the Fun**

With 57 career double-doubles to date, Chelsea Goodman has set the Mountain West Conference record in that category, surpassing Wyoming's Michele Rauter, who had 47 from 2000-03. Goodman has recorded 23 double-doubles this season, including one in 15 of the last 16 matches, after posting an MWC-leading 18 double-doubles last year out of 29 matches in which she played. BYU's Erica Lott also appears on the active list with 29 double-doubles in her Cougar career, including 12 so far in 2007.

#### **BYU In the Polls**

The Cougars jumped back into the AVCA Top 25 Coaches Poll this week at at No. 17 after their upset of No. 6 Washington in the second round of the NCAA Tournament. BYU began this season ranked No. 17 and has been ranked as high as No. 9 this year. BYU has a rich history of rankings in the AVCA Top 25 Poll. Among NCAA Division I programs entering the 2007 season, the Cougars are 10th all-time in total number of weeks ranked (279) and 11th in weeks ranked in the top 10 (122) and weeks ranked No. 1 (4). The Cougars have also traditionally finished strong, coming in 10th all-time in both weeks ranked in the final poll (20) and weeks ranked in the top five to end the year (3) and tied for sixth in weeks ranked No. 1 in the final poll (1).

#### **Rivals in the Rankings**

Four Cougar opponents appear in the most recent rankings. Wisconsin, whom the Cougars defeated in the Molten Classic, is ranked No. 12 while Stanford comes in at No. 4 and Cal Poly is No. 11 this week (both teams beat BYU in the Stanford Invitational). MWC rivals Colorado State and UNLV are receiving votes after falling out of the polls. Washington was ranked No. 10 after the loss to the Cougars. BYU is 3-3 this season against ranked opponents and 2-2 against teams currently ranked.

#### **Home Sweet Home**

The Cougars finished the regular season 10-2 in the Smith Fieldhouse with an attendance average of 1,739 fans, 17th in the nation. A BYU women's volleyball record crowd of 4,509 fans saw BYU sweep Utah on Nov. 9. The fourth-largest crowd in program history (3,880) attended the Cougars' home opener against No. 10 Wisconsin on Aug. 31. The Cougars are now 470-84 (.848) all-time at home and 32-3 on Elaine Michaelis Court over the last three years.

#### **Oh Goody**

As she nears the completion of her Cougar career, senior outside hitter Chelsea Goodman is looking to leave her mark on the BYU and MWC record books. The Mesa, Ariz., native is already seventh all-time at BYU in career kills (1461) and sixth in career digs (1090) with at least one match left to play. Her current 3.53 digs per game average this season ranks fourth all-time. Goodman already set the MWC career double-double record earlier this season and continues to add to her total, which is currently 57. Her career-kill mark is fifth all-time in league history while her 3.90 kills per game over her four-year career comes in fourth in MWC history and fifth in the BYU record book.

#### **Team Records**

In addition to several individual marks this season, the Cougars have left their mark on the team record book with their performance in two categories this season. BYU's 26.0 blocks per game at Utah ranks fourth all-time in Cougar history while the 52 block assists that contributed to that mark is third. This year's team is also on pace to break the BYU season assist average record at 15.42.

#### Cougar Record Watch

#### **Single-Match Digs**

42	Annie Pinegar	11/30/06
35	Socorro Leal	11/16/84
33	Lindsey Evans	11/05/04
32	Annie Pinegar	11/23/07
32	Val dePourtales	09/26/80

#### Season Hitting Percentage

.485	Karen Curtis	1976
.471	Annette Cottle	1977
.444	Lindsy Hartsock	2005
.414	Rachel Dyer	2007
.407	Karen Curtis	1977
.400	Karina Puikkonen	2001
.394	Ashton Hansen	2007
.389	Lindsy Hartsock	2006
.373	Nina Puikkonen	1999

#### **Season Digs**

466	Annie Pinegar	2007
435	Uila Crabbe	2003
401	Cherie Sam Fong	1989
400	Shannon Egbert	1991
388	Chelsea Goodman	2007
384	Annie Pinegar	2006
377	Tumua Matu'u	1990
376	Uila Crabbe	2002
370	Tea Nieminen	1990
366	Tumua Matu'u	1991
363	Lindsey Evans	2005

#### Season Digs Per Game

4.05	Annie Pinegar	2007
3.69	Uila Crabbe	2003
3.57	Shannon Egbert	1991
3.53	Chelsea Goodman	2007
3.49	Annie Pinegar	2006
3.49	Tumua Matu'u	1991

#### **Career Kills**

2188	Dylann Duncan	1985-88
1796	Jill Sanders-Plumb	1985-88
1770	Tea Nieminen	1988-92
1755	Amy Steele-Gant	1994-97
1720	Nina Puikkonen	1998-01
1502	Erica Lott	2004-pres.
1461	Chelsea Goodman	2004-pres.
1340	Gale O. Johnson	1993-96
1310	Marinda G. Ashma	n 1987-90

#### Career Kills Per Game

4.02	Dylann Duncan	1985-88
4.00	Sari Virtanen	1985-86
3.96	Nina Puikkonen	1998-01
3.95	Amy Steele-Gant	1994-97
3.90	Chelsea Goodman	2004-07
3.89	Tea Nieminen	1988-92

#### **Good For Goodman**

Senior outside hitter Chelsea Goodman has had another outstanding campaign for the Cougars after earning All-America honorable mention last year. This season, she leads the team with 4.40 kills per game while adding 3.53 digs per game, which ranks fourth all-time at BYU. She has posted 23 double-doubles to bring her MWC-record career total to 57. She posted the first triple-double by a BYU player since 2004 at Utah with 21 kills, 11 digs and 12 blocks, doubling her previous career-best blocking mark. She has topped the 20-kill mark seven times and the 20-digs mark three times while leading BYU in kills in 21 matches and digs on nine occasions. She has double-digit kills in every match she has played in this season.

#### **Heralding Hansen**

Sophomore middle blocker Ashton Hansen has had a breakout year for BYU as she is hitting .394 on the year and averaging 1.45 blocks per game. Her hitting efficiency ranks 25th nationally while her blocking tally is 35th. In BYU's two NCAA Tournament matches, she is hitting .708 with 2.38 kills per game and posting 1.88 rejections per contest. She has notched one double-double on the year while topping the 10-block mark twice and has recorded double-digit kills in three of the last four matches.

#### **Flyer Dyer**

Junior middle blocker Rachel Dyer has built on the All-Region campaign she had a year ago as she leads the team and ranks seventh in the nation with a .414 hitting percentage. Dyer also posts 1.30 blocks per game, which ranks 56th nationally. She has led BYU in attack efficiency 12 times, blocks 16 times and kills five times while recording double-digit kills in 23 matches, including two with over 20 kills. In BYU's five-game upset of No. 6 Washington, Dyer tallied a career-best 22 kills on .625 hitting while tying for team-high honors with six blocks. She has posted four double-doubles on the year.

#### **Getting a Lot From Lott**

Senior rightside hitter Erica Lott has come on strong for BYU as the year has progressed, averaging 3.41 kills and 2.46 digs per game on the season. She has tallied 12 doubledoubles, including one in six of the last seven matches, while posting double-digit kills 24 times and double-digit kills 12 times. In BYU's two NCAA Tournament matches, she is hitting .339 with 3.75 kills and 2.62 digs per game.

#### Schlauder Setting Up a Cougar Run

Despite battling injury for much of the season, junior setter Amy Schlauder has been a quiet but driving force behind the Cougars' success. She has posted four double-doubles on the year, including one in three of the last five matches, while helping BYU rank 22nd nationally with a .271 hitting percentage. In the Cougars' upset of No. 6 Washington on Saturday, she put up a career-best 71 assists while pacing BYU to a .337 hitting mark over the host Huskies, helping to knock Washington off on its home floor for just the second time all year and preventing the Huskies from advancing to a possible fourth-straight Final Four. BYU is hitting .331 so far in this year's NCAA Tournament.

#### Cougar Record Watch Cont.

Career Digs				
1354	Tumua Matu'u	1990-93		
1269	Tea Nieminen	1988-92		
1180	Charlene Johnson	1991-94		
1176	Gale O. Johnson	1993-96		
1119	Uila Crabbe	2000-03		
1090	Chelsea Goodman	2004-pres.		
1052	Caroline Bower	1996-99		
1018	Annie Pinegar	2004-pres.		
942	Corinne Russell	1984-87		
915	Andrea Petrilli	1995-98		
898	Amy Steele-Gant	1994-97		

#### Career Digs Per Game

Tumua Matu'u	1990-93
Shannon Egbert	1989-92
Annie Pinegar	2004-pres.
Gale O. Johnson	1993-96
Uila Crabbe	2000-03
	Shannon Egbert <i>Annie Pinegar</i> Gale O. Johnson

Nina Puikkonen 1998-01

#### **Team Records**

#### Season Kills Per Game

16.75	1997
16.61	2000
16.58	1992
16.55	1999
16.47	2001
16.38	1990
16.30	1998
16.30	2007

#### Season Assists Per Game

15.42

15.37	1997
15.20	1998
14.75	2000
14.74	2001
14.69	1999

2007

#### **Season Block Assists**

762	1986
740	1985
722	2000
680	1998
653	1999
651	2004
630	1984
622	2007

#### 2007 BYU Resume

Last 10 matches – 9-1			
W	3-1		
W	3-1		
W	3-0		
W	3-0		
W	3-1		
W	3-1		
W	3-2		
L	2-3		
W	3-0		
W	3-2		
	W W W W W W L		

# **Record vs. NCAA RPI 1-25 – 3-6**1 at Stanford L 1-3

6	Wisconsin	W	3-2
9	at Washington	W	3-2
13	at UNLV	L	0-3
	UNLV	W	3-1
	at UNLV	L	2-3
16	Colorado St.	L	2-3
	at Colorado St.	L	0-3

#### Record vs. NCAA RPI 26-50 – 1-0

21 vs. Cal Poly

26	vs. Ole Miss	W	3-0
26	vs. Ole Miss	W	3-0

#### Record vs. NCAA RPI 51-100 – 8-1

54	at Utah	W	3-2
	Utah	W	3-0
55	New Mexico	L	1-3
	at New Mexico	W	3-0
	vs. New Mexico	W	3-2
57	Northern Iowa	W	3-0
66	TCU	W	3-0
	at TCU	W	3-1
79	American	W	3-0

#### Record vs. NCAA RPI 101-321 - 11-0

# Record vs. AVCA Nationally Ranked Top 25 Teams – 4-6

r		
vs. Cal Poly	L	1-3
Colorado St.	L	2-3
at Colorado St.	L	0-3
vs. Ole Miss	W	3-0
at Stanford	L	1-3
at UNLV	L	0-3
UNLV	W	3-1
at UNLV	L	2-3
at Washington	W	3-2
Wisconsin	W	3-2

#### Record vs. AVCA Regionally Ranked Teams – 11-6

vs. Cal Poly	L	1-3
Colorado Št.	L	2-3
at Colorado St.	L	0-3
New Mexico	L	1-3

at New Mexico	W	3-0
vs. New Mexico	W	3-2
Northern Iowa	W	3-0
vs. Ole Miss	W	3-0
at Stanford	L	1-3
TCU	W	3-0
at TCU	W	3-1
at UNLV	L	0-3
UNLV	W	3-1
at Utah	W	3-2
Utah	W	3-0
at Washington	W	3-2
Wisconsin	W	3-2

#### Road Record - 9-4 Away, 4-1 Neutral

#### • BYU has played 18 of 30 matches away from home, including 10 of the first 14 matches of the season

vs. Marquette	W	3-0
at Iowa	W	3-2
vs. No. 17 Cal Poly	L	1-3
vs. Saint Mary's	W	3-0
at No. 2 Stanford	L	1-3
at UNLV	L	0-3
at San Diego St.	W	3-2
at Weber St.	W	3-2
at Wyoming	W	3-0
at Air Force	W	3-0
at Utah	W	3-2
at No. 21 Colorado St.	L	0-3
at TCU	W	3-1
at New Mexico	W	3-0
vs. New Mexico	W	3-2
at UNLV	L	2-3
vs. Ole Miss	W	3-0
at No. 6 Washington	W	3-2

#### Nonconference Record - 8-2

# • BYU's nonconference opponents compiled a 182-100 (.645) overall record with six teams achieving 20-win seasons

vs. Marquette	VV	3-0
at Iowa	W	3-2
No. 10 Wisconsin	W	3-2
American	W	3-0
Northern Iowa	W	3-0
vs. No. 17 Cal Poly	L	1-3
vs. Saint Mary's	W	3-0
at No. 2 Stanford	L	1-3
at Weber St.	W	3-2
Utah Valley	W	3-0

#### 2007 Honors

#### Preseason All-Mountain West Conference

Chelsea Goodman - Player/Year Erica Lott

#### Hawkeye Challenge All-Tournament

Chelsea Goodman - MVP Rachel Dyer Bryn Porter

#### BYU Molten Classic All-Tournament

Chelsea Goodman - MVP Rachel Dyer Erica Lott

#### Stanford Invitational All-Tournament

Chelsea Goodman Rachel Dyer

#### **MWC Player of the Week**

Chelsea Goodman - Aug. 27 Rachel Dyer - Nov. 5 Bryn Porter - Nov. 19

#### All-MWC

Chelsea Goodman Erica Lott Rachel Dyer

#### **MWC All-Tournament**

Chelsea Goodman

#### **MWC Career Double-Double Record**

Chelsea Goodman - 57

#### NCAA Statistical Rankings (as of Nov. 25)

#### Team (top 60)

Assists/Game: 21st — 15.43 Hitting Pct: 22nd — .268 Blocks/Game: 23rd — 3.04 Kills/Game: 35th — 16.32 Match W/L Pct: 42nd — .750

#### Individual (top 60)

Hitting Pctg: Rachel Dyer, 7th — .415 Ashton Hansen, 25th — .375 Blocks: Ashton Hansen, 35th — 1.42 Rachel Dyer, 56th — 1.34

#### **Cougars By The Numbers**

#### **Double-Digit Kills:**

Player	Total	Streak	Hig
Chélsea Goodman	28	28	23
Rachel Dyer	23	1	22
Erica Lott	24	9	23
Bryn Porter	18	1	17
Ashton Hansen	7	1	18

#### 20 + Kills:

Chelsea Goodman (7) at Iowa (8/25) - 22 K Colorado St. (9/22) - 20 K at Utah (10/12) - 21 K at CSU (10/18) - 20 K UNLV (11/17) - 23 K vs. UNM (11/22) - 21 K at UNLV (11/23) - 22 K

Rachel Dyer (2) Wisconsin (8/31) - 20 K at Washington (12/1) - 22 K

Erica Lott (2) at San Diego St. (9/15) - 22 K at Weber St. (9/18) - 23 K

#### **Double-Digit Digs:**

Player	Total	Streak	High
Annie Pinegar	25	1	32
Chelsea Goodman	23	6	26
Erica Lott	12	1	21
Bryn Porter	6	0	15
Kiana Rogers	5	0	19
Amy Schlauder	4	3	18

#### 20 + Digs:

Annie Pinegar (6) at Iowa (8/25) - 20 vs. Cal Poly (9/6) - 25 vs. Saint Mary's (9/7) - 23 at Weber St. (9/18) - 20 Colorado St. (9/22) - 21 UNLV (11/17) - 26 at UNLV (11/23) - 32

Chelsea Goodman (3) at Iowa (8/25) - 21 at UNLV (11/23) - 26 at Washington (12/1) - 20

Erica Lott (2) *UNLV* (11/17) - 20 at *UNLV* (11/23) - 21

#### 10+ Blocks:

Rachel Dyer (4) at Weber St. (9/18) - 11 at Utah (10/12) - 12 Wyoming (10/27) - 10 UNLV (11/17) - 10

Ashton Hansen (2) Colorado St. (9/22) - 13 at Utah (10/12) - 13

Chelsea Goodman (1) at Utah (10/12) - 12

#### **Triple-Doubles:**

Chelsea Goodman (1) at Utah (10/12) - 21 K, 11 D and 12 B

#### **Double-Doubles:**

Chelsea Goodman (23)
at Iowa (8/25) - 22 K and 21 D
Wisconsin (8/31) - 16 K and 13 D
Northern Iowa (9/1) - 15 K and 16 D
vs. Cal Poly (9/6) - 17 K and 18 D
vs. Saint Mary's (9/7) - 15 K and 13 D
at Stanford (9/8) - 19 K and 18 D
at San Diego St. (9/15) - 19 K and 14 D
Colorado St. (9/22) - 20 K and 17 D
at Air Force (9/29) - 17 K and 13 D
TCU (10/5) - 18 K and 17 D
New Mexico (10/6) - 16 K and 12 D
Utah Valley (10/9) - 12 K and 13 D
at Utah (10/12) - 21 K, 11 D and 12 B
at CSU (10/18) - 20 K and 16 D
Wyoming (10/27) - 16 K and 17 D
at TCU (11/1) - 14 K and 16 D
at New Mexico (11/2) - 11 K and 11 D
San Diego St. (11/16) - 13 K and 11 D
vs. UNM (11/22) - 21 K and 11 D
vs. UNM (11/23) - 22 K and 26 D
vs. Ole Miss (11/30) - 17 K and 13 D
at Washington (12/1) - 16 K and 20 D

#### Erica Lott (12)

at Iowa (8/25) - 16 K and 13 D
wisconsin (8/31) - 16 K and 13 D
wisconsin (8/31) - 16 K and 15 D
vs. Saint Mary's (9/7) - 15 K and 13 D
New Mexico (10/6) - 12 K and 13 D
at Utah (10/12) - 10 K and 12 D
Utah (11/9) - 10 K and 12 D
San Diego St. (11/16) - 18 K and 11 D
UNLV (11/17) - 13 K and 20 D
vs. UNM (11/22) - 18 K and 12 D
at UNLV (11/23) - 12 K and 21 D
at Washington (12/1) - 17 K and 12 D

Kiana Rogers (5) at Iowa (8/25) - 51 A and 12 D vs. Saint Mary's (9/7) - 53 A and 12 D at Stanford (9/8) - 59 A and 11 D at San Diego St. (9/15) - 72 A and 16 D Colorado St. (9/22) - 63 A and 19 D

Brvn Porter (5)

at San Diego St. (9/15) - 12 K and 13 D Colorado St. (9/22) - 11 K and 14 D at Air Force (9/29) - 10 K and 11 D UNLV (11/17) - 10 K and 10 D vs. UNM (11/22) - 12 K and 13 D

Rachel Dver (4)

at Weber St. (9/18) - 17 K and 11 B at Utah (10/12) - 11 K and 12 B Wyoming (10/27) - 18 K and 10 B UNLV (11/17) - 17 K and 10 B

Amy Schlauder (4) at Weber St. (9/18) - 62 A and 11 D

unlv (11/17) - 57 A and 18 D vs. UNM (11/22) - 63 A and 14 D at UNLV (11/23) - 69 A and 12 D

Ashton Hansen (1) at Utah (10/12) - 11 K and 13 B



BYU is a member of the Mountain West Conference. The Cougars began 2007 with an 88-28 regular-season record in eight years of MWC play after finishing second in 2006 with a 13-3 mark.

BYU won the inaugural regular season title in 1999 with a 13-1 record and won again in 2005 with a 14-2 mark. BYU appeared in the MWC Tournament title match in each of the first two seasons, winning the title over Colorado State in Fort Collins in 2000 after losing the 1999 title to the Rams in Provo. Utah won the 2001 and 2002 crowns, in Provo and Fort Collins, respectively while Colorado State captured the 2003 title in San Diego and the 2004 crown on its home court. Utah won the 2005 title, and Colorado State took home the crown in 2006, both in Las Vegas.

Six of the nine MWC programs have competed in postseason action in the seven years since the league was formed. In 2006, three MWC teams earned NCAA bids, including BYU (at-large), Colorado State (automatic) and Utah (at-large). Since the MWC was founded in 1999, BYU, Colorado State and Utah have represented the conference in the NCAA Tournament each season. Overall, BYU has made 23 NCAA appearances, followed by Colorado State with 18, SDSU with 13, Utah with nine, New Mexico with seven and Wyoming with four.

Three MWC teams have been ranked in 2007 as BYU, Colorado State and UNLV have represented the league in the AVCA Coaches' Top 25 Poll.

BYU has a winning record over every MWC team with an overall conference winning percentage of .809.

#### BYU vs. MWC

0-1-0 (.952)
7-21-1 (.688)
0-10-0 (.857)
6-16-0 (.692)
1-0 (1.000)
1-4-0 (.840)
4-21-0 (.753)
1-4-0 (.938)
20-75-1 (.809)

#### **2007 MWC Final Regular-Season Standings**

	Co	nfe	rence	Overall (12/2)					
Team	W	L	Pct	W	L	Pct			
Colorado State	13	3	.812	23	8	.742			
BYU	12	4	.750	23	7	.767*			
UNLV	12	4	.750	24	6	.800			
TCU	9	7	.562	22	12	.647			
Utah	9	7	.562	15	15	.500			
New Mexico	7	9	.438	16	13	.552			
Wyoming	6	10	.375	12	14	.462			
San Diego State	4	12	.250	13	16	.448			
Air Force	0	16	.000	7	24	.236			
* still competing									

#### **MWC Sends Three Teams to NCAA Tournament**

COLORADO SPRINGS, Colo. – The NCAA Division I Women's Volleyball Committee announced the field for the 2007 Women's Volleyball Championship, Sunday, November 25 and Mountain West Conference members BYU, Colorado State and UNLV were among the 64 teams. The Rebels earned the automatic bid after winning the 2007 MWC Volleyball Championship, while the 20th-ranked Rams and Cougars were at-large selections.

UNLV (24-5 overall) will be making its first-ever NCAA Tournament appearance. The Rebels open play vs. Long Beach State (25-6) on Friday, November 30, at 5 p.m. PT at the Galen Center in Los Angeles, Calif. No. 5 seed USC (25-4) vs. Pepperdine (18-10) is the other match of the evening with the first serve scheduled for 7 p.m. PT. The first-round winners will meet in the second-round Saturday, December 1, at 7 p.m. PT.

No. 20 Colorado State makes its 19th overall and 13th straight NCAA Tournament appearance. CSU enters the tournament with a 22-7 record and garners its first national seed since the 2004 season. The Rams travel to Ann Arbor, Mich., and open with Illinois State (21-11) in the first round at Crisler Arena on Friday, November 30, at 5 p.m. CT. The winner of the Rams vs. Redbirds match will face Michigan (22-10) or Miami (Ohio) (20-10) in the second round on Saturday, December 1, at 7 p.m. CT.

BYU (21-7) makes its 16th tournament appearance in 17 years and 24th appearance all-time this season. The Cougars be in Seattle, Wash., for the first and second rounds where they will start tournament play with a match vs. Mississippi (25-7) on Friday, November 30 at 4:30 p.m. PT at Bank of America Arena on the campus of the University of Washington. The tournament's No. 6 seed Washington (26-3) hosting Missouri (17-12) will start at 7 p.m. PT on Friday. The winners of the first two matches will meet in the second round on Saturday, December 1, at 6 p.m. PT.

#### Cougars Among MWC Leaders (Overall Play, 11/25)

Hitting Percentage         Hitting Percentage           No. 1/1         Rachel Dyer         .415/.408         No. 2/2         .268/.265           No. 3/6         Ashton Hansen         .375/.320         Assists           No. 2/2         .375/.320         .375/.320         .375/.320		Individual		Team				
No. 3/6 Ashton Hansen .375/.320 Assists	Hitting Percent	tage		Hitting Percentage				
	No. 1/1	Rachel Dyer	.415/.408	No. 2/2	.268/.265			
Acciete No. 2/2 15.42/15.93	No. 3/6	Ashton Hansen	.375 / .320	Assists				
A551515 INO. 5/2 ID.45/ ID.00	Assists			No. 3/2	15.43/15.83			
No. 2/1 Amy Schlauder 13.70/14.55 Blocks	No. 2/1	Amy Schlauder	13.70 / 14.55	Blocks				
Kills No. 3/2 3.04/3.29	Kills			No. 3/2	3.04/3.29			
No. 4/5 Chelsea Goodman 4.42/4.47 Kills	No. 4/5	Chelsea Goodman	4.42 / 4.47	Kills				
No. 10/NR Erica Lott 3.38/NR No. 3/T3 16.32/16.63	No. 10/NR	Erica Lott	3.38/NR	No. 3/T3	16.32/16.61			
Aces Service Aces	Aces			Service Aces				
No. 33/1 Chelsea Goodman 0.34/0.44 No. 4/2 1.44/1.51	No. 33/1	Chelsea Goodman	0.34/0.44	No. 4/2	1.44/1.51			
Digs Digs	Digs			Digs				
No. 7/8 Annie Pinegar 4.14/3.75 No. 5/7 15.49/14.92	No. 7/8	Annie Pinegar	4.14/3.75	No. 5/7	15.49/14.92			
No. 9/10 Chelsea Goodman 3.48/3.25 Opponent Hitting Percentage	No. 9/10	Chelsea Goodman	3.48/3.25	Opponent Hitting Percentage				
Blocks No. 5/5 .194/.193	Blocks			No. 5/5	.194/.193			
No. 3/2 Ashton Hansen 1.42/1.65	No. 3/2	Ashton Hansen	1.42/1.65					
No. 5/4 Rachel Dyer 1.34/1.41	No. 5/4	Rachel Dyer	1.34/1.41					
NR/No. 9 Amy Schlauder NR/1.23	NR/No. 9	Amy Schlauder	NR/1.23					
Points	Points	•						
No. 3/3 Chelsea Goodman 5.14/5.30	No. 3/3	Chelsea Goodman	5.14/5.30					
No. 9/9 Rachel Dyer 4.26/4.45	No. 9/9	Rachel Dyer	4.26 / 4.45					

#### JASON WATSON

#### HEAD WOMEN'S VOLLEYBALL COACH

Jason Watson was named the head coach of BYU's women's volleyball program on Feb. 17, 2005 after serving for three years as an assistant with the team.

In his two seasons at the helm, he has compiled a 50-10 (.833) overall record while leading the Cougars to back-toback NCAA Tournament appearances and a return to the national rankings. He was named the Mountain West Conference Coach of the Year in 2005 after posting a 25-4 record in his first season as a head coach and leading the Cougars to their first MWC regular-season title since 1999.

Prior to his head-coaching debut, Watson had 11 years of collegiate coaching experience as an assistant at four universities, including two seasons with the BYU men's volley-

ball program and three with BYU's women's program. After an All-American playing career at BYU, Watson coached two seasons under former U.S. Olympic coach and two-time NCAA Coach of the Year Carl McGown with the Cougars' men's squad in 1995-96. He returned to BYU in 2002 as an assistant head coach for the women's team under Karen Lamb.

Watson also served as the associate head coach at Kansas State in 2001 and as an assistant coach in 2000, where he helped guide the Wildcats to two consecutive NCAA Tournament berths.

Before that, Watson spent two years at Arkansas State during which the Lady Indians won consecutive Sun Belt Conference titles. Watson began his women's volleyball coaching career with a two-year stint at Montana State, helping the Bobcats to their best record in almost 15 years.

Overall, Watson has directed or assisted in taking teams to the NCAA Tournament in six of the last eight seasons. In addition to his 50-10 (.833) head-coaching record, Watson's team's compiled a 185-97 (.656) record in his nine years as an NCAA women's volleyball assistant coach. Watson is only the fourth head coach in BYU women's volleyball history, joining JoAnn Calderwood (1956-61), Hall of Fame coach Elaine Michaelis (1962-2001) and Lamb (2002-04).

#### COACHING CAREER

Watson was honored as the 2005 MWC Coach of the Year in his first sea-

son as a head coach, becoming the first BYU women's volleyball head coach to win a league coaching award since Elaine Michaelis won Western Athletic Conference Mountain Division honors in 1997. Under Watson, the Cougars won the league regular-season title for the first time since 1999. BYU's 25-4 overall record in Watson's first year was its best since 1998, and the Cougars' 20-0 start to the season was the second-best in school history. The winning trend continued in 2006 with a 25-6 overall record and a second-round NCAA Tournament appearance. The Cougars finished the year ranked No. 20 in the nation, their first final national ranking since 2001.

Watson's Cougars were ranked as high as No. 12 in the nation during the 2005 season, finishing listed No. 26, and were invited to their 22nd NCAA Tournament. The MWC regular-season champions led the league and were 17th in the nation in hitting percentage (.274) as well as pacing the conference in kills with 16.09 per game.

In Watson's offense, three-time All-MWC setter Lauren Richards Evans finished 19th in the nation and third all-time at BYU with 13.12 assists per game while middle blocker and MWC Player of the Year Lindsy Hartsock was second in the nation in hitting percentage with a .444 mark. Both received AVCA All-America Honorable Mention recognition.



In his three years as an assistant at BYU in charge of the Cougar defense, Watson quickly established BYU as a top defensive squad. The Cougars led the MWC and were 13th and fifth in the nation in blocks per game in 2003 and 2004, respectively. BYU also led the MWC in digs in 2003 with 1,729, the most the Cougars had put up since 1997. Hartsock was named the 2004 Blocker of the Year by Collegiate Volleyball Update and finished second in the nation averaging 1.86 blocks per game in 2004 while libero Uila Crabbe set BYU and MWC single-season records in digs with 435 in 2003 under Watson's direction.

At Kansas State, Watson helped the Wildcats earn back-toback top-three finishes in the Big 12 Conference and consecutive trips to the NCAA Tournament while achieving a

42-17 (.712) overall record and 29-11 (.725) mark in the Big 12. Coaching the setters and coordinating the offense, Watson established a powerful attack that produced several team and individual records.

Also in 2001, with Watson serving as associate head coach, KSU broke the school record for conference wins with a 15-5 mark and swept the season series with a school-best six league opponents. Two players earned All-Big 12 honors and one honorable-mention All-America recognition as school records were broken for kills, total attacks and 20-kill matches. KSU also earned the right to host the NCAA first and second rounds for the first time since the field was expanded to 64 teams and for only the second time in the school's history. In 2000, Watson helped guide an offense that set the school record with 2,024 kills and totaled 1,828 assists (No. 2 in school history at the time), 4,864 total attacks (No. 3 in school history) and a .245 team hitting percentage (No. 4 in school history). Under Watson's tutelage, setter Disney Bronnenberg finished second nationally in assists, averaging 15.01 assists per game.

Prior to his time at KSU, Watson helped Arkansas State advance to the NCAA Tournament in 1999 after winning consecutive Sun Belt Conference regular-season titles in 1998 and 1999. He helped the Lady Indians post a 51-18 (739) record and coached a number of all-league performers, including Sun Belt Freshman of the Year Jessica Barney, who led the league in assists with 1,457 in 1999. Watson was responsible for the team's

as an assistant at Montana State, helping the Bobcats to a 35-24 (.593) record. In 1997, the Bobcats finished 19-12, the program's best mark since 1983. In 1996, the team went 16-12 and made its first-ever Big Sky Conference Tournament appearance.

offensive schemes and setter training while coordinating the program's recruiting efforts. Watson spent two seasons

#### Watson Coaching Ledger **Head Coach**

Year	School	Over.	Conf./Finish
2007	BYU	23-7	12-4/
2006	BYU	25-6	13-3/2nd MWC
2005	BYU	25-4	14-2/1st MWC
Total		73-17	39-9

#### **Assistant Coach** Year School

	0411001	0.01.	001111/1111111111
2004	BYU	19-11	9-5/3rd MWC
2003	BYU	24-9	10-4/3rd MWC
2002	BYU	14-19	7-7/4th MWC
2001	Kansas St.	20-8	15-5/3rd Big 12
2000	Kansas St.	22-8	14-6/2nd Big 12
1999	Arkansas St.	28-7	14-2/1st Sun Belt
1998	Arkansas St.	23-11	12-2/1st Sun Belt
1997	Montana St.	19-12	9-7/4th Big Sky
1996	Montana St.	16-12	7-9/4th Big Sky
Total		185-97	97-47

Over.

Conf./Finish

#### **National Finishes**

2006	NCAA Second Round
2005	NCAA First Round
2003	NCAA Second Round
2001	NCAA Second Round
2000	NCAA Regional Semi-Finalist
1999	NCAA First Round

#### PLAYING CAREER

As a player, Watson was a four-year starter and two-time captain from 1990-94 as the BYU men's program grew from its infancy to a national power. After a 2-25 season in the program's second year as an NCAA sport, the Cougars achieved a 21-6 record and No. 2 national ranking in Watson's senior season in 1994. Watson is still BYU's all-time assist leader with 4,649 and singlegame assist record holder with 128 against Hawai'i on March 27, 1993. He was named a second-team American Volleyball Coaches Association All-American, Volleyball Magazine honorable-mention All-American and a member of the Mountain Pacific Sports Federation Third Team in 1994. He was a member of the Australian Men's National Team from 1990-91 and a member of the Junior National Team from 1987-90.

#### PERSONAL

A physical education and sports business management graduate of BYU in 1995, Watson is a native of Homebush, Australia. He and his wife, Larissa, have two sons and one daughter.

#### CHRISTY CARPENTER • 6-1 • Freshman • Outside Hitter • Cedar Hills, UT

**2007:** Posted five kills, two digs and two blocks in a start vs. Air Force ... made the first start of her career at Weber State, posting eight kills, five digs and two blocks ... made her Cougar debut against American, playing in two games and recording two kills, two aces and six digs.

**Before BYU:** Three-time all-state at Lone Peak High School ... earned region MVP honors as a senior while being named All-Region 4 three times ... also named the Deseret News All-Valley MVP in 2006 ... lettered in track as a high jumper ... recruited by Colorado State, Washington State, Utah State and Oregon State.

# Season Averages Games played: 10 Kills per game: 1.60 Assists per game: 0.20 Aces per game: 0.20 Digs per game: 1.30 Blocks per game: 0.40 Points per game: 2.00

		0															
CHRISTY	CARPENT	ER –	2007	Ma	tch-l	v-Ma	tch										
			ATT			,	SET	SERVE		PASS	S	BL	OCK			GEN	
Date	Opponent	GP I	K	E	TA	Pct	A	SA	SE	RE	DIG	BS	BA	BE	Total	BHE	Points
Aug 24, 2007	vs Marquette	Did No	ot Play														
Aug 25, 2007	at Iowa	Did No	ot Play														
Aug 31, 2007	Wisconsin	Did No	ot Play														
Sep 01, 2007	American	2 3	3	2	9	.111	0	2	1	1	6	0	0	0	0.0	0	5.0
Sep 01, 2007	Northern Iowa	Did No	ot Play														
Sep 06, 2007	vs Cal Poly	Did No	ot Play														
Sep 07, 2007	vs Saint Mary's	Did No	ot Play														
Sep 08, 2007	at Stanford	Did No	ot Play														
Sep 13, 2007	at UNLV	Did No															
Sep 15, 2007	at San Diego St.	Did No	ot Play														
Sep 18, 2007	at Weber State	5 8		6	34	.059	2	0	0	0	5	0	2	0	2.0	1	9.0
Sep 22, 2007	Colorado State	Did No															
Sep 28, 2007	at Wyoming	Did No															
Sep 29, 2007	at Air Force	Did No															
Oct 05, 2007	TCU	Did No															
Oct 06, 2007	NEW MEXICO	Did No															
Oct 09, 2007	UTAH VALLEY	Did No															
Oct 12, 2007	at Utah	Did No															
Oct 18, 2007	at Colorado State																
Oct 26, 2007	AIR FORCE	3 5		4	19	.053	0	0	0	0	2	0	2	0	2.0	0	6.0
Oct 27, 2007	WYOMING	Did No															
Nov 01, 2007	at TCU	Did No															
Nov 02, 2007	at New Mexico	Did No															
Nov 09, 2007	UTAH	Did No															
Nov 16, 2007	SAN DIEGO ST.	Did No															
Nov 17, 2007	UNLV	Did No															
Nov 22, 2007	vs New Mexico	Did No															
Nov 23, 2007	at UNLV	Did No															
Nov 30, 2007	vs Ole Miss	Did No															
Dec 01, 2007	at Washington	Did No															
Totals		10 1	16	12	62	.065	2	2	1	1	13	0	4	0	4.0	1	20.0



#### Season and Career Highs

#### Kills

Season: 8 at Weber State, 9/18/07

#### Career: Same

Hitting Percentage

Season: .111 vs. American, 9/1/07

Career: Same

#### Assists

Season: 2 at Weber State, 9/18/07

Career: Same

#### Digs

Season: 6 vs. American, 9/1/07

Career: Same

#### Total Blocks

Season: 2 (twice)

Career: Same

#### Aces

Season: 2 vs. American, 9/1/07

Career: Same

#### RACHEL DYER • 6-1 • Junior • Middle Blocker • Encinitas, CA

2007: All-MWC ... leads the MWC and ranks seventh in the nation in hitting percentage ... also fifth in the league in blocking ... has posted double-digit kills in 23 of 30 matches ... has hit .500 or above in 11 matches ... recorded a career-high 22 kills on .625 hitting to lead BYU to an upset over No. 6 Washington in the second round ... named MWC Player of the Week on Nov. 5 for her performances at TCU and New Mexico, averaging 3.57 kills, 2.14 blocks and .452 hitting ... notched her third double-double with team highs of 18 kills and 10 blocks against Wyoming on .571 hitting ... posted her second career double-double with 11 kills and a career-high tying 12 blocks at Utah ... posted her first double-double with 17 kills and 11 blocks at Weber State ... named to the Stanford Invitational All-Tournament Team ... tallied a career-high 20 kills on .600 hitting along with seven blocks to help BYU defeat No. 10 Wisconsin ... earned BYU Molten Classic and Hawkeye Challenge All-Tournament honors.

Season Averages Games played: 115 Kills per game: 3.37 Assists per game: 0.32 Aces per game: 0.18 Digs per game: 0.83 Blocks per game: 1.30 Points per game: 4.23



#### Season and Career Highs

#### Kills

Season: 22 at Washington, 12/1/07

Career: Same

#### Hitting Percentage

Season: .750 vs. Marquette, 8/24/07

Career: Same

#### Assists

Season: 4 at Stanford, 9/8/07

Career: Same

#### Digs

Season: 7 (twice)

Career: Same

#### **Total Blocks**

Season: 12 at Utah, 10/12/07

Career: Same (twice)

#### Aces

Season: 3 (twice)

Career: Same (three times)

RACHEL	DYER - 200	7 M	latch	-by-	Mato	h											
			AT	ΓΑĆΚ			SET	SERV	Έ	PA	SS		BLOCK			GEN	
Date	Opponent	GP	K	E	TA	Pct	A	SA	SE	RE	DIG	BS	BA	BE	Total	BHE	Points
Aug 24, 2007	vs Marquette	3	6	0	8	.750	0	1	1	0	0	0	1	0	1.0	0	7.5
Aug 25, 2007	at Iowa	5	16	5	33	.333	2	3	0	0	6	1	2	0	3.0	1	21.0
Aug 31, 2007	Wisconsin	5	20	2	30	.600	0	0	1	0	4	0	7	0	7.0	1	23.5
Sep 01, 2007	American	3	10	3	18	.389	1	0	1	0	2	0	3	0	3.0	0	11.5
Sep 01, 2007	Northern Iowa	3	11	1	19	.526	1	0	2	0	0	2	4	0	6.0	0	15.0
Sep 06, 2007	vs Cal Poly	4	12	4	27	.296	0	0	2	0	1	0	2	1	2.0	0	13.0
Sep 07, 2007	vs Saint Mary's	3	8	0	21	.381	1	1	2	0	2	0	6	0	6.0	0	12.0
Sep 08, 2007	at Stanford	4	17	2	30	.500	4	0	3	0	2	0	5	1	5.0	0	19.5
Sep 13, 2007	at UNLV	3	6	4	14	.143	0	0	3	0	1	0	1	0	1.0	0	6.5
Sep 15, 2007	at San Diego St.	5	17	4	24	.542	1	1	1	0	3	0	4	0	4.0	0	20.0
Sep 18, 2007	at Weber State	5	17	4	28	.464	0	2	2	0	6	1	10	0	11.0	0	25.0
Sep 22, 2007	Colorado State	5	17	3	35	.400	1	1	2	0	6	0	3	0	3.0	0	19.5
Sep 28, 2007	at Wyoming	3	11	0	19	.579	0	1	3	0	2	0	7	0	7.0	0	15.5
Sep 29, 2007	at Air Force	3	13	2	20	.550	0	0	0	0	7	0	3	0	3.0	0	14.5
Oct 05, 2007	TCU	3	11	2	19	.474	0	1	3	0	5	0	1	1	1.0	0	12.5
Oct 06, 2007	NEW MEXICO	4	17	4	29	.448	2	1	3	0	2	0	4	1	4.0	0	20.0
Oct 09, 2007	UTAH VALLEY	3	6	1	14	.357	3	0	3	0	3	0	3	0	3.0	0	7.5
Oct 12, 2007	at Utah	5	11	5	25	.240	1	0	2	0	7	0	12	0	12.0	0	17.0
Oct 18, 2007	at Colorado State	3	7	6	27	.037	1	0	1	0	2	0	2	0	2.0	0	8.0
Oct 26, 2007	AIR FORCE	3	9	1	17	.471	0	3	0	0	1	0	3	0	3.0	0	13.5
Oct 27, 2007	WYOMING	4	18	2	28	.571	0	0	2	0	3	0	10	0	10.0	1	23.0
Nov 01, 2007	at TCU	4	13	4	26	.346	1	1	1	0	5	1	6	0	7.0	1	18.0
Nov 02, 2007	at New Mexico	3	12	2	16	.625	2	1	0	0	0	0	8	0	8.0	0	17.0
Nov 09, 2007	UTAH	3	13	1	21	.571	2	2	1	0	4	0	3	0	3.0	0	16.5
Nov 16, 2007	SAN DIEGO ST.		16	4	26	.462	2	0	3	0	6	0	5	0	5.0	0	18.5
Nov 17, 2007	UNLV	4	17	7	39	.256	3	0	0	0	3	1	9	0	10.0	0	22.5
Nov 22, 2007	vs New Mexico	5	14	5	22	.409	2	0	0	0	3	0	5	1	5.0	0	16.5
Nov 23, 2007	at UNLV	5	16	5	35	.314	3	0	1	0	5	2	6	1	8.0	0	21.0
Nov 30, 2007	vs Ole Miss	3	4	5	16	062	2	0	0	0	1	0	1	0	1.0	0	4.5
Dec 01, 2007	at Washington	5	22	2	32	.625	2	2	3	0	3	0	6	1	6.0	0	27.0
Totals		115	387	90	718	.414	37	21	46	0	95	8	142	7	150.0	4	487.0

#### CHELSEA GOODMAN • 5-11 • Senior • Outside Hitter • Mesa, AZ

2007: All-MWC and All-Tournament ... ranks among the top 10 in the MWC in aces (3), kills (4), points (3) and digs (9) ... has tallied 23 double-doubles on the year and 57 in her career ... set the MWC career double-double record with 48 after posting 20 kills and 16 digs at No. 21 CSU ... has tallied double-digit kills in every match she has played in, leading BYU 18 times ... has topped the 20-kill mark seven times and the 20-dig mark three times ... posted a season high 26 digs at UNLV in the MWC Tournament ... recorded the first BYU triple-double since 2004 with 21 kills, 11 digs and 12 blocks at Utah, doubling her previous career blocking mark in BYU's first win at Utah since 2000 ... named MVP of the Hawkeye Challenge and the BYU Molten Classic and named to the All-Tournament Team at the Stanford Invitational ... named MWC Player of the Week for her performance at the Hawkeye Challenge.

#### Season Averages Games played: 110 Kills per game: 4.40 Assists per game: 0.15 Aces per game: 0.35 Digs per game: 3.53 Blocks per game: 0.70 Points per game: 5.13

CHELSEA	GOODMA	N -	2007	7 Ma	tch-b	y-Ma	tch										
			ATT	ΓACK		•	SET	SERV	E	PA	SS	1	BLOCK			GEN	
Date	Opponent	GP	K	E	TA	Pct	A	SA	SE	RE	DIG	BS	BA	BE	Total	BHE	Points
Aug 24, 2007	vs Marquette	3	14	3	26	.423	0	1	2	1	5	0	4	0	4.0	0	17.0
Aug 25, 2007	at Iowa	5	22	9	60	.217	1	1	2	2	21	0	1	0	1.0	1	23.5
Aug 31, 2007	Wisconsin	5	16	9	47	.149	2	1	2	0	13	0	3	0	3.0	0	18.5
Sep 01, 2007	American	3	14	4	27	.370	0	2	2	1	9	1	1	0	2.0	0	17.5
Sep 01, 2007	Northern Iowa	3	15	5	31	.323	1	2	2	0	16	1	5	0	6.0	0	20.5
Sep 06, 2007	vs Cal Poly	4	17	6	44	.250	0	0	2	3	18	0	2	1	2.0	0	18.0
Sep 07, 2007	vs Saint Mary's	3	15	5	35	.286	3	0	1	0	13	0	1	0	1.0	1	15.5
Sep 08, 2007	at Stanford	4	19	16	55	.055	0	0	1	1	18	1	1	0	2.0	1	20.5
Sep 13, 2007	at UNLV	3	16	7	36	.250	0	1	1	1	4	0	0	1	0.0	0	17.0
Sep 15, 2007	at San Diego St.	5	19	8	53	.208	0	2	1	0	14	0	1	1	1.0	1	21.5
Sep 18, 2007	at Weber State	Did :	Not Play	y													
Sep 22, 2007	Colorado State	5	20	6	46	.304	1	2	1	3	17	0	3	0	3.0	0	23.5
Sep 28, 2007	at Wyoming	3	12	9	32	.094	0	0	3	1	8	0	2	1	2.0	0	13.0
Sep 29, 2007	at Air Force	3	17	8	42	.214	1	2	4	1	13	1	2	0	3.0	0	21.0
Oct 05, 2007	TCU	3	18	1	35	.486	1	3	2	0	17	0	3	0	3.0	0	22.5
Oct 06, 2007	NEW MEXICO	4	16	4	42	.286	0	2	2	0	12	0	1	0	1.0	0	18.5
Oct 09, 2007	UTAH VALLEY	3	12	2	26	.385	1	0	2	0	13	0	2	0	2.0	0	13.0
Oct 12, 2007	at Utah	5	21	7	43	.326	1	1	1	0	11	0	12	2	12.0	0	28.0
Oct 18, 2007	at Colorado State	3	20	7	40	.325	0	0	1	0	16	0	2	0	2.0	0	21.0
Oct 26, 2007	AIR FORCE	3	10	4	22	.273	0	4	4	0	8	0	1	0	1.0	0	14.5
Oct 27, 2007	WYOMING	4	16	7	42	.214	0	3	2	3	17	0	1	1	1.0	0	19.5
Nov 01, 2007	at TCU	4	14	10	47	.085	1	2	4	0	16	1	2	4	3.0	0	18.0
Nov 02, 2007	at New Mexico	3	11	12	35	029	0	1	3	0	11	1	2	0	3.0	0	14.0
Nov 09, 2007	UTAH	3	17	3	41	.341	1	0	2	0	5	0	2	1	2.0	0	18.0
Nov 16, 2007	SAN DIEGO ST.	4	14	7	43	.163	0	0	4	0	12	0	3	1	3.0	0	15.5
Nov 17, 2007	UNLV	4	23	4	61	.311	0	3	4	1	11	0	2	0	2.0	0	27.0
Nov 22, 2007	vs New Mexico	5	21	10	56	.196	0	2	6	0	11	0	3	1	3.0	0	24.5
Nov 23, 2007	at UNLV	5	22	8	64	.219	0	0	2	1	26	0	2	0	2.0	0	23.0
Nov 30, 2007	vs Ole Miss	3	17	2	31	.484	1	2	3	2	13	1	3	1	4.0	0	21.5
Dec 01, 2007	at Washington	5	16	10	42	.143	1	1	2	0	20	0	3	0	3.0	0	18.5
Totals	0	110	484	193	1204	.242	16	38	68	21	388	7	70	15	77.0	4	564.0



#### Season and Career Highs

#### Kills

Season: 23 vs. UNLV, 11/17/07 Career: 27 vs. TCU, 10/6/06

#### Hitting Percentage

Season: .486 vs. TCU, 10/5/07 Career: .531 vs. Wyoming, 11/11/06

#### Assists

Season: 3 vs. Saint Mary's, 9/7/07 Career: 3 (three times)

#### Digs

Season: 26 at UNLV, 11/23/07 Career: 27 vs. UNLV, 11/25/05

#### **Total Blocks**

Season: 12 at Utah, 10/12/07

Career: Same

#### Aces

Season: 4 vs. Air Force, 10/26/07 Career: 5 vs. Air Force, 9/15/06

#### ASHTON HANSEN • 6-4 • Sophomore • Middle Blocker • Idaho Falls, ID

2007: Ranks third in the MWC in hitting percentage and blocks ... has hit .500 or above 10 times ... hitting .708 through two NCAA Tournament matches ... has tallied double-digit kills in seven matches on the year, including three of the last four ... has led BYU in blocks 15 times and hitting 10 times ... posted a career-high 15 kills against New Mexico and followed that with 18 at UNLV in the MWC Tournament ... tallied a career-best 12 kills while adding seven blocks against Wyoming ... tied her career high with 13 blocks at Utah to go along witha personal-best 11 kills, marking her first career double-double ... posted a career-best 13 blocks against Colorado State while adding nine kills on a team-high .474 hitting ... tied her career high with 10 kills at San Diego State in BYU's incredible five-game comeback win ... had an outstanding match against

Kills per game: 2.06 Assists per game: 0.43 Digs per game: 0.14

Season Averages

Games played: 106

Digs per game: 0.14 Blocks per game: 1.45 Points per game: 2.80

No. 10 Wisconsin, recording career highs in kills (10), assists (3) and digs (3) and posting a season-high eight blocks.

ASHTON	HANSEN -	200	)7 Ma	atch.	-bv-N	1atch											
				ACK	~ ) 1.		SET	SERVE		PAS	S	Е	LOCK			GEN	
Date	Opponent	GP	K	E	TA	Pct	A	SA	SE	RE	DIG	BS	BA	BE	Total	BHE	Points
Aug 24, 2007	vs Marquette	3	2	0	11	.182	2	0	0	0	0	0	4	1	4.0	0	4.0
Aug 25, 2007	at Iowa	5	5	0	12	.417	2	0	0	0	0	0	2	0	2.0	0	6.0
Aug 31, 2007	Wisconsin	5	10	3	18	.389	3	0	0	0	3	0	8	1	8.0	0	14.0
Sep 01, 2007	American	2	3	0	6	.500	1	0	0	0	0	0	3	0	3.0	2	4.5
Sep 01, 2007	Northern Iowa	3	9	0	12	.750	2	0	0	0	0	0	5	0	5.0	0	11.5
Sep 06, 2007	vs Cal Poly	4	4	0	10	.400	2	0	0	0	0	0	8	1	8.0	0	8.0
Sep 07, 2007	vs Saint Mary's	3	8	1	13	.538	2	0	0	0	0	0	1	0	1.0	1	8.5
Sep 08, 2007	at Stanford	4	7	0	15	.467	2	0	1	0	0	0	1	0	1.0	0	7.5
Sep 13, 2007	at UNLV	2	1	1	6	.000	0	0	0	0	1	0	1	0	1.0	0	1.5
Sep 15, 2007	at San Diego St.	5	10	2	17	.471	2	0	0	0	0	0	6	0	6.0	0	13.0
Sep 18, 2007	at Weber State	5	9	4	18	.278	1	0	0	0	0	2	3	0	5.0	0	12.5
Sep 22, 2007	Colorado State	5	9	0	19	.474	3	0	0	0	0	0	13	0	13.0	1	15.5
Sep 28, 2007	at Wyoming	3	7	0	11	.636	0	0	0	0	1	0	3	0	3.0	0	8.5
Sep 29, 2007	at Air Force	1	5	0	7	.714	1	0	0	0	0	0	1	0	1.0	0	5.5
Oct 05, 2007	TCU	3	3	3	13	.000	0	0	0	0	2	0	8	0	8.0	0	7.0
Oct 06, 2007	NEW MEXICO	4	7	6	17	.059	0	0	0	1	1	0	4	0	4.0	1	9.0
Oct 09, 2007	UTAH VALLEY	3	6	1	10	.500	1	0	0	0	2	0	3	1	3.0	0	7.5
Oct 12, 2007	at Utah	5	11	5	21	.286	0	0	0	0	0	0	13	0	13.0	0	17.5
Oct 18, 2007	at Colorado State	3	5	1	13	.308	2	0	0	0	1	0	5	0	5.0	0	7.5
Oct 26, 2007	AIR FORCE	Did l	Not Play	7													
Oct 27, 2007	WYOMING	4	12	4	24	.333	1	0	0	0	2	0	7	1	7.0	0	15.5
Nov 01, 2007	at TCU	4	9	1	16	.500	0	0	0	0	0	0	4	0	4.0	0	11.0
Nov 02, 2007	at New Mexico	3	7	2	15	.333	2	0	0	0	0	0	5	0	5.0	0	9.5
Nov 09, 2007	UTAH	3	8	3	14	.357	4	0	0	0	2	0	4	0	4.0	0	10.0
Nov 16, 2007	SAN DIEGO ST.	4	8	2	17	.353	2	0	0	0	0	0	5	0	5.0	0	10.5
Nov 17, 2007	UNLV	2	1	3	9	222	1	0	0	0	0	1	4	0	5.0	0	4.0
Nov 22, 2007	vs New Mexico	5	15	6	25	.360	2	0	0	1	0	0	9	0	9.0	1	19.5
Nov 23, 2007	at UNLV	5	18	2	28	.571	4	0	0	0	0	0	6	1	6.0	0	21.0
Nov 30, 2007	vs Ole Miss	3	6	1	7	.714	2	0	0	1	0	1	8	0	9.0	0	11.0
Dec 01, 2007	at Washington	5	13	1	17	.706	2	0	0	0	0	0	6	0	6.0	0	16.0
Totals		106	218	52	421	.394	46	0	1	3	15	4	150	6	154.0	6	297.0



#### Season and Career Highs

#### Kills

Season: 18 at UNLV, 11/23/07

Career: Same

#### Hitting Percentage

Season: .750 vs. Northern Iowa, 9/1/07 Career: 1.000 at Air Force, 11/18/06

#### Assists

Season: 4 (twice) Career: Same

#### Digs

Season: 3 vs. Wisconsin, 8/31/07

Career: Same Total Blocks

#### otal blocks

Season: 13 (twice) Career: Same

#### Aces

Season: None Career: Same

## JENNA JUDKINS • 5-10 • Senior • Setter • Salt Lake City, UT

**2007:** Saw action in two games at UNLV in the MWC Tournament ... played one game against San Diego State in the final home match of her career, tallying two digs ... played defensive specialist in two matches against Air Force and Wyoming, tying for team-high honors with a season-best nine digs against AFA ... had a 5-0 serving run in game two against the Falcons ... started as the defensive specialist at Air Force, recording five digs and one assist ... made her season debut against Colorado State, playing in one game.

Season Averages Games played: 11 Assists per game: 0.18 Digs per game: 1.64

JENNA JU	JDKINS – 2			y-Ma	tch											
			ACK			SET	SERVE		PAS			.OCK			GEN	
Date	Opponent	GP K	E	TA	Pct	A	SA	SE	RE	DIG	BS	BA	BE	Total	BHE	Points
Aug 24, 2007	vs Marquette	Did Not Play														
Aug 25, 2007	at Iowa	Did Not Play														
Aug 31, 2007	Wisconsin	Did Not Play														
Sep 01, 2007	American	Did Not Play														
Sep 01, 2007	Northern Iowa	Did Not Play														
Sep 06, 2007	vs Cal Poly	Did Not Play														
Sep 07, 2007	vs Saint Mary's	Did Not Play														
Sep 08, 2007	at Stanford	Did Not Play														
Sep 13, 2007	at UNLV	Did Not Play														
Sep 15, 2007	at San Diego St.	Did Not Play														
Sep 18, 2007	at Weber State	Did Not Play														
Sep 22, 2007	Colorado State		0	0	.000	0	0	0	0	0	0	0	0	0.0	0	0.0
Sep 28, 2007	at Wyoming	Did Not Play														
Sep 29, 2007	at Air Force		0	0	.000	1	0	0	0	5	0	0	0	0.0	0	0.0
Oct 05, 2007	TCU	Did Not Play														
Oct 06, 2007	NEW MEXICO	Did Not Play														
Oct 09, 2007	UTAH VALLEY	Did Not Play														
Oct 12, 2007	at Utah	Did Not Play														
Oct 18, 2007	at Colorado State															
Oct 26, 2007	AIR FORCE	2 0	0	0	.000	0	0	0	0	9	0	0	0	0.0	0	0.0
Oct 27, 2007	WYOMING	2 0	0	0	.000	1	0	0	0	2	0	0	0	0.0	0	0.0
Nov 01, 2007	at TCU	Did Not Play														
Nov 02, 2007	at New Mexico	Did Not Play														
Nov 09, 2007	UTAH	Did Not Play														
Nov 16, 2007	SAN DIEGO ST.		0	0	.000	0	0	0	0	2	0	0	0	0.0	0	0.0
Nov 17, 2007	UNLV	Did Not Play														
Nov 22, 2007	vs New Mexico	Did Not Play														
Nov 23, 2007	at UNLV		0	0	.000	0	0	0	0	0	0	0	0	0.0	0	0.0
Nov 30, 2007	vs Ole Miss	Did Not Play														
Dec 01, 2007	at Washington	Did Not Play														
Totals		11 0	0	0	.000	2	0	0	0	18	0	0	0	0.0	0	0.0



#### Season and Career Highs

#### Kills

Season: --

Career: 4 vs. Colorado St., 9/16/06

#### Hitting Percentage

Season: -

Career: 1.000 (four times)

#### Assists

Season: 1 (twice)

Career: 61 (twice)

#### Digs

Season: 9 vs. Air Force, 10/26/07

Career: 14 vs. Utah, 9/29/06

#### Total Blocks

Season: --

Career: 3 at UVSC, 10/3/06

#### Aces

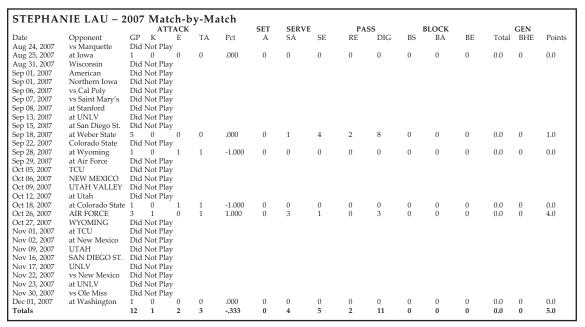
Season: --

Career: 3 at SDSU, 9/21/06

#### STEPHANIE LAU • 5-10 • Sophomore • DS • Edmonds, WA

2007: Played in one game for BYU at No. 6 Washington as a serving and defensive specialist ... played all three games at Air Force, recording the first kill of her career, three digs and a season-best three aces, including two during a 4-0 service run ... played in game three at No. 21 Colorado State, coming in on the back row ... saw action in one game at Wyoming ... played all five games at Weber State, recording eight digs and the match-winning ace at 18-17 in game five ... made her 2007 debut at Iowa, playing in one game.

Season Averages Games played: 12 Kills per game: 0.08 Aces per game: 0.33 Digs per game: 0.92 Points per game: 0.42





#### Season and Career Highs

#### Kills

Season: 1 vs. Air Force, 10/26/07

Career: Same

#### Hitting Percentage

Season: 1.000 vs. Air Force, 10/26/07

Career: Same

#### Assists

Season: None Career: 1 (twice)

#### Digs

Season: 8 at Weber State, 9/18/07

Career: Same

#### **Total Blocks**

Season: None

Career: Same

#### Aces

Season: 3 vs. Air Force, 10/26/07 Career: 4 at UVSC, 10/3/06

#### ERICA LOTT • 6-2 • Senior • Rightside • Orem, UT

2007: All-MWC ... has notched double-doubles in six of the last sven matches ... hit .339 over the weekend with 3.75 kills per game to help BYU advance to the Regional Semifinals ... posted a career-high 21 digs at UNLV in the MWC Tournament ... had a match-high 18 kills and 11 digs against San Diego State followed by 10 kills and a career-best 20 digs vs. No. 25 UNLV ... tied for team-high honors in kills at both TCU (15) and New Mexico (12) ... paced the Cougars with 23 kills at Weber State ... led BYU with 22 kills, including three in game five, in the Cougars' incredible five-game comeback win at SDSU ... named to the BYU Molten Classic All-Tournament Team after ranking third for the Cougars in kills, digs and blocks on the weekend ... matched her career high with 15 digs against No. 10 Wisconsin while tallying a double-double with 16 kills ... posted double-doubles in each of BYU's first two matches.

Season Averages Games played: 110 Kills per game: 3.41 Assists per game: 0.24 Aces per game: 0.25 Digs per game: 2.46 Blocks per game: 0.93 Points per game: 4.15

ERICA LO	RICA LOTT – 2007 Match-by-Match																
				TACK			SET	SERV	E	PAS	SS	I	BLOCK			GEN	
Date	Opponent	GP	K	E	TA	Pct	A	SA	SE	RE	DIG	BS	BA	BE	Total	BHE	Points
Aug 24, 2007	vs Marquette	3	11	10	28	.036	1	1	3	1	11	0	3	0	3.0	0	13.5
Aug 25, 2007	at Iowa	5	16	9	39	.179	0	0	3	4	13	0	2	0	2.0	0	17.0
Aug 31, 2007	Wisconsin	5	16	6	32	.312	0	1	5	0	15	0	6	1	6.0	0	20.0
Sep 01, 2007	American	3	12	4	24	.333	1	3	3	1	9	0	4	1	4.0	0	17.0
Sep 01, 2007	Northern Iowa	3	9	6	25	.120	1	1	2	0	9	0	2	2	2.0	0	11.0
Sep 06, 2007	vs Cal Poly	4	9	11	39	051	1	2	2	2	9	0	6	1	6.0	0	14.0
Sep 07, 2007	vs Saint Mary's	3	14	4	34	.294	1	1	0	4	11	0	3	1	3.0	0	16.5
Sep 08, 2007	at Stanford	4	14	4	35	.286	0	1	2	1	7	0	1	2	1.0	0	15.5
Sep 13, 2007	at UNLV	3	11	6	32	.156	3	0	2	0	5	0	1	2	1.0	0	11.5
Sep 15, 2007	at San Diego St.	5	22	8	44	.318	0	0	3	1	9	0	4	0	4.0	0	24.0
Sep 18, 2007	at Weber State	5	23	10	54	.241	1	1	3	2	6	1	5	1	6.0	0	27.5
Sep 22, 2007	Colorado State	5	14	8	40	.150	1	1	4	0	5	0	6	2	6.0	0	18.0
Sep 28, 2007	at Wyoming	3	13	2	26	.423	0	2	3	0	4	1	1	0	2.0	0	16.5
Sep 29, 2007	at Air Force	Did l	Not Pla	y													
Oct 05, 2007	TCU	3	11	4	34	.206	2	0	2	0	9	0	1	0	1.0	1	11.5
Oct 06, 2007	NEW MEXICO	4	12	13	32	031	1	0	4	3	13	0	4	2	4.0	0	14.0
Oct 09, 2007	UTAH VALLEY	3	9	5	23	.174	1	1	0	0	9	0	3	2	3.0	0	11.5
Oct 12, 2007	at Utah	5	10	9	33	.030	2	1	5	1	12	0	6	2	6.0	0	14.0
Oct 18, 2007	at Colorado State	3	12	4	30	.267	0	1	3	0	3	0	4	1	4.0	0	15.0
Oct 26, 2007	AIR FORCE	2	7	4	16	.188	0	0	0	0	1	0	2	1	2.0	0	8.0
Oct 27, 2007	WYOMING	3	2	3	14	071	2	0	2	1	6	0	1	1	1.0	0	2.5
Nov 01, 2007	at TCU	4	15	8	33	.212	2	4	2	1	6	0	6	0	6.0	0	22.0
Nov 02, 2007	at New Mexico	3	12	3	23	.391	0	0	1	1	2	0	4	3	4.0	0	14.0
Nov 09, 2007	UTAH	3	10	2	20	.400	1	1	2	3	12	0	2	1	2.0	0	12.0
Nov 16, 2007	SAN DIEGO ST.	4	18	10	42	.190	1	2	4	0	11	0	3	0	3.0	0	21.5
Nov 17, 2007	UNLV	4	13	6	34	.206	1	1	1	0	20	0	3	1	3.0	0	15.5
Nov 22, 2007	vs New Mexico	5	18	7	42	.262	2	0	4	2	12	1	5	0	6.0	0	21.5
Nov 23, 2007	at UNLV	5	12	6	36	.167	0	2	3	4	21	0	5	0	5.0	0	16.5
Nov 30, 2007	vs Ole Miss	3	13	3	26	.385	1	1	2	0	9	0	3	0	3.0	0	15.5
Dec 01, 2007	at Washington	5	17	7	33	.303	0	0	1	2	12	1	2	1	3.0	0	19.0
Totals	Ö	110	375	182	923	.209	26	28	71	34	271	4	98	28	102.0	1	456.0



#### Season and Career Highs

Season: 23 at Weber State, 9/18/07 Career: 26 vs. Colorado St., 9/16/06

#### Hitting Percentage

Season: .423 at Wyoming, 9/28/07 Career: .722 vs. UNM, 10/30/04

Season: 3 at UNLV, 9/13/07

#### Career: 3 (twice)

Season: 21 at UNLV, 11/23/07

#### Career: Same Total Blocks

Season: 6 (seven times)

Career: 14 at Wyoming, 10/12/06

#### Aces

Season: 4 at TCU, 11/1/07

Career: 5 (twice)

#### CHRISTINA MEASOM • 6-0 • Freshman • Middle Blocker • Lehi, UT

2007: Saw action in two games against Air Froce, posting one kill, one assist and three blocks ... played the last two games at AFA, recording a career-best six kills on 10 swings (.600) while leading BYU with four blocks ... posted two kills and two blocks in two games at UNLV ... made her Cougar debut against American, recording two kills on four swings and one block.

Before BYU: Named first-team all-state in 2005 and 2006 while leading Lehi High School to a third-place state finish as a senior in 2006 ... All-Region 7 MVP as a junior and senior ... also named all-state in track as a junior after winning the state championship in the 400-meter dash.

Season Averages Games played: 11 Kills per game: 1.09 Assists per game: 0.36 Digs per game: 0.09 Blocks per game: 1.09 Points per game: 1.73

CHRISTI	NA MEASO		Ma ACK	tch-b	y-Mat	ch SET	SERVE		PAS		DI	.оск			GEN	
Date	Opponent	GP K	E	TA	Pct	A	SA	SE	RE RE	DIG	BS	BA	BE	Total	BHE	Points
	vs Marguette	Did Not Play	_	1A	rct	A	SA	SE	KE	DIG	DO	DA	DE	Total	DIL	romis
Aug 24, 2007 Aug 25, 2007	at Iowa	Did Not Play														
	Wisconsin	Did Not Play														
Aug 31, 2007	American		0	4	.500	0	0	0	0	0	0	1	0	1.0	0	2.5
Sep 01, 2007	Northern Iowa			4	.500	U	U	U	U	U	U	1	U	1.0	U	2.5
Sep 01, 2007		Did Not Play														
Sep 06, 2007	vs Cal Poly	Did Not Play														
Sep 07, 2007	vs Saint Mary's	Did Not Play														
Sep 08, 2007	at Stanford	Did Not Play		_	000				0		0			2.0		2.0
Sep 13, 2007	at UNLV	2 2	2	5	.000	0	0	0	0	0	0	2	0	2.0	0	3.0
Sep 15, 2007	at San Diego St.	Did Not Play														
Sep 18, 2007	at Weber State	Did Not Play														
Sep 22, 2007	Colorado State	Did Not Play														
Sep 28, 2007	at Wyoming	Did Not Play														
Sep 29, 2007	at Air Force		0	10	.600	0	0	0	0	0	1	3	0	4.0	0	8.5
Oct 05, 2007	TCU	Did Not Play														
Oct 06, 2007	NEW MEXICO	Did Not Play														
Oct 09, 2007	UTAH VALLEY		0	2	.000	1	0	0	0	0	0	0	0	0.0	0	0.0
Oct 12, 2007	at Utah	Did Not Play														
Oct 18, 2007	at Colorado State	Did Not Play														
Oct 26, 2007	AIR FORCE	2 1	1	7	.000	1	0	0	0	0	0	3	0	3.0	0	2.5
Oct 27, 2007	WYOMING	Did Not Play														
Nov 01, 2007	at TCU	Did Not Play														
Nov 02, 2007	at New Mexico	Did Not Play														
Nov 09, 2007	UTAH	Did Not Play														
Nov 16, 2007	SAN DIEGO ST.	Did Not Play														
Nov 17, 2007	UNLV		2	10	100	2	0	0	0	1	1	1	2	2.0	0	2.5
Nov 22, 2007	vs New Mexico	Did Not Play														-
Nov 23, 2007	at UNLV	Did Not Play														
Nov 30, 2007	vs Ole Miss	Did Not Play														
Dec 01, 2007	at Washington	Did Not Play														
Totals		11 12	5	38	.184	4	0	0	0	1	2	10	2	12.0	0	19.0



#### Season and Career Highs

#### Kills

Season: 6 at Air Force, 9/29/07 Career: Same

#### Hitting Percentage

Season: .600 at Air Force, 9/29/07

#### Career: Same Assists

Season: 2 vs. UNLV, 11/17/07

Career: Same

#### Digs

Season: 1 vs. UNLV, 11/17/07

Career: Same

#### Total Blocks

Season: 4 at Air Force, 9/29/07

Career: Same

Season: None Career: Same

Nov 09, 2007

Nov 16, 2007

Nov 17, 2007 Nov 22, 2007

Nov 23, 2007 Nov 30, 2007

Dec 01, 2007

Totals

UTAH

UNLV

at UNLV

vs Ole Miss

SAN DIEGO ST.

vs New Mexico

at Washington

115

#### CATHERINE PARKER • 6-2 • Senior • Rightside • Palos Verdes, CA

2007: Saw action in one game at UNLV in the MWC Tournament, recording one block ... played on game against San Diego State in the final home match of her career ... posted four kills on .471 hitting in one game against Air Force ... had two kills, one dig and three blocks against Wyoming ... made her season debut at Air Force starting on the rightside with four kills and three blocks.

Season Averages Games played: 8 Kills per game: 1.25 Digs per game: 0.12 Blocks per game: 0.88 Points per game: 1.69

CATHERI	NE PARKE			ch-b	y-Matc											
			ACK			SET	SERVE		PAS			OCK			GEN	
Date	Opponent	GP K	E	TA	Pct	A	SA	SE	RE	DIG	BS	BA	BE	Total	BHE	Points
Aug 24, 2007	vs Marquette	Did Not Play														
Aug 25, 2007	at Iowa	Did Not Play														
Aug 31, 2007	Wisconsin	Did Not Play														
Sep 01, 2007	American	Did Not Play														
Sep 01, 2007	Northern Iowa	Did Not Play														
Sep 06, 2007	vs Cal Poly	Did Not Play														
Sep 07, 2007	vs Saint Mary's	Did Not Play														
Sep 08, 2007	at Stanford	Did Not Play														
Sep 13, 2007	at UNLV	Did Not Play														
Sep 15, 2007	at San Diego St.	Did Not Play														
Sep 18, 2007	at Weber State	Did Not Play														
Sep 22, 2007	Colorado State	Did Not Play														
Sep 28, 2007	at Wyoming	Did Not Play														
Sep 29, 2007	at Air Force	3 4	2	18	.111	0	0	0	0	0	0	3	2	3.0	0	5.5
Oct 05, 2007	TCU	Did Not Play														
Oct 06, 2007	NEW MEXICO	Did Not Play														
Oct 09, 2007	UTAH VALLEY	Did Not Play														
Oct 12, 2007	at Utah	Did Not Play														
Oct 18, 2007	at Colorado State															
Oct 26, 2007	AIR FORCE	1 4	0	7	.571	0	0	0	0	0	0	0	0	0.0	0	4.0
Oct 27, 2007	WYOMING	2 2	0	6	.333	0	0	0	0	1	0	3	1	3.0	0	3.5
Nov 01, 2007	at TCU	Did Not Play														
Nov 02, 2007	at New Mexico	Did Not Play														
Nov 09, 2007	UTAH	Did Not Play														
Nov 16, 2007	SAN DIEGO ST.		0	1	.000	0	0	0	0	0	0	0	0	0.0	0	0.0
Nov 17, 2007	UNLV	Did Not Play														
Nov 22, 2007	vs New Mexico	Did Not Play														
Nov 23, 2007	at UNLV		0	1	.000	0	0	0	0	0	0	1	1	1.0	0	0.5
Nov 30, 2007	vs Ole Miss	Did Not Play		•	.500	-	~	-	-	-	~	-	-	1.0	-	
Dec 01, 2007	at Washington	Did Not Play														
Totals	at manington	8 10	2	33	.242	0	0	0	0	1	0	7	4	7.0	0	13.5
151115		0 10	-	33	.474	U	9	~	3	*	3	•	-	7.0	3	20.0



#### Season and Career Highs

Season: 4 (twice)

Career: 10 vs. Central Florida, 9/11/04

Hitting Percentage

Season: .571 vs. Air Force, 10/26/07 Career: .667 vs. Air Force, 10/14/05

Season: N/A Career: 1 (three times)

Season: 1 vs. Air Force, 10/26/07 Career: 3 vs. Rutgers, 9/4/04

Total Blocks

Season: 3 (twice)

Career: 7 vs. Quinnipiac, 9/3/04

Season: N/A Career: None

#### ANNIE PINEGAR • 5-8 • Senior • Libero/DS • Pocatello, ID

2007: Team co-captain ... set the BYU record for digs in a season with 466 this year ... seventh in the MWC with 4.14 digs per game ... has posted double-digit digs in all but six matches on the year ... has topped the 20-dig mark seven times this season, including 32 at UNLV in the MWC Tournament, tied for the fifth-most in Cougar history ... posted 20+ digs in back-to-back matches at Weber State (20) and against Colorado State (21) ... posted 6.09 digs per game at the Stanford Invitational, topping the 20-dig mark twice including a season-best 25 digs against No. 17 Cal Poly .. averaged 4.18 digs per contest over three matches at the BYU Molten Classic, posting double-digit digs in each one ... led the Cougars with 18 digs in BYU's five-game win over No. 10 Wisconsin and 14 digs against American, both match highs ... posted a match-high 20 digs at

.000

-1.000

1.000

.000

.000

.000

.500

Season Averages Games played: 115 Kills per game: 0.03 Assists per game: 0.24 Aces per game: 0.23 Digs per game: 4.05 Points per game: 0.27

0.0

0.0

0.0

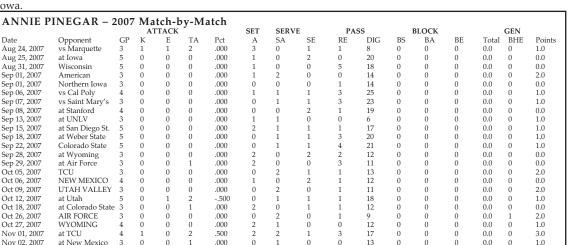
0.0

0.0 0

0.0

0 0 0

0





#### Season and Career Highs

Kills

Season: 1 (four times) Career: Same (five times)

Hitting Percentage

Season: 1.000 vs. UNLV, 11/17/07 Career: 1.000 vs. TCU, 10/6/06

Season: 3 vs. Marquette, 8/24/07

Career: Same (twice)

Season: 32 at UNLV, 11/23/07 Career: 42\* vs. UCSB, 11/30/06

**Total Blocks** 

Season: None Career: Same

1.0

2.0

2.0

1.0

2.0

Season: 2 (six times)

Career: Same (10 times)

\* BYU record

13

18

32

#### BRYN PORTER • 5-10 • Junior • Outside Hitter • Camarillo, CA

2007: Named MWC Player of the Week on Nov. 19 after tying her career high with 17 kills on .467 hitting against San Diego State while posting her fourth double-double with 10 kills and 10 digs against No. 25 UNLV ... notched 15 kills at TCU, her 13th match in double digits ... posted 15 kills against Wyoming while tallying a career-high five aces, becoming just the 13th Cougar in the rally-scoring era to post at least five aces ... posted her second double-double with 11 kills and 14 blocks against CSU while tying her career high with five blocks ... notched the first double-double of her career with 12 kills and 13 digs in BYU's incredible five-game comeback win at SDSU ... tallied a career-high 17 kills against Saint Mary's ... earned Hawkeye Challenge All-Tournament honors.

#### Season Averages Games played: 111 Kills per game: 2.77 Assists per game: 0.28 Aces per game: 0.23 Digs per game: 1.94 Blocks per game: 0.58

Challenge A	All-Tourname	nt h	onors	S.		,	Ü			,			,	Po	ints per	game: 3	.32
BRYN PC	RTER - 200	7 M			Matc	h											
				TACK			SET	SERV		PA			BLOCK			GEN	
Date	Opponent	GP	K	E	TA	Pct	A	SA	SE	RE	DIG	BS	BA	BE	Total	BHE	Points
Aug 24, 2007	vs Marquette	3	10	7	27	.111	0	3	2	2	6	0	0	0	0.0	0	13.0
Aug 25, 2007	at Iowa	5	11	6	31	.161	2	0	4	2	9	0	1	1	1.0	0	11.5
Aug 31, 2007	Wisconsin	5	13	3	36	.278	2	0	4	0	8	0	3	0	3.0	0	14.5
Sep 01, 2007	American	2	5	0	7	.714	1	0	0	0	5	0	1	1	1.0	0	5.5
Sep 01, 2007	Northern Iowa	3	5	2	18	.167	1	0	1	1	4	0	1	0	1.0	0	5.5
Sep 06, 2007	vs Cal Poly	4	12	4	34	.235	1	1	1	4	3	1	1	0	2.0	0	14.5
Sep 07, 2007	vs Saint Mary's	3	17	3	39	.359	0	1	2	2	9	0	2	0	2.0	0	19.0
Sep 08, 2007	at Stanford	4	9	5	33	.121	0	1	1	2	15	0	1	0	1.0	0	10.5
Sep 13, 2007	at UNLV	3	7	3	23	.174	1	0	1	0	7	1	1	1	2.0	0	8.5
Sep 15, 2007	at San Diego St.	5	12	5	36	.194	2	0	2	3	13	0	4	0	4.0	0	14.0
Sep 18, 2007	at Weber State	5	13	5	39	.205	3	1	1	1	9	0	3	0	3.0	0	15.5
Sep 22, 2007	Colorado State	5	11	4	37	.189	2	0	1	3	14	0	5	0	5.0	1	13.5
Sep 28, 2007	at Wyoming	3	5	3	17	.118	0	1	2	0	6	0	1	0	1.0	0	6.5
Sep 29, 2007	at Air Force	3	10	3	18	.389	1	0	2	1	11	0	1	0	1.0	1	10.5
Oct 05, 2007	TCU	3	12	1	29	.379	2	1	1	2	8	0	2	0	2.0	0	14.0
Oct 06, 2007	NEW MEXICO	4	9	4	28	.179	2	1	3	1	6	1	2	0	3.0	0	12.0
Oct 09, 2007	UTAH VALLEY	3	10	4	25	.240	0	1	2	1	7	0	2	0	2.0	0	12.0
Oct 12, 2007	at Utah	5	9	4	30	.167	0	0	2	1	6	0	2	2	2.0	0	10.0
Oct 18, 2007	at Colorado State	3	7	7	23	.000	1	0	1	1	2	0	0	0	0.0	0	7.0
Oct 26, 2007	AIR FORCE	Did	Not Pla	y													
Oct 27, 2007	WYOMING	4	15	3	38	.316	0	5	2	0	2	0	4	0	4.0	0	22.0
Nov 01, 2007	at TCU	4	15	7	36	.222	2	1	3	3	9	0	1	1	1.0	0	16.5
Nov 02, 2007	at New Mexico	3	9	3	26	.231	1	0	0	1	6	2	2	1	4.0	0	12.0
Nov 09, 2007	UTAH	3	9	7	27	.074	1	2	0	0	4	0	2	1	2.0	0	12.0
Nov 16, 2007	SAN DIEGO ST.	4	17	3	30	.467	2	1	4	0	9	0	2	1	2.0	0	19.0
Nov 17, 2007	UNLV	4	10	3	39	.179	0	0	1	1	10	0	1	1	1.0	0	10.5
Nov 22, 2007	vs New Mexico	5	12	4	30	.267	0	1	2	3	13	1	4	0	5.0	0	16.0
Nov 23, 2007	at UNLV	5	16	5	57	.193	3	1	1	6	5	0	4	0	4.0	0	19.0
Nov 30, 2007	vs Ole Miss	3	7	2	23	.217	0	2	0	0	7	0	3	0	3.0	0	10.5
Dec 01, 2007	at Washington	5	10	6	33	.121	1	2	3	2	2	0	2	0	2.0	0	13.0
Totals	0	111	307	116	869	.220	31	26	49	43	215	6	58	10	64.0	2	368.0



#### Season and Career Highs

Kills

Season: 17 (twice) Career: Same

Hitting Percentage

Season: .714 vs. American, 9/1/07

Career: Same
Assists

Season: 3 (twice)

Career: Same (five times)

Digs

Season: 15 at Stanford, 9/8/07

Career: Same (twice)

**Total Blocks** 

Season: 5 vs. Colorado St., 9/22/07

Career: Same (twice)

Aces

Season: 5 vs. Wyoming, 10/27/07

Career: Same

#### KIANA ROGERS • 5-11 • RS Freshman • Setter • Diamond Springs, CA

2007: Has posted five double-doubles, including 63 assists and a career-high 19 digs against Colorado State ... tallied career high in assists (72) and digs (16) against San Diego State while leading BYU to a .306 hitting percentage and an incredible five-game comeback win ... made her first career start against No. 10 Wisconsin, pacing BYU to a .324 attack percentage in the five-game win while posting 63 assists and five blocks ... made her Cougar debut at Iowa in the Hawkeye Challenge, entering the match late in game one and helping BYU post a five-game comeback victory ... tallied a double-double in her first match with 51 assists and 12 digs

65

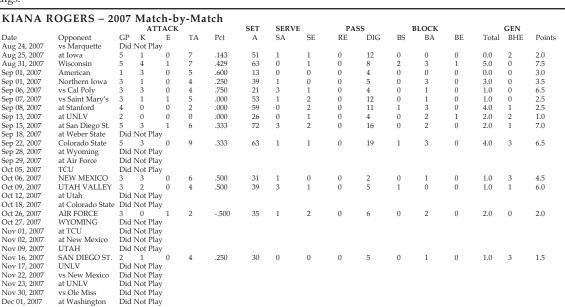
25

Totals

.323

595 15

Season Averages
Games played: 47
Kills per game: 0.53
Assists per game: 12.66
Aces per game: 0.32
Digs per game: 2.40
Blocks per game: 0.57
Points per game: 1.19





Season and Career Highs

Kills

Season: 4 vs. Wisconsin, 8/31/07

Career: Same

Hitting Percentage

Season: .750 vs. Cal Poly, 9/6/07

Career: Same Assists

Season: 72 at SDSU, 9/15/07

Career: Same

Digs

Season: 19 vs. Colorado St., 9/22/07

Career: Same Total Blocks

Season: 5 vs. Wisconsin, 8/31/07

Career: Same

Aces

Season: 3 (three times)

Career: Same

113

22

27.0

16

56.0

# AMY SCHLAUDER • 6-1 • Junior • Setter • Las Vegas, NV

2007: Led the MWC in assists in league games (14.55) while ranking second overall ... also ninth in blocks in conference play (1.23) ... has notched double-doubles four double-doubles on the year ... helped BYU hit .337 against No. 6 Washington while putting up a career-high 71 assists ... posted a personal-best nine blocks and tied her career high with 18 digs against No. 25 UNLV while tossing up 57 assists for her second double-double of the season ... posted a career-high six kills and a season-best 63 assists at TCU ... tallied a career-high eight rejections against Wyoming ... put up a then-career-best seven blocks at Utah while helping BYU record its first win on Crimson Court since 2000 ... paced BYU to two sweeps and a .330 hitting percentage on the weekend at Wyoming and Air Force, averaging 15.67 assists per game ... recorded her first double-double of the season with 62 assists and 11 digs at Weber State.

Season Averages
Games played: 72
Kills per game: 0.44
Assists per game: 13.69
Aces per game: 0.08
Digs per game: 2.11
Blocks per game: 0.89
Points per game: 0.99

Season Averages

Games played: 2

Kills per game: 2.00 Points per game: 2.00

AMY SCHI	AMY SCHLAUDER – 2007 Match-by-Match  ATTACK SET SERVE PASS BLOCK GEN																
							SET	SERVE		PASS	3	BL	OCK			GEN	
Date	Opponent	GP	K	E	TA	Pct	A	SA	SE	RE	DIG	BS	BA	BE	Total	BHE	Points
Aug 24, 2007	vs Marquette	3	0	0	1	.000	36	2	4	0	5	0	0	0	0.0	2	2.0
	at Iowa	2	0	0	2	.000	9	0	2	0	1	0	0	1	0.0	0	0.0
	Wisconsin	Did	Not Play														
Sep 01, 2007	American	2	0	1	1	-1.000	32	0	2	0	3	0	2	1	2.0	0	1.0
Sep 01, 2007	Northern Iowa	Did	Not Play														
Sep 06, 2007	vs Cal Poly	2	0	1	2	500	24	0	1	0	2	1	0	1	1.0	0	1.0
Sep 07, 2007	vs Saint Mary's	Did	Not Play														
Sep 08, 2007	at Stanford	Did	Not Play														
Sep 13, 2007	at UNLV	1	2	0	2	1.000	14	0	0	0	1	0	0	0	0.0	1	2.0
Sep 15, 2007	st San Diego St.	Did	Not Play														
Sep 18, 2007	at Weber State	5	3	0	4	.750	62	0	2	0	11	0	3	0	3.0	3	4.5
Sep 22, 2007	Colorado State	Did	Not Play														
Sep 28, 2007	at Wyoming	3	1	0	2	.500	45	0	0	0	6	0	6	2	6.0	0	4.0
Sep 29, 2007	at Air Force	3	2	1	3	.333	49	0	1	1	8	0	1	1	1.0	0	2.5
Oct 05, 2007	TCU	3	2	0	2	1.000	49	0	1	0	4	0	3	0	3.0	1	3.5
Oct 06, 2007	NEW MEXICO	2	0	0	2	.000	25	0	0	0	1	0	1	0	1.0	1	0.5
Oct 09, 2007	UTAH VALLEY	Did	Not Play														
Oct 12, 2007	at Utah	5	3	0	7	.429	60	0	1	0	7	0	7	0	7.0	0	6.5
Oct 18, 2007	at Colorado State	3	1	0	3	.333	44	0	0	0	8	0	2	0	2.0	0	2.0
Oct 26, 2007	AIR FORCE	Did	Not Play														
Oct 27, 2007	WYOMING	4	2	0	4	.500	54	0	2	0	9	0	8	0	8.0	2	6.0
Nov 01, 2007	at TCU	4	6	3	12	.250	63	0	0	0	8	0	2	0	2.0	1	7.0
Nov 02, 2007	at New Mexico	3	1	0	2	.500	45	0	1	0	8	0	5	0	5.0	0	3.5
Nov 09, 2007	UTAH	3	2	1	6	.167	48	0	1	0	9	0	2	0	2.0	1	3.0
Nov 16, 2007	SAN DIEGO ST.	2	0	0	2	.000	29	0	0	0	5	1	2	0	3.0	0	2.0
Nov 17, 2007	UNLV	4	3	0	5	.600	57	1	0	1	18	1	8	0	9.0	0	9.0
Nov 22, 2007	vs New Mexico	5	1	1	4	.000	63	3	0	0	14	0	2	0	2.0	0	5.0
	at UNLV	5	0	0	3	.000	69	0	0	0	12	0	1	0	1.0	2	0.5
	vs Ole Miss	3	1	1	3	.000	38	0	0	1	7	0	0	0	0.0	1	1.0
Dec 01, 2007	at Washington	5	2	0	4	.500	71	0	0	0	5	0	6	4	6.0	3	5.0
Totals	Ü	72	32	9	76	.303	986	6	18	3	152	3	61	10	64.0	18	71.5



Season and Career Highs

Kills

Season: 6 at TCU, 11/1/07

Career: Same

Hitting Percentage

Season: 1.000 (twice) Career: 1.000 (nine times)

Assists

Season: 71 at Washington, 12/1/07

Career: Same

Digs

Season: 18 vs. UNLV, 11/17/07

Career: Same (twice)

Total Blocks

Season: 9 vs. UNLV, 11/17/07

Career: Same

Aces

Season: 3 vs. New Mexico, 11/22/07

Career: Same (twice)

#### MARISA VANDERSTEEN • 6-1 • Sophomore • Middle Blocker • Sandy, UT

**2007:** Posted a season-high three kills in one game against Air Force in just her second match of the season ... made her season debut in the third game against Utah Valley, putting down one kill on one swing.

**2006:** Played in 10 matches last season, starting in three in place of the injured Dyer ... averaged 1.32 bpg and 1.21 kpg on .347 hitting ... recorded 10 kills against New Mexico on .667 hitting

NAME OF THE PROPERTY OF THE PARTY OF THE PAR

with five blocks ... posted a career-high six blocks against Texas A&M CC ... made her Cougar debut against Central Florida at the UCF Fall Invitational ... recorded three kills on three swings and two blocks against Stetson.

MARISA V	VANDERSTE	EEN - 2007	Match	ı-by-Ma	tch										
		ATTA		,	SET	SERVE		PAS	SS	I	BLOCK			GEN	
Date	Opponent	GP K E	TA	Pct	A	SA	SE	RE	DIG	BS	BA	BE	Total	BHE	Points
Aug 24, 2007	vs Marquette	Did Not Play													
Aug 25, 2007	at Iowa	Did Not Play													
Aug 31, 2007	Wisconsin	Did Not Play													
Sep 01, 2007	American	Did Not Play													
Sep 01, 2007	Northern Iowa	Did Not Play													
Sep 06, 2007	vs Cal Poly	Did Not Play													
Sep 07, 2007	vs Saint Mary's	Did Not Play													
Sep 08, 2007	at Stanford	Did Not Play													
Sep 13, 2007	at UNLV	Did Not Play													
Sep 15, 2007	at San Diego St.	Did Not Play													
Sep 18, 2007	at Weber State	Did Not Play													
Sep 22, 2007	Colorado State	Did Not Play													
Sep 28, 2007	at Wyoming	Did Not Play													
Sep 29, 2007	at Air Force	Did Not Play													
Oct 05, 2007	TCU	Did Not Play													
Oct 06, 2007	NEW MEXICO	Did Not Play													
Oct 09, 2007	UTAH VALLEY	1 1 0	1	1.000	0	0	0	0	0	0	0	0	0.0	0	1.0
Oct 12, 2007	at Utah	Did Not Play													
Oct 18, 2007	at Colorado State	Did Not Play													
Oct 26, 2007	AIR FORCE	1 3 2	. 7	.143	0	0	0	0	0	0	0	1	0.0	0	3.0
Oct 27, 2007	WYOMING	Did Not Play													
Nov 01, 2007	at TCU	Did Not Play													
Nov 02, 2007	at New Mexico	Did Not Play													
Nov 09, 2007	UTAH	Did Not Play													
Nov 16, 2007	SAN DIEGO ST.	Did Not Play													
Nov 17, 2007	UNLV	Did Not Play													
Nov 22, 2007	vs New Mexico	Did Not Play													
Nov 23, 2007	at UNLV	Did Not Play													
Nov 30, 2007	vs Ole Miss	Did Not Play													
Dec 01, 2007	at Washington	Did Not Play													
Totals		2 4 2	8	.250	0	0	0	0	0	0	0	1	0.0	0	4.0



#### Season and Career Highs

Kills

Season: 3 vs. Air Force, 10/26/07 Career: 10 vs. New Mexico, 10/7/06

Hitting Percentage

Season: 1.000 vs. UVU, 10/09//07 Career: 1.000 vs. Stetson, 8/26/06

Assists

Season: N/A

Career: 1 vs. TCU, 10/6/06

Digs

Season: N/A

Career: 3 vs. TCU, 10/6/06

Total Blocks

Season: N/A

Career: 6 vs. Texas A&M CC, 9/2/2006

Aces

Season: N/A

Career: 1 vs. Texas A&M CC, 9/2/2006

BYU Player 2007	Seasor	ı & Caree	r Hiahs			
, ,			3			
#1 Chelsea Goodman Career	<b>Kills</b> 26 27	<b>Hitting</b> .486 .531	Assists 3 same	<b>Aces</b> 4 5	<b>Digs</b> 21 27	Blks 12 same
#4 Ashton Hansen	18	.750	4	<del>-</del>	3	13
Career	same	same	same	-	same	same
#7 Christina Measom	6	.600	2	_	1	4
Career	same	same	same	_	same	same
#8 Marisa Vandersteen Career	1 10	1.000 1.000	_ 1	_ 1	<del>-</del> 3	6
#9 Kiana Rogers	4	.750	72	3	16	5
Career	same	same	same	same	same	same
#10 Erica Lott	23	.423	3	4	21	6
Career	26	.556	same	5	same	14
#11 Annie Pinegar	1	1.000	3	2	32	
Career	same	1.000	same	same	42*	
#12 Catherine Parker	4	.571	–	<del>-</del>	1 3	3
Career	10	.667	same	-		7
#13 Bryn Porter	17	.714	3	5	15	5
Career	same	same	same	same	same	same
#14 Christy Carpenter	8	.111	2	2	6	2
Career	same	same	same	same	same	same
#15 Amy Schlauder	6	1.000	71	3	18	9
Career	same	same	same	3	18	same
#16 Stephanie Lau	1	1.000	_	3	8	<del>-</del>
Career	same	same	1	4	same	-
#20 Jenna Judkins	-	_	1	<del>-</del> 3	9	-
Career	4	1.000	61		14	3
#44 Rachel Dyer Career * Indicates BYU record	22 same	.750 same	4 same	3 –	7 same	12 same

2007 BYU Record TEAM RECORD W-L.
Overall 23-7 Conference 12-4 Home. 10-2 Away. 9-4 Neutral 4-1
3 games       12-2         4 games       4-3         5 games       7-2
when win first game.15-4when win first two games.12-0when lose first game.8-3when lose first two games.2-3
when attack pct. over .400         0-0           when attack pct. over .300         13-0           when attack pct. over .200         23-4           when atack pct. under .200         0-3           when have higher attack percentage         21-2           when opponent has higher attack percentage         25           when have more kills         21-1           when poponent has more kills         2-6           when have more aces         14-1           when opponent has more aces         7-6           when have same aces as opponent         20           when have same service errors.         15-5           when opponent has more service errors         3-2           when have same service errors         7-6           when opponent has more return errors         7-6           when have same return errors as opponent         2-0           when have same return errors         15-3           when have more than 5 return errors         7-3           when have more digs         20-3           when have same digs         1-0           when have same team blocks         16-3           when opponent has more team blocks         5-4           when opponent has more team blocks         5-4           when oppon
on Mondays       0-0         on Tuesdays       2-0         on Wednesdays       0-0         on Thursdays       2-3         on Fridays       11-1         on Saturdays       8-3

#### 2007 MATCH-BY-MATCH LEADERS

OPPONENT	KILLS	ATTEMPTS	ATTACK % (Min 8 Att.)	ASSISTS	DIGS	TOTAL BLOCKS
vs. Marquette	Goodman - 14	Lott - 28	Dyer750	Schlauder - 36	Lott - 11	Goodman, Hansen - 4
@ Iowa	Goodman - 22	Goodman - 60	Hansen417	Rogers - 51	Goodman - 21	Dyer - 3
No. 10 Wisconsin	Dyer - 20	Goodman - 47	Dyer600	Rogers - 63	Pinegar - 18	Hansen - 8
American	Goodman - 14	Goodman - 27	Dyer389	Schlauder - 32	Pinegar - 14	Lott - 4
Northern Iowa	Goodman - 15	Goodman - 31	Hansen750	Rogers - 39	Goodman - 16	Dyer, Goodman - 6
vs. No. 17 Cal Poly	Goodman - 17	Goodman - 44	Hansen400	Schlauder - 24	Pinegar - 25	Hansen - 8
vs. Saint Mary's	Porter - 17	Porter - 39	Hansen538	Rogers - 53	Pinegar - 23	Dyer - 6
@ No. 2 Stanford	Goodman - 19	Goodman - 55	Dyer500	Rogers - 59	Pinegar - 19	Dyer - 5
@ UNLV	Goodman - 16	Goodman - 36	Goodman250	Rogers - 26	Porter - 7	Measom, Porter, Rogers - 2
@ San Diego St.	Lott - 22	Goodman - 53	Dyer542	Rogers - 72	Pinegar - 17	Hansen - 6
@ Weber St.	Lott - 23	Lott - 54	Dyer464	Schlauder - 62	Pinegar - 20	Dyer - 11
Colorado State	Goodman - 20	Goodman - 46	Hansen474	Rogers - 63	Pinegar - 21	Hansen - 13
@ Wyoming	Lott - 13	Goodman - 32	Hansen636	Schlauder - 45	Pinegar - 12	Dyer - 7
@ Air Force	Goodman - 17	Goodman - 42	Measom600	Schlauder - 49	Goodman - 13	Measom - 4
TCU	Goodman - 18	Goodman - 35	Goodman486	Schlauder - 49	Goodman - 17	Hansen - 8
New Mexico	Dyer - 17	Goodman - 42	Dyer448	Rogers - 31	Lott - 13	Dyer, Hansen, Lott - 4
Utah Valley	Goodman - 12	Goodman - 26	Hansen455	Rogers - 39	Goodman - 13	Dyer, Hansen, Lott - 3
@ Utah	Goodman - 21	Goodman - 43	Goodman326	Schlauder - 60	Pinegar - 18	Hansen - 13
@ No. 21 Colorado State	Goodman - 20	Goodman - 40	Goodman325	Schlauder - 44	Goodman - 16	Hansen - 5
Air Force	Goodman - 9	Goodman - 22	Dyer471	Rogers - 35	Judkins, Pinegar - 9	Dyer, Measom - 3
Wyoming	Dyer - 18	Goodman - 42	Dyer571	Schlauder - 54	Goodman - 17	Dyer - 10
@ TCU	Lott, Porter - 15	Goodman - 47	Hansen500	Schlauder - 63	Pinegar - 17	Dyer - 7
@ New Mexico	Dyer, Lott - 12	Goodman - 35	Dyer625	Schlauder - 45	Pinegar - 13	Dyer - 8
Utah	Goodman - 17	Goodman - 41	Dyer571	Schlauder - 48	Lott - 12	Hansen - 4
San Diego State	Lott - 18	Goodman - 43	Porter467	Rogers - 30	Pinegar - 13	Dyer, Hansen - 5
No. 25 UNLV	Goodman - 23	Goodman - 61	Goodman311	Schlauder - 57	Pinegar - 26	Dyer - 10
vs. New Mexico	Goodman - 21	Goodman - 56	Dyer409	Schlauder - 63	Pinegar - 18	Hansen - 9
at UNLV	Goodman - 22	Goodman - 64	Hansen571	Schlauder - 69	Pinegar - 32	Dyer - 8
vs. Ole Miss	Goodman - 17	Goodman - 31	Goodman484	Schlauder - 38	Goodman - 13	Hansen - 9
at No. 6 Washington	Dyer - 22	Goodman - 42	Hansen706	Schlauder - 71	Goodman - 20	Dyer, Hansen, Schlauder - 6

#### THE LAST TIME A BYU PLAYER HAD ...

#### **20-PLUS KILLS**

22 Rachel Dyer at Washington, 12/01/2007

#### 25-PLUS KILLS

26 Chelsea Goodman vs. UCSB, 11/30/2006

#### **30-PLUS KILLS**

32 Nina Puikkonen at Cal Poly-SLO, 11/23/2001

#### 35-PLUS KILLS

36 Angie Walker vs. Wyoming, 09/30/1994

#### **40-PLUS KILLS**

--None

#### 60-PLUS ASSISTS

71 Amy Schlauder at Washington, 12/01/2007

#### **80-PLUS ASSISTS**

89 Anna-Lena Smith vs. Hawai'i, 11/28/1998

#### 20-PLUS DIGS

32 Annie Pinegar at UNLV, 11/23/2007

26 Chelsea Goodman at UNLV, 11/23/2007

#### 25-PLUS DIGS

32 Annie Pinegar at UNLV, 11/23/2007

26 Chelsea Goodman at UNLV, 11/23/2007

#### **30-PLUS DIGS**

32 Annie Pinegar at UNLV, 11/23/2007

#### 35-PLUS DIGS

42 Annie Pinegar vs. UC Santa Barbara, 11/30/2006

#### 10-PLUS BLOCK ASSISTS

12 Rachel Dyer vs. Wyoming, 11/11/2006

#### 15-PLUS BLOCK ASSISTS

15 Melissa Layton vs. Hawai`i, 11/28/1998

#### 5-PLUS BLOCK SOLOS

5 Jackie Bundy at Pepperdine, 10/18/2000

#### 10-PLUS BLOCKS

10 Rachel Dyer vs. Wyoming, 10/27/2007

#### 15-PLUS BLOCKS

17 Lindsey Metcalf at UNLV, 09/28/2002

#### 4-PLUS SERVICE ACES

4 Erica Lott at TCU, 11/01/2007

#### 8-PLUS SERVICE ACES

8 Lauren Richards vs. Air Force, 11/20/2003

#### HIT .800 OR BETTER (MIN. 10 ATTEMPTS)

.846 Lexi Brown Patterson vs. New Mexico, 10/15/2005

#### HIT .900 OR BETTER (MIN. 10 ATTEMPTS)

.909 Sunny Tonga-Mahe vs. Wyoming, 10/23/1999

#### HIT 1.000 (MIN. 10 ATTEMPTS)

-None

#### THE LAST TIME BYU AS A TEAM HAD ...

#### 80-PLUS KILLS

81 at Washington, 12/01/2007

#### 90-PLUS KILLS

105 vs. Hawai`i, 11/28/1998

#### 100-PLUS KILLS

105 vs. Hawai`i, 11/28/1998

#### 200-PLUS ATTEMPTS

224 at UNLV, 11/23/2007

#### 250-PLUS ATTEMPTS

305 vs. Hawai'i, 11/28/1998

#### **300-PLUS ATTEMPTS**

305 vs. Hawai`i, 11/28/1998

#### HIT .400 OR BETTER

.438 at Air Force, 11/18/2006

#### HIT .450 OR BETTER

.489 vs. Weber State, 10/05/2004

#### HIT .500 OR BETTER

.505 vs. Utah State, 10/06/1988

#### HIT .600 OR BETTER

.600 vs. Colorado St., 10/15/1982

#### 10-PLUS SERVICE ACES

10 at TCU, 11/01/2007

#### 15-PLUS SERVICE ACES

17 vs. Cal Poly-SLO, 11/30/1991

#### 20-PLUS SERVICE ACES

20 vs. Weber State, 09/25/1985

#### 20-PLUS BLOCKS

26 at Utah, 10/12/2007

#### 25-PLUS BLOCKS

26 at Utah, 10/12/2007

#### **30-PLUS BLOCKS**

30.5 at Wyoming, 10/12/2006

#### 10-PLUS BLOCK SOLOS

15 vs. New Mexico, 11/14/1987

#### 15-PLUS BLOCK SOLOS

15 vs. New Mexico, 11/14/1987

#### 30-PLUS BLOCK ASSISTS

34 vs. Wyoming, 10/27/2007

#### 50-PLUS BLOCK ASSISTS

52 at Utah, 10/12/2007

#### 80-PLUS DIGS

101 at UNLV, 11/23/2007

#### **100-PLUS DIGS**

101 at UNLV. 11/23/2007

#### 120-PLUS DIGS

130 vs. Utah, 11/06/1991

#### **80-PLUS ASSISTS**

80 at UNLV, 11/23/2007

#### 90-PLUS ASSISTS

101 vs. Hawai`i, 11/28/1998

#### 100-PLUS ASSISTS

101 vs. Hawai`i, 11/28/1998

# BYU Cougars BYU Cougars Combined Team Statistics (as of Dec 02, 2007) All matches

RECORD: ALL MATO CONFEREN						OVER (23-	7		(:	HOMI 10-2	2 )			AWAY 9-4 6-2	l)		,	NEUT ( 4-	·1		
NON-CONE						(11-		)	ì	4-0	•		(		•			•	·1	)	
			A	TTACE	<b>(</b> -			SET		-SERVE			DI	G		І	BLOCKI	NG			
## STATS SUMMARY	G	K	K/G	E	TA	Pct		A A/G	SA	SE	SA/G	RE	DIG	D/G	BS	BA	Total	B/G	BE	BHE	Points
44 DYER, Rachel	115	387	3.37	90	718	.414	3	7 0.32	21	46	0.18	0	95	0.83	8	142	150	1.30	7	4	487.0
4 HANSEN, Ashton	106	218	2.06	52	421	. 394	4	6 0.43	0	1	0.00	3	15	0.14	4	150	154	1.45	6	6	297.0
9 ROGERS, Kiana	47	25	0.53	4	65	. 323	59	5 12.66	15	14	0.32	0	113	2.40	5	22	27	0.57	2	16	56.0
15 SCHLAUDER, Amy	72	32	0.44	9	76	.303		6 13.69	6	18	0.08	3	152		3		64		10	18	71.5
8 VANDERSTEEN, Marisa		4		2	8	. 250		0.00	0	0	0.00	0	0	0.00	0	0	0	0.00	1	0	4.0
12 PARKER, Catherine	8	10		2	33	. 242		0.00	0	0	0.00	0	1	0.12	0	7	7		4	0	13.5
1 GOODMAN, Chelsea	110	484	4.40		1204	.242		6 0.15	38	68	0.35	21	388	3.53	7		77		15	4	564.0
13 PORTER, Bryn	111	307		116	869	.220		1 0.28	26	49	0.23	43		1.94	6	58	64	0.58	10	2	368.0
10 LOTT, Erica	110	375		182	923	.209		6 0.24	28		0.25	34			4	98	102		28	1	
7 MEASOM, Christina	11		1.09	5	38	.184		4 0.36	0		0.00	0	1	0.09	2	10		1.09	2	0	19.0
11 PINEGAR, Annie	115	4		3	13	.077		8 0.24	27		0.23	51		4.05	0	0	0		0	1	31.0
14 CARPENTER, Christy	10	10	1.60	12 0	62 0	.065		2 0.20 2 0.18	2	0	0.20	1	13 18	1.30	0	4 0	4		0	0	20.0
20 JUDKINS, Jenna	11 12		0.00	2	3	.000		2 0.18 0 0.00	4		0.00	2		1.64 0.92	0	0	0	0.00	0	0	0.0 5.0
16 LAU, Stephanie TEAM					_				_	_		3					·			_	
BYU COUGARS					4433			3 15.42						15.30				3.04	85		2392.0
Opponents	. 115	1657	14.41	769	4552	.195	153	5 13.35	161	247	1.40	167	1601	13.92	60	463	291.5	2.53	75	64	2109.5
TEAM STATISTICS	В	BY	OPP		DATI	2		OPPONEN'	r		V	W/L	SCORE	SCOR	E-BY	(-GAI	ME			ΑT	TEND
ATTACK				4	- Aug	24	vs	Marqueti	 :e		r	7 7	3-0	30-2	3,30	)–27	, 30–22				181
Kills	187	15	1657		- Aug			Iowa			V	N	3-2					,30-26,	15-1	L3	1584
Errors	67	2	769	,	` Aug	31		#10 WIS	CONSIN	BADG	ERS V	Ñ	3-2	26-3	0,30	)-25	, 30-15	,26-30,	15-1	L3	3880
Total Attacks	443	3	4552	,	Sep	01		AMERICA	N EAGL	ES	V	N N	3-0	30-1	8,30	)–19,	, 30–28				342
Attack Pct	. 27	1	.195	,	` Sep	01		NORTHER	AWOI N	1	V	Ñ	3-0	30-2	7,30	) <del>-</del> 26,	,30-18				906
Kills/Game	16.	3	14.4	9	Sep	06	vs	#17 Cal	Poly			L	1-3	30-2	2,26	5-30,	,21-30	,24-30			412
SET				9	Sep	07	vs	Saint Ma	ary's		V	Ñ	3-0	32-3	0,30	)-22,	, 31–29				636
Assists	177	13	1535	9	Sep	80	at	#2 Stan	ford			L	1-3	30-2	8,18	3-30,	, 22-30	,26-30			1478
Attempts	405	3	4112	,	Sep	13	at	UNLV				L	0-3	20-3	0,26	5–30,	, 23–30				866
Assist Pct	. 43	37	. 373	4	Sep	15		San Die	•	ite	V	N	3-2					,30-24,			562
Assists/Game	15.	4	13.3		Sep			Weber St			V	N	3-2					,30-15,			908
SERVE					Sep			COLORADO				L	2-3					, 30–22,	9-15	5	1705
Aces	16		161		Sep			Wyoming	-	rls		N	3-0				, 30–21				783
Errors	29		247		Sep			Air For				N	3-0				, 30–27				296
Attempts	313		2895		Oct			TCU HORI		ROGS	V	N _	3-0				, 30–21				1612
Serve Pct	. 90		. 915	,	Oct			NEW MEX			_	L	1-3					,25-30			1211
Aces/Game	1.	5	1.4		Oct			UTAH VAI	LLEY			N T	3-0				,30-13	06.00	1		1364
SERVE RECEPTIONS	1.0	٠,	1.67		Oct			Utah		<b>GL-L-</b>		N T	3-2					,26–30,	15-	'	1532
Errors	16 1.		167 1.5		Oct			#21 Cold		State		L	0-3 3-0				, 28–30				3932
Errors/Game					Oct Oct			AIR FOR		DT C		N 					,30-15	20 24			1322
Attempts Reception Pct	260 . 93		2816 .941		Nov			WYOMING TCU Hori				N N	3-1 3-1					,30-24 ,30-23			1220 663
DEFENSE	. 93	00	. 541		Nov			New Mex:		.ogs		N N	3-1		•	,	, 31–29 , 30–22	, 30–23			1427
Digs	175	9	1601		Nov			UTAH UTI				N N	3-0				, 30–22 , 30–25				4509
Digs/Game	15.		13.9		Nov			SAN DIE		ידי		7	3-1					, 30–23			905
BLOCKING	13.	3	13.3		Nov			#25 UNL				7	3-1					,30-23			1888
Block Solo	3	39	60		Nov			New Mex				7	3-2					,30-19,	16-1		-
Block Assist	62		463		Nov			UNLV				L	2-3					,24-30,			_
Total Blocks	350.		291.5		Nov			Ole Mis	3		V	7 - K	3-0				, 30–24	, = = = = ;		-	800
Blocks Per Game	3.		2.5		Dec			#6 Wash:		ı		WI	3-2					, 30-22,	15-1	L3	2471
Block Errors		35	75				-				-					,		,	-		
BALL HANDLING ERRORS		3	64	4	- Hawl	ceye Ch	alle	nge													
ATTENDANCE						Molten		-													
Total	2086	4	16502					ational													
Dates/Avg Per Date	12/173		3/1269	ŧ	MWC	Tourna	ment														
Neutral site #/Avg	5/40																				
Current win streak		2	-																		
Home win streak		6	_																		

Home win streak...

#### BYU Cougars BYU Cougars Combined Team Statistics (as of Dec 02, 2007) NCAA Tournament

10 LOTT, Erica	E Points 0 27.0 0 4.0 0 31.5 0 34.5 0 40.0 4 6.0 0 23.5 0 0.0
CONFERENCE	0 27.0 0 4.0 0 31.5 0 34.5 0 40.0 4 6.0 0 23.5 0 0.0
NON-CONFERENCE (2-0) (0-0) (1-0) (1-0) (1-0) (1-0) (1-0) (1-0) (1-0) (1-0) (1-0) (1-0) (1-0) (1-0) (1-0) (1-0) (1-0) (1-0) (1-0) (1-0) (1-0) (1-0) (1-0) (1-0) (1-0) (1-0) (1-0) (1-0) (1-0) (1-0) (1-0) (1-0) (1-0) (1-0) (1-0) (1-0) (1-0) (1-0) (1-0) (1-0) (1-0) (1-0) (1-0) (1-0) (1-0) (1-0) (1-0) (1-0) (1-0) (1-0) (1-0) (1-0) (1-0) (1-0) (1-0) (1-0) (1-0) (1-0) (1-0) (1-0) (1-0) (1-0) (1-0) (1-0) (1-0) (1-0) (1-0) (1-0) (1-0) (1-0) (1-0) (1-0) (1-0) (1-0) (1-0) (1-0) (1-0) (1-0) (1-0) (1-0) (1-0) (1-0) (1-0) (1-0) (1-0) (1-0) (1-0) (1-0) (1-0) (1-0) (1-0) (1-0) (1-0) (1-0) (1-0) (1-0) (1-0) (1-0) (1-0) (1-0) (1-0) (1-0) (1-0) (1-0) (1-0) (1-0) (1-0) (1-0) (1-0) (1-0) (1-0) (1-0) (1-0) (1-0) (1-0) (1-0) (1-0) (1-0) (1-0) (1-0) (1-0) (1-0) (1-0) (1-0) (1-0) (1-0) (1-0) (1-0) (1-0) (1-0) (1-0) (1-0) (1-0) (1-0) (1-0) (1-0) (1-0) (1-0) (1-0) (1-0) (1-0) (1-0) (1-0) (1-0) (1-0) (1-0) (1-0) (1-0) (1-0) (1-0) (1-0) (1-0) (1-0) (1-0) (1-0) (1-0) (1-0) (1-0) (1-0) (1-0) (1-0) (1-0) (1-0) (1-0) (1-0) (1-0) (1-0) (1-0) (1-0) (1-0) (1-0) (1-0) (1-0) (1-0) (1-0) (1-0) (1-0) (1-0) (1-0) (1-0) (1-0) (1-0) (1-0) (1-0) (1-0) (1-0) (1-0) (1-0) (1-0) (1-0) (1-0) (1-0) (1-0) (1-0) (1-0) (1-0) (1-0) (1-0) (1-0) (1-0) (1-0) (1-0) (1-0) (1-0) (1-0) (1-0) (1-0) (1-0) (1-0) (1-0) (1-0) (1-0) (1-0) (1-0) (1-0) (1-0) (1-0) (1-0) (1-0) (1-0) (1-0) (1-0) (1-0) (1-0) (1-0) (1-0) (1-0) (1-0) (1-0) (1-0) (1-0) (1-0) (1-0) (1-0) (1-0) (1-0) (1-0) (1-0) (1-0) (1-0) (1-0) (1-0) (1-0) (1-0) (1-0) (1-0) (1-0) (1-0) (1-0) (1-0) (1-0) (1-0) (1-0) (1-0) (1-0) (1-0) (1-0) (1-0) (1-0) (1-0) (1-0) (1-0) (1-0) (1-0) (1-0) (1-0) (1-0) (1-0) (1-0) (1-0) (1-0) (1-0) (1-0) (1-0) (1-0) (1-0) (1-0) (1-0) (1-0) (1-0) (1-0) (1-0) (1-0) (1-0) (1-0) (1-0) (1-0) (1-0) (1-0) (1-0) (1-0) (1-0) (1-0) (1-0) (1-0) (1-0) (1-0) (1-0) (1-0) (1-0) (1-0) (1-0) (1-0) (1-0) (1-0) (1-0) (1-0) (1-0) (1-0) (1-0) (1-0) (1-0) (1-0) (1-0) (1-0) (1-0) (1-0) (1-0) (1-0) (1-0) (1-0) (1-0) (1-0) (1-0) (1-0) (1-0) (1-0) (1-0) (1-0) (1-0) (1-0) (1-0) (1-0) (1-0) (1-0) (1-0) (1-0) (1-0	0 27.0 0 4.0 0 31.5 0 34.5 0 40.0 4 6.0 0 23.5 0 0.0
## STATS SUMMARY  G K K/G E TA Pct A A/G SA SE SA/G RE DIG D/G BS BA Total B/G BE BE  4 HANSEN, Ashton 8 19 2.38 2 24 .708 4 0.50 0 0 0.00 1 0 0.00 1 14 15 1.88 0  11 PINEGAR, Annie 8 1 0.12 0 2 .500 1 0.12 3 1 0.38 4 23 2.88 0 0 0 0.00 0  44 DYER, Rachel 8 26 3.25 7 48 .396 4 0.50 2 3 0.25 0 4 0.50 0 7 7 0.88 1  10 LOTT, Erica 8 30 3.75 10 59 .339 1 0.12 1 3 0.12 2 21 2.62 1 5 6 0.75 1  1 GOODMAN, Chelsea 8 33 4.12 12 73 .288 2 0.25 3 5 0.38 2 33 4.12 1 6 7 0.88 1  15 SCHLAUDER, Amy 8 3 0.38 1 7 .286 109 13.62 0 0 0.00 1 12 1.50 0 6 6 0.75 4  13 PORTER, Bryn 8 17 2.12 8 56 .161 1 0.12 4 3 0.50 2 9 1.12 0 5 5 0.62 0  16 LAU, Stephanie 1 0 0.00 0 0 0.00 0 0.00 0 0 0.00 0 0 0.00 0 0 0.00 0  #TM  BYU COUGARS 8 129 16.12 40 269 .331 122 15.25 13 15 1.62 12 102 12.75 3 43 24.5 3.06 7  Opponents BY OPP DATE OPPONENT W/L SCORE SCORE-BY-GAME	0 27.0 0 4.0 0 31.5 0 34.5 0 40.0 4 6.0 0 23.5 0 0.0
## STATS SUMMARY G K K/G E TA Pct A A/G SA SE SA/G RE DIG D/G BS BA Total B/G BE BE 4 HANSEN, Ashton 8 19 2.38 2 24 .708 4 0.50 0 0 0.00 1 0 0.00 1 14 15 1.88 0 11 PINEGAR, Annie 8 1 0.12 0 2 .500 1 0.12 3 1 0.38 4 23 2.88 0 0 0 0.00 0 44 DYER, Rachel 8 26 3.25 7 48 .396 4 0.50 2 3 0.25 0 4 0.50 0 7 7 0.88 1 10 LOTT, Erica 8 30 3.75 10 59 .339 1 0.12 1 3 0.12 2 21 2.62 1 5 6 0.75 1 1 GOOMAN, Chelsea 8 33 4.12 12 73 .288 2 0.25 3 5 0.38 2 33 4.12 1 6 7 0.88 1 15 SCHLAUDER, Amy 8 3 0.38 1 7 .286 109 13.62 0 0 0.00 1 12 1.50 0 6 6 0.75 4 13 PORTER, Bryn 8 17 2.12 8 56 .161 1 0.12 4 3 0.50 2 9 1.12 0 5 5 0.62 0 16 LAU, Stephanie 1 0 0.00 0 0 0.00 0 0.00 0 0 0.00 0 0 0.00 0 0 0.00 0 #TM BYU COUGARS 8 129 16.12 40 269 .331 122 15.25 13 15 1.62 12 102 12.75 3 43 24.5 3.06 7 Opponents 8 124 15.50 57 313 .214 116 14.50 12 13 1.50 13 88 11.00 8 16 16.0 2.00 5  TEAM STATISTICS BY OPP DATE OPPONENT W/L SCORE SCORE-BY-GAME	0 27.0 0 4.0 0 31.5 0 34.5 0 40.0 4 6.0 0 23.5 0 0.0
4 HANSEN, Ashton 8 19 2.38 2 24 .708 4 0.50 0 0.00 1 0 0.00 1 14 15 1.88 0 11 PINEGAR, Annie 8 1 0.12 0 2 .500 1 0.12 3 1 0.38 4 23 2.88 0 0 0 0.00 0 44 DYER, Rachel 8 26 3.25 7 48 .396 4 0.50 2 3 0.25 0 4 0.50 0 7 7 0.88 1 10 LOTT, Erica 8 30 3.75 10 59 .339 1 0.12 1 3 0.12 2 21 2.62 1 5 6 0.75 1 GOODMAN, Chelsea 8 33 4.12 12 73 .288 2 0.25 3 5 0.38 2 33 4.12 1 6 7 0.88 1 15 SCHLAUDER, Amy 8 3 0.38 1 7 .286 109 13.62 0 0 0.00 1 12 1.50 0 6 6 0.75 4 13 PORTER, Bryn 8 17 2.12 8 56 .161 1 0.12 4 3 0.50 2 9 1.12 0 5 5 0.62 0 16 LAU, Stephanie 1 0 0.00 0 0 0.00 0 0.00 0 0.00 0 0 0.00 0 0 0.00 0 0 0.00 0 0 0.00 0 0 0.00 0 0 0.00 0 0 0.00 0 0 0.00 0 0 0.00 0 0 0.00 0 0 0.00 0 0 0.00 0 0 0.00 0 0 0.00 0 0 0.00 0 0 0.00 0 0 0.00 0 0 0.00 0 0 0.00 0 0 0.00 0 0 0.00 0 0 0.00 0 0 0.00 0 0 0.00 0 0 0.00 0 0 0.00 0 0 0.00 0 0 0.00 0 0 0.00 0 0 0.00 0 0 0.00 0 0 0.00 0 0 0.00 0 0 0.00 0 0 0.00 0 0 0.00 0 0 0.00 0 0 0.00 0 0 0.00 0 0 0.00 0 0 0.00 0 0 0.00 0 0 0.00 0 0 0.00 0 0 0.00 0 0 0.00 0 0 0.00 0 0 0.00 0 0 0.00 0 0 0.00 0 0 0.00 0 0 0.00 0 0 0.00 0 0 0.00 0 0 0.00 0 0 0.00 0 0 0.00 0 0 0.00 0 0 0.00 0 0 0.00 0 0 0.00 0 0 0.00 0 0 0.00 0 0 0.00 0 0 0.00 0 0 0.00 0 0 0.00 0 0 0.00 0 0 0.00 0 0 0.00 0 0 0.00 0 0 0.00 0 0 0.00 0 0 0.00 0 0 0.00 0 0 0.00 0 0 0.00 0 0 0.00 0 0 0.00 0 0 0.00 0 0 0.00 0 0 0.00 0 0 0.00 0 0 0.00 0 0 0.00 0 0 0.00 0 0 0.00 0 0 0.00 0 0 0.00 0 0 0.00 0 0 0.00 0 0 0.00 0 0 0.00 0 0 0.00 0 0 0.00 0 0 0.00 0 0 0.00 0 0 0.00 0 0 0.00 0 0 0.00 0 0 0.00 0 0 0.00 0 0 0.00 0 0 0.00 0 0 0.00 0 0 0.00 0 0 0.00 0 0 0.00 0 0 0.00 0 0 0.00 0 0 0.00 0 0 0.00 0 0 0.00 0 0 0.00 0 0 0.00 0 0 0.00 0 0 0.00 0 0 0.00 0 0 0.00 0 0 0.00 0 0 0.00 0 0 0.00 0 0 0.00 0 0 0.00 0 0 0.00 0 0 0.00 0 0 0.00 0 0 0.00 0 0 0.00 0 0 0.00 0 0 0.00 0 0 0.00 0 0 0.00 0 0 0.00 0 0 0.00 0 0 0.00 0 0 0.00 0 0 0.00 0 0 0.00 0 0 0.00 0 0 0.00 0 0 0.00 0 0 0.00 0 0 0.00 0 0 0.00 0 0 0.00 0 0 0.00 0 0 0.00 0 0 0.00 0 0 0.00 0 0 0.00 0 0 0.00 0 0 0.00 0 0 0.00 0 0 0.00 0 0 0.00 0 0 0.00 0 0 0.00 0 0 0.00 0 0 0.00 0 0 0.00 0 0 0.00 0 0 0.00 0	0 27.0 0 4.0 0 31.5 0 34.5 0 40.0 4 6.0 0 23.5 0 0.0
11 PINEGAR, Annie 8 1 0.12 0 2 .500 1 0.12 3 1 0.38 4 23 2.88 0 0 0 0.00 0 44 DYER, Rachel 8 26 3.25 7 48 .396 4 0.50 2 3 0.25 0 4 0.50 0 7 7 0.88 1 10 LOTT, Erica 8 30 3.75 10 59 .339 1 0.12 1 3 0.12 2 21 2.62 1 5 6 0.75 1 1 GOODMAN, Chelsea 8 33 4.12 12 73 .288 2 0.25 3 5 0.38 2 33 4.12 1 6 7 0.88 1 15 SCHLAUDER, Amy 8 3 0.38 1 7 .286 109 13.62 0 0 0.00 1 12 1.50 0 6 6 0.75 4 13 PORTER, Bryn 8 17 2.12 8 56 .161 1 0.12 4 3 0.50 2 9 1.12 0 5 5 0.62 0 16 LAU, Stephanie 1 0 0.00 0 0 0.00 0 0.00 0 0 0.00 0 0 0.00 0 0 0.00 0 0 0.00 0 0 0.00 0 0 0.00 0 0 0.00 0 0 0.00 0 0 0.00 0 0 0.00 0 0 0.00 0 0 0.00 0 0 0.00 0 0 0.00 0 0 0.00 0 0 0.00 0 0 0.00 0 0 0.00 0 0 0.00 0 0 0.00 0 0 0.00 0 0 0.00 0 0 0.00 0 0 0.00 0 0 0.00 0 0 0.00 0 0 0.00 0 0 0.00 0 0 0.00 0 0 0.00 0 0 0.00 0 0 0.00 0 0 0.00 0 0 0.00 0 0 0.00 0 0 0.00 0 0 0.00 0 0 0.00 0 0 0.00 0 0 0.00 0 0 0.00 0 0 0.00 0 0 0.00 0 0 0.00 0 0 0.00 0 0 0.00 0 0 0.00 0 0 0.00 0 0 0.00 0 0 0.00 0 0 0.00 0 0 0.00 0 0 0.00 0 0 0.00 0 0 0.00 0 0 0.00 0 0 0.00 0 0 0.00 0 0 0.00 0 0 0.00 0 0 0.00 0 0 0.00 0 0 0.00 0 0 0.00 0 0 0.00 0 0 0.00 0 0 0.00 0 0 0.00 0 0 0.00 0 0 0.00 0 0 0.00 0 0 0.00 0 0 0.00 0 0 0.00 0 0 0.00 0 0 0.00 0 0 0.00 0 0 0.00 0 0 0.00 0 0 0.00 0 0 0.00 0 0 0.00 0 0 0.00 0 0 0.00 0 0 0.00 0 0 0.00 0 0 0.00 0 0 0.00 0 0 0.00 0 0 0.00 0 0 0.00 0 0 0.00 0 0 0.00 0 0 0.00 0 0 0.00 0 0 0.00 0 0 0.00 0 0 0.00 0 0 0.00 0 0 0.00 0 0 0.00 0 0 0.00 0 0 0.00 0 0 0.00 0 0 0.00 0 0 0.00 0 0 0.00 0 0 0.00 0 0 0.00 0 0 0.00 0 0 0.00 0 0 0.00 0 0 0.00 0 0 0.00 0 0 0.00 0 0 0.00 0 0 0.00 0 0 0.00 0 0 0.00 0 0 0.00 0 0 0.00 0 0 0.00 0 0 0.00 0 0 0.00 0 0 0.00 0 0 0.00 0 0 0.00 0 0 0.00 0 0 0.00 0 0 0.00 0 0 0.00 0 0 0.00 0 0 0.00 0 0 0.00 0 0 0.00 0 0 0.00 0 0 0.00 0 0 0.00 0 0 0.00 0 0 0.00 0 0 0.00 0 0 0.00 0 0 0.00 0 0 0.00 0 0 0.00 0 0 0.00 0 0 0.00 0 0 0.00 0 0 0.00 0 0 0.00 0 0 0.00 0 0 0.00 0 0 0.00 0 0 0.00 0 0 0.00 0 0 0.00 0 0 0.00 0 0 0.00 0 0 0.00 0 0 0.00 0 0 0.00 0 0 0.00 0 0 0.00 0 0 0.00 0 0 0.00 0 0 0.00 0 0 0.00 0 0 0.00 0 0 0.00 0 0 0.00 0 0 0.00 0 0 0.00	0 4.0 0 31.5 0 34.5 0 40.0 4 6.0 0 23.5 0 0.0
44 DYER, Rachel 8 26 3.25 7 48 .396 4 0.50 2 3 0.25 0 4 0.50 0 7 7 0.88 1 10 LOTT, Erica 8 30 3.75 10 59 .339 1 0.12 1 3 0.12 2 21 2.62 1 5 6 0.75 1 1 GOODMAN, Chelsea 8 33 4.12 12 73 .288 2 0.25 3 5 0.38 2 33 4.12 1 6 7 0.88 1 15 SCHLAUDER, Amy 8 3 0.38 1 7 .286 109 13.62 0 0 0.00 1 12 1.50 0 6 6 0.75 4 13 PORTER, Bryn 8 17 2.12 8 56 .161 1 0.12 4 3 0.50 2 9 1.12 0 5 5 0.62 0 16 LAU, Stephanie 1 0 0.00 0 0 0.00 0 0.00 0 0 0.00 0 0 0.00 0 0 0.00 0 0 0.00 0 0 0.00 0 0 0.00 0 0 0.00 0 0 0.00 0 0 0.00 0 0 0.00 0 0 0.00 0 0 0.00 0 0 0.00 0 0 0.00 0 0 0.00 0 0 0.00 0 0 0.00 0 0 0.00 0 0 0.00 0 0 0.00 0 0 0.00 0 0 0.00 0 0 0.00 0 0 0.00 0 0 0.00 0 0 0.00 0 0 0.00 0 0 0.00 0 0 0.00 0 0 0.00 0 0 0.00 0 0 0.00 0 0 0.00 0 0 0.00 0 0 0.00 0 0 0.00 0 0 0.00 0 0 0.00 0 0 0.00 0 0 0.00 0 0 0.00 0 0 0.00 0 0 0.00 0 0 0.00 0 0 0.00 0 0 0.00 0 0 0.00 0 0 0.00 0 0 0.00 0 0 0.00 0 0 0.00 0 0 0.00 0 0 0.00 0 0 0.00 0 0 0.00 0 0 0.00 0 0 0.00 0 0 0.00 0 0 0.00 0 0 0.00 0 0 0.00 0 0 0.00 0 0 0.00 0 0 0.00 0 0 0.00 0 0 0.00 0 0 0.00 0 0 0.00 0 0 0.00 0 0 0.00 0 0 0.00 0 0 0.00 0 0 0.00 0 0 0.00 0 0 0.00 0 0 0.00 0 0 0.00 0 0 0.00 0 0 0.00 0 0 0.00 0 0 0.00 0 0 0.00 0 0 0.00 0 0 0.00 0 0 0.00 0 0 0.00 0 0 0.00 0 0 0.00 0 0 0.00 0 0 0.00 0 0 0.00 0 0 0.00 0 0 0.00 0 0 0.00 0 0 0.00 0 0 0.00 0 0 0.00 0 0 0.00 0 0 0.00 0 0 0.00 0 0 0.00 0 0 0.00 0 0 0.00 0 0 0.00 0 0 0.00 0 0 0.00 0 0 0.00 0 0 0.00 0 0 0.00 0 0 0.00 0 0 0.00 0 0 0.00 0 0 0.00 0 0 0.00 0 0 0.00 0 0 0.00 0 0 0.00 0 0 0.00 0 0 0.00 0 0 0.00 0 0 0.00 0 0 0.00 0 0 0.00 0 0 0.00 0 0 0.00 0 0 0.00 0 0 0.00 0 0 0.00 0 0 0.00 0 0 0.00 0 0 0.00 0 0 0.00 0 0 0.00 0 0 0.00 0 0 0.00 0 0 0.00 0 0 0.00 0 0 0.00 0 0 0.00 0 0 0.00 0 0 0.00 0 0 0.00 0 0 0.00 0 0 0.00 0 0 0.00 0 0 0.00 0 0 0.00 0 0 0.00 0 0 0.00 0 0 0.00 0 0 0.00 0 0 0.00 0 0 0.00 0 0 0.00 0 0 0.00 0 0 0.00 0 0 0.00 0 0 0.00 0 0 0.00 0 0 0.00 0 0 0.00 0 0 0.00 0 0 0.00 0 0 0.00 0 0 0.00 0 0 0.00 0 0 0.00 0 0 0.00 0 0 0.00 0 0 0.00 0 0 0.00 0 0 0.00 0 0 0.00 0 0 0.00 0 0 0 0.00 0 0 0.00 0 0 0 0.00 0 0 0 0.00 0 0 0 0 0.00 0	0 31.5 0 34.5 0 40.0 4 6.0 0 23.5 0 0.0
10 LOTT, Erica	0 34.5 0 40.0 4 6.0 0 23.5 0 0.0
1 GOODMAN, Chelsea 8 33 4.12 12 73 .288 2 0.25 3 5 0.38 2 33 4.12 1 6 7 0.88 1 15 SCHLAUDER, Amy 8 3 0.38 1 7 .286 109 13.62 0 0 0.00 1 12 1.50 0 6 6 0.75 4 13 PORTER, Bryn 8 17 2.12 8 56 .161 1 0.12 4 3 0.50 2 9 1.12 0 5 5 0.62 0 16 LAU, Stephanie 1 0 0.00 0 0 .000 0 0.00 0 0 0.00 0 0 0.00 0 0 0.00 0 0 0.00 0 0 0.00 0 0 0.00 0 0 0.00 0 0 0.00 0 0 0.00 0 0 0.00 0 0 0.00 0 0 0.00 0 0 0.00 0 0 0.00 0 0 0.00 0 0 0.00 0 0 0.00 0 0 0.00 0 0 0.00 0 0 0.00 0 0 0.00 0 0 0.00 0 0 0.00 0 0 0.00 0 0 0.00 0 0 0.00 0 0 0.00 0 0 0.00 0 0 0.00 0 0 0.00 0 0 0.00 0 0 0.00 0 0 0.00 0 0 0.00 0 0 0.00 0 0 0.00 0 0 0.00 0 0 0.00 0 0 0.00 0 0 0.00 0 0 0.00 0 0 0.00 0 0 0.00 0 0 0.00 0 0 0.00 0 0 0.00 0 0 0.00 0 0 0.00 0 0 0.00 0 0 0.00 0 0 0.00 0 0 0.00 0 0 0.00 0 0 0.00 0 0 0.00 0 0 0.00 0 0 0.00 0 0 0.00 0 0 0.00 0 0 0.00 0 0 0.00 0 0 0.00 0 0 0.00 0 0 0.00 0 0 0.00 0 0 0.00 0 0 0.00 0 0 0.00 0 0 0.00 0 0 0.00 0 0 0.00 0 0 0.00 0 0 0.00 0 0 0.00 0 0 0.00 0 0 0.00 0 0 0.00 0 0 0.00 0 0 0.00 0 0 0.00 0 0 0.00 0 0 0.00 0 0 0.00 0 0 0.00 0 0 0.00 0 0 0.00 0 0 0.00 0 0 0.00 0 0 0.00 0 0 0.00 0 0 0.00 0 0 0.00 0 0 0.00 0 0 0.00 0 0 0.00 0 0 0.00 0 0 0.00 0 0 0.00 0 0 0.00 0 0 0.00 0 0 0.00 0 0 0.00 0 0 0.00 0 0 0.00 0 0 0.00 0 0 0.00 0 0 0.00 0 0 0.00 0 0 0.00 0 0 0.00 0 0 0.00 0 0 0.00 0 0 0.00 0 0 0.00 0 0 0.00 0 0 0.00 0 0 0.00 0 0 0.00 0 0 0.00 0 0 0.00 0 0 0.00 0 0 0.00 0 0 0.00 0 0 0.00 0 0 0.00 0 0 0.00 0 0 0.00 0 0 0.00 0 0 0.00 0 0 0.00 0 0 0.00 0 0 0.00 0 0 0.00 0 0 0.00 0 0 0.00 0 0 0.00 0 0 0.00 0 0 0.00 0 0 0.00 0 0 0.00 0 0 0.00 0 0 0.00 0 0 0.00 0 0 0.00 0 0 0.00 0 0 0.00 0 0 0.00 0 0 0.00 0 0 0.00 0 0 0.00 0 0 0.00 0 0 0.00 0 0 0.00 0 0 0.00 0 0 0.00 0 0 0.00 0 0 0.00 0 0 0.00 0 0 0.00 0 0 0.00 0 0 0.00 0 0 0.00 0 0 0.00 0 0 0.00 0 0 0.00 0 0 0.00 0 0 0.00 0 0 0.00 0 0 0.00 0 0 0.00 0 0 0.00 0 0 0.00 0 0 0.00 0 0 0.00 0 0 0.00 0 0 0.00 0 0 0.00 0 0 0.00 0 0 0.00 0 0 0.00 0 0 0.00 0 0 0.00 0 0 0.00 0 0 0.00 0 0 0.00 0 0 0.00 0 0 0.00 0 0 0.00 0 0 0.00 0 0 0.00 0 0 0.00 0 0 0.00 0 0 0.00 0 0 0.00 0 0 0.00 0 0 0.00 0 0 0.00	0 40.0 4 6.0 0 23.5 0 0.0
15 SCHLAUDER, Amy 8 3 0.38 1 7 .286 109 13.62 0 0 0.00 1 12 1.50 0 6 6 0.75 4 13 PORTER, Bryn 8 17 2.12 8 56 .161 1 0.12 4 3 0.50 2 9 1.12 0 5 5 0.62 0 16 LAU, Stephanie 1 0 0.00 0 0 .000 0 0.00 0 0 0.00 0 0 0.00 0 0 0.00 0 #TM BYU COUGARS 8 129 16.12 40 269 .331 122 15.25 13 15 1.62 12 102 12.75 3 43 24.5 3.06 7 Opponents 8 124 15.50 57 313 .214 116 14.50 12 13 1.50 13 88 11.00 8 16 16.0 2.00 5  TEAM STATISTICS BY OPP DATE OPPONENT W/L SCORE SCORE-BY-GAME	4 6.0 0 23.5 0 0.0
13 PORTER, Bryn 8 17 2.12 8 56 .161 1 0.12 4 3 0.50 2 9 1.12 0 5 5 0.62 0 16 LAU, Stephanie 1 0 0.00 0 0 .000 0 0.00 0 0 0.00 0 0 0.00 0 0 0.00 0 0 0.00 0 #TM 0 0 BYU COUGARS 8 129 16.12 40 269 .331 122 15.25 13 15 1.62 12 102 12.75 3 43 24.5 3.06 7 Opponents 8 124 15.50 57 313 .214 116 14.50 12 13 1.50 13 88 11.00 8 16 16.0 2.00 5  TEAM STATISTICS BY OPP DATE OPPONENT W/L SCORE SCORE-BY-GAME	0 23.5 0 0.0
16 LAU, Stephanie 1 0 0.00 0 0 .000 0 0.00 0 0 0.00 0 0 0.00 0 0 0.00 0 0 0 0.00 0 0 0 0.00 0 0 0 0.00 0 0 0 0.00 0 0 0 0.00 0 0 0 0.00 0 0 0 0.00 0 0 0 0.00 0 0 0 0.00 0 0 0 0.00 0 0 0 0.00 0 0 0 0.00 0 0 0 0.00 0 0 0 0.00 0 0 0 0.00 0 0 0 0.00 0 0 0.00 0 0 0.00 0 0 0.00 0 0 0.00 0 0 0.00 0 0 0.00 0 0 0.00 0 0 0.00 0 0 0.00 0 0 0.00 0 0 0.00 0 0 0.00 0 0 0.00 0 0 0.00 0 0 0.00 0 0 0.00 0 0 0.00 0 0 0.00 0 0 0.00 0 0 0.00 0 0 0.00 0 0 0.00 0 0 0.00 0 0 0.00 0 0 0.00 0 0 0.00 0 0 0.00 0 0 0.00 0 0 0.00 0 0 0.00 0 0 0.00 0 0 0.00 0 0 0.00 0 0 0.00 0 0 0.00 0 0 0.00 0 0 0.00 0 0 0.00 0 0 0.00 0 0 0.00 0 0 0.00 0 0 0.00 0 0 0.00 0 0 0.00 0 0 0.00 0 0 0.00 0 0 0.00 0 0 0.00 0 0 0.00 0 0 0.00 0 0 0.00 0 0 0.00 0 0 0.00 0 0 0.00 0 0 0.00 0 0 0.00 0 0 0.00 0 0 0.00 0 0 0.00 0 0 0.00 0 0 0.00 0 0 0.00 0 0 0.00 0 0 0.00 0 0 0.00 0 0 0.00 0 0 0.00 0 0 0.00 0 0 0.00 0 0 0.00 0 0 0.00 0 0 0.00 0 0 0.00 0 0 0.00 0 0 0.00 0 0 0.00 0 0 0.00 0 0 0.00 0 0 0.00 0 0 0.00 0 0 0.00 0 0 0.00 0 0 0.00 0 0 0.00 0 0 0.00 0 0 0.00 0 0.00 0 0 0.00 0 0 0.00 0 0 0.00 0 0 0.00 0 0 0.00 0 0 0.00 0 0 0.00 0 0 0.00 0 0 0.00 0 0 0.00 0 0 0.00 0 0 0.00 0 0 0.00 0 0 0.00 0 0 0.00 0 0 0.00 0 0 0.00 0 0 0.00 0 0 0.00 0 0 0.00 0 0 0.00 0 0 0.00 0 0 0.00 0 0 0.00 0 0 0.00 0 0 0.00 0 0 0.00 0 0 0.00 0 0 0.00 0 0 0.00 0 0 0.00 0 0 0.00 0 0 0.00 0 0 0.00 0 0 0.00 0 0 0.00 0 0 0.00 0 0 0.00 0 0 0.00 0 0 0.00 0 0 0.00 0 0 0.00 0 0.00 0 0 0.00 0 0 0.00 0 0 0.00 0 0 0.00 0 0 0.00 0 0 0.00 0 0.00 0 0 0.00 0 0 0.00 0 0 0.00 0 0 0.00 0 0 0.00 0 0 0.00 0 0 0.00 0 0.00 0 0 0.00 0 0 0.00 0 0 0.00 0 0 0.00 0 0 0.00 0 0 0.00 0 0.00 0 0 0.00 0 0 0.00 0 0 0.00 0 0 0.00 0 0 0.00 0 0 0.00 0 0.00 0 0 0.00 0 0 0.00 0 0 0.00 0 0 0.00 0 0 0.00 0 0 0.00 0 0 0.00 0 0 0.00 0 0 0.00 0 0 0.00 0 0 0.00 0 0 0.00 0 0 0.00 0 0 0 0.00 0 0 0.00 0 0 0.00 0 0 0.00 0 0 0.00 0 0 0.00 0 0 0.00 0 0 0.00 0 0 0.00 0 0 0.00 0 0 0.00 0 0 0.00 0 0 0.00 0 0 0.00 0 0 0.00 0 0 0.00 0 0 0 0.00 0 0 0.00 0 0 0.00 0 0 0.00 0 0 0.00 0 0 0.00 0 0 0.00 0 0 0 0 0 0 0.00 0 0 0 0 0 0 0 0 0 0 0 0 0 0 0 0 0 0	0.0
#TM 0 BYU COUGARS 8 129 16.12 40 269 .331 122 15.25 13 15 1.62 12 102 12.75 3 43 24.5 3.06 7 Opponents 8 124 15.50 57 313 .214 116 14.50 12 13 1.50 13 88 11.00 8 16 16.0 2.00 5  TEAM STATISTICS BY OPP DATE OPPONENT W/L SCORE SCORE-BY-GAME	
BYU COUGARS 8 129 16.12 40 269 .331 122 15.25 13 15 1.62 12 102 12.75 3 43 24.5 3.06 7 Opponents 8 124 15.50 57 313 .214 116 14.50 12 13 1.50 13 88 11.00 8 16 16.0 2.00 5  TEAM STATISTICS BY OPP DATE OPPONENT W/L SCORE SCORE-BY-GAME	1 166 5
Opponents	
	3 152.0
	ATTEND
ATTACK ! Nov 30 vs Ole Miss W 3-0 30-27,30-21,30-24	800
Kills 129 124 ! Dec 01 at #6 Washington W 3-2 30-28,28-30,25-30,30-22,15-13	2471
Errors 40 57	
Total Attacks 269 313 + Hawkeye Challenge	
Attack Pct331 .214 ^ BYU Molten Classic	
Kills/Game 16.1 15.5 % Stanford Invitational	
SET# MWC Tournament	
Assists 122 116	
Attempts 234 264	
Assist Pct521 .439	
Assists/Game 15.2 14.5 SERVE	
Aces	
Errors 15 13	
Attempts 215 198	
Serve Pct930 .934	
Aces/Game 1.6 1.5	
SERVE RECEPTIONS	
Errors 12 13	
Errors/Game 1.5 1.6	
Attempts 183 200	
Reception Pct934 .935	
DEFENSE	
Digs 102 88	
Digs/Game 12.8 11.0	
BLOCKING	
Block Solo 3 8	
Block Assist 43 16	
Total Blocks 24.5 16.0	
Blocks Per Game 3.1 2.0	
Block Errors 7 5	
BALL HANDLING ERRORS 4 3 ATTENDANCE	
Total 0 2471	
Dates/Avg Per Date 0/0 1/2471	
Neutral site #/Avg 1/800	
Current win streak 2 -	
Home win streak 0 -	