

BYU COUGAR BASKETBALL

Games 3-5 — Basketball Travelers Invitational

2008-09 SCHEDULE

NOVEMBER

6 (Thu.)	Concordia University (Exhibition)	96-54	W
11 (Tue.)	Georgetown College (Exhibition)	80-53	W
14 (Fri.)	Long Beach State	75-65	W
18 (Tue.)	Pepperdine	82-53	W
20 (Thu.)	North Florida* (BYUTV)	7:30 p	m.
21 (Fri.)	Rice* (BYUTV)	8:30 p	m.
22 (Sat.)	Cal Poly* (BYUTV)	8:30 p	m.
29 (Sat.)	@ Idaho State	7 p.m.	

DECEMBER

DEGENINGEN		
3 (Wed.)	@ Weber State (KJZZ, BYUTV)	7 p.m.
6 (Sat.)	vs. Utah State (KJZZ, BYUTV)	5 p.m.
	(Energy Solutions Arena)	
10 (Wed.)	Boise State (The Mtn.)	8 p.m.
13 (Sat.)	Portland (The Mtn.)	8 p.m.
20 (Sat.)	vs. Arizona State^ (FSN)	2:30 p.m
	(University of Phoenix Stadium)	
23 (Tue.)	Western Oregon	7 p.m.
30 (Tue.)	@ Tulsa	7 p.m.

JANUARY

3 (Sat.)	Wake Forest (The Mtn.)	6 p.m.
10 (Sat.)	@ Colorado State (The Mtn.)	1 p.m.
13 (Tue.)	TCU (The Mtn.)	8 p.m.
17 (Sat.)	New Mexico (VERSUS)	2 p.m.
21 (Wed.)	UNLV (CBS C)	8 p.m.
24 (Sat.)	San Diego State (The Mtn.)	7 p.m.
27 (Tue.)	@ Utah (The Mtn.)	8 p.m.
31 (Sat.)	Wyoming (The Mtn.)	4 p.m.

FEBRUARY

3 (Tue.)	@Air Force (The Mtn.)	6 p.m.
11 (Wed.)	Colorado State (The Mtn.)	6 p.m.
14 (Sat.)	@ TCU (The Mtn.)	6:30 p.m.
17 (Tue.)	New Mexico (The Mtn.)	8 p.m.
21 (Sat.)	@ UNLV (CBS C)	8 p.m.
24 (Tue.)	@ San Diego State (The Mtn.)	7:30 p.m.
28 (Sat.)	Utah (CBS C)	3 p.m.

MARCH

4 (Wed.)	@ Wyoming (The Mtn.)	6 p.m.
7 (Sat.)	Air Force (The Mtn.)	7 p.m.
11-14	MWC Tournament (Mtn./CE	BS C/VERSUS
	(Thomas & Mack Center in	Las Vegas)
*Basketba	all Travelers Invitational (Marr	iott Center)

^2008 Stadium Shootout

2008-09 NUMERICAL ROSTER

BYU TO HOST BASKETBALL TRAVELERS INVITATIONAL

BYU (2-0) will host the Basketball Travelers Invitational this week at the Marriot Center on Thursday, Friday and Saturday. The Cougars welcome North Florida (0-1), Rice (0-1) and Cal Poly (0-1) to the Marriott Center for three doubleheaders in three days. Games on Thursday are scheduled for 5 and 7:30 p.m. and Friday and Saturday at 6 and 8:30 p.m. The weekend's schedule is below (teams designated as the home team are listed on the right).

BASKETBALL TRAVELERS INVITATIONAL

Thursday, Nov. 20, 2008

5 p.m. Rice vs. Cal Poly 7:30 p.m. North Florida at BYU

Friday, Nov. 21, 2008

6 p.m. Cal Poly vs. North Florida

8:30 p.m. Rice at BYU

Saturday, Nov. 22, 2008

6 p.m. North Florida vs. Rice 8:30 p.m. Cal Poly at BYU









BYU GAME #3 FAST FACTS

BYU (2-0) vs. NORTH FLORIDA (0-1)

Thurs., Nov. 20, 2008 • 7:30 p.m. MT **North Florida Coach**: Matt Kilcullen (93-190 in 10th season; 214-337 in 20th season overall)

Series: First Meeting

TV: BYUTV (Jarom Jordan, play-byplay, Andy Toolson, game analysis) Radio: KSL Newsradio (102.7 FM/1160 AM) and the

Cougar Sports Network (6:30 p.m. PT pregame show — Greg Wrubell, play-by-play; Mark Durrant, game analysis)

Web: Live audio and live stats links are available on the basketball schedule page at www.byucougars. com/basketball_m/

BYU GAME #4 FAST FACTS BYU (2-0) vs. RICE (0-1)

Fri., Nov. 21, 2008 • 8:30 p.m. MT Rice: Ben Braun (1st season at

Rice: Ben Braun (1st season at Rice; 552-390 in 32nd season overall)

Series: BYU leads 4-2

TV: BYUTV (Chris Tunis, play-by-play; Andy Toolson, game analysis; Jarom Jordan, Courtside)

Radio: KSL Newsradio (102.7 FM/1160 AM) and the Cougar Sports Network (7:30 p.m. PT pregame show — Greg Wrubell, play-by-play; Mark Durrant, game

analysis]
Web: Live audio and live stats links
are available on the basketball
schedule page at www.byucougars.
com/basketball m/

BYU GAME #5 FAST FACTS

BYU (2-0) vs. NORTH FLORIDA (0-1) Sat., Nov. 22, 2008 • 8:30 p.m. MT

Cal Poly Coach: Kevin Bromley (92-125 in 9th season; same overall)

Series: First Meeting

TV: BYUTV (Dave McCann, play-by-play, Andy Toolson, game analysis; Jarom Jordan, Courtside)
Radio: KSL X-Stream Audio Channel on KSL.com (8 p.m. PT pregame show — Mark Durrant, play-by-play; Russell Larsen, game analysis), live coverage on the X-Stream with tape-delay coverage on KSL Newsradio starting with tipoff after BYU-Utah football coverage (10 p.m.)

Web: Live audio and live stats links are available on the basketball schedule page at www.byucougars. com/basketball m/

POS. # NAME HT. WT. YR. HOMETOWN / LAST TEAM **PPG RPG** G/F 6-5 210 Fr. Abidjan, Cote d'Ivoire/ Brewster Academy 4.5 2.0 1 Charles Abouo Hit a three and 6-of-6 from the line for a career-best nine points at Pepp. G 2 Lamont Morgan, Jr. 5-10 170 Jr. Pomona, Calif. / Saddleback CC 0.0 3.0 At Pepperdine had three rebounds, two assists and one steal *Jackson Emery G 4 6-3 185 So. Alpine, Utah / Lone Peak HS 3.0 5.0 Posted a career-best nine assists to go with nine points at Pepperdine G 5 Archie Rose 6-5 210 Sr. Nassau, Bahamas / Lee College Did not play in the season opener-is out with an injury 6-1 170 So. Las Vegas, Nev. / Palo Verde HS G 10 Michael Loyd, Jr. Is redshirting this season F/C 15 James Anderson 6-10 230 Fr. Page, Ariz. / Page HS 0.0 1.0 At Pepperdine saw his first action and recorded one rebound G 6-0 190 Fr. Provo, Utah / Timpview HS 0.0 0.0 Saw the first action of his career at Pepperdine 20 Matt Pinegar G 30 *Lee Cummard 6-7 190 Sr. Mesa, Ariz. / Mesa HS 24.5 8.0 Set a career high with 36 points on 13-of-16 shooting against LBSU G 32 *Jimmer Fredette 6-2 195 So. Glens Falls, N.Y. / Glens Falls HS 12.0 2.0 Had season highs of 16 points and five rebounds at Pepperdine 34 Noah Hartsock 6-8 215 Fr. Bartlesville, Okla. / Bartlesville HS 3.0 2.0 Scored six points (a career high) and had two boards at Pepperdine 35 Michael Boswell 6-9 215 Fr. Aloha, Ore. / Aloha HS Is redshirting this season G/F 45 *Jonathan Tavernari 6-6 215 Jr. Sao Bernardo, Brazil / Bishop Gorman HS 18.0 8.5 Had his third career double-double with 17 points and 10 boards at Pepp. F/C 53 Gavin MacGregor 6-10 240 Sr. Ridgecrest, Calif. / Burroughs HS 1.0 0.0 Scored two points at Pepperdine F/C 54 *Chris Miles 6-11 235 Jr. Provo, Utah / Timpview HS 9.5 4.5 Scored a season-best 10 points at Pepperdine *Indicates probable starter

2008-09



BYU SERIES RECORD VS. RICE

Overall Series Record: BYU leads 4-2

BYU Record in Provo: 3-1

BYU Record in Houston: 0-1

BYU Record at Neutral Sites: 1-0

BYU Record under Dave Rose: 0-0

BYU Record in Overtime Games: N/A

Longest BYU Win Streak: 2 (1963-71 and 2000-current)

Longest Rice Win Streak: 2 (1997-2000)

Largest BYU Margin of Victory: 40 (2002)

Largest Rice Margin of Victory: 24 (1997)

Most Points Scored by BYU: 96 (1971)

Most Points Scored by Rice: 78 (1963)

12-20-63	Rice	89-78	W
12-29-71	vs. Rice*	96-73	W
1-23-97	Rice	59-62	L
2-22-97	at Rice	44-68	L
12-9-00	vs. Rice	59-49	W
11-30-02	Rice	96-56	W
	*Old Dominion Classic		

BYU SERIES RECORD VS. NORTH FLORIDA AND CAL POLY

First meeting with North Florida and Cal Poly.

LOOKING AT NORTH FLORIDA

North Florida opened the 2008-09 season with a 75-60 loss at Savannah State. Cortez Riley led the Ospreys with 16 points and four rebounds. Germaine Sparkes was also in double digits with 11 points and Kyle Groothuis added eight points and a team-high seven rebounds. Matt Kilcullen is in his 10th season coaching North Florida and has accumulated a record of 93-190. North Florida plays in the Atlantic Sun Conference.

UNF'S PROBABLE STARTERS

Pos.	#	Name	Ht.	Wt.	Yr.	PPG	RPG
G	15	Cortez Riley	6-0	180	Sr.	16.0	4.0
G	5	lan Gibson	6-1	170	Sr.	0.0	1.0
G	25	Germaine Sparkes	6-6	200	So.	11.0	2.0
F	32	Stan Januska	6-6	210	So.	8.0	6.0
F	44	Kyle Groothuis	6-7	225	So.	8.0	7.0

LOOKING AT RICE

Rice is 0-1 to open the 2008-09 season after losing to Portland State, 78-74. Rice led Portland State 38-33 at the half but was outscored 45-38 in the second half. Cory Pflieger scored 17 points to lead Rice while Aleks Perka added 15 points and nine rebounds and Rodney Foster scored eight points and dished out nine assists. Ben Braun is in his first season as the coach of the Owls. He has a career record of 552-390 with stints at Siena Heights, Eastern Michigan and California.

RICE'S PROBABLE STARTERS

Pos	s. #	Name	Ht.	Wt.	Yr.	PPG	RPG
F	43	Aleks Perka	6-7	205	Sr.	15.0	9.0
С	15	Trey Stanton	6-10	230	So.	14.0	3.0
G	4	Connor Frizzelle	6-1	180	Fr.	3.0	2.0
G	21	Rodney Foster	6-1	185	Sr.	8.0	4.0
G	32	Cory Pflieger	6-2	185	Jr.	17.0	2.0

SERIES NOTES

This will be the seventh meeting between Rice and BYU. The Cougars lead 4-2 and have won the last two meetings, including a 96-56 victory in the Marriott Center on Nov. 30, 2002. BYU won the first two meetings of the series before dropping the next two, one at home and one on the road. The Cougars are 3-1 all-time in Provo against Rice.

LOOKING AT CAL POLY

Cal Poly opened the 2008-09 season with a 67-40 loss to Arkansas-Little Rock at home. The Mustangs were led by Titus Shelton's 15 points and Wes Dipprey added nine points and five boards. Cal Poly is coached by Kevin Bromley, who is in his ninth season at the helm. He has a career record of 92-125.

CAL POLY'S PROBABLE STARTERS

Pos.	#	Name	Ht.	Wt.	Yr.	PPG	RPG
G	0	Trae Clark	5-11	185	Sr.	0.0	4.0
G	12	Lorenzo Keeler	6-2	175	Jr.	0.0	0.0
G	23	Shawn Lewis	6-4	210	So.	5.0	1.0
F	24	Wes Dipprey	6-8	220	So.	9.0	5.0
F/C	35	Titus Shelton	6-7	235	Sr.	15.0	1.0



MEDIA RELATIONS INFORMATION

Basketball Media Relations Director: Kyle Chilton Office: (801) 422-4909; Cell: (801) 372-2080 Email: kyle_chilton@byu.edu

Assistant Basketball Media Relations: Jackie Johnson Office: [801] 422-8999; Cell: [520] 227-7720 Email: swimming_sid@byu.edu

Associate AD/Communications: Duff Tittle Office: (801) 422-8948; Cell: (801) 372-4401 Email: duff_tittle@byu.edu

Athletic Communications Fax: (801) 422-0633 Mailing Address: 30 SFH, Provo, UT 84602-2239 Marriott Center Pressrow Phone: (801) 422-3675

2008-09 BYU OUICK FACTS

BYU - UNIVERSITY INFO

Location: Provo, Utah 84602 Elevation: 4,553 feet Enrollment: 29,854 (Daytime) Founded: October 15, 1875

Owned: The Church of Jesus Christ of Latter-day Saints

Nickname: Cougars Mascot: Cosmo Colors: Blue & White

Arena (capacity): Marriott Center (22,700)

Conference: Mountain West

President: Cecil O. Samuelson (Utah, 1966) Athletic Director: Tom Holmoe (BYU, 1983) Athletic Website: byucougars.com

Athletic Website: byucougars.com Tickets: 422-BYU1 or 1-800-322-BYU1

BYU COACHING STAFF

Head Coach: Dave Rose
Alma Mater (year): Houston (1983)
Record at School (years): 74-26 (4th year)
Career Div. I Record (years): same
Office phone for head coach: Call SID
Best time/day to reach coach: Call SID
Basketball Office Fax: (801) 422-5965

Associate Head Coach (Alma Mater, year)
Dave Rice (UNLV, 1991)
Assistant Coaches (Alma Mater, year)

John Wardenburg (BYU, 1986)

Terry Nashif (BYU, 2005)

Dir. of Basketball Operations: Tim LaComb (Utah, 2006)

BYU TEAM INFO

2007-08 Overall Record: 27-8 Conference Record/Finish: 14-2 (1st Mountain West) 2008 Postseason: NCAA, 0-1, lost vs. Texas A&M, 67-62 2008 Final National Ranking: NR

Starters Returning/Lost: 2/3 Lettermen Returning/Lost: 8*/6

Newcomers: 3

*includes two letterwinners who did not play in games last year

BYU HISTORY

First Year of Basketball: 1903

Overall All-Time Record: 1555-986 (.612)

Winning Seasons: 85 (last 2008)

Conference Championships: 28 (last 2008) Postseason Appearances (record): 33 (23-34)

Total NCAA Appearances (record): 23 (11-26)

Last NCAA Appearance: 2008

Result: (0-1) Lost, NCAA First Round (Anaheim, Calif.)

vs. Texas A&M, 67-62

Total NIT Appearances (Record): 10 (12-8)

Last NIT Appearance: 2006 Result: (0-1) lost at Houston, 77-67

BYU'S LAST OUTING - TAVERNARI LEADS COUGARS TO SECOND WIN ON THE SEASON

MALIBU, Calif. (Nov. 18, 2008) - With four Cougars in double figures and solid play from the bench, BYU improved its record to 2-0 on the season by defeating the Waves of Pepperdine (0-1) 82-53. The four double-figure leaders on the night included junior Jonathan Tavernari with 17 points, sophomore Jimmer Fredette with 16 points, senior reigning Mountain West Conference Player of the Year Lee Cummard with 13 points and junior Chris Miles with 10 points. Eleven of Pepperdine's 12 players scored against the Cougars, but none had double digits on the night. The 29-point margin of victory was the largest in the series versus Pepperdine, surpassing the 19-point victory set last season. This win ties the Cougars and Waves with four wins apiece. The Cougars went 24-for-28 in free throw shooting on the night (85.1-percent), a season-high. Tavernari led the Cougars in points with 17, starting his second game of the season and making his 31st career start. After going two years without a dunk, Tavernari now has two dunks in two games. He threw one down with 11:25 to go in the first half. Sophomore Jackson Emery, who is back from an LDS mission to Mexico, posted a career-high nine assists on the night, also racking up nine points for the Cougars. He played the role of facilitator in the first half, dishing out a career-high six assists before the break. "Jackson had a lot of energy defensively," said Rose. "He had the first steal of the game and gave us a boost that way. He just needs more time on the floor to feel more relaxed for longer periods of time. Nine and nine is a great way to play. Jackson is a team guy." Starting out the Cougar scoring was Miles and the Cougars maintained the lead the entire game. An 8-0 run early in the first half held off the Waves and BYU led at the half by 11 points (32-21). Coming out of the locker room, the Cougars pulled away in the second half shooting 60.5-percent and making 90.8-percent of its free throws. After BYU had an 18-point lead early in the second half, Pepperdine chalked up nine points on three-pointers in a 1:03 span while Cummard was on the bench. Cummard entered the game and gave the Cougars a four-point push to pace the Cougars in a 16-2 run, widening the margin of victory and leaving the Waves scoreless for five and a half minutes.

WHAT WAS SAID AFTER THE GAME ...

BYU Coach Dave Rose:

- "I think Chris did a terrific job defensively. I thought we played very well defensively and we held Pepperdine to under 40-percent shooting on their home court."
- "When we went into the timeout after they had a 9-0 run we looked around and expressed the urgency of the defensive situation. It was a good time for us to regroup and we showed that sense of urgency to get into a better flow."
- "Jackson had a lot of energy defensively. He really gave us a boost with his defense. He will get even better as he gets more time on the floor. Nine (points) and nine (assists) is a great way to play. Jackson is a team guy."

Junior guard/forward Jonathan Tayernari:

- "I didn't even realize it was a 30-point game until I got off the court. We played really strong defense. Our shots were really good tonight, we did rush a few shots, but this is the second game of the season and we will continue to improve."
- "Our defensive game plan was to come out and guard the 3-point line and I feel we stayed on them. We didn't have them wide open, they just shot some good shots."

BYU NOTES FROM LAST OUTING

-BYU is now 4-4 all-time against Pepperdine and has won the last three meetings. The 82-53 win was the first in Malibu for the Cougars.

-Coach Rose made one change in the starting five from the Long Beach State game, starting Jimmer Fredette in place of Lamont Morgan, Jr. Jackson Emery, Lee Cummard, Jonathan Tavernari and Chris Miles were all common starters from the Long Beach State game.

-Four players scored in double figures, led by Tavernari's 17 points while Fredette added 16, Cummard had 13 and Miles had 10. Not one Pepperdine player scored in double figures.

-With three three-pointers Jonathan Tavernari has 122 career threes to move into fifth all-time in BYU history ahead of Lee Cummard (120). He is fifth behind Terrell Lyday, who had 127 treys in two seasons.

-After going two years without a dunk, junior Jonathan Tavernari has two dunks in two games. He threw one down with 11:25 to go in the first half.

-Lee Cummard scored 13 points for the 50th double figure game of his career.

-Lee Cummard went 3-for-3 at the free throw line, making him a perfect 10-for-10 on free throws for the season.

-With Lee Cummard on the bench and Pepperdine trailing 46-28 the Waves hit three-straight threes in 1:03 to cut the lead to nine at 46-37. Rose put Cummard back in the game and he ignited the Cougars with back-to-back shots. Chris Miles followed with a shot inside and two free throws. Jonathan Tavernari finished the run with a steal and a fast break layup to put the Cougars up 56-37.

Jackson Emery played the role of facilitator in the first half, dishing out six assists before the break. He finished the game with a career-high nine assists to go with nine points and two steals.

Junior Chris Miles had his best offensive game since his freshmen year in 2004-05, scoring 10 points on 3-of-5 shooting from the field and 4-of-5 shooting from the free throw line.

-BYU caught fire in the second half against Pepperdine, hitting 60.9 percent (14-23) from the field and 90.5 percent from the free throw line (90.5 percent). The Cougars were 24-of-28 (85.7 percent) from the line for the game, hitting nine straight on two occasions. BYU hit 52.0 percent (26-50) from the field for the game. -Noah Hartsock set a career high in points in the first half, scoring six in the first half on 2-for-2 shooting from the field and 2-for-2 shooting from the field and 2-for-2 shooting from the field some with six points and tied his career high with two rebounds.

James Anderson saw the first action of his career, entering the game with 3:27 remaining in the first half. He grabbed two offensive rebounds before the half. Matthew Pinegar also played for the first time, entering the game with under four minutes remaining in the ball game.

-Charles Abouo contributed to BYU's hot free throw shooting, hitting a perfect 6-of-6 from the line. He finished with a career-best nine points.

COUGAR ROSTER BREAKDOWN

STARTERS RETURNING (2)

Name	Pos.	CI.	2007-08 Stats
Lee Cummard	G	Sr.	(15.8 ppg, 6.3 rpg, 3.5 apg)
Jonathan Taverna	ri F	Jr.	(13.1 ppg, 5.3 rpg, 1.5 apg)

STARTERS LOST (3)

 Trent Plaisted
 F/C
 Jr. (15.6 ppg, 7.7 rpg, 1.5 apg)

 Sam Burgess
 G
 Sr. (8.7 ppg, 3.5 rpg, 1.9 apg)

 Ben Murdock
 G
 Sr. (3.9 ppg, 2.4 rpg, 3.6 apg)

OTHER LETTERWINNERS RETURNING (6)

 Jimmer Fredette
 G
 So. (7.0 ppg, 1.1 rpg, 1.7 apg)

 Chris Miles
 F/C
 Jr. (2.5 ppg, 1.5 rpg, 0.6 apg)

 Michael Loyd, Jr.
 G
 So. (2.0 ppg, 0.9 rpg, 1.2 apg)

 Archie Rose
 G
 Sr. (0.9 ppg, 0.8 rpg, 0.4 apg)

 Gavin MacGregor
 F/C
 Sr. (*1.2 ppg, 0.5 rpg, 0.5 bpg)

 Jackson Emery
 G
 So. (**2.8 ppg, 1.5 rpg, 0.7 apg)

- * Did not play last year due to injury; stats from 2006-07

 ** Did not play last year while serving a two-year LDS Church
- ** Did not play last year while serving a two-year LDS Church mission; stats from 2005-06

OTHER LETTERWINNERS LOST (3)**

Vuk Ivanovic F/C Sr. (3.3 ppg, 2.4 rpg)
Chris Collinsworth F Fr. (3.2 ppg, 4.8 rpg, 0.5 apg)
Nick Martineau G Fr. (0.7 ppg, 0.4 rpg, 0.7 apg)
** Includes two players who are interrupting their eligibility to serve LDS Church missions (Collinsworth and Martineau)

RETURNING REDSHIRTS (3)

Jr.
r.
r.
r.
r.
r.

BY POSITION

POINT GUARD

Lamont Morgan, Jr.	5-10	Jr.
Jimmer Fredette	6-2	So.
Michael Loyd, Jr.	6-1	So.
WING		
Lee Cummard	6-6	Sr.
Archie Rose	6-4	Sr.
Jonathan Tavernari	6-6	Jr.
Jackson Emery	6-3	So.
Jimmer Fredette	6-2	So.
Michael Loyd, Jr.	6-2	So.
Charles Abouo	6-5	Fr.
Matt Pinegar	6-0	Fr.
POST		
Gavin MacGregor	6-9	Sr.
Chris Miles	6-11	Jr.
Jonathan Tavernari	6-6	Jr.
James Anderson	6-11	Fr.
Michael Boswell	6-9	Fr.
Noah Hartsock	6-8	Fr.

EXHIBITION #1 - CONVINCING EXHIBITION WIN AGAINST CONCORDIA

PROVO, Utah (Nov. 6, 2008) - In its first exhibition game of the 2008-09 season, the BYU men's basketball team handily defeated Concordia 96-54 at home in the Marriott Center. The 42-point victory matched the offensive productivity seen last season when the Cougars notched 20 double-digit wins, Sophomore Jimmer Fredette led all scorers with 26 points, going 6-of-8 from behind the new three-point line. Team captains Lee Cummard and Jonathan Tayernari both contributed 15 points apiece with Cummard leading the team with nine rebounds. Returning starters Tavernari and Cummard were joined in the starting lineup by Fredette, and juniors Lamont Morgan, Jr. and Chris Miles, Combined, the starting five contributed 65 of the team's 96 total points. Reigning Mountain West Conference Player of the Year Cummard picked up where he left off last season, scoring seven of BYU's first nine points. After jumping out to quick 5-0 start, the Stingers went on a 7-2 run to overtake the lead before a running layup by Cummard put the Cougars up 9-7 heading into the game's first media timeout. Fredette extended the BYU lead to four points after a made three-pointer with 13:46 remaining in the first half. After Tavernari scored his first points of the game on a beneath-thebasket make with 9:08 to play in the half, his steal on Concordia's following possession helped set up a dunk for newcomer Charles Aboug. In what seemed like deia vu. Tayernari recovered a Stinger turnover on the ensuing play resulting in a second dunk by Abouo. Back-to-back makes by Tavernari capped a 21-4 run by the Cougars, giving them a 39-19 lead with 4:20 remaining until the halftime break. With under one minute to play in the half. Tayernari made his first three-pointer of the night to help put BYU up 23 points at the half. After making two three-pointers in the first half, Fredette came out strong to start the second, connecting on 3-of-3 attempts from beyond the arc in the first five minutes. Tough defense and turnovers on both sides of the ball kept either team from scoring for the next two minutes until Morgan drew a foul on a fast-break lavup, giving the Cougars a 78-39 lead.

WHITE BEATS BLUE AT COUGAR TIPOFF

PROVO, Utah (October 29, 2008) - Fans got their first official taste of the 2008-09 BYU Men's Basketball team Wednesday as the White team beat the Blue team 59-51 during the Cougar Tipoff at the Marriott Center. "I was really pleased with our progress from the first half to the second half," said BYU head coach Dave Rose. "I thought we settled in and played a lot more like we are going to play." The night featured the annual Blue/White game between players and showcased the team to fans. The White team held the Blue team scoreless through the first 13 minutes and jumped out to an 11-0 lead before the first timeout of the game at 15:12. Jonathan Tavernari led all scorers with 23 points on 9-15 shooting. Senior forward Lee Cummard, the 2007-08 MWC Co-Player of the Year had 11 points, Freshmen Charles About and Matt Pinegar also contributed with 11 points each. Tavernari and freshman guard Jackson Emery led all rebounders with eight apiece. Both teams shot above 70 percent from the free-throw line, with the Blue team shooting 75 percent and the White team shooting 73.3 percent. The game featured some exciting moments. The end of the first half was punctuated with a shot by quard Jackson Emery, who then stole the inbounds pass and dished the ball behind his back to Jimmer Fredette, who laid the ball in the hoop, but the shot was called off because the halftime buzzer had already sounded. Just three minutes into the second half. Emery passed the ball forward to senior center Gavin McGregor who drove down the lane for a one-handed dunk. "I think the talent level of this group is good," said Rose. Our athleticism is improved and we have good strength. Hopefully that will help us defensively and allow us to be more diverse offensively." BYU fans can next catch the Cougars at the Marriott Center when they face Concordia University in an exhibition game Thursday, Nov. 6 at 7 p.m. MT. BYU will then face Georgetown College on Tuesday, Nov. 11 at 7:30 p.m.

CUMMARD. TAVERNARI NAMED TEAM CAPTAINS

PROVO, Utah (Nov. 4, 2008) - BYU men's basketball head coach Dave Rose announced Tuesday that senior Lee Cummard and junior Jonathan Tavernari have been selected to serve as captains on this year's team. "Both our captains are great examples of what we want all our players to strive for." Rose said. "Lee and Jonathan are both great competitors, do well in the classroom and are good ambassadors of our program in the community. Lee did an outstanding job as a captain last year and has proven leadership ability both on and off the court. Jonathan has been a key member of our team the past two years and has earned the respect of a team leader." Cummard is a three-year starter and the reigning Mountain West Conference Player of the Year. He earned Associated Press All-America honorable mention last year after beloing the Cougars win their second straight outright MWC title and a 27-8 overall record. A 6-foot-7 swingman from Mesa, Ariz., Cummard is a do-everything player who led the Cougars in scoring (15.8), field-goal percentage (.569), three-point percentage (.472) and blocked shots (1.0) last year while ranking second in rebounds [6.3], assists [3.5], steals (0.9) and free-throw percentage (.857). Tavernari followed his MWC Freshman of the Year season in 2006-07 with a record-setting sophomore campaign last year. The 6-foot-6 forward from Sao Bernardo, Brazil, earned All-MWC Third Team honors and set the BYU single-season and sophomore MWC three-point record with 88 treys last season. He was third on the team in scoring [13.1 ppg] and rebounding (5.3 rpg) while averaging 1.5 assists and a team-best 1.4 steals per game. This summer he was the lone nonprofessional player to make the Brazilian Senior National Team that competed at the Olympic Qualifying Tournament in Athens, Greece,



COUGAR ROSTER BREAKDOWN CONT.

BY CLASS

 Lee Cummard
 6-6
 G/F

 Gavin MacGregor
 6-9
 F/C

 Archie Rose
 6-4
 G/F

JUNIORS (3)

Chris Miles 6-11 F/C
Lamont Morgan, Jr. 5-10 G
Jonathan Tavernari 6-6 G/F

SOPHOMORES (3)

Jackson Emery 6-3 G
Jimmer Fredette 6-2 G
Michael Loyd, Jr. 6-2 G

FRESHMEN (5)

Charles Abouo 6-5 G/F
James Anderson 6-11 C
Michael Boswell 6-9 F
Noah Hartsock 6-8 F
Matt Pinegar 6-0 G

BY STATE/COUNTRY

ARIZONA (2)

James Anderson Page Lee Cummard Mesa

CALIFORNIA (2)

Gavin MacGregor Ridgecrest Lamont Morgan, Jr. Pomona

NEVADA (1)

Michael Loyd, Jr. Las Vegas

NEW YORK (1)

Jimmer Fredette Glens Falls

OKLAHOMA (1)

Noah Hartsock Bartlesville

Aloha

Sao Bernardo

OREGON (1) Michael Boswell

UTAH (3)

JIAH (3)

Jackson Emery Alpine
Chris Miles Provo
Matt Pinegar Provo

BAHAMAS (1)

Archie Rose Nassau

BRAZIL (1) Jonathan Tavernari

COTE D'IVOIRE (1)

Charles Abouo Abidjan

LEE CUMMARD TABBED AS WOODEN AWARD CANDIDATE

The 2008-09 preseason candidates for the John R. Wooden Award All-American Team and Player of the Year trophy were announced Nov. 7 by Richard "Duke" Llewellyn, Wooden Award Chairman and founder. The list is composed of 50 student athletes who, based on last year's individual performance and team records, are the early frontrunners for college basketball's most prestigious honor. BYU senior guard Lee Cummard has been named as one of the 50 preseason candidates for the 2008-09 award. The reigning Mountain West Conference Player of the Year, Cummard is a three-year starter who earned Associated Press All-America honorable mention last year after leading the Cougars to a 27-8 overall record and their second straight outright MWC title. A 6-foot-7 swingman from Mesa, Ariz., Cummard is a do-everything player who led the Cougars in scoring (15.8), field-goal percentage (.569), three-point percentage (.472) and blocked shots [1.0] last year while ranking second in rebounds [6.3], assists [3.5], steals [0.9] and freethrow percentage (.857). Tyler Hansbrough of North Carolina, last year's Wooden Award winner, returns to Chapel Hill for his final collegiate season and has a chance to become only the second repeat men's Wooden Award winner. Ralph Sampson of Virginia won the Award twice, in 1982 and 1983. Other returning Wooden All-Americans include Notre Dame forward Luke Harangody and Davidson guard Stephen Curry. Returning players from last year's Wooden Award hallot, in addition to the three All-Americans above include UCLA's Darren Collison, Connecticut's A.J. Price, Tennessee's Tyler Smith and Robbie Hummel of Purdue. Transfers, freshmen and medical redshirts are not eligible for the preseason list. These players and others who excel throughout the season will be evaluated and considered for January's Midseason list and the official voting ballot released in March. North Carolina (Hansbrough, Wayne Ellington, Ty Lawson) had three players on the list. Six schools placed two players on the list: Louisville (Earl Clark, Terrence Williams). Duke (Kyle Singler, Gerald Henderson), Marquette (Jerel McNeal, Dominic James), Pittsburgh (DeJuan Blair, Sam Young), Connecticut (Price, Hasheem Thabeet), and Texas (Damion James, A.J. Abrams). In all, 42 schools and 13 conferences are represented on the Wooden Award Pre-Season list. Leading the way is the Big East [12], followed by the ACC [8], Pac-10 [5], SEC [5], Big 12 [5], Atlantic-10 [2], Big Ten [3], Conference USA (3), Mountain West (2), West Coast (2), Colonial Athletic Association (1), Ohio Valley (1), and the Southern Conference (1).

REDSHIRTS

BYU plans to redshirt two players during the 2008-09 season. They are sophomore guard Michael Lloyd, Jr. and freshman forward Michael Boswell.

BEST START THROUGH 100

BYU coach Dave Rose coached his 100th game as the head coach of the Cougars on Tuesday against Pepperdine. His career record is 74-26 (.740) and is the best record for a BYU men's basketball coach through his first 100 games. Rose is one of only three BYU coaches to have won 70-or-more games in their first 100 coached. Below are the records of BYU coaches through their first 100 games and their career records

Coach	Through 100	Career Record
Fred Bennion (1908-10)	N/A	16-6
E.L. Roberts (1911-20, 25-28)	72-28	87-49
Alvin Twitchell (1920-25)	N/A	50-20
G. Ott Romney (1928-35)	68-32	139-71
Edwin R. Kimball (1935-36, 38-41)	N/A	59-38
Fred 'Buck' Dixon (1936-38)	N/A	25-23
Floyd Millett (1941-49)	60-40	104-77
Stan Watts (1949-72)	69-31	371-254
Glen Potter (1972-75)	N/A	42-36
Frank Arnold (1975-83)	49-51	137-94
Ladell Anderson (1983-86)	57-43	114-71
Roger Reid (1989-96)	70-30	152-77
Steve Cleveland (1997-2005)	50-50	138-108
Dave Rose (2005-present)	74-26	74-26



BYU'S 2008-09 RECORD WHEN		
At home		. 1-0
On the road		
On a neutral floor		
On Television		
On The Mtn On Versus		
On CSTV/CBS-CS.		
On ESPN2		
On CBS		
On BYUTV		
On other local broadcast TV		
On Monday		
On Tuesday		. 1-0
On Wednesday		
On Thursday		
On Friday		
On Saturday		
Coming off a win		
Coming off a loss		
Had two or more days between last game		
Had only one day between last game Playing the next day after a game		
BYU scores 100 or more points		
BYU scores between 90-99 points		
BYU scores between 80-89 points		
BYU scores between 70-79 points		
BYU scores between 60-69 points		
BYU scores below 60 points		
Opponent scores 90 or more points		
Opponent scores between 80-89 points .		
Opponent scores between 70-79 points .		
Opponent scores between 60-69 points .		
Opponent scores between 50-59 points.		. 1-0
Opponent scores below 50 points		
BYU leads at half		. 1-0
Opponent leads at half		
Opponent leads at half		. 1-0
Score tied at half		. 1-0 . 0-0 . 2-0
Score tied at half		. 1-0 . 0-0 . 2-0 . 0-0
Score tied at half		. 1-0 . 0-0 . 2-0 . 0-0 . 0-0
Score tied at half		. 1-0 . 0-0 . 2-0 . 0-0 . 0-0 . 2-0
Score tied at half		. 1-0 . 0-0 . 2-0 . 0-0 . 0-0 . 2-0
Score tied at half		. 1-0 . 0-0 . 2-0 . 0-0 . 0-0 . 2-0 . 0-0
Score tied at half		. 1-0 . 0-0 . 2-0 . 0-0 . 0-0 . 0-0 . 0-0
Score tied at half BYU leads with 5 minutes left. Opponent leads with 5 minutes left. Score tied with 5 minutes left. BYU leads with 1 minute left. Opponent leads with 1 minute left. Score tied with 1 minute left. Game goes into overtime BYU shoots 50 % or better.		. 1-0 . 0-0 . 2-0 . 0-0 . 2-0 . 0-0 . 0-0 . 1-0
Score tied at half BYU leads with 5 minutes left. Opponent leads with 5 min. left Score tied with 5 minutes left. BYU leads with 1 minute left. Opponent leads with 1 minute left. Score tied with 1 minute left. Game goes into overtime BYU shoots 50 % or better. Opponent shoots 50 % or better.		. 1-0 . 0-0 . 2-0 . 0-0 . 2-0 . 0-0 . 0-0 . 1-0 . 0-0
Score tied at half BYU leads with 5 minutes left. Opponent leads with 5 min. left Score tied with 5 minutes left. BYU leads with 1 minute left. Opponent leads with 1 min. left Score tied with 1 minute left. Game goes into overtime BYU shoots 50 % or better. Opponent shoots 50 % or better. BYU outshoots opponent		. 1-0 . 0-0 . 2-0 . 0-0 . 2-0 . 0-0 . 0-0 . 1-0 . 2-0
Score tied at half BYU leads with 5 minutes left. Opponent leads with 5 min. left. Score tied with 5 minutes left. BYU leads with 1 minute left. Opponent leads with 1 min. left. Score tied with 1 minute left. Game goes into overtime. BYU shoots 50 % or better. Opponent shoots 50 % or better. BYU outshoots opponent. Opponent outshoots BYU.		. 1-0 . 0-0 . 2-0 . 0-0 . 2-0 . 0-0 . 1-0 . 2-0 . 0-0
Score tied at half BYU leads with 5 minutes left. Opponent leads with 5 minutes left. Score tied with 5 minutes left. BYU leads with 1 minute left. Opponent leads with 1 minute left. Opponent leads with 1 minute left. Score tied with 1 minute left. Game goes into overtime. BYU shoots 50 % or better. Opponent shoots 50 % or better. BYU outshoots opponent Opponent outshoots BYU. BYU outrebounds opponent		. 1-0 . 0-0 . 2-0 . 0-0 . 2-0 . 0-0 . 1-0 . 0-0 . 2-0 . 2-0
Score tied at half BYU leads with 5 minutes left. Opponent leads with 5 minutes left. Score tied with 5 minutes left. BYU leads with 1 minute left. Opponent leads with 1 minute left. Game goes into overtime. BYU shoots 50 % or better. Opponent shoots 50 % or better. BYU outshoots opponent. Opponent outshoots BYU. BYU outrebounds opponent. Opponent outrebounds BYU.		. 1-0 . 0-0 . 2-0 . 0-0 . 2-0 . 0-0 . 1-0 . 0-0 . 2-0 . 2-0 . 0-0
Score tied at half BYU leads with 5 minutes left. Opponent leads with 5 min. left Score tied with 5 minutes left. BYU leads with 1 minute left. Opponent leads with 1 minute left. Cope tied with 1 minute left. Score tied with 1 minute left. Game goes into overtime BYU shoots 50 % or better. Opponent shoots 50 % or better. BYU outshoots opponent Opponent outshoots BYU BYU outrebounds opponent Opponent outrebounds BYU BYU and opponent tie in rebounds		. 1-0 . 0-0 . 2-0 . 0-0 . 0-0 . 0-0 . 0-0 . 1-0 . 0-0 . 2-0 . 0-0 . 0-0
Score tied at half BYU leads with 5 minutes left. Opponent leads with 5 min. left Score tied with 5 minutes left. BYU leads with 1 minute left. Opponent leads with 1 minute left. Opponent leads with 1 minute left. Score tied with 1 minute left. Game goes into overtime BYU shoots 50 % or better. Opponent shoots 50 % or better. BYU outshoots opponent Opponent outshoots BYU. BYU outrebounds opponent Opponent outrebounds BYU. BYU and opponent tie in rebounds vs. top-25 ranked opponent.		. 1-0 . 0-0 . 2-0 . 0-0 . 0-0 . 0-0 . 0-0 . 0-0 . 2-0 . 0-0 . 2-0 . 0-0 . 0-0
Score tied at half BYU leads with 5 minutes left. Opponent leads with 5 minutes left. Score tied with 5 minutes left. BYU leads with 1 minute left. Opponent leads with 1 minute left. Opponent leads with 1 minute left. Game goes into overtime. BYU shoots 50 % or better. Opponent shoots 50 % or better. BYU outshoots opponent Opponent outshoots BYU. BYU outrebounds opponent. Opponent outrebounds BYU. BYU and opponent tie in rebounds vs. top-25 ranked opponent. vs. 2008 regular-season conference char	mpions	. 1-0 . 0-0 . 2-0 . 0-0 . 0-0 . 0-0 . 0-0 . 2-0 . 0-0 . 0-0 . 0-0 . 0-0 . 0-0
Score tied at half BYU leads with 5 minutes left. Opponent leads with 5 min. left Score tied with 5 minutes left. BYU leads with 1 minute left. Opponent leads with 1 minute left. Copponent leads with 1 minute left. Game goes into overtime BYU shoots 50 % or better. Opponent shoots 50 % or better. BYU outshoots opponent. Opponent outshoots BYU. BYU outrebounds opponent. Opponent outrebounds BYU. BYU and opponent tie in rebounds vs. top-25 ranked opponent. vs. 2008 regular-season conference char vs. 2008 postseason teams.	mpions	. 1-0 . 0-0 . 2-0 . 0-0 . 0-0 . 0-0 . 0-0 . 2-0 . 0-0 . 0-0 . 0-0 . 0-0 . 0-0
Score tied at half BYU leads with 5 minutes left. Opponent leads with 5 minutes left. Score tied with 5 minutes left. BYU leads with 1 minutes left. Opponent leads with 1 minute left. Opponent leads with 1 minute left. Score tied with 1 minute left. Game goes into overtime BYU shoots 50 % or better. Opponent shoots 50 % or better. BYU outshoots opponent. Opponent outshoots BYU BYU outrebounds opponent Opponent outrebounds BYU BYU and opponent tie in rebounds vs. top-25 ranked opponent. vs. 2008 regular-season conference char vs. 2008 postseason teams.	mpions .	. 1-0 . 0-0 . 2-0 . 0-0 . 2-0 . 0-0 . 0-0 . 1-0 . 2-0 . 0-0 . 2-0 . 0-0 . 0-0 . 0-0 . 0-0
Score tied at half BYU leads with 5 minutes left. Opponent leads with 5 minutes left. Score tied with 5 minutes left. BYU leads with 1 minute left. Opponent leads with 1 minute left. Opponent leads with 1 minute left. Game goes into overtime BYU shoots 50 % or better. Opponent shoots 50 % or better. BYU outshoots opponent Opponent outshoots BYU BYU outrebounds opponent. Opponent outrebounds BYU BYU and opponent tie in rebounds vs. top-25 ranked opponent. vs. 2008 regular-season conference char vs. 2008 postseason teams.	mpions .	. 1-0 . 0-0 . 2-0 . 0-0 . 0-0
Score tied at half BYU leads with 5 minutes left. Opponent leads with 5 min. left Score tied with 5 minutes left. BYU leads with 1 minute left. Opponent leads with 1 minute left. Copponent leads with 1 minute left. Game goes into overtime BYU shoots 50 % or better. Opponent shoots 50 % or better. BYU outshoots opponent. Opponent outshoots BYU. BYU outrebounds opponent. Opponent outrebounds BYU. BYU and opponent tie in rebounds vs. top-25 ranked opponent. vs. 2008 regular-season conference char vs. 2008 postseason teams.	mpions .	. 1-0 . 0-0 . 2-0 . 0-0 . 0-0
Score tied at half BYU leads with 5 minutes left. Opponent leads with 5 minutes left. Score tied with 5 minutes left. BYU leads with 1 minutes left. Dynonent leads with 1 minute left. Opponent leads with 1 minute left. Game goes into overtime BYU shoots 50 % or better. Opponent shoots 50 % or better. Opponent shoots 50 % or better. BYU outshoots opponent. Opponent outshoots BYU BYU outrebounds opponent Opponent outrebounds BYU BYU and opponent tie in rebounds vs. top-25 ranked opponent. vs. 2008 regular-season conference char vs. 2008 postseason teams. LED IN SCORING BY: 08	mpions .	. 1-0 . 0-0 . 2-0 . 0-0 . 0-0
Score tied at half BYU leads with 5 minutes left Opponent leads with 5 min. left Score tied with 5 minutes left BYU leads with 1 minute left Opponent leads with 1 minute left Game goes into overtime BYU shoots 50 % or better Opponent shoots 50 % or better Opponent shoots 50 % or better BYU outshoots opponent Opponent outshoots BYU BYU outrebounds opponent Opponent outrebounds BYU BYU and opponent tie in rebounds vs. 2008 regular-season conference char vs. 2008 postseason teams LED IN SCORING BY: Lee Cummard Jonathan Tavernari SCORING IN DOUBLE FIGURES: 08	mpions	. 1-0 . 0-0 . 2-0 . 0-0 . 0-0
Score tied at half BYU leads with 5 minutes left. Opponent leads with 5 minutes left. Score tied with 5 minutes left. BYU leads with 1 minute left. Opponent leads with 1 minute left. Opponent leads with 1 minute left. Game goes into overtime BYU shoots 50 % or better. Opponent shoots 50 % or better. Opponent shoots 50 % or better BYU outshoots opponent Opponent outshoots BYU. BYU outrebounds opponent Opponent outrebounds BYU BYU and opponent tie in rebounds vs. top-25 ranked opponent. vs. 2008 regular-season conference char vs. 2008 postseason teams LED IN SCORING BY: Lee Cummard. Jonathan Tavernari	mpions	. 1-0 . 0-0 . 2-0 . 0-0 . 0-0
Score tied at half BYU leads with 5 minutes left. Opponent leads with 5 minutes left. Score tied with 5 minutes left. BYU leads with 1 minute left. Opponent leads with 1 minute left. Opponent leads with 1 minute left. Game goes into overtime. BYU shoots 50 % or better. Opponent shoots 50 % or better. Opponent shoots 90 % or better. BYU outshoots opponent. Opponent outshoots BYU. BYU outrebounds BYU. BYU and opponent tie in rebounds vs. top-25 ranked opponent. vs. 2008 regular-season conference char vs. 2008 postseason teams. LED IN SCORING BY: OSCORING IN DOUBLE FIGURES: OBLECTION OF TOWNS OF TOWN	mpions	. 1-0 . 0-0 . 2-0 . 0-0 . 0-0
Score tied at half BYU leads with 5 minutes left. Opponent leads with 5 minutes left. Score tied with 5 minutes left. BYU leads with 1 minute left. Opponent leads with 1 minute left. Opponent leads with 1 minute left. Game goes into overtime. BYU shoots 50 % or better. Opponent shoots 50 % or better. Opponent shoots 90 % or better. BYU outshoots opponent. Opponent outshoots BYU. BYU outrebounds BYU. BYU and opponent tie in rebounds vs. top-25 ranked opponent. vs. 2008 regular-season conference char vs. 2008 postseason teams. LED IN SCORING BY: OSCORING IN DOUBLE FIGURES: OBLECTION OF TOWNS OF TOWN	mpions	. 1-0 . 0-0 . 2-0 . 0-0 . 0-0
Score tied at half BYU leads with 5 minutes left. Opponent leads with 5 minutes left. Score tied with 5 minutes left. BYU leads with 1 minute left. Opponent leads with 1 minute left. Opponent leads with 1 minute left. Game goes into overtime BYU shoots 50 % or better. Opponent shoots 50 % or better. Opponent shoots 50 % or better BYU outshoots opponent Opponent outshoots BYU. BYU outrebounds opponent Opponent outrebounds BYU BYU and opponent tie in rebounds vs. top-25 ranked opponent. vs. 2008 regular-season conference char vs. 2008 postseason teams LED IN SCORING BY: Lee Cummard. Jonathan Tavernari	mpions	. 1-0 . 0-0 . 2-0 . 0-0 . 0-0
Score tied at half BYU leads with 5 minutes left. Opponent leads with 5 minutes left. Score tied with 5 minutes left. BYU leads with 1 minute left. Opponent leads with 1 minute left. Opponent leads with 1 minute left. Game goes into overtime BYU shoots 50 % or better. Opponent shoots 50 % or better. Opponent shoots 50 % or better. BYU outshoots opponent Opponent outshoots BYU. BYU outrebounds opponent Opponent outrebounds BYU BYU and opponent tie in rebounds vs. top-25 ranked opponent. vs. 2008 regular-season conference char vs. 2008 postseason teams LED IN SCORING BY: Lee Cummard. Jonathan Tavernari	09 1-0	. 1-0 . 0-0 . 2-0 . 0-0 . 0-0
Score tied at half BYU leads with 5 minutes left. Opponent leads with 5 minutes left. Score tied with 5 minutes left. BYU leads with 1 minute left. Opponent leads with 1 minute left. Opponent leads with 1 minute left. Game goes into overtime BYU shoots 50 % or better. Opponent shoots 50 % or better. Opponent shoots 50 % or better. BYU outshoots opponent. Opponent outshoots BYU. BYU aut rebounds opponent. Opponent outrebounds BYU. BYU and opponent tie in rebounds vs. top-25 ranked opponent. vs. 2008 regular-season conference char vs. 2008 postseason teams. LED IN SCORING BY: Lee Cummard. Jonathan Tavernari Jonathan Tavernari Jimmer Fredette Chris Miles.	mpions	. 1-0 . 0-0 . 2-0 . 0-0 . 0-0
Score tied at half BYU leads with 5 minutes left. Opponent leads with 5 minutes left. Score tied with 5 minutes left. BYU leads with 1 minute left. Opponent leads with 1 minute left. Opponent leads with 1 minute left. Game goes into overtime BYU shoots 50 % or better. Opponent shoots 50 % or better. Opponent shoots 8YU mey by outrebounds opponent Opponent outshoots BYU mey by outrebounds opponent Opponent outrebounds BYU mey by outrebounds opponent. Opponent outrebounds BYU mey outrebounds opponent. Scoom regular-season conference chart with scoom possible season teams. LED IN SCORING BY: SCORING IN DOUBLE FIGURES: Unimary Fredette Chris Miles. # OF PLAYERS IN DOUBLE FIGURES: OB One Player	mpions	. 1-0 . 0-0 . 2-0 . 0-0 . 2-0 . 0-0 . 0-0
Score tied at half BYU leads with 5 minutes left. Opponent leads with 5 minutes left. Score tied with 5 minutes left. BYU leads with 1 minutes left. Dyponent leads with 1 minute left. Opponent leads with 1 minute left. Game goes into overtime BYU shoots 50 % or better. Opponent shoots 50 % or better. Opponent shoots 50 % or better. BYU outshoots opponent. Opponent outshoots BYU. BYU outrebounds opponent. Opponent outrebounds BYU. BYU and opponent tie in rebounds vs. top-25 ranked opponent. vs. 2008 regular-season conference char vs. 2008 postseason teams. LED IN SCORING BY: BECUMMARY SCORING IN DOUBLE FIGURES: Lee Cummard. Jonathan Tavernari. Jimmer Fredette Chris Miles. # OF PLAYERS IN DOUBLE FIGURES: OB One Player. Two Players.	mpions	. 1-0 . 0-0 . 2-0 . 0-0 . 2-0 . 0-0 . 0-0
Score tied at half BYU leads with 5 minutes left. Opponent leads with 5 minutes left. Score tied with 5 minutes left. BYU leads with 1 minute left. Opponent leads with 1 minute left. Opponent leads with 1 minute left. Game goes into overtime BYU shoots 50 % or better. Opponent shoots 50 % or better. Opponent shoots 50 % or better. BYU outshoots opponent Opponent outshoots BYU BYU outrebounds opponent Opponent outrebounds BYU BYU and opponent tie in rebounds vs. top-25 ranked opponent. vs. 2008 regular-season conference char vs. 2008 postseason teams LED IN SCORING BY: Lee Cummard Jonathan Tavernari Jimmer Fredette Chris Miles # OF PLAYERS IN DOUBLE FIGURES: OB One Players Three Players Cornel in Miles Cornel in Bouble Figures: OB Three Players Cornel in Bouble Figures OB Three Players	09 1-0	1-0-0 1-0-0 1-0-0 1-0-0 1-0-0 1-0-0 1-0-0 1-0-0 1-0-0 1-0-0 1-0-0 1-0-0 1-0-0 1-0-0 1-0-0 1-0-0 1-0-0 1-0-0 1-0-0 1-0-0 1-0-0 1-0-0 1-0-0 1-0-0 1-0-0 1-0-0 1-0-0 1-0-0 1-0-0 1-0-0 1-0-0 1-0-0 1-0-0 1-0-0 1-0-0 1-0-0 1-0-0 1-0-0 1-0-0 1-0-0 1-0-0 1-0-0 1-0-0 1-0-0 1-0-0 1-0-0 1-0-0 1-0-0 1-0-0 1-0-0 1-0-0 1-0-0 1-0-0 1-0-0 1-0-0 1-0-0 1-0-0 1-0-0 1-0-0 1-0-0 1-0-0 1-0-0 1-0-0 1-0-0 1-0-0 1-0-0 1-0-0 1-0-0 1-0-0 1-0-0 1-0-0 1-0-0 1-0-0 1-0-0 1-0-0 1-0-0 1-0-0 1-0-0 1-0-0 1-0-0 1-0-0 1-0-0 1-0-0 1-0-0 1-0-0 1-0-0 1-0-0 1-0-0 1-0-0 1-0-0 1-0-0 1-0-0 1-0-0 1-0-0 1-0-0 1-0-0 1-0-0 1-0-0 1-0-0 1-0-0 1-0-0 1-0-0 1-0-0 1-0-0 1-0-0 1-0-0 1-0-0 1-0-0 1-0-0 1-0-0 1-0-0 1-0-0 1-0-0 1-0-0 1-0-0 1-0-0 1-0-0 1-0-0 1-0-0 1-0-0 1-0-0 1-0-0 1-0-0 1-0-0 1-0-0 1-0-0 1-0-0 1-0-0 1-0-0 1-0-0 1-0-0 1-0-0 1-0-0 1-0-0 1-0-0 1-0-0 1-0-0 1-0-0 1-0-0 1-0-0 1-0-0 1-0-0 1-0-0 1-0-0 1-0-0 1-0-0 1-0-0 1-0-0 1-0-0 1-0-0 1-0-0 1-0-0 1-0-0 1-0-0 1-0-0 1-0-0 1-0-0 1-0-0 1-0-0 1-0-0 1-0-0 1-0-0 1-0-0 1-0-0 1-0-0 1-0-0 1-0-0 1-0-0 1-0-0 1-0-0 1-0-0 1-0-0 1-0-0 1-0-0 1-0-0 1-0-0 1-0-0 1-0-0 1-0-0 1-0-0 1-0-0 1-0-0 1-0-0 1-0-0 1-0-0 1-0-0 1-0-0 1-0-0 1-0-0 1-0-0 1-0-0 1-0-0 1-0-0 1-0-0 1-0-0 1-0-0 1-0-0 1-0-0 1-0-0 1-0-0 1-0-0 1-0-0 1-0-0 1-0-0 1-0-0 1-0-0 1-0-0 1-0-0 1-0-0 1-0-0 1-0-0 1-0-0 1-0-0 1-0-0 1-0-0 1-0-0 1-0-0 1-0-0 1-0-0 1-0-0 1-0-0 1-0-0 1-0-0 1-0-0 1-0-0 1-0-0 1-0-0 1-0-0 1-0-0 1-0-0 1-0-0 1-0-0 1-0-0 1-0-0 1-0-0 1-0-0 1-0-0 1-0-0 1-0-0 1-0-0 1-0-0 1-0-0 1-0-0 1-0-0 1-0-0 1-0-0 1-0-0 1-0-0 1-0-0 1-0-0 1-0-0 1-0-0 1-0-0 1-0-0 1-0-0 1-0-0 1-0-0 1-0-0 1-0-0 1-0-0 1-0-0 1-0-0 1-0-0 1-0-0 1-0-0 1-0-0 1-0-0 1-0-0 1-0-0 1-0-0 1-0-0 1-0-0 1-0-0 1-0-0 1-0-0 1-0-0 1-0-0 1-0-0 1-0-0 1-0-0 1-0-0 1-0-0 1-0-0 1-0-0 1-0-0 1-0-0 1-0-0 1-0-0 1-0-0 1-0-0 1-0-0 1-0-0 1-
Score tied at half BYU leads with 5 minutes left. Opponent leads with 5 minutes left. Score tied with 5 minutes left. BYU leads with 1 minute left. Opponent leads with 1 minute left. Opponent leads with 1 minute left. Game goes into overtime BYU shoots 50 % or better. Opponent shoots 50 % or better. Opponent shoots BYU obponent outshoots BYU. BYU outshoots opponent. Opponent outshoots BYU. BYU and opponent ite in rebounds vs. top-25 ranked opponent. vs. 2008 regular-season conference char vs. 2008 postseason teams. LED IN SCORING BY: Lee Cummard. Jonathan Tavernari Jonathan Tavernari Jimmer Fredette Chris Miles. # OF PLAYERS IN DOUBLE FIGURES: OB One Players. Three Players.		. 1-0 . 0-0 . 2-0 . 0-0 . 0-0
Score tied at half BYU leads with 5 minutes left. Opponent leads with 5 minutes left. Score tied with 5 minutes left. BYU leads with 1 minute left. Opponent leads with 1 minute left. Opponent leads with 1 minute left. Game goes into overtime BYU shoots 50 % or better. Opponent shoots 50 % or better. Opponent shoots 50 % or better. BYU outshoots opponent Opponent outshoots BYU BYU outrebounds opponent Opponent outrebounds BYU BYU and opponent tie in rebounds vs. top-25 ranked opponent. vs. 2008 regular-season conference char vs. 2008 postseason teams LED IN SCORING BY: Lee Cummard Jonathan Tavernari Jimmer Fredette Chris Miles # OF PLAYERS IN DOUBLE FIGURES: OB One Players Three Players Cornel in Miles Cornel in Bouble Figures: OB Three Players Cornel in Bouble Figures OB Three Players		. 1-0-0 . 0-0-0 . 0-0 . 0-0

PLAYERS TO WATCH

Lee Cummard • Sr. • G • 6-6 • 180

- Scored a career-high 36 points in season opener to got with 11 rebounds, four assists, four blocks and two steals against Long Beach State, the 2008-09 season opener
- A Wooden Award Candidate and MWC Co-Preseason Player of the Year in 2008-09
- Rivals.com No. 3 ranked small forward in season-opening rankings
- MWC Co-Player of the Year and AP-All-America honorable mention in 2007-08.
- All-MWC First Team and NABC and USBWA All-District honoree in 2007-08.
- Led BYU in scoring (15.8), field-goal percentage (.569), three-point percentage (.472) and blocked shots (1.0) and ranked second in rebounds (6.3), assists (3.5), steals (0.9) and free-throw percentage (.857).
- Ranked in the top 10 in the conference in eight different statistical categories in 2007-08.

Jonathan Tavernari • Jr. • F • 6-6 • 215

- Had 19 points and five assists in the 2008-09 season opener
- Had his third career double-double with 17 points and 10 rebounds at Pepperdine
- All-MWC Third Team in 2007-08 and MWC Freshman of the Year in 2006-07.
- Set BYU record and MWC sophomore mark with 88 three-pointers in 2007-08.
 Scored career-high 29 points in win over No. 6 Louisville and had 18 points vs. No. 1 North Caro
- Scored career-high 29 points in win over No. 6 Louisville and had 18 points vs. No. 1 North Carolina in 2007-08
- Third on the team in scoring (13.1) and rebounding (5.3) in 2007-08.
- Played on Brazilian Senior National Team at Olympic Qualifying Tournament, the only non-professional to make the team.

HOME WINNING STREAK

With a 75-65 victory over Long Beach State in the 2008-09 season/home opener, BYU has won a school-record 48 straight games in the Marriott Center, which also ranks first nationally. The Cougars set the school record with their 67-59 win over Utah in the Marriott Center on Feb. 20, their 45th straight home win. The Cougars were 16-0 at home last year and won 17 home games the prior season after going 14-1 at home in 2005-06. BYU's last home loss was in the 2005-06 season opener against Loyola Marymount. BYU has since won 24 straight over nonconference opponents and 24 consecutive over MWC foes. BYU's last league loss at home was its season finale in 2005 to UNLV. BYU is 420-116 [.783] all-time in the Marriott Center, and Cougar head coach Dave Rose is 48-1. Prior to the current streak, BYU's longest homecourt victory streak was 44 games from Feb 19, 2000 to Jan 16, 2003.

Active Homecourt Winning Streaks (As of Nov. 15, 2008)

Wins	Team	This year	Next home game
48	BYU	1-0	Nov. 20 vs. North Florida
37	Notre Dame	0-0	11/16 vs. UC Upstate

NATIONAL TEAM EXPERIENCE

Forward Jonathan Tavernari returns for his junior season after spending the offseason playing with the Brazil Senior National Team. An All-MWC Third Team pick last year, Tavernari set the BYU single-season and sophomore MWC three-point records with 88. He averaged 13.1 points and 5.3 rebounds per contest.

MAGIC NUMBER: 70

After an 82-53 victory over Pepperdine BYU is now 2-0 when scoring at least 70 points 2008-09. In 2007-08 the Cougars were nearly perfect when scoring at least 70 points, posting a record of 22-1. The Cougars scored 90 or more points in five games last season, reaching 100 against Jackson State, and were 10-0 when scoring more than 80 points.

PLAYING CATCHUP

BYU trailed Long Beach State 38-31 at the half before coming back to win 75-65 in the season opener. Last season the Cougars trailed at the half five times and finished 2-3 in those games. BYU was also 0-2 in games tied at the half. Against Long Beach BYU fell behind 9-7 at the 15:07 mark in the first half (the score was tied briefly at 9-9 at the 14:50 mark) and did not lead against until 41-40 with 15:02 to go in the second half. After Jimmer Fredette's free throw with 9:23 remaining gave the Cougars the lead at 51-50 BYU led he rest of the way.

REBOUNDING ADVANTAGE

BYU is continuing the trend of winning when outrebounding its opponents. The Cougars posted a 43-36 advantage over Long Beach State and a 36-24 advantage over Pepperdine. In 2007-08 BYU was 21-2 when winning the battle of the boards.



BYU MARGIN OF VICTORY/D	EFEAT 2 Ins		OSSES
1 point. 2 points. 3 points. 4 points. 5 points. 6 points. 7 points. 8 points. 9 points. 10 points. 11 points. 12 points. 13 points. 14 points. 15 points. 16-19 points. 20-24 points. 25-29 points. 13 points.	(29)		
BYU STREAKS Current won/loss streak At home On the road On a neutral floor At home vs. Nonconference At home vs. MWC On the road vs. Nonconferen On the road vs. MWC On a neutral floor vs. Noncor On a neutral floor vs. NWC at regular-season tournamer at MWC Tournament at NICAA Tournament at NIT Games With a Three-Point M	nference	2 win 1 win 1 win 0-0 1 win 0-0 1 win 0-0 1 win 0-0 0-0 0-0 0-0 0-0	same 48 wins same 1 loss 24 wins same 1 loss 3 losses 4 wins 1 loss 7 losses 2 losses 371
INDIVIDUAL SUPERLATIVES DOUBLE-FIGURE SCORING Lee Cummard Jonathan Tavernari Jimmer Fredette Jackson Emery Chris Miles	08-09 2 2 1 1	07-08 32 26 12 N/A N/A	CAREER 50 34 13 2
DOUBLE-FIGURE REBOUNDING Lee Cummard Jonathan Tavernari	1	3	7 4
20+ POINTS Lee Cummard Jonathan Tavernari	1	10 5	13 5
DOUBLE-DOUBLES Lee Cummard Jonathan Tavernari	1	3 2	7 3
DUNKS Lee Cummard Chris Miles Jonathan Tavernari Archie Rose BYU Opponents	5	13 2 N/A 1 49 27	27 3 2 1
3-POINTERS MADE Jonathan Tavernari Lee Cummard Jimmer Fredette BYU Opponents	5 3 3 11 13	88 60 43 285 183	122 120 46
LATE FREE THROWS 5:00-2 Jimmer Fredette 2-2 (1.00 Lee Cummard 2-2 (1.00 Charles Abouo 6-6 (1.00	00) 2-2 00) 2-2	2:00-0:00 2 (1.000) 2 (1.000) 0 (0.000)	OT - -

BYU IN HOME OPENERS

With the 75-65 season and home-opening victory over Long Beach State, BYU is 83-24 (.776) all-time in home openers, including a 27-11 (.711) mark in the Marriott Center. The Cougars won their home opener last season with a 90-69 victory over Idaho State. BYU is 3-1 in home openers under Dave Rose.

LATE GAME FREE THROWS

BYU struggled from the free throw line early on in the season opener against Long Beach State, hitting just 3-of-9 from the charity stripe in the first half, including a 1-of-7 start. The Cougars improved slightly in the first 15 minutes of the second half, hitting 6-of-10 from the line. BYU was clutch from the line in the final five minutes of the game as Lee Cummard and Jimmer Fredette were both 4-of-4 for a combined total of 8-for-8. The Cougars were 8-for-8 from the line in the final five minutes against Pepperdine with Charles Abouo hitting 6-of-6 and Gavin MacGregor going 2-for-2.

HIGH-PERCENTAGE SHOOTING

Senior Lee Cummard scorched the nets in BYU's season opener by hitting 81.3 percent (13-of-16) from the field, 75.0 percent from downtown (3-of-4) and 100.0 percent (7-of-7) on free throws. His career percentages are now 55.1 percent from the field (currently seventh all-time at BYU), 45.1 percent on threes (currently third all-time) and 82.3 percent on free throws (currently seventh all-time).

1,000-POINT MAN

With 36 points in the season opener against Long Beach State and 13 at Pepperdine, Lee Cummard now has 1,062 career points. He surpassed Scott Runia (1,051 points) in the first half at Pepperdine and now trailed former teammate Keena Young (1,068 points) by six points.

BYU STARTING LINEUP	S				
BYU STARTING LINEUP Opponent LONG BEACH STATE NORTH FLORIDA RICE CAL POLY at Idaho State at Weber State at Utah State BOISE STATE PORTLAND at Arizona State WESTERN OREGON at Tulsa WAKE FOREST at Colorado State TCU at New Mexico UNLV SAN DIEGO STATE at Utah WYOMING at Air Force COLORADO STATE at TCU NEW MEXICO at UNLV at San Diego State UTAH at Wyoming AIR FORCE	(1) Morgan, Jr. Fredette	(2) Emery Emery	(3) Cummard Cummard	(4) Tavernari Tavernari	(5) Miles Miles
WON-LOSS RECORDS/S	STARTING LINE	JPS (2)	(3)	(4)	(5)
1-0	Morgan, Jr.	Emery	Cummard	Tavernari	Miles
1-0	Fredette	Emery	Cummard	Tavernari	Miles



Gavin MacGregor 0-0 (.000) 2-2 (1.000) Team 10-10 (1.000) 6-6 (1.000) Jackson Emery

STEALS

Name

Donovan Morris

Keion Bell, Rico Tucker Pepperdine

2008-09 COUGAR GAME LEADERS

POINTS			
Name	# of Times	High	Game
Lee Cummard	1	36	LBSU
Jonathan Tavernari	1	19	LBSU
REBUINDS			

Name# of TimesHighGameLee Cummard111LBSUJonathan Tavernari110Pepperdine

Jonathan Tavernari 1 10 Pepperdir

ASSISTS

Name # of Times High Game
Jonathan Tavernari 1 5 LBSIJ

2008-09 OPPONENT GAME LEADERS

Pepperdine

POINTS Name Donovan Morris Keion Bell	School LBSU Pepperdine	Total 13 9
REBOUNDS Name Cornel Williams Keion Bell	School LBSU Pepperdine	Total 10 7
ASSISTS Name Four Players Keion Bel	School LBSU Pepperdine	Total 3 5
BLOCKS Name Arturas Lazdauskas Andy Shannon	School LBSU Pepperdine	Total 1 1

TRUE BLUE FANS

In the 2008-09 home opener 15,753 fans were in attendance, at total that is 3,600 more than the 2007-08 home opener. Last season BYU averaged 13,518 fans per home game to finish ranked No. 21 in the nation in home attendance. The Cougars were third behind Memphis (No. 10) and Creighton (No. 15) in teams not from a BCS football conference in home attendance. BYU was second in the MWC in home attendance behind New Mexico (No. 18, 14,361 per game).

INTERNATIONAL PLAYERS AT BYU

- Including incoming freshman Charles Abouo, 28 international players have played basketball at BYU.
- The Cougars have had an international player on their varsity roster in 37 of the past 57 years.
- In the last five years, BYU has rostered eight international players, including three on this season's team Charles Abouo (Cote d'Ivoire), Archie Rose (Bahamas) and Jonathan Tavernari (Brazil).
- Foreign players at BYU have received nine all-conference citations, two conference player of the year awards (Timo Saarelainen – 1985, Rafael Araujo – 2004), one conference freshman of the year award (Jonathan Tavernari – 2007) and eight All-America citations (Kresimir Cosic – 1972 and 1973, Rafael Araujo – 2004).
- According to a book about basketball in Finland by Mikko Simon, BYU has the distinction of being the first NCAA Division I school to have an overseas player on its roster when Timo Lampen, a native of Lahti, Finland, took the court for the Cougars in 1960-61.
- BYU also boasts the first foreign All-American in Kresimir Cosic, whose BYU jersey was retired on March 4, 2006. The Zadar, Yugoslavia, native played on the Cougar varsity team from 1971-73 and earned six All-America citations and three first-team All-Western Athletic Conference awards. He is the only BYU player to be inducted into the Basketball Hall of Fame. Cosic passed away in 1995.
- During the 2005 NCAA Men's Basketball Tournament, CBS Television analyst Billy Packer singled out
 Cosic during a discussion of the quality of international players now playing college basketball. Said Packer,
 "Kresimir Cosic, who played for BYU, was really the first great international player to play basketball in the
 United States."

SECOND HALF SHOOTING

Through two games BYU has played its best basketball in the second half. Against Long Beach State the Cougars from 37.5 percent shooting in the first half to 50.0 percent shooting in the second half. BYU also increased in scoring output by 13 points, from 31 to 44. The trend continued against Pepperdine as the Cougars improved rom 44.4 percent to 60.9 percent shooting and increased their scoring total by 18 points from 32 to 50. For the season BYU is shooting 54.9 percent in the second half of games compared to 40.7 percent in the first half and is averaging 47 points per second half compared to 31.5 points per first half. The defensive intensity has also improved in the second half of games as opponents are shooting a miserable 33.3 percent from the field and scoring 29.5 points in the second half. Opponents are shooting 44.4 percent in the first half and averaging 29.5 points.

2008-09 SCORING BY HALF (BYU-OPPONENT)

School

LBSU

Total

	FIRST HALF	(Margin)	FIELD GOAL %	SECOND HALF	(Margin)	FIELD GOAL %	FINAL	(Margin)
Long Beach State	31-38	(-7)	37.5-46.9	44-27	(+17)	50.0-34.5	75-65	(+10)
at Pepperdine	32-21	(+11)	44.4-40.9	50-32	(+18)	60.9-32.3	82-53	(+29)
NORTH FLORIDA								
RICE								
CAL POLY								
at Idaho State								
at Weber State								
at Utah State								
BOISE STATE								
PORTLAND								
at Arizona State								
WESTERN OREGON								
at Tulsa								
WAKE FOREST								
at Colorado State								
TCU								
at New Mexico								
UNLV								
SAN DIEGO STATE								
at Utah								
WYOMING								
at Air Force								
COLORADO STATE								
at TCU								
NEW MEXICO								
at UNLV								
at San Diego State								
UTAH								
at Wyoming								
AIR FORCE								

94-59

(+35)

54.9-33.3



SEASON TOTALS (avg. margin)

63-59

(+4)

40.7-44.4

47.3-38.6

157-118 (+39)

FIFI D GOAL %

43 3-41 0

52.0-35.8

BYU BASKETBALL ON KSL NEWSRADIO (102.7 FM and 1160 AM)

The "Voice of the Cougars" is KSL Newsradio 1160's Greg Wrubell. He is in his 13th season as the play-by-play voice of BYU basketball. Wrubell, also the voice of BYU football, is joined by former Cougar lettermen Mark Durrant or Andy Toolson as color analysts. Durrant is in his 12th year teaming with Wrubell while Toolson,



a former Cougar letterman and assistant coach, enters his second year. In addition to live coverage of every Cougar game, the following programs can be heard each week on KSL Newsradio.

COACH ROSE ON KSL NEWSRADIO ...

- Coach's Corner with Dave Rose Mondays at 8:45 a.m. (beginning Dec. 1)
- The Dave Rose Show Mondays from 7-8 p.m. (beginning Nov. 24)

THE DAVE ROSE SHOW ON KSL-TV

BYU coach Dave Rose's weekly television show airs on Sunday evenings beginning Nov. 30 at 11 p.m. on KSL-TV, channel 5 in Salt Lake City and will be rebroadcast on the mtn. (check weekly listings for scheduled air times).

BYU FOREIGN PLAYERS BREAKDOWN BY COUNTRY

FINLAND (7)			BELGIUM (1)		
Timo Lampen	Lahti, Finland	1961	Sam Adams	Antwerp, Belgium	1991
Kari Liimo	Helsinki, Finland	1967-69			
	Two-time All-WAC		ENGLAND (1)		
Veikko Vainio	Kotka, Finland	1969-71	Fred Petty	Yorkshire, England	1972
Kalevi Sarkalahti	Helsinki, Finland	1971-73			
Jarmo Laitinen	Tapiola, Finland	1975	HOLLAND (1)		
Timo Saarelainen	Helsinki, Finland	1981-85	Paul Vos	Waalre, Holland	1978
	All-WAC, WAC Player of th	ne Year			
Jarkko Ahlbom	Rauma, Finland	1996-98	MEXICO (1)		
			John Hatch	Colonial Juarez, Mexico	1968
CANADA (5)					
Tom Karren	Alberta, Canada	1952-54	NEW ZEALAND (1))	
Bob Inglis	Calgary, Canada	1960, 62	Michael Tompson	Nelson, New Zealand	1997
Orville Fisher	Alberta, Canada	1966-68			
Phil Tollestrup	Alberta, Canada	1970-72	SERBIA (1)		
Jimmy Balderson	Alberta, Canada	2002, 05-07	Vuk Ivanovic	Pancevo, Serbia	2006-08
DD4711 (4)					
BRAZIL (4)	Sao Paulo, Brazil	2003-04			
Rafael Araujo	MWC Player of the Year,	2003-04			
	Two-time All-MWC.				
	Two-time All-American				
Luiz Lemes	Sao Paulo, Brazil	2003-04			
Fernando Malaman		2003-04			
	i Sao Bernardo, Brazil	2007-pres.			
OUNGCHAIT TAVELLIAL	i Sao Bernardo, Brazil	2007-pres.			
YUGOSLAVIA (3)					
Kresimir Cosic	Zadar, Yugoslavia	1971-73			
	Three-time All-WAC,				
	Six-time All-American				
Misho Ostarcevic	Zadar, Yugoslavia	1976-77			
Nick Nakic	Zagreb, Yugoslavia	1977			
AUSTRALIA (1)					
Cory Reader	Brisbane, Australia	1994-95			
Cory riedder	Di Isbaile, Adsti dila	1334-33			
BAHAMAS (1)					
Archie Rose	Nassau, Bahamas	2008-pres.			
COTE DUVOIDE (4)					
COTE D'IVOIRE (1) Charles Abouo	Abidjan, Cote d'Ivoire	2009-pres.			
Charles About	Abiujan, Cote d Woire	2005-pres.			

2008-09 OFFENSIVE TRENDS (BYU-OPPONENT)

ı	ZUUU-US UITENSIVE					CAUD CLUANIOE DEC				DENIGLI DEG		DIO DUNI	DIG 1 540
l			T (Margin)			2ND CHANCE PTS						BIG RUN	BIG LEAD
ı	© Long Beach State	30-24	(+6)	12-6	(+6)	12-5	(+7)	6-0	(+6)	8-17	(-9)	8-0/7-0	10/7
ı	at Pepperdine	26-14	(+12)	23-12	(+11)	4-6	(-2)	8-4	(-4)	17-28	(-11)	10-0/9-0	33/0
ı	NORTH FLORIDA												
ı	RICE												
ı	CAL POLY												
ı	at Idaho State												
ı	at Weber State												
ı	at Utah State												
ı	BOISE STATE												
ı	PORTLAND												
ı	at Arizona State												
ı	WESTERN OREGON												
ı	at Tulsa												
ı	WAKE FOREST												
ı	at Colorado State												
ı	TCU												
ı	at New Mexico												
ı	UNLV												
ı	SAN DIEGO STATE												
ı	at Utah												
ı	WYOMING												
ı	at Air Force												
ı	COLORADO STATE												
ı	at TCU												
ı	NEW MEXICO												
ı	at UNLV												
ı	at San Diego State												
I	UTAH												
I	at Wyoming												
I	AIR FORCE												
I	SEASON TOTALS	56-38	(+ 18)	35-18	(+17)	16-11	(+5)	14-4	(+10)	25-45	(-20)		
l	Times Led (BYU/Opp/Tie) 2/0/0		2/0/0		2/0/0		2/0/0		0/2/0			
1													





2008-09 MWC STANDINGS

	MWC	Overall	Streak
Air Force	-	2-0	W2
BYU	-	2-0	W2
Colorado State	-	2-0	W2
UNLV	-	2-0	W1
Wyoming	_	1-0	W1
New Mexico	_	1-1	L1
San Diego State	_	1-1	L1
Utah	_	1-1	W1
TCU	-	1-2	L2

2008-09 MWC PLAYERS OF THE WEEK

Nov. 17 Lee Cummard, Sr., G, BYU

PRESEASON MWC MEDIA POLL

School (First-place votes) Points

1. UNLV (16)-206

2. BYU (5)-181

- 3. San Diego State (3)-170
- 4. Utah-148
- 5. New Mexico-132
- 6. Wyoming-75
- 7. Air Force-66
- 8 Colorado State-53
- 9. TCU-49

Preseason All-MWC

Lee Cummard, Sr., G, BYU

Lorrenzo Wade, Sr., F, San Diego State

Wink Adams, Sr., G, UNLV

Luke Nevill, Sr., C, Utah

Brandon Ewing, Sr., G, Wyoming

Preseason Co-Players of the Year

Lee Cummard, Sr., G, BYU

Wink Adams, Sr., G, UNLV

Preseason Newcomer of the Year

Tre'Von Willis, So., G, UNLV

Preseason Freshman of the Year Phillip McDonald, G, New Mexico

PRESEASON MWC POLL

The Mountain West Conference media selected two-time defending MWC Tournament champion UNLV as the preseason favorite to win the Mountain West Conference men's basketball regular-season title in 2008-09. Three teams earned first-place votes, with UNLV capturing 16 of 24 first-place votes and 206 points for the top spot in the poll. Two-time defending MWC regular-season champion BYU (181 points) collected five first-place votes, while San Diego State (170 points) earned three first-place votes to finish second and third, respectively. Utah tallied 148 points for fourth and New Mexico earned 132 points for fifth. Wyoming received 75 points to finish sixth, followed by Air Force (66 points) in seventh, Colorado State (53 points) in eighth and TCU (49 points) in ninth to round out the poll. Five seniors representing five institutions were chosen for the 2008-09 preseason all-MWC team. BYU's Lee Cummard and UNLV's Wink Adams shared Preseason MWC Player of the Year honors, while UNLV's Tre'Von Willis garnered Preseason Newcomer of the Year accolades and New Mexico's Phillip McDonald received Preseason Freshman of the Year kudos.

IN THE NINE YEARS OF THE MWC ...

- BYU has had seven 20-win seasons, leading all MWC schools. Utah has had five, UNLV five, San Diego State four and Air Force, Wyoming and New Mexico three.
- BYU has had the league's top RPI three times, been second three times and third on three occasions. The Cougars were second last year (25) behind UNLV (24).
- BYU regularly plays one of the toughest schedules in the MWC. Last year, BYU's schedule was rated third behind UNLV and Utah.
- BYU has the most overall wins (189).
- BYU is also has the most conference wins (87).
- BYU is tied for the most MWC regular-season titles (four) with Utah.
- BYU is one of six MWC teams to win the MWC Tournament title.

LEE CUMMARD NAMED TO MWC 10TH ANNIVERSARY TEAM

PROVO, Utah (Oct. 13, 2008) – BYU senior guard Lee Cummard was one of 10 players named to the Mountain West Conference Men's Basketball 10th Anniversary Team. Cummard joins UNLV senior guard Wink Adams as the only two current players named to the team.

The team, announced by the MWC Monday, was selected by a combined panel of media, institutional and conference personnel and an on-line fan poll. In order to be eligible for consideration, candidates must have been an All-MWC First Team selection at least once in their careers.

The reigning MWC Player of the Year, Cummard leads a BYU team that has won back-to-back outright regularseason championships and holds the nation's top home victory streak at 47 games. The All-America candidate was the lone Cougar named to the team.

Anniversary teams will be chosen for each of the 19 conference-sponsored sports during the 2008-09 seasons in celebration of the Mountain West's 10th anniversary.

Player	Position	School	Years Played in MWC	All-Conference
Lee Cummard	Guard/Forward	BYU	2005-Present	2007-08
Jason Smith	Forward	Colorado St.	2004-07	2005-06, 2006-07
Ruben Douglas	Guard	New Mexico	2000-03	2001-02, 2002-03
Danny Granger	Forward	New Mexico	2003-05	2003-04, 2004-05
Brandon Heath	Guard	San Diego St.	2003-07	2005-06, 2006-07
Wink Adams	Guard	UNLV	2005-Present	2007-08
Marcus Banks	Guard	UNLV	2001-03	2002-03
Andrew Bogut	Center	Utah	2003-05	2004-05
Marcus Bailey	Forward	Wyoming	1999-03	2000-01, 2001-02
Josh Davis	Forward/Center	Wyoming	1999-02	1999-00, 2000-01

BYU IN THE MWC STATISTICAL RATINGS

MWC STATS	ALL	CONF	INDIVIDUAL	TOP BYU PLAYER - ALL	TOP BYU PLAYER - CONF.
Scoring Offense	5th	_	Scoring	Lee Cummard - 2nd	-
Scoring Defense	4th	-	Rebounding	Jonathan Tavernari - T3rd	-
Scoring Margin	3rd	-	FG Percentage	Lee Cummard - T3rd	-
FT Percentage	2nd	-	Assists	Jackson Emery - T1st	-
FG Percentage	4th	-	FT Percentage	Lee Cummard - T1st	-
FG Percentage Defense	6th	-	Steals	Lee Cummard - T5th	-
3FG Percentage	8th	-	3FG Percentage	N/A	-
3FG Percentage Defens	e 8th	-	3FG Made/Game	Jonathan Tavernari - 5th	-
Rebounding Average	5th	-	Blocked Shots	Lee Cummard - T4th	-
Rebounds Allowed	3rd	-	Assist/TO Ratio	Jackson Emery - T7th	-
Rebounding Margin	3rd	-		Jimmer Fredette - T7th	-
Blocked Shots	5th	-	Offensive Rebounds	Lee Cummard - T5th	-
Assists	T2nd	-	Defensive Rebounds	Jonathan Tavernari - 3rd	-
Steals	5th	-			
Turnover Margin	6th	-			
Assist/Turnover Ratio	4th	-			
Offensive Rebounds	9th	-			
Defensive Rebounds	T3rd	-			
3-FG Made/Game	5th	-			



2008-09 BYU NUMERICAL ROSTER

NO.	NAME	POS.	HT.	WT.	YR.	EXP.	HOMETOWN (PREVIOUS SCHOOL)
1	Charles Abouo	G/F	6-5	210	Fr.	HS	Abidjan, Cote d'Ivoire (Brewster Academy)
2	Lamont Morgan, Jr.	G	5-10	170	Jr.	TR-RS	Pomona, Calif. (Saddleback CC)
4	Jackson Emery	G	6-3	185	So.	1L	Alpine, Utah (Lone Peak HS)
5	Archie Rose	G	6-5	210	Sr.	1L	Nassau, Bahamas (Lee College)
10	Michael Loyd, Jr.	G	6-1	170	So.	1L	Las Vegas, Nev. (Palo Verde HS)
15	James Anderson	F/C	6-10	230	Fr.	RS	Page, Ariz. (Page HS)
20	Matt Pinegar	G	6-0	190	Fr.	RS	Provo, Utah (Timpview HS)
30	Lee Cummard	G	6-7	190	Sr.	3L	Mesa, Ariz. (Mesa HS)
32	Jimmer Fredette	G	6-2	195	So.	1L	Glens Falls, N.Y. (Glens Falls HS)
34	Noah Hartsock	F	6-8	215	Fr.	HS	Bartlesville, Okla. (Bartlesville HS)
35	Michael Boswell	F	6-9	215	Fr.	HS	Aloha, Ore. (Aloha HS)
45	Jonathan Tavernari	F	6-6	215	Jr.	2L	Sao Bernardo, Brazil (Bishop Gorman HS)
53	Gavin MacGregor	F/C	6-10	240	Sr.	1L	Ridgecrest, Calif. (Burroughs HS)
54	Chris Miles	F/C	6-11	235	Jr.	2L	Provo, Utah (Timpview HS)

Head Coach: Dave Rose, 4th year (Houston, 1983) Associate Head Coach: Dave Rice (UNLV, 1991)

Assistant Coaches: John Wardenburg (BYU, 1986); Terry Nashif (BYU, 2005)

Director of Basketball Operations: Tim LaComb (Utah, 2006)

Team Trainer: Robert Ramos (BYU, 1995)

PRONUNCIATION GUIDE

CHARLES ABOUO a-BOO-oh

LEE CUMMARD cuh-MAHRD

JIMMER FREDETTE Frah-debt

JONATHAN TAVERNARI tah-ver-NAHR-ee

TERRY NASHIF NASH-if

ROBERT RAMOS RAY-mus

	PLAYER	POINTS	SEASON / CAREER HIGHS REBOUNDS	ASSISTS
·	ABOUO, Charles	9 at Pepperdine	2 vs. Long Beach State, at Pepperdine same	-
	Career:	same		same
2	MORGAN, JR., Lamont Career:	- same	3 vs. Long Beach State, at Pepperdine same	2 vs. Long Beach State, at Pepperdine same
1	EMERY, Jackson	9 vs. Pepperdine	5 vs. Long Beach State	9 vs. Pepperdine
	Career:	13 at Wyoming (05-06)	6 vs. N. Kentucky (05-06)	5 vs. N. Kentucky (05-06)
5	ROSE, Archie	-	-	-
	Career:	3 vs. Southern Utah (07-08)	3 vs. Loyola Marymount, New Mexico (07-08)	2 at Long Beach State (07-08)
15	ANDERSON, James	-	1 vs. Pepperdine	-
	Career:	same	same	same
20	PINEGAR, Matthew	-	-	-
	Career:	same	same	same
30	CUMMARD, Lee Career:	36 vs. Long Beach State same	11 vs. Long Beach State 13 at UNLV (MWC Finals) (06-07)	4 vs. Long Beach State 8 vs. Lamar, SUU (07-08)
32	FREDETTE, Jimmer	16 vs. Pepperdine	3 vs. Long Beach State	5 vs. Pepperdine
	Career:	19 vs. Hartford (07-08)	5 vs. Texas A&M-NCAA (07-08)	6 vs. New Mexico (07-08)
34	HARTSOCK, Noah Career:	6 vs. Pepperdine same	2 vs. Long Beach State, vs. Pepperdine same	- same
45	TAVERNARI, Jonathan	19 vs. Long Beach State	10 vs. Pepperdine	5 vs. TCU
	Career:	29 vs. No. 6 Louisville (07-08)	10 at Wyoming, at CSU, vs. SDSU-VWC (07-08)	5 vs. TCU (07-08)
53	MacGREGOR, Gavin	2 vs. Pepperdine	-	-
	Career:	4 at Utah (06-07)	2 at Utah (06-07)	1 vs. San Jose St. (06-07)
54	MILES, Chris	10 vs. Pepperdine	6 vs. Long Beach State	-
	Career:	12 vs. Santa Clara (04-05)	7 at CSU (04-05)	4 at Wake Forest (07-08)



Head Coach Dave Rose



Since becoming head coach of the BYU Men's Basketball program on April 11, 2005, Dave Rose has guided the Cougars to an impressive array of on-the-court awards and accolades while his unassuming approach to service and the community has been recognized at the top of his profession.

Cougar fans have had plenty to "Rise and Shout" about with Rose at the helm. He has produced a three-year resume that is nearly unmatched. In fact, only eight other coaches have ever won more games in their first three seasons at the Division I level. Rose has returned BYU to the national stage with back-to-back appearances in the top-25 polls

and back-to-back NCAA Tournament berths. Under his tutelage, Rose's teams have not only broken into the top-25 rankings but also achieved the MWC's first-ever two-time outright league championships. Rose is the only BYU men's basketball coach to win conference coach-of-the-year honors in back-to-back seasons. He has also received district coach of the year accolades and honorable mention for national coach of the year. Another evidence of Rose's commitment to excellence is that his basketball program ranks in the top 10 percent nationally in multi-year NCAA Academic Progress Rate scores. As a result, the NCAA has honored BYU with Public Recognition awards in each of the past two seasons for their high academic achievement.

Rose first came to BYU as an assistant in 1997 to help newly hired head coach Steve Cleveland rebuild the Cougar program. Rose served eight seasons with Cleveland, including the last five as Associate Head Coach, before being promoted to BYU's head job. Rose played a vital role in rebuilding BYU's program from an inherited 1-25 team into a regular NCAA Tournament participant and 20-game winner. BYU has qualified for postseason play in eight of the past nine seasons, including five NCAA bids, while claiming four MWC titles. A strong evaluator of talent with a vast network of coaching connections across the country, Rose has a proven record as a top recruiter. He has been recognized as one of college basketball's top-25 recruiters as BYU has had multiple top-20 recruiting classes with Rose overseeing or coordinating its efforts. Ten recruits have earned conference newcomer honors or a major league award in their first season as a Cougar in the 11 years Rose has been in Provo.

- Jonathan Tavernari (2006-07 MWC Freshman of the Year)
- Trent Plaisted (2005-06 MWC Freshman of the Year, 2nd-team All-MWC)
- Mike Hall (2003-04 MWC Defensive Player of the Year, 3rd-team All-MWC)
- Rafael Araujo (2002-03 Newcomer of the Year, MWC media poll, 3rd-team All-MWC)
- Jared Jensen (2001-02 MWC Co-Freshman of the Year)
- Trent Whiting (2000-01 MWC Newcomer Team, 2nd-team All-MWC)
- Terrell Lyday (1999-2000 MWC Newcomer of the Year, All-Tournament Team)
- Mark Bigelow (1998-99 WAC Freshman of the Year, Newcomer Team, 2nd-team All-WAC)
- Mekeli Wesley (1997-98 WAC Newcomer Team)
- $\bullet\,$ Ron Selleaze (1997-98 WAC Newcomer of the Year, Newcomer Team, 2nd-team All-WAC)

With 25 years of coaching experience, including 13 seasons as a head coach at the Division I, junior college, and high school levels, Rose has a proven record of constant success. Prior to coming to BYU as an assistant in 1997, Rose compiled a 167-57 record at Dixie State College (St. George, Utah). Before being promoted to the head coaching position at Dixie, Rose served as a Rebel assistant coach under Ken Wagner for three seasons. Rose coached multiple sports at Millard and Pine View high schools in Utah before joining the staff at Dixie.

Rose excelled in both baseball and basketball as a two-sport athlete at Dixie State College in St. George, Utah, before serving a full-time mission for The Church of Jesus Christ of Latter-day Saints in Manchester, England, from 1977-79. Upon returning home, he transferred to the University of Houston where he completed his degree and was a shooting guard and co-captain of the famous "Phi Slamma Jamma" team featuring Hakeem Olajuwon and Clyde Drexler. In 1983 his Houston team was ranked No. 1 nationally and finished as the national runner-up.

A native of Houston, Texas, Rose and his wife Cheryl have three children and two grandchildren. Currently the Honorary Chairman of the Children with Cancer Christmas Foundation, Rose works with his wife, Cheryl, and the team to annually serve and comfort local families who endure the challenges of raising a child who has cancer. Dave

and Cheryl are also actively involved in a variety of other service and community initiatives. In 2008, Rose was honored by the National Association of Basketball Coaches with its Game Pillar Award for Service, one of only four Pillar Awards (Education, Leadership, Service and Advocacy) that the Association annually bestows on the most deserving among its vast membership. In 2008, Rose also became the 63rd recipient of the Dale Rex Memorial Award given annually to the person who has done the most for amateur athletics in the state of Utah.

COMMENTING ON ROSE

"Dave Rose is one of the best coaches I have ever known. He is not only the best at preparing you to succeed against your opponent by preparing game plans but also the greatest motivator I have ever been around. He has a special way to communicate with the players and instill confidence that enables you to play at the highest level every game. When my career at BYU came to an end, he continued to help me choose an agent, go to NBA camps and NBA workouts and begin my professional career. He never stopped supporting and believing in me. I will always be grateful for what he has done for me and continues to do for me now."

- Travis Hansen, Former BYU Cougar and Atlanta Hawk, playing professinally in Russia

"I have never been around a coach who had a feel for what makes each player tick like Coach Rose. The game plans he prepared were usually right on, and if we executed them we won the game. He is a coach that you not only want to play for but also would sacrifice almost anything for. He has been one of the most influential people in my basketball career, and I will forever benefit from his lessons on basketball and life. I've never seen any other coach like him."

- Mark Bigelow, Former BYU Cougar, playing professionally in Spain

"Dave Rose has done an outstanding job of establishing BYU as one of the premier programs in the Western United States. He's an outstanding teacher of the game, and equally important, is an outstanding person who demands the most out of his players both on and off the court. He's a credit to the coaching profession, and BYU is very fortunate to have him as its coach."

- UCLA Head Coach Ben Howland

"I'm impressed with the preparation of BYU and the poise they demonstrate. That's definitely a credit to Dave Rose and his coaching staff. Rose looks young, but he's got a lot of experience. He's done a nice job as a head coach ... He has experience at the highest levels of college basketball, both as a player and a coach."


- ESPN Game Analyst Steve Lavin

WORTH NOTING

- Dave Rose has a .742 winning percentage as a college head coach (239-83), including a 27-8 (.771) record this season, a 25-9 (.735) mark last year, a 20-9 (.690) season in his first year at BYU and a 167-57 (.746) record in seven seasons at Dixie State College.
- Dave Rose was named the Mountain West Conference Coach of the Year each of his first two seasons, becoming the first-ever BYU men's basketball coach to win back-to-back league coach-of-the-year honors.
- BYU was the second-most improved team in the nation in 2005-06 under Rose and his coaching staff in their first season.
- The BYU coaching staff has more than 60 years of combined coaching experience.
- The BYU coaching staff has playing experience in NCAA Final Fours, including a National Championship.
- The BYU coaching staff has played with or coached 27 NBA players.

ROSE	DIVISION I COA	CHING LEDGER			
School	ol Season	Overall	MWC	MWC Tourney	NCAA/NIT
BYU	2005-06	20-9	12-4	0-1	O-1 NIT
BYU	2006-07	25-9	13-3	2-1	O-1 NCAA
BYU	2007-08	27-8	14-2	2-1	O-1 NCAA
BYU	2008-09	2-0	0-0	0-0	-
DIVISI	ON I TOTAL	74-26 (.740)	39-9 (.813)	4-3 (.571)	0-3





CHARLES ABOUO 6-5 • 210 • freshman • guard/forward Abidjan, Cote D'Ivoire

LAST OUTING: Scored a career-best nine points while hitting one three and 6-for-6 from the free throw line at Pepperdine ... also grabbed two rebounds.

TRACKING ABOUO IN 2008-09: Scored a career-best nine points while hitting one three and 6-for-6 from the free throw line at Pepperdine ... also grabbed two rebounds ... played eight minutes against Long Beach State ... grabbed two rebounds.

PLAYER SUMMARY: A versatile player, Abouo was the Utah 3A Player of the Year in 2007 out of Logan High School before playing for Brewster Academy last season, where he helped his team earn a 31-4 record. He is a good defender with a solid mid-range game and the ability to drive to the hoop or pull up and hit the three. His length and athleticism should make him a contributor for the Cougars this season.

PERSONAL: Parents are Ernest and Yvonne Abouo ... enjoys cooking, drawing, playing soccer, eating, sleeping and watching movies ... favorite food is his Mom's African cooking ... favorite book is Into Thin Air and favorite movie is Blue Streak ... played for the Utah Pump and Run AAU team with former BYU players Chris Collinsworth and Nick Marineau (both played in 2007-08 and are now serving two-year missions) ... also recruited by San Diego State, Wichita State, Utah State, Loyola, Montana, Tulsa and VCU ... open major.

Charles Abouo - 2008-09 Game-by-Game

3-PTS REBOUNDS Pct 3FG FGA Pct FT FTA Pct Off Def Tot A TO Blk Stl LONG BEACH STATE 11/14/08 8 0 000. 0 0 000. 0 0 000. 0 0 2 2 2.0 0 0 0 0 0 0 0 0.0 at Pepperdine 11/18/08 13 1 2 .500 1 1 1.000 6 6 1.000 0 2 2 2.0 1 0 1 Π 1 0 9 4.5 0 21 1 2 .500 1 1 1,000 6 6 1,000 0 1 0 Totals

Games played: 2 Minutes/game: 10.5 Points/game: 4.5 FG Pct: 50.0 3FG Pct: 100.0 FT Pct: 100.0

Rebounds/game: 2.0 Assists/game: 0.5 Assist/turnover ratio: 99.9 Blocks/game: 0.5

CAREER HIGHS:

POINTS: 9 at Pepperdine (2008) FG MADE: 1 at Pepperdine (2008) FG ATT: 2 at Pepperdine (2008) FG %: .-

3FG MADE: 1 at Pepperdine (2008)

3FG ATT: 2 at Pepperdine (2008) 3FG %: -

FT MADE: 6 at Pepperdine (2008) FT ATT: 6 at Pepperdine (2008) FT %: 1.000 (6/6) at Pepperdine

(2008) REB: 2 vs. LBSU (2008) 2 at Pepperdine (2008)

ASSISTS: 1 at Pepperdine (2008) BLOCKS: 1 at Pepperdine (2008) STEALS: –

MINUTES: 13 at Pepperdine (2008)

SEASON-HIGH POINTS:

First Half: N/A Second Half: 9 at Pepperdine Game: 9 at Pepperdine





LAMONT MORGAN, JR. 5-10 • 170 • junior • guard Pomona. Calif.

LAST OUTING: Had three rebounds, two assists and one steal off the bench at Pepperdine.

TRACKING MORGAN, JR. IN 2008-09: Had three rebounds, two assists and one steal off the bench at Pepperdine. ... started and played 24 minutes against Long Beach State ... tallied three rebounds, two assists and on steal.

PLAYER SUMMARY: Described as a lightning quick point guard, junior Lamont Morgan, Jr. is expected to immediately contribute after transferring from Saddleback Community College in Mission Viejo, Calif. A highly successful junior college program, SCC advanced to the state semifinal game in 2007 behind the play of Morgan, who started every game at the point and averaged 4.4 assists per contest. In addition to his ball-handling abilities, Morgan will also be counted on for his leadership and court vision.

PERSONAL: Has one brother and one sister ... enjoys listening to music, dancing, hanging out with his brothers and writing poetry ... favorite actor is Denzel Washington ... favorite movie is Love and Basketball ... favorite food is soul food ... sports heros are Michael Jordan and Kobe Bryant and non-sports hero is his Mom ... leisure services major.

Lamont Morgan, Jr. - 2008-09 Game-by-Game

3-PTS TOTAL REBOUNDS Pct 3FG FGA Pct FT FTA Pct Off Def Tot Avg PF FO A TO Blk Stl Pts LONG BEACH STATE 11/14/08 * 24 0 3 .000 0 3 .000 0 0 .000 1 11/18/08 19 0 2 .000 0 1 .000 0 0 .000 0 2 3 3.0 0 0 2 1 0 1 0 0.0 at Pepperdine .000 0 0 .000 0 3 3 3.0 4 0 2 0 0 1 0 0.0 1 43 0 5 .000 0 4 .000 0 0 .000 1 5 6 3.0 4 0 Totals

Games played: 2 Minutes/game: 21.5 FG Prt- N N 3FG Pct: 0.0

Rebounds/game: 3.0 Assists/game: 2.0 Turnovers/game: 0.5 Assist/turnover ratio: 4.0 Steals/game: 1.0

CAREER HIGHS: POINTS: -

FG MADE: -

FG ATT: 3 vs. LBSU (2008)

3FG MADE: -

3FG ATT: 3 vs. LBSU (2008)

3FG %: -FT MADE: -

FT ATT: -

FT %: -

REB: 3 vs. LBSU (2008), at Pepperdine (2008)

ASSISTS: 2 vs. LBSU (2008), at Pepperdine (2008)

STEALS: 1 vs. LBSU (2008), at Pepperdine (2008) MINUTES: 24 vs. LBSU (2008)

SEASON-HIGH POINTS:

First Half: N/A Second Half: N/A Game: N/A





JACKSON EMERY 6-3 • 185 • sophomore • guard Alnine Utah

LAST OUTING: Scored nine points and dished out a career-best nine assists at Pepperdine ... added two steals and two rebounds while hitting 3-of-5 from the field and from the free throw line.

TRACKING EMERY IN 2008-09: Scored nine points and dished out a career-best nine assists at Pepperdine ... added two steals and two rebounds while hitting 3-of-5 from the field and from the free throw line ... scored three points to go with five rebounds and three assists against Long Beach State ... completed a three-point play with 12:12 remaining in the second half to give BYU a 43-42 lead.

PLAYER SUMMARY: Known for his competitiveness and clutch play, Jackson Emery is a quick player and solid defender with outstanding leaping ability. A good shooter from long range, he also has the athleticism and creativity to convert inside when going to the basket. He has the ability to contribute in his first season after being named the top player in Class 4A from the state of Utah in 2005.

PERSONAL: Born in June 1987 in Salt Lake City, Utah ... parents are Derek and Patti Emery ... has two brothers, Nick and Alex, and one sister, Annie ... married Cherese Creer in fall 2008 ... sports hero Michael Jordan ... began playing basketball with his dad as a child ... enjoys March Madness and reading Harry Potter ... recruited by Utah, Princeton, Air Force, Utah State, Weber State, Snow College, Westminster, UVSC and Dixie State College ... undecided major.

Jackson Emery – 2008-09 Game-by-Game

3-PTS REBOUNDS Avg PF FO Pct 3FG FGA Pct Off Def Tot A TO LONG BEACH STATE 11/14/08 * 33 11/18/08 * 27 1 5 .200 0 3 .000 1 1 1.000 0 5 5 5.0 1 0 3 2 0 0 3 3.0 at Pepperdine 3 5 600 U 5 nnn 3 5 600 Π 2 2 35 2 0 9 4 Π 2 9 БΩ 2 60 4 10 0 Totals .400 0 5 .000 4 6 .667 3 0 12

Games played: 2 Minutes/game: 30.0 Points/game: 6.0 FG Pct: 40.0 3FG Pct: 0.0 FT Pct: 66.7

Rebounds/game: 3.5 Assists/game: 6.0 Turnovers/game: 3.0 Assist/turnover ratio: 2.0 Steals/game: 1.0

CAREER HIGHS:

POINTS: 13 at Wyoming (2006)
FG MADE: 4 at Wyoming (2006)
FG ATT: 8 at USU (2006)
FG %: .667 (4-6) at Wyoming
(2006)
3FG MADE: 3 at Wyoming (2006)
3FG ATT: 5 at USU (2006)
3FG %: 1.000 (2-2) vs. NKU
(2006)
FT MADE: 3 at Pepperdine (2008)

FT ATT: 5 at Pepperdine (2008)
FT %: .600 (3-5) at Pepperdine (2008)
REB: 6 vs. NKU (2006)
ASSISTS: 9 at Pepperdine
BLOCKS: 1 (7 times) last vs.
Colorado State (2006)
STEALS: 2 at UNLV, at TCU, vs.
CSU (2006), at
Pepperdine (2008)
MINUTES: 33 vs. LBSU (2008)

SEASON-HIGH POINTS:

First Half: 3 at Pepperdine Second Half: 6 at Pepperdine Game: 9 at Pepperdine

Percentage Minimums -4 FG, 2 3FG, 3 FT Made

EMERY YEAR-BY-YEAR BYU STATS

YEAR GS MIN AVG FG FGA PCT FGA PCT FT FTA DEF TOT AVG FO A AVG TO BLK STL PTS AVG 3FG PCT OFF PF 2005-06 29 6 279 96 28 70 400 13 43 302 10 13 .769 14 27 41 1.5 38 19 Π7 19 7 10 79 28 Total 29 6 279 9.6 28 70 .400 13 43 .302 10 13 .769 14 27 41 1.5 38 19 0.7 19 10 2.8





ARCHIE ROSE 6-5 • 210 • senior • guard Nassau, Bahamas

PLAYER SUMMARY: A 6-foot-5 senior guard/forward, Archie Rose came to BYU with three years of experience at the junior college level with stints at Northeastern Colorado Junior College (Sterling, Colo.) and Lee College (Baytown, Texas). A terrific outside shooter, Rose is a talented scorer who adds depth on the wing for the Cougars. He played in 20 games for BYU as a junior.

PERSONAL: Mom is Debra Rose ... his uncle, Lynden Rose, played basketball with BYU head coach Dave Rose at Houston ... enjoys sleeping, video games and diving ... favorite food is sushi ... favorite book is Street Lawyer ... favorite movie is Finding Forester ... also recruited by Texas A&M, Oklahoma State, LSU, Virginia Tech, Oklahoma, Texas Tech, Miami, Georgia Southern, Houston and Nebraska ... sociology major.

Archie Rose – 2008	-09 G ai	me	-by	-Ga	me)																		
				TO	TAL		3	-PTS					REBO	DUNDS	3									
Opponent	Date	GS	Min	FG I	-GA	Pct	3FG I	FGA	Pct	FT	FTA	Pct	Off	Def	Tot	Avg	PF	FO	Α	TO	Blk	Stl	Pts	Avg
LONG BEACH STATE	Did Not Play																							
at Pepperdine	Did Not Play																							
Totals		0	0	0	0	.000	0	0	.000	0	0	.000	0	0	0	0.0	0	0	0	0	0	0	0	0.0

CAREER HIGHS:

POINTS: 3 vs. Southern Utah (2008) FG MADE: 1 (7 times) last vs. CSU-MWC (2008) FG ATT: 4 vs. LMU (2008) FG %: -3FG MADE: 1 vs. SUU (2008)

3FG ATT: 2 vs. LMU (2008) 3FG %:-

FT MADE: 1 at Portland, vs. Lamar (2008)

(2008) FT ATT: 2 at Portland, vs. Lamar (2008)

FT%:-


REB: 3 vs. LMU, UNM (2008) ASSISTS: 2 at LBSU (2008) BLOCKS: 1 vs. UNM (2008) STEALS: 1 at LBSU, Portland (2008) MINUTES: 9 vs. LMU (2008)

SEASON-HIGH POINTS:

First Half: N/A Second Half: N/A Game: N/A

ROSE YEAR-	BY-Y	EAR E	BYU S1	TATS																						
YEAR	GP	GS	MIN	AVG	FG	FGA	PCT	3FG	FGA	PCT	FT	FTA	PCT	OFF	DEF	TOT	AVG	PF	FO	A	AVG	TO	BLK	STL	PTS	AVG
2007-08 Total	20 20	0	73 73	3.7 3.7	7 1	17 17	.412 .412	1 1	8 8	.125 .125	2 2	9 9	.222 .222	3 3	12 12	15 15	0.8 0.8	15 15	0	7 1	0.4 0.4	12 12	1 1	3 3	17 17	0.9 0.9





JAMES ANDERSON 6-10 • 230 • freshman • forward/center Page, Ariz.

LAST OUTING: Saw eight minutes of playing time at Pepperdine, the first action of his career ... grabbed one offensive rebound.

TRACKING ANDERSON IN 2008-09: Saw eight minutes of playing time at Pepperdine, the first action of his career ... grabbed one offensive rebound.

PLAYER SUMMARY: A 6-foot-10 forward/center from Page, Ariz., Anderson is known for his athleticism, hard work and ability to run the floor. The McDonald's High School All-America nominee redshirted last season after returning from a two-year mission for The Church of Jesus Christ of Latter-day Saints to Guatemala City.

PERSONAL: Parents are Aaron and Julie Anderson ... has three sisters ... served a two-year mission for The Church of Jesus Christ of Latter-day Saints in the Guatemala City North Mission from May 2005 to May 2007 ... favorite food is lasagna ... enjoys March Madness, boating and playing the guitar ... sports hero is Michael Jordan ... also recruited by Oregon State and Wyoming ... open major.

James Anderson – 2008-09 Game-by-Game

				10	IAL		3-	PIS					HEBL	UNDS	j i									
Opponent	Date	GS	Min	FG F	-GA	Pct	3FG F	GA	Pct	FT	FTA	Pct	Off	Def	Tot	Avg	PF	FO	Α	TO	Blk	Stl	Pts	Avg
LONG BEACH STATE	Did Not Play																							
at Pepperdine	11/18/08		8	0	0	.000	0	0	.000	0	0	.000	1	0	1	1.0	0	0	0	0	0	0	0	0.0
Totals		0	8	0	0	.000	0	0	.000	0	0	.000	1	0	1	1.0	0	0	0	0	0	0	0	0.0

Games played: 1 Minutes/game: 8.0 Rebounds/game: 1.0

CAREER HIGHS:

POINTS: -FG MADE: -

FG ATT: -

FG %: .-

3FG MADE: -

3FG ATT: -

3FG %: -FT MADE: -

FT ATT: -

FT %: -

REB: 1 at Pepperdine (2008)

ASSISTS: -

BLOCKS: -

STEALS: -

MINUTES: -

SEASON-HIGH POINTS:

First Half: N/A Second Half: N/A Game: N/A





MATTHEW PINEGAR 6-0 • 190 • freshman • guard Provo. Utah

LAST OUTING: Saw three minutes of playing time at Pepperdine, the first action of his career.

TRACKING PINEGAR IN 2008-09: Saw three minutes of playing time at Pepperdine, the first action of his career.

PLAYER SUMMARY: An athletic combo guard, Matthew Pinegar is a good shooter known for his competitive drive and scoring ability. The two-time first-team all-state honoree redshirted last season after returning from a mission for The Church of Jesus Christ of Latter-day Saints

BEFORE BYU: McDonald's High School All-America nominee ... helped his team win the region championship as a senior before falling in the state quarterfinals ... averaged 16 points, three assists and two steals per game ... named 4A first-team all-state as a junior and senior ... also earned Utah Valley MVP and Valley Player of the Year as a junior ... helped his team win the state 4A title posting 13.8 points, 4.0 assists and 2.3 steals per game as a junior ... was the only freshman on the varsity team in 200-01 ... coached by Perry Wildeboer ... also active in a capella club ... played for the Utah Heat AAU club under head coach Chris Jones.

PERSONAL: Parents are Steven and Lisa Pinegar ... grandfather Ed Pinegar played at BYU in the 1950's and father Steven played at Utah State in the late 1970's ... has six sisters and two brothers ... served a mission for The Church of Jesus Christ of Latter-day Saints to the Canada Toronto East Mission from 2005-07 ... enjoys wakeboarding, driving, playing the piano and movies ... also recruited by Utah State ...

social work major.

Matthew Pinegar – 2008-09 Game-by-Game

| TOTAL | SAPTS | FEBOLNOS | FOR A MAN | FOR F

Games played: 1 Minutes/game: 3.0 FG Pct: 0.0 3FG Pct: 0.0

Turnovers/game: 2.0

CAREER HIGHS:

POINTS: -FG MADE: -

FG ATT: -

FG %: .-3FG MADE: -

3FG ATT: -

3FG %: -FT MADE: -

FT ATT: -

FT %: -

REB: -

ASSISTS: -


BLOCKS: -

STEALS: -

MINUTES: -

SEASON-HIGH POINTS:

First Half: N/A Second Half: N/A Game: N/A



LEE CUMMARD 6-7 • 185 • senior • guard Mesa, Ariz.

LAST OUTING: At Pepperdine had 13 points on 5-of-9 shooting while contributing five rebounds, one assist and two blocks.

TRACKING CUMMARD IN 2008-09: A Wooden Award Candidate ... at Pepperdine had 13 points on 5-of-9 shooting while contributing five rebounds, one assist and two blocks ... dropped a career-high 36 points on Long Beach State in the season opener ... added 11 rebounds, four blocks, four assists and two steals while hitting 13-of-16 from the field, 3-of-4 on threes and 7-of-7 from the free throw line.

PLAYER SUMMARY: A 6-foot-7 guard from Mesa, Ariz., Cummard was the Mountain West Conference Co-Player of the Year and received Associated Press All-America honorable mention this past season. The do-everything junior swingman led the Cougars in scoring (15.8), field-goal percentage (.569), three-point percentage (.493) and blocked shots (1.0) while ranking second in rebounds (6.3), assists (3.5), steals (0.9) and free-throw percentage (.857). Known as a fierce competitor and all-around contributor, Cummard also led the team in shooting, steals and minutes while ranking second in assists and blocks and third in scoring and rebounds as a sophomore. A three-year starter and top perimeter defender, Cummard has good ball-handling skills, excellent shooting range and the toughness to rebound and finish in traffic. He has helped the Cougars achieve a 72-26 (.735) record and three straight post-season invitations, including NCAA Tournament bids the last two years. Under the tutelage of third-year BYU coach Dave Rose, Cummard and the Cougars have earned recognition in the top-25 rankings during each of the past two seasons while becoming the first MWC team to achieve back-to-back outright MWC championships. The Cougars defeated No. 6 Louisville and earned a 27-8 record in 2007-08, the second-most wins in school history.

NOTABLE: AP All-America Honorable Mention ... NABC and USBWA All-District ... 2008 MWC Co-Player of the Year and All-MWC First Team ... 2008 MWC All-Tournament Team ...

PERSONAL: Parents are David and Cheryl Cummard ... has five brothers ... he and his wife Sarah have one son ... sports hero is Michael Jordan ... served a mission for The Church of Jesus Christ of Latter-day Saints in Nashville, Tenn., in 2004 ... recruited by Arizona State, UCLA, Oregon, Oregon State, Stanford, Iowa State, Utah State, Utah, New Mexico, Miami, Gonzaga, Oklahoma State, San Diego State and Texas Tech ... management major.

REBOLINIOS

Lee Cummard – 2008-09 Game-by-Game

Opponent	Date	GS	Min	FG	FGA	Pct	3FG F	GΑ	Pct	FT	FTA	Pct	Off	Def	Tot	Avg	PF	FO	Α	TO	Blk	Stl	Pts	Avg
LONG BEACH STATE	11/14/08	*	36	13	16	.813	3	4	.750	7	7	1.000	4	7	11	11.0	2	0	4	1	4	2	36	36.0
at Pepperdine	11/18/08	*	29	5	9	.556	0	4	.000	3	3	1.000	3	2	5	8.0	3	0	1	2	0	2	13	24.5
Totals		2	65	18	25	.720	3	8	.375	10	10	1.000	7	9	16	8.0	5	0	5	3	4	4	49	24.5
	11/18/08																							

3.PTS

Games played: 2 Minutes/game: 32.5 Points/game: 24.5 FG Pct. 72.0 3FG Pct. 37.5 FT Pct. 100.0

Rebounds/game: 8.0 Assists/game: 2.5 Turnovers/game: 1.5 Assist/turnover ratio: 1.7 Steals/game: 2.0 Blocks/game: 2.0

CAREER HIGHS:

POINTS: 36 vs. LBSU (2008) FG MADE: 13 vs. LBSU (2008) FG ATT: 17 at Wake Forest (2008) FG %: .833 (10-12) vs. Pepperdine, (5-6) vs. Jackson St. (2008), vs. SJSÚ, WOU (2007) 3FG MADE: 5 vs. Lamar (2008) 3FG ATT: 7 vs. Lamar (2008) 3FG %: 1.000 (2-2) 5 times, last vs. Jackson St. (2008) FT MADE: 10 vs. Colorado St. (2007) FT ATT: 10 vs. Colorado St. (2007) FT %: 1.000 (10-10) vs. CSU (2007) REB: 13 at UNLV (MWC Final) (2007) ASSISTS: 8 vs. SUU, Lamar (2008) BLOCKS: 4 vs. Pepperdine (2008), vs. LBSU (2008) STEALS: 5 vs. SUU (2008)

UNLV (2007) MINUTES: 38 at CSU, AFA (2008)


SEASON-HIGH POINTS:

First Half: 22 vs. LBSU Second Half: 10 vs. LBSU Game: 36 vs. LBSU

CUMMARD	YEAR-	·BY-Y	EAR	STATS
YEAR	GP	GS	MIN	AVG

ı	YEAK	ü۲	น่อ	MIN	AVG	rti	rga	rui	JIL	rua	rui	11	AIT	rui	110	ULT	IUI	AVG	rr	U1	A	AVG	IU	RFK	91F	LIS	AVG
ı	2005-06	29	14	430	14.8	50	110	.455	17	43	.395	26	34	.765	23	45	68	2.3	58	0	45	1.6	31	12	16	143	4.9
ı	2006-07	34	34	990	29.1	114	206	.553	40	92	.435	50	63	.794	63	128	191	5.6	103	3	93	2.7	49	29	50	318	9.4
ı	2007-08	35	35	1101	31.5	198	348	.569	60	127	.472	96	112	.857	69	153	222	6.3	93	6	123	3.5	79	35	33	552	15.8
ı	Total	98	83	2521	25.7	362	664	.545	117	262	.447	172	209	.823	155	326	481	4.9	254	9	261	2.7	159	76	99	1013	10.3





JIMMER FREDETTE 6-2 • 190 • freshman • guard Glens Falls, N.Y.

LAST OUTING: Set new season highs with 16 points and five assists at Pepperdine while hitting 5-of-10 from the field, 2-of-5 from downtown and 4-of-5 from the line.

TRACKING FREDETTE IN 2008-09: Set new season highs with 16 points and five assists at Pepperdine while hitting 5-of-10 from the field, 2-of-5 from downtown and 4-of-5 from the line ... scored eight points in the season opener against Long Beach State ... hit 5-of-6 from the line.

PLAYER SUMMARY: A prolific scorer, guard Jimmer Fredette is a tough, hard-nosed competitor who was ranked b ESPN.com among the nation's top 75 high school shooting guards. Known for his shooting touch, Fredette set the league scoring record at Glens Falls High School (Glens Falls, N.Y.) with 2,404 career points. He was a significant contributor as a freshman and is expected to play a strong role for the Cougars in 2008-09.

PERSUNAL: Has one brother and one sister ... enjoys computer games ... favorite actor is Denzel Washington ... favorite food is Angelina's Pizza ... sports hero is John Stockton ... attended BYU summer camps since junior high school ... also recruited by Utah, Syracuse, Wake Forest, Seton Hall, Marshall, Fordham, Siena, George Mason, West Virginia, Virginia Tech, Penn St. and N.C. State ... pre-management major.

Jimmer Fredette – 2008-09 Game-by-Game

				IL	JIAL		ک	P15					HEBL	JUINUS)									
Opponent	Date	GS	Min	FG	FGA	Pct	3FG F	FGA	Pct	FT	FΤΑ	Pct	Off	Def	Tot	Avg	PF	FO	Α	TO	Blk	Stl	Pts	Avg
LONG BEACH STATE	11/14/08		24	1	7	.143	1	4	.250	5	6	.833	0	3	3	3.0	2	0	3	2	0	0	8	8.0
at Pepperdine	11/18/08	*	32	5	10	.500	2	5	.400	4	5	.800	1	0	1	2.0	1	0	5	2	0	1	16	12.0
Totals		1	56	6	17	.353	3	9	.333	9	11	.818	1	3	4	2.0	3	0	8	4	0	1	24	12.0

Games played: 2 Minutes/game: 28.0 Points/game: 12.0 FG Pot: 35.3 3FG Pot: 33.3 FT Pot: 81.8

Rebounds/game: 2.0 Assists/game: 4.0 Turnovers/game: 2.0 Assist/turnover ratio: 2.0 Steals/game: 0.5

CAREER HIGHS:

POINTS: 19 vs. Hartford (2008) FG MADE: 6 vs. Hartford, at Wake Forest (2008) FG ATT: 13 at Wake Forest (2008) FG%: .857 (6-7) vs. Hartford (2008) 3FG MADE: 4 vs. Hartford (2008) 3FG ATT: 9 at Wake Forest (2008) 3FG%: .800 (4-5) vs. Hartford (2008) FT MADE: 6 at UNLV-MWC (2008) FT ATT: 7 6 at UNLV-MWC (2008) FT %: 1.000 (5-5) vs. LMU (2008) REB: 5 vs. Texas A&M-NCAA (2008) ASSISTS: 6 vs. UNM (2008) BLOCKS: 1 vs. CSU, UNM, Wyoming (2008) STEALS: 4 vs. JSU, Hartford (2008) MINUTES: 34 vs. Texas A&M-NCAA

SEASON-HIGH POINTS:

First Half: 7 at Pepperdine Second Half: 9 at Pepperdine Game: 16 at Pepperdine

(2008)

FRFN	FTTF	VEAR	-BY-YEAR	RVII	STATS
IIILL	, L I I L	ILMII	-vi-ilmi	טוע	JIMIJ

ı	YEAR	GP	GS	MIN	AVG	FG	FGA	PCT	3FG	FGA	PCT	FT	FTA	PCT	OFF	DEF	TOT	AVG	PF	FO	A	AVG	TO	BLK STL	PTS	AVG
ı	2007-08	35	0	647	18.5	83	204	.407	43	128	.336	35	41	.854	8	29	37	1.1	44	0	61	1.7	41	3 27	244	7.0
ı	Total	35	0	647	18.5	83	204	.407	43	128	.336	35	41	.854	8	29	37	1.1	44	0	61	1.7	41	3 27	244	7.0





NOAH HARTSOCK 6-8 • 215 • freshman • forward Bartlesville, Okla.

LAST OUTING: Set a career high with six points on 2-of-2 shooting from the field and the free throw line at Pepperdine ... added two rebounds against the Waves.

TRACKING HARTSOCK IN 2008-09: Set a career high with six points on 2-of-2 shooting from the field and the line while adding two rebounds against Pepperdine ... recorded two rebounds and one block against Long Beach State.

PLAYER SUMMARY: A highly skilled offensive player with strong post moves, Hartsock has a soft touch from midrange and a solid stroke behind the three-point arc. He has excellent quickness and strength to complement his size. Hartsock prepped at Bartlesville High School in Oklahoma where he averaged 27.6 points per game, third in the state, as a seninor in 2005-06 and was an all-state selection.

PERSONAL: Parents are David and Leslie Hartsock ... has four older brothers ... brother Nate played two seasons at Oklahoma Wesleyan University and brother Jeremiah played one season at the University of Missouri-Kansas City before leaving to serve a mission for The Church of Jesus Christ of Latter-day Saints ... two other older brothers both attended BYU ... sister-in-law Lindsy Hartsock was a middle blocker for the BYU women's volleyball team and was the MWC Player of the Year in 2006 ... also recruited by Utah State and Oklahoma State

Noah Hartsock – 2008-09 Game-by-Game

		IUIAL	3412		HEBUUNU5		
Opponent	Date GS Mir	r FG FGA	Pct 3FG FGA	Pct FT FTA	Pct Off Def Tot A	Avg PF FO A TO	Blk Stl Pts Avg
LONG BEACH STATE	11/14/08 11	0 2	.000 0 0	.000 0 0	.000 1 1 2 2	2.0 1 0 0 1	1 0 0 0.0
at Pepperdine	11/18/08 14	2 3	.667 0 0	.000 2 2	1.000 1 1 2 2	2.0 2 0 0 1	0 0 6 3.0
Totals	0 25	2 5	.400 0 0	.000 2 2	1.000 2 2 4 2	2.0 3 0 0 2	1 0 6 3.0

Games played: 2 Minutes/game: 12.5 Points/game: 3.0 FG Pct: 40.0 FT Pct: 100.0

Rebounds/game: 2.0 Turnovers/game: 1.0 Blocks/game: 0.5

CAREER HIGHS:

POINTS: 6 at Pepperdine (2008) FG MADE: 2 at Pepperdine (2008) FG ATT: 2 at Pepperdine (2008)

FG %: -3FG MADE: -3FG ATT: -3FG %: -

FT MADE: 2 at Pepperdine (2008) FT ATT: at Pepperdine (2008)

FT %: -

REB: 2 vs. LBSU (2008) at Pepperdine (2008)

ASSISTS: -

BLOCKS: 1 vs. LBSU (2008)

STEALS: -

MINUTES: 14 at Pepperdine (2008)

SEASON-HIGH POINTS:

First Half: 6 at Pepperdine (2008) Second Half: N/A Game: 6 at Pepperdine (2008)





JONATHAN TAVERNARI 6-6 • 215 • sophomore • forward Sao Bernardo, Brazil

LAST OUTING: Totaled a double-double at Pepperdine with 17 points and seven rebounds ...added three steals, one block and one assist while hitting 7-of-13 from the field and 3-of-7 from downtown.

TRACKING TAVERNARI IN 2008-09: Registered a double-double at Pepperdine with 17 points and 10 assists ... hit 7-of-13 from the field and 3-of-7 from three-point range while collecting three steals, one block and one steal ... had 19 points and seven boards against Long Beach State ... tied a career-high with five assists.

PLAYER SUMMARY: The 2007 Mountain West Conference Freshman of the Year, Jonathan Tavernari had a standout campaign in his first season with the Cougars, helping them win the outright league title. He led the league in scoring among freshmen during conference play [8.3 ppg] while averaging 6.5 points and 2.9 rebounds per game in 12.3 minutes of action in 28 appearances on the year. The 6-foot-6 forward was the long non-professional to earn a spot on the 2008 Brazilian Senior National Team, playing in the Olympic Qualifying Tournament in Beijing. He is a skilled perimeter player with great physical presence who has deep range and an excellent shooting touch. He led the state of Nevada in scoring as a senior at Bishop Gorman High School at 23.1 points per game.

PERSONAL: Parents are Roberto and Thelma Tavernari ... got started playing basketball with his mom, who is a basketball coach in Brazil ... enjoys cooking, playing with his Sidekick and text messaging ... also recruited by Pittsburgh, Virginia Tech, Washington State, Oregon State and Mississippi State ... international relations major.

Jonathan Tavernari – 2008-09 Game-by-Game

				10	JIAL		٥	110					HEDU	JUINU	•									
Opponent	Date	GS	Min	FG	FGA	Pct	3FG	FGA	Pct	FT	FTA	Pct	Off	Def	Tot	Avg	PF	FO	Α	TO	Blk	Stl	Pts	Avg
LONG BEACH STATE	11/14/08	*	34	8	21	.381	2	9	.222	1	2	.500	2	5	7	7.0	3	0	5	2	0	0	19	19.0
at Pepperdine	11/18/08	*	32	7	13	.538	3	7	.429	0	0	.000	1	9	10	8.5	3	0	1	2	1	3	17	18.0
Totals		2	66	15	34	.441	5	16	.313	1	2	.500	3	14	17	8.5	6	0	6	4	1	3	36	18.0

Games played: 2 Minutes/game: 33.0 Points/game: 18.0 FG Pct: 44.1 3FG Pct: 31.3 FT Pct: 50.0

Rebounds/game: 8.5 Assists/game: 3.0 Turnovers/game: 2.0 Assist/turnover ratio: 1.5 Steals/game: 1.5 Blocks/game: 0.5

CAREER HIGHS:

POINTS: 29 vs. Louisville (2008)

FG MADE: 10 vs. Louisville (2008) FG ATT: 22 vs. Louisville (2008) FG%: .875 (7-8) vs. WOU (2007) 3FG MADE: 6 vs. UNC (2008), TCU (2007) 3FG ATT: 16 vs. UNC (2008) 3FG%: 1.000 (2-2) vs. Wyoming (2007)FT MADE: 6 at Wyoming (2007) FT ATT: 6 at Wyoming (2007) FT %: 1.000 (6-6) at Wyoming (2007) REB: 10 at Wyoming, vs. SDSUMWC (2008), at Pepperdine (2008)ASSISTS: 5 vs. TCU (2008), vs. LBSU (2008) STEALS: 5 vs. Wyoming (2008) BLOCKS: 3 vs. Wyoming-MWC (2007) MINUTES: 38 vs. N. Carolina (2008)

SEASON-HIGH POINTS:

First Half: 10 at Pepperdine Second Half: 13 vs. LBSU Game: 19 vs. LBSU

TAVERNAR	I YEAR	B-BY-	YEAR	BYU S	STATS	5																				
YEAR	GP	GS	MIN	AVG	FG	FGA	PCT	3FG	FGA	PCT	FT	FTA	PCT	OFF	DEF	TOT	AVG	PF	FO	A	AVG	TO	BLK	STL	PTS	AVG
2006-07	28	0	343	12.3	68	143	.476	29	78	.372	16	23	.696	24	56	80	2.9	33	1	17	0.6	17	8	18	181	6.5
2007-08	35	29	966	15.3	166	420	.395	88	234	.376	39	45	.867	34	150	184	5.3	70	1	53	0.8	59	16	48	459	13.1
Total	63	29	1309	20.8	234	563	416	117	312	.375	55	68	.809	58	206	264	4.2	103	2	70	1.1	76	24	66	640	10.2





GAVIN MACGREGOR 6-10 • 240 • senior • forward/center Ridgecrest, Calif.

LAST OUTING: Went 2-for-2 at the line against Pepperdine for his first points of the season.

TRACKING MACGREGOR IN 2008-09: Scored two points at Pepperdine on 2-for-2 shooting from the line ... Played five minutes against Long Beach State.

SUMMARY: A 6-foot-10 forward/center, Gavin MacGregor provided defensive toughness in the post off the bench for the Cougars as a walk-on in the 2006-07 season, appearing in 11 games, before being forced to sit out last year due to injury. He gives BYU added depth and size in the post and is a shot-blocking presence inside. Prior to making his Cougar debut in 2006-07, he last played at Burroughs High School in Ridgecrest, Calif., in 2002, where he achieved career highs of 25 points, 26 rebounds and nine blocked shots. He served a Church two-year mission from 2003-05.

PERSONAL: Parents are Tavish and Charisse MacGregor ... brother Nathan played basketball at Notre Dame de Namur ... served a mission for The Church of Jesus Christ of Latter-day Saints to Belgium and The Netherlands from 2003-05 ... plays the piano and the trombone ... business management major.

Gavin MacGregor - 2008-09 Game-by-Game

3-PTS REBOUNDS Tot Avg PF FO 0 0.0 2 0 0 0 0 0 0 Opponent LONG BEACH STATE Date GS Min FG FGA Pct FT FTA Pct 3FG FGA Pct Off Def Tot A TO Blk Stl .000 0 0 .000 2 2 11/14/08 11/18/08 0 0 .000 0 0 .000 0 2 0.0 5 3 0 0 0 0 1 0 0 at Pepperdine 0 0

Games played: 2 Minutes/game: 4.0 Points/game: 1.0 FT Pct: 100.0

Turnovers/game: 0.5

CAREER HIGHS:

POINTS: 4 at Utah (2007) FG MADE: 2 at Utah (2007) FG ATT: 4 vs. Western Oregon (2007) FG%: -3FG MADE: -

3FG ATT: -3FG%: -

FT MADE: 2 at Pepperdine (2008) FT ATT: 2 vs. Western Oregon (2007), at Pepperdine (2008)

REB: 2 at Utah (2007) ASSISTS: 1 vs. SJSU (2007) STEALS: 1 vs. SJSU, at Utah (2007) BLOCKS: 2 vs. SJSU, vs. Portland, TCU (2007)

MINUTES: 10 at Utah (2007)

SEASON-HIGH POINTS:

First Half: N/A Second Half: 2 at Pepperdine Game: 2 at Pepperdine

MACGREGOR	YEAR-BY-YEAR	BYU STATS

YEAR	GP	GS	MIN	AVG	FG	FGA	PCT	3FG	FGA	PCT	FT	FTA	PCT	OFF	DEF	TOT	AVG	PF	FO	A	AVG	TO	BLK	STL	PTS	AVG
2006-07	11	0	46	4.2	6	10	.600	0	0	.000	1	2	.500	4	2	6	0.5	8	0	1	0.1	1	5	2	13	1.2
Total	11	0	46	4.2	6	10	.600	0	0	.000	1	2	.500	4	2	6	0.5	8	0	1	0.1	1	5	2	13	1.2





CHRIS MILES 6-11 • 235 • junior • forward/center Provo, Utah

LAST OUTING: Scored a season-best 10 points at Pepperdine on 3-of-5 shooting from the field and 4-of-5 shooting from the free throw line ... added three boards and a steal.

TRACKING MILES IN 2008-09: At Pepperdine had 10 points while hitting 3-of-5 from the field and 4-o-5 from the line ... added three boards and a steal against the Waves ... scored nine points and pulled down six rebounds against Long Beach State ... hit 3-of-6 from the field.

PLAYER SUMMARY: A two-time 4A State MVP out of Timpview High School in Provo, Miles returned from a mission for The Church of Jesus Christ of Latter-day Saints and averaged 8.6 minutes per game in 34 contests in 2007-08. He averaged 2.7 points and 2.3 rebounds in 13.6 minutes per game as a freshman for BYU in 2004-05, using his quickness and versatility to make an impact in his first season with the Cougars. An excellent shot-blocker and defender who runs the floor well, he was ranked as high as the No. 2 post player in the West out of high school.

PERSONAL: Parents are Don Miles and Julie Babb ... one of six children .. invited to the NBA Players Camp during the summer of 2003, where he was rated No. 47 among the nation's top high school players ... ranked as high as the No. 2 post player in the West ... also recruited by Gonzaga, Utah State, Utah, Kansas, Oregon State, Connecticut, UCLA, Vanderbilt, Wyoming and Texas Tech ... served a two-year mission for The Church of Jesus Christ of Latter-Day Saints to Portland, Ore. ... open major.

Chris Miles - 2008-09 Game-by-Game

REBOUNDS A TO Onnonent Date GS Min FG FGA Pct 3FG FGA Pct. FT FTΔ Pct Off Def Tot PF FO Blk Stl Avg 9.0 11/14/08 * 25 11/18/08 * 20 0 2 LONG BEACH STATE 3 6 .500 0 0 .000 3 11 .273 1 5 6.0 3 0 0 0 9 6 .600 at Pepperdine .000 2 45 Totals 6 11 .545 0 0 nnn 7 16 438

Games played: 2 Minutes/game: 22.5 Points/game: 9.5 FG Pct: 54.5 FT Pct: 43.8

Rebounds/game: 4.5 Turnovers/game: 2.0 Steals/game: 0.5

CAREER HIGHS

POINTS: 12 vs. Santa Clara (2005) FG MADE: 4 at UNLV (2008) vs. Santa Clara, vs. SDSU (2005) FG ATT: 12 vs. SDSU (2005)

FG ATT: 12 vs. SDSU (2005)
FG %: .600 (3-5) at Pepperinde
(2008)
FT MADE: 4 vs. Santa Clara

(2005), at Pepperdine (2008) FT ATT: 11 vs. LBSU (2008) FT %: 1.000 (4-4) vs. Jackson St. (2008), vs. Santa Clara

(2005) REB: 7 at CSU (2005) ASSISTS: 4 at Wake Forest

(2008) STEALS: 1 (12 times) last at Pepperdine (2008) BLOCKS: 4 vs. Colorado State (2005)

MINUTES: 36 at Utah (2005)

SEASON-HIGH POINTS:

First Half: 3 vs. LBSU Second Half: 8 at Pepperdine Game: 10 vs. Pepperdine

MILES YEAR-	BY-Y	EAR	BYU S	STATS																						
YEAR	GP	GS	MIN	AVG	FG	FGA	PCT	3FG	FGA	PCT	FT	FTA	PCT	OFF	DEF	TOT	AVG	PF	FO	A	AVG	TO	BLK	STL	PTS	AVG
2004-05	28	6	382	13.6	29	81	.358	0	0	.000	17	24	.708	28	36	64	2.3	54	0	19	0.7	20	30	5	75	2.7
2007-08	34	0	291	8.6	31	72	.431	0	0	.000	22	51	.431	20	32	52	1.5	58	1	20	0.6	24	13	9	84	2.5
Total	62	6	673	10.9	60	153	.392	0	0	.000	39	75	.520	48	68	116	1.9	112	1	39	0.6	44	43	14	159	2.6



5 PLAYERS SCORED IN DOUBLE FIGURES

3/13/08 vs. CSU, 89-62, W, Cummard-18, Burgess-13, Tavernari-12, Collinsworth-12, Plaisted-11

6 PLAYERS SCORED IN DOUBLE FIGURES

12/22/06 vs. W. Oregon, 102-40 W, Tavernari-17, Cummard-14, Balderson-13, Young-10, Burgess-10, Ivanovic-10

NO PLAYERS SCORED IN DOUBLE FIGURES

ONE PLAYER RECORD A DOUBLE-DOUBLE

18/08 at Pepperdine
Jonathan Tavernari, 17 points, 10 rebounds

TWO PLAYERS RECORD A DOUBLE-DOUBLE

at Wyoming Trent Plaisted, 17 points, 10 rebounds Jonathan Tavernari, 10 points, 10 rebounds

TWO DOUBLE-DIGIT REBOUNDERS

at Wyoming Trent Plaisted-10, Jonathan Tavernari-10

SIX PLAYERS HAD 5 OR MORE REBOUNDS

vs. San Diego State, Jensen-7, Hall-6, Rose-6 Meads-6, Ainge-6, Miles-5

FIVE PLAYERS HAD 6 OR MORE REBOUNDS

12/12/07 vs. Lamar, Cummard-10, Ivanovic-9, Tavernari-8 Plaisted-7, Collinsworth-6

FOUR PLAYERS HAD 9 OR MORE REBOUNDS

12/30/06 vs. Seton Hall, Cummard-12, Plaisted-9 Young-9, Ainge-9

TWO PLAYERS FOULED OUT

1/28/06 at Colorado State Trent Plaisted, Brock Reichner

THREE OR MORE PLAYERS FOULED OUT

12/13/06 at Lamar Young, Balderson, Plaisted

A BYU PLAYER RECEIVED A TECHNICAL FOUL

AN OPPONENT PLAYER RECEIVED A TECHNICAL FOUL

at Wyoming - Brad Jones

A BYU COACH RECEIVED A TECHNICAL FOUL 11/24/06 vs. SUU - Dave Rose

AN OPPONENT COACH RECEIVED A TECHNICAL FOUL

A PLAYER EJECTED FROM THE GAME

/23/02 vs. Kansas State Travis Hansen (2 technical fouls)

A COACH EJECTED FROM THE GAME

11/30/05 vs. Lamar (at Delta Center) Lamar coach Billy Tubbs (2 tech. fouls)

AT LEAST TWO PLAYERS SCORED 20+ POINTS

2/13/08 at Colorado State Lee Cummard-22, Trent Plaisted-21

THREE PLAYERS SCORED 20+ POINTS

1/16/03 vs. UNLV, Rafael Araujo-22, Mark Bigelow-21, Travis Hansen-20

FOUR PLAYERS SCORED 20+ POINTS
1/13/79 vs. UNM, D. Ainge-27, Scott Runia-25,
Devin Durrant-20, Alan Taylor-20

TWO PLAYERS SCORED 25+ POINTS

Trent Plaisted-25, Jonathan Tavernari-25

A PLAYER SCORED 30+ POINTS

14/08 vs. LBSU, Lee Cummard 36 points

A PLAYER ATTEMPTED 20 OR MORE FIELD GOALS

20, Jonathan Tavernari vs. No. 1 North Carolina 20, Trent Plaisted vs. No. 1 North Carolina

A PLAYER WITH 5 OR MORE STEALS

vs. Wyoming - Jonathan Tavernari (5)

A PLAYER HAD DOUBLE-DIGIT ASSISTS 12/1/07 at Portland - Ben Murdock (10)

A PLAYER MADE DOUBLE-DIGIT FREE THROWS

2/21/07 vs. Colorado State, Lee Cummard (10-10)

A PLAYER 100% AT FT LINE (MIN. 8 ATTS) vs. Colorado State, Lee Cummard (10-10)

A PLAYER 100% FROM FLOOR (MIN. 5 ATTS)

2/13/08 at Colorado State, Trent Plaisted (9-9)

A PLAYER 100% ON TREYS (MIN. 3 ATTS)

3/1/08 vs. Air Force - Sam Burgess (3-3)

DID NOT MAKE A TREY

1/22/96 vs. CS Fullerton (0-9)

LAST TIME OPPONENT DID NOT MAKE A TREY 2/2/08 at Wyoming (0-15)

BYU HAD SIX OR FEWER TURNOVERS

BYU COMMITTED 25-PLUS TURNOVERS 15/07 vs. Pepperdine, 86-67 L (29)

BYU COMMITTED 11 OR LESS TEAM FOULS IN A GAME 2/6/08 vs. TCU, 9

BYU SCORED 90 POINTS

12/08 vs. Colorado State, 92-73 W

BYU SCORED 100 POINTS

1/16/07 vs. Jackson State 100-61 W

BYU SCORED 110 POINTS

1/11/05 vs. MSU-Billings 110-70 W

BYU SCORED LESS THAN 50 POINTS IN A GAME 1/15/08 at UNLV 41-70 L

HELD OPPONENT TO LESS THAN 50 POINTS IN A GAME

BYU SCORED LESS THAN 40 POINTS IN A GAME

HELD OPPONENT TO LESS THAN 40 POINTS IN A GAME

11/10/07 at Long Beach State 74-34 W

SHOT 60% FG

3/13/08 vs. CSU-MWC, (.652), 30-46

OPPONENT SHOT 60% FG

05 at Utah State, (.600), 36-60

SHOT 70% FG IN A HALF 3/13/08 vs. CSU-MWC, (.739), 17-23

DID NOT MISS A 2-POINT ATTEMPT IN A HALF 2/23/04 vs. Air Force, 13-13 inside the arc, [14-17, .824 overall)

SHOT LESS THAN 30% FG 2/21/05 at Air Force, (.280), 14-50

SHOT 100% FT

at Saint Mary's, 3-3

SHOT 90% FT (at least 10 attempts)

'29/06 at Boise State, (.900), 9-10

SHOT LESS THAN 50% FT 1/15/08 at UNLV, (.400), 8-20

SHOT 60% THREE-POINTERS 3/9/07 vs. Wyoming-MWC, (.643), 9-14

SHOT 70% THREE-POINTERS vs. New Mexico, (.813), 13-16

OPPONENT SCORED LESS THAN 20 POINTS IN FIRST HALF

11/10/07 at LBSU, 12 (BYU led 36-12)

OPPONENT SCORED LESS THAN 20 POINTS IN SECOND HALF 12/22/06 vs. W. Oregon, 17 (SH, 51-17, BYU won 102-40)

BYU SCORED LESS THAN 20 POINTS IN THE FIRST HALF

BYU SCORED LESS THAN 20 POINTS IN THE SECOND HALF

OPPONENT SCORED 50 OR MORE POINTS IN A HALF 11/20/07 vs. Hartford, 51 (second half)

BYU SCORED 50 OR MORE POINTS IN FIRST HALF

BYU SCORED 50 OR MORE POINTS IN SECOND HALF

11/18/08 at Pepperdine, 50

BYU SCORED 60 OR MORE POINTS IN FIRST HALF 2/25/93 vs. Sacramento St., 62

BYU SCORED 60 OR MORE POINTS IN SECOND HALF

WON BY 50 OR MORE POINTS (largest margin ever) 12/22/06 vs. W. Oregon (62) 102-40 W

WON BY 50 OR MORE POINTS (VS. DIV. I OPPONENT)

2/25/93 vs. Sacramento State (50) 128-78 W

WON BY 40 OR MORE POINTS 10/07 at Long Beach State (40) 74-34 W

WON BY 30 OR MORE POINTS 11/16/07 vs. Jackson State (39) 100-61 W

WON BY 25 OR MORE POINTS 11/18/08 at Pepperdine (29) 82-53 W

LOST BY 35-plus POINTS 22/04 vs. North Carolina (36) 86-50 L **LOST BY 30-plus POINTS**

2/21/05 at Air Force (31) 39-70 L

LOST BY 25-plus POINTS 1/15/08 at UNLV (29) 70-41 L

PLAYED OVERTIME GAME

/26/08 at New Mexico, 70-69 W

WON IN SINGLE OVERTIME

2/26/08 at New Mexico, 70-69 W

LOST IN OVERTIME 12/13/06 at Lamar. 86-77 L

PLAYED A DOUBLE OT GAME vs. UTEP 80-83 L 20T

PLAYED A TRIPLE OT GAME 2/28/98 at UTEP 76-75 W 30T

WON 15 STRAIGHT GAMES

WON 10 STRAIGHT GAMES

WON 9 STRAIGHT GAMES

© Utah, San Diego St., New Mexico, @ Air Force, @ Wyoming, TCU, @ Colorado St., UNLV, Utah

WON 8 STRAIGHT GAMES

© Utah, San Diego St., New Mexico, @ Air Force, @ Wyoming, TCU, @ Colorado St., UNLV

LOST 3 STRAIGHT GAMES

2004-05 (three times) last time - @ New Mexico, @ Air Force, @ Utah

LOST 4 STRAIGHT GAMES 2004-05 @ New Mexico. @ Air Force. @ Utah. UNI V

LOST 5 STRAIGHT2004-05 @ UNM, @ AFA, @ Utah, UNLV, vs. UNM (at MWC)

LOST 9 STRAIGHT

LOST 10 STRAIGHT GAMES 1996-97 (21) - school record

PLAYED AN NCAA TOURNAMENT GAME 3/20/08 vs. Texas A&M 62-67 L

WAN AN NEAD TAIIRNAMENT GAME

3/18/93 vs. SMU 80-71 W Then lost to Kansas 76-90 in second round

WON TWO NCAA TOURNAMENT GAMES

1980-81 Princeton 60-51, UCLA 78-55, Notre Dame 51-50 Then lost to Virginia 60-74 L **WON THREE NCAA TOURNAMENT GAMES**

1980-81 Princeton 60-51, UCLA 78-55, Notre Dame 51-50 Then lost to Virginia 60-74 L

WON FOUR TOURNAMENT NCAA GAMES

PLAYED IN THE NIT 3/15/06 at Houston 67-77 L

WON AN NIT GAME 3/14/02 vs. UC Irvine 78-55 W

WON TWO NIT GAMES

1999-00 Bowling Green 81-54, So. Illinois 82-57 Then lost to Notre Dame in quarterfinals

WON THREE NIT GAMES 1965-66 NIT CHAMPIONS 1950-51 NIT CHAMPIONS

WON CONFERENCE TOURNEY

WON CONFERENCE REGULAR SEASON

WON CONFERENCE REGULAR SEASON OUTRIGHT

DEFEATED A RANKED TEAM 1/23/07 vs. Louisville (6/6), 78-76

DEFEATED A RANKED TEAM AT HOME vs. UNLV (NR/25), 90-63

DEFEATED A RANKED TEAM ON THE ROAD

2/27/07 at Air Force (20/25), 62-58 WAS RANKED IN THE TOP-25 AP POLL

WAS RANKED IN THE TOP-25 COACHES POLL

FINISHED SEASON RANKED IN THE AP TOP-25 POLL 2007-08 Season - 24th (AP)



## Player			fg	tot-	fg	fga	3-p ft	fta	of	de	tot		tp	а	to	blk		mir
33 Gilling, Ste 44 Williams, 0	Cornel	f	4	9	3	7	3	0	1	9	3 10	3	12	1	0	0	0	30
24 Freeman, 04 Morris, Do	inovan	c g	5	2 14	1	1 5	2	2	0	4	3 4	0	5 13	3	2	0	2	16 31
22 Ware, Cas D2 Phelps, Eu	gene	g	4	8	0	0	1 0	5	1	2	3	1	7 8	3	5	0	0	28
D3 Plater, Gre 10 Lazdauska	eg s, Arturas		1	3	0	2	1	2	0	5	5	4	3	3	0	1	1	10
15 Robinson, 20 Clady, Mai			1	2	0	0	0	0	0	1 0	1	0	2	0	0	0	1	10
21 Anderson, TEAM Totals			1 25	4	0	0	7	2	2 7	1 29	3 2 36	1	2 65	3	0 10	0	1	14 200
TOTAL FG% 3-Pt. FG% F Throw %	1st Half: 1 1st Half: 4 1st Half: 4	-12	33.	3%		2nd I 2nd I 2nd I	Half:	4-10	40.	0%		Gam	ne: 4 ne: 31 ne: 51	6.49	6		ADB BOU	
HOME TEAM: E	IYU Cougar	's 1	tot		3-					ooun								
## Player 30 CUMMARI		f	13	fga 16	fg 3	fga 4	ft 7	fta 7	of 4	7	tot 11	pf 2	tp 36		1	blk 4	2	mir 3E
54 MILES, Chi	RI, Jonatha ris	С	8	21 6	2	9	1	2 11	1	5	7 6	3	9	5	5	0	0	34 25
D2 MORGAN, D4 EMERY, Ja	JR, Lamont ackson	g	1	3 5	0	3	1	1	1	5	3 5	1	3	3	1	0	1	33
D1 ABOUO, C 32 FREDETTE			0	0 7	0	0 4	0 5	0 6	0	2	2	0	0	3	0	0	0	24
34 HARTSOC 53 MACGREG	K, Noah OR, Gavin		0	2	0	0	0	0	1	1	2	1	0	0	1	1	0	11
TEAM Totals				60		23		27	1	3	4		75					200
TOTAL FG% 3-Pt. FG% F Throw %	1st Half: 1 1st Half: 4 1st Half: 3	-15	26.	7%	_	2nd I 2nd I 2nd I	Half:	2-8 2	25.0	%		Gam	ne: 4: ne: 2! ne: 6:	6.19	6		ADB BOU	
Officials: Dick C Technical fouls:	Long Beac								ne.									
Attendance: 15 Score by Period	İs	1st		2nc	ı	Total												
.ong Beach Sta 3YU Cougars	ate	38		27 44		65 75												
Bench points-B .ast FG-BY 2nd .argest lead-BY	Y 17,LBSU I-01:28, LB / by 10 2nd	SU ±01	2nd 1:03	, LBS	SU b	_			, 0									
Bench points-B Last FG-BY 2nd Largest lead-BY BYU at 1 11/18/08 7:0	Y 17,LBSU HO1:28, LB I by 10 2nd Peppe O5 p.m. at F	SU HO1 Properties	2nd 1:03 Ston	, LB9 110 e Fie	LI b	Ga	III Malib	C a										
Bench points-B .est FG-BY 2nd .ergest lead-BY BYU at I 11/18/08 7:0 //SITORS: Bright	Y 17,LBSU HO1:28, LB Y by 10 2nd Peppe D5 p.m. at F nam Young	SU ±01 Fire: 2-0	2nd 1:03 Ston	ne Fie	LU by	Ga use, N	Malib 3-p ft	B # u, Ca ot fta	lif. of	de 9	tot		tp	a 1	to	blk 1	s 3	mir 32
Bench points-B' Last FGBY 2nd Largest lead-BY BYU at I 11/18/08 7:0 VISITORS: Bright ## Player 45 TAVERNAI 54 MILES, Chi	Y 17,LBSU HO1:28, LB Y by 10 2nd Peppe D5 p.m. et F nam Young RI, Jonathar ris	SU 1-01 Fire: 2-0 of c	2nd 1:03 ston 1 fg 7 3	ne Fie total 13	Idho	Ga use, N fga 7 0	Malib 3-p ft 0 4	B # u, Ca ot fta O 5	of 1 0	9	tot 10 3	pf 3 0	tp 17 10	1	2	1	3	32
Bench points-B' Last FGBY 2nc Largest lead-BY BYU at I 11/18/08 7:1 VISITORS: Bright ## Player 45 TAVERNAI 54 MILES, Ch 04 EMERY, Je 30 CUMMARI	Y 17,LBSU HO1:28, LB Y by 10 2nd PCDDC D5 p.m. at F nam Young RI, Jonathal ris ackson D, Lee	SU HO1 Fire: 2-0 of g	2nd 1:03 ston 1 7 3 5	ne Fie total 5 5 9	Idho	Ga use, N fga 7 0 2 4	74 Aalib 3-p ft 0 4 3	B # u, Ca ot fta O 5 3	of 1 0 3	9 3 2 2	tot 10 3 2 5	pf 3 0 2 3	tp 17 10 9 13	1 0 9 1	2 4 2	1 0 0 0	3 1 2 2	20 27 29
Bench points-B' Last FGBY 2nc Largest lead-B' BYU at I 11/18/08 7:0 VISITORS: Bright ## Player 45 TAVERNAI 54 MILES, Ch 04 EMERY, Ja 30 CUMMARI 32 FREDETTE 01 ABOUD, CI	Y 17,LBSU F01:28, LB If by 10 2nd PCDDC D5 p.m. at R nam Young RI, Jonatha ris ackson D, Lee , Jimmer harles	SU H-01 Fire: 2-0 of g	2nd 1:03 ston 1 1 1 1 1 1 1 1 1 1 1 1 1 1 1 1 1 1 1	, LBS ne Fie total fga 13 5 9 10 2	- Idha fg fg 3 0 0 2 1	Ga use, N fga 7 0 2 4 5	Malib Malib ft 0 4 3 4 6	B # u, Ca ot fta 0 5 5 3 5 6	of 1 0 3 1	932202	tot 10 3 2 5 1 2	pf 3 0 2 3 1	tp 17 10 9 13 16 9	1 0 9 1 5 1	2 4 2 2 0	1 0 0 0 0	3 1 2 2 1 0	32 27 29 32 13
Bench points-B Last FG-BY 2nc Largest lead-B\ BYU at i 11/18/08 7:0 VISITORS: Bright ## Player 45 TAVERNAI 54 MILES, Ch 04 EMERY, Je 32 PREDETTE 01 ABOUD, CI 02 ABOUD, CI 03 ANDERSO 15 ANDERSO	Y 17,LBSU FO1:28, LB / by 10 2nd PEDDE D5 p.m. at F nam Young RI, Jonatha ris sekson D, Lee , Jimmer narles JJR, Lamon N, James	SU H-01 Fire: 2-0 of g	2nd 1:03 ston fg 7 3 5 5 1 0	LBS ne Fie tot: fga 13 5 9 10 2 0	- Idha fg fg 3 0 0 2 1 0 0	fga 7 0 2 4 5 1 1	Malib 3-ft 0 4 3 4 6 0 0	B # u, Ca t fta 0 5 5 3 5 6 0 0	of 1 0 0 3 1 0 0 1	93220230	tot 10 3 2 5 1 2 3 1	pf 3 0 2 3 1 1 4 0	tp 17 10 9 13 16 9 0	1 0 9 1 5 1 2 0	22422000	1 0 0 0 1 0	3 1 2 1 0 1 0	32 20 27 29 32 13 19
45 TAVERNAI 54 MILES, Chi 04 EMERY, Je 30 CUMMARI 32 FREDETTE 01 ABOUG, CI 02 MORGAN, 15 ANDERSO 20 PINEGAR, 34 HARTSOCI	Y 17,LBSU FO1:28, LB If by 10 2nd PCDDC PCDDC PCDDC PCDDC PCDDC PCDDC PCDDC PCDDC PCDDC PCDDC PCDDC PCDDC PCDDC PCDDC PCDDC PCDDC PCDDC PCDDC PCDDC PCDDC PCDDC PCDDC PCDDC PCDDC PCDDC PCDDC PCDDC PCDDC PCDDC PCDDC PCDDC PCDDC PCDDC PCDDC PCDDC PCDDC PCDDC PCDDC PCDDC PCDDC PCDDC PCDDC PCDDC PCDDC PCDDC PCDDC PCDDC PCDDC PCDDC PCDDC PCDDC PCDDC PCDDC PCDDC PCDDC PCDDC PCDDC PCDDC PCDDC PCDDC PCDDC PCDDC PCDDC PCDDC PCDDC PCDDC PCDDC PCDDC PCDDC PCDDC PCDDC PCDDC PCDDC PCDDC PCDDC PCDDC PCDDC PCDDC PCDDC PCDDC PCDDC PCDDC PCDDC PCDDC PCDDC PCDDC PCDDC PCDDC PCDDC PCDDC PCDDC PCDDC PCDDC PCDDC PCDDC PCDDC PCDDC PCDDC PCDDC PCDDC PCDDC PCDDC PCDDC PCDDC PCDDC PCDDC PCDDC PCDDC PCDDC PCDDC PCDDC PCDDC PCDDC PCDDC PCDDC PCDDC PCDDC PCDDC PCDDC PCDDC PCDDC PCDDC PCDDC PCDDC PCDDC PCDDC PCDDC PCDDC PCDDC PCDDC PCDDC PCDDC PCDDC PCDDC PCDDC PCDDC PCDDC PCDDC PCDDC PCDDC PCDDC PCDDC PCDDC PCDDC PCDDC PCDDC PCDDC PCDDC PCDDC PCDDC PCDDC PCDDC PCDDC PCDDC PCDDC PCDDC PCDDC PCDDC PCDDC PCDDC PCDDC PCDDC PCDDC PCDDC PCDDC PCDDC PCDDC PCDDC PCDDC PCDDC PCDDC PCDDC PCDDC PCDDC PCDDC PCDDC PCDDC PCDDC PCDDC PCDDC PCDDC PCDDC PCDDC PCDDC PCDDC PCDDC PCDDC PCDDC PCDDC PCDDC PCDDC PCDDC PCDDC PCDDC PCDDC PCDDC PCDDC PCDDC PCDDC PCDDC PCDDC PCDDC PCDDC PCDDC PCDDC PCDDC PCDDC PCDDC PCDDC PCDDC PCDDC PCDDC PCDDC PCDDC PCDDC PCDDC PCDDC PCDDC PCDDC PCDDC PCDDC PCDDC PCDDC PCDDC PCDDC PCDDC PCDDC PCDDC PCDDC PCDDC PCDDC PCDDC PCDDC PCDDC PCDDC PCDDC PCDDC PCDDC PCDDC PCDDC PCDDC PCDDC PCDDC PCDDC PCDDC PCDDC PCDDC PCDDC PCDDC PCDDC PCDDC PCDDC PCDDC PCDDC PCDDC PCDC PCDC PCDC PCDC PCDC PCDC PCDC PCDC PCDC PCDC PCDC PCDC PCDC PCDC PCDC PCDC PCDC PCDC PCDC PCDC PCDC PCDC PCDC PCDC PCDC PCDC PCDC PCDC PCDC PCDC PCDC PCDC PCDC PCDC PCDC PCDC PCDC PCDC PCDC PCDC PCDC PCDC PCDC PCDC PCDC PCDC PCDC PCDC PCDC PCDC PCDC PCDC PCDC PCDC PCDC PCDC PCDC PCDC PCDC PCDC PCDC PCDC PCDC PCDC PCDC PCDC PCDC PCDC PCDC PCDC PCDC PCDC PCDC PCDC PCDC PCDC PCDC PCDC PCDC PCDC PCDC PCDC PCDC PCDC PCDC PCDC PCDC PCDC PCDC PCDC PCDC PCDC PCDC PCDC PCDC PCDC PC	SU H-01 Fire: 2-0 of g	2nd 1:03 ston fg 7 3 3 5 5 1 0 0 0 2	, LBS ne Fie toti fga 13 5 9 10 2 2 0 1 3	Idha Idha	fga 7 0 2 4 5 1 1 0 1 0	Malib 3-ft 0 4 3 3 4 6 0 0 0 2	B # u, Ca ot fta 0 5 5 3 5 6 0 0 0 2	of 1 0 0 3 1 0 0 1 0 1	9322023001	tot 10 3 2 5 1 2 3 1 0 2	pf 3 0 2 3 1 1 4 0 1 2	tp 17 10 9 13 16 9 0 0 6	1 0 9 1 5 1 2 0 0	2242200021	1 0 0 0 1 0 0 0 0	3 1 2 1 0 1 0 0	32 27 29 32 13 19
Bench points B Last FG-BY 2nc Largest lead-BY BYU at I 11/18/08 7.4 WistToRs: Bright ## Player ## Player ## Player ## Player ## DEFITE 10 CUMMAR 10 CUMMAR 10 CUMMAR 11 ABOULD CU 12 MORGAN 15 ANDERSO 10 PINECAR 14 HARTSO 13 MACGREE TEAM	Y 17, LBSU LO1, 28, LB Y by 10 2nd PCDDC J5 p.m. at R lam Young RI, Jonathan ris lockson D, Lee Jimmer hanles JR, Lamon JR, Lamon N, James Matthew K, Noah JOR, Gevin	SU H-01 Fire: 2-0 of g	2nd 1:03 1:03 1:03 1:03 1:03 1:03 1:03 1:03	LBS 100 e Fie total 13 5 5 9 10 2 2 0 1 3 0	Idha fg fg 3 0 0 0 0 0 0 0 0 0	fga 7 0 2 4 5 1 1 0 0 0 0	Malib 3-ft 0 4 3 3 4 6 0 0 0 2 2	B ≠ u, Ca tfta 0 5 5 3 5 6 0 0 0 2 2	of 1 0 0 3 1 0 0 1 0 2	932202300105	tot 10 3 2 5 1 2 3 1 0 2 7	pf 3 0 2 3 1 1 4 0 1 2 0	tp 17 10 9 13 16 9 0 0 6 2	1 0 9 1 5 1 2 0 0 0	2 2 4 2 2 0 0 0 2 1 1	1 0 0 0 1 0 0 0 0	3 1 2 2 1 0 1 0 0 0	32 20 27 29 32 13 19 8 3 14
Bench points B. self FeBY 2 not at II BYU at II 11/18/08 7/1 11/18/08 7/1 11/18/08 7/1 11/18/08 7/1 11/18/08 7/1 11/18/08 7/1 11/18/08 7/1 11/18/08 7/1 11/18/08 7/1 11/18/08 7/1 11/18/08 7/1 11/18/08 7/1 11/18/08 7/1 11/18/08 7/1 11/18/08 7/1 11/18/08 7/1 11/18/08 7/1 11/18/08 7/1 11/18/08 7/1 11/18/08 7/1 11/18/08 7/1 11/18/08 7/1 11/18/08 7/1 11/18/08 7/1 11/18/08 7/1 11/18/08 7/1 11/18/08 7/1 11/18/08 7/1 11/18/08 7/1 11/18/08 7/1 11/18/08 7/1 11/18/08 7/1 11/18/08 7/1 11/18/08 7/1 11/18/08 7/1 11/18/08 7/1 11/18/08 7/1 11/18/08 7/1 11/18/08 7/1 11/18/08 7/1 11/18/08 7/1 11/18/08 7/1 11/18/08 7/1 11/18/08 7/1 11/18/08 7/1 11/18/08 7/1 11/18/08 7/1 11/18/08 7/1 11/18/08 7/1 11/18/08 7/1 11/18/08 7/1 11/18/08 7/1 11/18/08 7/1 11/18/08 7/1 11/18/08 7/1 11/18/08 7/1 11/18/08 7/1 11/18/08 7/1 11/18/08 7/1 11/18/08 7/1 11/18/08 7/1 11/18/08 7/1 11/18/08 7/1 11/18/08 7/1 11/18/08 7/1 11/18/08 7/1 11/18/08 7/1 11/18/08 7/1 11/18/08 7/1 11/18/08 7/1 11/18/08 7/1 11/18/08 7/1 11/18/08 7/1 11/18/08 7/1 11/18/08 7/1 11/18/08 7/1 11/18/08 7/1 11/18/08 7/1 11/18/08 7/1 11/18/08 7/1 11/18/08 7/1 11/18/08 7/1 11/18/08 7/1 11/18/08 7/1 11/18/08 7/1 11/18/08 7/1 11/18/08 7/1 11/18/08 7/1 11/18/08 7/1 11/18/08 7/1 11/18/08 7/1 11/18/08 7/1 11/18/08 7/1 11/18/08 7/1 11/18/08 7/1 11/18/08 7/1 11/18/08 7/1 11/18/08 7/1 11/18/08 7/1 11/18/08 7/1 11/18/08 7/1 11/18/08 7/1 11/18/08 7/1 11/18/08 7/1 11/18/08 7/1 11/18/08 7/1 11/18/08 7/1 11/18/08 7/1 11/18/08 7/1 11/18/08 7/1 11/18/08 7/1 11/18/08 7/1 11/18/08 7/1 11/18/08 7/1 11/18/08 7/1 11/18/08 7/1 11/18/08 7/1 11/18/08 7/1 11/18/08 7/1 11/18/08 7/1 11/18/08 7/1 11/18/08 7/1 11/18/08 7/1 11/18/08 7/1 11/18/08 7/1 11/18/08 7/1 11/18/08 7/1 11/18/08 7/1 11/18/08 7/1 11/18/08 7/1 11/18/08 7/1 11/18/08 7/1 11/18/08 7/1 11/18/08 7/1 11/18/08 7/1 11/18/08 7/1 11/18/08 7/1 11/18/08 7/1 11/18/08 7/1 11/18/08 7/1 11/18/08 7/1 11/18/08 7/1 11/18/08	Y 17,LBSU FO1:28, LB Y by 10 2nd Peppe D5 p.m. at Famer Young RI, Jonathairis sekson D, Lee Janles JR, Lamon N, James Matthew K, Noah 10R, Gavin	SU 14-01 Pires 2-0 of c 9 9 9 ott	2nd 1:03 ston 1 fg 7 3 3 5 5 1 0 0 0 2 0 26	, LBS ne Fie total fga 13 5 9 10 2 2 0 1 3 0 1 3 5 9 1 4 4 4 6 6 7 9 1 9 1 9 1 9 1 9 1 9 1 9 1 9 1 9 1 9 1 9 1 9 1 9 1 9 1 9 1 9 1 9 1 9 1 9 1 9 1 9 1 9 1 9 1 9 1 9 1 9 1 9 1 9 1 9 1 9 1 9 1 9 1 9 1 9 1 9 1 9 1 9 1 9 1 9 1 9 1 9 1 9 1 9 1 9 1 9 1 9 1 9 1 9 1 9 1 9 1 9 1 9 1 9 1 9 1 9 1 9 1 9 1 9 1 9 1 9 1 9 1 9 1 9 1 9 1 9 1 9 1 9 1 9 1 9 1 9 1 9 1 9 1 9 1 9 1 9 1 9 1 9 1 9 1 9 1 9 1 9 1 9 1 9 1 9 1 9 1 9 1 9 1 9 1 9 1 9 1 9 1 9 1 9 1 9 1 9 1 9 1 9 1 9 1 9 1 9 1 9 1 9 1 9 1 9 1 9 1 9 1 9 1 9 1 9 1 9 1 9 1 9 1 9 1 9 1 9 1 9 1 9 1 9 1 9 1 9 1 9 1 9 1 9 1 9 1 9 1 9 1 9 1 9 1 9 1 9 1 9 1 9 1 9 1 9 1 9 1 9 1 9 1 9 1 9 1 9 1 9 1 9 1 9 1 9 1 9 1 9 1 9 1 9 1 9 1 9 1 9 1 9 1 9 1 9 1 9 1 9 1 9 1 9 1 9 1 9 1 9 1 9 1 9 1 9 1 9 1 9 1 9 1 9 1 9 1 9 1 9 1 9 1 9 1 9 1 9 1 9 1 9 1 9 1 9 1 9 1 9 1 9 1 9 1 9 1 9 1 9 1 9 1 9 1 9 1 9 1 9 1 9 1 9 1 9 1 9 1 9 1 9 1 9 1 9 1 9 1 9 1 9 1 9 1 9 1 9 1 9 1 9 1 9 1 9 1 9 1 9 1 9 1 9 1 9 1 9 1 9 1 9 1 9 1 9 1 9 1 9 1 9 1 9 1 9 1 9 1 9 1 9 1 9 1 9 1 9 1 9 1 9 1 9 1 9 1 9 1 9 1 9 1 9 1 9 1 9 1 9 1 9 1 9 1 9 1 1 1 1 1 1 1 1 1 1 1 1 1	- Idha fg fg 3 0 0 0 0 0 0 6	fga 7 0 2 4 5 1 1 0 0 0 21 2nd l	Malib 3-ft 0 4 3 3 4 6 0 0 0 2 2 24 Half:	## fta 0 5 5 3 5 6 0 0 0 2 2 2 8 14-2	of 1 0 0 3 1 0 0 1 0 2 9 3 6 0	9 3 2 2 0 2 3 0 0 1 0 5 27	tot 10 3 2 5 1 2 3 1 0 2 7 36	pf 3 0 2 3 1 1 4 0 1 2 0	tp 177 10 9 13 16 9 0 0 6 2 82 82	1 0 9 1 5 1 2 0 0 0	2 4 2 0 0 0 1 1 1	1 0 0 0 1 0 0 0	3 1 2 2 1 0 1 0 0 0	32 20 27 29 32 13 19 8 3 14 3 200
Bench points B. sast FGBY 2nd. argest lead BY BYU at 1 11/18/08 7:: //SITORS. Bright ## Player ## Player ## Experiment ## Experiment ## Experiment ## Experiment ## Experiment ## Experiment ## AUDIO (2) ## EXPERIMENT ## EXPE	Y 17,LSU F01:28, LB F01:28, LB F0	SU H-01 Fire: 2-0 onf c g g g g st	2nd 1:03 fg 7 3 3 5 5 1 0 0 0 2 0 26 7 44 23.	, LBS ne Fie total fga 13 5 9 10 2 0 1 3 0 1 3 0 1 4 4 4 4 4 4 4 4 4 4 4 4 4	- Idha fg fg 3 0 0 0 0 0 0 6	fga 7 0 2 4 5 1 1 0 0 2 21	Malib 3-r ft 0 4 3 3 4 6 0 0 0 2 2 24 Half:	B # u, Ca ot fta 0 5 5 3 5 6 0 0 0 2 2 2 8 14-2 3-8 3	of 1 0 0 3 1 0 0 1 0 2 9 13 6 13 7 .5	9 3 2 2 0 2 3 0 0 1 0 5 27	tot 10 3 2 5 1 2 3 1 0 2 0 7 36	pf 3 0 2 3 1 1 4 0 1 2 0 17 Genr Genr	tp 17 10 9 13 16 9 0 0 6 2	1 0 9 1 5 1 2 0 0 0 0	2 4 2 2 0 0 0 2 1 1 9 16 6 6 6	1 0 0 0 1 0 0 0	3 1 2 1 0 1 0 0 0	32 20 27 29 32 13 19 8 3 14 3 200
Bench points B. sast FG8Y 2nd. argest lead 8V BYU at 1 11/18/08 7:. //SITORS: Bright ## Player 15 TAVERNAM 14 MIERS, Ch 14 EMERY, 2 16 MORENS 15 ANDERSO 20 PINESAR, 4 14 HARTSO 20 PINESAR, 4 14 HARTSO 20 PINESAR, 4 15 ANDERSO 20 PINESAR, 4 16 HARTSO 37L F6% 37L F6% 37L F6% 37L F6% 37L F6%	Y 17,LSU F01:28, LB F01:28, LB F0	SU H-01 Fire: 2-0 onf c g g g g st	2nd 1:03 fg 7 3 5 5 1 0 0 0 2 0 26 7 4.23.71.4	LBS 10 tot: fga 13 5 5 9 10 2 2 0 1 3 0 0 150 4.4% 1% tot:	GU by	fga 7 0 2 4 5 1 1 0 0 0 21 2nd I 2nd I	### Aelib 3-f 0 4 3 3 4 6 0 0 2 2 2 4 Helf: Helf: Helf:	B # u, Ca t ta 0 5 5 3 5 6 0 0 0 2 2 2 2 3 4 2 3 1 9 2 2 5 t	of 1 0 0 3 1 0 0 1 0 0 2 9 137.5 1 9 1	9 3 2 2 0 2 3 0 0 1 0 5 27 2.5%	tot 10 3 2 5 1 2 3 1 0 7 36	pf 3 0 2 3 1 1 4 0 1 2 0 17 Genr Genr Genr Genr Genr Genr Genr Genr	tp 177 100 9 133 16 9 0 0 0 6 2 82 82 82 82 82 82 82 83 83 84 84 85 86 86 86 86 86 86 86 86 86 86 86 86 86	1 0 9 1 5 1 2 0 0 0 0 19 2.09 8.69 5.79	2 4 2 0 0 0 2 1 1 3 16 6 6	1 0 0 0 1 0 0 0 0 0 0 0 0 0 0 0 0 0 0 0	3 1 2 2 1 0 1 0 0 0 0 0 ADB	32 20 27 29 32 13 19 8 3 14 3 200 ALL NDS
Bench points B uset FG8V 2nd Largest lead 8V BYU at I 11/18/08 7:. MSTORS: Bright ## Player 14 EMERY, 2d 20 CUMMAR 25 FRECETT 17 ABOULD: 10 AMOERS 20 PINEGAR, 44 HARTSOC 25 PINEGAR, 44 HARTSOC 25 PINEGAR, 45 HARTSOC 26 PINEGAR, 46 HARTSOC 37L FG%	1 17.LBSU 00128.LB 00	SU ::	2nd 1:03 1:03 5ton 7 3 3 5 5 1 0 0 2 0 2 6 7 1.4 2 7 1.4 2 1.4 2 1.4 2 1.4 2 1.4 4 1.4 4 1.4 4 1.4 4 1.4 4 1.4 4 1.4 4 1.4 4 1.4 4 1.4 4 1.4 4 1.4 4 1.4 4 1.4 4 1.4 4 1.4 4 1.4 4 1.4 4 1.4 4 4 4	LBS 100 100 100 100 100 100 100 1	Idha fg fg fg fg fg fg fg f	fga 7 0 2 4 5 1 1 0 0 2 2 1 2 2 1 2 2 1 2 2 1 2 2 1 2 1	Malib 3-ft 0 4 3 3 4 6 0 0 0 2 2 24 Half: Half: 3-ft 0 3-ft	B # u, Ca obt fta 0 5 5 3 5 6 0 0 0 2 2 2 8 14-2 3-8 1 19-2 obt fta 0	of 1 0 0 3 1 0 0 1 0 0 2 9 9 3 6 3 7 .5 1 9 0 1	9 3 2 2 0 2 3 0 0 5 27 3 9% 3 9% 3 9% 0 0 5 27	tot 10 3 2 5 1 2 3 1 0 2 0 7 36 tot 1	pf 3 0 2 3 1 1 4 0 1 2 0 17 Genr Genr Genr Genr Genr 2	tp 177 10 9 13 16 9 0 0 0 6 2 82 ne: 50 18 tp 5	1 0 9 1 5 1 2 0 0 0 0 19 8.69 5.79	2242200021 1 1 6 6 6 6 6 6 6 6 6 6 6 7 1 1 1 1 1 1	1 0 0 0 1 0 0 0 0 0 0 0 0 0 0 0 0 0 0 0	3 1 2 1 0 1 0 0 0 0 1 0 ADB BOU	32 20 27 29 32 13 14 3 14 3 200 ALL NDS
Bench points B Last FGBY 2 not Largest lead BY BYU at 1 11/18/08 7: 11/18/08 7: 11/18/08 7: 11/18/08 7: 11/18/08 7: 11/18/08 7: 11/18/08 7: 11/18/08 7: 11/18/08 7: 11/18/08 7: 11/18/08 7: 11/18/08 7: 11/18/08 7: 11/18/08 7: 11/18/08 7: 11/18/08 7: 11/18/08 7: 11/18/08 7: 11/18/08 7: 11/18/08 7: 11/18/08 7: 11/18/08 7: 11/18/08 7: 11/18/08 7: 11/18/08 7: 11/18/08 7: 11/18/08 7: 11/18/08 7: 11/18/08 7: 11/18/08 7: 11/18/08 7: 11/18/08 7: 11/18/08 7: 11/18/08 7: 11/18/08 7: 11/18/08 7: 11/18/08 7: 11/18/08 7: 11/18/08 7: 11/18/08 7: 11/18/08 7: 11/18/08 7: 11/18/08 7: 11/18/08 7: 11/18/08 7: 11/18/08 7: 11/18/08 7: 11/18/08 7: 11/18/08 7: 11/18/08 7: 11/18/08 7: 11/18/08 7: 11/18/08 7: 11/18/08 7: 11/18/08 7: 11/18/08 7: 11/18/08 7: 11/18/08 7: 11/18/08 7: 11/18/08 7: 11/18/08 7: 11/18/08 7: 11/18/08 7: 11/18/08 7: 11/18/08 7: 11/18/08 7: 11/18/08 7: 11/18/08 7: 11/18/08 7: 11/18/08 7: 11/18/08 7: 11/18/08 7: 11/18/08 7: 11/18/08 7: 11/18/08 7: 11/18/08 7: 11/18/08 7: 11/18/08 7: 11/18/08 7: 11/18/08 7: 11/18/08 7: 11/18/08 7: 11/18/08 7: 11/18/08 7: 11/18/08 7: 11/18/08 7: 11/18/08 7: 11/18/08 7: 11/18/08 7: 11/18/08 7: 11/18/08 7: 11/18/08 7: 11/18/08 7: 11/18/08 7: 11/18/08 7: 11/18/08 7: 11/18/08 7: 11/18/08 7: 11/18/08 7: 11/18/08 7: 11/18/08 7: 11/18/08 7: 11/18/08 7: 11/18/08 7: 11/18/08 7: 11/18/08 7: 11/18/08 7: 11/18/08 7: 11/18/08 7: 11/18/08 7: 11/18/08 7: 11/18/08 7: 11/18/08 7: 11/18/08 7: 11/18/08 7: 11/18/08 7: 11/18/08 7: 11/18/08 7: 11/18/08 7: 11/18/08 7: 11/18/08 7: 11/18/08 7: 11/18/08 7: 11/18/08 7: 11/18/08 7: 11/18/08 7: 11/18/08 7: 11/18/08 7: 11/18/08 7: 11/18/08 7: 11/18/08 7: 11/18/08 7: 11/18/08 7: 11/18/08 7: 11/18/08 7: 11/18/08 7: 11/18/08 7: 11/18/08 7: 11/18/08 7: 11/18/08 7: 11/18/08 7: 11/18/08 7: 11/18/08 7: 11/18/08 7: 11/18/08 7: 11/18/08 7: 11/18/08 7: 11/18/08 7: 11/18/08 7: 11/18/08 7: 11/18/08 7: 11/18/08 7: 11/18/08 7: 11/18/08 7: 11/18/08 7: 11/18/08 7: 11/18/08 7: 11/18/08 7: 11/18/08 7: 11/18/08 7: 11/18/08 7: 11/18/08 7: 11/18/08 7: 11/18/08 7: 11/18/08 7: 11/18/08	117,LBSU 0128,LB 0128,	SU 14-01 Fires 2-0 of c 9 9 9 it 2-2 f f	2nd 1:03 ston fg 7 3 3 5 5 1 0 0 0 2 0 26 7 4:23.	LBS ne e Fie tot-1 fga 13 5 5 9 10 2 2 0 1 3 0 0 1 1 1 1 1 1 1 1 1 1 1 1 1 1 1	Idha fg fg 1 0 0 6 fg fg 1 0 0 0 fg fg 1 0 0 0 fg fg 1 0 0 0 fg fg fg fg fg	Ga 7 0 2 4 5 1 1 0 0 2 1 2 2 2 1 2 2 1 2 2 1 2 2 0 0 0	Malib 3-ft 0 4 3 3 4 6 0 0 0 2 2 24 Half: Half: 1 0	## u, Ca t fta 0 5 5 3 5 6 0 0 0 2 2 2 8 14-2 3-8 3 19-2 0 t fta 0 2 0	of 1 0 0 3 1 0 0 1 0 2 9 13 6 1 2 1 0 0 1 2 1	9 3 2 2 0 0 1 0 5 27 2.5% de 0 1 4	tot 10 3 2 5 1 2 3 1 0 2 0 7 36 reb tot 1 3 5	pf 3 0 2 3 1 1 4 0 1 2 0 17 Germ Germ Germ Germ Germ Germ Germ Germ	tp 177 10 9 13 16 9 0 0 0 6 2 82 56 ne: 20 ls tp 5 7 2	1 0 9 1 5 1 2 0 0 0 0 1 9 8.6% 5.7% a 3 0 0	22422000211 1 16666 to 300	1 0 0 0 0 0 0 0 0 0 EEE 3 blk 0 0 0	3 1 2 1 0 0 0 0 0 0 0 0 0 0 0 0 0 0 0 0 0	32 20 27 29 32 13 14 3 14 3 200 ALL NDS
Bench points B Least FGBY 2 Mat Lates FGBY 3 Mat Lates, The Point FGB 2 MACRES B MAC	Y17LBSU 0128. LB V19 10 2nd V19 1	SU 14-01 Fires 2-0 of c 9 9 9 it 2-2 f f	2nd 1:03 1:03 1:03 1:05 1:05 1:05 1:05 1:05 1:05 1:05 1:05	LBS ne Fie tot: fga 13 5 5 9 10 2 2 0 1 3 0 50 4.4% fga 6 9 3 10 3	Idha fg fg 1 0 0 0	Ga use, N fga 7 0 2 4 4 5 1 1 0 0 0 21 2nd H 2nd	Malib 3-f. 0 4 3 3 4 6 0 0 0 2 2 2 4 Half: Half: 1 0 3 0	B # u, Ca t fta 0 5 5 3 5 6 0 0 0 2 2 2 8 14-2 3-19-2 ot fta 0 2 0 4 0	of 1 0 0 3 1 0 0 1 0 2 9 3 6 1 3 7 . 5 1 9 1 3 0	9 3 2 2 0 0 1 0 5 27 0.9% 0.5% 0.5%	tot 10 3 2 5 1 2 3 1 0 2 0 7 36 reb tot 1 3 5 7 0	pf 3 0 2 3 1 1 4 0 1 2 0 17 Gen Gen ounce pf 2 3 4 3 3 3	tp 17 10 9 13 16 9 0 0 0 6 2 82 56 18: 57 2 9 2	1 0 9 1 5 1 2 0 0 0 0 19 8.69 5.79 8 3 0 0 5 0	22422000211 6666 to 30034	1 0 0 0 0 0 0 1 0 0 0 0 0 0 1 0 0 0 0 0	3 1 2 2 1 0 0 0 0 0 1 0 0 0 0 0 1 0 0 0 0	32 27 29 32 13 19 8 3 14 3 200 ALL NDS
Bench points B Least FGBY 20 AL Largest lead 8) BYU at 1 11/18/08 74 W18/18/08 75 W18/18/08 75 W18/18/08 75 W18/18/08 75 W18/18/08 75 W18/18/08 75 W18/18/08 Place 10 ABOULO: 01 ABOULO: 02 PINEGAR, 34 HARTSOC 55 MACGREG 1EAM Totals TOTAL F6% 5 PhOM 5 F1 Prow 6 F1 Prow 6 F1 Prow 6 F1 Prow 75 ASRE, Der 73 BELL, Keig 31 HOLIMES, 13 HOLIMES, 14 HOLIMES, 14 HOLIMES, 16 HOLIMES TEAM: 14 Player 13 BELL, Keig 31 HOLIMES, 13 HOLIMES, 14 HOLIMES, 16 HOLIMES TEAM: 14 HOLIMES, 16 HOLIMES TEAM: 15 HOLIMES, 16 HOLIMES, 16 HOLIMES, 18 HOL	Y17LBSU 0128, LB V19 10 2nd V19 1	SU ::	2nd 1:03 1:03 1:03 1:05 1:07 1:07 1:07 1:07 1:07 1:07 1:07 1:07	LBS RC in the state of the st	SU by Iddho fg fg 1000000 6 fg fg 1000020	Ga use, N fga 7 0 2 4 5 1 1 0 0 1 0 2 1 2 2 1 2 2 1 4 2 2 0 0 2 1 4 2 2	Malib 3-ft 0 4 3 3 4 6 0 0 0 2 2 24 Half: 1 0 3 0 2 0	B # ca to the control of the contr	if. of 1 0 0 3 1 0 0 1 0 2 9 6 1 37.5 1 9 1 2 1 3 0 0 0	9 3 2 2 0 2 3 0 0 1 0 5 27 0 0.5% 0 0.5%	tot 10 3 2 5 1 2 3 1 0 2 0 7 3 6 1 1 1 1 1 1 1 1 1 1 1 1 1 1 1 1 1 1	pf 3 0 2 3 1 1 4 0 1 2 0 1 7 Gen	tp 17 10 9 13 16 9 0 0 0 6 2 82 56 18: 8: tp 5 7 2 9 2 8 2	1 0 9 1 5 1 2 0 0 0 19 8.6% 5.7% a 3 0 0 5 0 0 0	22422000211 1 6666 tx3003401	1 0 0 0 0 0 0 0 0 0 0 0 0 0 0 0 0 0 0 0	3 1 2 2 1 0 0 0 0 0 1 0 0 0 0 0 1 0 0 0 0	32 20 27 29 32 13 14 3 200 ALL ND9 mir 26 20 23 26 19 17
Bench points B Least FGBY 2 male and the series of the ser	1 17 LBSU 00128. LB V10 2 m. dt 10 10 10 10 10 10 10 10 10 10 10 10 10	SU 1-01 Fire: 2-0 of c g g g it 2-2 f f c g g	2nd 1:03 1:03 1:05 1:07 1:05 1:07 1:07 1:07 1:07 1:07 1:07 1:07 1:07	LBS DC total fga 13 5 5 9 10 2 2 0 1 3 0 5 0 4.4% total fga 6 9 3 10 3 5 5 2 7	6U by Idaho fg fg 530002100000 6 fg fg 100002002	Ga use, N fga 7 0 2 4 5 1 1 1 0 0 0 21 2nd I 2nd I 2nd I 4 2 0 0 0 2 1 4 4 2 0 3	Malib 3-ft 0 4 3 3 4 6 0 0 0 2 2 24 Half: 10 3 0 2	P # 0 tot fta 0 5 5 3 5 6 0 0 0 2 2 2 8 14-2 3 19-2 0 tot fta 0 2 0 4 0 2 0 5 0	of 1 0 0 3 1 0 0 0 1 0 0 2 9 0 3 3 6 1 3 7 .5 1 9 0 0 0 0 0 0 0 0 0 0 0 0 0 0 0 0 0 0	9 3 2 2 0 2 3 0 0 1 0 5 27 0 0.5% 0 0.5%	tot 103 251 231 02 0736 rebtot 1357 011 02	pf 3 0 2 3 1 1 4 0 1 2 0 17 Garm Garm ounce pf 2 3 4 4 3 3 2 2 0 2 2	tp 170 9 1316 9 0 0 0 6 2 82 528 8 tp 5 7 2 9 2 8 2 6 8	1 0 9 1 5 1 2 0 0 0 1 9 8.6% 5.7% a 3 0 0 0 1 0	22422000211 tb300340111	1 0 0 0 0 0 0 0 0 0 0 0 0 0 0 0 0 0 0 0	3 1 2 1 0 0 0 0 1 0 0 0 0 0 0 0 0 0 0 0 0	32 27 29 33 13 19 8 3 14 3 200 ALL NDS
Bench points B Lasst FGBY 2nd Largest lead B) BYU at 1 11/18/08 75 W15/18/08 75 W1	171LBSU 0128, LB V10128, LB V1012	SU 1-01 Fire: 2-0 of c g g g it 2-2 f f c g g	2nd 1:03 1:03 1:03 1:05 1:07 1:07 1:07 1:07 1:07 1:07 1:07 1:07	LBS RC in total 5 5 9 10 2 2 0 1 3 0 5 0 4.4% total 6 9 3 10 3 5 5 2	Idaho fg fg fg fg fg fg fg f	fga 7 0 2 4 5 1 1 0 0 0 21 2nd F 2nd F 2 0 0 2 2 1 4 2 0 0	Malib 3-ft 0 4 3 3 4 6 0 0 0 2 2 2 4 Half: Half: 1 0 3 0 2 0 4	## Cant fta 0 5 5 3 5 6 0 0 0 2 2 2 8 4 2 3 19 2 0 4 0 2 0 5	of 1 0 0 3 1 0 0 1 0 2 9 6 37.5 37.5 1 9 0 0 0 0	9 3 2 2 0 0 1 0 5 27 0 0 1 0 5 27 0 0 1 4 4 0 1 1 1 1 1 1 1 1 1 1 1 1 1 1	tot 10 3 2 5 1 2 3 1 0 2 0 7 3 6 1 1 0 1 1 0 1 1 0 1 1 0 1 1 1 0 1 1 1 1 0 1 1 1 1 1 1 1 1 1 1 1 1 1 1 1 1 1 1 1 1	pf 3 0 2 3 1 1 4 0 1 2 0 1 7 Genr Genr Genr Genr Genr Genr Genr Genr	tp 17 10 9 13 16 9 0 0 0 6 2 82 55 28 18: 57 2 9 2 8 2 6	1 0 9 1 5 1 2 0 0 0 1 9 8.69 5.79 a 3 0 0 5 0 0 1	22422000211 1 6666 to 3003401113	1 0 0 0 0 0 0 0 0 0 0 0 0 0 0 0 0 0 0 0	3 1 2 2 1 0 0 0 0 0 1 0 0 0 0 0 0 1 0 0 0 0	32 20 27 29 32 13 14 3 200 ALL ND9 mir 26 20 23 26 19 17 12 11
Bench points B Last FGBY 2nd Largest lead-8) BYU at I 11/18/08 72 WH B/W B ## Player 45 TAVERINA 45 MILES, Ch 46 MERRY, 46 MORE CO BOM MARTSO 30 HARTSO 30 HARTSO 30 HARTSO 30 HARTSO 30 HARTSO 40 HARTSO 40 HARTSO 40 HARTSO 40 HARTSO 40 HARTSO 51	Y 17 LBSU 00128. LB V 10 2 no. 00 128. LB V	SU 1-01 Fire: 2-0 of c g g g it 2-2 f f c g g	2nd 1:03 ston 1973355100020 26 743.71.4 fg231312113110	LBS ne Fie total 15 5 9 10 2 2 0 1 3 0 5 0 4.4% total 19 10 10 10 10 10 10 10 10 10 10 10 10 10	SU Idha fg fg 30002100000 6 fg fg 100002002000	Ga use, N fga 7 0 2 4 4 5 1 1 0 0 0 2 1 2 2 0 0 0 2 1 4 2 0 0 0 0 0 0 0 0 0 0 0 0 0 0 0 0 0 0	Malib 3-ft 0 4 3 3 4 6 0 0 0 2 2 2 4 Half:	Bu, Cast fta 0 5 5 3 5 6 0 0 0 2 2 2 8 4 2 3 4 5 5 0 0 0 0 0 0 0 0 0 0 0 0 0 0 0 0 0	of 1 0 0 3 1 0 0 1 0 0 2 9 3 6 3 7 .5 1 9 1 0 0 0 0 0 0 0 0 0 0 0 0 0 0 0 0 0	9 3 2 2 0 0 1 0 5 27 0 0 1 0 0 1 0 1 0 1 0 1 1 1 1 1 1 1 1	tot 10 3 2 5 1 2 3 1 0 2 0 7 36 rebt tot 1 3 5 7 0 1 1 0 2 1 2 1	pf 3	tp 170 9 136 2 82 5 16: 28: stp 5 7 2 9 2 8 2 6 8 2 2 0	1 0 9 1 5 1 2 0 0 0 0 1 9 8.69 5.79 a 3 0 0 5 0 0 0 1 0 0 0 0 0 0 0 0 0 0 0 0 0	22422000211 816 666 tb300340111320	1 0 0 0 0 0 0 0 0 0 0 0 0 0 0 0 0 0 0 0	3 1 2 2 1 0 0 0 0 0 0 0 0 0 0 0 0 0 0 0 0	32 20 27 29 32 13 14 3 200 ALL, NDS 17 12 11 12 11 12 11 13 13
Bench points B. sask FG8V 2nd Lass FG8V 2nd	171LBSU 60128. LB V10128. LB V101	SU J010 PT 1 1-20 PT 2-20 PT 2	2nd	LBS ne Fie total figer 13 5 5 9 10 2 2 0 1 3 0 5 0 4.4% total figer 6 9 3 10 3 5 5 2 7 2 1 0 5 3 9%	SU - Idha fg fg30002100000 6 fg fg100002002000 5	fga 7 0 2 4 5 1 1 1 0 0 0 2 1 1 4 2 1 2 1 2 1 4 2 0 3 3 0 0 0 1 4 2 2 1 2 1 4 2 1 2 1 4 2 1 4 2 1 4 2 1 4 2 1 4 2 1 4 2 1 4 2 1 4 2 1 4 2 1 4 2 1 4 2 1 4 2 1 4 2 1 4 2 1 4 2 1 4 2 1 4 2 1 4 2 1 4 2 1 4 2 1 4 2 1 4 2 1 4 2 1 4 2 1 4 2 1 4 2 1 4 2 1 4 2 1 4 2 1 4 2 1 4 2 1 4 2 1 4 2 1 4 2 1 4 2 1 4 2 1 4 2 1 4 2 1 4 2 1 4 2 1 4 2 1 4 2 1 4 2 1 4 2 1 4 2 1 4 2 1 4 2 1 4 2 1 4 2 1 4 2 1 4 2 1 4 2 1 4 2 1 4 2 1 4 2 1 4 2 1 4 2 1 4 2 1 4 2 1 4 2 1 4 2 1 4 2 1 4 2 1 4 2 1 4 2 1 4 2 1 4 2 1 4 2 1 4 2 1 4 2 1 4 2 1 4 2 1 4 2 1 4 2 1 4 2 1 4 2 1 4 2 1 4 2 1 4 2 1 4 2 1 4 2 1 4 2 1 4 2 1 4 2 1 4 2 1 4 2 1 4 2 1 4 2 1 4 2 1 4 2 1 4 2 1 4 2 1 4 2 1 4 2 1 4 2 1 4 2 1 4 2 1 4 2 1 4 2 1 4 2 1 4 2 1 4 2 1 4 2 1 4 2 1 4 2 1 4 2 1 4 2 1 4 2 1 4 2 1 4 2 1 4 2 1 4 2 1 4 2 1 4 2 1 4 2 1 4 2 1 4 2 1 4 2 1 4 2 1 4 2 1 4 2 1 4 2 1 4 2 1 4 2 1 4 2 1 4 2 1 4 2 1 4 2 1 4 2 1 4 2 1 4 2 1 4 2 1 4 2 1 4 2 1 4 2 1 4 2 1 4 2 1 4 2 1 4 2 1 4 2 1 4 2 1 4 2 1 4 2 1 4 2 1 4 2 1 4 2 1 4 2 1 4 2 1 4 2 1 4 2 1 4 2 1 4 2 1 4 2 1 4 2 1 4 2 1 4 2 1 4 2 1 4 2 1 4 2 1 4 2 1 4 2 1 4 2 1 4 2 1 4 2 1 4 2 1 4 2 1 4 2 1 4 2 1 4 2 1 4 2 1 4 2 1 4 2 1 4 2 1 4 2 1 4 2 1 4 2 1 4 2 1 4 2 1 4 2 1 4 2 1 4 2 1 4 2 1 4 2 1 4 2 1 4 2 1 4 2 1 4 2 1 4 2 1 4 2 1 4 2 1 4 2 1 4 2 1 4 2 1 4 2 1 4 2 1 4 2 1 4 2 1 4 2 1 4 2 1 4 2 1 4 2 1 4 2 1 4 2 1 4 2 1 4 2 1 4 2 1 4 2 1 4 2 1 4 2 1 4 2 1 4 2 1 4 2 1 4 2 1 4 2 1 4 2 1 4 2 1 4 2 1 4 2 1 4 2 1 4 2 1 4 2 1 4 2 1 4 2 1 4 2 1 4 2 1 4 2 1 4 2 1 4 2 1 4 2 1 4 2 1 4 2 1 4 2 1 4 2 1 4 2 1 4 2 1 4 2 1 4 2 1 4 2 1 4 2 1 4 2 1 4 2 1 4 2 1 4 2 1 4 2 1 4 2 1 4 2 1 4 2 1 4 2 1 4 2 1 4 2 1 4 2 1 4 2 1 4 2 1 4 2 1 4 2 1 4 2 1 4 2 1 4 2 1 4 2 1 4 2 1 4 2 1 4 2 1 4 2 1 4 2 1 4 2 1 4 2 1 4 2 1 4 2 1 4 2 1 4 2 1 4 2 1 4 2 1 4 2 1 4 2 1 4 2 1 4 2 1 4 2 1 4 2 1 4 2 1 4 2 1 4 2 1 4 2 1 4 2 1 4 2 1 4 2 1 4 2 1 4 2 1 4 2 1 4 2 1 4 2 1 4 2 1 4 2 1 4 2 1 4 2 1 4 2 1 4 2 1 4 2 1 4 2 1 4 2 1 4 2 1 4 2 1 4 2 1 4 2 1 4 2 1 4 2 1 4 2 1 4 2 1 4 2 1 4 2 1 4 2 1 4 2 1 4 2 1 4 2 1 4 2 1 4 2 1 4 2 1 4 2 1 4 2 1 4 2 1 4 2 1 4 2 1 4 2 1 4 2 1 4 2 1 4 2 1 4 2 1 4 2	Malib 3-ft 0 4 3 3 4 6 0 0 0 2 2 2 4 Half:	Bu, the 05535600022 28 442 339.2 the 020402050000 133-83	if. of 1 0 0 3 1 0 0 1 0 1 0 2 9 6 37.5 1 0 1 2 1 3 0 0 0 0 1 0 0 0 8 6 37.5	9 3 2 2 0 0 1 0 5 27 20 9 % % 0 1 1 0 0 1 1 1 2 1 16 2.3% %	tot 103 2 5 1 2 3 1 0 2 0 7 36 rebt tot 1 3 5 7 0 1 1 0 2 1 2 4	pf 3 0 2 3 1 1 4 0 1 2 0 1 7 Garm Garm Garm Garm Garm Garm Garm Garm	tp 170 9 1316 9 0 0 0 6 2 82 5 5 2 18 18 18 18 19 19 2 8 2 6 8 2 2 0 5 3 3 3 3 18 18 18 18 18 18 18 18 18 18 18 18 18	1 0 9 1 5 1 2 0 0 0 0 1 9 2 0 9 5 7 9 6 5 7 9 6 5 7 9 6 5 7 9 6 5 7 9 6 5 7 9 6 5 7 9 6 5 7 9 6 5 7 9 6 5 7 9 6 5 7 9 6 5 7 9 6 7 9 6 7 9 9 9 9 9 9 9 9 9 9 9 9 9	22422000211 16666 tx300340111320 1666	1 0 0 0 0 0 0 0 0 0 0 0 0 0 0 0 0 0 0 0	3 1 2 2 1 0 0 0 0 0 0 0 0 0 0 0 0 0 0 0 0	32 20 27 29 32 13 14 3 200 ALL ND9 mir 26 20 23 19 11 11 11 11 11 11 11 11 11 11 11 11
Bench points B Last FG8Y 2nd Largest lead 8) BYU at I 11/18/08 7:1 11/18/08 7:1 11/18/08 7:1 11/18/08 7:1 11/18/08 7:1 11/18/08 7:1 11/18/08 7:1 11/18/08 7:1 11/18/08 7:1 11/18/08 7:1 11/18/08 7:1 11/18/08 7:1 11/18/08 7:1 11/18/08 7:1 11/18/08 7:1 11/18/08 7:1 11/18/08 7:1 11/18/08 7:1 11/18/08 7:1 11/18/08 7:1 11/18/08 7:1 11/18/08 7:1 11/18/08 7:1 11/18/08 7:1 11/18/08 7:1 11/18/08 7:1 11/18/08 7:1 11/18/08 7:1 11/18/08 7:1 11/18/08 7:1 11/18/08 7:1 11/18/08 7:1 11/18/08 7:1 11/18/08 7:1 11/18/08 7:1 11/18/08 7:1 11/18/08 7:1 11/18/08 7:1 11/18/08 7:1 11/18/08 7:1 11/18/08 7:1 11/18/08 7:1 11/18/08 7:1 11/18/08 7:1 11/18/08 7:1 11/18/08 7:1 11/18/08 7:1 11/18/08 7:1 11/18/08 7:1 11/18/08 7:1 11/18/08 7:1 11/18/08 7:1 11/18/08 7:1 11/18/08 7:1 11/18/08 7:1 11/18/08 7:1 11/18/08 7:1 11/18/08 7:1 11/18/08 7:1 11/18/08 7:1 11/18/08 7:1 11/18/08 7:1 11/18/08 7:1 11/18/08 7:1 11/18/08 7:1 11/18/08 7:1 11/18/08 7:1 11/18/08 7:1 11/18/08 7:1 11/18/08 7:1 18/18/08 7:1 18/18/08 7:1 18/18/08 7:1 18/18/08 7:1 18/18/08 7:1 18/18/08 7:1 18/18/08 7:1 18/18/08 7:1 18/18/08 7:1 18/18/08 7:1 18/18/08 7:1 18/18/08 7:1 18/18/08 7:1 18/18/08 7:1 18/18/08 7:1 18/18/08 7:1 18/18/08 7:1 18/18/08 7:1 18/18/08 7:1 18/18/08 7:1 18/18/08 7:1 18/18/08 7:1 18/18/08 7:1 18/18/08 7:1 18/18/08 7:1 18/18/08 7:1 18/18/08 7:1 18/18/08 7:1 18/18/08 7:1 18/18/08 7:1 18/18/08 7:1 18/18/08 7:1 18/18/08 7:1 18/18/08 7:1 18/18/08 7:1 18/18/08 7:1 18/18/08 7:1 18/18/08 7:1 18/18/08 7:1 18/18/08 7:1 18/18/08 7:1 18/18/08 7:1 18/18/08 7:1 18/18/08 7:1 18/18/08 7:1 18/18/08 7:1 18/18/08 7:1 18/18/08 7:1 18/18/08 7:1 18/18/08 7:1 18/18/08 7:1 18/18/08 7:1 18/18/08 7:1 18/18/08 7:1 18/18/08 7:1 18/18/08 7:1 18/18/08 7:1 18/18/08 7:1 18/18/08 7:1 18/18/08 7:1 18/18/08 7:1 18/18/08 7:1 18/18/08 7:1 18/18/08 7:1 18/18/08 7:1 18/18/08 7:1 18/18/08 7:1 18/18/08 7:1 18/18/08 7:1 18/18/08 7:1 18/18/08 7:1 18/18/08 7:1 18/18/08 7:1 18/18/08 7:1 18/18/08 7:1 18/18/08 7:1 18/18/08 7:1 18/18/08 7:1 18/18/08 7:1 18/18/08 7:1 18/18/08 7:1 18/18/08 7:1 18/18/08 7:1 18	V17LBSU 00128, LB V10128, LB V101	SU J-010 Printer 20 of c g g g g g t t 2-26 3 2 5 2 5 2 5 2 5 2 5 2 5 2 5 2 5 2 5 2	2nd	LBS ne Fie total 5591220130 50 4.4% total 69310 35527210 53 9% will, Ch	Idiha	Ga use, N fga 7 7 0 2 4 5 1 1 0 0 0 2 1 2 2 0 0 0 0 2 1 4 4 2 0 0 0 0 0 1 4 4 2 0 0 0 0 0 1 4 2 2 0 0 0 0 0 1 4 2 2 0 0 1 4 2 2 0 0 1 4 2 2 0 0 1 4 2 2 0 0 1 4 2 2 0 0 1 4 2 2 0 0 1 4 2 2 0 0 1 4 2 2 0 0 1 4 2 2 0 0 1 4 2 2 0 0 1 4 2 2 0 0 1 4 2 2 0 0 1 4 2 2 0 0 1 4 2 2 0 0 1 4 2 2 0 0 1 4 2 2 0 0 1 4 2 2 0 0 1 4 2 2 0 0 1 4 2 2 0 0 1 4 2 2 0 0 1 4 2 2 0 0 1 4 2 2 0 0 1 4 2 2 0 0 0 0 0 1 4 2 2 0 0 0 0 0 1 4 2 2 0 0 0 0 0 0 1 4 2 2 0 0 0 0 0 0 0 0 0 0 0 0 0 0 0 0 0	Malib 31 10 4 3 3 4 6 0 0 0 2 2 2 4 4 4 4 4 4 4 4 4 4 4 4 4 4	B. , Ca the Control of the Control	if. of 1 0 0 3 1 0 0 1 0 1 0 2 9 6 37.5 1 0 1 2 1 3 0 0 0 0 1 0 0 0 8 6 37.5	9 3 2 2 0 0 1 0 5 27 20 9 % % 0 1 1 0 0 1 1 1 2 1 16 2.3% %	tot 103 2 5 1 2 3 1 0 2 0 7 36 rebt tot 1 3 5 7 0 1 1 0 2 1 2 4	pf 3 0 2 3 1 1 4 0 1 2 0 1 7 Garm Garm Garm Garm Garm Garm Garm Garm	tp 170 9 1316 9 0 0 0 6 2 82 52 28 28 25 7 29 28 26 8 2 2 0 5 3 3 3 1 e 3	1 0 9 1 5 1 2 0 0 0 0 1 9 2 0 9 5 7 9 6 5 7 9 6 5 7 9 6 5 7 9 6 5 7 9 6 5 7 9 6 5 7 9 6 5 7 9 6 5 7 9 6 5 7 9 6 5 7 9 6 5 7 9 6 7 9 6 7 9 9 9 9 9 9 9 9 9 9 9 9 9	22422000211 16666 tx300340111320 1666	1 0 0 0 0 0 0 1 0 0 0 0 0 0 0 0 0 0 0 0	3 1 2 2 1 0 0 0 0 0 0 0 0 0 0 0 0 0 0 0 0	32 20 27 29 32 13 14 3 200 ALL ND9 mir 26 20 23 19 11 11 11 11 11 11 11 11 11 11 11 11
Bench points B Last FG8Y 2nd Largest lead 8) BYU at I 11/18/08 7.4 111/18/08 7.5 111/18/08 7.5 111/18/08 7.5 111/18/08 7.5 111/18/08 7.5 111/18/08 7.5 111/18/08 7.5 111/18/08 7.5 111/18/08 7.5 111/18/08 7.5 111/18/08 7.5 111/18/08 7.5 111/18/08 7.5 111/18/08 7.5 111/18/08 7.5 111/18/08 7.5 111/18/08 7.5 111/18/08 7.5 111/18/08 7.5 111/18/08 7.5 111/18/08 7.5 111/18/08 7.5 111/18/08 7.5 111/18/08 7.5 111/18/08 7.5 111/18/08 7.5 111/18/08 7.5 111/18/08 7.5 111/18/08 7.5 111/18/08 7.5 111/18/08 7.5 111/18/08 7.5 111/18/08 7.5 111/18/08 7.5 111/18/08 7.5 111/18/08 7.5 111/18/08 7.5 111/18/08 7.5 111/18/08 7.5 111/18/08 7.5 111/18/08 7.5 111/18/08 7.5 111/18/08 7.5 111/18/08 7.5 111/18/08 7.5 111/18/08 7.5 111/18/08 7.5 111/18/08 7.5 111/18/08 7.5 111/18/08 7.5 111/18/08 7.5 111/18/08 7.5 111/18/08 7.5 111/18/08 7.5 111/18/08 7.5 111/18/08 7.5 111/18/08 7.5 111/18/08 7.5 111/18/08 7.5 111/18/08 7.5 111/18/08 7.5 111/18/08 7.5 111/18/08 7.5 111/18/08 7.5 111/18/08 7.5 111/18/08 7.5 111/18/08 7.5 111/18/08 7.5 111/18/08 7.5 111/18/08 7.5 111/18/08 7.5 111/18/08 7.5 111/18/08 7.5 111/18/08 7.5 111/18/08 7.5 111/18/08 7.5 111/18/08 7.5 111/18/08 7.5 111/18/08 7.5 111/18/08 7.5 111/18/08 7.5 111/18/08 7.5 111/18/08 7.5 111/18/08 7.5 111/18/08 7.5 111/18/08 7.5 111/18/08 7.5 111/18/08 7.5 111/18/08 7.5 111/18/08 7.5 111/18/08 7.5 111/18/08 7.5 111/18/08 7.5 111/18/08 7.5 111/18/08 7.5 111/18/08 7.5 111/18/08 7.5 111/18/08 7.5 111/18/08 7.5 111/18/08 7.5 111/18/08 7.5 111/18/08 7.5 111/18/08 7.5 111/18/08 7.5 111/18/08 7.5 111/18/08 7.5 111/18/08 7.5 111/18/08 7.5 111/18/08 7.5 111/18/08 7.5 111/18/08 7.5 111/18/08 7.5 111/18/08 7.5 111/18/08 7.5 111/18/08 7.5 111/18/08 7.5 111/18/08 7.5 111/18/08 7.5 111/18/08 7.5 111/18/08 7.5 111/18/08 7.5 111/18/08 7.5 111/18/08 7.5 111/18/08 7.5 111/18/08 7.5 111/18/08 7.5 111/18/08 7.5 111/18/08 7.5 111/18/08 7.5 111/18/08 7.5 111/18/08 7.5 111/18/08 7.	171LBSU 60128, LB V10128, LB V101	SU 1-01 Fireter 2-0 If c g g g g It 2-13-77 1-2 Ff c c g g g	2nd 3333300000000000000000000000000000000	LBS ne Fie tot: 159 10 22 01 3 0 0 14.4% tot: 169 13 5 5 9 10 22 01 3 0 0 14.4% tot: 169 16 9 3 10 3 5 5 2 7 2 1 0 15 3 9% HI, Ch	- Multi-	fga 7 7 0 2 4 5 1 1 0 0 0 2 1 1 4 2 0 0 3 0 0 0 1 4 2 2 0 1 4 2 1 2 1 2 1 4 2 1 2 1 4 2 1 2 1 4 2 1 2 1	Malib 31 10 4 3 3 4 6 0 0 0 2 2 2 4 4 4 4 4 4 4 4 4 4 4 4 4 4	B. , Ca the Control of the Control	if. of 1 0 0 3 1 0 0 1 0 1 0 2 9 6 37.5 1 0 1 2 1 3 0 0 0 0 1 0 0 0 8 6 37.5	9 3 2 2 0 0 1 0 5 27 20 9 % % 0 1 1 0 0 1 1 1 2 1 16 2.3% %	tot 103 2 5 1 2 3 1 0 2 0 7 36 rebt tot 1 3 5 7 0 1 1 0 2 1 2 4	pf 3 0 2 3 1 1 4 0 1 2 0 1 7 Garm Garm Garm Garm Garm Garm Garm Garm	tp 170 9 1316 9 0 0 0 6 2 82 5 5 2 18 18 18 18 19 19 2 8 2 6 8 2 2 0 5 3 3 3 3 18 18 18 18 18 18 18 18 18 18 18 18 18	1 0 9 1 5 1 2 0 0 0 0 1 9 2 0 9 5 7 9 6 5 7 9 6 5 7 9 6 5 7 9 6 5 7 9 6 5 7 9 6 5 7 9 6 5 7 9 6 5 7 9 6 5 7 9 6 5 7 9 6 5 7 9 6 7 9 6 7 9 9 9 9 9 9 9 9 9 9 9 9 9	22422000211 16666 tx300340111320 1666	1 0 0 0 0 0 0 0 0 0 0 0 0 0 0 0 0 0 0 0	3 1 2 2 1 0 0 0 0 0 0 0 0 0 0 0 0 0 0 0 0	32 20 27 29 32 13 14 3 200 ALL ND9 mir 26 20 23 19 11 11 11 11 11 11 11 11 11 11 11 11
Bench points B. Last FGBY 2nd Largest lead BY U at 1 11/18/2087 (WISTORIAN PROPERTY OF THE PRO	171LBSU 10128. LB V10128. LB V101	SU J-010 Printer 20 of c g g g g g t t 2-26 3 2 5 2 5 2 5 2 5 2 5 2 5 2 5 2 5 2 5 2	2nd	LBS ne Fie total 5591220130 50 4.4% total 69310 35527210 53 9% will, Ch	- Multi-	Ga use, N fga 7 7 0 2 4 5 1 1 0 0 0 2 1 2 2 0 0 0 0 2 1 4 4 2 0 0 0 0 0 1 4 4 2 0 0 0 0 0 1 4 2 2 0 0 0 0 0 1 4 2 2 0 0 1 4 2 2 0 0 1 4 2 2 0 0 1 4 2 2 0 0 1 4 2 2 0 0 1 4 2 2 0 0 1 4 2 2 0 0 1 4 2 2 0 0 1 4 2 2 0 0 1 4 2 2 0 0 1 4 2 2 0 0 1 4 2 2 0 0 1 4 2 2 0 0 1 4 2 2 0 0 1 4 2 2 0 0 1 4 2 2 0 0 1 4 2 2 0 0 1 4 2 2 0 0 1 4 2 2 0 0 1 4 2 2 0 0 1 4 2 2 0 0 1 4 2 2 0 0 1 4 2 2 0 0 0 0 0 1 4 2 2 0 0 0 0 0 1 4 2 2 0 0 0 0 0 0 1 4 2 2 0 0 0 0 0 0 0 0 0 0 0 0 0 0 0 0 0	Malib 31 10 4 3 3 4 6 0 0 0 2 2 2 4 4 4 4 4 4 4 4 4 4 4 4 4 4	B. , Ca the Control of the Control	if. of 1 0 0 3 1 0 0 1 0 1 0 2 9 6 37.5 1 0 1 2 1 3 0 0 0 0 1 0 0 0 8 6 37.5	9 3 2 2 0 0 1 0 5 27 20 9 % % 0 1 1 0 0 1 1 1 2 1 16 2.3% %	tot 103 2 5 1 2 3 1 0 2 0 7 36 rebt tot 1 3 5 7 0 1 1 0 2 1 2 4	pf 3 0 2 3 1 1 4 0 1 2 0 1 7 Garm Garm Garm Garm Garm Garm Garm Garm	tp 170 9 1316 9 0 0 0 6 2 82 5 5 2 18 18 18 18 19 19 2 8 2 6 8 2 2 0 5 3 3 3 3 18 18 18 18 18 18 18 18 18 18 18 18 18	1 0 9 1 5 1 2 0 0 0 0 1 9 2 0 9 5 7 9 6 5 7 9 6 5 7 9 6 5 7 9 6 5 7 9 6 5 7 9 6 5 7 9 6 5 7 9 6 5 7 9 6 5 7 9 6 5 7 9 6 5 7 9 6 7 9 7 9 7 9 7 9 7 9 7 9 7 9 7 9 7	22422000211 16666 tx300340111320 1666	1 0 0 0 0 0 0 0 0 0 0 0 0 0 0 0 0 0 0 0	3 1 2 2 1 0 0 0 0 0 0 0 0 0 0 0 0 0 0 0 0	32 20 27 29 32 13 14 3 200 ALL ND9 mir 26 20 23 19 11 11 11 11 11 11 11 11 11 11 11 11

