

BRIGHAM YOUNG FOOTBALL

BYU Athletic Communications • 30 SFH • Provo, UT • (801) 422-8948 • Fax: (801) 422-0633 • www.byucougars.com Football Contact Info. • Jeff Reynolds • jeff_reynolds@byu.edu • (801) 372-2080 • Asst. Football Contact • Joel Mitchell • mvolleyball_sid@byu.edu • (801) 422-8999



2007 SCHEDULE

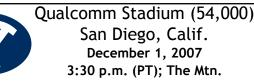
Date	Opponent	Time/Results
Sept.1	ARIZONA	W, 20-7
Sept. 8	at UCLA	L, 27-17
Sept. 15	at Tulsa	L, 55-47
Sept. 22	AIR FORCE	W, 31-6
Sept. 29	at New Mexico	
Oct. 13	at UNLV	W, 24-14
Oct. 20	EASTERN WASHINGTON	W, 42-7
Nov. 3	COLORADO STATE	W, 35-16
Nov. 8	TCU	W, 27-22
Nov. 17	at Wyoming	W, 35-10
Nov. 24	UTAH	W, 17-10
Dec. 1	at San Diego State	:30 p.m. (MTN)

2007 QUICK FACTS

Location:	Provo, Utah
	Oct. 15, 1875
Elevation:	
Enrollment:	
Nickname:	Cougars
	Cosmo
Colors:	Dark Blue and White
	LaVell Edwards Stadium (64,045)
Surface:	Natural Grass
	Mountain West Conference
	Dr. Cecil O. Samuelson
Athletics Director:	
Head Coach:	Bronco Mendenhall (Oregon State, '88)
Seasons:	Entering Third
Seasons at BYU:	Entering Third
Record at BYU:	
	1st
All-time Road Record:	
	20-19-1 (.513)
	45-20-0 (.692)
All-time MWC Home Record: .	
	190-61 (.757)
	pansion):
	g in 2000): 30-13 (.698)
	2006, Pioneer Las Vegas Bowl
0	
	ng/Lost:
	ing/Lost: 27/11
0	
	st:
Detensive Starters Returning/Lo	ost:



No. 19 BYU (9-2, 7-0) at San Diego State (4-7, 3-4)





GAME INFORMATION

KICKOFF:	
	San Diego, Calif.; Qualcomm Stadium (54,000)
TELEVISION:	
RADIO (Local):	KSL-Radio; 1160 AM and 102.7 FM
	(Greg Wrubell, Marc Lyons and Nate Meikle)
INTERNET WEBCAST:	http://www.byucougars.com
THE SERIES:	BYU leads 23-7-1
IN SAN DIEGO:	BYU leads 9-5-1
LAST MEETING:	BYU won, 47-17, at LaVell Edwards Stadium

REGULAR SEASON ENDS IN SAN DIEGO

No. 19 BYU (9-2, 6-0) travels to San Diego, Calif., to face San Diego State (4-7, 3-4) in a game that was originally to take place last October. However, emergency action surrounding the Southern California wildfires forced the postponement of the game to this Saturday, Dec. 1. Having secured the Mountain West Conference Championship outright last week against Utah, the Cougars hope to wrap up their second consecutive undefeated season against the MWC when they face the Aztecs at 3:30 p.m. (PT). BYU has won an MWC record 15 straight league games, dating back to a 31-17 road victory over No. 15 TCU last season. It is the longest conference win streak for the Cougars since winning 25 straight from November 20, 1982 to October 19, 1985. Head coach Bronco Mendenhall is 1-1 against SDSU since taking the reins of the BYU football program. San Diego State has lost its last two games by an average of 22 points per game.

THE BYU-SDSU SERIES



Saturday's contest will be the 32nd all-time between BYU and San Diego State. The Cougars have won five of the last six games against SDSU, including a 47-17 victory last season at LaVell Edwards Stadium. In the series that dates back to 1947, BYU enjoyed its longest winning streak against San Diego State from 1976-85 when it defeated the Aztecs nine straight times. Since the 1985 season the Cougars have not won more than five consecutive games against SDSU, while

the Aztecs have never beaten BYU twice in a row. The two teams played to a 52-all tie in 1991, the only draw in the history of the series.

A LOOK BACK: BYU 17, UTAH 10



Reminiscent of its' last-second victory against Utah (8-4, 5-3) in the 2006 season, No. 19 BYU (9-2, 7-0) defeated its archrival on a final drive to take a 17-10 win Saturday in front of a sellout crowd at LaVell Edwards Stadium. With the win the Cougars became the outright Mountain West Conference Champions for the second season in a row. Defeating Utah marks the first time since the 2000-2001 seasons that the Cougars have recorded back-to-back wins over their in-state

rivals. It also marks their first win against Utah in Provo since 2001. BYU has now won its last eight games as well as its last 15 conference games. Freshman running back Harvey Unga surpassed 1,000 yards on the season after rushing for 144 yards on 23 carries again the Utes, becoming the first freshman at BYU to reach the mark. Sophomore receiver Austin Collie caught five balls for 126 yards, including a game-saving 49-yard reception on the Cougars' final drive. Following the game, the Cougars were awarded the MWC Championship trophy.

BROADCAST INFORMATION



Saturday's game will be broadcast live to a regional television audience on The Mtn. It will be the last of six broadcasts on the network for BYU this season.



Page 2 • BYU Football 2007

SETTING THE GAME: NO. 19 BYU at SAN DIEGO STATE

Date	Saturday, Dec. 1, 2007
Game Time	3:30 p.m. (PT)
Location	San Diego, Calif.
Stadium	Qualcomm Stadium (54,000)
Home Team	San Diego State
Head Coach.	Chuck Long
Career Record	
2006 Record	
Visiting Team	BYU
Head Coach	Bronco Mendenhall
Career Record	
2006 Record	
Overall Series	BYU leads 23-7-1
Television	the Mtn.
Radio	KSL, 102.7 FM, 1160 AM

2007 OPPONENT CAPSULE: SAN DIEGO STATE

Date	Opponent	Result
Sept. 8	at Washington State	
Sept. 15	at Arizona State	L 34-13
Sept. 22	Portland State	W 52-17
Sept. 29	Cincinatti	L 52-23
Oct. 6	at Colorado State	W 24-20
Oct. 13	at Utah	
Oct. 20	New Mexico	L 20-17
Nov. 3	Wyoming	W 27-24
Nov. 10	at UNLV	W 38-30
Nov. 17	at Air Force	L 55-23
Nov. 24	TCU	
Dec. 1	BYU	

WHAT THE GAME MEANS

A win against San Diego State would give the Cougars their second straight 10-win season, including their ninth straight victory overall. BYU has recorded 11 total 10-win seasons in its history.

A victory would also give the Cougars their second straight perfect 8-0 league season, extending the team's MWC record win streak to 16 straight to mark the longest conference win streak for the Cougars since winning 16 straight from Nov. 15, 1983 to Oct. 19, 1985. That 16-game streak was actually part of a school-record, 25-game league win streak that dated from Oct. 2, 1982 until Oct. 19, 1985.

A loss against SDSU at Qualcomm Stadium would put an end to those conference streak and would mark BYU's second straight loss in San Diego.

BOWL ELIGIBLE

With a win against Colorado State, the Cougars picked up their sixth win of the season and have qualified to participate in their third straight bowl game for the first time since the 1994 season. BYU has not played in three straight bowl games since playing in the 1992 Aloha Bowl, the 1993 Holiday Bowl and the 1994 Copper Bowl. From 1978 through 1994, the Cougars participated in a school record 17 straight bowl games.

A WIN'S A WIN

BYU's 17-10 win over Utah marked the fewest points the Cougars have scored in a winning effort since beating New Mexico 10-7 on September 13, 2003.

SIX STRAIGHT SELLOUTS

The Utah game marked the sixth consecutive sell-out at La Vell Edwards Stadium and the first time since the 1991 season the Cougars have had six sellouts during the same season. BYU also posted a perfect record of 6-0 during the 1991 campaign. Since 1999, the Cougars are 12-4 in games with a sell-out crowd. The BYU-Utah game is sold out, marking the sixth straight sellout at Edwards Stadium.

COMPARE THE STATS

	BYU	SDSU
Scoring	326	274
Points Per Game		24.9
First Downs		196
Rushing Yardage		1179
Average Per Game		107.2
Rushing TDs		17
Passing Yardage		2984
Comp-Att-Int	260-442-12	237-403-8
Average Per Game		271.3
Passing TDs	21	15
Total Offense		4163
Total Plays		736
Average Per Game		378.5
Kick Returns: #-Yards		57-1195
Punt Returns: #-Yards	22-153	13-139
Int Returns: #-Yards	14-217	15-207
Kick Return Average		21
Punt Return Average	7	10.7
Int Return Average		13.8
Fumbles-Lost		13-7
Penalties-Yards	82-692	65-539
Punts-Yards	53-2156	70-3076
Time of Possession/Game		27:23
3rd-Down Conversions	77/172	61/166
4th-Down Conversions	11/16	8/13
Sacks By-Yards	27-186	14-93
Touchdowns	43	35
Field Goals-Attempts	9-14	11-13
PAT-Attempts		31-33
Total Home Attendance		139,164
Avg. Attendance Per Game	64,497	27,833

ROAD WARRIORS

While BYU has posted an impressive 12-game home win streak, the Cougars have been equally impressive on the road. BYU has won 8 of its last 10 road games, including four straight road games this season. With a 35-10 victory at Wyoming, the Cougars extended its MWC road win streak to 10 straight games, dating back to the 2005 season. The Cougars will close out the regular season on the road at SDSU.

LOOKING TO THE FUTURE

Following is a list of BYU's future non-conference schedules:

2008: Nevada, at Washington, UCLA, at Utah State 2009: at Arizona State, Florida State, Utah State 2010: Washington, at Florida State, at Utah State 2011: at Washington, at Army, Arizona State, Utah State 2012: Army, Washington, Utah State

OFF TO A QUICK START

For the first time since the 2004 season when BYU edged Notre Dame, 20-17, at LaVell Edwards Stadium, the Cougars won its season opener, 20-7, against Arizona. The Cougars lost at home to Boston College to start the 2005 campaign before dropping a 16-13 decision to Arizona on a last-second field goal to start the 2006 season. BYU won four straight season-openers from 2001-2004. Overall, the Cougars have won five of their last six home-openers. Bronco Mendenhall is 1-2 in season-opening games, including a mark of 1-1 in Provo.

COUGARS CONTINUE TO WIN

With a 17-10 victory over Utah, the Cougars have won 19 of their last 21 games, dating back to last season. BYU is currently on an eight-game win streak that includes a 25-point win on the road at Wyoming, a win over TCU, a 19-pont victory over CSU, a 35-point victory over Eastern Washington, a 25-point win over Air Force, and road wins over New Mexico and UNLV. BYU holds the nation's second longest win streak.



Page 3 • BYU Football 2007

RETIRING No. 14



Two of college football's all-time greatest quarterbacks, Gifford Nielsen and Ty Detmer, were honored together on Saturday, Sept. 1 at LaVell Edwards Stadium. The No. 14 jersey, worn by both Nielsen and Detmer, was retired during halftime of the Cougars' seasonopener against Arizona.

Throughout the history of BYU

football, dating back to 1922, only three jerseys have ever been retired. Eldon "The Phantom" Fortie's No. 40 jersey, along with Marion Probert's No. 81 jersey and Steve Young's No. 8 jersey all hang from the pressbox at Edwards Stadium.

Nielsen, a member of the College Football Hall of Fame and recipient of the prestigious NCAA Silver Anniversary Award, passed for over 5,800 yards and collected 55 touchdowns throughout his career. Earning All-America honors in 1976, Nielsen led the NCAA in touchdown completions, ranked second in total offense and helped the Cougars to their first-ever national ranking. After what appeared to be a career-ending injury during his senior season, Nielsen went on to play six years for the Houston Oilers and remains the last quarterback to lead the team to the AFC finals. Nielsen and his wife, Wendy, are the parents of six children and reside in Houston.

Detmer, the winner of the 1990 Heisman Trophy, set nearly every passing record ever imagined during his time in Provo. A two-time Davey O'Brien Award winner, Detmer set 62 records during his career at BYU, including the NCAA record for career passing yards with 15,031. He was a consensus All-American in 1990 as the nation's leading passer and earned his second consensus All-American title in 1991 after leading the nation in total offense. He still holds the NCAA record for career touchdown completions with 121. Detmer played 14 seasons in the NFL and currently resides with his wife, Kim, and four daughters in Austin, Texas.

A BYU COACHING FIRST

With a 35-16 win over Colorado State, the Cougars picked up their sixth win of the season, qualifying for their third straight bowl game. BYU head coach Bronco Mendenhall became the first coach in BYU history to qualify for three straight bowl games in his first three years. Mendenhall currently ranks second behind LaVell Edwards with the most post-season appearances in BYU football history.

Coach	Bowl Games
LaVell Edwards (1972-2000)	22
Bronco Mendenhall (2005-present)	
Gary Crowton (2001-2004)	1

NO PLACE LIKE HOME TO START THE SEASON

Dating back to the Cougars first season in 1922, BYU has posted a record of 29-11-1 when opening the season in Provo -- that's a winning percentage of 72 percent! In overall home-openers, the Cougars are 52-29-1 (64 percent) since 1922. Interestingly, BYU's longest home-opening win streak covers 10 seasons, dating from 1930 through 1939. Since 1998, the Cougars have posted a record of 8-2 (.777) in home-opening games.

RUSHING DOMINANCE

Entering Saturday's game against San Diego State, the Cougars own a record of 239-40-1when rushing for 100 (or more) yards since the 1972 season. The Tulsa game marked only the fifth time since 1991 that the Cougars had gained over 150 yards rushing in a game and lost. (BYU is 76-5 since 1991 when rushing for 150 or more yards.) During the Bronco Mendenhall era, the Cougars are 22-3 when rushing for 100 or more yards and 14-2 when rushing for 200 or more yards.

THE 200-YARD MARK

After racking up 221 yards rushing against Eastern Washington, BYU has won 59 straight games when rushing for 200 or more yards in a game, dating back to the 1985 season. The Cougars' last loss when rushing for 200 or more yards in a game came on October 26, 1985 (vs. UTEP).

SEASON TICKET HOLDERS ARE FULLY INVESTED

BYU has sold over 53,500 season tickets for the 2007 season -- that's an increase of 7,900 over last year's total of 45,600. Interestingly, nearly 84 percent of the Edwards Stadium capacity will be occupied by season-ticket holders during the season.

TALE OF THE TAPE

BYU's starting five offensive linemen weigh in at an average 318.4 pounds and average 6-feet-5. The front five will be going up against a San Diego State defensive front that measures an average 6-feet-3, 261 pounds. Defensively, the Cougars' front three average 6-feet-3, 267 pounds, while the Aztecs' offensive line tips the scales at an average 6-feet-3, 296 pounds per man.

COLLEGE FOOTBALL HALL OF FAME



Currently BYU has four former players and a head coach enshrined in the College Football Hall of Fame, located in South Bend, Ind. Legendary coach LaVell Edwards was inducted in 2004 after serving 29 seasons as head coach, posting an amazing record of 257-101-3. Steve Young was inducted in 2001 with Jim McMahon, Marc Wilson and Gifford Neilsen earning Hall of Fame status in 1998, 1996 and 1994, respectively. With a long

history of successful quarterbacks making their way to the College Football Hall of Fame, it seems only a matter of time before Heisman Trophy winner Ty Detmer receives an invitation to South Bend. BYU has produced more than just top-ranked quarterbacks over the years. Defensive lineman Jason Buck, offensive lineman Mo Elewonibi, offensive lineman Nick Eyre, running back Eldon Fortie, defensive back Kyle Morrell, punter Pat Thompson and tight ends Chris Smith and Gordon Hudson are also candidates for the Hall of Fame.

FOLLOWING A BOWL VICTORY...

In seasons following a BYU bowl victory, the Cougars have compiled a combined record of 75-23 (.765), averaging 9.4 wins per season. Of BYU's seven previous post-bowl victory teams, all but two teams have returned to a bowl game the following season.

Year	Bowl - Result	Following Season Record	Bowl
1980	Holiday (Defeated SMU)	11-2 (1981)	1981 (Holiday)
1981	Holiday (Defeated Washington S	t.) 8-4 (1982)	1982 (Holiday)
1983	Holiday (Defeated Missouri)		1984 (Holiday)
1984	Holiday (Defeated Michigan)	11-3 (1985)	1985 (Citrus)
1988	Freedom (Defeated Colorado)	10-3 (1989)	1989 (Holiday)
1994	Copper (Defeated Oklahoma)		None
1996	Cotton (Defeated Kansas State)		None
2006	Las Vegas (Defeated Oregon)		???

BYU BY THE RECORDS

All-time Record:	482-369-26 (.564) - 877 total games
All-time Home Record:	
All-time Road Record:	
All-time Neutral Record:	
All-time MWC Record:	45-20-0 (.692) - 65 total games
All-time MWC Home Record:	22-11 (.667) - 33 total games
All-time MWC Road Record:	
Bowl Record:	8-16-1 - 24 total games

"FAN"TASTIC FANS

Over 350,000 (363,146) fans attended six different home games at Edwards Stadium during the 2006 season, averaging 60,542 fans per game. BYU finished ranked fourth overall in the west behind USC (91,480), UCLA (64,955), California (64,318). BYU has annually been the top school in average attendance for teams from conferences that do not receive automatic BCS bowl bids. BYU has led the MWC in home attendance in all eight years of the league's existence. In fact, Edwards Stadium has been the site of the league's all-time top-10 crowds. Through five home games, the Cougars are averaging 64,446 fans per game -- that's 101% of the stadium's 64,045 capacity. All totaled, 6,691,319 fans have attended games at Edwards Stadium since 1990, averaging 63,126 fans per game.



Page 4 • BYU Football 2007

HOMELAND SECURITY

The victory over Utah ran BYU's consecutive home winning streak to 12 games, dating back to last season. Over that span, the Cougars have beaten their opponents by an average of 26.3 points per game. During that stretch, BYU is allowing just 11.2 points per game. The Cougars have allowed seven points or less in six of the last 12 home games. In six home games this season, the Cougars have outscored opponents by an average 17.3 points per game and have allowed just 11.3 points per game. BYU's current win streak is the longest since posting a 17-game home win streak from Oct. 7, 1989 to Nov. 23, 1991.

2007 Home Field Domination

Opponent	Points Allowed	Points Scored	Margin
Arizona	7	20	+13
Air Force	6	31	+25
Eastern Washington	7	42	+35
Colorado State	16	35	+19
TCU	22	27	+5
Utah	10	17	+7

EDWARDS STADIUM

LaVell Edwards Stadium, with its 64,045-seat capacity, is home to BYU football. Originally Cougar Stadium, it was built in 1964 and seated 45,000. It was expanded in 1982 to seat 65,000 in permanent seats.

All-Time Stadium Record: 190-61 (.757) Stadium Record (since 1982 expansion): 121-39 (.756) Stadium Record (since renaming in 2000): 30-13 (.698) Current Streak: W12 (2006-2007) Last Six Home Games: 6-0 (1.000) - 2006-2007 Last 12 Home Games: 12-0 (1.000) - 2006-2007 Last 18 Home Games: 15-3 (.833) - 2005-2007 Last 24 Home Games: 18-6 (.750) - 2004-2007

NO PLACE LIKE HOME

A 17-10 victory over Utah marked the 12th straight victory at Edwards Stadium – the longest home win streak since winning 17 straight from October 7, 1989 to November 23, 1991. BYU is 14-3 in Provo during the Bronco Mendenhall era. In addition, the Cougars are 7-1 in games in Provo following a road game under Mendenhall.

SCORING DOMINANCE

Not only did BYU lead the nation in home scoring margin in 2006, the Cougars also led the nation in overall scoring margin, defeating opponents by an average 22.1 points per game. In 2007, the Cougars outscored opponents by an average 17.3 points per game.

BEST HOME TEAM IN THE COUNTRY — PERIOD.

The Cougars finished the 2006 regular season as the most dominant home team in the nation. In posting a perfect 6-0 record in Edwards Stadium, BYU defeated its opponents by an average 35.2 points per game. LSU finished second in home scoring margin, averaging a 31.2-point margin in 2006.

sconng margin, averaging a 51.2 point margin in 2000.				
Scoring Off.	Scoring Def.	Margin		
47.16	12	+35.16		
40.63	8.75	+31.88		
46.16	15.5	+30.66		
37.85	10.57	+27.28		
	Scoring Off. 47.16 40.63 46.16	Scoring Off. Scoring Def. 47.16 12 40.63 8.75 46.16 15.5		

QUARTER REPORT

An Oct. 20 win against Eastern Washington marked the first second-half shut out the BYU defense has recorded this season. All totaled, BYU has recorded 18 shutout quarters on the season, including three scoreless quarters against Arizona, Air Force and Eastern Washington. BYU has outscored its opponents in every quarter. BYU has outscored their opponents 63-30 in the first quarter, 108-55 in the second, 82-51 in the third and 62-55 in the fourth quarter.

	1st	2nd	3rd	4th	Total
BYU	63	108	82	73	326
Opponents	30	55	51	62	198

HOME FIELD DOMINANCE

Last season, BYU averaged 47.16 points per game at home while limiting its opponents to just 12. The margin of difference had the Cougars beating their opponents by an average of 35.16 points. The differential is an all-time BYU record.

nents by an average of 35.16 points. The differential is an all-				
	Year	BYU ppg.	Opp. ppg.	Margin of Difference
	2007	28.6	11.3	+17.3!
	2006	47.16	12	+35.16!
	2005	36.33	29.5	+6.83!
	2004	22.83	22.16	+0.67#
	2003	12.16	27.66	-15.5#
l	2002	27.5	23	+4.5#
	2001	53.16	27.33	+25.83#
	2000	24.5	16.83	+7.67^
	1999	31.83	25.66	+6.17^
	1998	35.33	15.5	+19.83^
	1997	28.83	24.83	+4^
	1996	42.71	15.57	+27.14^
	1995	28.33	23	+5.33^
l	1994	29.66	25.83	+3.83^
	1993	35.66	30.66	+5^
	1992	29.83	18.66	+11.17^
	1991	38.16	18.66	+20.6^
	1990	48.66	23.5	+25.16^
	1989	47.5	32.83	+14.67^
	1988	42.33	10.16	+32.17^
	1987	28.66	22	+6.66^
	1986	29	15.66	+13.34^
	1985	34.66	13.16	+21.5^
	1984	40	15.16	+24.84^
	1983	41	19.2	+21.8^
	1982	38.4	20.6	+17.8^
	1981	41	25.4	+15.6^
	1980	49.5	16.16	+33.34^
	1979	40.6	6.4	+34.2^
	1978	30.4	9.4	+21^
	1977	39	13.6	+25.4^
	1976	43.66	22.16	+21.5^
	1975	27.2	21.6	+5.6^
	1974	31.6	15	+16.6^
	1973	30.83	20	+10.83^
	1972	24.4	25.6	-1.2^
	1971	20.75	18	+2.75*
	1970	12.6	14.8	-2.2*
	1969	24.4	15	+9.4*
	1968	16.4	32	-15.6*
	1967	37.8	13.6	+24.2*
	1966	27.66	20.16	+7.5*
	1965	25.5	16.5	+9*
ļ	1964	23.4	15.8	+7.6*
		speth coached teams ards coached teams		
	# Garv Crowte	on coached teams		

Gary Crowton coached teams ! Bronco Mendenhall coached teams

HIGH ON A MOUNTAIN TOP

With a 17-10 win over Utah, the Cougars remain atop the MWC with a 7-0 record. BYU has won a MWC record 15 straight league games, dating back to a 31-17, road victory over No. 15 TCU last season. The streak includes a record 10 straight road victories against league opponents. The Cougars' 15-game league win streak is the longest since winning 25 straight October 2, 1982 to October 19, 1985. BYU owns a league-best 45-20 record against Mountain West opponents since the league began in 1999. The Cougars are the only team to record two different undefeated league seasons in the eight years since the beginning of the Mountain West Conference. BYU became the first undefeated MWC team with a 7-0 league record in 2001 and went undefeated again last season with a perfect 8-0 record against Mountain West opponents.





HEAD COACH BRONCO MENDENHALL

Bronco Mendenhall enters his third season as head coach at BYU. In his first season (2005), Mendenhall took a program that had not enjoyed a winning season since 2001 and compiled a 6-5 regular-season record, a second-place finish in the Mountain West Conference standings and earned a trip to a bowl game for the first time in three seasons.

Building on the success of his first-ever season as a head

coach, Mendenhall and the Cougars posted a 10-2 record in 2006, winning the outright Mountain West Conference Championship with a perfect 8-0 record. As a result, BYU returned to the Pioneer PureVision Las Vegas Bowl to represent the MWC—this time, as conference champions.

Along the way, BYU climbed the national polls by winning nine straight games to finish the regular season. As a result, the Cougars earned top-20 rankings in the Associated Press Top-25, the USA Today Coaches Poll, the Harris Interactive Poll and the BCS rankings. The Cougars' nine-game win streak was the third longest in the country and marked only the seventh time in BYU football history the Cougars had recorded at least nine consecutive wins in a single season.

Following the 2006 season, Mendenhall was named the American Football Coaches Association Region IV Coach of the Year. In addition, Mendenhall was named by the Football Writers Association of America one of nine finalists for the prestigious Eddie Robinson Coach of the Year Award.

Under Mendenhall's direction, the Cougars led the MWC and ranked fourth in the nation in passing offense, averaging 323.54 yards per game. The Cougars also led the league and ranked fourth in the country in total offense, producing an average 465.46 yards per contest. BYU also led the Mountain West and ranked fifth nationally in scoring offense, averaging 36.7 points per game. The BYU offense finished the regular season ranked second nationally in passing efficiency, posting a rating of 167.08.

Defensively, the Cougars ranked fourth nationally and led the league in turnover margin, averaging 1.08 turnovers per game. BYU also made tremendous strides defensively, ranking 16th in the nation in pass efficiency defense (106.23) and 10th nationally in scoring defense, allowing just 14.69 points per game -- the lowest per-game average for the Cougars since the 1985 season.

BYU outscored its opponents during the season by an average 36.7 to 14.69 (+22.01). More impressively, the Cougars posted 138 first-quarter points and held opponents to just 15 points in the opening quarter of play throughout the season.

From his first day as a head coach, Mendenhall stressed the importance of winning at home. After finishing 3-3 in Provo last season, Mendenhall and the Cougars registered a perfect 6-0 record at home in 2006. Not only did BYU win each of its home games, it did so in record fashion. Not only did the 2006 Cougars finish the season as the most dominate team in the nation, but also they finished as the most dominate home team in BYU Football history. BYU averaged 47.2 points per game at LaVell Edwards Stadium while holding opponents to just 12.0 points per contest. The +35.16 margin not only led the nation in home scoring margin, but also set a new BYU record, eclipsing the old mark of +34.2 set in 1979. LSU finished the season behind the Cougars in 2006, posting a +31.9 home-field scoring margin.

In his first season, the Cougars finished second in the Mountain West Conference with a 5-3 record. Mendenhall and his staff coached an offense reminiscent of BYU's glory days, ranking second in the MWC in scoring and sixth in the nation in passing.

During his first season in Provo, Mendenhall engineered the nation's 14th-ranked defense, holding opponents to just 307 yards per game. Under Mendenhall's direction, the Cougars ranked eighth nationally in passing defense, giving up just 176.17 yards per game.

A native of Alpine, Utah, Mendenhall began his coaching career as a graduate assistant in 1989 at his alma mater, Oregon State. After earning his master's degree in 1990, he moved to Snow College in Ephraim, Utah, where he served as the secondary coach and defensive coordinator from 1991-92 under current BYU assistant coach Paul Tidwell. Following two seasons with the Badgers, Mendenhall became the secondary coach at Northern Arizona, where the Lumberjacks boasted the top-ranked defense in the Big Sky Conference. He was elevated to co-defensive coordinator for the 1994 season.

In 1995, Mendenhall returned to Oregon State to become the defensive line coach under then defensive coordinator Rocky Long. When Long left to become the defensive coordinator at UCLA, Mendenhall was promoted to defensive coordinator for the 1996 season. At just 29 years of age, Mendenhall was the youngest defensive coordinator in Pac-10 history.

In 1997, Mendenhall became the secondary coach at Louisiana Tech where he helped the Bulldogs to a remarkable 9-2 record as his defensive unit was credited with 17 interceptions, allowing just 15 touchdowns on the season.

In 1998, Mendenhall moved to Albuquerque, N.M., to become the defensive coordinator and secondary coach at the University of New Mexico. Over the next five seasons, the Lobos improved from just three wins in 1998 to seven wins and an invitation to the Las Vegas Bowl in 2002. In the Lobos' 27-13 loss against UCLA in the Las Vegas Bowl, the Mendenhall-led defense held the Bruins to a season-low 167 yards.

Under Mendenhall, the Lobos led the Mountain West Conference in rushing defense for three straight seasons. In 2001, New Mexico gave up just 87.4 yards per game over the season. In his final season in Albuquerque, Mendenhall led the Lobos to a top ranking against league opponents in total defense, allowing just 316.4 yards per game. The Lobos also led the MWC in sacks in both the 2000 and 2002 season, totaling 46 and 38, respectively.

At New Mexico, Mendenhall played a valuable role in the development of the 1999 Mountain West Player of the Year, Consensus All-American and first-round NFL Draft pick Brian Urlacher. The ninth overall selection in the 2000 NFL Draft, Urlacher was voted the NFL's Defensive Rookie of the Year and was a Pro Bowl selection. Urlacher was one of two rookies to play all 16 games, starting at middle linebacker the final 14 games to establish a team record for starts at the position by a rookie. He shattered Bears rookie records with 165 total tackles and eight sacks, making him the second Chicago first-year player to lead the team in tackles. Urlacher finished his collegiate career ranked third on New Mexico's all-time list with 442 tackles.

As a player, Mendenhall was a two-year starter at cornerback for Snow College from 1984-85. In his second season, Mendenhall captained the Badgers to a perfect 11-0 record and the NJCAA National Championship. That same season, he earned many accolades, including first-team all-conference, all-region, second-team NJCAA All-America and JC Gridwire Academic All-America honors.

Mendenhall transferred to Oregon State and was a two-year starter, playing free safety, strong safety and linebacker for the Beavers. Mendenhall was a team captain as a senior and received the Leo Gribkoff Memorial Award, given to the team's most inspirational player.

Mendenhall was raised in Alpine, Utah, and graduated from American Fork High School in 1984. He received a bachelor's degree in education from Oregon State in 1988 and a master's degree in education with an emphasis in exercise physiology also from OSU in 1990.

His older brother, Mat, played football at BYU from 1975-79, before spending four years in the NFL with the Washington Redskins. Another brother, Marty, was a former Mr. Utah bodybuilder. Mendenhall's father, Paul, was a defensive end at BYU from 1953-54.

Mendenhall, who resides in Alpine, Utah, is married to Holly Johnston of Missoula, Mont. The couple have three sons.



Page 6 • BYU Football 2007

BYU COACHING STAFF

Head Coach	Bronco Mendenhall
Assistant Head Coach	Lance Reynolds
Offensive Coordinator.	Robert Anae
Quarterbacks	Brandon Doman
Offensive Line.	Mark Weber
Wide Receivers	Patrick Higgins
Defensive Line	
Outside Linebackers.	Barry Lamb
Secondary	Jaime Hill
Inside Linebackers/Recruiting	Paul Tidwell
Head Strength and Contitioning	Jay Omer

BYU SUPPORT STAFF

Director of Football Operations.	Duane Busby
Equipment Manager	
Head Trainer.	Kevin Morris
Graduate Assistant, Defense	Micah Alba
Graduate Assistant, Offense.	
Orthopedic Surgeon	Dr. Kirt Kimball
Team Physician	Dr. Mitch Pratte
Video Coordinator.	
Assistant to Head Coach	Amy Holker
Football Secretary	Shirley Johnson
High School Relations Coordinator	Pat Hickman
Media Relations Director	Jeff Reynolds
Asst. Media Relations Director	Joel Mitchell
Special Events Director	Larry Duffin
Assistant Special Events Manager	David Miles
Ticket Manager	Clark Livesy
Director, Photo Services	Mark Philbrick
Assistant Director, Photo Services	Jaren Wilkey

BYU WELCOMES MARK WEBER TO ITS STAFF



During the off-season, BYU head football coach Bronco Mendenhall announced Mark Weber (last name is pronounced WEB-er) has been selected to coach the Cougars' offensive line. During his coaching career, including stops at Fresno State, UCLA, UNLV, Nevada and Oregon State, Weber has mentored several All-America, all-conference and NFLcaliber players. At Fresno State, Weber coached offensive tackle Logan Mankins, who earned All-America honors and was a first-round draft pick for the New England Patriots. Mankins went on to start all 16 games as a rookie for the

Patriots. In 2002, all five offensive line starters earned post-season honors for UCLA. Offensive tackle Mike Saffer earned first-team All-Pac-10 honors, as well as second- and third-team All-America honors. In his second year with the Bruins, Weber coached Outland Trophy winner and first-team All-American Kris Farris. In 1997, Chad Overhauser, earned first-team All-America honors for the Bruins. New England Patriots, who started every game as rookie) and 1998 Outland Trophy winner and All- American Kris Farris at UCLA. In 1998, the UCLA offense racked up 5,847 yards of total offense to set a single-season school record. During that same season, the Bruins won the Pac-10 with a 10-2 record. Was with Idaho State when it won the NCAA Division I-AA National Championship in 1981.

PROFESSIONAL EXPERIENCE

The BYU coaching staff has four members who have played football in the National Football League or the old USFL. Associate Head Coach and running backs coach Lance Reynolds was drafted by the Pittsburgh Steelers in 1978 and also played at Philadelphia. Offensive coordinator Robert Anae was drafted in the third round by the New Jersey Generals of the USFL. Quarterbacks coach Brandon Doman was drafted by the San Francisco 49'ers in 2002 and also played with the Washington Redskins. Steve Kaufusi also has NFL experience.

MEDIA AVAILABILITY

Interviews with players and assistant coaches may be conducted after daily practice sesssions. Generally, practices are open to media on Mon., Tues. and Wed. only. Player interviews with out-of-town media may be scheduled through the BYU Media Relations office. **Post-Game:** Following games, Coach Mendenhall, as well as selected players will be available for post-game interviews. For games at Edwards Stadium, Coach Mendenhall will participate in a post-game press conference, along with selected players. The BYU locker room is closed.

WEEKLY MEDIA LUNCHEON MONDAYS AT LEGENDS GRILLE

Head coach Bronco Mendenhall and selected players will participate in the weekly football media breakfast. The weekly event will be held on Mondays throughout the season, beginning at 9:30 a.m. on the second floor of Legends Grille in the Student Athlete Building. Breakfast will be served at 9:30 a.m. and the press conference will begin promptly at 10:00 a.m.

MWC HIGHLIGHT SATELLITE FEED

The Mountain West Conference will provide a weekly satellite feed during the 2007 football season. The feed will include team-by-team highlights from the previous week's games and coach/player interviews. The satellite feed will run every Wednesday from 3 p.m. until 3:30 p.m. (MST), starting Sept. 6 and ending Nov. 15. The feed will be available on Galaxy 11, Transponder K12 and Downlink 12000 MHz Horizontal.

INTERCEPTION NOTES

With the Utes threatening on a third-and-four in the blue zone, senior DB Corby Hodgkiss intercepted a Brian Johnson pass on the Cougars' four-yard line. Later in the half sophomore linebacker Matt Bauman made his first-career interception. The BYU defense has intercepted at least one pass in 10 consecutive games, giving the team a total of 14 picks on the season. Hodgkiss picked off Eastern Washington's Matt Nichols on the game's opening drive and ran it back 39 yards for the touchdown. The pick-six marked Hodgkiss' second career interception and his first of the season. The play also marked the second time this season that the BYU defense has returned an interception for a touchdown on the game-opening drive. Senior linebacker Bryan Kehl did it against New Mexico on Sept. 29.

HOW DO YOU SAY THAT? (PRO-nun-SEE-A-shun Guy-d)

Name	Pronunciation
Sete Aulai	. set-A OW-la-ee
Matt Bauman	. baugh-muhn
Kayle Buchanan	. kayL
Mosese Foketi	. MO-se-say FOE-keht-EE (also goes by Moses)
Saia Hafoka	. Sigh-UH Huh-FOLK-uh
Walter Kahaialii	.Ka-ha-E-uh-lee-E
Bryan Kehl	
Wayne Latu	
Bryce Mahuika	. Mah-who-E-kuh
Eathyn Manumaleuna	. E-thun Maw-new-maw-lay-uhn-uh
Chris Muehlmann	. Meuwl-muhn
Dennis Pitta	. Pit-UH
Kelly Popping	. PUH-ping-guh
Garrett Reden	. Ree-din
Vic So'oto	. SO-O-toe
Jason Speredon	. Spear-duhn
Markell Staffieri	. Mar-kel Stah-FEE-air-E
Manase Tonga	. Muh-nahws-A Tohn-guh
Harvey Unga	0
Fui Vakapuna	. FOO-E Vah-kuh-poo-na

CALLED TO SERVE

There are 28 members of the BYU football program currently serving two-year church missions in 12 different countries, including Argentina, Australia, Bulgaria, Brazil, Chile, Colombia, Germany, Japan, Madagascar, Mexico, Sweden and the United States. Members of the BYU football program who are currently serving missions cover six of the globe's seven continents. Members of the BYU football program who are currently serving missions speak a total of seven different foreign languages, including Bulgarian, German, Japanese, Malagasy, Portuguese, Spanish and Swedish.



Page 7 • BYU Football 2007

RETURNED MISSIONARIES

Of the 105 players on the Fall Camp roster, over 70 have served a church missions in a total of 19 different countries around the world, including Argentina, Brazil, Canada, Chile, Costa Rica, Dominican Republic, Ecuador, England, Germany, Honduras, Hong Kong, Nicaragua, Puerto Rico, Samoa, Spain, Taiwan, Uruguay and Venezuela. Current members of the team have served missions in 16 different states within the United States, and members of the team who have previously served church missions speak a total of six different foreign languages, including Chinese, German, Japanese, Portuguese, Samoan and Spanish. Current offensive lineman RJ Willing served his mission in Albuquerque.

WHAT IS A MISSION, YOU ASK?

The Church's missionary program is one of its most recognized characteristics. Mormon missionaries can be seen on the streets of hundreds of major cities in the world as well as in thousands of smaller communities. More than 50,000 missionaries are serving missions for The Church of Jesus Christ of Latter-day Saints at any one time. Most are young people under the age of 25, serving in nearly 350 missions throughout the world.

Missionaries can be single men between the ages of 19 and 25, single women over the age of 21 or retired couples. Missionaries receive their assignment from Church headquarters and are sent only to countries where governments allow the Church to operate. Missionaries do not request their area of assignment and do not know beforehand whether they will be required to learn a language.

Prior to going to their assigned area, missionaries spend a short period of time at one of 17 missionary training centers throughout the world. There they learn how to teach the gospel in an orderly and clear way and, if necessary, they begin to learn the language of the people they will be teaching. The largest training center is in Provo, Utah, with additional centers in Argentina, Brazil, Chile, Colombia, Dominican Republic, England, Guatemala, Japan, Mexico, New Zealand, Peru, the Philippines, Spain and South Korea.

A typical missionary day begins by waking at 6:30 a.m. for personal study. The day is spent proselytizing by following up on appointments, visiting homes or meeting people in the street or other public places. Missionaries end their day by 10:30 p.m. In some parts of the world, missionaries are sent only to serve humanitarian or other specialized missions. Those missionaries do not proselytize.

Missionary work is voluntary. Missionaries fund their own missions - except for their transportation to and from their field of labor - and are not paid for their services. Contacts with family and friends during this time of service are limited to letters and occasional phone calls to family at special times. Missionaries avoid entertainment, parties or other activities common to this age-group as long as they are on their missions, so they can focus entirely on the work of serving and of teaching others the gospel of Jesus Christ.

TEAM CAPTAINS

Seniors Bryan Kehl, Kelly Poppinga, Matt Allen and Sete Aulai have been selected by their teammates to serve as captains for the 2007 football season. Kehl and Poppinga are top linebackers for the Cougars, while Allen is a veteran wide receiver and Aulai is the team's starting center.

Collectively, the group has racked up 131 games of experience, including Kehl who has played in 45 career games and Allen who has played in 41. Aulai started and played in 12 games during the 2006 season, while Poppinga saw action in all 13 games for the Cougars last season.

Aulai is a 2006 Mountain West Conference second-team performer and has been tapped as an honors candidate for the 2007 season. Aulai allowed just one sack as a junior and did not allow a single sack against MWC opponents last season. Allen is an Academic All-Mountain West Conference performer who graduated with a degree in exercise science earlier this month. Allen racked up 420 yards receiving, averaging 32 yards per game. Kehl is also an Academic All-Mountain West Conference performer. He ranked third on the BYU roster last season with 70 tackles, including eight tackles for a combined loss of 33 yards. Poppinga, also an Academic All-Mountain West Conference performer and recent BYU graduate, totaled 36 tackles during his junior season, posting two sacks and two interceptions.

CONSECUTIVE SELLOUTS

The Cougars' 17-10 victory over Utah in front of a capacity crowd of 64,749 - the second largest crowd at Edwards Stadium since the seating reconfiguration in 2003 - marked the sixth consecutive sell-out at Edwards Stadium and the first time since the 1991 season the Cougars have had six sell-outs during one season. A crowd of 64,525 attended the Cougars' season-opening victory over Arizona on September 1, while attendance for Saturday's game against Air Force was listed at 64,502. The attendance against EWU was listed at 64,522, while 64,411 attended the CSU game. Since 1999, the Cougars are 13-4 in games with a sell-out crowd.

FIRST-HALF DOMINANCE

The Cougars held a 3-0 lead at halftime against Utah, marking the 10th time in 11 games this season BYU has held the lead at intermission. It also marks the seventh time in 11 games that the Cougars have held their opponent to seven or fewer points in the opening half. BYU has led at halftime in 23 of the last 24 games. During those 23 games, the team is 20-3.

ROOKIE QB's AND BOWL GAMES

Sophomore quarterback Max Hall made his collegiate debut on September 1 against Arizona. Hall threw 26-of-39 for 288 yards and two touchdowns. The game marked Hall's first game in over four seasons. Hall is the first BYU quarterback to start the season without any previous Divison-I experience since Steve Sarkisian started in 1995. Hall will also look to become the first quarterback since Brandon Doman to lead the Cougars to a bowl game in his first season as the regular starter. Since John Walsh led BYU to a Holiday Bowl appearance in 1993, Doman is the only quarterback to lead the Cougars to a bowl game in his first season as a regular starter.

Year	Starting Quarterback	Bowl
2007	Max Hall	???
2004	John Beck	
2002	Bret Engemann	
2001	Brandon Doman	Liberty Bowl
2000	Charlie Peterson	
1997	Kevin Feterik	-
1995	Steve Sarkisian	
1993	John Walsh	Holiday Bowl
1989	Ty Detmer	Holiday Bowl
1988	Sean Covey	Freedom Bowl
1987	Bob Jensen	All-American Bowl
1986	Steve Lindsley	Freedom Bowl
1984	Robbie Bosco	Holiday Bowl (National Champions)
1982	Steve Young	Holiday Bowl
1980	Jim McMahon	Holiday Bowl
1978	Marc Wilson	Holiday Bowl
1975	Gifford Nielsen	
1973	Gary Sheide	-

"MAX" IMUM EFFORT

Sophomore quarterback Max Hall totaled 269 yards passing on 17-of-40 attempts in BYU's 17-10 victory over Utah to clinch the Cougars' second straight outright MWC championship. Hall, playing in his first-career game against Utah, led BYU to a fourth quarter comeback victory. With just 1:34 left in the game and BYU trailing 9-10, Hall took the Cougars up the field in a nine-play, 56 second drive that was capped by a 14-yard touchdown run by Harvey Unga. On a critical fourth-and-18, Hall found Austin Collie running down the right sideline for a 49-yard hookup that kept the game alive. On the season, Hall has completed 59.3 percent of his attempts (258-435) and is averaging a league-leading 308.2 yards per game. Hall is on pace to pass for nearly 3,700 yards on the season and rank among the top-10 single-season performances in BYU football history.

FIRST BLOOD

Freshman kicker Mitch Payne booted a 22-yard field goal with 4:47 remaining in the first half to give BYU a 3-0 lead. The score marked the 21st time in the last 23 games BYU has scored first. BYU is 19-2 in those 21 games.

MARGIN OF VICTORY

Max Hall barreled into the end zone for a two-yard touchdown run with 3:14 remaining in the third quarter against Eastern Washington to put the Cougars ahead 35-7. The 28-point margin marked the largest lead BYU has had at any point this season, and the largest margin since a 29-yard touchdown pass from Hall to Unga gave the Cougars a 24-0 lead over Air Force. The game's final score of 42-7 marked BYU's largest margin of victory of the season.



Page 8 • BYU Football 2007

SEEING PITTA FROM THE POCKET

Sophomore tight end Dennis Pitta ranks fifth in the nation among all tight ends. Pitta is averaging nearly 70 yards per game and has produced four touchdowns on the season. Pitta caught five receptions for 114 yards last month against Air Force and racked up 113 receiving yards against Tulsa. The last BYU player to have two consecutive games with 100+ yards receiving was Jonny Harline in 2006. Harline totaled 118 yards against Utah and racked up 181 receiving yards the following game against Oregon in the 2006 Las Vegas Bowl. Pitta was credited with four receptions for 70 yards in the Cougars' 35-16 victory over Colorado State. So far this season, Max Hall and Dennis Pitta have teamed up on 50 balls for 728 yards. Pitta is averaging over 66 yards receiving per game.

BALANCED ATTACK

The Cougars have scored 41 touchdowns on the season. Of the 41 TD's, 21 have been scored via the passing game while 20 have been scored on the ground. Running back Harvey Unga leads the team with 13 touchdowns, including 10 rushing touchdowns while sophomore receiver Austin Collie has a team-leading five touchdown receptions.

NEAR SHUTOUTS

In three of the Cougars' nine games this season, BYU has held its opponents scoreless in three of four quarters. The Cougars held Arizona scoreless through 59 minutes. The Wildcats scored with just under a minute remaining in the game. Against Air Force, the BYU defense pitched a shutout through the better part of three quarters. The Falcons scored with 3:31 left in the third quarter, but would not score again. Interestingly, Air Force is the only team in the Mountain West Conference the Cougars have never shut out for an entire game. Shaun Carney's eight-yard touchdown run in the third quarter ended the Cougars' chances of their first-ever shutout agaisnt the Falcons. BYU has had 11 shutouts since the 1984 season. Interestingly, three of those shutouts were against New Mexico. (1984, 1988, 1992). The Cougars have only been shut out twice in the past 402 games.

ACTIVE WINNING STREAKS SNAPPED

College football's two longest active winning streaks were snapped on September 8 as Boise State fell to Washington, 10-24, and BYU lost to UCLA, 17-27. Boise State had won 14 straight prior to Saturday, and BYU's 11-game winning streak was its longest since the 2001 season. After losing to Tulsa, the Cougars have rebounded to win eight straight games which ranks as the second longest active win streak in the country.

HOME WIN STREAK CONTINUES

The Cougars' 17-10 victory over Utah extended BYU's home win streak to 12 straight games. The last time the Cougars won 12 consecutive home games was 16 seasons ago when the team won 17 in a row from October 7, 1989 to November 23, 1991.

MWC ROAD WARRIORS

BYU's victory at Wyoming marked the third road win of the season and extend the Cougars' conference road win streak to 10 straight MWC road victories. The current streak started with a 27-24 win at New Mexico during the 2005 season. The streak marks the most consecutive road wins in league play since the Cougars won 10 straight from Oct. 17, 1992 to Oct. 22, 1994.

ALL-AMERICA / ALL-CONFERNECE AWARDS CANDIDATES

<u>Max Hall</u>

MWC Offensive Player-of-the-Year Candidate All-Mountain West Conferecne Candidate

- The Mountain West Conferecne's all-time leading sophomore
- quarterback with a league-best 3,390 yards passing.
- Leads the conference with an average 308.2 yards passing per game.



- The nation's top-ranked sophomore quarterback, passing for a nation's best 3,390 yards over 11 games.
- Ranks third in BYU football history behind Ty Detmer and Robbie Bosco through their first 11 career starts.

• Named the MWC Offensive Player of the Week after completing 26-of-37 attempts for 331 yards and three touchdowns to help BYU clinch a share of the MWC title with a 35-10 win over Wymoing.

- Has compiled a league-best five 300-yard games on the season, including games against UCLA (391), Tulsa (537), Colorado State (355), TCU (305) and Wyoming (331).
- Threw for over 300 yards in three straight games, and for over 200 yards in 10 of the Cougars' 11 games.
- Averaging 288.3 yards passing per game against league opponents.
- Leads the MWC with an average 289.6 yards of total offense per game.
- Has a league-high 21 touchdown completions on the season.
- Has thrown at least one touchdown in 10 of 11 games this season, and has totaled seven games with two or more TD completions.
- Started all 11 games this season, leading BYU to its second straight Confernece title with an 9-2 record, 7-0 against league opponents.
- Credited with a career-high 537 yards passing and four touchdowns against Tulsa.
 Reached the 3,000-yard mark in his 10th game of the season, matching the league
- record for the fastest ascent to 3,000 yards in a single season.

Ray Feinga All-Mountain West Conference Candidate

• Started 10 of 11 games at guard for the Cougars.

- Has 65 knock-down blocks on the season.
- Has not allowed a single sack all season.
- Has graded out at 82% or above in each of the nine games he has played this season
- Twice earned a grade of 9-% or better during the season.
- Credited with a team-leading, season-high grade of 92% in the Cougars' 27-22 win over TCU.

• Anchors an offensive line that has provided pass protection for the nation's 20th ranked offense.

• Provides pass protection for the nation's 11th ranked passing offense, averaging 311 yards per game.

Dallas Reynolds All-America Candidate All-Mountain West Conferecne Candidate



- Started at left tackle in each of the Cougars' 11 games this season.
- Has started 36 straight games, including 12 starts as a freshman and 13 starts last season as a sophomore.
- Has recorded 49 knock-down blocks on the season, including nine against Wyoming.
- Has not allowed a single sack against MWC opponents.

• Recorded a season-high 94% grade against Air Force and a 91%

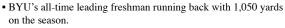
- gade in the Cougars' 35-10 win over Wyoming. • Has played in over 740 plays this season.
- Has graded out with an 80% or better in each of the Cougars' 10 games on the season.
- Anchors an offensive line that has provided pass protection for the nation's 20th ranked offense.
- Provides pass protection for the nation's 11th ranked passing offense, averaging



BRIGHAM YOUNG FOOTBALL

311 yards per game.

Harvey Unga Freshman All-America Candidate MWC Freshman-of-the-Year Candidate All-Mountain West Conferecne Candidate



- · Holds the BYU record for most 100-yard rushing games as a freshman with six.
- Has produced four 100-yard rushing games against MWC opponents, including Air Force (111), UNLV (177), Wyoming (111) and Utah (141).
- Recorded a career-high 177 yards rushing against UNLV.
- · Ranks fourth overall and is the league's top-ranked freshman running back, averaging 95.5 rushing yards per game.
- · Ranks eighth overall and is the league's top-ranked freshman receiver, averaging 54.5 yards per game.
- Ranks second in the MWC with an average 150 all-purpose yards per game.
- Named the MWC Offensive Player of the Week (vs. Arizona) after racking up 194 all-purpose yards, including 127 yards receiving.
- Has 10 rushing touchdowns and three touchdown completions on the season.
- Tied for sixth in the MWC, averaging 7.1 points per game.
- Has scored at least one rushing touchdown in six straight games, including two straight games with two rushing touchdowns before the win over Utah.
- First BYU freshman running back to eclipse the 1,000-yard mark on the season.
- Needs just 166 yards to become the MWC all-time leading freshman running back.

Austin Collie All-Mountain West Conferecne Candidate

- Ranks eighth in the MWC with an average 4.3 receptions per game. • Ranks fourth in the MWC with an average 73.1 yards per game.

 - Ranks second in the MWC with five touchdown receptions.
 - Has five 100-yard receiving games this season.
 - · Has produced four straight 100-yard receiving games, including 111 yards against CSU, 109 yards against TCU, 103 yards against Wyoming and 126 yards against Utah.
- Credited with a 98-yard performance against New Mexico.
- Has produced 98 or more yards receiving in the seven games he has played this season against MWC opponents.
- Named the MWC Offensive Player of the Week.
- Credited with 366 all-purpose yards against Tulsa to break Pete Van Valkenburg's 35-year-old school record.
- Set the MWC single-game record for all-purpose yards (366 vs. Tulsa).
- Set the MWC single-game sophomore record for all-purpose yards (366 vs. Tulsa).
- Ranks second in the MWC, averaging 26.0 yards per kick return.

DENNIS PITTA

All-Mountain West Conferecne Candidate

- The nation's fifth ranked tight end (second ranked sophomore
- tight end), averaging a team-best 66.2 yards per game. • Leads all tight ends in the MWC (and ranks sixth overall) with
- 50 recpetions on the season, averaging 4.55 per game. · Leads all MWC tight ends with four touchdown receptions on
- the season. · Has two 100-yard receiving games on the season, including a
- season-high 114 yards against Air Force.
- Has four or more receptions in nine of the Cougars' 11 games this season.
- Has been credited with 50 or more receiving yards in seven of the Cougars. 11 games this season.

Bryan Kehl All-Mountain West Conferecne Candidate

• Ranks second on the BYU roster with 78 tackles on the season,

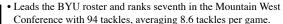
Page 9 • BYU Football 2007

- inclduing a team-high 44 solo takedowns.
- Averaging 7.1 tackles per game.
- Has been credited with double-digit tackles in three games this season, including a season-high 11 tackles against UCLA.
- Ranks second on the BYU roster with 10.5 tackles for a combined loss of 49 yards on the season.
- Has four sacks on the season

• Credited with a career-high three interceptions, a forced fumble and a fumble recovery.

- · Earned MWC Defensive Player-of-the-Week honors after picking up 10 tackles, an interception, a forced fumble, a fumble recovery and a sack in the Cougars' 31-24 win at Wyoming.
- · Against New Mexico, credited with his first-career interception, returning it 36 yards for a touchdown.
- Had an interception in three straight games (New Mexico, UNLV, Eastern Washington.)
- Part of a defensive unit that has not allowed a 100-yard rusher all season. (BYU's rushing defense ranks ninth nationally, allowing 94.3 yards per game.)
- · Captains a BYU defense that ranks ninth nationally, allowing a MWC leading 302.7 yards per game.

Kelly Poppinga - Linebacker **All-Mountain West Conferecne Candidate**



- · Has recorded double-digit tackles in four games this season.
 - · Named the MWC Defensive Player of the Week after recording
- a career-high 17 tackles in the Cougars' 27-22 win over TCU. • Totaled 15 tackles in BYU's 35-16 win over Colorado State,
 - including a career-high 13 solo tackles.
- Had an interception and 22-yard return against TCU.
- · Has seven tackles for a combined loss of 16 yards on the season, including a season-high three TFL's at UCLA.
- Has been credited with three QB hurries and three pass break-up's on the season.
- Averaging 10.0 tackles against MWC opponents.
- Part of a defensive unit that has not allowed a 100-yard rusher all season. (BYU's rushing defense ranks 10th nationally, allowing 94.3 yards per game.)
- Captains a BYU defense that ranks ninth nationally, allowing a MWC leading 302.7 yards per game.

Jan Jorgensen - Defensive Line All-Mountain West Conferecne Candidate

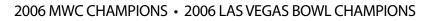
- Leads the MWC and ranks 10th nationally with 10.5 sacks
- Has produced at least one sack in five of the Cougars' seven games against MWC opponents.
- · Recorded a career-high three sacks in the Cougars' 35-16 win against Colorado State.
- Has been credited with 66 tackles on the season, averaging six takedowns per game.
- Has had at least one sack in five straight games.

• Part of a defensive unit that has not allowed a 100-yard rusher all season. (BYU's rushing defense ranks ninth nationally, allowing 94.3 yards per game.)

• Anchors a BYU defense that ranks ninth nationally, allowing a MWC leading 302.7 yards per game.

Quinn Gooch - Safety All-Mountain West Conferecne Candidate

- Suffered a season-ending knee injury in the ninth game of the season.
- Finished the season with an average 5.8 tackles per game.
- Had a career-high 13 tackles in the Cougars 35-16 win over Colorado State.
- · Credited with three interceptions on the season.
- Posted four pass break-up's.





Page 10 • BYU Football 2007

MORE PLAYERS TO WATCH... Matt Allen-WR

A sure-handed possession receiver, Allen is athletic and a solid route runner. He has 27 receptions for 295 yards and three touchdowns. Allen is averaging 26.8 yards per game. Allen is also a finalist for the Wuerffel Trophy, an award presented to the college fotoball player who best combines exemplary community service with athletic and academic achievement.

Michael Reed-WR

Another experienced big, physical outside receiver, Reed returns to the Cougars for his junior season after logging significant playing time as a freshman and sophomore. Reed had 25 catches for 339 yards and three touchdowns a year ago. An athletic receiver, Reed ranks fourth on the roster with 35 receptions for 391 yards and three touchdowns. Reed was credited with a season-high 132 yards and one touchdown against Tulsa.

ON THE ROAD vs. RANKED OPPONENTS

The Cougars' 17-27 loss to No. 11 UCLA marked the first road game against a ranked opponent since BYU knocked off No. 15 TCU in Fort Worth last season, 31-17. The victory over the Horned Frogs gave BYU its first win over a ranked opponent on the road since beating Arizona State, 13-10, on September 20, 1997. BYU is now 1-13 in games against ranked opponents, dating back to the 1999 season.

BEST OF THE BUNCH

Following the 2004 season, Bronco Mendenhall was one of 13 men who received their first head football coaching job at the Football Bowl Subdivision (Division I-A) level. Of those 13 coaches, Bronco Mendenhall has compiled the best overall record to date. Following is a list of the coaches and their current records.

Head Coach, School	Record
Bronco Mendenhall, BYU	
Kyle Whittingham, Utah	
Charlie Weis, Notre Dame	
Bill Cubit, Western Michigan	
Skip Holtz, Eastern Carolina	
Mike Gundy, Oklahoma State	17-19
Dave Wannstedt, Pittsburgh	
Shane Montgomery, Miami (OH)	
Mark Snyder, Marshall	
Ed Orgeron, Mississippi	
Greg Robinson, Syracuse	
Mike Sanford, UNLV	
Brent Guy, Utah State	

UNDEFEATED AT HOME

For the second straight season, BYU finished with a perfect 6-0 record at home. The last time BYU had a perfect record at home prior to 2006 was 2001 when the Cougars went 6-0 at LaVell Edwards Stadium. Since the stadium was built in 1964, BYU has gone undefeated at home 14 times. The win against Utah marks the first time since the 1990 and 1991 seasons that BYU has back-to-back undefeated home seasons.

2007: 2006: 2001: 1998: 1996: 1991: 1990:	6-0 6-0 6-0 7-0 6-0	1984: 6-0 1983: 5-0 1980: 6-0 1979: 5-0 1977: 5-0 1967: 5-0 1967: 5-0
	6-0	

DON'T LOOK BACK

In the Bronco Mendenhall era, BYU is 25-4 when leading at halftime and 24-1 when taking a lead into the fourth quarter. The loss at Tulsa marked the first time since September 16, 2006 the Cougars lost a game after holding a halftime lead. BYU led 34-31 at halftime against the Golden Hurricane; however, TU outscored the Cougars 24-13 in the second half to win the game, 55-47.

ANCHORS AWAY

Senior linebacker Chris Bolden has the claim of being the only member of the



BYU football team who has served on active duty in the U.S. Military. Bolden, who is also the oldest player on the team, served in the U.S. Navy. For most of his career in the Navy, Bolden was stationed out of Yokosuka, Japan and served as a radio operator and IT support on the aircraft carrier USS Kitty Hawk. Bolden is a veteran of the Iraq War. Not including the service academies,

Bolden is one of at least nine players to serve in the military.

Player	School	Service
Adrian Baker	Bowling Green	Navy
Chris Bolden	BYU	Navy
Jake Coffman	Northern Illinois	Marines
Jeremy Franklin	Florida State	Navy
Leon Freeman	Baylor	Army
Marques Henderson	Temple	Marines
Robinson Jean	Central Florida	Army
Zak Penwell	UConn	Air Force
Gerald Washington	USC	Navy

OPENING-GAME SELLOUT

The Cougars saw a capacity crowd (64,045) for the season-opener against Arizona. The game marked the first home-opening sellout since the 2004 season when the Cougars opened in Provo against Notre Dame. Prior to the 2007 seasonopener, BYU had had 10 opening-day sell-outs, dating back to 1982 -- the first year of the expanded stadium. The Arizona game also marked the first opening-day sell out during the Bronco Mendenhall era. It was also the first sell out since November 19, 2005 when the Cougars played host to Utah. Since 1985, the Cougars are 8-3 (.727) when playing in Provo for the home-opener in front of a sold-out stadium.

Home-Opening Attendance (Since Stadium Expansion in 1980)

Season	Opponent	Attendance	Result
2007	Arizona		W, 20-7
2006	Tulsa		W, 49-24
2005	Boston College		L, 3-20
2004	Notre Dame	65,251	W, 20-17
2003	Georgia Tech		W, 24-13
2002	Syracuse	65,612	W, 42-21
2001	Tulane	40,008	W, 35-70
2000	Mississippi State	60,278	L, 28-44
1999	Washington	65,726	W, 35-28
1998	Arizona State	65,096	W, 26-6
1997	Washington	65,978	L, 20-42
1996	Texas A&M		W, 41-37
1995	UCLA	60,379	L, 9-23
1994	Colorado State	60,121	L, 21-28
1993	Hawaii	65,771	W, 41-38
1992	San Diego State	65,261	L, 38-45
1991	Air Force	65,899	W, 21-7
1990	Miami	66,235	W, 28-21
1989	Washington State	64,310	L, 41-46
1988	Texas	64,249	W, 47-6
1987	Pittsburgh	64,374	L, 17-27
1986	Utah State	64,213	W, 52-0
1985	UCLA	65,455	L, 24-27
1984	Baylor	63,705	W, 47-13
1983	Bowling Green	64,659	W, 63-28
1982	Air Force	64,253	L, 38-39

Sell-outs listed in Bold



Page 11 • BYU Football 2007

COACH'S SHOWS ON KSL (Radio and Television)

KSL RADIO - The weekly "Bronco Mendenhall Show" on KSL Newsradio has a new home this season. The Utah County Ken Garff Dealers will be hosting the show Wednesday nights from 7-8 p.m., with Coach Mendenhall joining Greg Wrubell and Marc Lyons, while listeners are encouraged to attend the live broadcast. Cougar fans can also participate via call-ins and e-mail. All BYU Football programming is streamed live on ksl.com and available for download and podcast. All game broadcasts are archived online. KSL's gameday broadcast is also streamed online at byuradio.org, and can be heard on Dish Network Channel 980.

Stations on the Cougar Sports Network include:

KMXU 105.1 FM, KMGR 95.9 FM Manti, UT KUNF 1210 AM St. George, UT KDOX 1280 AM Las Vegas, NV KTHK 105.5 FM, KBLI 690 AM, KBLY 1260 AM Pocatello, Blackfoot, Idaho Falls, ID KART 1400 AM Jerome, ID

KSL TELEVISION - The weekly "BYU Football with Coach Bronco Mendenhall" show can be seen every Sunday night during the season. The halfhour show will have highlights of the latest game, insights from head coach Bronco Mendenhall on that game, a look ahead to the next BYU Football game, features on Cougar players and Bronco responds to viewers email questions. The show will be broadcast each Sunday at 11 p.m. (MT) on KSL-TV.

ON THE AIR

The exclusive 50,000-watt, clear-channel radio home of BYU Football and flagship of the Cougar Sports Network is KSL Newsradio--1160 AM and 102.7 FM in Salt Lake City. The "Voice of the Cougars" is Greg Wrubell, now in his 7th season as play-by-play commentator. A BYU alum, Wrubell is in his 16th year on the broadcast crew, having served as the sideline/lockerroom reporter before stepping into the booth. Wrubell's on-air partner and game analyst is former Cougar quarterback Marc Lyons, a 26-year veteran of BYU Football broadcasts. Recently-graduated Cougar receiver and punt returner Nate Meikle makes his debut reporting from the sidelines and lockerroom, while Jeff Austin enters his second season as studio host. The following is a rundown of KSL's weekly programming and broadcast details:

Mondays:

8:45am-"Coach's Corner" with Greg Wrubell and Bronco Mendenhall

- 10:00am-Bronco Mendenhall Press Conference (live on ksl.com "X-Stream" channel) Wednesdays:
- 7:00pm-"Bronco Mendenhall Show" with Greg Wrubell and Marc Lyons
- Thursdays:
- 8:15am-"Cougar Matchup" (game preview with Greg Wrubell)
- 8:45am-"Coach's Corner" with Greg Wrubell and Bronco Mendenhall 4:15pm-"Cougar Matchup"
- 4:15pm-"C • Fridavs:
- rriuays: 8:15am-"Cougar Matchup"
- 4:15pm-"Cougar Matchup"

Gamedays:

- 2 hours before kickoff: "Cougar Countdown Show"
- 1 hour before kickoff: "Cougar Pregame Scoreboard Show"
- 35 minutes before kickoff: "Cougar Pregame Coach's Show"
- 25 minutes before kickoff: "Cougar Kickoff Show"
- Halftime: "Cougar Halftime Scoreboard Show"
- Postgame: "Cougar Postgame Scoreboard Show," "Cougar Lockerroom Show," "Cougar Postgame Coach's Show," "Cougar Call-In Show," "Cougar Replay."

BALL HOGS

Entering Saturday's game against Utah, BYU ranks fourth in the nation in time of possession, averaging 33:03 minutes per game. In the Cougars' last MWC game, BYU owned the ball for 28:43 compared to Utah's 31:17 total possession time. The game marked just the second time out of 11 games this season that the Cougars finished the game with less time of possession than their opponent. During the game BYU's longest drive took 3:55 off the clock.

UP OR DOWN

Following is a break down of the In the Pressbox	BYU coaching staff's location during the game: Lance Reynolds (RB)
	Brandon Doman (QB)
	Barry Lamb (OLB)
On the Field	Bronco Mendenhall (HC/DC); Robert Anae (OC)
	Marc Weber (OL), Patrick Higgins (STC/WR)
	Paul Tidwell (ILB), Steve Kaufusi (DL), Jaime Hill (DB)

HOLY MATRIMONY

BYU has long held the distinction of having the most married players of any other school in the country. This year is no exception. BYU has 27 players who are married.

Player	Wife's Name	Player	Wife's Name
Matt Allen	Shannon	Kurt McEuen	Jordan
Judd Anderton	Courtney	David Oswald	Rashelle
John Barrett	Bonnie	Dallas Reynolds	Suzanna
Matt Bauman	Lindsay	Jeff Rhea	Kelly
Chris Bolden	Alessandra	Jason Spearedon	Shalee
Travis Bright	Alison	Markell Staffieri	Anna
Dustin Gabriel	Britni	David Tafuna	Melissa
Andrew George	Tawny	Isaac Taylor	Stephanie
Quinn Gooch	Dani	Manase Tonga	Lolohea
Saia Hafoka	Losaline	Chris Warner	Nancy
Max Hall	Mckinzi	Reed White	Hailey
Nate Hutchinson	Linley	RJ Willing	Emi
Evan Kleinhenz	Jamie	Wayne Latu	Mary
Brandon Bradley	Alexis		

COLLIE BREAKS SCHOOL, MWC RECORDS

Against Tulsa, sophomore receiver Austin Collie was credited with 366 all-purpose yards, including 245 combined return yards and 121 receiving yards, to break Pete Van Valkenburg's 35-year-old school record. Van Valkenburg racked up 306 all-purpose yards in a 33-14 win over Wyoming on November 4, 1972. Collie's total also eclipsed Larry Ned's Mountain West Conference single-game record of 319 yards in San Diego State's October 6, 2001 victory over Eastern Illinois. Additionally, Collie's mark set the new MWC sophomore record, clipping Aaron Brown's mark of 285 yards in TCU's victory over Colorado State on November 25, 2006. Collie, a 6-foot-2, 212-pound sophomore from El Dorado Hills, Calif., also set the Mountain West Conference single-game individual and sophomore kick return yardage records with 237 yards on eight returns. Previously, Colorado State's George Hill held both records with 218 yards against Minnesota on September 10, 2005. Collie came up just three yards short of breaking Golden Richards' 36-year-old record of 247 combined return yards. Richards had 219 punt return yards and 28 kick return yards against North Texas during the 1971 season. Collie had 237 kick return yards and 8 yards on punt returns. Collie scored his first touchdown of the season with 8:19 remaining in the third quarter of the Cougars loss at UCLA, cutting the Bruins' lead to 20-10. The touchdown marked Collie's first since the 2004 season. Collie did not play in 2005 or 2006, serving a Church mission in Argentina. Collie scored again with 6:04 left in the third quarter to cut the Bruins' lead to just 20-17. Collie, a freshman All-American in 2004, caught seven balls for a game-high 79 yards and two touchdowns.

BYU Single-Game Record (Individual All-Purpose Yards) – 336 yards MWC Single-Game Record (Individual All-Purpose Yards) – 336 yards MWC Single-Game Sophomore Record (Individual All-Purpose Yards) – 336 yards BYU Single-Game Record (Individual Kick Return Yards) – 237 yards MWC Single-Game Record (Individual Kick Return Yards) – 237 yards MWC Single-Game Sophomore Record (Individual Kick Return Yards) – 237 yards



Page 12 • BYU Football 2007

IT'S BEEN A WHILE

The Cougars currently have the 10th longest streak in the nation of consecutive games without returning a kickoff for a touchdown. BYU has been unable to accomplish the feat in 116 straight games. Mike Rigell is the last Cougar to return a kickoff for a touchdown. Rigell turned in a 96-yard touchdown in a 31-9 victory at Hawaii on October 17, 1998.

YELLOW FEVER

Throughout the first 11 games of the season, the Cougars have been plagued with penalties, ranking 101st with an average of 7.45 penalties per game. Of the Cougars' 82 penalties on the season, the offense has been flagged for 52 infractions while the defense has been penalized 18 times. Special teams has accounted for 12 of the Cougars' 82 penalties.

FLAG BEARERS

BYU has a tradition of selecting a player before each game to run the team flag onto the field. The white flag with a blue "Y" logo has been signed by each member of the team. Their signature reflects their committment to uphold the tradition, spirit and honor of the BYU football program and to be a flag bearer of the University. The flag bearer is elected each week by his teammates. Following is a list of players who have been given the honor in 2007:

vs. Arizona	Joe Semanoff
at UCLA	Quinn Gooch
at Tulsa	Corby Hodgkiss
vs. Air Force	Kayle Buchanan
at New Mexico	Judd Anderton
at UNLV	Andre Saulsberry
vs. Eastern Washington	Chris Bolden
vs. Colorado State	Sean Sullivan
vs. TCU	Dustin Gabriel
at Wyoming	Ben Criddle
vs. Útah	Max Hall

SCORING NOTES

The Cougars posted a season-high 47 points on Tulsa, marking the most points scored since beating Wyoming 55-7 on November 9, 2006. The game marked the most points BYU has scored in a losing effort since falling to TCU in overtime, 50-51, on September 24, 2005. It's also the most points scored during regulation in a losing effort since losing to Utah State, 56-58, on October 30, 1993. Interestingly, since that game in 1993, the Cougars are 31-2 in games when the team scores 45 (or more) points.

A FAMILY TRADITION

Several members of the football team have a relative that played a sport for the Cougars. The following is a list of players and their relative:

<u>Player</u>	Relative (Relation)	<u>Sport</u>
Dallas Reynolds	Lance Reynolds (father)	Football
Matt Reynolds	Lance Reynolds Jr. (brother)	Football
Shawn Doman	Brandon Doman (cousin)	Football
Rex Doman	Brandon Doman (cousin)	Football
	Dee Doman (father)	Wrestling
Saia Hafoka	Spencer Hafoka (brother)	Football
Mark Staffieri	Mike Staffieri (father)	Baseball
Kelly Poppinga	Brady Poppinga (brother)	Football
	Dennis Poppinga (father)	Football
Bryan Kehl	Ed and Brandon Kehl (brothers)	Football
Quinn Gooch	Gary Gooch (father)	Basketball
	David Gooch (brother)	Football
Austin Collie	Scott Collie (father)	Football
	Zac Collie (brother)	Football
Brett Denney	Ryan and John (brothers)	Football
Kellen Fowler	Blaine Fowler (father)	Football
Mitch Payne	Matt Payne (brother)	Football
Harvey Unga	Jackson Unga (father)	Football
John Pace	Corey Pace (father)	Football
	Wallace Hunt (grandfather)	Track

BEST IN THE MOUNTAIN WEST

Since the Mountain West Conference was formed in 1999, BYU has posted a record of 45-20 against league opponents, marking the most wins of any other conference opponent. The Cougars have also won a league-best four MWC titles (1999, 2001, 2006 and 2007). Listed below is the all-time MWC standings:

2000 and 2007). I	Jisted Delo	v is the an-	-unite ivi
<u>Team</u>	W	L	Pct.
BYU	45	20	.692
Utah	42	24	.656
New Mexico	38	28	.576
Colorado State	38	30	.559
Air Force	33	34	.493
San Diego State	27	38	.415
TCU	20	6	.769
Wyoming	19	48	.284
UNLV	16	49	.246

(Through Games of November 24, 2007)

THE TONGAN TRIO



BYU's Tongan Trio, featuring running backs Manase Tonga, Fui Vakapuna and Harvey Unga, was back in action against Eastern Washington. Vakapuna broke his hand Sept. 15 against Tulsa and missed the next

three weeks following surgery. The junior carried the ball 15 times for 37 yards against the Eagles. Tonga, Unga and Vakapuna have combined for 1,449 rushing yards and 852 yards receiving through the first 11 games, averaging 209.2 all-purpose yards per game. The Tongan Threesome has accounted for 46 percent of the Cougars' total offense. Tonga and Unga have been credited with 85 percent of the team's total rushing yards and 25 percent of the team's receiving yardage.

UNGA MAKING CLAIM FOR TOP FRESHMAN HONORS

Freshman running back Harvey Unga rushed 23 times for 141 yards against Utah giving him a season total of 1,050 yards rushing on the season. Unga, who is BYU's all-time rushing freshman, also scored the game-winnng touchdown. Unga was credited with 168 total yards against the Utes, including one reception for 27 yards. Unga is the first running back in BYU history to turn in six 100-yard rushing games during his freshman season. Against Eastern Washington, Unga was credited with 21 carries for 145 yards and one touchdown, averaging 6.9 yards per carry. Unga also totaled a team-high 57 yards receiving on four receptions, including a 22-yard touchdown to give BYU a 14-0 lead in the first quarter. Unga totaled a game-high 202 all-purpose yards. Unga has a team-leading 1,050 yards rushing on the season, averaging 95.5 yards per game. All totaled, Unga accounts for 49 percent of BYU's total rushing attempts and 69 percent of the team's total rushing yards.

DO NOT ENTER

The BYU defense has kept its opponent from reaching the end zone 23 out of the 44 quarters it has played this season. The Cougars' opponents have also been held without a first-half touchdown seven times in 2007.

PAPER OR PLASTIC

MWC sacks leader, Jan Jorgensen, recorded two sacks against the Utes giving him 10.5 sacks for the season. Jorgensen's sacks came with just more than 10 minutes remaining in the first and third quarters. The sophomore DL threw Utah QB Brian Johnson to the grass on a first-and-10 for a loss of nine yards in the first quarter and a loss of six in the third. Jorgensen has recorded a sack in four straight games.



Page 13 • BYU Football 2007

WHERE THEY RANK NATIONALLY

Several BYU players rank nationally in various statistical categories:

Max Hall:

Total Offense: 12th (309.9 yards per game) Passing Efficiency: 38th (135.65)

Austin Collie:

Kickoff Returns: 31st (26.1 yards per return) Receiving yards: 57th (73.1 yards per game) All-purpose yards: 67th (123.6 yards per game)

Harvey Unga:

Rushing yards: 38th (95.5 yards per game) All-purpose yards: 21st (150 yards per game)

Jan Jorgensen:

Sacks: 10th (.95 per game) Tackles for Loss: T-11th (1.6 TFL per game)

BYU:

Passing Offense:11th (311 yards per game) Total Offense: 20th (450.3 yards per game) Scoring Offense: 48th (29.6 points per game) Passing Efficiency: 38th (134.1) Rushing Defense: 9th (94.3 yards per game) Passing Defense: 30th (208.4 yards per game) Total Defense: 9th (302.7 yards per game) Scoring Defense: 9th (18 points per game) Pass Efficiency Defense: 23rd (112.8) Sacks: 35th (2.5 sacks per game) Kickoff Returns: 16th (23.9 yards)

POPPINGA NAMED MWC DEFENSIVE PLAYER OF THE WEEK



Senior linebacker Kelly Poppinga has been named the Mountain West Conference Defensive Player of the Week after recording a career-high 17 tackles in the Cougars' 27-22 win over TCU on Thursday. Poppinga's performance marked the most number of tackles by a BYU defender in a single game since Rob Morris registered 17 tackles against San Diego State during the 1998 season. Overall, the Evanston, Wyo., native was credited with seven solo and 10 assisted takedowns, a four-yard tackle for

loss, a QB hurry and a 22-yard interception. Holding a 17-9 lead early in the third quarter, Poppinga intercepted an Andy Dalton pass and returned it 22 yards to the TCU 3-yard line. One play later, Harvey Unga scored on a three-yard run, giving the Cougars' what would be the game-winning touchdown. The play marked Poppinga's first interception of the season. Poppinga was most effective against the TCU rushing attack, recording 11 tackles on plays that had a net gain of five yards or less. (Nine stops were for four yards or less and six tackles were for three yards or less.) Poppinga leads the Cougars with 94 tackles, including 34 in the last three games. He is ranked 70th in the nation with 8.6 tackles per game.

WHAT HAS BYU DONE THAT NO OTHER TEAM HAS DONE?

BYU is the only team in the nation that has not allowed a 100-yard rusher. Prior to Saturday's game, LSU had not allowed a 100-yard rusher; however, Arkansas' Darren McFadden rushed for 206 yards in the Razorbacks' overtime victory in Baton Rouge. Following is a look at the top rusher for each of the Cougars' 10 opponents:

Utah:	Mack, 56 yards
Wyoming:	Seldon, 28 yards
TĊU:	Dalton, 60 yards
Colorado State:	Johnson, 72 yards
Eastern Washington:	Morris, 33 yards
UNLV:	Summers, 50 yards
New Mexico:	Ferguson, 87 yards
Air Force:	Smith 47 yards (Hall, 19 yards)
Tulsa:	Adams, 79 yards
UCLA:	
Arizona:	Jennings, 27 yards
	- <i>,</i>

GETTING AN EARLY START

The Cougars have scored in seven of nine first drives this season and has allowed its opponent to score on five first drives. Following is a breakdown of BYU's game first drives and second-half first drives.

Game	BYU	Opponent
Arizona	Fumble (7-27; 2:51)	Downs (7-19; 2:59)
2nd Half	Missed FG (11-61; 5:15)	Punt (4-24; 2:32)
UCLA	Punt (3-4; 1:47)	Punt (5-16; 1:16)
2nd Half	TD (8-80; 4:10)	Punt (5-18; 2:31)
Tulsa	TD (8-57; 3:48)	Punt (3-5; 1:07)
2nd Half	INT (4-25; 0:55)	TD (0-0; 0:00)
Air Force	TD (6-43; 2:57)	INT (3-3, 1:01)
2nd Half	TD (10-80; 0:00)	Punt (3-5; 0:55)
New Mexico	TD (0-0; 0:00)	INT (4-12; 1:54)
2nd Half	Punt (5-13; 1:04)	Fumble (9-35; 4:16)
UNLV	Fumble (5-24; 1:27)	Punt (8-25; 3:59)
2nd Half	TD (10-66; 5:03)	Punt (3-6; 1:29)
EWU	TD (0-0, 0:00)	TD (2-19; :027)
2nd Half	INT (3-10; 1:26)	Punt (3-6; 1:34)
CSU	TD (7-80; 3:26)	Missed FG (6-34; 2:37)
2nd Half	TD (6-65; 2:17)	Punt (12-27; 5:38)
TCU	TD (7-50; 3:37)	Punt (5-30; 2:02
2nd Half	TD (1-3; 0:04)	INT (3-3; 0:52)
Wyoming	TD (5-46; 2:24)	TD (10-69; 4:14)
2nd Half	Punt (3(-2); 1:59)	TD (11-83; 5:11)
Utah	Punt (5-12; 1:28)	Punt (3-8; 1:32)
2nd Half	Punt (3-(-9); 1:17)	FG (12-47; 5:15)

2007 SCORING DRIVES

vs. Arizona

7 plays, 72 yards TOP 3:08 (TD) 7 plays, 36 yards TOP 3:15 (TD) 5 plays, 43 yards TOP 2:34 (TD)

at UCLA

11 plays, 53 yards TOP 3:23 (FG) 8 plays, 80 yards TOP 4:10 (TD) 2 plays, 40 yards TOP 0:28 (TD)

at Tulsa

8 plays, 57 yards TOP 3:48 (TD) 6 plays, 70 yards TOP 1:41 (TD) 4 plays, 57 yards TOP 1:59 (TD) 7 plays, 36 yards TOP 2:25 (TD) 4 plays, 45 yards TOP 2:25 (TD) 9 plays, 63 yards TOP 3:42 (TD) 6 plays, 83 yards TOP 1:38 (TD)

vs. Air Force

6 plays, 43 yards TOP 2:57 (TD) 12 plays, 56 yards TOP 5:58 (TD) 9 plays, 55 yards TOP 3:44 (FG) 10 plays, 80 yards TOP (TD) 11 plays, 80 yards TOP 4:40 (TD)

at New Mexico

1 play, 36 yards TOP 0:00 (TD) 7 plays, 57 yards TOP 2:15 (TD) 3 plays, 59 yards TOP 0:17 (TD) 4, plays, 31 yards TOP 1:27 (TD) 6 plays, 17 yards TOP 2:13 (FG)

at UNLV

12 playS, 93 yards TOP 6:10 (TD) 10 plays, 66 yards TOP 5:03 (TD) 14 plays, 63 yards TOP 6:41 (FG) 15 plays, 81 yards TOP 8:49 (TD)

vs. Eastern Washington

1 plays, 39 yards TOP 0:00 (TD) 13 plays, 85 yards TOP 4:24 (TD) 8 plays, 50 yards TOP 3:42 (TD) 2 plays, 19 yards TOP 0:27 (TD) 2 plays, 6 yards TOP 0:14 (TD) 3 plays, 17 yards TOP 1:11 (TD)

vs. Colorado State

7 plays, 80 yards TOP 3:26 (TD) 9 plays, 67 yards TOP 3:13 (TD) 5 plays, 57 yards TOP 1:13 (TD) 6, plays, 65 yards TOP 2:17 (TD) 6 plays, 65 yards TOP 2:27 (TD)

vs. TCU

7 plays, 50 yards TOP 3:37 (TD) 10 plays, 89 yards TOP 4:08 (TD) 12 plays, 61 yards TOP 4:59 (FG) 1, play, 3 yards TOP 0:04 (TD) 13 plays, 57 yards TOP 4:21 (FG)

at Wyoming

5 plays, 46 yards TOP 2:24 (TD) 11 plays, 90 yards TOP 4:48 (TD) 9 plays, 63 yards TOP 4:09 (TD) 10, plays, 69 yards TOP 4:14 (TD) 9 plays, 77 yards TOP 4:15 (TD)

vs. Utah

8 plays, 36 yards TOP 2:55 (FG) 9 plays, 67 yards TOP 3:04 (FG) 8 plays, 39 yards TOP 1:37 (FG) 7 plays, 80 yards TOP 0:56 (TD)



Page 13 • BYU Football 2007

THE MWC vs. THE BCS

The Mountain West Conference has the second-highest win total in the Football Bowl Subdivision against non-conference automatic-qualifying BCS opponents with eight wins. Following is a look at the number of wins each league has against non-conference, automatic-qualifying BCS opponents:

 ACC:
 9

 Big 10
 9

 Mountain West
 8

 Big East
 7

 Pac-10
 6

 Big 12
 5

 SEC
 5

 MAC
 5

 Sun Belt
 3

 C-USA
 2

 WAC
 0

MILESTONE MEN

Freshman running back Harvey Unga rushed 23 times for 141 yards against Utah, becoming the first freshman running back in BYU history to rush for more than a 1,000 yards in a season. Unga has totaled 1,650 total yards (1,050 rushing and 600 receiving) on the season, averaging 95.5 yards rushing and 54.5 yards receiving.

Sophomore quarterback Max Hall threw for 269 yards, setting a new single-season MWC sophomore record for total offense.

CONSECUTIVELY SPEAKING

Following is a list of the team and individual streaks:

A rushing TD was scored:	
A passing TD was scored: 0 games (Lat time	was against Wyoming)
The defense had an interception:	10 games
The defense had a sack:	5 games
BYU has had 100 net yards rushing:	
Harvey Unga has scored a TD:	6 games
Austin Collie has recorded at least 100 receiving yards:	4 games
Austin Collie has caught a pass:	7 games
Dennis Pitta has caught a pass:	11 games
Max Hall has thrown for 300 yards: 0 games (Last time	was against Wyoming)
Max Hall has thrown for 150 yards:	11 games
Max Hall has been intercepted:	1 game
Max Hall has been sacked:	1 game

SAN DIEGO STATE CONNECTIONS

WELCOME TO MIAMI

San Diego State sophomore wide receiver Jon Toledo's brother, Joe, is a current teammate of former BYU quarterback John Beck on the Miami Dolphins. Toledo was selected by Miami in the fourth round of the 2006 draft, while Beck was the Dolphins' second round pick in this past year's draft.

BACK IN THE DAY

San Diego State assistant head coach and defensive coordinator Bob Elliott was the secondary coach of the Iowa team that faced BYU in the 1991 Holiday Bowl. The Cougars and Hawkeyes played to a 13-13 tie.

OLD STOMPING GROUNDS

Prior to joining BYU's staff, outside linebackers coach Barry Lamb was the defensive coordinator at SDSU from 1989-93.

HIGH SCHOOL REUNIONS

Cougar sophomore defensive lineman Ian Dulan, freshman tight end Kaneakua Friel, sophomore offensive lineman R.J. Willing and Aztec sophomore tight end Waika Spencer all went to Kamehameha High School in Hawaii. Interestingly, all were teammates of each other at some point in their high school careers, with the exception of Friel and Willing who missed being teammates by one year.

BYU senior linebacker Markell Staffieri attended Torrey Pines High School in San Diego, Calif. Torrey Pines is the same school SDSU freshman offensive lineman Austin Bice went to.

Vic So'oto, the Cougars' sophomore tight end and Aztec senior wide receiver Brett Swain were teammates at Carlsbad High School in Carlsbad, Calif.

San Diego State wide receivers Marcus Montgomery and Roberto Wallace were teammates of BYU defensive lineman Russell Tialavea at Oceanside High School in Oceanside, Calif. Montgomery graduated one year ahead of Tialavea and Wallace. Graduating from Oceanside before all of them was Jose Perez, the Aztecs' redshirt freshman defensive back.

Saturday's game will feature another pair of former teammates on opposite sides of the ball. Cougar freshman defensive back G Pittman and Aztec freshman wide receiver Vincent Brown both played for Rancho Cucamonga High School in Rancho Cucamonga, Calif. Both graduated in 2006.



Page 14 • BYU Football 2007

GAME-BY-GAME CUMULATIVE DRIVE STATS

Teams	Drives	Plays	Yds	Avg. Start	3-and-Outs	Avg. Drive
BYU	13	57	392	Own 29	2	4.4 p, 30.2 yds
Arizona	11	71	255	Own 28	5	6.5 p, 23.2 yds
BYU	15	78	435	Own 23	5	5.2 p, 29 yds
UCLA	16	65	236	Own 38	5	4.1 p, 14.7 yds
BYU	17	94	694	Own 34	1	5.5 p, 40.8 yds
Tulsa	18	70	595	Own 28	2	3.9 p, 33 yds
BYU	11	77	452	Own 29	1	7 p, 41.1 yds
Air Force	11	53	231	Own 29	2	4.8 p, 21 yds
BYU	18	83	363	Own 33	5	4.6 p, 20.2 yds
New Mexic	co 18	74	346	Own 27	5	4.1 p, 19.2 yds
BYU	10	78	441	Own 27	1	7.8 p, 44.1 yds
UNLV	10	51	217	Own 28	2	5.1 p, 21.7 yds

Teams	Drives	Plays	Yds	Avg. Start	3-and-Outs	Avg. Drive
BYU	14	77	377	Own 43	2	5.5 p, 22.2 yds
EWU	14	64	266	Own 25	6	4.6 p, 19 yds
BYU	12	69	461	Own 29	1	5.8 p, 38.4 yds
CSU	13	78	311	Own 32	3	6 p, 23.9 yds
BYU	14	78	417	Own 33	3	5.6 p, 29.8 yds
TCU	13	76	352	Own 35	0	5.8 p, 27.1
BYU	12	76	497	Own 33	2	6.3 p, 41.4 yds
Wyoming	11	64	277	Own 20	4	5.8 p, 25.2 yds
BÝU	13	74	424	Own 24	2	5.7 p, 32.6 yds
Utah	12	68	244	Own 34	4	5.7 p, 20.3 yds

INDIVIDUAL CAREER-HIGHS

RUSHING

RUS	HING						
No.	Name	Attempts		Yards	Touc	hdowns	
1	Fui Vakapuna	16 (Boise Sta	. ,	· · /	96 (Tulsa, 2006) 3 (Uta		
11	Manase Tonga	14 (AFA, 200	,	54 (New Mexico, 200		vo times)	
45	Harvey Unga	25 (UNLV, 20	07)	177 (UNLV, 2007)	2 (Tw	vo times)	
REC	EIVING						
No.	Name	Receptions		Yards	Touc	chdowns	
2	Bryce Mahuika	3 (Utah, 2006	6)	50 (Boise State, 200	4)		
3	Michael Reed	8 (Tulsa, 200	/	132 (Tulsa, 2007)	, 1 (Se	even times)	
9	Austin Collie	10 (UNLV, 20		126 (Utah, 2007)	,	vo times)	
10	Matt Allen	6 (Two times)	,	108 (Boston College	(even times)	
11	Manase Tonga	6 (AFA, 2007		69 (ÀFA, 2007)	. ,	vo times)	
27	Joe Semanoff	2 (Four times		25 (New Mexico, 200		nree times)	
32	Dennis Pitta	7 (Two times)	/	114 (AFA, 2007)		FA, 2004)	
37	Vic So'oto	2 (Three time		33 (Arizona, 2007)	,	NLV, 2007)	
45	Harvey Unga	9 (Arizona, 20	/	127 (Arizona, 2007)	,	hree times)	
88	Andrew George	3 (Two times)	,	62 (UCLA, 2007)	`	,	
тас	KLES						
No.	Name	UT	AT	π	TFL	INT	Sacks
4	Brandon Howard	2 (Tulsa, 2007)	1(AFA, 2007)	2 (Tulsa, 2007)			
14	Corby Hodgkiss	5 (Two times)	7 (CSU, 2007)	7 (CSU, 2007)	1 (Three times)	1 (Two times)	1 (Twice)
16	Kellen Fowler	4 (Utah, 2007)	4 (Utah, 2007)	8 (Utah, 2007)	1 (Wyoming, 2007)		
17	G Pittman	3 (Arizona, 2007)		3 (Arizona, 2007)			
19	Andre Saulsberry	4 (UNLV, 2007)	1 (Wyoming, 2007)	4 (Two times)			
21	Ben Criddle	6 (Three times)	5 (Utah, 2007)	9 (Utah, 2007)	1 (Four times)	1 (Four times)	
25	Quinn Gooch	5 (Five times)	10 (CSU, 2007)	13 (CSU, 2007)	2 (Cal, 2005)	1 (Five times)	
29	Scott Johnson	2 (Two times)	3 (EWU, 2007)	4 (UNM, 2007)			
31	Chris Bolden	4 (EWU, 2007)	4 (CSU, 2007)	6 (EWU, 2007)	3 (EWU, 2007)		2 (EWU, 2007)
34	Kayle Buchanan	4 (Utah, 2005)	2 (Three times)	5 (Cal, 2005)	.5 (Cal, 2005)	1 (Two times)	
35	Matt Bauman	5 (Wyoming, 2007)	4 (EWU, 2007)	7 (Wyoming, 2007)	1 (Wyoming, 2007)		1 (Wyoming, 2007)
36	Markell Staffieri	9 (SDSU, 2005)	8 (AFA, 2004)	12 (SDSU, 2005)	2 (Two times)		1 (Two times)
41	Bryan Kehl	9 (UCLA, 2007)	7 (Utah, 2006)	12 (Ariz., 2007)	2.5 (Ariz., 2006)	1 (Three times)	1 (Six times)
42	Shawn Doman	2 (Seven times)	5 (Two Times)	6 (Three times)	1 (UCLA, 2007)	'	/
43	David Nixon	8 (TCU, 2007)	9 (CSU, 2003)	12 (CSU, 2003)	5 (Two times)		2 (CSU, 2003)
44	Dan Van Sweden	1 (Two times)	1 (Two times)	1 (Four times)	/		
46	Kelly Poppinga	7 (TCU, 2007)	13 (CSU, 2007)	17 (TCU, 2007)	3 (UCLA, 2007)	1 (Three times)	1 (SDSU, 2006)
55	E. Manumaleuna	3 (Two times)	3 (AFA, 2007)	4 (AFA, 2007)	2 (UNM, 2007)	'	1 (AFA, 2007)
77	lan Dulan	3 (UNLV, 2006)	3 (Two times)	5 (UNLV, 2006)	1 (Four times)		1 (Two times)
84	Jan Jorgensen	4 (Four times)	9 (CSU, 2007)	13 (CSU, 2007)	3 (Three times)		3 (CSU, 2007)
92	Brett Denney	3 (Wyoming, 2007)	4 (CSU, 2007)	5 (CSU, 2007)	1 (Three times)		1 (Three times)
	•		. ,		. ,		



2007 BYU SUPERLATIVES

Overall Record.	9-2
Current Streak	W8
MWC Record	7-0
Current Streak	W15
All-Time MWC Record	. 45-20 (.692)
Non-Conference Record	2-2
Current Streak	W1
2007 Home Record	6-0
Current Streak	
2007 Road Record	
Road Streak.	
Day Games	
Current Streak	
Night Games	
Current Streak	
When BYU Wins Coin Toss	
When BYU Loses Coin Toss	
When BYU Leads After First Quarter	
When BYU Trails After First Quarter	
When Tied After First Quarter	
When BYU Leads at the Half.	
When BYU Trails at the Half	
When BYU Leads After Third Quarter	
When BYU Trails After Third Quarter	
Record in September.	
Streak	W2
Record in October	2-0
Streak	
Record in November	
Streak	W4
Record in December	0-0
Streak	
Record vs. Top-25 Teams	0-1
Streak	
Record vs. Non-Ranked Teams.	9-1
Streak	W8
Record When BYU has 100-Yard Rusher	
Streak	
Record When Opponent has 100-Yard Rusher.	
Record When BYU has 300-Yard Passing	
Record When Opponent has 300-Yards Passing	0-1
When BYU Scores First.	8-1
When Opponent Scores First	1-1
On ESPN	
On ESPN2	
On TBS	
On VERSUS	
On CSTV	
On The mtn	

OPPONENT SNAPSHOT 2007 Overall Record

Opponent Arizona UCLA. Tulsa Air Force New Mexico UNLV Eastern Washington San Diego State Colorado State TCU Wyoming Utah	6 9 8 2 8 4 3 7 5	L 6 5 3 4 10 3 7 9 5 7 4	Pct. .455 .545 .750 .667 .200 .727 .364 .250 .583 .417 .667
2007 Road Record Opponent Arizona UCLA. Tulsa Air Force New Mexico UNLV Eastern Washington San Diego State Colorado State. TCU Wyoming Utah	2 4 3 1 2 1 2 1	L 4 3 2 3 5 2 4 5 4 5 4 5 3	Pct. 200 400 .667 .500 .500 .167 .600 .333 .167 .333 .167 .500
2007 Home Record Opponent Arizona	4 5 5 1 5 2 5 4	L 2 1 0 1 5 1 3 4 1 2 1	Pct. .667 .833 1.000 .833 .167 .833 .400 .333 .833 .667 .833
2007 Neutral Field Record Opponent THIS WEEK	W	L O	Pct. .000

Team Opponent Arizona Arizona State (Dec. 1) UCLA USC (Dec. 1) Tulsa Regular Season Finished Air Force Regular Season Finished New Mexico Regular Season Finished UNLV Regular Season Finished San Diego State BYU (Dec. 1) Colorado State Regular Season Finished TCU Regular Season Finished Wyoming Regular Season Finished Utah Regular Season Finished



IT'S HALL IN THE NUMBERS

Following is a statistcal look at Max Hall's career through 11 games:

CAREER HIGHS (Top Performances)							
Completions	Attempts	<u>Yards</u>	<u>TD Passes</u>	Comp. Percentage	Interceptions		
1. 34 (Tulsa, 2007)	57 (Tulsa, 2007)	537 (Tulsa, 2007)	4 (Tulsa, 2007)	73.3 (CSU, 2007)	3 (UNLV, 2007)		
2. 30 (UCLA, 2007)	52 (UCLA, 2007)	391 (UCLA, 2007)	3 (Two times)	70.3 (Wyoming, 2007)	2 (Tulsa, 2007)		
3. 26 (Three times)	44 (TCU, 2007)	355 (CSU, 2007)	2 (Four times)	69.7 (AFA, 2007)	1 (Six times)		
4. 23 (AFA, 2007)	40 (Two times)	331 (Wyoming, 2007)	1 (Three times)	66.7 (Arizona, 2007)			
5. 22 (CSU, 2007)	39 (Arizona, 2007)	305 (TCU, 2007)		63.6 (UNLV, 2007)			
	,	. ,					

Career Game-by-Game

Season	<u>Rushing</u>	Passing
2007	(No-Yds-TDs)	(C-A-Int-Yds-TDs)
Arizona	4-4-0	26-39288-2
UCLA	6-(-18)-0	30-52-1-391-2
Tulsa	6-11-0	34-57-2-537-4
Air Force	6-9-0	23-33-1-293-2
New Mexico	6-1-0	18-40-1-251-2
UNLV	4-4-0	21-33-3-214-1
Eastern Washington	3-13-1	15-30-1-156-1
Colorado State	2-(-18)-0	22-30-0-355-3
TCU	5-28-0	26-44-1-305-1
Wyoming	0-0-0	26-37-0-331-3
Utah	3-(-15)-0	17-40-1-269-0
San Diego State	. ,	

<u>Career Bests</u> Passing Yards: 537, at Tulsa (2007) Passing TDs: 4, at Tulsa (2007) Passing Attempts: 57, at Tulsa (2007) Long Pass: 66, vs. TCU (2007) Completions: 34, at Tulsa (2007) Comp. Percentage: 73.3, vs. CSU (2007) Rushing Yards: 28, vs. TCU (2007) Rushing TDs: 1, vs. Eastern Washington (2007) Rushing Attempts: 6 (Four times) Long Run: 20, (TCU, 2007)

Career Year-by-Year Totals

Career Passing		y-Year To	otals						Rushing			
Year 2007 Total	G 11 11	C-A-I 258-435 258-435		Pct. 59.3 59.3	Yds 3390 3390	Avg. 308.2 308.2	TDs 21 21	Effic. 135.65 135.65	Carries 45 45	Yds 19 19	Avg. 1.7 1.7	TD 1 1
A Look QB Max Hal		ected QE	First Year 2007 2007 2007 2007 2007 2007 2007 200	OI Ar UC Ai Ne UI E. CC TC W	eer Starts oponent izona CLA Ilsa r Force ew Mexico VLV Washingto olorado Sta CU yoming <u>ah</u>		Record W, 20-7 L, 17-2 L, 47-5 W, 31-2 W, 31-2 W, 31-2 W, 32-2 W, 35-2 W, 32-2 W, 17-7 9-2	7 5 24 14 22 16 22 10	CMP-ATT-YDS 26-39-288 30-52-391 34-57-537 23-33-293 18-40-251 21-33-214 15-30-156 22-30-355 26-44-305 26-37-331 17-40-269 258-435-3390	Pct. .667 .577 .596 .697 .450 .636 .500 .733 .591 .703 .425 .593	INT 0 1 2 1 1 3 1 0 1 0 1 0 1	TD 2 4 2 1 1 3 1 3 0 21
John Be	eck (Fr.)	2003 2003 2003 2004 2004 2004 2004 2004	Ai Sa Co No US Bo Co UI W	anford r Force an Diego Si Jolorado Sta bire Dame SC Dise State Jolorado Sta VLV yoming r Force	te	L, 14-1 L, 10-2 W, 44-3 L, 13-5 W, 20-7 L, 10-4 L, 27-2 W, 31-2 L, 20-2 W, 24-7 <u>W, 41-2</u> 5-6	4 36 8 17 2 2 2 2 1 2 4 24	22-45-279 19-35-193 17-26-180 10-23-136 7-10-96 18-34-194 20-35-390 24-42-238 34-67-358 10-24-139 20-31-319 201-372-2522	.489 .543 .654 .435 .700 .529 .571 .571 .507 .417 .645 .540	2 0 1 0 3 0 1 1 1 1 1 1	2 1 2 1 0 1 2 1 1 0 4 15
Brandor	ו Doma	an (Jr.)	2000 2001 2001 2001 2001 2001 2001 2001	Ut Tu Ne Ca UI Ut Ne Sa	ew Mexico ah Ilane evada alifornia NLV ah State ew Mexico r Force an Diego St olorado Sta	ate te	W, 37 W, 34-2 W, 70-3 W, 52-7 W, 44 W, 35-3 W, 54-3 W, 54-3 W, 63-3 W, 59-2 <u>W, 56-3</u>	27 35 36 31 34 20 33 21 34	21-35-349 16-29-284 25-31-278 11-21-222 23-37-281 24-34-293 22-41-258 20-32-338 15-19-154 21-27-284 214-340-3013	.600 .552 .806 .524 .667 .622 .706 .537 .625 .789 <u>.778</u> .629	1 0 0 1 1 0 0 0 1 5	0 1 3 1 3 2 4 3 4 2 1 24
Steve S	arkisia	n (Jr.)	1995 1995		r Force CLA		L, 12-3 L, 9-23		25-42-346 21-38-305	.595 .553	2 1	2 1



A Look At Selected QB First 11 Career Starts (cont.) 1005 San Diego State W. 31-19 31-39-405

A Look At Selected Q		Career Starts (cont.)					
	1995 1995 1995 1995 1995 1995 1995 1995	San Diego State Colorado State Arizona State Wyoming Hawaii Tulsa New Mexico Utah Fresno State	W, 31-19 W, 28-21 L, 21-29 W, 23-20 W, 45-7 W, 45-35 W, 31-13 L, 17-34 W, 45-28 7-4	31-39-405 17-32-254 19-29-282 23-39-283 19-24-266 23-34-326 18-27-303 23-47-268 31-34-399 249-385-3437	.795 .531 .655 .590 .792 .676 .667 .489 <u>.912</u> .647	1 2 1 0 1 0 4 0 14	1 3 0 3 1 2 2 3 20
Ty Detmer (So.)	1988 1989 1989 1989 1989 1989 1989 1989	New Mexico New Mexico Washington State Navy Utah State Wyoming Colorado State UTEP Hawaii Oregon Air Force	W, 65-0 W, 24-3 L, 41-46 W, 31-10 W, 37-10 W, 36-20 W, 45-16 W, 45-16 W, 49-24 L, 14-56 W, 45-41 W, 44-35 9-2	24-35-333 18-29-317 34-53-537 26-35-353 18-35-330 16-30-337 20-38-338 22-28-426 24-35-427 29-47-470 16-27-334 247-392-4202	.686 .621 .642 .743 .514 .533 .526 .786 .686 .617 .593 .630	0 0 2 0 2 2 2 2 1 14	5 0 4 2 3 2 3 1 3 4 30
Robbie Bosco (Jr.)	1984 1984 1984 1984 1984 1984 1984 1984	Pittsburgh Baylor Tulsa Hawaii Colorado State Wyoming Air Force New Mexico UTEP San Diego State Utah	W, 20-14 W, 47-13 W, 38-15 W, 18-13 W, 52-9 W, 41-38 W, 30-25 W, 48-0 W, 42-9 W, 34-3 W, 24-14 11-0	25-43-325 28-43-363 22-33-314 18-33-264 16-21-246 29-44-384 28-41-484 19-29-227 19-31-237 24-44-326 27-44-367 255-406-3537	.581 .651 .545 .762 .659 .683 .552 .613 .545 .614 .554	2 0 1 0 1 0 1 2 3 10	1 1 2 5 4 3 4 2 <u>3</u> 32
Steve Young (So.)	1981 1982 1982 1982 1982 1982 1982 1982	Utah State UNLV Georgia Air Force UTEP New Mexico Hawaii Colorado State Utah State Wyoming	W, 32-26 W, 41-45 W, 27-0 L, 14-17 L, 38-39 W, 51-3 W, 40-12 W, 39-25 W, 34-18 L, 17-20 W, 23-13 8-3	21-40-307 21-40-269 19-26-271 22-46-285 19-28-215 24-32-399 18-28-335 22-32-302 19-36-259 17-38-223 24-32-276 226-378-2806	.525 .525 .731 .478 .679 .750 .643 .688 .528 .447 .750 .598	1 4 1 6 0 2 0 3 4 1 0 22	1 1 1 2 2 2 1 1 15
Jim McMahon (So.)	1978 1978 1978 1978 1980 1980 1980 1980 1980 1980 <u>1980</u>	UTEP Wyoming San Diego State Utah UNLV New Mexico San Diego State Wisconsin Long Beach State Wyoming Utah State	W, 44-0 W, 48-14 W, 21-3 L, 22-23 W, 28-24 L, 21-25 W, 35-11 W, 28-3 W, 41-25 W, 52-17 W, 70-46 9-2	10-19-143 24-36-317 11-29-174 15-38-249 5-15-44 11-25-147 19-30-373 22-34-337 25-42-339 22-31-408 21-33-485 185-232-3016	.526 .667 .379 .395 .333 .440 .633 .647 .595 .710 .636 .797	1 1 3 0 1 1 0 1 2 3 14	1 1 1 0 2 4 3 4 4 4 6 27
Marc Wilson (So.)	1977 1977 1977 1977 1977 1977 1977 1978 1978	Colorado State Wyoming Arizona Utah Arizona State Long Beach State UTEP Oregon State Arizona State Colorado State New Mexico	W, 63-17 W, 10-7 W, 34-14 W, 38-8 L, 13-24 W, 30-27 W, 68-19 W, 10-6 L, 16-24 W, 32-6 W, 27-23 9-2	15-25-332 10-26-96 23-43-334 26-41-571 21-38-283 37-54-408 14-30-212 15-38-193 17-42-261 6-10-45 24-39-293 208-386-3028	.600 .385 .535 .634 .553 .685 .467 .395 .405 .600 <u>.615</u> .539	1 6 2 3 1 2 3 4 1 1 27	7 1 5 1 4 2 1 0 0 1 24



GAME-BY-GAME STARTERS

Offensive Starter	s										
Game	XR	ZR I	HR	TE	LT	LG	С	RG	RT	QB	HB
Arizona	Reed	Collie S	Semanoff (FB)	So'oto	D. Reynolds	Feinga	Aulai	Bright	Oswald	Ĥall	Vakapuna
UCLA	Reed	Collie 7	Fonga (RB)	So'oto	D. Reynolds	Feinga	Aulai	Bright	Oswald	Hall	Unga
Tulsa	Reed	Collie	Fonga (RB)	George	D. Reynolds	Feinga	Aulai	Bright	Oswald	Hall	Unga
Air Force	Reed	Allen S	Semanoff (FB)	Pitta	D. Reynolds	Feinga	Aulai	Bright	Oswald	Hall	Tonga
New Mexico	Reed	Allen 7	Гonga (RB)	Pitta	D. Reynolds	Reden	Aulai	Bright	Oswald	Hall	George
UNLV	Reed	Allen S	Semanoff (RB)	So'oto	D. Reynolds	Feinga	Aulai	Bright	Oswald	Hall	Unga
E. Washington	Reed	Collie S	So'oto (TE)	George	D. Reynolds	Reden	Aulai	Bright	Oswald	Hall	Unga
Colorado State	Reed	Collie S	Semanoff (FB)	Pitta	D. Reynolds	Feinga	Aulai	Bright	Oswald	Hall	Unga
TCU	Reed	Allen S	Semanoff (RB)	Pitta	D. Reynolds	Feinga	Aulai	Bright	Oswald	Hall	Tonga
Wyoming	Reed	Collie S	Semanoff (RB)	Pitta	D. Reynolds	Feinga	Aulai	Bright	Oswald	Hall	Unga
Utah	Reed	Allen S	Semanoff (RB)	George	D. Reynolds	Feinga	Aulai	Bright	Oswald	Hall	Unga
San Diego State											
Defensive Starter	s										
Game	LE	NT	RE	SLB	MLB	BLB	WLB	FC	FS	KAT	CB
Arizona	Dulan	Manumaleuna	Jorgensen	Kehl	Poppinga	Staffieri	Nixon	Buchanan	Gooch	Hodgkiss	Criddle
UCLA	Dulan	Manumaleuna	Jorgensen	Kehl	Poppinga	Staffieri	Nixon	Buchanan	Gooch	Hodgkiss	Criddle
Tulsa	Dulan	Manumaleuna	Jorgensen	Kehl	Poppinga	Staffieri	Nixon	Buchanan	Gooch	Hodgkiss	Criddle
Air Force	Dulan	Manumaleuna	Jorgensen	Kehl	Poppinga	Staffieri	Nixon	Buchanan	Gooch	Hodgkiss	Criddle
New Mexico	Dulan	Manumaleuna		Kehl	Poppinga	Staffieri	Nixon	Buchanan	Gooch	Hodgkiss	Saulsberry
UNLV	Dulan	Manumaleuna	0	Kehl	Poppinga	Staffieri	Nixon	Buchanan	Gooch	Hodgkiss	Saulsberry
E. Washington	Dulan	Manumaleuna	. 0	Kehl	Poppinga	Staffieri	Nixon	Buchanan	Gooch	Hodgkiss	Criddle
Colorado State	Dulan	Manumaleuna	. 0	Kehl	Poppinga	Staffieri	Nixon	Buchanan	Gooch	Hodgkiss	Criddle
TCU	Dulan	Manumaleuna	. 0	Kehl	Poppinga	Staffieri	Nixon	Buchanan	Gooch	Hodgkiss	Saulsberry
Wyoming	Denney	Manumaleuna	. 0	Kehl	Poppinga	Bauman	Nixon	Buchanan	Fowler	Hodgkiss	Criddle
	-		0			Staffieri	Nixon	Buchanan	Fowler	0	Criddle
Utah	Dulan	Manumaleuna	Jorgensen	Kehl	Poppinga	Stattieri				Hodgkiss	Criddle



THE LAST TIME

SPECIAL TEAMS A KICKOFF WAS RETURNED FOR A TD: BYU: 1998, M. Rigell at Hawaii, 96 yards (W, 31-9) Opp: 2005, C. Rodgers vs. TCU, 100 yards (L, 51-50)

A FIELD GOAL WAS BLOCKED: BYU: 2007 by B. Criddle vs. Air Force (W, 31-6) Opp: 2007 by J. Stinson at Wyoming (W, 35-10)

A BLOCKED FG RESULTED IN A TD: BYU: 2001, R. Denney at SDSU (W, 59-21)

A PUNT WAS BLOCKED: BYU: 2007, by T. Kozlowski vs. Eastern Washington (W, 42-7) Opp: 2006, by C. Tennial vs. Tulsa (W, 49-24)

A BLOCKED PUNT RESULTED IN A TD: BYU: 2004, by G. Lovely at Air Force (W, 41-24) Opp: 2005, by C. Wells, TD by G. Rybak vs. Air Force (W, 62-41)

A PAT WAS BLOCKED: BYU: 1998, D. Stevenson vs. Air Force (L, 20-13) Opp: 2006, Team at Utah (W, 33-31)

A PUNT WAS RETURNED FOR A TD: BYU: 2006, M. Jacobson (77 yards) vs.Wyoming (W, 55-7) Opp: 2001, C. Owens at Hawai'i (L, 72-45)

A TWO-POINT PAT WAS CONVERTED: BYU: 2007, A. Collie vs Utah (W, 17-10) Opp: 2007, Team at UNLV (W, 24-14)

A KICKER MADE FOUR FIELD GOALS: BYU: 2000, O. Pochman 4 at Utah (W, 34-27) Opp: 2003, D. Fitzpatrick 4 at Notre Dame (L, 33-14)

THE GAME WAS WON ON A LAST SECOND FG BYU: 2001, at Mississippi State (W, 41-38) Opp: 2006, at Arizona (L, 16-13)

HAD A 60-YARD PLUS PUNT: BYU: 2007, C.J. Santiago 75 yds at New Mexico (W, 31-24) Opp: 2007, Billy Vinnedge 65 yds at Wyoming (W, 35-10)

DID NOT PUNT DURING ENTIRE GAME: BYU: 2001, vs. Colorado State (W, 56-34)

MISC. OFFENSE HAD OVER 600 YARDS IN TOTAL OFFENSE: BYU: 2007, 694 at Tulsa (L, 55-47) Opp: 2001, 646 vs. Hawai'i (L, 72-45)

SCORED 50 POINTS: BYU: 2006, vs. Wyoming (W, 55-7) Opp: 2007, at Tulsa (L, 55-47)

SCORED 60 POINTS: BYU: 2005, vs. Air Force (W, 62-41) Opp: 2001, Hawai`i (L, 72-45)

THE PASSING GAME SCORED ON OVER 50-YARD PASS PLAY: BYU: 2007, A. Collie from M. Hall at New Mexico (W, 31-24) Opp: 2007, Ferguson 71 vds from D. Porterie at New Mexico (W, 31-24)

SCORED ON OVER 70-YARD PASS PLAY: BYU: 2006, J. Harline from Jo. Beck vs. New Mexico (W, 42-17) Opp: 2007, Ferguson 71 yds from D. Porterie at New Mexico (W, 31-24)

A RECEIVER HAD A 150-YARD GAME: BYU, 2005, T. Watkins 176 yds vs. TCU (L, 50-51) Opp: 2007, B. Marion 171 yds at Tulsa (L, 55-47) A RECEIVER HAD 10 OR MORE RECEPTIONS: BYU: 2006, C. Brown 11 at Boston College (L, 30-23) Opp: 2005, M. Stovall 14 and J. Samardzija 10 yds. at Notre Dame (L, 49-23)

A QUARTERBACK HAD 25 COMPLETIONS: BYU: 2007, M. Hall 26 at Wyoming (W, 35-10) Opp: 2006, J. Ballard 26 at TCU (W, 31-17)

A QUARTERBACK HAD 40 PASS ATTEMPTS: BYU: 2007, M. Hall 40 vs. Utah (W, 17-10) Opp: 2006, J. Ballard 49 at TCU (W, 31-17)

A QB HAD THREE OR MORE TD PASSES: BYU: 2007, M. Hall 3 at Wyoming (W, 35-10) Opp: 2007, P. Smith 5 at Tulsa (L, 55-47)

A WR HAD THREE OR MORE TD RECEPTIONS: BYU: 2006, J. Harline 3 at Utah (W, 33-31) Opp: 2007, C. Heinz 3 at Tulsa (L, 55-47)

THERE WAS A 400-YD PASSER: BYU: 2007, M. Hall 537 yds at Tulsa (L, 55-47) Opp: 2007, P. Smith 454 yds at Tulsa (L, 55-47)

HAD OVER 500 YARDS PASSING: BYU: 2007, M. Hall 537 yds at Tulsa (L, 55-47) Opp: 2001, Rolovich 543 Hawai`i (L, 72-45)

DID NOT THROW A TD PASS: BYU: 2007, vs. Utah (W, 17-10) Opp: 2007, vs. Utah (W, 17-10)

HAD LESS THAN 100 YARDS PASSING: BYU: 2003, vs. Utah 41 yds (L, 3-0) Opp: 2007, vs Air Force 98 yds (W, 31-6)

THE RUNNING GAME A RUSHER HAD MORE THAN 30 CARRIES: BYU: 2005, C. Brown 31 vs. Colorado State (W, 24-14) Opp: 2003, J. Jones 35 at Notre Dame (L, 33-14)

THERE WAS A 100-YARD RUSHER: BYU: 2007, H. Unga 141 vs. Utah (W, 17-10) Opp: 2006, R. Ferguson 138 vs. New Mexico (W, 42-17)

THERE WERE TWO 100-YARD RUSHERS: BYU: 2006, C. Brown 148, M. Hague 123 vs. UNLV Opp: 2005, Q. Ganther 131 and B. Ratiiff 112 vs. Utah (L, 41-34)

THERE WERE THREE 100-YARD RUSHERS: BYU: 2001, L. Staley 142, B. Doman 116, B. McDonald 110; vs. Tulane

A RUNNING BACK HAD FOUR RUSHING TDS: BYU: 2005, C. Brown 4 vs. Air Force (W, 62-41) Opp: 2002, C. Harridge 4 Air Force (L, 52-9)

HAD 300 OR MORE YARDS RUSHING: BYU: 2006, 308 vs. UNLV (W, 52-7) Opp: 2004, 354 at Utah (L, 52-21)

HAD LESS THAN 100 NET YARDS RUSHING: BYU: 2007, 44 at UCLA (L, 17-27) Opp: 2007, 9 at Wyoming (W, 35-10)

THERE WAS A 200-YARD RUSHER: BYU: 2005, C. Brown 219 vs. Air Force (W, 62-41) Opp: 2001, Childs (237) Colorado State (W, 56-34)

DEFENSE INTERCEPTION RETURNED FOR A TD: BYU: 2007, C. Hodgkiss vs. Eastern Washington 39 yards (W, 42-7) Opp: 2007, J. Nading vs. CSU 31 yards (W, 35-16) A FUMBLE WAS RETURNED FOR A TD: BYU: 2003, C. Bockwoldt at SDSU (W, 44-36) Opp: 2004, Nagahi at Utah (L, 21-52)

A SAFETY WAS SCORED: BYU: 2003, Team vs. Boise State (L, 50-12) Opp: 2004, at Boise State (L, 28-27)

THERE WAS A SHUTOUT: BYU: 2006, vs. Utah State (W, 38-0) Opp: 2003, vs. Utah (L, 3-0)

DEFENSE HAD A SHUTOUT IN THE FIRST HALF: BYU: 2007, vs Utah (W, 17-10) Opp: 2005, vs. Boston College 10-0 (L, 20-3)

A DEFENDER HAD TWO INTERCEPTIONS: BYU: 2002, B. Heaney vs. Ga. Tech (L, 29-18) Opp: 2007, B. Bell at UNLV (W, 24-14)

A DEFENDER HAD THREE INTERCEPTIONS: BYU: 2000, Smith vs. Wyoming (W, 19-7)

MISCELLANEOUS DEFEATED A RANKED OPPONENT: BYU: 2006, at TCU (W, 31-17) Opp: 2002, at Nevada (L, 28-31)

DID NOT SCORE A TOUCHDOWN: BYU: 2005, vs. Boston College (L, 20-3) Opp: 2006, at Colorado State (W, 24-3)

NO TURNOVERS: BYU: 2007, at Wyoming (W, 35-10) Opp: 2007, vs. Arizona (W, 20-7)

A TEAM ONLY HAD ONE PENALTY: BYU: 2003, vs. UNLV (W, 27-20) Opp: 2006, at Air Force (W, 33-14)

BYU PLAYED TO A SCORELESS TIE: BYU: 1957 vs. Wyoming

THE LAST TIME OVERTIME WAS PLAYED: BYU: 2006 at Boston College (L, 30-23)

TEAM WAS AHEAD AT HALF AND LOST: BYU: 2007, at Tulsa (ahead 34-31, lost 55-47) Opp: 2005, at New Mexico (ahead 21-13, lost 24-27)

10 OR MORE PENALTIES BY ONE TEAM: BYU: 2007, 10 at Wyoming (W, 35-10) Opp: 2006, 10 vs. Utah (W, 17-10)

OVER 100 PENALTY YARDS: BYU: 2007, 14-138 at Tulsa (L, 55-47) Opp: 2006, 10-110 vs. Miss. State (W, 41-28)

LOST FOUR OR MORE FUMBLES BYU: 2004, 4 vs. UNLV (L, 24-20) Opp: 2001, 4 at Hawaii (L, 72-45)

HAD FIVE OR MORE FUMBLES: BYU: 2004, 6 vs. UNLV (L, 24-20) Opp: 2000, 5 vs. Utah State (W, 38-14)

A DEFENDER HAD THREE FUMBLE RECOVERIES: BYU: 2005, J. Luettgerodt at Wyoming (W, 35-21)



OFFI	OFFENSE (vs. Utah) J DEFENSE (vs. Utah)														
POS		Name	Ht.	Wt.	Yr.	Exp.	Hometown/Last School	POS		. ,	Ht.	Wt.	Yr.	Exp.	Hometown/Last School
XR	3	Michael Reed	6-1	202	Jr.	2L	Baytown, TX / Robert E. Lee HS	LE	77	lan Dulan	6-1	270	So.		Hila, HI / Kamehameha-Hawaii HS
-or-	10	Matt Allen	6-0	177	Sr.	3L	Peoria, AZ / Cactus HS	-or-	92	Brett Denney	6-4	251	So.	1L	Thornton, CO / Legacy HS
HR	2	Bryce Mahuika	5-9	185	Jr.	2L	Vancouver, WA / Evergreen HS	NT	55	Eathyn Manumaleu	una	6-2	280	Fr.	HS Anchorage, AK / Timpview HS
	86	Daniel Tervort	5-11		So.	Sq.	Payson, UT / Southern Utah		71	Rick Wolfley	6-3	326	Fr.	RS	Afton, WY / Star Valley HS
-or-	20	Reed White	5-11	190	Jr.	TR	Gilbert, AZ / Arizona State	-or-	90	Mosese Foketi	6-0	270	Jr.	RS	Oakland, CA / Laney CC
ZR	10	Matt Allen	6-0	177	Sr.	3L	Peoria, AZ / Cactus HS	RE	84	Jan Jorgensen	6-3	260	So.	1L	Helper, UT / Carbon HS
-or-	9	Austin Collie	6-2	212	So.	1L	El Dorado Hills, CA / Oak Ridge HS		91	Judd Anderton	6-5	270	Sr.	3L	Tacoma, WA / Curtis HS
ΤE	32	Dennis Pitta	6-5	230	So.	1L	Moorpark, CA / Moorpark HS	SLB	41	Bryan Kehl	6-3	231	Sr.	3L	Salt Lake City, UT / Brighton HS
-or-	88	Andrew George	6-5	240	So.	1L	Englewood, CO / Cheery Creek HS		39	Grant Nelson	6-2	225	Fr.	RS	Hopewell, PA / Hopewell HS
-or-	37	Vic So'oto	6-3	233	So.	1L	Carlsbad, CA / Carlsbad HS	-or-	48	Austen Jorgensen	6-3	230	Fr.	HS	Mt. Pleasant, UT / North Sanpete HS
LT	65	Dallas Reynolds	6-5	328	Jr.	2L	Provo, UT / Timpview HS	MLB	46	Kelly Poppinga	6-2	240	Sr.	1L	Evanston, WY / Utah State Univ.
	64	RJ Willing	6-5	300	So.	1L	Kahuku, HI / Kamehameha HS		35	Matt Bauman	6-1	225	So.	1L	Salt Lake City, UT / Skyline HS
								-or-	47	Terrance Hooks	6-1	218	So.	1L	Tempe, AZ / Marcos de Niza HS
LG	76	Ray Feinga	6-5	322	Jr.	2L	West Valley City, UT / Hunter HS								
	75	Walter Kahaialii	6-3	320	Fr.	RS	Lahaina, HI / Kamehameha-Maui HS	BLB	36	Markell Staffieri	6-3	232	Sr.		Del Mar, CA / Torrey Pines HS
									42	Shawn Doman	6-2	219	So.	1L	Woodburn, OR / Canby HS
С	67	Sete Aulai	6-1	297	Sr.	1L	Carson, CA / El Camino JC								
	53	Tom Sorensen	6-5	315	So.	RS	Salt Lake City, UT / Vanderbilt	WLB		David Nixon	6-3	223	Jr.	2L	College Station, TX / A&M Con.
	- 4	T	o -	000					31	Chris Bolden	6-0	248	Sr.	2L	Hephzibah, GA / Riverside CC
RG	74	Travis Bright	6-5	320	Jr.	2L	Queen Creek, AZ / Highland HS	-	24	Kala Dahasas	~ 4	004	•	21	
	73	Jason Speredon	6-5	275	Fr.	RS	West Valley City, UT / Granger HS	FC	34 4	Kayle Buchanan Brandon Howard	6-1 5-9	201 170	Sr. So.	3L 1L	San Jose, CA / Santa Clara HS Riverside, CA / LaSierra HS
RT	68	David Oswald	6-8	325	Jr.	1L	Sandy, UT / Brighton HS								
	64	RJ Willing	6-5	300	So.	1L	Kahuku, HI / Kamehameha HS	BC	21	Ben Criddle	6-0	185		1L	Glendale, AZ / Glendale CC
			~ .		•			-or-	19	Andre Saulsberry	5-10	178	Sr.	1L	Long Beach, CA / Riverside CC
QB	15	Max Hall	6-1	200		TR	Mesa, AZ / Arizona State			A A A A A		000	~	0	
	6	Brenden Gaskins	6-5	220	S0.	TR	Farmington, NM / Glendale CC	KAT	14	Corby Hodgkiss		206		2L	Irving, TX / Irving HS
RB	11	Manase Tonga	6-0	234	Jr.	2L	San Mateo, CA / Aragon HS		18	Aaron Attig	6-2	204	So.	Sq.	Logandale, NV / Moapa Valley HS
ND	27	Joe Semanoff		234	Sr.	2L 2L	Lehighton, PA / Lehighton HS	FS	16	Kellen Fowler	6-0	195	Jr.	2L	Kaysville, UT / Davis HS
	21	Jue Semanon	5-11	220	01.	ZL	Lenighton, TA/ Lenighton Tio		21	Ben Criddle	6-0	185	Sr.	1L	Glendale, AZ / Glendale CC
HB	45	Harvey Unga	6-0	221	Fr.	RS	Provo, UT / Timpview HS								
	1	Fui Vakapuna	6-1	234	Jr.	2L	Glendale, UT / East HS								
005	-														
		TEAMS	114	14/4	V	F	llamateur // ast Cabaal								
POS	NO. 38	Name Mitch Doumo	Ht. 6-2	Wt. 201	Yr.	Exp. RS									
ĸ	30	Mitch Payne	0-2	201	ΓΙ.	кo	North Ogden, UT / Weber HS								
Р	26	CJ Santiago	6-2	215	Jr.	TR	Honolulu, HI / Orange Coast CC								
•	24	Brian Smith	6-3	165	Fr.		Orem, UT / Orem HS								
	2.	Bhan onnar	00	100		ne									
н	10	Matt Allen	6-0	177	Sr.	3L	Peoria, AZ / Cactus HS								
	2	Bryce Mahuika	5-9	185	Jr.		Vancouver, WA / Evergreen HS								
		,													
DS	56	Chris Muehlmann	6-0	205	Jr.	HS	American Fork, UT / American Fk HS								
	59	John Pace	6-2	210	Fr.	RS	Yorba Linda, CA / Espinosa HS								
							·								
KR	2	Bryce Mahuika	5-9	185	Jr.	2L	Vancouver, WA / Evergreen HS								
	9	Austin Collie	6-2	212	So.	1L	El Dorado Hills, CA / Oak Ridge HS								
							-								
PR	2	Bryce Mahuika	5-9	185	Jr.	2L	Vancouver, WA / Evergreen HS								
	9	Austin Collie	6-2	212	So.	1L	El Dorado Hills, CA / Oak Ridge HS								
								•							



GAME 1 • September 1, 2007 BYU vs Arizona LaVell Edwards Stadium • Provo, Utah

Score by Quarters Arizona Wildcats BYU Cougars	1 0 7	2 0 6	3 0 0	4 7 7	Score 7 20
Scoring Summary: 1st 06:02 BY - UNGA 2nd 00:38 BY - PITTA 4th 03:24 BY - UNGA 00:53 ARIZ - Mitch	2 yd pass fro 11 yd run (P	om HALL (P/ AYNE kick),	AYNE kick fa 5-43 2:34	ailed), 7-36	3:15
		ARIZ	BY		
FIRST DOWNS		11	22		
RUSHES-YARDS (NET	Γ)	19-32	32-104		
PASSING YDS (NET)	,	223	288		
Passes Att-Comp-Int		38-28-0	39-26-0		
TOTAL OFFENSE PLA	YS-YARDS	57-255	71-392		
Fumble Returns-Yards		0-0	0-0		
Punt Returns-Yards		1-22	1-9		
Kickoff Returns-Yards		4-91	1-0		
Interception Returns-Ya	ards	0-0	0-0		
Punts (Number-Avg)		8-46.1	5-38.6		
Fumbles-Lost		0-0	1-1		
Penalties-Yards		7-56	5-27		
Possession Time		26:22	33:38		
Third-Down Conversior		4 of 14	7 of 15		
Fourth-Down Conversion		0 of 2	0 of 1		
Blue-Zone Scores-Cha		1-2	2-4		
Sacks By: Number-Yar	ds	1-6	2-19		
RUSHING: Arizona Wil 2-minus 19. BYU Coug Max 4-4; TEAM 1-minu	ars-UNGA, H				

PASSING: Arizona Wildcats-Tuitama, Willie 26-36-0-216; Heavner, K. 2-2-0-7. BYU Cougars-HALL, Max 26-39-0-288.

RECEIVING: Arizona Wildcats-Jennings, C. 9-27; Thomas, Mike 7-48; Dean, D. 4-88; Turner, T. 4-14; Reese, T. 2-22; Gronkowski, R. 1-17; Mitchell, E. 1-7. BYU Cougars-UNGA, Harvey 9-127; REED, Michael 4-41; COLLIE, Austin 4-41; PITTA, Dennis 4-33; SO'OTO, Vic 2-33; SEMANOFF, Joe 1-8; VAKAPUNA, Fui 1-4; ALLEN, Matt 1-1.

INTERCEPTIONS: Arizona Wildcats-None. BYU Cougars-None.

FUMBLES: Arizona Wildcats-None. BYU Cougars-HALL, Max 1-1.

SACKS (UA-A): Arizona Wildcats-Cason, Antoine 1-0. BYU Cougars-JORGENSEN, Jan 1-0; DULAN, Ian 1-0.

TACKLES (UA-A): Arizona Wildcats-Larsen, Spencer 4-10; Cason,Antoine 6-3; Nelson, C. 4-4; Palmer,Ronnie 4-3; Patrick,D. 5-1; Krogstad,Dane 3-3; Parker,Jason 2-2; Fontenot,W. 3-0; Dotson,Lionel 3-0; Barnett,Yaniv 1-2; Mikaele, L. 1-1; Turner, J. 0-2; Horton, D. 0-2; Holmes, L. 0-2; Hall, C. 0-1; Egger, T. 0-1; Klyce, M. 0-1; Ross, D. 0-1; McCovy, A. 0-1. BYU Cougars-KEHL, Bryan 6-6; STAFFIERI, Mark 5-2; NIXON, David 3-3; GOOCH, Quinn 3-3; DOMAN, Shaun 2-4; JORGENSEN, Jan 2-3; POPPINGA, Kelly 2-2; HODGKISS, Corby 1-3; PITTMAN, G 3-0; CRIDDLE, Ben 1-2; MANUMALEUNA,Eth 1-2; BUCHANAN, Kayle 2-0; PAYNE, Mitch 1-0; DULAN, Ian 1-0; DENNEY, Brett 1-0; TEAM 1-0; VAN SWEDEN, Dan 0-1; BAUMAN, Matt 0-1.

GAME 2 • September 8, 2007 BYU vs No. 13 UCLA Rose Bowl • Pasadena, California

Score by Quarters	1	2	3	4	Score
BYU Cougars	0	3	14	0	17
UCLA	10	10	0	7	27

Scoring Summary:

1st 03:39 UCLA - Forbath 37 yd field goal, 8-60 2:54 01:58 UCLA - Brown 56 yd interception return (Forbath kick)

2nd 11:01 UCLA - Bell 4 yd run (Forbath kick), 4-47 1:41 03:28 UCLA - Forbath 40 yd field goal, 6-19 2:57

00:05 BY - PAYNE 27 yd field goal, 11-0 3:23

3rd 08:19 BY - COLLIE 5 yd pass from HALL (PAYNE kick), 8-80 4:10

06:04 BY - COLLIE 16 yd pass from HALL (PAYNE kick), 2-40 0:28 4th 01:12 UCLA - Markey 3 yd run (Forbath kick), 12-45 3:40

RUSHING: BYU-UNGA, 5-28; VAKAPUNA, 9-23; TONGA, 5-11; HALL, 6-minus 18. UCLA-Bell, 16-79; Markey, 16-50; Breazell, 1-7; Team 1-minus 2; Olson,Ben 3-minus 24.

PASSING: BYU-HALL, 30-52-1-391; TEAM 0-1-0-0. UCLA-Olson, 13-28-1-126.

RECEIVING: BYU-COLLIE, 7-79; PITTA, 5-66; ALLEN, 4-52; TONGA, 4-42; GEORGE, 3-62; UNGA, 3-43; REED, 3-28; SO'OTO, 1-19. UCLA-Everett, 5-66; Breazell,4-35; Ketchum, 2-13; Cowan, 1-8; Theriot, 1-4.

INTERCEPTIONS: BYU Cougars-BUCHANAN, Kayle 1-12. UCLA-Brown, T. 1-56.

FUMBLES: BYU-HALL, 2-1; SO'OTO, 1-1; MAHUIKA, 1-0; COLLIE, 1-0. UCLA-Olson,Ben 1-0.

SACKS (UA-A): BYU Cougars-DENNEY, Brett 1-0; KEHL, Bryan 1-0. UCLA-Davis, Bruce 2-0; Brown, Kevin 1-0; Blake, Tom 1-0.

TACKLES (UA-A): BYU Cougars-KEHL, Bryan 9-2; POPPINGA, Kelly 6-2; GOOCH, Quinn 5-2; HODGKISS, Corby 4-0; BUCHANAN, Kayle 3-1; DOMAN, Shaun 2-2; JORGENSEN, Jan 2-2; NIXON, David 2-2; MANUMALEUNA,Eth 3-0; CRIDDLE, Ben 2-1; MUEHLMANN, Chri 2-0; SANTIAGO, CJ 1-0; BOLDEN, Chris 1-0; BAUMAN, Matt 1-0; HALL, Max 1-0; FOWLER, Kellen 1-0; SULLIVAN, Sean 1-0; TEAM 1-0; DENNEY, Brett 1-0. UCLA-Keyes,Dennis 8-2; Davis,Bruce 6-1; Taylor,Christia 6-0; Brown,Trey 4-1; Horton,Chris 2-3; Carter,Reggie 4-0; Norris,Michael 3-1; Verner,AI 3-1; Whittington,Aa 3-0; Bosworth,Kyle 3-0; Brown,Kevin 2-1; Meadows,Chris 2-0; Bosworth,Korey 2-0; Harwell,Brigha 0-2; Slater,Matt 1-0; Ward,Jess 1-0; Blake,Tom 1-0; Ware,Aaron 0-1; Moline,Chase 0-1.



GAME 3 • September 15, 2007

BYU vs Tulsa Skelly Field at H.A. Chapman Stadium • Tulsa, Oklahoma

-	-			-				
Score by Quarters	1	2	3	4	Score		Quarters	1
BYU Cougars	7	27	6	7	47	Air Force		0
Tulsa	14	17	14	10	55	BYU Cou	igars	7
Scoring Summary:							•	
1st 10:05 BY - UNGA,				· · · · · · ·	a		Summary:	
04:28 TLS - HEINZ						1st	11:02	BY - TO
00:30 TLS - JOHN						2nd	14:54	BY - ALI
2nd 13:46 BY - COLL							01:14	5:58 BY - PA
13:36 TLS - MAR						3rd	10:54	BY - PA BY - UN
11:30 BY - PITTA 10:27 TLS - HEIN	, 13 ya passi 17, 19 ya passi	from HALL		. KICK), 4-57	0.57	Jiu	03:31	AF - CA
07:51 BY - TONG					0.57	4th	13:51	BY - TO
05:17 TLS - TRA				2.20		401	10.01	DI-10
03:11 BY - ALLEN				R kick failed	1-15 1.51			
3rd 14:00 TLS - ROBE					, 4-40 1.04	FIRST DO	OWNS	
10:45 TLS - ADA						-	S-YARDS (NE	T)
06:55 BY - TONG							GYDS (NET)	,
4th 11:51 TLS - HEINZ					2:57		tt-Comp-Int	
06:44 BY - REED,							FFENSE PL	AYS-YARD
04:21 TLS - TRAC				,,		Fumble F	Returns-Yards	S
	, ,	BY	TLS			Punt Ret	urns-Yards	
FIRST DOWNS		36	23			Kickoff R	eturns-Yards	
RUSHES-YARDS (NE	T)	36-157	33-105				ion Returns-	Yards
PASSING YDS (NET)		537	490			Punts (Ni	umber-Avg)	
Passes Att-Comp-Int		58-34-2	37-22-1			Fumbles-	Lost	
TOTAL OFFENSE PLA	YS-YARDS	94-694	70-595			Penalties	-Yards	
Fumble Returns-Yards		0-0	1-1			Possessi		
Punt Returns-Yards		3-16	1-11				wn Conversio	
Kickoff Returns-Yards		10-259	6-50				own Convers	
Interception Returns-Y	ards	1-13	2-49				e Scores-Ch	
Punts (Number-Avg)		4-48.2	6-38.5			Sacks By	: Number-Ya	ards
Fumbles-Lost		3-2	0-0			DUO UN	•	
Penalties-Yards		14-138	4-31				G: Air Force-	
Possession Time		35:04	24:56				NEY, 9-5; MC	
Third-Down Conversio		7 of 15	3 of 13			SEMANC	DFF, 1-0; TEA	AIVI I-MINUS
Fourth-Down Conversi		2 of 3	1 of 1			DACCINI	. Air Faraa (
Blue-Zone Scores-Cha		5-6	4-4			PASSING	G: Air Force-0	JARNET, I
Sacks By: Number-Yar	as	2-12	3-14			DECENT	NG: Air Forc	
	A 04 400. T						-TONGA, 6-6	,
RUSHING: BYU-UNG/ ADAMS, 18-79; WILLI/							IANOFF, 1-m	
6-minus 1; TEAM 2-mi			AIN, C. 1-		L, A.J. 2-7, Sivii 111,	1-2, 01		11103 1.
	1105 2.					INTERCE	EPTIONS: Ai	r Force-BIR
PASSING: BYU-HALL	34-57-2-53	7. TEAM 0-	1-0-0 Tuls	a-SMITH 21	-35-1-454 WHITMC			
A.J. 0-1-0-0; JOHNSO	·	, 10/00/0	1 0 0. 100	u Olwinn, 21	00 1 404, WHITING		S: Air Force	-HALL,1-0.
	.,							
RECEIVING: BYU-RE	ED, 8-132; P	ITTA, 6-113	; TONGA,	5-30; COLLI	E, 4-121; ALLEN,	SACKS ((UA-A): Air F	orce-RABC
4-54; UNGA, 2-35; SE	MANOFF, 2-2	20; MAHUII	(A, 1-12; C	GEORGE, 1-	11; SO'OTO, 1-9.			
Tulsa-JOHNSON, 5-95	; Marion, 3	3-171; HEIN	IZ, 3-98; T	OLIVER, 3-5	3; CLEMONS, C. 3-2	24; TACKLE	S (UA-A): Ai	r Force-TH
ADAMS, 2-12; FRANK	, 1-14; GRO	OMS, 1-12;	MEYER, 7	1-11.			AK, Garrett 4	
						,	RRIS JR, And	,
INTERCEPTIONS: BY	U-CRIDDLE	,1-13. Tulsa	-ROBERT	S, 1-49; CHA	MBERLAIN, C. 1-0.		LSON, Jake	
							ER, Willi 1-0	
FUMBLES: BYU Coug	jars-HALL, M	lax 2-1; GE	ORGE, An	drew 1-1. Tu	lsa-None.		igars-POPPI	
						1 1	2; NIXON, Da	
SACKS (UA-A): BYU-		JORGENS	EN, Jan 1-	0. Tulsa-DA\	/IS, 1-0; GARRISON	· · ·	; STAFFIER	
1-0; KARATEPEYAN, /	4. 1-0.						CRIDDLE, E	
						· · ·	NOLDS, Dal	,
TACKLES (UA-A): BY						Ierrance	1-0; RICHAF	KUSON, Br
lan 3-2 KEHL 3-2 CI	-2-2 F 3-2	STAFFIER	1 2-3 DO	MAN Sh 2-1	CHODGKISS 2-1	1		

TACKLES (UA-A): BYU-NIXON, 7-1; GOOCH, 5-3; POPPINGA, 6-0; JORGENSEN, Jan 3-2; KEHL, 3-2; CRIDDLE, 3-2; STAFFIERI, 2-3; DOMAN, Sh. 2-3; HODGKISS, 2-1; MANUMALEUNA, 2-0; BUCHANAN, 2-0; HOWARD, 2-0; DULAN, 1-1; SMITH, B. 1-0; FOWLER, 1-0; BAUMAN, 0-1; JOHNSON, 0-1; TAYLOR, 0-1; JORGENSEN, Aste 0-1.

GAME 4 • September 22, 2007

BYU vs Air Force

LaVell Edwards Stadium • Cougar Town, Utah

Score 47 55	Score by C Air Force BYU Couga		1 0 7	2 0 10	3 6 7	4 0 7	Score 6 31
:03 1 10	Scoring Su 1st 2nd 3rd 4th	ummary: 11:02 14:54 01:14 10:54 03:31 13:51	BY - ALLEI 5:58 BY - PAYN BY - UNGA AF - CARN	N, Matt 9 yd E, 42 yd fielo A, 29 yd pass IEY, 8 yd run	l goal, 9-55 3 from HALL, (SMITH, rus	(PAYNE, Mito 3:44	
5 1:54	PASSING N Passes Att- TOTAL OFI Fumble Re Punt Return Kickoff Retu Interception Punts (Nun Fumbles-Lo Penalties-Y Possession Third-Dowr Fourth-Dow Blue-Zone Sacks By: 1 RUSHING: 14; CARNE SEMANOF	ARDS (NET) Comp-Int FENSE PLA turns-Yards n Returns-Yards n Returns-Yards n Returns-Yards n Time n Conversion vn Conversion Scores-Cha Number-Yar Air Force-S EY, 9-5; MOF F, 1-0; TEAI	YS-YARDS ards ns ons nces ds MITH, 2-47;	ius 1. BYU-L	INGA, 22-11	1; TONGA, 1	.2-19; BYRD, 7- 4-41; HALL, 6-9;
6-11. Tulsa- J. 2-7; SMITH,	RECEIVIN 1-0. BYU-T	G: Air Force	-HALL, 6-80; 9; PITTA, 5-′	QUINTANA	1-10; DEKK	(ER, 1-7; SM	IITH, 1-1; ROOT, N, 3-22; SO'OTO,
-454; WHITMORE,			Force-BIRD, IALL,1-0. BY			1-1.	
121; ALLEN, O'OTO, 1-9. EMONS, C. 3-24; ERLAIN, C. 1-0. Ione. -0; GARRISON, W. GENSEN, IDGKISS, 2-1; TH, B. 1-0;	TACKLES 5-2; RYBAI 4-0; MORR 2-1; PAULS KEUCHLEI BYU Couga Bryan 2-2; Kayle 2-1; 1 Rick 0-3; C 0-2; REYN	(UA-A): Air K, Garrett 4- SON, Jake 0 R, Willi 1-0; ars-POPPIN NIXON, Dav STAFFIERI, RIDDLE, Be OLDS, Dalla	Force-THOM 1; RANDLE, 3-1; GIANNI -2; MARVIN, DEKKER, Tr GA, Kelly 4-2 vid 2-2; MAN Mark 2-1; St en 2-0; BAUN	IAS, Chris 1(Austin 3-2; E NI, Bobby 2- Jared 0-2; S avis 1-0; ANI 2; JORGENS UMALEUNA JLLIVAN, Se IAN, Matt 0- ENSEN, Aste	D-4; SHANOI 3IRD, Carsor 2; FOWLER 3MITH, Natha DERSON, Ar 3EN, Jan 3-3 ,Eth 1-3; DU van 2-1; NEL 2; GOOCH, 4	R, Aaron 8-4, h 2-3; KIRCH , Drew 2-2; L an 0-2; YEA0 ndre 0-1; KEI ; BOLDEN, 0 LAN, Ian 1-3 SON, Grant Quinn 0-2; H	JMALEUNA, 1-0. ; RABOLD, John IOFF, Aaron .ARSON, Stephen GER, Luke 1-0; MP, Ryan 0-1. Chris 4-0; KEHL, ; BUCHANAN, 1-2; WOLFLEY, ODGKISS, Corby 1-0; HOOKS,



GAME 5 • September 29, 2007 **BYU vs New Mexico** University Stadium • Albuquerque, New Mexico

Score by BYU Cou New Mexi		1 7 0	2 7 6	3 7 15	4 10 3	Score 31 24				
Scoring S 1st 2nd 3rd	Summary: 13:06 11:50 01:41 09:23 02:23	BY BY UNM BY UNM	TONGA, & FERGUS 2:43 COLLIE, & 0:17 FERGUS	COLLIE, 59 yd pass from HALL, (PAYNE, kick), 3-56 0:17 FERGUSON, 5 yd run (SULLIVAN, kick), 4-19 1:32						
4th	00:27 11:04 07:34 04:12	UNM BY UNM BY	FERGUSON, 71 yd pass from PORTERIE, (M/ pass from PORTERIE), 2-71 0:20 PITTA, 14 yd pass from HALL, (PAYNE, kick), 4 SULLIVAN, 43 yd field goal, 8-38 3:23 PAYNE, Mitch 22 yd field goal, 6-17 2:13							
PASSING Passes At TOTAL OI Fumble R Punt Retu Kickoff Re Interceptin Punts (Nu Fumbles-I Penalties- Possessic Third-Dow Fourth-Do Red-Zone Sacks By:	YARDS (NE YARDS (NET) tt-Comp-Int FFENSE PL/ eturns-Yards eturns-Yards on Returns-Y umber-Avg) Lost -Yards on Time yn Conversio swn Conversio Scores-Cha : Number-Yau	AYS-YARDS ards ns ions nces rds	BY 21 43-112 251 40-18-1 83-363 0-0 2-15 2-42 2-36 10-46.2 3-1 7-56 31:26 5 of 18 0 of 0 3-4 4-19	UNM 16 36-115 231 38-20-2 74-346 0-0 48 5-104 1-0 8-41.5 3-3 8-60 28:34 7 of 17 0 of 1 2-2 3-15		11 6-1 [.] TEAM 1-0				

RUSHING: BYU-UNGA, 22-56; TONGA, 13-54; SEMANOFF, 1-1; HALL, 6-1; TEAM 1-0. New Mexico-FERGUSON, 22-87; BAKER, 7-35; QUILLEN, 1-5; SMITH, 1-3; PORTERIE, 5-minus 15

PASSING: BYU-HALL, Max 18-40-1-251, New Mexico-PORTERIE, Donov 20-38-2-231,

RECEIVING: BYU-COLLIE, 4-98; PITTA, 4-49; REED, 3-24; UNGA, 2-34; ALLEN, 2-22; TONGA, 2-10; SEMANOFF, 1-14. New Mexico-SMITH, 7-53; BROWN, 5-34; FERGUSON, Rodne 4-105; BRUNO, Roland 2-28; MARK, Chris 1-14; QUILLEN, Matt 1-minus 3.

INTERCEPTIONS: BYU-KEHL, 1-36; GOOCH, 1-0. New Mexico-WRIGHT, DeAndre 1-0.

FUMBLES: BYU-HALL, 2-1; UNGA, 1-0. New Mexico-QUILLEN, 1-1; SOLOMON, 1-1; PORTERIE, 1-1.

SACKS (UA-A): BYU-STAFFIERI, 1-0; DENNEY, 1-0; DULAN, 1-0; KEHL, 1-0. New Mexico-TUOHY, 1-1; DONALDSON, 0-1; MOSLEY, 1-0.

TACKLES (UA-A): BYU Cougars-STAFFIERI, Mark 6-4: KEHL, Brvan 5-5: POPPINGA. Kelly 3-5; NIXON, David 4-2; HODGKISS, Corby 2-4; GOOCH, Quinn 3-2; JORGENSEN, Jan 2-2; JOHNSON, Scott 2-2; BAUMAN, Matt 2-2; DENNEY, Brett 2-2; MANUMALEUNA, Eth 2-1; DULAN, Ian 2-1; NELSON, Grant 1-2; BUCHANAN, Kayle 2-0; SAULSBERRY, And 1-0; WHITE, Reed 0-1; WOLFLEY, Rick 0-1.

GAME 6 • October 13, 2007 **BYU vs UNLV**

Sam Boyd Stadium • Las Vegas, Nevada Score by Quarters 2 3 4 Score 1 **BYU** Cougars 0 7 10 7 24 UNLV 3 3 Λ 8 14 Scoring Summary: LV AGUAYO, 37 yd field goal, 5-8 1:50 1st 07:44 TONGA, 3 yd run (PAYNE, kick), 12-93 6:10 06:30 2nd ΒY 02:45 LV AGUAYO, Sergio 43 yd field goal, 8-57 3:38 3rd 09:49 RY SO'OTO, 4 yd pass from HALL, (PAYNE, Mitch kick), 10-66 5:03 01:31 RY PAYNE, Mitch 27 yd field goal, 14-63 6:41 4th 03:15 ΒY UNGA, 5 yd run (PAYNE, Mitch kick), 15-81 8:49 01:11 ANTHONY, R. 5 yd pass from CLAYTON, Omar (FLAIR, IV Casey pass from CLAYTON, Omar), 11-71 1:55 ΒY LV FIRST DOWNS 26 14 RUSHES-YARDS (NET) 45-227 25-96 PASSING YDS (NET) 214 121 33-21-3 26-16-1 Passes Att-Comp-Int TOTAL OFFENSE PLAYS-YARDS 78-441 51-217 Fumble Returns-Yards 0-0 0-0 Punt Returns-Yards 1-0 1-4 Kickoff Returns-Yards 4-104 5-105 Interception Returns-Yards 1-12 3-15 Punts (Number-Avg) 1-37.0 5-41.2 Fumbles-Lost 2-1 0-0 Penalties-Yards 5-33 7-64 Possession Time 37:24 22:36 Third-Down Conversions 9 of 15 4 of 11 1 of 1 0 of 0 Fourth-Down Conversions Red-Zone Scores-Chances 4-5 2-2 Sacks By: Number-Yards 0-0 1-6 RUSHING: BYU Cougars-UNGA, Harvey 25-177; TONGA, Manase 10-36; SEMANOFF, Joe 4-14; HALL, Max 4-4; TEAM 2-minus 4. UNLV-SUMMERS, Frank 13-50; DIXON, Travis 8-28; CLAYTON, Omar 2-17; HO-CHING, J. 1-1; PEEPLES, David 1-0. PASSING: BYU Cougars-HALL, Max 21-33-3-214. UNLV-DIXON, Travis 11-21-1-78; CLAYTON, Omar 5-5-0-43.

RECEIVING: BYU Cougars-PITTA, Dennis 7-97; UNGA, Harvey 5-44; TONGA, Manase 2-23: SO'OTO. Vic 2-9: COLLIE. Austin 2-4: GEORGE. Andrew 1-15: ALLEN. Matt 1-12; REED, Michael 1-10. UNLV-WOLFE, Ryan 5-50; SUMMERS, Frank 4-12; ANTHONY, R. 2-27; STRAITEN, Aaron 2-19; FLAIR, Casey 2-6; HO-CHING, J. 1-7.

INTERCEPTIONS: BYU Cougars-KEHL, Bryan 1-12. UNLV-BELL, Beau 2-2; SHACKELFORD.E. 1-13.

FUMBLES: BYU Cougars-ALLEN, Matt 1-1; SO'OTO, Vic 1-0. UNLV-None.

SACKS (UA-A): BYU Cougars-None. UNLV-GEATHERS, J. 1-0.

TACKLES (UA-A): BYU Cougars-JORGENSEN, Jan 4-2; NIXON, David 3-2; STAFFIERI, Mark 4-0; SAULSBERRY, And 4-0; KEHL, Bryan 3-1; BAUMAN, Matt 3-1; MANUMALEUNA, Eth 3-0; POPPINGA, Kelly 2-1; HODGKISS, Corby 2-0; BOLDEN, Chris 2-0; CRIDDLE, Ben 1-1; GOOCH, Quinn 1-1; JOHNSON, Scott 0-2; HOOKS, Terrance 1-0; NELSON, Grant 1-0; ANDERTON, Judd 1-0; SULLIVAN, Sean 0-1; UNGA, Harvey 0-1; DENNEY, Brett 0-1; WHITE, Reed 0-1.

4-31 1:27



LaVell Edwards Stadium • Provo, Utah

GAME 8 • November 3, 2007

BYU vs Colorado State

GAME 7 • October 20, 2007 BYU vs Eastern Washington LaVell Edwards Stadium • Provo, Utah

Scor	e by Quarters	1	2	3	4	Score	Score by	Quarters	1	2	3	4	Score	
	ashington	0	7	0	0	7	Colorado		0	3	0	13	16	
	Cougars	14	7	14	7	42	Brigham Y	′oung	7	14	7	7	35	
	g						ľ	Ū						
Scor	ing Summary:						Scoring S	ummary:						
1st	13:34	BY	HODGK	ISS, 39 yd in	t. return (PA	YNE, kick)	1st	08:57	BY	REED, 9	/d pass fror	m HALL, (P	AYNE, kick), 7-80 3	3:26
	07:31	BY		22 yd pass fro	(, ,	2nd	14:02	CS	SMITH, J	ason 25 yd	field goal, 1	15-41 5:43	
	01101	2.	13-85 4:			,,		10:40	BY			YNE, kick)		
2nd	10:15	EWU		8 yd pass fro	m Nichols (I	Macias kick)		08:18	BY				, (PAYNE, kick), 5-5	57
Znu	10.15	LWO	10-71 3:					00.10	51	1:13	io ja pado		(1711112, 13010), 0 0	
	01:35	BY		13 yd run (PA	VNE kick)	8-50 3-12	3rd	12:43	BY		d run (PA)	NE, kick),	6-65 2.17	
2 rd							4th	08:20	CS				failed), 10-80 4:12	
3rd	14:19	BY		, 7 yd run (PA			401	05:44	BY				LL, (PAYNE, kick), 6	6 65
A.U.	03:14	BY		yd run (PAY)				03.44	ы	2:27	ri, 5 yu pa	55 II UIII I IA	LL, (FATINL, NICK), (0-05
4th	13:38	BY		JNA, 6 yd run	PATINE, K	ICK), 3-17		04.07	66		10000 21 v	d intoroonti	on roturn (CMITU I	(iok)
			1:11					04:07	CS	NADING,	Jesse 51 y	a intercepti	on return (SMITH, k	KICK)
					DV					CS	BY			
	TROMANO			EWU	BY					20	21			
	T DOWNS			14	23		FIRST DC		· -					
	HES-YARDS (NE	,		29-42	47-221			YARDS (NE		43-150	38-106			
	SING YDS (NET)			224	156			YDS (NET)		161	355			
	es Att-Comp-Int			35-21-3	30-15-1			t-Comp-Int		35-18-1	31-22-1			
	AL OFFENSE PL		5	64-266	77-377		1		AYS-YARDS	78-311	69-461			
Fumb	ole Returns-Yard	S		0-0	0-0		1	eturns-Yards	3	0-0	0-0			
Punt	Returns-Yards			0-0	5-47		Punt Retu			1-8	2-32			
Kicko	off Returns-Yards			7-125	2-75			turns-Yards		6-120	3-64			
Interd	ception Returns-	Yards		1-0	3-77			on Returns-Y	′ards	1-31	1-6			
Punts	s (Number-Avg)			8-36.0	6-32.5		Punts (Nu	mber-Avg)		6-46.0	4-35.0			
Fumb	oles-Lost			1-0	0-0		Fumbles-L	_ost		0-0	3-1			
Pena	Ities-Yards			6-47	6-40		Penalties-	Yards		5-30	4-30			
Poss	ession Time			27:31	32:23		Possessio	n Time		31:47	28:13			
Third	-Down Conversio	ons		4 of 15	5 of 16		Third-Dow	n Conversio	ons	8 of 18	4 of 11			
Fourt	h-Down Convers	sions		1 of 2	3 of 3		Fourth-Do	wn Convers	ions	1 of 2	1 of 1			
	Zone Scores-Cha			0-1	4-4		Red-Zone	Scores-Cha	ances	2-4	4-5			
	s By: Number-Ya			0-0	3-12		Sacks By:	Number-Ya	rds	2-17	3-18			
	,													
RUS	HING: Eastern W	/ashington-D	ale Morris	10-33: A.J. Jir	merson 6-1	5; Alex Smart 2-10;	RUSHING	: Colorado S	State-JOHNS	ON, Gartre	19-72; MYE	ERS, Micha	el 6-37; BELL, Kyle)
		•				nus 9. BYU Cougars-	5-28; HAN	IE, Caleb 1	3-13. Brighan	n Young-UN	GA, Harvey	/ 11-51; VAI	KAPUNA, Fui 10-29	9;
						; HALL, Max 3-13;	LATU, Wayne 8-26; SANTIAGO, CJ 1-15; TONGA, Manase 5-4; TEAM 1-minus 1; H							
	ANOFF, Joe 2-5.			.,		,	Max 2-minus 18.						,	
02.00														
PASS	SING: Eastern W	ashington-M	att Nichols	20-32-2-216 [.]	Alex Smart	1-3-1-8 BYU	PASSING	: Colorado S	state-HANIE,	Caleb 18-34	-1-161: KA	YLOR. Jimi	mie 0-1-0-0.	
	ars-HALL, Max 1								Max 22-30-0					
ooug	aro ni ce, max	10 00 1 100.								,				
REC	FIVING · Fastern	Washington	-Aaron Bov	ce 9-135 [.] Bry	nsen Brown	1 5-37; Shane Eller	RECEIVIN	IG: Colorado	o State-MOR	TON. Damo	n 5-62: WA	LKER. Johr	nny 4-26; ROBERTS	S.
						ars-UNGA, Harvey 4-							RTON, Dion 1-11.	-,
57 · R	FED Michael 3-	22. ALLEN	Matt 2-29 (SEORGE An	drew 2-25	SEMANOFF, Joe 2-6;			IE, Austin 8-1					
	LE, Austin 1-12;				uicw 2-20,	0EMANOT 1, 000 2-0,	GEORGE	Andrew 2-2	25 REED Mi	chael 2-21	TONGA M	anase 2-13	; SEMANOFF, Joe	1-5
COLI	-IL, Ausuit 1-12,	TTTA, Dem	115 1-5.					, , , , , , , , , , , , , , , , , , , ,	,	011001 2 2 1,	10110/1, 11		, 0211/ 11011,000	1 0.
INTE		actorn Wach	ington-Ryar	Kollov 1_0		rs-HODGKISS, Corby		PTIONS: Co	lorado State-		asse 1-31		DLE, Ben 1-6.	
	KEHL, Bryan 1-2				510 Couya	IS-IIODGRISS, COIDY		1 110110.00			330 1-01.1		JEE, DOIT 1-0.	
1-39,	NEFIL, DIYali 1-		, Quinin 1-1	ı.										
FUM		Nachington I	Aatt Nichola		unoro Non		FUMBLES	S: Colorado	State-None. E	Brigham You	ng-HALL, N	Max 2-1; UN	NGA, Harvey 1-0.	
FUM	BLES: Eastern V	vasnington-i	viatt inichois	5 I-U. BYU CO	bugars-ivon	3.								
							SACKS (L	JA-A): Color	ado State-GA	LUSHA, Ja	ke 1-0; WIL	LIAMS, Da	rry 1-0. Brigham	
	KS (UA-A): East		ton-None.	3YU Cougars	-BOLDEN,	Chris 2-0;	Young-JORGENSEN, Jan 2-1; NIXON, David 0-1.							
JOR	GENSEN, Jan 1-	0.						v - 1 1 - 1						
							TACKLES (UA-A): Brigham Young-POPPINGA, Kelly 2-13; JORGENSEN, Jan 4-9; GOOCH,						OCH,	
TAC	(LES (UA-A) : B	YU Cougars-	STAFFIER	, Mark 3-5; K	EHL, Bryan	3-4; BOLDEN, Chris	is Quinn 3-10; NIXÓN, David 1-6; HODGKISS, Corby 0-7; KEHL, Bryan 2-4; STAFFIERI,							
4-2; I	POPPINGA, Kelly	y 3-3; HODO	KISS, Corb	y 2-4; DOMA	N, Shaun 1	-5; CRIDDLE, Ben 4-1;								
						UMAN, Matt 0-4;	DULAN, Ian 1-3; NELSON, Grant 2-1; MANUMALEUNA, Eth 1-2; BUCHANAN, Kayle 1-2;							
						DERTON, Judd 1-2;								
	SON, Grant 0-3;												LEY, Rick 0-1; HOC	
	NEY, Brett 0-2; S							INOLIN, ASLE		JII 0-1, DAU	wizin, wall	UPI, WOLF		510,
50.1	, 2.54 0 2, 0		.,	,	.,, 00		I							



GAME 9 • November 8, 2007 BYU vs TCU

LaVell Edwards Stadium • Provo, Utah

Score by Quarters TCU Brigham Young	1 3 7	2 6 10	3 6 7	4 7 3	Score 22 27			
Scoring Summary: 1st 11:23 04:44 2nd 2nd 11:41 06:53 01:47 00:01 3rd 13:58 10:10 4th 13:06 03:49 03:49	BY TCU BY TCU BY TCU BY TCU BY TCU	UNGA, 15 yd run (PAYNE, kick), 7-50 3:37 Manfredini, Chr 38 yd field goal, 6-25 2:24 SEMANOFF, 1 yd pass from HALL, (PAYNE, ki 10-89 4:08 Manfredini, Chr 37 yd field goal, 4-7 1:23 PAYNE, 33 yd field goal, 12-61 4:59 Manfredini, Chr 33 yd field goal, 10-64 1:41 UNGA, 3 yd run (PAYNE, kick), 1-3 0:04 Brock, 1 yd run (Jackson, rush failed), 10-65 3: PAYNE, Mitch 29 yd field goal, 13-57 4:21 Johnson, 7 yd pass from Dalton, (Manfredini, ki 11-94 2:55						
FIRST DOWNS RUSHES-YARDS (NET) PASSING YDS (NET) Passes Att-Comp-Int TOTAL OFFENSE PL/ Fumble Returns-Yards Punt Returns-Yards Interception Returns-Y Punts (Number-Avg) Fumbles-Lost Penalties-Yards Possession Time Third-Down Conversio Fourth-Down Conversio Red-Zone Scores-Cha Sacks By: Number-Yar RUSHING: TCU-Dalto	AYS-YARDS ards ns ions nces rds	TCU 22 39-130 222 37-24-1 76-352 0-0 3-26 5-116 1-21 4-42.5 1-0 3-37 27:01 4 of 14 0 of 3 5-5 1-8	BY 19 34-112 305 44-26-1 78-417 0-0 12 6-83 1-22 5-39.8 1-1 4-30 32:59 13 of 20 0 of 0 5-6 3-29					
Brown, 7-8; Kerley, 1-8 5-17; VAKAPUNA, 4-3	; Brock,1-1. I	Brigham Yo	ung-UNGA	, 16-64; HA	ALL, 5-28; TONG			

PASSING: TCU-Dalton, 18-30-1-165; Jackson, 6-7-0-57. BYU-HALL, 26-44-1-305.

RECEIVING: TCU-Dickerson, 6-48; Moore, 4-61; Massey, 4-35; Johnson, 2-23; Bryant, 2-14; Brown, 2-14; Brock, 2-7; Kerley, 1-14; Young, 1-6. BYU-PITTA, 7-88; COLLIE, 4-109; REED, 3-23; TONGA, 3-19; ALLEN, 2-20; SO'OTO, 2-16; GEORGE, 2-16; UNGA, 2-13; SEMANOFF, 1-1.

INTERCEPTIONS: TCU-Bonner, Brian 1-21. Brigham Young-POPPINGA, Kelly 1-22.

FUMBLES: TCU-Jackson, 1-0. Brigham Young-SO'OTO,1-1.

SACKS (UA-A): TCU-Blake, 1-0. BY-JORGENSEN, 1-0; KEHL, 1-0; NIXON, 1-0.

TACKLES (UA-A): Brigham Young-POPPINGA, Kelly 7-10; NIXON, David 8-0; KEHL, Bryan 5-3; JORGENSEN, Jan 3-4; BOLDEN, Chris 3-2; STAFFIERI, Mark 3-2; CRIDDLE, Ben 4-0; GOOCH, Quinn 2-2; DENNEY, Brett 2-2; BUCHANAN, Kayle 3-0; HODGKISS, Corby 2-0; JOHNSON, Scott 2-0; HOOKS, Terrance 1-1; MANUMALEUNA, Eth **0-2;** UNGA,

Harvey 1-0; SAULSBERRY, And 1-0; PAYNE, Mitch 1-0; BAUMAN, Matt 1-0; FOKETI, Mosese 1-0; DULAN, Ian 0-1; MUNNS, Jason 0-1.

GAME 10 • November 17, 2007 BYU vs Wyoming War Memorial Stadium • Laramie, Wyoming

	war memorial Statium - Laranne, wyonning									
	Score by (Quarters	1	2	3	4	Score			
	Brigham Yo	oung	7	14	7	7	35			
	Wyoming	-	0	3	7	0	10			
	Scoring S	ummony								
	1st	10:37	BY		nuov 2 vd rur		ck), 5-46 2:24			
	2nd	09:56	BY				NE, kick), 11-90			
kick),	ZHQ	09.50	DI		u pass ironi	HALL, (FAT	NE, RICK), TT-90			
NCK),		04:42	BY	4:48 PITTA, 23 y 4:09	yd pass from	HALL, (PAY	'NE, kick), 9-63			
		01:40	WY		= Billy 20 vd	field goal, 1	0-68 3.02			
	3rd	10:46	BY				NE, kick), 10-69			
	ora	10.40	DI	4:14	ya passi non	,(17,11)	NE, NON, 10 00			
3:48		05:35	WY		2 vd run (VIN	NEDGE, kic	:k), 11-83 5:11			
-	4th	11:42	BY			E, kick), 9-77				
kick),		=	2.	oo, ., _ j		_,,, • • • •				
,,				BY	WY					
	FIRST DO	WNS		27	19					
		ARDS (NET	-)	36-135	24-9					
		YDS (NET)	/	362	268					
	Passes Att			40-28-0	40-24-1					
		FENSE PLA			64-277					
			13-TARDS	76-497						
		turns-Yards		0-0	0-0					
	Punt Returns-Yards			2-14	1-0					
		urns-Yards		3-94	5-79					
		n Returns-Ya	ards	1-32	0-0					
	Punts (Number-Avg)			3-36.7	6-45.5					
	Fumbles-Lost			0-0	3-0					
	Penalties-Yards			10-95	5-51					
	Possessior	n Time		34:39	25:21					
	Third-Dowr	n Conversior	IS	8 of 13	5 of 14					
	Fourth-Dov	vn Conversio	ons	0 of 1	0 of 2					
	Red-Zone	Scores-Char	nces	4-4	2-2					
		Number-Yar		3-23	0-0					
IGA,	RUSHING: Brigham Young-UNGA, 23-110; TONGA, 6-13; VAKAPUNA, 4-9; LATU, 3-3. Wyoming-SELDON, 9-28; MOORE, 6-15; BETSCHART, 1-2; DOSS, 1-minus 1; MARSH, 1-minus 5; TEAM 1-minus 12; SWEEN, 5-minus 18. PASSING: Brigham Young-HALL, Max 26-37-0-331; GASKINS, Brende 2-3-0-31. Wyoming-SWEEN, Karsten 17-29-1-217; DOSS, Jacob 7-11-0-51.									
vant, , 4-109; 2-13;	4-58; UNG Andrew1-1 MARSH, H	A, Harvey 3- 4; SO'OTO, loost 3-38; B	61; REED, N Vic 1-10. Wy ETSCHART,	lichael 3-26; oming-FORI Wade 3-35;	TONGA, Ma D, Michael 7 BOLLING, 0	anase 2-29; (-71; SELDOI	N, Wynel 4-30; OHNSON, Chris			
2.	INTERCEF	PTIONS: Brig	gham Young-	BUCHANAN	l, Kayle 1-32	. Wyoming-N	lone.			
	FUMBLES	: Brigham Yo	oung-None. \	Wyoming-DC	SS, 1-0; LE	WIS, 1-0; MC)ORE, 1-0.			
	•	A-A): Brigha Vyoming-Nor	•	RGENSEN,	Jan 1-0; DE	NNEY, Brett	1-0; BAUMAN,			
hl, DDLE, KISS, 2; TI,	Ben 4-1; P SAULSBEI NELSON, (OPPINGA, K RRY, And 3-	kelly 3-2; FO 1; KEHL, Bry OOKS, Terra	WLER, Kelle an 2-2; DEN	n 2-3; JORO NEY, Brett 3	ENSEN, Jar -0; NIXON, E				



GAME 11 • November 24, 2007 BVII vs liteb

Score b	y Quarters	1	2	3	4	Score
Utah		0	0	3	7	10
Brigham	n Young	0	3	3	11	17
Scoring	Summary:					
2nd	04:47	BY	PAYNE, M	litch 22 yd	field goal, 8	3-36 2:55
3rd	09:45	UT	SAKODA,	Louie 35 y	d field goal	, 12-47 5:15
	02:52	BY	PAYNE, N	litch 23 yd i	field goal, S	-67 3:04
4th	13:48	BY	PAYNE, N	litch 35 yd i	field goal, 8	3-39 1:37
	01:34	UT				0A, kick), 15-69 7:1
	00:38	BY	UNGA, 11	yd run (CC	OLLIE, pass	s from HALL), 7-80
			0:56			
			UT	BY		
FIRST DOWNS RUSHES-YARDS (NET)			14	21		
			39-115	33-155		
PASSIN	G YDS (NET))	129	269		
	Att-Comp-Int		29-17-2	41-17-1		
TOTAL OFFENSE PLAYS-YARDS			68-244	74-424		
Fumble Returns-Yards			0-0	0-0		
Punt Returns-Yards			1-3	1-6		
Kickoff Returns-Yards			4-71	1-26		
	tion Returns-	Yards	1-0	2-6		
(Number-Avg)		7-44.9	4-40.5		
Fumbles			0-0	2-1		
	s-Yards		10-94	5-48		
	sion Time		31:17	28:43		
	own Conversi		7 of 18	5 of 17		
	Down Convers		0 of 0	2 of 3		
	ne Scores-Ch		2-3	4-4		
Sacks E	sy: Number-Ya	ards	1-9	3-24		

BROOKS, Jereme 3-7; WESSON, Elijah 1-5; TEAM 1-minus 1; BROWN, Freddie 1-minus 5. Brigham Young-UNGA, Harvey 23-141; TONGA, Manase 4-19; SEMANOFF, Joe 3-10; HALL, Max 3-minus 15.

PASSING: Ut-JOHNSON, B. 17-29-2-129. BYU-HALL, M. 17-40-1-269; COLLIE, A. 0-1-0-0.

RECEIVING: Utah-GODFREY, Bradon 7-73; RICHARDS, Derre 4-42; WESSON, Elijah 2-1; WILSON, Marquis 1-11; HERNANDEZ, Bria 1-2; BROWN, Freddie 1-0; ROGERS, Dallin 1-0. BYU-COLLIE, Austin 5-126; PITTA, Dennis 3-35; GEORGE, Andrew 3-20; REED, Michael 2-26; ALLEN, Matt 2-22; UNGA, Harvey 1-27; TONGA, Manase1-13.

INTERCEPTIONS: Utah-JIANNONI, J. 1-0. BYU-BAUMAN, M. 1-3; HODGKISS, Corby 1-3.

FUMBLES: Utah-None. Brigham Young-HALL, Max 1-0; UNGA, Harvey 1-1.

SACKS (UA-A): Utah-GAISON, Kepa 1-0. BYU-JORGENSEN, Jan 2-0; KEHL, Bryan 1-0.

TACKLES (UA-A): Brigham Young-POPPINGA, Kelly 2-10; CRIDDLE, Ben 4-5; FOWLER, Kellen 4-4; KEHL, Bryan 4-3; BAUMAN, Matt 4-2; BOLDEN, Chris 3-2; JORGENSEN, Jan 3-2; NIXON, David 3-1; HODGKISS, Corby 3-0; DENNEY, Brett 1-2; DULAN, Ian 1-1; NELSON, Grant 0-2; HOOKS, Terrance 0-2; DOMAN, Shaun 0-2; SULLIVAN, Sean 1-0; TAYLOR, Isaac 0-1; JORGENSEN, Aste 0-1; FOKETI, Mosese 0-1; WHITE, Reed 0-1.



BYU TEAM STATISTICS, 2007 SEASON

Date	Overall Opponent	Conference Score	Record	Record	Time	Attend
Sept. 01, 2007	Arizona	W, 20-7	1-0-0	0-0-0	3:11	64,525
Sept. 08, 2007	UCLA	L, 17-27	1-1-0	0-0-0	3:25	72,968
Sept. 15, 2007	Tulsa	L, 47-55	1-2-0	0-0-0	3:57	24,445
Sept. 13, 2007 Sept. 22, 2007	Air Force	L, 47-55 W, 31-6	2-2-0	1-0-0	2:52	64,502
					3:34	
Sept. 29, 2007	New Mexico	W, 31-24	3-2-0	2-0-0		34,204
Oct. 13, 2007	UNLV	W, 24-14	4-2-0	3-0-0	2:58	38,026
Oct. 20, 2007	Eastern Washington	W, 42-7	5-2-0	3-0-0	3:02	64,522
Nov. 3, 2007	Colorado State	W, 35-16	6-2-0	4-0-0	3:01	64,441
Nov. 8, 2007	TCU	W, 27-22	7-2-0	5-0-0	3:23	64,24
Nov. 17, 2007	Wyoming	W, 35-10	8-2-0	6-0-0	3:03	19,827
Nov. 24, 2007	Utah	W, 17-10	9-2-0	7-0-0	3:09	64,749
TEAM STATISTICS SCORING		BY 326	OPP 198			
Points Per Game		29.6	18.0			
FIRST DOWNS		264	180			
Rushing		85	64			
Passing		163	100			
Penalty		16	16			
RUSHING YARDAGI	E	1532	1037			
Yards gained rushin	Ig	1733	1333			
Yards lost rushing	•	201	296			
Rushing Attempts		413	356			
Average Per Rush		3.7	2.9			
Average Per Game		139.3	94.3			
TDs Rushing		20	10			
	-					
PASSING YARDAGE	-	3421	2293			
Att-Comp-Int		442-260-12	364-213-14			
Average Per Pass		7.7	6.3			
Average Per Catch		13.2	10.8			
Average Per Game		311.0	208.5			
TDs Passing		21	10			
TOTAL OFFENSE		4953	3330			
Total Plays		855	720			
Average Per Play		5.8	4.6			
Average Per Game		450.3	302.7			
KICK RETURNS: #-1		38-883	56-1062			
PUNT RETURNS: #-		22-153	18-120			
		14-217				
INT RETURNS: #-YA			12-172			
KICK RETURN AVER		23.2	19.0			
PUNT RETURN AVE		7.0	6.7			
INT RETURN AVERA	AGE	15.5	14.3			
FUMBLES-LOST		22-11	10-3			
PENALTIES-YARDS		82-692	58-471			
Average Per Game		62.9	42.8			
PUNTS-YARDS		53-2156	72-3022			
Average Per Punt		40.7	42.0			
Net punt average		35.4	36.8			
TIME OF POSSESS	ION/GAME	33:03	26:57			
3RD-DOWN CONVE		77/172	51/159			
3rd-Down Pct						
	DOLONIO	45%	32%			
4TH-DOWN CONVE	RSIONS	11/16	4/15			
4th-Down Pct		69%	27%			
SACKS BY-YARDS		27-186	17-106			
MISC YARDS		-5	0			
TOUCHDOWNS SC	ORED	43	23			
FIELD GOALS-ATTE	MPTS	9-14	13-15			
ON-SIDE KICKS		0-0	0-0			
BLUE-ZONE SCORE	ES	41-49 84%	24-29 83%			
BLUE-ZONE TOUCH		33-49 67%	15-29 52%			
PAT-ATTEMPTS		39-42 93%	17-18 94%			
ATTENDANCE		386980	189488			
Games/Avg Per Ga Neutral Site Games		6/64497	5/37898 0/0			
		4-4			T-4-1	
SCORE BY QUARTE Brigham Young	142	1st 63	2nd 3i 108 8i	rd 4th 2 73	Total 326	
0 0		30	55 5		198	
Opponents						



Individual Stats

Individual Sta		•							
RUSHING	GP	Att	Gain	Loss	Net	Avg	TD	Long	Avg/G
UNGA, Harvey	11	204	1075	25	1050	5.1	10	44	95.5
TONGA, Manase VAKAPUNA, Fui	10 8	75 56	260 180	12 29	248 151	3.3 2.7	8 1	11 14	24.8 18.9
SEMANOFF, Joe	11	14	33	23	31	2.2	0	6	2.8
LATU, Wayne	6	11	33	4	29	2.6	0	9	4.8
HALL, Max	11	45	137	118	19	0.4	1	20	1.7
SANTIAGO, CJ	11	1	15	0	15	15.0	0	15	1.4
TEAM	9	7	0	11	-11	-1.6	0	0	-1.2
Total	11	413	1733	201	1532	3.7	20	44	139.3
Opponents	11	356	1333	296	1037	2.9	10	45	94.3
DAGONIO	~								
PASSING	G 11	Effic	Cmp-Att 258-435		Pct	Yds 3390	TD 21	Lng	Avg/G
HALL, Max GASKINS, Brende	5	65.10	2-4-1	-11	59.3 50.0	3390 31	0	66 25	308.2 6.2
TEAM	9	0.00	0-2-0		0.0	0	0	0	0.2
COLLIE, Austin	11	0.00	0-1-0		0.0	0	Õ	0	0.0
Total	11		260-442	-12	58.8	3421	21	66	311.0
Opponents	11	112.81	213-364	-14	58.5	2293	10	75	208.5
RECEIVING	G	No.	Yds	Avg	TD	Long	Avg/G		
PITTA, Dennis	11	50	728	14.6	4	45	66.2		
COLLIE, Austin	11	47	804	17.1	5	66 52	73.1		
UNGA, Harvey	11 11	38 35	600 391	15.8 11.2	3 3	53 36	54.5 35.5		
REED, Michael ALLEN, Matt	11	27	295	10.9	3	22	26.8		
TONGA, Manase	10	27	248	9.2	0	25	24.8		
GEORGE, Andrew	11	15	188	12.5	Õ	28	17.1		
SO'OTO, Vic	11	10	98	9.8	1	19	8.9		
SEMANOFF, Joe	11	9	53	5.9	2	14	4.8		
MAHUIKA, Bryce	11	1	12	12.0	0	12	1.1		
VAKAPUNA, Fui	8	1	4	4.0	0	4	0.5		
Total	11	260	3421	13.2	21	66	311.0		
Opponents	11	213	2293	10.8	10	75	208.5		
	No.	Vde	Ava	TD	Long				
PUNT RETURNS MAHUIKA, Bryce	17	Yds 139	Avg 8.2	0	Long 25				
COLLIE, Austin	3	9	3.0	0	6				
WHITE, Reed	2	5	2.5	0	3				
Total	22	153	7.0	0	25				
Opponents	18	120	6.7	0	22				
INTERCEPTIONS	No.	Yds	Avg	TD	Long				
KEHL, Bryan	3	75	25.0	1	36				
-									
GOOCH, Quinn	3	12	4.0	0	11				
GOOCH, Quinn CRIDDLE, Ben	3 2	12 19	4.0 9.5	0 0	11 13				
GOOCH, Quinn CRIDDLE, Ben HODGKISS, Corby	3 2 2	12 19 42	4.0 9.5 21.0	0 0 1	11 13 39				
GOOCH, Quinn CRIDDLE, Ben HODGKISS, Corby BUCHANAN, Kayle	3 2	12 19	4.0 9.5 21.0 22.0	0 0	11 13				
GOOCH, Quinn CRIDDLE, Ben HODGKISS, Corby	3 2 2 2	12 19 42 44	4.0 9.5 21.0	0 0 1 0	11 13 39 32				
GOOCH, Quinn CRIDDLE, Ben HODGKISS, Corby BUCHANAN, Kayle BAUMAN, Matt	3 2 2 2 1	12 19 42 44 3	4.0 9.5 21.0 22.0 3.0	0 0 1 0 0	11 13 39 32 3				
GOOCH, Quinn CRIDDLE, Ben HODGKISS, Corby BUCHANAN, Kayle BAUMAN, Matt POPPINGA, Kelly	3 2 2 2 1 1	12 19 42 44 3 22	4.0 9.5 21.0 22.0 3.0 22.0	0 0 1 0 0 0	11 13 39 32 3 22				
GOOCH, Quinn CRIDDLE, Ben HODGKISS, Corby BUCHANAN, Kayle BAUMAN, Matt POPPINGA, Kelly Total Opponents	3 2 2 1 1 14 12	12 19 42 44 3 22 217 172	4.0 9.5 21.0 22.0 3.0 22.0 15.5 14.3	0 0 1 0 0 0 2 3	11 13 39 32 3 22 39 56				
GOOCH, Quinn CRIDDLE, Ben HODGKISS, Corby BUCHANAN, Kayle BAUMAN, Matt POPPINGA, Kelly Total Opponents KICK RETURNS	3 2 2 1 1 14 12 No.	12 19 42 44 3 22 217 172 Yds	4.0 9.5 21.0 22.0 3.0 22.0 15.5 14.3 Avg	0 0 1 0 0 2 3 TD	11 13 39 32 3 22 39 56 Long				
GOOCH, Quinn CRIDDLE, Ben HODGKISS, Corby BUCHANAN, Kayle BAUMAN, Matt POPPINGA, Kelly Total Opponents KICK RETURNS COLLIE, Austin	3 2 2 1 1 14 12 No. 21	12 19 42 44 3 22 217 172 Yds 547	4.0 9.5 21.0 22.0 3.0 22.0 15.5 14.3 Avg 26.0	0 0 1 0 0 2 3 TD 0	11 13 39 32 3 22 39 56 Long 53				
GOOCH, Quinn CRIDDLE, Ben HODGKISS, Corby BUCHANAN, Kayle BAUMAN, Matt POPPINGA, Kelly Total Opponents KICK RETURNS COLLIE, Austin MAHUIKA, Bryce	3 2 2 1 1 14 12 No. 21 13	12 19 42 44 3 22 217 172 Yds 547 307	4.0 9.5 21.0 22.0 3.0 22.0 15.5 14.3 Avg 26.0 23.6	0 0 1 0 0 2 3 TD 0 0	11 13 39 32 3 22 39 56 Long 53 61				
GOOCH, Quinn CRIDDLE, Ben HODGKISS, Corby BUCHANAN, Kayle BAUMAN, Matt POPPINGA, Kelly Total Opponents KICK RETURNS COLLIE, Austin MAHUIKA, Bryce PITTA, Dennis	3 2 2 1 1 14 12 No. 21 13 2	12 19 42 44 3 22 217 172 Yds 547 307 7	4.0 9.5 21.0 22.0 3.0 22.0 15.5 14.3 Avg 26.0 23.6 3.5	0 0 1 0 0 2 3 TD 0 0 0	11 13 39 32 3 22 39 56 Long 53 61 7				
GOOCH, Quinn CRIDDLE, Ben HODGKISS, Corby BUCHANAN, Kayle BAUMAN, Matt POPPINGA, Kelly Total Opponents KICK RETURNS COLLIE, Austin MAHUIKA, Bryce PITTA, Dennis ALLEN, Matt	3 2 2 1 1 14 12 No. 21 13 2 1	12 19 42 44 3 22 217 172 Yds 547 307 7 22	4.0 9.5 21.0 22.0 3.0 22.0 15.5 14.3 Avg 26.0 23.6 3.5 22.0	0 0 1 0 0 2 3 TD 0 0 0 0 0	11 13 39 32 3 22 39 56 Long 53 61 7 22				
GOOCH, Quinn CRIDDLE, Ben HODGKISS, Corby BUCHANAN, Kayle BAUMAN, Matt POPPINGA, Kelly Total Opponents KICK RETURNS COLLIE, Austin MAHUIKA, Bryce PITTA, Dennis ALLEN, Matt DOMAN, Shaun	3 2 2 1 1 14 12 No. 21 13 2 1 1	12 19 42 44 3 22 217 172 Yds 547 307 7 22 0	4.0 9.5 21.0 22.0 3.0 22.0 15.5 14.3 Avg 26.0 23.6 3.5 22.0 0.0	0 0 1 0 0 2 3 3 TD 0 0 0 0 0 0	11 13 39 32 3 22 39 56 Long 53 61 7 22 0				
GOOCH, Quinn CRIDDLE, Ben HODGKISS, Corby BUCHANAN, Kayle BAUMAN, Matt POPPINGA, Kelly Total Opponents KICK RETURNS COLLIE, Austin MAHUIKA, Bryce PITTA, Dennis ALLEN, Matt	3 2 2 1 1 14 12 No. 21 13 2 1	12 19 42 44 3 22 217 172 Yds 547 307 7 22	4.0 9.5 21.0 22.0 3.0 22.0 15.5 14.3 Avg 26.0 23.6 3.5 22.0	0 0 1 0 0 2 3 TD 0 0 0 0 0	11 13 39 32 3 22 39 56 Long 53 61 7 22				
GOOCH, Quinn CRIDDLE, Ben HODGKISS, Corby BUCHANAN, Kayle BAUMAN, Matt POPPINGA, Kelly Total Opponents KICK RETURNS COLLIE, Austin MAHUIKA, Bryce PITTA, Dennis ALLEN, Matt DOMAN, Shaun Total Opponents	3 2 2 1 14 12 No. 21 13 2 1 38 56	12 19 42 44 3 22 217 172 Yds 547 307 7 22 0 883	4.0 9.5 21.0 22.0 3.0 22.0 15.5 14.3 Avg 26.0 23.6 3.5 22.0 0.0 23.2	0 0 1 0 0 2 3 TD 0 0 0 0 0 0 0 0 0	11 13 39 32 3 22 39 56 Long 53 61 7 22 0 61				
GOOCH, Quinn CRIDDLE, Ben HODGKISS, Corby BUCHANAN, Kayle BAUMAN, Matt POPPINGA, Kelly Total Opponents KICK RETURNS COLLIE, Austin MAHUIKA, Bryce PITTA, Dennis ALLEN, Matt DOMAN, Shaun Total Opponents FUMBLE RETURNS	3 2 2 1 1 1 4 12 No. 21 13 2 1 1 38 56 No.	12 19 42 44 3 22 217 172 Yds 547 307 7 22 0 883 1062 Yds	4.0 9.5 21.0 22.0 3.0 22.0 15.5 14.3 Avg 26.0 23.6 3.5 22.0 0.0 23.2 19.0 Avg	0 0 1 0 0 2 3 TD 0 0 0 0 0 0 0 0 0 0 0 0 0 0 0 0 0 0	11 13 39 32 3 22 39 56 Long 53 61 7 22 0 61 45 Long				
GOOCH, Quinn CRIDDLE, Ben HODGKISS, Corby BUCHANAN, Kayle BAUMAN, Matt POPPINGA, Kelly Total Opponents KICK RETURNS COLLIE, Austin MAHUIKA, Bryce PITTA, Dennis ALLEN, Matt DOMAN, Shaun Total Opponents FUMBLE RETURNS Total	3 2 2 2 1 1 1 1 1 2 1 1 3 8 56 No. 0	12 19 42 44 3 22 217 172 Yds 547 307 7 22 0 883 1062 Yds 0	4.0 9.5 21.0 22.0 3.0 22.0 15.5 14.3 Avg 26.0 23.6 3.5 22.0 0.0 23.2 19.0 Avg 0.0	0 0 1 0 0 2 3 TD 0 0 0 0 0 0 0 0 0 0 0 0 0 0 0 0 0 0	11 13 39 32 3 22 39 56 Long 53 61 7 22 0 61 45 Long 0				
GOOCH, Quinn CRIDDLE, Ben HODGKISS, Corby BUCHANAN, Kayle BAUMAN, Matt POPPINGA, Kelly Total Opponents KICK RETURNS COLLIE, Austin MAHUIKA, Bryce PITTA, Dennis ALLEN, Matt DOMAN, Shaun Total Opponents FUMBLE RETURNS	3 2 2 1 1 1 4 12 No. 21 13 2 1 1 38 56 No.	12 19 42 44 3 22 217 172 Yds 547 307 7 22 0 883 1062 Yds	4.0 9.5 21.0 22.0 3.0 22.0 15.5 14.3 Avg 26.0 23.6 3.5 22.0 0.0 23.2 19.0 Avg	0 0 1 0 0 2 3 TD 0 0 0 0 0 0 0 0 0 0 0 0 0 0 0 0 0 0	11 13 39 32 3 22 39 56 Long 53 61 7 22 0 61 45 Long				
GOOCH, Quinn CRIDDLE, Ben HODGKISS, Corby BUCHANAN, Kayle BAUMAN, Matt POPPINGA, Kelly Total Opponents KICK RETURNS COLLIE, Austin MAHUIKA, Bryce PITTA, Dennis ALLEN, Matt DOMAN, Shaun Total Opponents FUMBLE RETURNS Total	3 2 2 2 1 1 1 1 1 2 1 1 3 8 56 No. 0	12 19 42 3 22 217 172 Yds 547 307 7 22 0 883 1062 Yds 0 22	4.0 9.5 21.0 22.0 3.0 22.0 15.5 14.3 Avg 26.0 23.6 3.5 22.0 0.0 23.2 19.0 Avg 0.0 11.0	0 0 1 0 0 2 3 TD 0 0 0 0 0 0 0 0 0 0 0 0 0 0 0 0 0 0	11 13 39 32 3 22 39 56 Long 53 61 7 22 0 61 45 Long 0				
GOOCH, Quinn CRIDDLE, Ben HODGKISS, Corby BUCHANAN, Kayle BAUMAN, Matt POPPINGA, Kelly Total Opponents KICK RETURNS COLLIE, Austin MAHUIKA, Bryce PITTA, Dennis ALLEN, Matt DOMAN, Shaun Total Opponents FUMBLE RETURNS Total Opponents	3 2 2 2 1 1 14 12 No. 21 1 38 56 No. 0 2	12 19 42 44 3 22 217 172 Yds 547 307 7 22 0 883 1062 Yds 0 22	4.0 9.5 21.0 22.0 3.0 22.0 15.5 14.3 Avg 26.0 23.6 3.5 22.0 0.0 23.2 19.0 Avg 0.0 11.0	0 0 1 0 0 2 3 TD 0 0 0 0 0 0 0 0 0 0 0 0 0 0 0 0 0 0	11 13 39 32 39 56 Long 53 61 7 22 0 61 45 Long 0 21	Pass	DXP	Şaf	Points
GOOCH, Quinn CRIDDLE, Ben HODGKISS, Corby BUCHANAN, Kayle BAUMAN, Matt POPPINGA, Kelly Total Opponents KICK RETURNS COLLIE, Austin MAHUIKA, Bryce PITTA, Dennis ALLEN, Matt DOMAN, Shaun Total Opponents FUMBLE RETURNS Total Opponents SCORING	3 2 2 2 1 1 1 1 1 2 1 1 3 8 56 No. 0	12 19 42 44 3 22 217 172 Yds 547 307 7 22 0 883 1062 Yds 0 22 L FGS	4.0 9.5 21.0 22.0 3.0 22.0 15.5 14.3 Avg 26.0 23.6 3.5 22.0 0.0 23.2 19.0 Avg 0.0 11.0	0 0 1 0 0 2 3 TD 0 0 0 0 0 0 0 0 0 0 0 0 0 0 0 0 0 0	11 13 39 32 3 22 39 56 Long 53 61 7 22 0 61 45 Long 0	Pass 0-0	DXP 0	Saf 0	Points 78
GOOCH, Quinn CRIDDLE, Ben HODGKISS, Corby BUCHANAN, Kayle BAUMAN, Matt POPPINGA, Kelly Total Opponents KICK RETURNS COLLIE, Austin MAHUIKA, Bryce PITTA, Dennis ALLEN, Matt DOMAN, Shaun Total Opponents FUMBLE RETURNS Total Opponents	3 2 2 2 1 1 1 1 1 1 1 2 1 1 38 56 No. 0 2 TD	12 19 42 44 3 22 217 172 Yds 547 307 7 22 0 883 1062 Yds 0 22	4.0 9.5 21.0 22.0 3.0 22.0 15.5 14.3 Avg 26.0 23.6 3.5 22.0 0.0 23.2 19.0 Avg 0.0 11.0	0 0 1 0 0 2 3 TD 0 0 0 0 0 0 0 0 0 0 0 0 0 0 0 0 0 0	11 13 39 32 22 39 56 Long 53 61 7 22 0 61 45 Long 0 21 Rcv				
GOOCH, Quinn CRIDDLE, Ben HODGKISS, Corby BUCHANAN, Kayle BAUMAN, Matt POPPINGA, Kelly Total Opponents KICK RETURNS COLLIE, Austin MAHUIKA, Bryce PITTA, Dennis ALLEN, Matt DOMAN, Shaun Total Opponents FUMBLE RETURNS Total Opponents SCORING UNGA, Harvey	3 2 2 2 1 1 14 12 No. 21 13 2 1 1 38 56 No. 0 2 TD 13	12 19 42 44 3 22 217 172 Yds 547 307 7 22 0 883 1062 Yds 0 22 Yds 0 22	4.0 9.5 21.0 22.0 3.0 22.0 15.5 14.3 Avg 26.0 23.6 3.5 22.0 0.0 23.2 19.0 Avg 0.0 11.0 XTs Kick 0-0	0 0 1 0 0 2 3 TD 0 0 0 0 0 0 0 0 0 0 0 0 0 0 0 0 0 0	11 13 39 32 22 39 56 Long 53 61 7 22 0 61 45 Long 0 21 Rcv 0	0-0	0	0	78
GOOCH, Quinn CRIDDLE, Ben HODGKISS, Corby BUCHANAN, Kayle BAUMAN, Matt POPPINGA, Kelly Total Opponents KICK RETURNS COLLIE, Austin MAHUIKA, Bryce PITTA, Dennis ALLEN, Matt DOMAN, Shaun Total Opponents FUMBLE RETURNS Total Opponents SCORING UNGA, Harvey PAYNE, Mitch	3 2 2 2 1 1 1 4 12 No. 2 1 1 3 2 1 1 3 8 5 6 No. 0 2 7 7 0 8 5	12 19 42 44 3 22 217 172 Yds 547 307 7 22 0 883 1062 Yds 0 22 IIIII FGS 0-0 9-13 0-0 0-0	4.0 9.5 21.0 22.0 3.0 22.0 15.5 14.3 Avg 26.0 23.6 3.5 22.0 0.0 23.2 19.0 Avg 0.0 11.0 XTs Kick 0-0 0-0 0-0	0 0 1 0 0 2 3 TD 0 0 0 0 0 0 0 0 0 0 0 0 0	11 13 39 32 32 39 56 Long 53 61 7 22 0 61 45 Long 0 21 Rcv 0 0 1	0-0 0-0 0-0 0-0	0 0 0 0	0 0 0 0	78 62 48 32
GOOCH, Quinn CRIDDLE, Ben HODGKISS, Corby BUCHANAN, Kayle BAUMAN, Matt POPPINGA, Kelly Total Opponents KICK RETURNS COLLIE, Austin MAHUIKA, Bryce PITTA, Dennis ALLEN, Matt DOMAN, Shaun Total Opponents FUMBLE RETURNS Total Opponents SCORING UNGA, Harvey PAYNE, Mitch TONGA, Manase COLLIE, Austin PITTA, Dennis	3 2 2 2 1 1 14 12 No. 21 13 2 1 1 38 56 No. 0 2 TD 13 0 8 5 4	12 19 42 44 3 22 217 172 Yds 547 307 7 22 0 883 1062 Yds 0 22 P/ FGs 0-0 9-13 0-0 0-0 0-0	4.0 9.5 21.0 22.0 3.0 22.0 15.5 14.3 Avg 26.0 23.6 3.5 22.0 0.0 23.2 19.0 Avg 0.0 11.0 XTs Kick 0-0 35-36 0-0 0-0 0-0	0 0 1 0 0 2 3 TD 0 0 0 0 0 0 0 0 0 0 0 0 0	11 13 39 32 32 39 56 Long 53 61 7 22 0 61 45 Long 0 21 Rcv 0 0 1 1 0	0-0 0-0 0-0 0-0 0-0	0 0 0 0	0 0 0 0	78 62 48 32 24
GOOCH, Quinn CRIDDLE, Ben HODGKISS, Corby BUCHANAN, Kayle BAUMAN, Matt POPPINGA, Kelly Total Opponents KICK RETURNS COLLIE, Austin MAHUIKA, Bryce PITTA, Dennis ALLEN, Matt DOMAN, Shaun Total Opponents FUMBLE RETURNS Total Opponents SCORING UNGA, Harvey PAYNE, Mitch TONGA, Manase COLLIE, Austin PITTA, Dennis REED, Michael	3 2 2 2 1 1 14 12 No. 21 13 2 1 1 38 56 No. 0 2 TD 13 0 8 5 4 3	12 19 42 44 3 22 217 172 Yds 547 307 7 22 0 883 1062 Yds 0 22 Yds 0 22 FGS 0-0 9-13 0-0 0-0 0-0 0-0	4.0 9.5 21.0 22.0 3.0 22.0 15.5 14.3 Avg 26.0 23.6 3.5 22.0 0.0 23.2 19.0 Avg 0.0 11.0 XTs Kick 0-0 35-36 0-0 0-0 0-0	0 0 1 0 0 2 3 TD 0 0 0 0 0 0 0 0 0 0 0 0 0 0 0 0 0 0	11 13 39 32 22 39 56 Long 53 61 7 22 0 61 45 Long 0 21 Rcv 0 0 0 1 0 0	0-0 0-0 0-0 0-0 0-0 0-0	0 0 0 0 0	0 0 0 0 0	78 62 48 32 24 18
GOOCH, Quinn CRIDDLE, Ben HODGKISS, Corby BUCHANAN, Kayle BAUMAN, Matt POPPINGA, Kelly Total Opponents KICK RETURNS COLLIE, Austin MAHUIKA, Bryce PITTA, Dennis ALLEN, Matt DOMAN, Shaun Total Opponents FUMBLE RETURNS Total Opponents SCORING UNGA, Harvey PAYNE, Mitch TONGA, Manase COLLIE, Austin PITTA, Dennis	3 2 2 2 1 1 14 12 No. 21 13 2 1 1 38 56 No. 0 2 TD 13 0 8 5 4	12 19 42 44 3 22 217 172 Yds 547 307 7 22 0 883 1062 Yds 0 22 P/ FGs 0-0 9-13 0-0 0-0 0-0	4.0 9.5 21.0 22.0 3.0 22.0 15.5 14.3 Avg 26.0 23.6 3.5 22.0 0.0 23.2 19.0 Avg 0.0 11.0 XTs Kick 0-0 35-36 0-0 0-0 0-0	0 0 1 0 0 2 3 TD 0 0 0 0 0 0 0 0 0 0 0 0 0	11 13 39 32 32 39 56 Long 53 61 7 22 0 61 45 Long 0 21 Rcv 0 0 1 1 0	0-0 0-0 0-0 0-0 0-0	0 0 0 0	0 0 0 0	78 62 48 32 24

SEMANOFF, Joe HALL, Max VAKAPUNA, Fui SO'OTO, Vic HODGKISS, Corby KEHL, Bryan SMITH, Brian Total Opponents	2 1 1 1 1 0 43 23	0-0 0-0 0-0 0-0 0-0 0-0 0-1 9-14 13-15	0-0 0-0 0-0 0-0 0-0 0-0 4-6 39-42 17-18	0-0 0-0 0-0 0-0 0-0 0-0 0-0 0-0 0-0 0-2	0 0 0 0 0 0 1 2	0-0 1-1 0-0 0-0 0-0 0-0 0-0 1-1 2-3	0 0 0 0 0 0 0 0	0 0 0 0 0 0 0 0 0 0	12 6 6 6 6 4 326 198	
TOTAL OFFENSE HALL, Max UNGA, Harvey TONGA, Manase VAKAPUNA, Fui SEMANOFF, Joe GASKINS, Brende LATU, Wayne SANTIAGO, CJ TEAM Total Opponents	G 11 10 8 11 5 6 11 9 11	Plays 480 204 75 56 14 4 11 1 9 855 720	Rush 19 1050 248 151 31 0 29 15 -11 1532 1037	Pass 3390 0 0 0 31 0 0 3421 2293	Total 3409 1050 248 151 31 29 15 -11 4953 3330	Avg/G 309.9 95.5 24.8 18.9 2.8 6.2 4.8 1.4 -1.2 450.3 302.7				
FIELD GOALS PAYNE, Mitch SMITH, Brian	FGM- 9-13 0-1	FGA	Pct 69.2 0.0	01-19 0-0 0-0	20-29 6-6 0-0	30-39 2-3 0-0	40-49 1-3 0-1	50-99 0-1 0-0	Lg 42 0	Blk 2 0
FG SEQUENCE Arizona Wildcats UCLA Tulsa Air Force New Mexico UNLV Eastern Washington Colorado State TCU Wyoming Utah Numbers in (parenthe	36 (27) 44 (42) (22) (27) - (33),(2 41,56 48,(22	29) 2),(23),(3)))),(33)						
PUNTING SANTIAGO, CJ Total Opponents	No. 53 53 72	Yds 2156 2156 3022	Avg 40.7 40.7 42.0	Long 75 75 65	TB 8 8 11	FC 12 12 19	120 15 15 25	Blkd 0 0 1		
KICKOFFS PAYNE, Mitch SMITH, Brian Total Opponents	No. 34 29 63 47	Yds 2126 1685 3811 2852	Avg 62.5 58.1 60.5 60.7	TB 0 1 1 8	OB 3 2 5 1	Retn 1062 883	Net 43.3 38.5	YdLn 26 31		
ALL PURPOSE UNGA, Harvey COLLIE, Austin PITTA, Dennis TONGA, Manase MAHUIKA, Bryce REED, Michael ALLEN, Matt GEORGE, Andrew VAKAPUNA, Fui SO'OTO, Vic SEMANOFF, Joe KEHL, Bryan BUCHANAN, Kayle HODGKISS, Corby LATU, Wayne POPPINGA, Kelly CRIDDLE, Ben HALL, Max SANTIAGO, CJ GOOCH, Quinn WHITE, Reed BAUMAN, Matt TEAM	G 11 11 11 11 11 11 11 11 11 11 11 11 11	Rush 1050 0 248 0 0 0 151 0 31 0 0 29 0 0 0 29 0 0 0 19 15 0 0 0 0 -11 1532	Rec 600 804 728 248 12 295 188 4 98 53 0 0 0 0 0 0 0 0 0 0 0 0 0 0 0 0 0 0	PR 0 9 0 139 0 0 0 0 0 0 0 0 0 0 0 0 0 0 0 0 0 0 0	KOR 0 5547 7 0 307 0 22 0 0 0 0 0 0 0 0 0 0 0 0 0 0 0 0	IR 0 0 0 0 0 0 0 0 0 0 0 0 0 0 0 0 0 0 0	Tot 1650 1360 735 496 458 391 317 188 155 98 84 75 44 42 29 22 19 15 12 5 3 -11 6206	Avg/G 150.0 123.6 66.8 49.6 41.6 35.5 28.8 17.1 19.4 8.9 7.6 6.8 4.0 3.8 4.0 3.8 4.0 3.8 4.0 1.7 1.4 1.3 0.5 0.3 -1.2 564.2		



BRIGHAM YOUNG FOOTBALL

Nefensive	Statistics

Image:		Blkd Kick	Saf
41 KEHL, Bryan 11 44 34 78 10.5-49 4-31 3-75 3 1 1-0 84 JORGENSEN, Jan 11 31 35 66 17.0-95 11-71 . 1 5 . 43 NIXON, David 11 35 25 60 9.0-34 3-22 . 2 2 . 43 NIXON, David 11 35 25 60 9.0-34 3-22 . 2 2 . 43 STAFFIERI, Mark 10 24 26 50 5.0-16 1-9 14 HODGKISS, Corby 11 23 23 46 2.0-6 . 2-42 6 . . . 11 HODGKISS, Corby 11 23 23 46 1.0-1 . 2-19 5 . . . 12 CRIDDLE, Ben 10 27 18 45 1.0-1 . 2-19 5 . . .			
84 JORGENŠEN, Jan 11 31 35 66 17.0-95 11-71 . 1 5 . 43 NIXON, David 11 35 25 60 9.0-34 3-22 . 2 2 . 25 GOOCH, Quinn 9 22 30 52 0.5-1 . 3-12 4 . . 36 STAFFIERI, Mark 10 24 26 50 5.0-16 1-9 14 HODGKISS, Corby 11 23 23 46 2.0-6 . 2-42 6 . . 21 CRIDDLE, Ben 10 27 18 45 1.0-1 . 2-19 5 . . 35 BAUMAN, Matt 11 16 15 31 1.5-12 1-11 1-3 1 . 31 BOLDEN, Chris 11 17 12 29 5.5-25 2-10 . . 1 1-0	1		•
43 NIXON, David 11 35 25 60 9.0-34 3-22 . 2 2 . 25 GOOCH, Quinn 9 22 30 52 0.5-1 . 3-12 4 . . 36 STAFFIERI, Mark 10 24 26 50 5.0-16 1-9 14 HODGKISS, Corby 11 23 23 46 2.0-6 . 2-42 6 . . 21 CRIDDLE, Ben 10 27 18 45 1.0-1 . 2-19 5 . . 35 BAUMAN, Matt 11 16 15 31 1.5-12 1-11 1-3 1 1 . 31 BOLDEN, Chris 11 17 12 29 5.5-25 2-10 . . 1 1-0			
25 GOOCH, Quinn 9 22 30 52 0.5-1 . 3-12 4 . . 36 STAFFIERI, Mark 10 24 26 50 5.0-16 1-9 14 HODGKISS, Corby 11 23 23 46 2.0-6 . 2-42 6 . . 21 CRIDDLE, Ben 10 27 18 45 1.0-1 . 2-19 5 . . 35 BAUMAN, Matt 11 16 15 31 1.5-12 1-11 1-3 1 1 . 31 BOLDEN, Chris 11 17 12 29 5.5-25 2-10 . . 1 1-0			
36 STAFFIERI, Mark 10 24 26 50 5.0-16 1-9 .<	•		
14 HODGKISS, Corby 11 23 23 46 2.0-6 . 2-42 6 . . 21 CRIDDLE, Ben 10 27 18 45 1.0-1 . 2-19 5 . . 35 BAUMAN, Matt 11 16 15 31 1.5-12 1-11 1-3 1 1 . 31 BOLDEN, Chris 11 17 12 29 5.5-25 2-10 . . 1 1-0			
21 CRIDDLE, Ben 10 27 18 45 1.0-1 . 2-19 5 . . 35 BAUMAN, Matt 11 16 15 31 1.5-12 1-11 1-3 1 1 . 31 BOLDEN, Chris 11 17 12 29 5.5-25 2-10 . 1 1-0			
35 BAUMAN, Matt 11 16 15 31 1.5-12 1-11 1-3 1 1 31 BOLDEN, Chris 11 17 12 29 5.5-25 2-10 . 1 1-0			
31 BOLDEN, Chris 11 17 12 29 5.5-25 2-10 1 1-0		1	
31 BOLDEN, Chris 11 17 12 29 5.5-25 2-10			
34 BUCHANAN, Kayle 11 17 7 24 2-44 8			
92 DENNEY, Brett 11 11 13 24 3.5-17 3-16	-		
55 MANUMALEUNA,Eth 11 13 10 23 3.0-8 1-5	•		•
77 DULAN, Ian 10 8 11 19 3.0-14 2-11	•	·	
39 NELSON, Grant 11 6 12 18 0.5-1	•	•	•
,	1	•	•
	1	·	•
16 FOWLER, Kellen 11 8 7 15 0.5-6	•	•	•
47 HOOKS, Terrance 8 7 8 15	•	•	•
19 SAULSBERRY, And 11 9 2 11	•		•
71 WOLFLEY, Rick 9 . 8 8 1	•	•	•
91 ANDERTON, Judd 7 2 5 7			
93 SULLIVAN, Sean 10 3 4 7			
48 JORGENSEN, Aste 9 1 5 6			
4 HOWARD, Brandon 9 3 1 4			
56 MUEHLMANN, Chri 10 3 . 3			
17 PITTMAN, G 2 3 . 3			
20 WHITE, Reed 10 . 3 3			
58 BELL, Jeff 4 . 2 2	-		
90 FOKETI, Mosese 7 1 1 2	•		·
30 TAYLOR, Isaac 11 . 2 2	•	·	•
	•	•	•
	•	·	•
	•	·	•
45 UNGA, Harvey 11 1 1 2	•	•	•
15 HALL, Max 11 1 . 1	•	·	•
44 VAN SWEDEN, Dan 11 1 1 1	•	•	•
24 SMITH, Brian 5 1 . 1	•	•	•
26 SANTIAGO, CJ 11 1 . 1	•	•	•
59 PACE, John 7 . 1 1			•
13 MUNNS, Jason 1 . 1 1			
65 REYNOLDS, Dalla 11 1 1			
22 KOZLOWSKI, Tyle 10		1	
Total 11 394 411 805 70-303 27-186 14-217 38 17 3-0	3	2	
Blue Zone Statistics			
Brigham Young Times Times Total Rush Pass FGs Failed to score inside BZ			
Date Opponent Score In BZ Scored Pts TDs TDs TDs Made FGA Downs Int Fumb Half Game			
Sep 01 Arizona Wildcats W 20-7 4 2 13 2 1 1 0 1 1 0 0 0 0			
Sep 08 at UCLAL 17-27 4 3 17 2 0 2 1 0 0 0 1 0 0			
Sep 15 at TulsaL 47-55 6 5 33 5 3 2 0 1 0 0 0 0			
*Sep 22 Air ForceW 31-6 3 3 21 3 2 1 0 0 0 0 0 0 0			
*Sep 29 at New Mexico W 31-24 4 3 17 2 1 1 1 0 0 1 0 0 0			
*Oct 13 at UNLV W 24-14 5 4 24 3 2 1 1 0 0 1 0 0 0			
Oct 20 Eastern Washington. W 42-7 4 4 28 4 4 0 0 0 0 0 0 0 0			
*Nov 03 Colorado State W 35-16 5 4 28 4 2 2 0 0 0 0 0 1 0			
*Nov 08 TCU W 27-22 6 5 27 3 2 1 2 0 0 0 0 1 0			
*Nov 17 at Wyoming			
*Nov 24 UtahW 17-10 4 4 17 1 1 0 3 0 0 0 0 0			
Totals 49 41 253 33 20 13 8 2 1 2 1 2 0 Opponents Times Times Total Rush Pass FGs Failed to score inside BZ			
Date Opponent Score In BZ Scored Pts TDs TDs TDs Made FGA Downs Int Fumb Half Game			
Sep 01 Arizona Wildcats W 20-7 2 1 7 1 0 1 0 0 1 0 0 0			
Sep 08 at UCLAL 17-27 3 3 17 2 2 0 1 0 0 0 0 0 0			
Sep 15 at TulsaL 47-55 4 4 24 3 1 2 1 0 0 0 0 0 0 0			
Sep 22 Alfred Terroe			
*Sep 29 at New Mexico W 31-24 2 2 13 2 2 0 0 0 0 0 0 0 0 0			
*Oct 13 at UNLVW 24-14 2 2 11 1 0 1 1 0 0 0 0 0			
*Oct 13 at UNLVW 24-14 2 2 11 1 0 1 1 0 0 0 0 0 0 Oct 20 Eastern Washington. W 42-7 1 0 0 0 0 0 0 0 0 1 0 0 0 0			
*Oct 13 at UNLVW 24-14 2 2 11 1 0 1 0 0 0 0 Oct 20 Eastern Washington. W 42-7 1 0			
*Oct 13 at UNLVW 24-14 2 2 11 1 0 1 0 0 0 0 0 Oct 20 Eastern Washington. W 42-7 1 0			
*Oct 13 at UNLVW 24-14 2 2 11 1 0 1 1 0<			



INDIVIDUAL GAME HIGHS

Rushes	25
Yards Rushing	
TD Rushes.	
Long Rush	
Pass attempts	
Pass completions	
Yards Passing	
TD Passes	
Long Pass	
Receptions.	
Yards Receiving.	
TD Receptions.	
Long Reception	
Field Goals	
Long Field Goal	
Punts	
Punting Avg	
Long Punt	
Long Punt Return	
Long Kickoff Return	
Tackles.	
Sacks	
Tackles For Loss	
Interceptions	
	• •

TEAM GAME HIGHS

TD Rushes.....4 Yards Per Play.....7.4 Penalties14 Penalty Yards138 Turnovers......4

UNGA, Harvey at UNLV (Oct 13, 2007) UNGA, Harvey at UNLV (Oct 13, 2007) TONGA, Manase at Tulsa (Sep 15, 2007) TONGA, Manase vs Air Force (Sep 22, 2007) UNGA, Harvey vs TCU (Nov 08, 2007) UNGA, Harvey at Wyoming (Nov 17, 2007) UNGA. Harvey vs Utah (Nov 24, 2007) HALL, Max at Tulsa (Sep 15, 2007) HALL, Max vs TCU (Nov 08, 2007) UNGA, Harvey vs Arizona Wildcats (Sep 01, 2007) REED, Michael at Tulsa (Sep 15, 2007) COLLIE, Austin at UCLA (Sep 08, 2007) COLLIE, Austin vs TCU (Nov 08, 2007) PAYNE, Mitch vs Utah (Nov 24, 2007) PAYNE, Mitch vs Air Force (Sep 22, 2007) SANTIAGO, CJ at New Mexico (Sep 29, 2007) SANTIAGO, CJ at Tulsa (Sep 15, 2007) SANTIAGO, CJ at New Mexico (Sep 29, 2007) MAHUIKA, Bryce vs Eastern Washington (Oct 20, 2007) MAHUIKA, Bryce vs Eastern Washington (Oct 20, 2007) POPPINGA, Kelly vs TCU (Nov 08, 2007) JORGENSEN, Jan vs Colorado State (Nov 03, 2007) POPPINGA, Kelly at UCLA (Sep 08, 2007) BOLDEN, Chris vs Eastern Washington (Oct 20, 2007) JORGENSEN, Jan vs Colorado State (Nov 03, 2007) JORGENSEN, Jan vs TCU (Nov 08, 2007) JORGENSEN, Jan vs Utah (Nov 24, 2007) BUCHANAN, Kayle at UCLA (Sep 08, 2007) CRIDDLE, Ben at Tulsa (Sep 15, 2007) GOOCH, Quinn vs Air Force (Sep 22, 2007) GOOCH, Quinn at New Mexico (Sep 29, 2007) KEHL, Bryan at New Mexico (Sep 29, 2007) KEHL, Bryan at UNLV (Oct 13, 2007) KEHL, Bryan vs Eastern Washington (Oct 20, 2007) HODGKISS, Corby vs E. Washington (Oct 20, 2007) GOOCH, Quinn vs Eastern Washington (Oct 20, 2007) CRIDDLE, Ben vs Colorado State (Nov 03, 2007) POPPINGA, Kelly vs TCU (Nov 08, 2007) BUCHANAN, Kayle at Wyoming (Nov 17, 2007) BAUMAN, Matt vs Utah (Nov 24, 2007) HODGKISS, Corby vs Utah (Nov 24, 2007)

vs Eastern Washington (Oct 20, 2007) at UNLV (Oct 13, 2007) at UNLV (Oct 13, 2007) vs Eastern Washington (Oct 20, 2007) at Tulsa (Sep 15, 2007) at Tulsa (Sep 15, 2007) at Tulsa (Sep 15, 2007) vs Colorado State (Nov 03, 2007) at Tulsa (Sep 15, 2007) at New Mexico (Sep 29, 2007) at Tulsa (Sep 15, 2007) at UNLV (Oct 13, 2007) vs Eastern Washington (Oct 20, 2007)

OPPONENT INDIVIDUAL GAME HIGHS

Rushes	
Yards Rushing	.87
TD Rushes.	
Long Rush	
Pass attempts	
Pass completions	
Yards Passing	
TD Passes	
Long Pass	
Receptions	
Yards Receiving	
TD Receptions	
Long Reception	
Field Goals	.3
Long Field Goal	
Punts	
Punting Avg	
Long Punt	
Long Punt Return	
Long Kickoff Return	
Tackles.	
Sacks	
Tackles For Loss	
Interceptions	

FERGUSON, Rodne, at New Mexico (Sep 29, 2007) FERGUSON, Rodne, at New Mexico (Sep 29, 2007) FERGUSON, Rodne, at New Mexico (Sep 29, 2007) SMITH, Chad, vs Air Force (Sep 22, 2007) PORTERIE, Donov, at New Mexico (Sep 29, 2007) Tuitama, Willie, vs Arizona Wildcats (Sep 01, 2007) SMITH, Paul, at Tulsa (Sep 15, 2007) SMITH. Paul. at Tulsa (Sep 15, 2007) SMITH, Paul, at Tulsa (Sep 15, 2007) Jennings, C., vs Arizona Wildcats (Sep 01, 2007) Aaron Boyce, vs Eastern Washington (Oct 20, 2007) MARION, Brennan, at Tulsa (Sep 15, 2007) HEINZ, Corey, at Tulsa (Sep 15, 2007) MARION, Brennan, at Tulsa (Sep 15, 2007) Manfredini, Chr, vs TCU (Nov 08, 2007) TRACY, Jarod, at Tulsa (Sep 15, 2007) Crier, K., vs Arizona Wildcats (Sep 01, 2007) Perez, Aaron, at UCLA (Sep 08, 2007) SCOTT, Jordan, at New Mexico (Sep 29, 2007) Crier, K., vs Arizona Wildcats (Sep 01, 2007) VINNEDGE, Billy, at Wyoming (Nov 17, 2007) Cason, Antoine, vs Arizona Wildcats (Sep 01, 2007) Austin, Terrence, at UCLA (Sep 08, 2007) MORTON, Damon, vs Colorado State (Nov 03, 2007) COLEMAN, Nelson, at Tulsa (Sep 15, 2007) Davis, Bruce, at UCLA (Sep 08, 2007) TUOHY, Michael, at New Mexico (Sep 29, 2007) TUOHY, Michael, at New Mexico (Sep 29, 2007) BELL, Beau, at UNLV (Oct 13, 2007)

OPPONENT TEAM GAME HIGHS

Rushes .43 Yards Rushing .150 Yards Per Rush .4.2 TD Rushes .2	
Pass attempts.40Pass completions.28Yards Passing.490Yards Per Pass.13.2TD Passes.5Total Plays.78Total Offense.595Yards Per Play.8.5Points.55Sacks By.4First Downs.23	
Penalties	
Penalty Yards	
Interceptions By	

vs Colorado State (Nov 03, 2007) vs Colorado State (Nov 03, 2007) vs Air Force (Sep 22, 2007) at UCLA (Sep 08, 2007) at New Mexico (Sep 29, 2007) at Wyoming (Nov 17, 2007) vs Arizona Wildcats (Sep 01, 2007) at Tulsa (Sep 15, 2007) at Tulsa (Sep 15, 2007) at Tulsa (Sep 15, 2007) vs Colorado State (Nov 03, 2007) at Tulsa (Sep 15, 2007) at Tulsa (Sep 15, 2007) at Tulsa (Sep 15, 2007) at UCLA (Sep 08, 2007) at Tulsa (Sep 15, 2007) vs Utah (Nov 24, 2007) vs Utah (Nov 24, 2007) at New Mexico (Sep 29, 2007) at UNLV (Oct 13, 2007)



