G21 BYU at Portland Thursday, Jan. 23, 2014 7 p.m. PST | Portland, Ore. | Chiles Center | ROOT NW | Cougar IMG Sports Network | www.BYUcougars.com

Kyle Chilton, BYU Athletic Communications | O: (801) 422-4909 | C: (801) 372-2080 | kyle_chilton@byu.edu | 30 Smith Fieldhouse • Provo, UT • 84602

BYU 2013-14 SCHEDULE

	יט	0 2010-14 00		
023	Wed	Cougar Tipoff E	3YUtvsports.co	m
026	Sat	Colorado College (Exh)	BYUtv	W, 94-59
N2	Sat	Alaska Anchorage (Exh)	BYUtv	W, 99-68
N8	Fri	Weber State	BYUtv	W, 81-72
N11	Mon	at Stanford^	ESPN2 W	, 112-103
N15	Fri	Mount St. Mary's*	BYUtv N	N, 108-76
N16	Sat	Colorado Mesa*	BYUtv	W, 84-60
N20	Wed	No. 21/rv Iowa State	ESPNU	L, 88-90
N25	Mon	vs. Texas*	ESPNU	W, 86-82
N26	Tue	vs. No. 12/12 Wichita Sta	ate* ESPN2	L, 62-75
N30	Sat	vs. Utah State#	BYUtv	W, 85-74
D3	Tue	North Texas	BYUtv	W, 97-67
D7	Sat	vs. No. 21/22 UMass~	CBS Sports	L, 96-105
D11	Wed	Prairie View A&M	BYUtv V	V, 100-52
D14	Sat	at Utah	Pac-12 Net	L, 64-81
D21	Sat	at No. 13/11 Oregon	Pac-12 Net L	, 96-100 (OT)
D28	Sat	at Loyola Marymount	TWC/ROOT	L, 76-87
D30	Mon	at Pepperdine	TWC	L, 74-80
J4	Sat	San Diego	BYUtv	W, 87-53
J9	Thu	Pepperdine	BYUtv	W, 84-72
J11	Sat	Loyola Marymount	BYUtv	W, 91-68
J16	Thu	at San Francisco	ESPNU	W, 83-76
J18	Sat	at Santa Clara	ROOT	W, 91-81
J23	Thu	at Portland	ROOT	7 p.m.
J25	Sat	at Gonzaga	ESPN2	7 p.m.
<u>J</u> 30	Thu	Pacific	BYUtv	7 p.m.
F1	Sat	Saint Mary's	ESPN2	9 p.m.
F6	Thu	Santa Clara	ESPNU	9 p.m.
F8	Sat	San Francisco	BYUtv	7 p.m.
F13	Thu	at Pacific	ROOT	8 p.m.
F15	Sat	at Saint Mary's	ESPN2	5 p.m.
F20	Thu	Gonzaga	ESPN/ESPN2	7 p.m.
F22	Sat	Portland	BYUtv	7 p.m.
M1	Sat	at San Diego	TWC	1 p.m.
M6-1	1	at WCC Championships	ESPN/ESPN2	/ESPNU

^ Exhibition

* College Basketball Experience Hall of Fame Classic

at EnergySolutions Arena

~ Basketball Hall of Fame Holiday Showcase

All times local to site

SOCIAL MEDIA



 Website: www.BYUcougars.com
 Facebook: /BYUbasketball | /BYUcougars Twitter: @BYUbasketball | @BYUcougars Instagram: BYUcougars
 Vine: BYUcougars
 Hashtag: #BYUhoops
 Blog: byucougars.com/blog/m-basketball

GAME INFORMATION

 TV Talent
 ...Tom Glasgow (play-by-play)

 Live Video
TheW.tv (out of region)

 Radio
 ...Cougar IMG Sports Network

KSL 102.7 FM / 1160 AM

BYU Radio - Sirius XM 143

 Radio Talent
Travis Hansen (analyst)


 Live Audio/Stats
 BYUcougars.com

 SERIES INFORMATION

 Series Record
 BYU leads 9-0

 Last Meeting
 BYU won 86-72, 2/16/13

 H/A/N
 5-0/4-0/0-0



BYU STORYLINES

Portland (11-8, 3-4 WCC)

Head Coach. Eric Reveno

Alma Mater.....Stanford, 1989

Division I Career Record . . . 107-134 (8th)

Record at Portland Same

PILOTS

- BYU has won five-straight games after starting the West Coast Conference season with back-to-back road losses. The Cougars are coming off road wins over San Francisco (83-76) and Santa Clara (91-81).
- Sophomore guard Kyle Collinsworth is one of only four players in the nation to rank in the top 125 in both assists and rebounds per game, along with UCLA's Kyle Anderson, Halil Kanacevic of Saint Joseph's and Vermont's Brian Voelkel. Collinsworth, Anderson and Voelkel are also the only three players in the country that average at least 5.0 assists and 8.0 rebounds.
- Junior guard Matt Carlino has hit three 3-pointers in each of the last three games. He is shooting .563 (9-16) from deep and .533 (16-30) from the field during that stretch.

BYU'S PRO	DJECTED STARTING	LINEUF								
-	#5 Kyle Collinsworth		MPG	Pts	Reb	Ast	Stl	FG%	3PT%	FT%
6-5	Guard	20/20	34.1	14.0	8.1	5.3	1.7	.508	.462	.613
and the second	6-6 215 So.	Last Gam		118 points	s, 7 rebou	nds, 4 ass	sists and 3	steals at	Santa Clar	a, his 6th
01	Provo, Utah	4x3 this se								
1 2	,	.606 from				orea in ao	uble tigure	es in 18 0	r 20 game	s shooting
	Provo HS			· · ·	iy					
0	#23 Skyler Halford	GP/GS	MPG	Pts	Reb 1.4	Ast	Stl 0.6	FG%	3PT%	FT%
lach	Guard	20/20	16.2	9.0		0.9		.534	.408	.850
NAKA	6-1 180 Jr.	Last Game						•		
	Orem, Utah	Notes: Is a percentage								OINTERG
	Salt Lake CC	porcontage	, (111111110	ini roma	(00) 114	5 500100 11		gui co o ti	1100	
		GP/GS	MPG	Pts	Reb	Act	Stl	FG%	3PT%	FT%
plats	#3 Tyler Haws	18/18	32.7	22.2	4.2	Ast 1.3	0.9	.460	.423	.884
	Guard	Last Gam	-							
VELEP	6-5 200 Jr.	with 3 assi				10010110	111 110 1100			into to go
E.	Alpine, Utah	Notes: Is 5th at BYU with 40 career 20-point games and tied for 7th with 7 career 30-point								r 30-point
X X	Lone Peak HS	games has scored in double figures in all 18 games played this season						on		
~	#33 Nate Austin	GP/GS	MPG	Pts	Reb	Ast	Blk	FG%	3PT%	FT%
0	Forward	20/20	26.4	3.8	8.2	1.3	0.9	.545	.500	.542
1	6-11 230 Jr.	Last Gam		,						
	Alpine, Utah	Notes: Ha						son and 8	-plus rebo	unds 12
1	1 ,	times ha	as snot .5	UU or bett	er in 14 g	ames this	season			
1 1	Lone Peak HS									
12	#00 Eric Mika	GP/GS	MPG	Pts	Reb	Ast	Blk	FG%	3PT%	FT%
	Forward	18/18	25.4	13.5	6.2	1.1	0.8	.544	.000	.600
A Sector	6-10 230 Fr.	Last Gam			,					ottor from
-	Alpine, Utah	Notes: Has the field in						11a5 SHO	L.300 01 L	errei 110111
	, apario, o tari		1-0110	yumba	1145 2 40		100			



Lone Peak HS

CAREER HIGHLIGHTS

- 222-73 overall record (second all-time at BYU in wins) for a BYU record .753 winning percentage
- · Currently ninth among active coaches in career winning percentage
- · Reached 200 career victories in his 259th game as a head coach, 15th fastest in NCAA history
- With 209 victories through first eight season is fourth all-time for best career starts by wins in NCAA history
- With 185 victories through first seven seasons is fourth all-time for best career starts by wins in NCAA history
- With 159 victories through first six seasons is tied for third all-time for best career starts by wins in NCAA history
- Four Mountain West Conference regular season titles, a BYU and MWC record
- Three-time MWC Coach of the Year (2006, 2007, 2011)
- Two-time USBWA District VIII Coach of the Year (2006, 2011)
- Naismith Coach of the Year Finalist in 2011
- Finalist for the Clair Bee Award in 2010
- Honorable Mention for National Coach of the Year by Scout.com (2006)
- Six-consecutive trips to the NCAA Tournament, a BYU record
- Six-consecutive 25-win seasons, and eight-consecutive 20-win seasons, both BYU records
- BYU basketball has 11 25-win seasons in its 110-year history and Rose has been the head coach of six of those teams
- · Holds top two spots for wins in a season in BYU history with 32 in 2010-11 and 30 in 2009-10
- Only BYU coach to win at least 20 games in each of his first eight seasons
- · Took BYU to the Sweet 16 in 2011 for the first time since 1981
- Coached Jimmer Fredette, the 2011 Consensus National Player of the Year (received the Wooden Award, Naismith Trophy, Oscar Robertson Trophy and other national awards)
- Inducted into the Dixie State Athletics Hall of Fame on Sept. 14, 2013

COACHING EXPERIENCE

- BYU Head Coach (2005-present)
- BYU Associate Head Coach (2000-2005)
- BYU Assistant Coach (1997-2000)
- Dixie State Head Coach (1990-1997)
- Dixie State Assistant Coach (1987-1990)
- Assistant coach at Pine View High School (1986-87)
- Head coach at Millard High School (1983-86)

SERVICE

- · A member of the National Coaches vs. Cancer Council
- · Assisting with the Hope Lodge, a facility to be constructed in Salt Lake City to house families of cancer patients
- NABC Game Pillar Award for Service in 2008
- 63rd recipient of the Dale Rex Memorial Award
- · Honorary Chair of the Children with Cancer Christmas Foundation
- Was the first coach in the state of Utah to participate in the American Cancer Society's nationwide Coaches vs. Cancer campaign
- Lobbied before Congress for more funding for cancer research in September 2010

EDUCATION

• Houston (1983, B.A.)

PLAYING CAREER

- Played baseball and basketball at Dixie State College
- Played for Houston from 1980-83 (played in 1980-81 and 82-83, redshirted in 1981-82)
- Co-Captain on the famous "Phi-Slamma Jamma" team that featured Hakeem (then Akeem) Olajuwon and Clyde Drexler
- Helped Houston achieve a No. 1 ranking and reach the national championship game in 1983

MISSION

Manchester England (1977-79)

PERSONAL/FAMILY

- Wife: Cheryl
- Children: Daughter Chanell and husband Brock Reichner, son Garrett and wife Brooke, daughter Taylor
 Dave and Cheryl Rose have seven grandchildren

ROSE'S BYU COACHING LEDGER

HUGL	ROSE S DIO COACHINA ELDALIN												
Season	Overall	Pct.	Home	Pct.	Away	Pct.	Neutral	Pct.	Conf.	Pct.	Tourney	NCAA/NIT	Tom
05-06	20-9	.690	14-1	.933	5-7	.417	1-2	.500	12-4	.750	0-1	0-1 NIT	RO
06-07	25-9	.735	17-0	1.000	6-7	.462	2-2	.500	13-3	.813	2-1	0-1 NCAA	Win
07-08	27-8	.771	16-0	1.000	9-3	.615	3-3	.500	14-2	.875	2-1	0-1 NCAA	25
08-09	25-8	.758	14-2	.875	8-5	.750	2-3	.400	12-4	.750	1-1	0-1 NCAA	50
09-10	30-6	.833	15-1	.938	10-4	.714	5-1	.833	13-3	.813	1-1	1-1 NCAA	75
10-11	32-5	.865	13-1	.929	10-1	.909	9-3	.750	14-2	.875	2-1	2-1 NCAA	100
11-12	26-9	.743	13-3	.813	8-3	.727	5-3	.625	12-4	.750	1-1	1-1 NCAA	125
12-13	24-12	.667	15-3	.833	7-5	.583	2-4	.333	10-6	.625	0-1	3-1 NIT	150
13-14	13-7	.650	8-1	.889	3-5	.375	2-1	.667	5-2	.714	0-0		175
Totals	222-73	.753	125-12	.912	66-40	.623	31-21	.596	105-30	.778	9-8	7-8	200

TOP CAREER START BASED ON CURRENT NUMBER OF YEARS (THROUGH 2012-13)

Coac	h, School			Yrs		W	L	Pct.
Kevir	n Ollie, Conn	ecticut		1		20	10	.667
Steve	e Prohm, Mu	irray Stat	е	2		52	12	.813
Andy	Andy Toole, Robert Morris					68	36	.654
Shak	a Smart, VC	U		4		111	37	.750
John	Groce, Illino	ois		5		108	69	.610
Buzz	Williams, M	arquette		6		136	71	.657
Antho	ony Grant, A	labama		7		162	77	.678
Dave	e Rose, BYl	J		8		209	66	.760
Sean	Miller, Arizo	ona		9		216	90	.706
Jami	e Dixon, Pitt	sburgh		10		262	86	.753
Mike	Anderson, A	Arkansas		11		237	125	.655
Rand	ly Bennett, S	Saint Mary	/'S	12		263	125	.678
Thad	Matta, Ohio) State		13		352	104	.772
Mark	Few, Gonza	iga		14		374	93	.801
Bruce	Bruce Weber, Kansas State					340	163	.676
BEST CAREER STARTS BY WINS, 8 SEASONS								
	Coach, School							
	h, School			Date		W	L	Pct.
Coac	h, School e Dixon, Pitt		[
Coac Jami	,	sburgh	[20	Date		W	L	Pct.
Coac Jami Evere	e Dixon, Pitt	sburgh State	[20 19	Date 04-11		W 216	L 60	Pct. .783
Coac Jami Evere Roy V	e Dixon, Pitt ett Case, NC	sburgh State nsas	[20 19 19	Date 04-11 47-54		W 216 213	L 60 52	Pct. .783 .804
Coac Jami Evere Roy Mark	e Dixon, Pitt ett Case, NC Williams, Ka	sburgh State nsas aga	[20 19 19 20	Date 04-11 47-54 89-96		W 216 213 213	L 60 52 56	Pct. .783 .804 .792
Coac Jami Evere Roy Mark Dave	e Dixon, Pitt ett Case, NC Williams, Ka K Few, Gonza	sburgh State nsas aga J	[20 19 19 20 20	Date 04-11 47-54 89-96 00-07		W 216 213 213 211	L 60 52 56 52	Pct. .783 .804 .792 .802
Coac Jami Evere Roy Mark Dave Thad I	e Dixon, Pitt ett Case, NC Williams, Ka Few, Gonza e Rose, BYI	sburgh State nsas aga J avier, OSU	[20 19 19 20 20 20	Date 04-11 47-54 89-96 00-07 06-13		W 216 213 213 211 209	L 60 52 56 52 66	Pct. .783 .804 .792 .802 .760
Coace Jami Evere Roy M Mark Dave Thad M Bruce	e Dixon, Pitt ett Case, NC Williams, Ka Few, Gonza e Rose, BYL Matta, Butler, X	sburgh State nsas aga J avier, OSU I., Illinois	[200 199 199 200 200 200 199	Date 04-11 47-54 89-96 00-07 06-13 01-08		W 216 213 213 211 209 207	L 60 52 56 52 66 66	Pct. .783 .804 .792 .802 .760 .758
Coace Jami Evere Roy M Mark Dave Thad M Bruce Jerry	e Dixon, Pitt ett Case, NC Williams, Ka K Few, Gonza e Rose, BYU Matta, Butler, X e Weber, S. II	sburgh State nsas aga J avier, OSU I., Illinois SU, UNLV	[200 199 200 200 200 199 199	Date 04-11 47-54 89-96 00-07 06-13 01-08 99-06	· · · · · · · · · · · · · · · · · · ·	W 216 213 213 211 209 207 192	L 60 52 56 52 66 66 70	Pct. .783 .804 .792 .802 .760 .758 .733
Coac Jami Evere Roy Mark Dave Thad I Bruce Jerry John	e Dixon, Pitt ett Case, NC Williams, Ka Few, Gonza e Rose, BYL Matta, Butler, X Weber, S. II Tarkanian, LB	sburgh State nsas aga J avier, OSU I., Illinois SU, UNLV Aass	[200 199 200 200 200 199 199	Date 04-11 47-54 89-96 00-07 06-13 01-08 99-06 69-76	• • •	W 216 213 213 211 209 207 192 189	L 60 52 56 52 66 66 70 30	Pct. .783 .804 .792 .802 .795 .758 .733 .863
Coac Jami Evere Roy M Mark Dave Thad I Bruce Jerry John Tom	e Dixon, Pitt ett Case, NC Williams, Ka Few, Gonza e Rose, BYU Matta, Butler, X e Weber, S. II Tarkanian, LB Calipari, UN	sburgh State nsas aga avier, OSU I., Illinois SU, UNLV Mass an State	[20 19 20 20 20 20 19 19 19	Date 04-11 47-54 89-96 00-07 06-13 01-08 99-06 69-76 89-96 96-03		W 216 213 211 209 207 192 189 189 189	L 60 52 56 52 66 66 70 30 70	Pct. .783 .804 .792 .802 .758 .758 .733 .863 .730
Coac Jami Evere Roy M Mark Dave Thad I Bruce Jerry John Tom	e Dixon, Pitt ett Case, NC Williams, Ka E Few, Gonza E Rose, BYU Matta, Butler, Xi Weber, S. II Tarkanian, LB Calipari, UN Izzo, Michig	sburgh State nsas aga J avier, OSU I., Illinois SU, UNLV Mass an State ESTO	[20 19 20 20 20 20 19 19 19	Date 04-11 47-54 89-96 00-07 06-13 01-08 99-06 69-76 89-96 96-03 1CTC		W 216 213 211 209 207 192 189 189 189	L 60 52 56 52 66 66 70 30 70	Pct. .783 .804 .792 .802 .758 .733 .863 .730 .708
Coac Jami Evere Roy V Mark Dave Thad I Bruce Jerry John Tom	e Dixon, Pitt ett Case, NC Williams, Ka Few, Gonza Rose, BYI Matta, Butler, Xa Weber, S. II Tarkanian, LB Calipari, UM Izzo, Michig SE'S MIL	sburgh State nsas aga J avier, OSU I., Illinois SU, UNLV Aass an State Op	[20 19 20 20 20 19 19 19 19 19	Date 04-11 47-54 89-96 00-07 06-13 01-08 99-06 69-76 89-96 96-03	DR	W 216 213 211 209 207 192 189 189 189	L 60 52 56 52 66 66 70 30 70 70 78	Pct. .783 .804 .792 .802 .758 .733 .863 .730 .708
Coac Jami Evere Roy V Mark Dave Thad I Bruce Jerry John Tom ROS	e Dixon, Pitt ett Case, NC Williams, Ka s Few, Gonze e Rose, BYI Matta, Butler, X e Weber, S. II Tarkanian, LB Calipari, UN Izzo, Michig SE'S MIL Date	sburgh State nsas aga J avier, OSU I., Illinois SU, UNLV Aass an State Op	[200 199 200 200 200 199 199 199 199 0000000000	Date 04-11 47-54 89-96 00-07 06-13 01-08 99-06 69-76 89-96 96-03 1CTC	DR S 8	W 216 213 213 209 207 192 189 189 189 189	L 60 52 56 52 66 66 70 30 70 70 78	Pct. .783 .804 .792 .802 .758 .733 .863 .730 .730 .730 .708
Coac Jami Evere Roy M Mark Dave Thad I Bruce Jerry John Tom ROS Win 25	e Dixon, Pitt ett Case, NC Williams, Ka s Few, Gonza e Rose, BYU Matta, Butler, X e Weber, S. II Tarkanian, LB Calipari, UN Izzo, Michig SE'S MIL Date 12/06/06	sburgh State nsas aga avier, OSU I., Illinois SU, UNLV Aass an State ESTO Op San J vs. No.	[200 199 200 200 200 199 199 199 199 0000000000	Date 04-11 47-54 89-96 00-07 06-13 01-08 99-06 69-76 89-96 03-76 89-96 03-76 89-96 03-76 89-96 03-76 89-96 03-76 89-96 03-76 10-77	DR 58 7	W 216 213 213 211 209 207 192 189 189 189 189 IES core 1-69	L 60 52 56 52 66 70 30 70 70 78 Rec 25-11	Pct. .783 .804 .792 .802 .760 .758 .733 .863 .730 .708 .708 .708 .708 .694) (.694) (.735)

03/06/10

02/09/11

01/16/12

01/19/13

at TCU

at Air Force

at San Diego

San Diego

107-77 125-38 (.767)

150-42 (.781)

175-49 (.781)

200-59 (.772)

90-52

82-63

74-57

BYU VS. PORTLAND

Overall Series Record: BYU leads 9-0

- BYU Record in Provo: 5-0 BYU Record at Portland: 4-0 BYU Record at Neutral Sites: N/A
- BYU Record Under Dave Rose: 7-0

Series vs. Portland

12-14-57	Portland	63-54	W
12-3-58	at Portland	77-72	W
11-22-06	Portland	79-50	W
12-1-07	at Portland	78-54	W
12-13-08	Portland	91-76	W
2-4-12	at Portland	79-60	W
2-25-12	Portland	76-66	W
1-26-13	at Portland	85-67	W
2-16-13	Portland	86-72	W

Portland's projected starting lineup

No.	Name	Ht.	Pos.	Ppg	Rpg
32	Ryan Nicholas	6-7	F	12.7	9.2
12	Thomas van der	Mars 6-11	С	12.3	6.6
0	Kevin Bailey	6-5	G	17.2	3.0
1	Bryce Pressley	6-4	G	7.7	3.2
2	Alec Wintering	5-11	G	7.7	2.3

Portland's last game

L, 65-76 at Pepperdine, 1/18/14

BYU	CATEGORY	PORTLAND
13-7, 5-2	W-L	11-8, 3-4
6-4	Last 10	5-5
5-0	Last 5	3-2
87.2	PPG	77.4
77.7	Opp PPG	71.5
+9.6	Margin	+5.9
.473	FG%	.457
.414	FG% Def	.425
.369	3FG%	.371
5.2	3FG/Game	5.6
.320	Opp 3FG%	.366
.689	FT%	.748
42.5	RPG	36.3
36.7	Opp RPG	34.4
+5.8	Margin	+1.9
17.1	Assist/Game	15.4
11.3	TO/Game	11.4
12.9	Opp TO/Game	12.5
+1.6	Margin	+1.1
7.1	Steals/Game	6.0
3.3	Blocks/Game	4.6

B

BY THE NUM	/BERS
1.7	Matt Carlino's career steals average, second all-time in BYU history. His 134 career steals are eighth all-time and the 64 he totaled in 2012-13 as a sophomore are the fourth most in team history.
2	The number of players in BYU history to reach 1,000 career points as a sophomore. Danny Ainge was the first to do so and had 1,130 points in 57 games by the end of his sophomore season (1978-79). Sophomore Tyler Haws joined Ainge when he reached the 1,000 career point mark at Saint Mary's on Feb. 21, 2013.
4	The number of players in the NCAA ranked in the top 125 in both rebounding and assists: BYU's Kyle Collinsworth (47th in assists, 93rd in rebounding), UCLA's Kyle Anderson (10th in assists, 49th in rebounding), Saint Joseph's Halil Kanacevic (80th in assists and 79th in rebounding) and Vermont's Brian Voelkel (28th in assists and 84th in rebounding). Collinsworth, Anderson and Voelkel are the only three players in the country that average at least 5.0 assists and 8.0 rebounds per game (rankings as of 1/19/14).
4.7	Matt Carlino's career assist average, second all-time in BYU history. As a freshman in 2011-12, he averaged 4.6 assists and in 2012-13, he averaged 4.8. His 171 assists last season are the third most in team history. Carlino is averaging 4.6 assists per game this season and tied his career high with 11 against North Texas.
6	The number of career games for Tyler Haws shooting 100 percent from the free throw line with a minimum of 10 attempts, a BYU record. He hit 10 of 10 on Feb. 20, 2010 at Wyoming, 12 of 12 vs. Cal State Northridge on Nov. 24, 2012, 10 of 10 vs. Utah on Dec. 8, 2012, 10 of 10 at Weber State on Dec. 15, 2012, 14 of 14 at Loyola Marymount on March 2, 2013 and 11 of 11 vs. Wichita State on Nov. 26, 2013.
8	With a bid to the 2013 NIT, Dave Rose and the Cougars reached the postseason for a BYU record eighth-straight season. In his first year as head coach, Rose and the Cougars went to the 2006 NIT. That was followed by six-straight trips to the NCAA Tournament and last season's NIT bid. BYU has also won 20-plus games in each of Rose's eight seasons.
33	The number of consecutive games Tyler Haws has scored in double figures, a career-best streak and tied for 8th-best in BYU history with John Fairchild.
40	The number of 20-point games Haws has in his career at BYU, fifth all-time in program history. He had 25 20-point games in 2012-13, fourth all-time in a single season.
46	Matt Carlino became the 46th BYU player to score 1,000 career points when he reached the milestone against Santa Clara on Jan. 19, 2014, his 81st career game. He currently has 1,012 career points and is 3 from tying Dave Eastis for 45th all-time at BYU.
88.9	Tyler Haws' career free-throw percentage, first all-time in BYU history. He has hit 417 of 469 from the line in his career.
90.0	Eric Mika's shooting percentage against Mount St. Mary's, tied for the BYU freshman record for field goal percentage in a game (minimum 10 attempts). The freshman from Alpine, Utah, hit 9 of 10 from the field and scored 20 points. He shares the record with Fred Roberts, who also hit 9 of 10 vs. Utah State on Dec. 6, 1978.
112	BYU's point total against Stanford, a 112-103 road win. The point total is the most by a BYU team under Dave Rose and the most since Feb. 25, 1993, when the Cougars scored 128 at home against Sacramento State. It also marked a BYU record for points scored against a Pac-12 team.
222	Dave Rose (2005 to present) is second all-time in BYU basketball history with 222 career victories, behind only the great Stan Watts, who coached the Cougars to 371 wins from 1949 to 1972 and was inducted into the Naismith Memorial Basketball Hall of Fame in 1986.
1,577	The number of points Tyler Haws has scored in his career, good for 12th all-time and 75 from tying Ken Roberts for 11th. Haws holds the BYU record for most points scored during freshman and sophomore seasons combined.
The stats prove where BYU is ra	pom.com rankings (as of 1/19/14) that BYU is one of the top scoring teams in the country. The advanced stats explain why. See inked in a variety of categories by basketball stats guru Ken Pomeroy. Pomeroy's rankings only against NCAA Division I opponents.
Category	Stat Rank Category Stat Rank

Category	Stat	Rank	Category	Stat	Rank
Adjusted tempo	76.0	3	FTA/FGA defense	33.7	56
Averaged possession length	13.0	1	3-point %	39.3	24
Adjusted offensive efficiency	113.2	35	3-point % defense	31.6	71
Adjusted defensive efficiency	99.6	85	2-point %	49.8	121
Effective FG%	51.7	82	Steal percentage	8.1	78
Effective FG% defense	47.3	99	Offensive Rebound %	33.0	130
Turnover %	14.7	15	Opponent Offensive Reb. %	27.4	29
FTA/FGA	45.9	72	Average height	77.6	60

CARLINO AND WINDER COME OFF THE BENCH TO LEAD BYU TO FIFTH-STRAIGHT WIN

SANTA CLARA, Calif. - Matt Carlino's performance off the bench led the BYU men's basketball team to a 91-81 win over Santa Clara at the Leavey Center for its fifth-straight win on Saturday.

"It's a great weekend for the guys and they deserved it," BYU basketball coach Dave Rose said. "They played really well. We did so many things in this game that was a little bit different than what we normally have to do."

Carlino finished with a near double-double, 15 points and nine assists, with Kyle Collinsworth adding a team-high 18 points to go along with seven rebounds, four assists and three steals. Anson Winder also added 16 points, all in the first half, off the bench.

Despite playing only one minute in the first half with foul trouble, Tyler Haws finished with 16 points and three assists that all came in the second half. Skyler Halford and Eric Mika each scored 10 points.

The Cougars got off to a slow start with their first field goal coming from a Halford 3-pointer three minutes into the game. A Collinsworth feed to Mika led to a two-hand dunk for a 7-4 BYU lead, which was followed by another Halford 3-pointer to cap a 9-2 run with 15:28 left in the first half. With Haws in early foul trouble, Winder scored the next 10 points for BYU as he connected on two from beyond the arc and an easy layup from a Carlino outlet pass to push BYU's lead to 20-12.

Carlino got hot after completing a three-point play that was followed by two 3-pointers and a block to cap a 13-2 run with 4:27 remaining in the half. Mika's jump hook was followed by Collinsworth's jumper that gave BYU a 24-point lead at 45-21. The Cougars ended the half up 47-30.

BYU had a 58.6 shooting percentage in the first half while holding SCU to 32.3 percent. Winder led all scorers with 16 points with Carlino adding nine points and four assists off the bench.

Haws scored the first points of the second half after a nice fake on the baseline and Halford hit a baseline jumper to extend the lead to 51-30. Despite the big deficit, the Broncos continued to fight and went on a 12-0 run to cut BYU's lead to 10 at 58-48. The Cougars responded to the Bronco threat quickly with a 9-0 run to go back up 67-48 with 8:23 remaining.

With 6:17 remaining, Josh Sharp recorded a block, which led to a three-point play by Collinsworth. Carlino's ninth assist went to Haws for the baseline dunk to make it a 20-point game at 80-60. SCU cut the BYU lead to 10 again late in the game but never closed the gap to single digits.

BYU finished the game with a 61.5 shooting percentage from the field, hit 7 of 11 from beyond the arc and outrebounded SCU 36-27. BYU's bench also outscored SCU's 35-18 and six Cougars scored in double figures.

QUICK FACTS

University Information Location: Provo, Utah 84602 Elevation: 4,553 feet Enrollment: 33,336 (Daytime) Founded: October 15, 1875 Owned: The Church of Jesus Christ of Latter-day Saints Nickname: Cougars Mascot: Cosmo Colors: Blue and White Arena (capacity): Marriott Center (20,900) Conference: West Coast Conference President: Cecil O. Samuelson (Utah, 1966) Athletic Director: Tom Holmoe (BYU, 1983) Athletic Website: BYUcougars.com Tickets: (801) 422-BYU1 or (800) 322-BYU1

2013-14 Preview

Lettermen Returning/Lost: 6/8* Newcomers: 7 Starters Returning/Lost: 4/2* Returning Scoring: 55.1% (1,530 of 2,777 points) Returning Rebounding: 43.9% (614 of 1,399 rebounds) Returning Assists: 52.0% (299 of 575 assists) Returning Blocks: 43.8% (39 of 89 blocks) Returning Minutes: 52.0% (3,742 of 7,200 minutes) *Includes Kyle Collinsworth, who started as a freshman in 2010-11

**Returning statistics include only those that played in 2012-13

2012-13 Review

Overall Record: 24-12 Conference Record/Finish: 10-6 (3rd) 2013 Postseason: (3-1 in the NIT) 1st Round: Washington – W, 90-79 2nd Round: Mercer – W, 90-71 Quarterfinals: at Southern Miss – W, 79-62 Semifinals: vs. Baylor – L, 70-76 2013 Final National Ranking: NR/NR

BYU Coaching Staff

Head Coach: Dave Rose Alma Mater (year): Houston (1983) Record at School (years): 222-73 (9th year) Career Division I Record (years): same Basketball Ofice Fax: (801) 422-5965 Assistant Coaches (Alma Mater, year) Terry Nashif (BYU, 2005) Tim LaComb (Utah, 2006) Mark Pope (Kentucky, 1996) Dir. of Basketball Operations: Cody Fueger (Utah, 2006)

BYU History

First Year of Basketball: 1903 All-Time Record: 1703-1033 (.622) Winning Seasons: 86 (last 2013) Regular Season Conf. Championships: 29 (last 2011) Postseason Appearances (record): 38 (30-39) Total NCAA Appearances (record): 27 (15-30) Last NCAA Appearance: 2012 First Round: W vs. No. 14 seed Iona, 78-72 Second Round: W vs. No. 3 seed Marquette, 68-88 Total NIT Appearances (Record): 11 (15-9) Last NIT Appearance: 2013

Result: See 2012-13 review

2013-14 STORYLINES AND NOTES

Dave Rose

BYU head coach Dave Rose has led BYU to one of the most successful runs in program history since taking over in 2005. His career record of 222-73 ranks him second in BYU history in total victories and first in winning percentage (.753). Rose has been named conference coach of the year three times, district coach of the year twice, led the Cougars to four conference titles, six NCAA Tournament appearances, two NIT appearances, six 25-win seasons and eight 20-win seasons. In 2010, he led BYU to its first NCAA Tournament win in 17 years and the Cougars have also won at least one postseason game in the three seasons since, including a spot in the Sweet 16 in 2011 and a trip to the NIT semifinals in 2013.

Kyle of all trades

In his first season since serving a two-year mission for The Church of Jesus Christ of Latter-day Saints in Russia, Kyle Collinsworth is averaging 14.0 points, 8.1 rebounds, 5.3 assists and 1.7 steals per game. He is proving to be the most versatile player in the WCC, especially in league games. Through six WCC games, he ranks in the top 13 in the major statistical categories: 7th in scoring, 3rd in rebounding, tied for 2nd in assists, 1st in steals and T-13th in blocks. He is also top 12 in four other categories: 1st in FG percentage, 1st in offensive rebounds, 10th in assist/ turnover ratio and 11th in defensive rebounds.

30 the old fashioned way

Tyler Haws scored 31 points against Loyola Marymount while hitting 9 of 19 from the field and 13 of 14 from the free throw line. He joined Brandon Davies (33 vs. Weber State on Dec. 15, 2012) as the only other player to score 30-plus points without hitting a three since Keena Young scored 34 vs. UNLV on March 10, 2007. The last BYU wing/guard to score 30 without hitting a three was Travis Hansen on Jan. 5, 2002 when he netted 30 against Pepperdine. Prior to Hansen, the last guard to score 30-plus was Marty Haws, Tyler's father, on Jan. 4, 1990 vs. Hawaii.

The mythical 5x3 and the 4x3+2

A 5x3 is when a player records at least three in each of the major statistical categories (points, rebounds, assists, steals and blocks). Only one BYU player – Rafael Araujo – has recorded a 5x3 since blocks and steals were first recorded beginning with the 1977-78 season. He did so with 24 points, 9 rebounds, 3 assists, 3 blocks and 3 steals vs. Wyoming on Jan. 19, 2004. Kyle Collinsworth has joined 11 other BYU players who have fallen one stat shy of a 5x3 and recorded a 4x3+2 (at least three in four of the categories plus two in the other). He had 11 points, 13 rebounds, 7 assists, 2 blocks and 5 steals at Pepperdine and 20 points, 9 rebounds, 5 assists, 3 blocks and 2 steals vs. LMU. Danny Ainge (2), Lee Cummard (6), Brandon Davies (3) and Greg Kite (2) are the only others to record more than one 4x3+2.

Fantastic freshman

Big man Eric Mika is having one of the top freshman campaigns in BYU history. He is currently ranked in the top six in several categories in the BYU record book, including: scoring (5th), rebounding (7th), field goal percentage (2nd), of-fensive rebounds (6th), double-figure scoring games (T-9th) and consecutive games scoring in double figures (2nd).

Rose among the nation's best

	o among alo naaon o s										
Dav	e Rose is ninth in career v	winning	percer	ntage a	mong ac	tive N	ICAA Division I head coa	ches (a	s of 1/2	20/14).	
	Coach	Yrs.	w	L	Pct.	Co	ach	Yrs.	w	L	Pct.
1	Mark Few, Gonzaga	15	390	96	.8025	6	Bo Ryan, Wisconsin	30	690	218	.7599
2	Roy Williams, UNC	26	711	187	.7918	7	Jamie Dixon, Pittsburgh	11	278	88	.7596
3	Thad Matta, Ohio State	14	367	108	.7726	8	Bill Self, Kansas	21	521	168	.7562
4	Mike Krzyzewski, Duke	39	971	301	.7634	9	Dave Rose, BYU	9	222	73	.7525
5	John Calipari, Kentucky	22	539	168	.7624	10	Jim Boeheim, Syracuse	38	938	314	.7492
1 2 3 4 5	Roy Williams, UNC Thad Matta, Ohio State Mike Krzyzewski, Duke	26 14 39	711 367 971	187 108 301	.7918 .7726 .7634	7 8 9	Jamie Dixon, Pittsburgh Bill Self, Kansas <i>Dave Rose, BYU</i>	11 21 9	278 521 222	88 168 73	.75 .75 . 75

Number of games to...

See the table below for the number of games it has taken BYU's best scorers to reach various milestones.

See the table below for the number of games it has taken BYU's best scorers to reach various milestones.							
1,000 Points	1,100 Points	1,200 Points	1,300 Points	1,400 Points			
John Fairchild - 48	John Fairchild - 53	Danny Ainge - 61	Danny Ainge - 66	Danny Ainge - 70			
Danny Ainge - 49	Danny Ainge - 56	Kresimir Cosic - 64	Kresimir Cosic - 69	Kresimir Cosic - 73			
Bernie Fryer - 53	Kresimir Cosic - 58	Tyler Haws - 72	Tyler Haws - 77	Tyler Haws - 81			
Kresimir Cosic - 54	Terrell Lyday - 66	Dick Nemelka - 75	Devin Durrant - 81	Devin Durrant - 85			
Terrell Lyday - 61	Tyler Haws - 68	Michael Smith - 76	Michael Smith - 81	Michael Smith - 86			
Tyler Haws - 64	Dick Nemelka - 70	Devin Durrant - 76	Fred Roberts - 85	Fred Roberts - 91			
1,500 Points	1,600 Points	1,700 Points	1,800 Points	1,900 Points			
Danny Ainge - 77	Danny Ainge - 82	Danny Ainge - 87	Danny Ainge - 91	Danny Ainge - 96			
Kresimir Cosic - 79	Devin Durrant - 93	Devin Durrant - 96	Devin Durrant - 99	Devin Durrant - 102			
Tyler Haws - 86	Michael Smith - 95	Michael Smith - 99	Michael Smith - 103	Michael Smith - 107			
Devin Durrant - 89	Fred Roberts - 103	Jimmer Fredette - 110	Jimmer Fredette - 114	Jimmer Fredette - 118			
Michael Smith - 91	Jimmer Fredette - 105	Fred Roberts - 111	Fred Roberts - 118				
Fred Roberts - 98	Chatman/Wesley - 110	Mekeli Wesley - 114	Jeff Chatman - 121				
2,000 Points	2,100 Points	2,200	2,300	2,400			
Danny Ainge - 99	Danny Ainge - 102	Danny Ainge - 107	Danny Ainge - 112	Danny Ainge - 115			
Devin Durrant - 106	Devin Durrant - 111	Devin Durrant - 114	Michael Smith - 122	Jimmer Fredette - 134			
Michael Smith - 110	Michael Smith - 115	Michael Smith - 119	Jimmer Fredette - 131				
Jimmer Fredette - 120	Jimmer Fredette - 123	Jimmer Fredette - 127					

Setting the scoring standard

Tyler Haws' 35-point game against Pepperdine is the most points scored by a West Coast Conference player since Haws scored 42 and 37 last season. Those three games are the only times a WCC player has scored 35 or more in the past three seasons. The last time a WCC player scored 35 or more came on March 25, 2011 as Santa Clara's Kevin Foster scored 35 against Southern Methodist.

HONORS CANDIDATES

Tyler Haws • All-America Candidate

- Has a current streak of 33-straight games in double figures, tied for 8th in BYU history
- Has scored in double figures in all 18 games played
- Has scored 20-plus points 11 times
- Has scored 30-plus points 4 times, including 35 vs. Pepperdine, 31 vs. Loyola Marymount, 32 at Oregon on 13 of 21 shooting and 31 at Stanford
- · Had a streak of 30-consecutive free throw attempts without a miss this season
- Scored 23 points vs. North Texas to pass his father Marty Haws on BYU's all-time scoring list
- Scored 23 of his 25 points vs. Texas in the 2nd half
- Posted 31 points at Stanford and added 8 boards, 3 assists and 3 steals
- Opened the season with 28 points and 13 boards vs. Weber State
- A Wooden Award and Naismith Trophy candidate
- A Lute Olson Preseason All-American
- Named to the 2013-14 Athlon Sports Preseason All-America Second Team
- Named the nation's No. 3 shooting guard in the NBC Sports College Basketball Talk season preview
- Ranked 4th in Lindy's Sports nation's "Top Shooting Guards" and named to the WCC All-Conference First Team
- Named to College Sports Madness Preseason All-High Major First Team
- · Named preseason All-WCC by the league's coaches
- Ranked fourth on Jay Bilas' list of 'Players I'd want to take the last shot'
- Named to the 2013 All-West Coast Conference Team and first-team All-District by the USBWA and the NABC

Matt Carlino • All-WCC Candidate

- · Has dished out 6-plus assists eight times • Had 15 points, 9 assists, 1 block and 1 steal at
- Santa Clara Scored 17 off the bench at San Francisco and hit
- 3 of 6 from three • Had 18 rebounds, 4 assists, 3 rebounds and 2
- steals off the bench against Loyola Marymount Scored 20 points and added 6 boards, 6 assists
- vs. Texas
- Totaled 26 points, 5 boards and 3 assists at Stanford
- · Opened the season with 22 points, 6 rebounds, 6 assists and 2 steals vs. Weber State

Kyle Collinsworth • All-WCC Candidate

- Has scored in double figures in 18 games
- Has 4 double-doubles
- Has dished out 4-plus assists in 15 of 20 games this season and 6-plus assists 8 times
- Had a near triple-double with 15 points, 10 rebounds and 9 assists vs. Pepperdine
- Scored a career-high 20 points and added 9 rebounds, 5 assists, 3 blocks and 2 steals vs. Loyola Marymount
- Against San Diego had 12 points, 7 rebounds, 8 assists and 1 steal
- At Pepperdine had 11 points, 13 rebounds, 7 assists, 2 blocks and 5 steals
- Totaled 7 points, 13 boards, 8 assists, 2 blocks, 2 steals vs. Utah State
- Had 13 points, 8 rebounds, 5 assists vs. Texas
- Had 14 points, 7 rebounds, 9 assists and 3 steals at Stanford

2013-14 BYU STAR	TING LINEUPS				
Opponent	(1)	(2)	(3)	(4)	(5)
Weber State	Carlino	Collinsworth	Haws	Austin	Mika
at Stanford	Carlino	Collinsworth	Haws	Austin	Mika
Mount St. Mary's	Carlino	Collinsworth	Winder	Austin	Mika
Colorado Mesa	Carlino	Collinsworth	Winder	Austin	Mika
lowa State	Carlino	Collinsworth	Haws	Austin	Mika
vs. Texas	Carlino	Collinsworth	Haws	Austin	Mika
vs. Wichita State	Carlino	Collinsworth	Haws	Austin	Mika
vs. Utah State	Carlino	Collinsworth	Haws	Austin	Mika
North Texas	Carlino	Collinsworth	Haws	Austin	Mika
vs. UMass	Carlino	Collinsworth	Haws	Austin	Mika
Prairie View A&M	Carlino	Collinsworth	Haws	Austin	Mika
at Utah	Carlino	Collinsworth	Haws	Austin	Mika
at Oregon	Carlino	Collinsworth	Haws	Austin	Mika
at Loyola Marymount	Carlino	Collinsworth	Haws	Austin	Mika
at Pepperdine	Carlino	Collinsworth	Haws	Austin	Mika
San Diego	Collinsworth	Halford	Haws	Austin	Mika
Pepperdine	Collinsworth	Halford	Haws	Sharp	Austin
Loyola Marymount	Collinsworth	Halford	Haws	Sharp	Austin
at San Francisco	Collinsworth	Halford	Haws	Austin	Mika
at Santa Clara	Collinsworth	Halford	Haws	Austin	Mika
at Portland					
at Gonzaga					
Pacific					
Saint Mary's					
Santa Clara					
San Francisco					
at Pacific					
at Saint Mary's					
Gonzaga					
Portland					
San Diego					
Won-Loss Records	(1)	(2)	(3)	(4)	(5)
6-7	Carlino	Collinsworth	Haws	Austin	Mika
2-0	Carlino	Collinsworth	Winder	Austin	Mika
3-0	Collinsworth	Halford	Haws	Austin	Mika
2-0	Collinsworth	Halford	Haws	Sharp	Austin
GAMES PLAYED (R		GA	MES STARTED		
	LoonD	GA			

Tyler Haws

Matt Carlino

Anson Winder

Josh Sharp

Nate Austin

Skyler Halford

Eric Mika

Kyle Collinsworth

GAMES PLAYED (RECORD)

· /	
2013-14	Career
18 (11-7)	89 (65-24)
20 (13-7)	91 (63-28)
20 (13-7)	85 (60-25)
17 (11-6)	77 (52-25)
20 (13-7)	81 (55-26)
20 (13-7)	46 (44-12)
18 (11-7)	same
20 (13-7)	same
20 (13-7)	same
16 (11-5)	same
6 (6-0)	same
5 (5-0)	same
	18 (11-7) 20 (13-7) 20 (13-7) 17 (11-6) 20 (13-7) 20 (13-7) 20 (13-7) 20 (13-7) 20 (13-7) 20 (13-7) 20 (13-7) 20 (13-7) 6 (11-5) 6 (6-0)

STREAKS		
Streak	13-14	Overall
Current won/loss streak	5 wins	same
At home	5 wins	same
On the road	2 wins	same
On a neutral floor	1 win	same
At home vs. Nonconference	2 wins	same
At home vs. WCC	3 wins	same
On the road vs. Nonconference	3 losses	same
On the road vs. WCC	2 wins	same
On a neutral floor vs. Nonconference	1 win	same
On a neutral floor vs. WCC	—	2 losses
At regular season tournament	1 loss	same
At WCC Tournament	—	2 losses
NCAA Tournament	—	1 loss
At NIT	—	1 loss
Games with a 3-point make	20	566
Vs. In-state teams	1 loss	same
At home vs. in-state teams	1 win	17 wins
On the road vs. in-state teams	1 loss	same

	LEADS AND DEFICITS, BYU'S BIGGEST				
	Halftime lead	20, 54-34 vs. Mount St. Mary's			
	Halftime lead lost in defeat	6, 47-41 at Oregon			
	Halftime deficit	15, 33-48 at LMU			
	Halftime deficit erased in victory	5, 39-44 vs. Utah State			
	Overall lead	54, 100-46 vs. PVAMU			
	Margin of victory	48, 100-52 vs. PVAMU			
	Margin of defeat	17, 64-81 at Utah			
	Lead lost in defeat	13, 21-8 vs. Wichita State			
	Overall deficit	23, 52-75 at Utah			
]	Deficit overcome in victory	10, 20-30 vs. Loyola Marymount			

2013-14

18 (11-7)

15 (8-7)

20 (13-7)

2 (2-0)

2 (2-0)

20 (13-7)

18 (11-7)

5 (5-0)

Career

87 (63-24)

71 (47-24)

47 (36-11)

18 (15-3)

24 (17-7)

28 (18-10)

same

same

CAREER

Points

Rk	Name, Years
1	Jimmer Fredette, 2007-11
2	Danny Ainge, 1977-81

1	Jimmer Fredette, 2007-11	2,599
2	Danny Ainge, 1977-81	2,467
3	Michael Smith, 1983-84, 86-89	2,319
4	Devin Durrant, 1978-80, 82-84	2,285
5	Russell Larson, 1991-95	1,885
6	Fred Roberts, 1978-82	1,841
7	Jeff Chatman, 1984-88	1,824
8	Mekeli Wesley, 1997-01	1,740
9	Mark Bigelow, 1998-99, 01-04	1,715
10	Brandon Davies, 2009-13	1,680
11	Ken Roberts, 1990-91, 93-96	1,652
12	Tyler Haws, 2009-10, 12-present	1,577
13	Lee Cummard, 2005-09	1,569
14	Jonathan Tavernari, 2006-10	1,519
15	Kresimir Cosic, 1970-73	1,513
16	Joe Nelson, 1947-50	1,494
17	Jay Cheesman, 1973-77	1,408
18	Roland Minson, 1948-51	1,407
19	Andy Toolson, 1984-85, 87-90	1,388
20	Trent Plaisted, 2004-08	1,372
21	Marty Haws, 1986-90	1,337
22	Dick Nemelka, 1963-66	1,299
23	Alan Taylor, 1976-80	1,284
24	Jackson Emery, 2005-06, 08-11	1,235
25	Doug Richards, 1971-74	1,218
26	Gary Trost, 1987-88, 90-93	1,205
27	Eldon Brinley, 1927-31	1,195
28	Noah Hartsock, 2008-12	1,191
29	Joe Richey, 1950-53	1,177
30	Randy Reid, 1992-96	1,170
31	Kari Liimo, 1966-69	1,156
32	Elwood Romney, 1929-33	1,150
33	Doug Howard, 1967-70	1,143
34	Mel Hutchins, 1947-48, 49-51	1,141
35	Travis Hansen, 2000-03	1,137
36	Steve Schreiner, 1988-91	1,128
37	John Fairchild, 1963-65	1,109
38	Gary Earnest, 1958-61	1,108
39	Terrell Lyday, 1999-01	1,105
40	Mark Handy, 1973-77	1,098
41	Bruce Burton, 1960-63	1,089
42	Keena Young, 2004-07	1,068
43	Scott Runia, 1976-80	1,051
44	Bernie Fryer, 1970-72	1,030
45	Dave Eastis, 1958-61	1,015
46	Matt Carlino, 2011-present	1,012

Free Throws Made

Rk	Name,	Years
----	-------	-------

1	Jimmer Fredette, 2007-11	627
2	Devin Durrant, 1978-80, 82-84	621
3	Russell Larson, 1991-95	541
4	Ken Roberts, 1990-91, 93-96	511
5	Mekeli Wesley, 1997-01	509
6	Danny Ainge, 1977-81	493
7	Fred Roberts, 1978-82	467
8	Brandon Davies, 2009-13	456
9	Michael Smith, 1983-84, 86-89	431
10	Tyler Haws, 2009-10, 12-present	417
11	Mark Bigelow, 1998-99, 01-04	414
12	Joe Nelson, 1947-50	390
13	Kresimir Cosic, 1970-73	381
14	Gary Trost, 1987-88, 90-93	359
15	Trent Plaisted, 2004-08	346
16	Randy Reid, 1992-96	338
17	Travis Hansen, 2000-03	329
18	Marty Haws, 1986-90	326
19	Jeff Chatman, 1984-88	322
20	John Benson, 1954-57	314
21	Andy Toolson, 1984-85, 87-90	305

Points Per Game

Rk	Name, Years	G	Pts	Avg
1	John Fairchild, 1963-65	53	1,109	20.92
2	Danny Ainge, 1977-81	118	2,467	20.91
3	Devin Durrant, 1978-80, 82-84	117	2,285	19.5
4	Kresimir Cosic, 1970-73	79	1,513	19.2
5	Michael Smith, 1983-84, 86-89	122	2,319	19.0
6	Bernie Fryer, 1970-72	55	1,030	18.73
7	Jimmer Fredette, 2007-11	139	2,599	18.70
8	Tyler Haws, 2009-10, 12-prese	nt 89	1,577	17.7
9	Terrell Lyday, 1999-01	66	1,105	16.74
10	Dick Nemelka, 1963-66	78	1,299	16.65

Free Throw Percentage*

Rk	Name, Years	FT	FTA	Pct
1	Tyler Haws, 2009-10, 12-present	417	469	.889
2	Jimmer Fredette, 2007-11	627	711	.882
3	Michael Smith, 1983-84, 86-89	431	491	.878
4	Lee Cummard, 2005-09	294	349	.842

*Minimum 200 FT Made

3-Point Field Goals Made

Pts

2,599

Rk Name, Years	3F0
1 Jimmer Fredette, 2007-11	296
2 Jonathan Tavernari, 2006-10	265
3 Jackson Emery, 2005-06, 08-11	230
4 Mark Bigelow, 1998-99, 01-04	213
5 Mike Rose, 2003-07	163
6 Lee Cummard, 2005-09	153
7 Andy Toolson, 1984-85, 87-90	141
8 Nick Sanderson, 1991-93	129
9 Terrell Lyday, 1999-01	127
10 Mark Heslop, 1988-92	126
Matt Carlino, 2011-present	126
12 Michael Smith, 1983-84, 86-89	116
13 Randy Reid, 1992-96	114
14 Austin Ainge, 2003-07	113
15 Nathan Call, 1986-88, 90-92	110
16 Jimmy Balderson, 2001-02, 04-07	109
17 Todd Christensen, 1995-96, 98-00	104
18 Brock Zylstra, 2009-13	102
19 Robbie Reid, 1993-95	96
20 Mekeli Wesley, 1997-01	91
21 Tyler Haws, 09-10, 12-present	89

3-Point Field Goal Attempts

Rk Name, Years	3FGA
1 Jimmer Fredette, 2007-11	752
2 Jonathan Tavernari, 2006-10	698
3 Jackson Emery, 2005-06, 08-11	601
4 Mark Bigelow, 1998-99, 01-04	559
5 Mike Rose, 2003-07	381
6 Matt Carlino, 2011-present	380
7 Lee Cummard, 2005-09	355
Randy Reid, 1992-96	355
9 Nick Sanderson, 1991-93	350
10 Andy Toolson, 1984-85, 87-90	323
11 Terrell Lyday, 1999-01	321
12 Jimmy Balderson, 2001-02, 04-07	294

1 Assists

FT

Rk	Name, Years	G	Ast	Avg
1	Matt Montague, 1996-97, 99-02	122	570	4.7
2	Danny Ainge, 1977-81	118	539	4.6
3	Nathan Call, 1986-88, 90-92	129	528	4.1
4	Jimmer Fredette, 2007-11	139	515	3.7
5	Marty Haws, 1986-90	123	502	4.1
6	Randy Reid, 1992-96	125	458	3.7
7	Scott Runia, 1976-80	110	405	3.7
8	Matt Carlino, 2011-present	81	378	4.7
9	Lee Cummard, 2005-09	131	372	2.8
10	Austin Ainge, 2003-07	101	355	3.5
11	Fred Roberts, 1978-82	119	341	2.9
12	Brian Taylor, 1982-84, 86-88	118	330	2.8
13	Steve Craig, 1975-76, 78-81	112	329	2.9
14	Michael Smith, 1983-84, 86-89	122	317	2.6
15	Jackson Emery, 2005-06, 08-11	133	312	2.3
16	Scott Sinek, 1981-85	115	311	2.7
17	Marty Perry, 1982-85	85	299	3.5

Assists Per Game*

Rk	Name, Years	G	Ast	Avg
1	Matt Montague, 1996-97, 99-02	122	570	4.672
2	Matt Carlino, 2011-present	81	378	4.667
3	Danny Ainge, 1977-81	118	539	4.6
4	Nathan Call, 1986-88, 90-92	129	528	4.09
5	Marty Haws, 1986-90	123	502	4.08

Steals

Rk	Name, Years	G	Stl	Avg
1	Jackson Emery, 2005-06, 08-11	133	249	1.9
2	Danny Ainge, 1977-81	118	195	1.7
3	Marty Haws, 1986-90	123	182	1.5
4	Jimmer Fredette, 2007-11	139	167	1.2
5	Jonathan Tavernari, 2006-10	132	165	1.3
6	Scott Sinek, 1981-85	115	140	1.2
7	Nathan Call, 1986-88, 90-92	129	138	1.1
8	Matt Carlino, 2011-present	81	134	1.7
9	Brandon Davies, 2009-13	135	132	1.0
10	Russell Larson, 1991-95	129	131	1.0
11	Lee Cummard, 2005-09	131	129	1.0
12	Matt Montague, 1996-97, 99-02	122	124	1.0
13	Randy Reid, 1992-96	125	118	0.9
14	Mark Bigelow, 1998-99, 01-04	120	116	1.0
15	Ken Roberts, 1990-91, 93-96	126	104	0.8

16	Justin Weidauer, 1991-92, 95-98	85	102	1.2
17	Terrell Lyday, 1999-01	66	99	1.5
18	Mekeli Wesley, 1997-01	115	97	0.8
19	Charles Abouo, 2008-12	141	96	0.7
20	Bobbie Beid 1993-95	64	94	1.5

Steals Per Game*

Rk	Name, Years	G	Stl	Avg
1	Jackson Emery, 2005-06, 08-1	1 133	249	1.87
2	Matt Carlino, 2011-present	81	134	1.654
3	Danny Ainge, 1977-81	118	195	1.652
4	Terrell Lyday, 1999-01	66	99	1.50
5	Mike Hall, 2003-05	60	89	1.48
6	Marty Haws, 1986-90	123	182	1.48
7	Robbie Reid, 1993-95	64	94	1.47
8	Rafael Araujo, 2002-04	62	88	1.42
9	Jonathan Tavernari, 2006-10	132	165	1.25
10	Brett Applegate, 1982-84	60	74	1.23
11	Scott Sinek, 1981-85	115	140	1.22
12	Jimmer Fredette, 2007-11	139	167	1.20
13	Justin Weidauer, 1991-92, 95-9	98 85	102	1.20
14	Michael Vranes, 1996-97, 98-0	0 63	71	1.13
15	Nathan Call, 1986-88, 90-92	129	138	1.07
16	Kevin Woodberry, 2002-04	62	65	1.05
17	Kevin Santiago, 1988-90	59	61	1.03
18	Matt Montague, 1996-97, 99-0	2 122	124	1.02
19	Russell Larson, 1991-95	129	131	1.02
20	Tyler Haws, 2009-10, 12-13	89	87	0.98

Most 20-Point Games

Rk	Name, Years	#
1	Michael Smith, 1983-84, 86-89	67
2	Danny Ainge, 1977-81	65
3	Jimmer Fredette, 2007-11	63
4	Devin Durrant, 1978-80, 82-84	57
5	Tyler Haws, 2009-10, 12-present	40
6	Kresimir Cosic, 1970-73	38
7	Jeff Chatman, 1984-88	36
8	Russell Larson, 1991-95	34
9	Fred Roberts, 1978-82	33
10	Ken Roberts, 1990-91, 93-96	31
11	John Fairchild, 1963-65	30
	Mekeli Wesley, 1997-01	30

Consecutive 20-Point Games

Rk Name, Years Jimmer Fredette, 1/5/11 to 3/24/11 Danny Ainge, 12/19/80 to 1/24/81 2 Michael Smith, 12/17/88 to 2/2/89 Devin Durrant, 12/28/83 to 2/8/84 Michael Smith, 2/9/89 to 3/10/89 4 5 Tyler Haws, 3/2/13 to 11/25/13 7 Timo Saarelainen, 1/17/85 to 2/9/85 Michael Smith, 3/11/88 to 12/9/88 9 Devin Durrant, 11/26/83 to 12/21/83 Devin Durrant, 2/25/84 to 3/17/84 Jimmer Fredette, 3/11/10 to 11/20/10 Tyler Haws, 12/29/12 to 1/19/13 Russell Larson, 12/6/94 to 12/30/94 14 Devin Durrant, 1/14/83 to 1/27/83 Jimmer Fredette, 12/8/10 to 12/30/10 Tyler Haws, 11/9/12 to 11/24/12 Kenneth Roberts, 2/15/96 to 3/7/96

Most 30-Point Games

Rk Name, Years Jimmer Fredette, 2007-11 Michael Smith, 1983-84, 86-89 2 Devin Durrant, 1978-80, 82-84 4 Danny Ainge, 1977-81 5 Kresimir Cosic, 1970-73 6 Dick Nemelka, 1963-66 7 John Fairchild, 1963-65 Tyler Haws, 2009-10, 12-present 9 Timo Saarelainen, 1980-85 10 Russell Larson, 1991-95 Ken Roberts, 1990-91, 93-96 Mekeli Wesley, 1997-01 13 Fred Roberts, 1978-82 Jay Cheesman, 1973-77 Andy Toolson, 1984-85, 87-90 Terrell Lyday, 1999-01 Dave Eastis, 1958-61 Bruce Burton, 1960-63 Rafael Araujo, 2002-04 Paul Ruffner, 1968-70

Bob Skousen, 1958-59, 61-63

IN THE RECORD BOOK

Consecutive Games in Double Figures

Rk	Name, Years	Pts
1	Danny Ainge, 12/13/77 to 3/21/81	112
2	Michael Smith, 1/10/87 to 3/10/89	77
3	Devin Durrant, 11/26/82 to 2/16/84	51
4	Jeff Chatman, 1/24/87 to 3/19/88	44
	Russell Larson, 12/10/93 to 1/9/95	44
6	Jimmer Fredette, 3/6/10 to 3/24/11	42
7	Bernie Fryer, 12/4/70 to 12/22/71	37
8	John Fairchild, 2/22/64 to 3/14/65	33
	Tyler Haws, 1/26/13 to present	33
10	Dave Eastis, 12/4/59 to 12/20/60	32
11	Kresimir Cosic, 2/26/71 to 3/3/72	30

FRESHMAN RECORDS

Points Per Game	Points	Per	Game	
-----------------	--------	-----	------	--

Rk	Name, Years	G	Pts	Avg
1	Danny Ainge, 1977-78	30	632	21.1
2	Mark Bigelow, 1998-99	28	419	15.0
3	Shawn Bradley, 1990-91	34	503	14.8
4	Fred Roberts, 1978-79	28	399	14.3
5	Trent Plaisted, 2005-06	29	394	13.59
6	Mekeli Wesley, 1997-98	30	406	13.53
7	Eric Mika, 2013-14	18	243	13.50
8	Devin Durrant, 1978-79	28	370	13.2
9	Matt Carlino, 2011-12	25	305	12.2
10	Tyler Haws, 2009-10	35	397	11.3

Rebounds Per Game

Rk	Name, Years	G	Pts	Avg
1	Mark Handy, 1973-74	26	227	8.7
2	Shawn Bradley, 1990-91	34	262	7.7
3	Trent Plaisted, 2005-06	29	199	6.9
4	Fred Roberts, 1978-79	28	191	6.8
5	Alan Pollard, 1984-85	29	189	6.5
6	Mark Bigelow, 1998-99	28	175	6.3
7	Eric Mika, 2013-14	18	112	6.2
8	Danny Ainge, 1977-78	30	173	5.8
9	Michael Smith, 1983-84	29	153	5.3
10	Devin Durrant, 1978-79	28	146	5.2

Offensive Rebounds

Pts

22 12

12

11 10

10

8 8

6

6 6

6

#

24 17

17

10

8

4

3

3

3

3

Rk	Name, Years	G	OReb	Avg
1	Shawn Bradley, 1990-91	34	79	2.3
2	Trent Plaisted, 2005-06	29	70	2.4
3	Kyle Collinsworth, 2010-11	36	55	1.5
	Mekeli Wesley, 1997-98	30	55	1.8
5	Nate Austin, 2011-12	35	53	1.5
6	Eric Mika, 2013-14	18	52	2.9
7	Nathan Cooper, 1995-96	28	50	1.8
	Jared Jensen, 2001-02	30	50	1.7
9	Tyler Haws, 2009-10	35	49	1.4
10	Chris Collinsworth, 2007-08	35	47	1.3

Field Goal Percentage

Rk	Name, Years	FG	FGA	Pct
1	Jared Jensen, 2001-02	88	149	.591
2	Eric Mika, 2013-14	93	171	.544
3	Fred Roberts, 1978-79	158	291	.543
4	Nate Austin, 2011-12	58	107	.542
5	Russell Larson, 1991-92	101	187	.5401
6	Devin Durrant, 1978-79	142	263	.5399
7	Brandon Davies, 2009-10	69	128	.539
8	Trent Plaisted, 2005-06	144	276	.522
9	Shawn Bradley, 1990-91	187	361	.518
10	Eric Nielsen, 1996-97	81	157	.516

Double-Figure Scoring Games

Rk	Name, Years	#
1	Danny Ainge, 1977-78	29
2	Trent Plaisted, 2005-06	25
3	Shawn Bradley, 1990-91	24
4	Mark Bigelow, 1998-99	23
5	Tyler Haws, 2009-10	21
6	Mekeli Wesley, 1997-98	20
7	Devin Durrant, 1978-79	19
8	Fred Roberts, 1978-79	18
9	Eric Mika, 2013-14	17
10	Michael Vranes, 1998-99	16
11	Matt Carlino, 2011-12	15

Consecutive Games in Double Figures

Rk	Name, Years	#
1	Danny Ainge, 12/13/77 to 3/4/78	24
2	Eric Mika, 11/11/13 to present	17
3	Trent Plaisted, 1/18/06 to 3/15/06	15
4	Mekeli Wesley, 1/31/98 to 3/3/98	10
5	Mark Bigelow, 11/28/98 to 12/22/98	8
	Devin Durrant, 1/4/79 to 2/3/79	8

BYU'S RECORD WHEN		
Venue	2013-14	Under Rose
Overall	13-7	222-73
Home	8-1	125-12
Away	3-5	66-40
Neutral	2-1	31-21
Lead at the half/end of game	2013-14	Under Rose
BYU leads at the half	10-3	186-22
Opponent leads at the half	3-4	31-47
Score tied at the half	0-0	5-4
BYU leads w/5 min left	12-1	210-8
Opponent leads w/5 min left	1-6	10-64
Score tied w/5 min left	0-0	2-1
BYU leads w/1 min left	13-1	217-1
Opponent leads w/1 min left	0-6	3-68
Score tied w/1 min left	0-0	2-4
Game goes into overtime	0-1	6-4
BYU scores	2013-14	Under Rose
100-plus points	3-0	12-0
90-99 points	3-2	39-2
80-89 points	7-1	74-8
70-79 points	0-2	75-23
60-69 points	0-2	19-34
60 or less points	0-0	3-6
Opponent scores	2013-14	Under Rose
100-plus points	1-2	2-2
90-99 points	0-1	3-7
80-89 points	2-3	11-25
70-79 points	5-1	44-33
60-69 points	3-0	96-6
50-59 points	2-0	49-0
50 or less points	0-0	18-0
BYU double figure scorers One player in double figures	2013-14	Under Rose 1-4
Two players in double figures	0-0	24-18
Three players in double figures	1-2	84-32
Four players in double figures	5-3	74-15
Five players in double figures	3-2	29-4
Six players in double figures	4-0	10-0
Shooting, rebounding and TOs	2013-14	Under Rose
BYU shoots 50% or better	6-0	98-9
Opponent shoots 50% or better	0-0	13-27
BYU outshoots opponent	12-2	183-15
Opponent outshoots BYU	1-5	38-56
Teams shoot equal FG%	0-0	1-2
BYU outrebounds opponent	9-4	169-21
Opponent outrebounds BYU	3-3	43-49
BYU, opponent tie in rebounds	1-0	10-3
BYU has a positive TO margin	7-3	143-28
BYU has a negative TO margin	5-3	58-38
BYU, opponent tie in TOs	1-1	21-7
Wins, losses and rest	2013-14	Under Rose
Coming off a win	8-4	163-58
Coming off a loss	5-3	59-15
Two-plus days between games	10-5	189-57
One day between games	2-1	23-5
Playing the next day	1-1	10-11
Days	2013-14	Under Rose
Monday	2-1	5-1
Tuesday	1-1	33-5
Wednesday	1-1	49-12
Thursday	2-0	23-15
Friday	2-0	23-7
Saturday	5-4	89-33
	·	
DUNKS		

Bonno		
	2013-14	Career
Nate Austin	1	12
Tyler Haws	5	13
Josh Sharp	1	12
Anson Winder	0	2
Matt Carlino	0	1
Kyle Collinsworth	16	23
Eric Mika	16	16
Frank Bartley IV	2	2
BYU	41	
Opponents	31	


BYU'S RECORD WH	EN	
On television	2013-14	Under Rose
All games on TV	13-7	186-65
On BYUtv	9-0	61-6
On ESPN	0-0	1-1
On ESPN2	1-1	3-12
On ESPNU	2-1	11-4
On ESPNEWS	0-0	1-0
On TWC/Root Sports	1-2	3-2
On truTV	0-0	1-2
On CBS	0-0	4-5
On CBS Sports Network	0-1	14-7
On Pac-12 Network	0-2	0-2
Top 25	2013-14	Under Rose
vs. a top 25 opponent	0-4	8-23
as a top 25 team	0-0	57-16
Months	2013-14	Under Rose
November	6-2	44-10
December	2-5	51-18
January	5-0	54-17
February	0-0	45-11
March	0-0	28-16
April	0-0	0-1
Margin of victory/defeat	2013-14	Under Rose
1-4 points	1-2	22-16
5-9 points	3-2	38-19
10-15 points	3-2	54-22
16-19 points	0-1	27-12
20-29 points	2-0	48-4
30-39 points	3-0	21-0
40-49 points	1-0	8-0
50+ points	0-0	4-0

FREE THROW STREAKS						
Haws	30	11/25/13 - 12/11/13				
Haws	15	11/20/13 - 11/25/13				
Haws	15	1/4/14 - 1/11/14				
Sharp	13	1/24/13 - 12/14/13				
Haws	15	1/11/14 - 1/16/14				
Haws	12	11/25/13 - 11/26/13				
Haws	11	3/27/13 - 11/8/13				
Halford	10	1/16/14 - present				


LATE GAME FREE THROWS, 5:00-2:00						
Player	Season	Career				
Nate Austin	0-0 (.000)	2-6 (.333)				
Matt Carlino	12-18 (.667)	23-35 (.657)				
Kyle Collinsworth	2-4 (.500)	13-24 (.542)				
Tyler Haws	30-31 (.968)	56-58 (.966)				
Josh Sharp	1-2 (.500)	4-8 (.500)				
Anson Winder	3-5 (.600)	7-11 (.636)				
Eric Mika	8-10 (.800)	8-10 (.800)				
Skyler Halford	4-4 (1.000)	4-4 (1.000)				
Frank Bartley IV	2-4 (.500)	1-2 (.500)				
Totals	62-78 (.795)					
Under Rose	547-749 (.730)					

LATE GAME FREE THROWS, 2:00-0:00					
Player	Season	Career			
Nate Austin	1-2 (.500)	7-12 (.583)			
Matt Carlino	15-23 (.652)	38-51 (.745)			
Kyle Collinsworth	7-13 (.538)	8-18 (.444)			
Tyler Haws	17-20 (.850)	53-59 (.898)			
Josh Sharp	0-0 (.000)	7-10 (.700)			
Anson Winder	2-4 (.500)	14-23 (.609)			
Luke Worthington	2-4 (.500)	2-4 (.500)			
Andrew Johnston	1-2 (.500)	1-2 (.500)			
Frank Bartley IV	1-5 (.200)	1-5 (.200)			
Skyler Halford	6-6 (1.000)	6-6 (1.000)			
Eric Mika	1-1 (1.000)	1-1 (1.000)			
Totals	53-80 (.663)				
Under Rose	673-901 (.747)				

BYU'S RECORD WHEN... AND MISCELLANEOUS STATS



Junior guard Matt Carlino



7 #BYUhoops

2013-14 SCORING BY HALF (BYU-OPPONENT)												
Opponent	1st half	Margin	FG %	2nd half	Margin	FG %	OT	Margin	FG %	Final	Margin	FG %
WEBER STATE	44-33	+11	42.5-40.6	37-39	-2	46.9-38.2	_	_	_	81-72	+9	44.4-39.4
at Stanford	54 -46	+8	53.7-41.7	58 -57	+1	53.3-50.0	—	—	—	112 -103	+9	53.5-45.9
MOUNT ST. MARY'S	54 -34	+20	51.4-38.2	54-42	+12	69.7-36.1	_	—	_	108-76	+32	60.3-37.1
COLORADO MESA	36-28	+8	39.3-45.5	48-32	+16	44.1-25.9	—	—	—	84-60	+24	41.9-34.7
IOWA STATE	47-42	+5	46.8-45.9	41-48	-7	37.8-57.6	_	—	—	88-90	-2	42.9-51.4
vs. Texas	43-42	+1	45.7-35.9	43-40	+3	44.4-40.0	—	—	—	86-82	+4	45.2-37.8
vs. Wichita State	36-34	+2	42.9-33.3	26-41	-15	20.0-37.9	_	_	—	62-75	-13	31.0-35.3
vs. Utah State	39-44	-5	45.7-59.4	46-30	+16	47.1-35.3	—	—		85-74	+11	46.4-47.0
NORTH TEXAS	42-35	+7	48.6-39.0	55-32	+23	50.0-31.6	_	_	—	97-67	+30	49.4-35.4
vs. UMass	41-52	-11	50.0-52.9	55-53	+2	47.5-58.6	_	—	—	96-105	-9	48.5-55.6
PRAIRIE VIEW A&M	46-28	+18	55.2-32.3	54-24	+30	67.9-26.5	—	_	—	100-52	+48	61.4-29.2
at Utah	29-42	-13	31.4-42.1	35-39	-4	34.5-40.7	_	—	—	64-81	-17	32.8-41.5
at Oregon	47-41	+6	56.7-40.0	37-43	-6	41.9-36.7	12-16	-4	36.4-54.5	96-100	-4	47.2-40.7
at Loyola Marymount	33-48	-15	40.6-40.0	43-39	+4	48.4-44.8	—	—	—	76-87	-11	44.4-42.0
at Pepperdine	28-40	-12	37.5-45.2	46-40	+6	42.9-44.4	_	_	_	74-80	-6	40.3-44.8
SAN DIEGO	41-23	+18	58.6-32.1	46-30	+16	48.3-36.7	_	_	—	87-53	+34	53.4-34.5
PEPPERDINE	33-30	+3	40.0-42.9	51-42	+9	53.6-38.7	—		—	84-72	+12	46.6-40.4
LOYOLA MARYMOUNT	37-38	-1	40.0-53.3	54-30	+24	63.0-42.3	—	—	—	91-68	+23	50.9-48.2
at San Francisco	34-37	-3	42.4-43.8	49-39	+10	55.0-42.9	_	_	—	83-76	+9	47.2-43.3
at Santa Clara	47-30	+17	58.6 -44.3	44-51	-7	65.2-56.7	—		—	91-81	+10	61.5 -44.3
at Portland												
at Gonzaga												
PACIFIC												
SAINT MARY'S												
SANTA CLARA												
SAN FRANCISCO												
at Pacific												
at Saint Mary's												
GONZAGA												
PORTLAND												
at San Diego												
Season Totals	40.5-37.3	+3.2	45.7-42.1	46.1-39.5	+6.6	48.5-41.0	12.0-16.0	-4.0	36.4-54.5	87.2-77.7	+9.6	47.3-41.4
* Superlatives in bold												

2013-14 OFFENSIVE TRENDS (BYU-OPPONENT) 2nd Chance Pts Fastbreak Pts Bench Pts Big Run Big Lead Opponent Pts/Paint Pts Off TO WEBER STATE 10-0/8-0 20/-9-0/6-0 19/3 at Stanford MOUNT ST. MARY'S 13-0/7-0 36/2 COLORADO MESA 9-0/10-0 28/2 IOWA STATE 8-0/10-0 12/5 vs. Texas 10-0/10-0 9/5 vs. Wichita State 11-0/11-0 13/13 vs. Utah State 9-0/5-0 12/6 NORTH TEXAS 8-0/5-0 30/5 vs. UMass 10-0/11-0 5/17 PRAIRIE VIEW A&M **20-0**/6-0 /1 at Utah 2/23 5-0/10-0 7-0/4-0 at Oregon 10/5 7-0/13-0 at Loyola Marymount 1/21 at Pepperdine 10-0/8-0 2/13 SAN DIEGO 9-0/9-0 37/2 12-0/6-0 14/-PEPPERDINE LOYOLA MARYMOUNT 10-0/7-0 26/10 at San Francisco 7-0/5-0 10/4at Santa Clara 10-0/12-0 24/2 at Portland at Gonzaga PACIFIC SAINT MARY'S SANTA CLARA SAN FRANCISCO at Pacific at Saint Mary's **GONZAGA** PORTLAND at San Diego Season Totals 9-3/3-4/1-0 Times Led, Record (W/L/T) 9-4/4-3/0-0 11-3/2-3/0-1 10-5/1-2/2-0 8-2/5-4/0-1 146-26/65-45/11-2 174-26/41-44/7-3 139-29/70-41/13-3 158-37/41-24/23-12 125-31/91-40/6-2 Under Rose (W/L/T)

* Superlatives in bold

Ŵ	WES con	ST C	OAS ENC	T
2013-14 WC	C Standi Overall		of 1/18/ WCC	14) Pct
Gonzaga BYU Saint Mary's San Francisco Pepperdine Portland Santa Clara San Diego Loyola Marymour Pacific	16-3 13-7 14-5 12-8 12-8 11-8 10-11 11-9	.842 .650 .737 .600 .600 .579 .476 .550 .500 .588	6-1 5-2 4-2 5-3 5-3 3-4 3-5 2-5 2-6 1-5	.857 .714 .667 .625 .625 .429 .375 .286 .250 .167
Nov. 18StarNov. 25KevDec. 2KevDec. 9ThoDec. 16StepDec. 23BryDec. 30MalJan. 6Sky	iy Gill, Pai cy Davis, in Pango: in Pango:	cific Pepper s, Gonz s, Gonz der Mar der Mar t, Saint I ey, Porti oks, Pej rd, BYU	dine aga aga 's, Portlar Mary's land operdine	nd
2013-14 Presea Player Gary Bell, Jr. Stacy Davis Johnny Dee Cole Dickerson Cody Doolin <i>Tyler Haws</i> Stephen Holt Anthony Ireland Kevin Pangos Brad Waldow	Scho Gonz Pepp San I San F BYU Saint Loyol Gonz	bol caga Diego Francisc Francisc Mary's la Maryr	Yr. Jr. So. Jr. so Sr. Jr. Sr. Sr. Jr.	Pos. G F G F G G G G F F
2013-14 WCC P Team (First Plac 1. Gonzaga (8) 2. BYU (1)			Point 80 72	ts

2.	BYU (1)	72
З.	Saint Mary's (1)	66
4.	San Francisco	51
5.	San Diego	50
6.	Loyola Marymount	44
7.	Pacific	28
8.	Santa Clara	25
9.	Portland	24
10.	Pepperdine	10

TEAM WCC Stats (1/18/14)	All	Conf
Scoring Offense	1	1
Scoring Defense	10	8
Scoring Margin	3	2
FT Percentage	9	5
FG Percentage	4	2
FG Percentage Defense	3	2
3FG Percentage	7	7
3FG Percentage Defense	2	5
3-Point FG Made/Game	9	9
Rebounding Offense	1	1
Rebounding Defense	10	5
Rebounding Margin	1	2
Blocked Shots	8	T8
Assists	1	1
Steals	2	3
Turnover Margin	2	3
Assist/Turnover Ratio	1	1
Offensive Rebounds	2	1
Defensive Rebounds	1	2
Defensive Reb Pct	1	3
Offensive Reb Pct	6	1
NCAA Stats (1/19/14)	Bank	Actual
Won-Lost Percentage	95	65.0
Scoring Offense	4	87.3
Scoring Defense	312	77.7
Scoring Margin	51	9.6
Field-Goal Percentage	62	47.3
Field-Goal Pct Defense	97	41.4
3-Point Field Goals/Game	277	5.2
3-Point Field-Goal Pct	79	36.9
3-Point FG Defense	85	32.0
	197	68.9
		5.8
Free-Throw Percentage	35	1 0.0
Free-Throw Percentage Rebound Margin	35	
Free-Throw Percentage Rebound Margin Assists Per Game		17.1
Free-Throw Percentage Rebound Margin Assists Per Game Assist Turnover Ratio	12 17	17.1 1.51
Free-Throw Percentage Rebound Margin Assists Per Game Assist Turnover Ratio Blocked Shots Per Game	12 17 204	17.1 1.51 3.3
Free-Throw Percentage Rebound Margin Assists Per Game Assist Turnover Ratio Blocked Shots Per Game Steals Per Game	12 17 204 86	17.1 1.51 3.3 7.1
Free-Throw Percentage Rebound Margin Assists Per Game Assist Turnover Ratio Blocked Shots Per Game	12 17 204	17.1 1.51 3.3

WEST COAST CONFERENCE AND NCAA STATS

INDIVIDUAL				
WCC (1/18/14)	Top BYU player - All	Rank	Top BYU player - Conf	Rank
Scoring	Tyler Haws	1	Tyler Haws	1
Rebounding	Nate Austin	2	Kyle Collinsworth	3
FG Percentage	Eric Mika	8	Kyle Collinsworth	1
Assists	Kyle Collinsworth	3	Kyle Collinsworth	T2
FT Percentage	Tyler Haws	4	Tyler Haws	4
Steals	Carlino/Collinsworth	T1	Kyle Collinsworth	1
3FG Percentage	Tyler Haws	11	Tyler Haws	9
3FG Made/Game	Matt Carlino	15	Matt Carlino	T11
Blocked Shots	Nate Austin	9	Kyle Collinsworth	T13
Assist/TO Ratio	Kyle Collinsworth	8	Matt Carlino	T1
Offensive Rebounds	Eric Mika	3	Kyle Collinsworth	1
Defensive Rebounds	Nate Austin	2	Nate Austin	6
Minutes Played	Kyle Collinsworth	4	Kyle Collinsworth	8
NCAA Stats (1/19/14)	BYU Player	Rank	Actual	
Assist Turnover Ratio	Kyle Collinsworth	140	1.98	
	Matt Carlino	172	1.84	
Assists Per Game	Kyle Collinsworth	47	5.3	
	Matt Carlino	85	4.6	
Field Goal Percentage	Eric Mika	52	54.4	
	Tyler Haws	179	46.0	
Free Throw Percentage	Tyler Haws	26	88.4	
Points Per Game	Tyler Haws	7	22.2	
Rebounds Per Game	Kyle Collinsworth	90	8.2	
	Nate Austin	93	8.1	
Steals Per Game	Matt Carlino	113	1.7	
	Kyle Collinsworth	113	1.7	

No.	Name	Pos.	Ht.	Wt.	Yr.	Hometown (Previous School)
00	Eric Mika	F	6-10	230	Fr.	Alpine, Utah (Lone Peak HS)
2	Matt Carlino	G	6-2	175	Jr.	Arcadia, Ariz. (Bloomington South HS)
3	Tyler Haws	G	6-5	200	Jr.	Alpine, Utah (Lone Peak HS)
5	Kyle Collinsworth	G	6-6	215	So.	Provo, Utah (Provo HS)
12	Josh Sharp	F	6-7	185	Jr.	Highland, Utah (Utah)
13	Andrew Johnston	G	6-3	185	So.	St. George, Utah (Snow Canyon HS)
20	Anson Winder	G	6-3	195	Jr.	Las Vegas, Nev. (Bishop Gorman HS)
23	Skyler Halford	G	6-1	180	Jr.	Orem, Utah (SLCC)
24	Frank Bartley IV	G	6-3	200	Fr.	Baton Rouge, La. (Future College Prep)
30	Chase Fischer	G	6-3	195	Jr.	Ripley, W.Va. (Wake Forest)
33	Nate Austin	F	6-11	230	Jr.	Alpine, Utah (Lone Peak HS)
41	Luke Worthington	F	6-10	245	Fr.	Mequon, Wis. (Homestead HS)
45	Graham Pingree	F	6-8	235	Fr.	Greenwood Village, Colo. (Cherry Creek HS)

ROSTER AND CAREER HIGHS

Pronunciations

MATT CARLINO car-LEE-no

HAL-ford

ERIC MIKA

MEE-kuh

TERRY NASHIF NASH-if

SKYLER HALFORD ROBERT RAMOS RAY-mus

> BOB MEDINA meh-DEE-nuh

ANSON WINDER AN-sun WINE-der

Head Coach: Dave Rose, 9th year (Houston, 1983)

Assistant Coaches: Terry Nashif (BYU, 2005); Tim LaComb (Utah, 2006); Mark Pope (Kentucky, 1996)

Director of Basketball Operations: Cody Fueger (Utah, 2006)

Coordinator of Player Development: Garrett Faucette (BYU, 2008)

Team Trainer: Robert Ramos (BYU, 1995)

Strength and Conditioning Coach: Bob Medina (UNLV, 1988)

2013-14 SEASON AND CAREER HIGHS

#	Player		Points	Rebounds	Assists
00	Eric Mika	Season Career	20 vs. Mount St. Mary's same	11 vs. North Texas same	2, 7 times, last at Santa Clara same
2	Matt Carlino	Season Career	26 at Stanford 30 at San Francisco (11-12)	11 at Oregon same	11 vs. North Texas 11 vs. Buffalo (11-12), North Texas (13-14)
3	Tyler Haws	Season Career	35 vs. Pepperdine 42 vs. Virginia Tech (12-13)	13 vs. Weber State same	3 at Stanford, vs. Utah State, at Santa Clara 6 vs. Idaho State (09-10)
5	Kyle Collinsworth	Season Career	20 vs. LMU same	13 vs. Utah State 15 vs. Florida (10-11)	9 at Stanford, vs. Pepperdine same
12	Josh Sharp	Season Career	10 vs. Loyola Marymount 14 at Gonzaga, vs. Santa Clara (12-13)	6 at Pepperdine, at Santa Clara 12 vs. LMU (12-13)	3 vs. San Diego 3 vs. Longwood (11-12), vs. San Diego (13-14)
13	Andrew Johnston	Season Career	3 vs. PVAMU same	1 vs. Mount St. Mary's, vs. PVAMU same	1 vs. Mount St. Mary's same
20	Anson Winder	Season Career	22 vs. Mount St. Mary's same	5 vs. Colorado Mesa 6 at San Francisco (11-12)	6 vs. Mount St. Mary's 9 vs. Northern Arizona (11-12)
23	Skyler Halford	Season Career	28 vs. San Diego same	6 vs. Pepperdine same	3 vs. PVAMU, vs. San Diego same
24	Frank Bartley IV	Season Career	16 vs. Mount St. Mary's same	7 vs. Mount St. Mary's, at LMU same	6 vs. PVAMU same
33	Nate Austin	Season Career	12 at Stanford 15 vs. Weber State (11-12)	13 vs. Iowa State, vs. North Texas same	4 vs. PVAMU 4 vs. ENMU (12-13), vs. PVAMU (13-14)
41	Luke Worthington	Season Career	4 vs. Mount St. Mary's same	2 vs. North Texas same	1, 3 times, last vs. San Diego same
45	Graham Pingree	Season Career		1 vs. Mount St. Mary's same	

GEOGRAPHIC BREAKDOWN			CLASS BREAKD	OWN		
Arizona	Matt Carlino		Seniors	Juniors	Sophomores	Freshmen
Colorado	Graham Pingree] [None	Nate Austin	Kyle Collinsworth	Frank Bartley IV
Louisiana	Frank Bartley IV			Matt Carlino	Andrew Johnston	Eric Mika
Nevada	Anson Winder			Chase Fischer* Skyler Halford		Graham Pingree Luke Worthington
Utah	Nate Austin, Kyle Collinsworth, Skyler Halford, Tyler Haws, Eric Mika, Josh Sharp, Andrew Johnston			Tyler Hanord Josh Sharp Anson Winder		Luke Worthington
West Virginia	Chase Fischer			*Sitting out in 2013-14 d	ue to NCAA transfer rules	5
Wisconsin	Luke Worthington					

#00 • ERIC MIKA 6-10 • 230 • FR. • FORWARD
1990
35
3 rear 8
ALPINE, UTAH

LONE PEAK HS

2013-14 SEASON HIGHS

PTS 20 vs. Mount St. Mary's - 11/15/13

1st H 12, twice, last vs. Texas - 11/25/13 2nd H 15 vs. Mount St. Mary's - 11/15/13 REB 11 vs. North Texas - 12/3/13 AST 2. 6 times, last vs. SC - 1/18/14 STL 2, twice, last vs. Texas - 11/25/13 BLK 3 vs. Weber State - 1 FGM 9 vs. Mount St. Mary's FGA 16 vs. North Texas - 1 3PM 3PA 7, twice, last at LMU -FTM FTA 11, twice, last at LMU

MISCELLANE	OUS	
	13-14	Career
Double-Figure Points	17 (10-7)	17 (10-7)
20-plus Points	1 (1-0)	1 (1-0)
Double-Figure Reb	2 (1-1)	2 (1-1)
Double-Doubles	2 (1-1)	2 (1-1)
3-plus Steals	0 (0-0)	0 (0-0)
3-plus Blocks	1 (1-0)	1 (1-0)
3-plus 3-point FG	0 (0-0)	0 (0-0)
Scoring Leader	0 (0-0)	0 (0-0)
Rebound Leader	2 (0-2)	2 (0-2)
Assist Leader	0 (0-0)	0 (0-0)

CAREER STATISTI

GP GS

18

18

GP

5

5

CAREER STATISTI

18

18

GS

5

5

Year

2013-14

TOTAL

Year

2013-14

TOTAL

2013-14 SEASON - PPG: 13.5 RPG: 6.2 APG: 1.1 SPG: 0.4 BPG: 0.8 FG%: .544 3FG%: .000 FT%: .600 Last Time Out..

Scored 10 points, grabbed 6 rebounds and had 2 assists against Santa Clara

In 2013-14 • Freshman

- Has scored in double figures in 17-straight games
- Set career highs in free throws made (7) and attempted (11) against Prairie View A&M
- Set career highs in rebounds and field goal attempts in his first career double-double against North Texas
- Scored 17 points on 8 of 15 shooting and grabbed a career-best 9 rebounds to go with 2 assists vs. Iowa State
- Tied a BYU freshman record for field goal percentage (minimum 10 attempts) by hitting 9 of 10 against Mount St. Mary's
- Posted 12 points, 4 rebounds and 2 assists at Stanford
- · Had 7 offensive rebounds against Utah, tied for third most in a single game in BYU history Against Weber State, became the first true freshman to start a season
- opener at BYU since 1998
- Named the Preseason All-High Major Freshman of the Year by College Sports Madness
- Ranked 33rd in Sporting News Top 247 Incoming Freshmen
- Ranked 39th in Athlon Sports 2013-14 recruiting report
- · Ranked 48th in Lindy's Sports Top 100 Incoming Freshman

Before BYU

• Played for Quincy Lewis and helped lead Lone Peak to a 26-1 record, the 2012-13 MaxPreps.com National Title and the 5A Utah state title

• Named a third-team All-American by MaxPreps.com

- Named first-team all-state by the Deseret News and the Salt Lake Tribune · Averaged 16.4 points, 11.2 rebounds, 1.7 blocks 1.0 assists per
 - game and shot .671 from the field Earned MVP honors in the West Coast All-Star Classic as he scored a
- game-high 28 points for the East Team Scored 24 points to lead the North to a 118-114 win over the South
- in the Utah Valley All-Star game • In the class of 2013 is ranked No. 28 by ESPN.com, No. 37 in Scout.
- com and No. 49 by Rivals.com
- Ranked No. 3 among centers by ESPN.com and Scout.com
- · Ranked No. 14 among power forwards by Rivals.com · Played his freshman and sophomore seasons at The Waterford
- School in Salt Lake City Averaged 17.1 points, 12.2 rebounds and 3.9 blocks as a sophomore
- at Waterford
- · Named first-team all-state as a sophomore at Waterford
- Played AAU for the Utah Reign and the Utah Pump-N-Run for John Palica

Personal

- Parents are Ron and Sue Mika · Has six siblings
- · Also recruited by Weber State, Utah State, Utah, Stanford and Boston College

as – T	1/20	/13	- 20	013-14																										
11/08	8/13			· · ·	+ GAN		ate	GS	Min	FG	FGA	Pct	3FG	ECA.	Pct	ГТ	FTA	Pct	Off	Def	TR	Aug	PF	FO	٨	TO	Blk	Stl	Dto	Aug
/'s – 1	1/15	5/13		ponent BER STA	тг		ale 08/13	45	24	FG 3	FGA 6	.500	3FG 0	FGA 0	.000	FT 1	PIA 2	.500	1	4	5	Avg 5.0	4	FU 0	A 2	0	BIK 3	0 0	Pts 7	Avg 7.0
- 12/3	/13			Stanford			11/13	*	24	4	8	.500	0	0	.000	4	7	.500	2	2	4	4.5	4	0	2	0	0	0	12	9.5
12/0/	10			OUNT ST.	MARVIS		15/13	*	20	9	10	.900	0	0	.000	4	4	.500	2	2	4	4.3	3	0	2	1	2	0	20	9.5 13.0
				LORADO			16/13	*	19	3	5	.600	0	0	.000	5	7	.714	2	1	3	4.0	4	0	0	0	0	2	11	12.5
				VA STATE	-		20/13	*	32	8	15	.533	0	0	.000	1	4	.250	5	4	9	5.0	3	0	2	1	1	0	17	13.4
- 12/	/28/1	3		Texas	-		25/13	*	26	6	14	.429	0	0	.000	3	4	.750	1	6	9 7	5.3	4	0	2	1	0	2	17	13.4
U – 12	2/28/	/13		Wichita S	State		26/13	*	25	3	6	.500	0	0	.000	4	6	.667	1	0	1	4.7	4	0	1	1	0	0	10	13.1
				Utah Sta			30/12	*	34	7	12	.583	0	0	.000	1	1	1.000	5	4	9	5.3	1	0	1	2	0	1		13.4
5				RTH TEX			03/13	*	29	7	16	.438	0	0	.000	3	5	.600	5	6	11	5.9	1	0	0	1	1	0	17	13.8
-14		Career		UMass	110		07/13	*	28	6	11	.545	0	0	.000	6	7	.857	5	3	8	6.1	4	0	0	0	0	1	18	14.2
10-7)	1	7 (10-7)		AIRIE VIE	W A&M		11/13	*	18	4	8	.500	0	0	.000	7	11	.636	3	3	6	6.1	3	0	1	3	1	0	15	14.3
1-0)		1 (1-0)		Utah			14/13	*	28	5	10	.500	0	0	.000	2	6	.333	7	3	10	6.4	2	0	2	2	1	1	12	14.1
1-1)	-	2 (1-1)		Oregon			21/13	*	28	5	8	.625	0	0	.000	3	9	.333	4	4	8	6.5	5	1	1	4	0	0	13	14.0
,	-	()		Loyola M	arymount		28/13	*	26	5	8	.625	0	0	.000	7	11	.636	2	5	7	6.6	3	0	1	0	1	0	17	14.2
1-1)	-	2 (1-1)		Pepperdii			30/13	*	27	4	7	.571	0	0	.000	2	4	.500	5	2	7	6.6	5	1	0	0	2	0	10	13.9
0-0)		0 (0-0)		N DIEGO		01/	04/14	*	17	5	7	.714	0	0	.000	3	3	1.000	0	3	3	6.4	1	0	2	3	1	0	13	13.9
1-0)		1 (1-0)	PEI	PPERDINE		01/	09/14	DNP																						
0-0)		0 (0-0)	L0	YOLA MA	RYMOUN	IT 01/	11/14	DNP																						
0-0)		0 (0-0)	at	San Franc	cisco	01/	16/14	*	24	4	9	.444	0	0	.000	3	4	.750	2	2	4	6.2	5	1	0	1	1	0	11	13.7
0-2)	-	2 (0-2)	at 3	Santa Cla	ıra	01/	18/14	*	25	5	11	.455	0	0	.000	0	0	.000	0	6	6	6.2	2	0	2	4	0	0	10	13.5
	-	. ,	at I	Portland		01/	23/14																							
0-0)		0 (0-0)	at	Gonzaga		01/	25/14																							
			PA	CIFIC		01/	30/14																							
				INT MARY			01/14																							
				NTA CLA			06/14																							
			-	N FRANC	ISCO		08/14																							
				Pacific			13/14																							
				Saint Mar	'y's		15/14																							
				NZAGA			20/14																							
				RTLAND			22/14																							
				San Diego	0	03/	01/14	10																						
			Tot	als				18	457	93	171	.544	0	0	.000	57	95	.600	52	60	112	6.2	57	3	20	24	14	7	243	13.5
FICS	6 (A	LL G	AME	S)																										
M	in	Avg	FG	FGA	Pct	3FG	FGA	P	ct	FT	FT	AF	ct	Off	De	f	TR	Avg	P	:	FO	A		ТО	BI	<	Stl	Pts	5 <i>F</i>	Avg
45	_	25.4	93	171	.544	0	0	_	00	57	95	_	00	52	60		112	6.2	5		3	20		24	14	_	7	243		3.5
45		25.4	93	171	.544	0	0	_	00	57	9		00	52	60		112	6.2	5		3	20	_	24	14		7	243		3.5
		20.4	- 50		+	0		1.0		01				02			112	0.2			0	20		27		r	1	2-10	<u>י</u> ר'	0.0
ICS	6 (C	ONF	EREN	ICE G	AME	S)																								
M	lin	Avg	FG	FGA	Pct	3FG	FGA	P	ct	FT	FT	AF	Pct	Off	De	f	TR	Avg	P	=	FO	A		TO	BI⊧	<	Stl	Pts	s /	Avg
11	19	23.8	23	42	.548	0	0	.0	00	15	22	2 .6	82	9	18		27	5.4	16	3	2	5		8	5		0	61	1	2.2
11	19	23.8	23	42	.548	0	0	.0	00	15	22	2 .6	82	9	18		27	5.4	16	3	2	5		8	5		0	61	1	2.2
_									_																			_		

#2 • MATT CARLINO 6-2 • 175 • JR. • GUARD

ARCADIA, ARIZONA **BLOOMINGTON SOUTH HS**

2013-14 SEASON HIGHS

2010	
PTS	26 at Stanford – 11/11/13
1st H	18 vs. Wichita State – 11/26/13
2nd H	19 at Stanford – 11/11/13
REB	11 at Oregon – 12/21/13
AST	11 vs. North Texas – 12/3/13
STL	4, twice, last vs. PVAMU - 12/11/13
BLK	1, 3 times, last vs. SC – 1/18/14
FGM	10 vs. Weber State – 11/08/13
FGA	22 vs. Weber State – 11/08/13
3PM	5 vs. Texas – 11/25/13
3PA	9 vs. Wichita State - 11/26/13
FTM	9 at Stanford – 11/11/13
FTA	12 at Stanford – 11/11/13

CAREER HIGHS

0An	EENTIIGINO
PTS	30 at San Francisco – 2/16/12
REB	11 at Oregon – 12/21/13
AST	11, twice, last vs. North Texas - 12/3/13
STL	5 at USF – 1/5/13
BLK	1, 12 times, last vs. SC - 1/18/14
FGM	13 at San Francisco – 2/16/12
FGA	23 at Gonzaga – 2/23/12
3PM	5, 4 times, last vs. Texas – 11/25/13
3PA	14 vs. Baylor - 4/2/13
FTM	9 at Stanford – 11/11/13
FTA	12 at Stanford – 11/11/13

MISCELLANEOUS

	13-14	Career
Double-Figure Points	15 (10-5)	51 (35-16)
20-plus Points	5 (3-2)	13 (11-2)
Double-Figure Reb	2 (1-1)	2 (1-1)
Double-Doubles	2 (1-1)	3 (2-1)
3-plus Steals	4 (3-1)	21 (18-3)
3-plus Blocks	0 (0-0)	0 (0-0)
3-plus 3-point FG	5 (4-1)	20 (15-5)
Scoring Leader	1 (0-1)	9 (6-3)
Rebound Leader	0 (0-0)	0 (0-0)
Assist Leader	9 (7-2)	48 (36-12)

2013-14 SEASON - PPG: 14.6 RPG: 4.4 APG: 4.6 SPG: 1.7 BPG: 0.2 FG%: .387 3FG%: .326 FT%: .685 Last Time Out Totaled 15 points, 9 assists, 2 rebounds, 1 block and 1 steal against

Santa Clara ... passed 1,000 career points

In 2013-14 • Junior

- Scored his 1,000th career point at Santa Clara
- · Moved into the top 10 at BYU in career assists vs. Prairie View A&M and steals vs. San Diego
- Recorded a double-double with a career-high 10 rebounds and 11 assists to go with 5 points and 3 steals against North Texas
- · Had a double-double at Oregon with 15 points and 11 rebounds • Totaled 20 points, 6 boards, 6 assists and 2 steals vs. Texas ... tied his career high with 5 threes vs. the Longhorns
- · Against Iowa State had 19 points, 7 assists, 4 rebounds and 4 steals Scored 26 points in 22 minutes and added 5 rebounds and 3 assists
- at Stanford Posted 22 points, 6 assists, 6 rebounds and 6 steals vs. Weber State A team captain

In 2012-13 • Sophomore

- WCC Player of the Week on Feb. 2, 2013, after he averaged 20.5 points, 5.0 assists and 2.5 steals in wins against Pepperdine and Santa Clara
- Was 19th in the WCC in scoring, 5th in assists per game, 3rd in steals, 9th in 3-point field goals, 7th in assist/turnover ratio; was 1st in steals conference games only
- Was 84th in the NCAA in assists per game, 99th in steals per game and 140th in assist to turnover ratio

2013-14 GAME-BY-GAME

His 64 steals are fourth most in a season in BYU history and 1.8 steals per game is eighth-best average

- His 171 steals are third most in a season in BYU history and 4.8 assists per game is 11th-best average
- Hit a 3-pointer in 14-straight games between Jan. 3 and Feb. 19 to tie for the eighth-longest streak of consecutive games with a 3-pointer

In 2011-12 • Freshman

- Named All-WCC Honorable Mention and to the WCC All-Freshman Team
- · Averaged 12.2 points, 4.6 assists, 3.0 rebounds and 1.4 steals and started in 24 of 25 games played
- Posted season highs of 30 points, 7 rebounds, 11 assists and 4 steals • In league games was 14th in scoring, 4th in assists, T-9th in steals,
- T-12th in 3-point FGs and 3rd in assist/turnover ratio • Had 3-plus threes 7 times, 3-plus steals 6 times and 20-plus points 3 times

Before BYU

- Led Bloomington South to a 23-1 record while averaging 13.4 points, 5.9 rebounds and 4.3 assists per game
- Led Bloomington South to the 4A State Regional Finals and a No. 1 ranking for much of the season

Personal

- Parents are Mark and Brett Carlino
- · Has one younger sister, Cate, and one younger brother, Jack · Father, Mark, played basketball at Arizona State and uncle Brock Brunkhorst played basketball at Arizona

Opponent	Date	GS	Min	FG	FGA	Pct	3FG	FGA	Pct	FT	FTA	Pct	Off	Def	TR	Avg	PF	FO	Α	TO	Blk	Stl	Pts	Avg
WEBER STATE	11/08/13	*	36	10	22	.455	1	4	.250	1	1	1.000	3	3	6	6.0	0	0	6	2	0	2	22	22.0
at Stanford	11/11/13	*	22	8	16	.500	1	4	.250	9	12	.750	2	3	5	5.5	3	0	3	7	0	0	26	24.0
MOUNT ST. MARY'S	11/15/13	*	25	3	13	.231	2	6	.333	2	4	.500	1	5	6	5.7	3	0	8	3	1	3	10	19.3
COLORADO MESA	11/16/13	*	32	5	17	.294	0	6	.000	6	8	.750	1	4	5	5.5	0	0	3	2	1	2	16	18.5
IOWA STATE	11/20/13	*	29	9	20	.450	1	5	.200	0	0	.000	1	3	4	5.2	1	0	7	0	0	4	19	18.6
vs. Texas	11/25/13	*	34	7	16	.438	5	7	.714	1	2	.500	1	5	6	5.3	2	0	6	4	0	2	20	18.8
vs. Wichita State	11/26/13	*	39	7	19	.368	4	9	.444	3	5	.600	0	6	6	5.4	2	0	2	2	0	1	21	19.1
vs. Utah State	11/30/12	*	35	7	17	.412	0	4	.000	4	6	.667	2	2	4	5.3	1	0	2	2	0	2	18	19.0
NORTH TEXAS	12/03/13	*	29	2	11	.182	0	2	.000	1	2	.500	0	10	10	5.8	1	0	11	7	0	3	5	17.4
vs. UMass	12/07/13	*	28	9	18	.500	1	5	.200	4	4	1.000	0	3	3	5.5	2	0	6	1	0	0	23	18.0
PRAIRIE VIEW A&M	12/11/13	*	25	2	2	1.000	0	0	.000	3	4	.750	0	1	1	5.1	1	0	7	6	0	4	7	17.0
at Utah	12/14/13	*	20	3	15	.200	1	5	.200	0	2	.000	0	4	4	5.0	3	0	0	2	0	2	7	16.2
at Oregon	12/21/13	*	37	5	17	.294	2	7	.286	3	4	.750	2	9	11	5.5	2	0	4	3	0	2	15	16.1
at Loyola Marymount	12/28/13	*	22	4	13	.308	1	4	.250	4	4	1.000	1	1	2	5.2	5	1	1	0	0	0	13	15.9
at Pepperdine	12/30/13	*	19	1	7	.143	0	1	.000	2	2	1.000	0	1	1	4.9	0	0	2	3	0	1	4	15.1
SAN DIEGO	01/04/14		21	2	6	.333	0	2	.000	2	4	.500	0	2	2	4.8	1	0	4	2	0	1	6	14.5
PEPPERDINE	01/09/14		22	1	2	.500	1	2	.500	7	9	.778	1	2	3	4.6	3	0	6	0	0	0	10	14.2
LOYOLA MARYMOUNT	01/11/14		31	6	12	.500	3	5	.600	3	5	.600	0	3	3	4.6	1	0	4	2	0	2	18	14.4
at San Francisco	01/16/14		27	5	9	.556	3	6	.500	4	6	.667	0	3	3	4.5	2	0	1	2	0	2	17	14.6
at Santa Clara	01/18/14		24	5	9	.556	3	5	.600	2	5	.400	0	2	2	4.4	3	0	9	0	1	1	15	14.6
at Portland	01/23/14																							
at Gonzaga	01/25/14																							
PACIFIC	01/30/14																							
SAINT MARY'S	02/01/14																							
SANTA CLARA	02/06/14																							
SAN FRANCISCO	02/08/14																							
at Pacific	02/13/14																							
at Saint Mary's	02/15/14																							
GONZAGA	02/20/14																							
PORTLAND	02/22/14																							
at San Diego	03/01/14																							
Totals		15	557	101	261	.387	29	89	.326	61	89	.685	15	72	87	4.4	36	1	92	50	3	34	292	14.6

CAREER STATISTICS (ALL GAMES)

Year	GP	GS	Min	Avg	FG	FGA	Pct	3FG	FGA	Pct	FT	FTA	Pct	Off	Def	TR	Avg	PF	FO	Α	TO	Blk	Stl	Pts	Avg
2011-12	25	24	692	27.7	110	274	.401	41	124	.331	44	58	.759	9	66	75	3.0	58	2	115	75	7	36	305	12.2
2012-13	36	32	1034	28.7	154	377	.408	56	167	.335	51	71	.718	23	105	128	3.6	58	0	171	98	2	64	415	11.5
2013-14	20	15	557	27.9	101	261	.387	29	89	.326	61	89	.685	15	72	87	4.4	36	1	92	50	3	34	292	14.6
TOTAL	81	71	2283	28.2	365	912	.400	126	380	.332	156	218	.716	47	243	290	3.6	152	3	378	223	12	134	1012	12.5

CAREE	CAREER STATISTICS (CONFERENCE GAMES)																								
Year	GP	GS	Min	Avg	FG	FGA	Pct	3FG	FGA	Pct	FT	FTA	Pct	Off	Def	TR	Avg	PF	FO	А	TO	Blk	Stl	Pts	Avg
2011-12	16	16	437	27.3	72	177	.407	23	77	.299	29	41	.707	7	43	50	3.1	37	2	74	36	4	22	196	12.3
2012-13	16	16	505	31.6	82	188	.436	26	71	.366	30	43	.698	8	44	52	3.3	27	0	77	48	2	37	220	13.8
2013-14	7	2	166	23.7	24	58	.414	11	25	.440	24	35	.686	2	14	16	2.3	15	1	27	9	1	7	83	11.9
TOTAL	39	34	1108	28.4	178	423	.421	60	173	.347	83	119	.697	17	101	118	3.0	79	3	178	93	7	66	499	12.8

TYLER HAWS

#3 • TYLER HAWS 6-5 • 200 • JR. • GUARD

ALPINE, UTAH LONE PEAK HS

2013-14 SEASON HIGHS

PTS	35 vs. Pepperdine – 1/09/14
1st H	19 vs. Prairie View A&M – 12/11/13
2nd H	24 vs. LMU – 1/11/14
REB	13 vs. Weber State - 11/08/13
AST	3, 3 times, last vs. SC - 1/18/14
STL	3, twice, last vs. LMU - 1/11/14
BLK	2 vs. LMU – 1/11/14
FGM	13 at Oregon – 12/21/13
FGA	23, vs. Pepperdine - 1/09/14
3PM	4, twice, last vs. Pepperdine - 1/09/14
3PA	6, twice, last vs. Pepperdine - 1/09/14
FTM	13 vs. LMU – 1/11/14
FTA	14 vs. LMU – 1/11/14

CAREER HIGHS

PTS	42 vs. Virginia Tech – 12/29/12
REB	13 vs. Weber State - 11/08/13
AST	6 vs. Idaho State – 11/17/09
STL	4 vs. Air Force - 2/13/10
BLK	2 vs. Idaho State – 11/17/09
FGM	15 vs. Washington – 3/19/13
FGA	25 vs. Virginia Tech – 12/29/12
3PM	6 vs. Virginia Tech – 12/29/12
3PA	8, twice, last vs. Virginia Tech – 12/29/12
FTM	14 at LMU – 3/2/13
FTA	14, 3 times, last vs. LMU – 1/11/14

MISCELLANEOUS

Double-Figure Points 18 (11-7) 73 (54-19) 20-plus Points 11 (7-4) 40 (32-10) Double-Figure Reb 1 (1-0) 3 (3-0) Double-Doubles 1 (1-0) 3 (3-0) 3-plus Steals 2 (2-0) 9 (7-2) 3-plus Blocks 0 (0-0) 0 (0-0) 3-plus 3-point FG 2 (2-0) 10 (9-1) Scoring Leader 13 (8-5) 38 (26-12)		13-14	Career
Double-Figure Reb 1 (1-0) 3 (3-0) Double-Doubles 1 (1-0) 3 (3-0) 3-plus Steals 2 (2-0) 9 (7-2) 3-plus Blocks 0 (0-0) 0 (0-0) 3-plus 3-point FG 2 (2-0) 10 (9-1)	Double-Figure Points	18 (11-7)	73 (54-19)
Double-Doubles 1 (1-0) 3 (3-0) 3-plus Steals 2 (2-0) 9 (7-2) 3-plus Blocks 0 (0-0) 0 (0-0) 3-plus 3-point FG 2 (2-0) 10 (9-1)	20-plus Points	11 (7-4)	40 (32-10)
3-plus Steals 2 (2-0) 9 (7-2) 3-plus Blocks 0 (0-0) 0 (0-0) 3-plus 3-point FG 2 (2-0) 10 (9-1)	Double-Figure Reb	1 (1-0)	3 (3-0)
3-plus Blocks 0 (0-0) 0 (0-0) 3-plus 3-point FG 2 (2-0) 10 (9-1)	Double-Doubles	1 (1-0)	3 (3-0)
3-plus 3-point FG 2 (2-0) 10 (9-1)	3-plus Steals	2 (2-0)	9 (7-2)
	3-plus Blocks	0 (0-0)	0 (0-0)
Scoring Leader 13 (8-5) 38 (26-12)	3-plus 3-point FG	2 (2-0)	10 (9-1)
	Scoring Leader	13 (8-5)	38 (26-12)
Rebound Leader 2 (2-0) 13 (10-3)	Rebound Leader	2 (2-0)	13 (10-3)
Assist Leader 1 (1-0) 10 (5-5)	Assist Leader	1 (1-0)	10 (5-5)

2013-14 SEASON - PPG: 22.2 RPG: 4.2 APG: 1.3 SPG: 0.9 BPG: 0.2 FG%: .460 3FG%: .423 FT%: .884

Last Time Out

• Totaled 16 points, 3 assists and 1 rebound against Santa Clara

In 2013-14 • Junior

- Named WCC Player of the Week for Jan. 13
- Scored his 1,500th career point against Pepperdine
- Passed his father, Marty Haws, for 20th on the career points list with 23 points against North Texas
- Has scored in double figures in 32-straight games dating back to last season
- Has scored 20-plus points 11 times this season
- Has scored 30-plus points 4 times this season, including 31 at Stanford, 32 at Oregon, 35 vs. Pepperdine and 31 vs. Loyola Marymount
- Set a career high in rebounds vs. Weber State with 13
- A candidate for the Wooden Award and the Naismith Trophy
 A Lute Olson Preseason All-American and an Athlon Sports
- Preseason All-America Second Team honoree Named the nation's No. 3 shooting guard in the NBC Sports College
- Basketball Talk season preview
 Ranked 4th in Lindy's Sports nation's "Top Shooting Guards" and
- named to the WCC All-Conference First Team Named preseason All-WCC by the leagues coaches
- Named preseason All-WCC by the leagues coaches

In 2012-13 • Sophomore

Named to All-West Coast Conference Team, USBWA All-District VIII First Team and NABC All-District 9 First Team

- Ranked 7th in the NCAA in scoring (the only BYU sophomore to finish in the top 10 and only the fifth Cougar to do so), 102nd in field goal percentage and 17th in free throw percentage
- Set the BYU sophomore records for points scored with 780 (4th alltime) and points per game at 21.7 (10th all-time)

In 2011-12 • Freshman

- Named to All-MWC Third Team, Academic All-MWC and the HoopTV Las Vegas Classic All-Tournament Team
- Averaged 11.3 points and 4.2 rebounds and shot .498 from the field, .368 from three and .917 from the free throw line

Before BYU

- Played for Quincy Lewis at Lone Peak High School where he was the all-time leading scorer (1,772 points)
- Named Deseret News Mr. Basketball as a junior and senior, only the second in the history of the state to earn the honor in back-to-back years
- Led Lone Peak to state titles as a sophomore and junior and a second-place finish as a senior
- Participated in the NBA Top 100 camp in Charlottesville, Va., and the Reebok All-America camp in Philadelphia in summer of 2008

Personal

- Parents are Marty and Tiffanie Haws
- Served a mission for The Church of Jesus Christ of Latter-day Saints in the Philippines
- Was born in Belgium
- Father Marty Haws played point guard for BYU from 1986-90

2013-14 GAME	Date	GS	Min	FG	FGA	Pct	3FG	EGA	Pct	FT	FTA	Pct	Off	Def	TR	Avg	PF	FO	А	TO	Blk	Stl	Pts	Ava
WEBER STATE	11/08/13	43 *	36	9	21	.429	1	PGA 2	.500	гі 9	12	.750	4	9	13	Avy 13	2	го 0	A 1	10	0 0	0 0	28	28.0
at Stanford	11/11/13	*	35	10	18	.429	2	2	.667	9	12	.692	4	9	8	10.5	2	0	3	1	0	3	31	29.5
MOUNT ST. MARY'S		DNP	35	10	10	.000	2	3	.007	9	13	.092	1	1	0	10.5	2	U	3		0	3	51	29.0
COLOBADO MESA		DNP																						
IOWA STATE	11/20/13	*	33	6	19	.316	1	3	.333	7	8	.875	1	2	3	8.0	3	0	0	3	0	1	20	26.3
vs. Texas	11/25/13	*	37	7	16	.438	2	2	1.000	9	10	.900	1	4	5	7.3	2	0	2	2	0	0	25	26.0
vs. Wichita State	11/26/13	*	38	3	15	.200	0	3	.000	11	11	1.000	1	2	3	6.4	2	0	1	3	0	2	17	24.2
vs. Utah State	11/30/12	*	34	6	13	.462	1	5	.200	8	8	1.000	0	2	2	5.7	2	0	3	1	0	2	21	23.7
NORTH TEXAS	12/03/13	*	29	9	12	.750	1	2	.500	4	4	1.000	1	3	4	5.4	2	0	1	1	0	0	23	23.6
vs. UMass	12/07/13	*	35	9	16	.563	1	3	.333	6	6	1.000	1	2	3	5.1	4	0	1	2	1	0	25	23.8
PRAIRIE VIEW A&M	12/11/13	*	20	7	11	.636	4	6	.667	1	2	.500	1	4	5	5.1	1	0	1	2	0	1	19	23.2
at Utah	12/14/13	*	34	3	11	.273	1	4	.250	7	9	.778	0	6	6	5.2	2	0	1	0	0	1	14	22.3
at Oregon	12/21/13	*	42	13	21	.619	1	4	.250	5	5	1.000	0	2	2	4.9	3	0	0	2	1	1	32	23.2
at Loyola Marymount	12/28/13	*	34	4	15	.267	1	2	.500	2	2	1.000	2	4	6	5.0	0	0	1	5	0	0	11	22.2
at Pepperdine	12/30/13	*	37	7	18	.389	0	3	.000	6	7	.857	2	4	6	5.1	1	0	1	2	0	1	20	22.0
SAN DIEGO	01/04/14	*	29	5	12	.417	1	1	1.000	6	7	.857	0	3	3	4.9	1	0	2	1	0	0	17	21.6
PEPPERDINE	01/09/14	*	33	11	23	.478	4	6	.667	9	9	1.000	0	1	1	4.7	3	0	0	0	0	1	35	22.5
LOYOLA MARYMOUNT	01/11/14	*	33	9	19	.474	0	1	.000	13	14	.929	1	3	4	4.6	3	0	1	3	2	3	31	23.1
at San Francisco	01/16/14	*	31	5	10	.500	1	1	1.000	4	5	.800	0	0	0	4.4	4	0	1	3	0	0	15	22.6
at Santa Clara	01/18/14	*	19	5	8	.625	0	1	.000	6	6	1.000	0	1	1	4.2	3	0	3	1	0	0	16	22.2
at Portland	01/23/14																							
at Gonzaga	01/25/14																							
PACIFIC	01/30/14																							
SAINT MARY'S	02/01/14																							
SANTA CLARA	02/06/14																							
SAN FRANCISCO	02/08/14																							
at Pacific	02/13/14																							
at Saint Mary's	02/15/14																							
GONZAGA	02/20/14																							
PORTLAND	02/22/14																							
at San Diego	03/01/14																							\square
Totals		18	589	128	278	.460	22	52	.423	122	138	.884	16	59	75	4.2	40	0	23	33	4	16	400	22.2

CAREER STATISTICS (ALL GAMES)

OANEE			00 (-			J																			
Year	GP	GS	Min	Avg	FG	FGA	Pct	3FG	FGA	Pct	FT	FTA	Pct	Off	Def	TR	Avg	PF	FO	A	TO	Blk	Stl	Pts	Avg
2009-10	35	33	924	26.4	131	263	.498	25	68	.368	110	120	.917	49	97	146	4.2	53	0	54	41	5	26	397	11.3
2012-13	36	36	1235	34.3	276	571	.483	43	113	.381	185	211	.877	49	116	165	4.6	54	0	71	71	5	45	780	21.7
2013-14	18	18	589	32.7	128	278	.460	22	52	.423	122	138	.884	16	59	75	4.2	40	0	23	33	4	16	400	22.2
TOTAL	89	87	2748	30.9	535	1112	.481	90	233	.386	417	469	.889	114	272	386	4.3	147	0	148	145	14	87	1577	17.7

CAREER STATISTICS (CONFERENCE GAMES)																								
GP	GS	Min	Avg	FG	FGA	Pct	3FG	FGA	Pct	FT	FTA	Pct	Off	Def	TR	Avg	PF	FO	А	TO	Blk	Stl	Pts	Avg
16	16	424	26.5	57	129	.442	14	37	.378	51	55	.927	24	40	64	4.0	18	0	28	18	2	13	179	11.2
16	16	562	35.1	117	247	.474	15	41	.366	80	98	.816	18	55	73	4.6	24	0	24	26	0	18	329	20.6
7	7	216	30.9	46	105	.438	7	15	.467	46	50	.920	5	16	21	3.0	15	0	9	15	2	5	145	20.7
39	39	1202	30.8	220	481	.457	36	93	.387	177	203	.872	47	111	158	4.1	57	0	61	59	4	36	653	16.7
	GP 16 16 7	GP GS 16 16 16 16 7 7	GP GS Min 16 16 424 16 16 562 7 7 216	GP GS Min Avg 16 16 424 265 16 16 562 35.1 7 7 216 30.9	GP GS Min Avg FG 16 16 424 26.5 57 16 16 562 35.1 117 7 7 216 30.9 46	GP GS Min Avg FG FGA 16 16 424 26.5 57 129 16 16 562 35.1 117 247 7 7 216 30.9 46 105	GP GS Min Avg FG FGA Pct 16 16 424 26.5 57 129 .442 16 16 562 35.1 117 247 .474 7 7 216 30.9 46 105 .438	GP GS Min Avg FG FGA Pct 3FG 16 16 424 26.5 57 129 .442 14 16 16 562 35.1 117 247 .474 15 7 7 216 30.9 466 105 .438 7	GP GS Min Avg FG FGA Pct 3FG FGA 16 16 424 26.5 57 129 .442 14 37 16 16 562 35.1 117 247 .474 15 41 7 7 216 30.9 46 105 .438 7 15	GP GS Min Avg FG FGA Pct 3FG FGA Pct 16 16 424 26.5 57 129 .442 14 37 .378 16 16 562 35.1 117 247 .474 15 41 .366 7 7 216 30.9 46 105 .438 7 15 .467	GP GS Min Avg FG FGA Pct 3FG FGA Pct FT 16 16 424 26.5 57 129 .442 14 37 .378 51 16 16 562 35.1 117 247 .474 15 41 .366 80 7 7 216 30.9 46 105 .438 7 15 .467 46	GP GS Min Avg FG FGA Pct 3FG FGA Pct FT FTA 16 16 424 26.5 57 129 .442 14 37 .378 51 55 16 16 562 35.1 117 247 .474 15 41 .366 80 98 7 7 216 30.9 46 105 .438 7 15 .467 46 50	GP GS Min Avg FG FGA Pct 3FG FGA Pct FT FTA Pct 16 16 424 26.5 57 129 .442 14 37 .378 51 55 .927 16 16 562 35.1 117 247 .474 15 41 .366 80 98 .816 7 7 216 30.9 46 105 .438 7 15 .467 46 50 .927	GP GS Min Avg FG FGA Pct 3FG FGA Pct FTA FTA Pct Off 16 16 424 26.5 57 129 .442 14 37 .378 51 55 .927 .24 16 16 562 35.1 117 247 .474 15 .41 .366 80 98 .816 .18 7 7 216 30.9 46 105 .438 7 15 .467 46 50 .920 .55	GP GS Min Avg FG FGA Pct 3FG FGA Pct Pct Def Def 16 16 424 26.5 57 129 .442 14 37 .378 51 55 .927 24 40 16 16 562 35.1 117 247 .474 15 41 .366 80 98 .816 18 55 7 7 216 30.9 46 105 .438 7 15 .467 46 50 .920 5 16	GP GS Min Avg FG FGA Pct 3FG FGA Pct 3FG FGA Pct FTA Pct Off Def TR 16 16 424 26.5 57 129 .442 14 37 .378 51 55 .927 24 40 64 16 16 562 35.1 117 247 .474 15 41 .366 80 98 .816 18 55 .73 7 7 216 30.9 46 105 .438 7 15 .467 46 50 .920 5 16 21	GP GS Min Avg FG FGA Pct 3FG FGA Pct FGA Pct Off Def TR Avg 16 16 424 26.5 57 129 .442 14 37 .378 51 55 .927 24 40 64 4.0 16 16 562 35.1 117 247 .474 15 41 .366 80 98 .816 18 .55 .73 4.6 7 7 216 30.9 46 105 .438 7 15 .467 46 50 .920 55 .16 21 .3.0	GP GS Min Avg FG FGA Pct 3FG FGA Pct FTA Pct Off Def TR Avg PF 16 16 424 26.5 57 129 .442 14 37 .378 51 55 .927 24 40 64 4.0 18 16 16 562 35.1 117 247 .474 15 41 .366 80 98 .816 18 55 .73 4.6 24 7 7 216 30.9 46 105 .438 7 15 .467 46 50 .920 55 16 21 .3.0 15	GP GS Min Avg FG FGA Pct 3FG FGA Pct FT FTA Pct Off Def TR Avg PF FO 16 16 424 26.5 57 129 .442 14 37 .378 51 55 .927 24 40 64 4.0 18 0 16 16 562 35.1 117 247 .474 15 41 .366 80 98 .816 18 55 .73 4.6 24 0 7 7 216 30.9 46 105 .438 7 15 .467 46 50 .920 55 16 21 .30 15 .015	GP GS Min Avg FG FGA Pct 3FG FGA Pct FT FTA Pct Off Def TR Avg PF FO A 16 16 424 26.5 57 129 .442 14 37 .378 51 55 .927 24 40 64 4.0 18 0 28 16 16 562 35.1 117 247 .474 15 41 .366 80 98 .816 18 55 73 4.6 24 0 24 .0 .21 .3.0 15 .02 7 7 216 30.9 46 105 .438 7 15 .467 46 50 .920 55 16 21 .3.0 15 0 .9	GP GS Min Avg FG FGA Pct 3FG FGA Pct FT FTA Pct Off Def TR Avg PF FO A TO 16 16 424 26.5 57 129 .442 14 37 .378 51 55 .927 24 40 64 4.0 18 0 28 18 16 16 562 35.1 117 247 .474 15 41 .366 80 98 .816 18 55 73 4.6 24 0 24 0 21 .30 15 .02 7 7 216 30.9 46 105 .438 7 15 .467 46 50 .920 55 16 21 .30 15 0 9 15	GP GS Min Avg FG FGA Pct 3FG FGA Pct FT FTA Pct Off Def TR Avg PF FO A TO Blk 16 16 424 26.5 57 129 .442 14 37 .378 51 55 .927 24 40 64 4.0 18 0 28 18 2 16 16 562 35.1 117 247 .474 15 41 .366 80 98 .816 18 55 73 4.6 24 0 24 20 24 20 24 20 24 20 24 20 24 20 24 20 24 20 24 20 24 20 24 20 24 20 24 20 24 20 24 20 24 20 24 20 24	GP GS Min Avg FG FGA Pct 3FG FGA Pct FT FTA Pct Off Def TR Avg PF FO A TO Blk Stite 16 16 424 26.5 57 129 .442 14 37 .378 51 55 .927 24 40 64 4.0 18 0 28 18 2 13 16 16 562 35.1 117 247 .474 15 41 .366 80 98 .816 18 55 73 4.6 24 0 24 26. 24 20 14 .0 18 0 28 18 2 13 16 562 35.1 117 247 .474 15 41 .366 80 .98 .816 18 55 73 4.6 24 0 24 20 0 18 .0 .94 .55 .55 .16 21 .30	GP GS Min Avg FG FGA Pct 3FG FGA Pct FT FTA Pct Off Def TR Avg PF FO A TO Blk Stl Pts 16 16 424 26.5 57 129 .442 14 37 .378 51 55 .927 24 40 64 4.0 18 0 28 18 2 13 179 16 16 562 35.1 117 247 .474 15 41 .366 80 98 .816 18 55 73 4.6 24 0 24 26. 0 14 .26 .46 .40 18 .0 24 .0 18 .0 .24 .0 18 .0 .24 .0 .18 .0 .24 .0 .18 .0 .24 .0 .18 .0 .18 .24 .13 .10 .14 .24 .14 .10 .14 .24 .16

KYLE COLLINSWORTH

2 20 13.5

0 3 19 13.8

4 0 3 18 14.0

Played for Craig Drury and helped Provo High to state titles as a

6-6 • 2	15 • SO. • GUARD
R	20)
~	y.

#5 • KYLE COLLINSWORTH

Last Time Out

Totaled 18 points, 7 rebounds, 4 assists and 3 steals at Santa Clara

PROVO, UTA PROVO HS

2013	-14 SEASON HIGHS
PTS	20 vs. LMU – 1/11/14
1st H	12 at Stanford – 11/11/13
2nd H	13, twice, last at USF - 1/16/14
REB	13, twice, last at Pepperdine - 12/30/13
AST	9, twice, last vs. Pepperdine – 1/09/14
STL	5 at Pepperdine - 12/30/13
BLK	3 vs. LMU – 1/11/14
FGM	8 vs. North Texas - 12/3/13
FGA	13, twice, last at LMU - 12/28/13
3PM	2 at UMass - 12/7/13
3PA	3, twice, last at UMass – 12/7/13
FTM	8 at Santa Clara - 1/18/14
FTA	12 at Santa Clara – 1/18/14

CAREER HIGHS

PTS	20 vs. LMU - 1/11/14
REB	15 vs. Florida – 3/24/11
AST	9, twice, last vs. Pepperdine - 1/09/14
STL	5 at Pepperdine – 12/30/13
BLK	3, twice, last vs. LMU - 1/11/14
FGM	8 vs. North Texas – 12/3/13
FGA	13, twice, last at LMU – 12/28/13
3PM	2, twice, last at UMass – 1/1/11
3PA	5 vs. Fresno Pacific – 1/1/11
FTM	8 at Santa Clara – 1/18/14
FTA	12 at Santa Clara - 1/18/14
FTM	8 at Santa Clara – 1/18/14

UAN	EEN HIGHS
PTS	20 vs. LMU - 1/11/14
REB	15 vs. Florida – 3/24/11
AST	9, twice, last vs. Pepperdine - 1/09/14
STL	5 at Pepperdine - 12/30/13
BLK	3, twice, last vs. LMU - 1/11/14
FGM	8 vs. North Texas - 12/3/13
FGA	13, twice, last at LMU – 12/28/13
3PM	2, twice, last at UMass - 1/1/11
3PA	5 vs. Fresno Pacific – 1/1/11
FTM	8 at Santa Clara - 1/18/14
FTA	12 at Santa Clara - 1/18/14

MISCELLANEOUS

	13-14	Career
Double-Figure Points	18 (12-6)	28 (22-6)
20-plus Points	1 (1-0)	1 (1-0)
Double-Figure Reb	5 (4-1)	9 (7-2)
Double-Doubles	4 (3-1)	5 (4-1)
3-plus Steals	5 (4-1)	10 (9-1)
3-plus Blocks	1 (1-0)	1 (1-0)
3-plus 3-point FG	0 (0-0)	0 (0-0)
Scoring Leader	4 (3-1)	4 (3-1)
Rebound Leader	9 (7-2)	20 (16-4)
Assist Leader	11 (7-4)	16 (10-6)

	In 2013-14 • Sopho Has scored in dou Has totaled double Has totaled 6-plus Was an assist shy points, 10 rebound Scored a career-b assists 3 blocks ar Against Utah State rebounds and 8 as At Pepperdine tota 2 blocks Posted 14 points, Stanford Posted 11 points,	• • • •	freshr a trip Partic Partic in the Name Playe receiv sic Name of the earne Lake Avera	d for C man ar to the sipated summed to L d in the red the ed Des Year d first- Tribun iged 23 ded fiv	nd so state in th ner of ong l e Hig Sho eret l and l team e and 3.7 p	phor service NE f 200 Beac h Sc oter' News Jtah all-s d was oints	nore, hifinal A Pla 9 h Pre hool s Tou s Tou Gato tate , 10.0	a se s as ayers Acad uch C Bask rade hono Daily D reb	cond a ser ' Ass elegr lemic Comn comn comn Retba Playe rs fro Hera ound	I-plac nior am E All-A nunity II, Sa er of om th ald's Is, 7.1	ion T Best ii Ameri 7 Ser It Lak the Y e Des All-Va 8 ass	te fin op 10 n the can 0 vice 4 ce Tril cear a seret alley 1 iists a	ish a D0 ca Dlass Navan bune Is a s New Playe	t Firs t Firs ic an d at t Male senior s and er of t 8.4 st	unior in Virg it Tea id :he cl :he cl r and d the :he Ye	ginia am las- lete Salt ear									
AH	Weber State	TO TEDOUTI	us, t	0 0000	513, a	0100	n anu	a 310	a vs.		Pe	rson	al												
S	Set a career high v	vith 9 assis	sts a	t Stan	ford								nts are												
IIGHS	In 2010-11 • Freshr	nan											wo sis er is C						or fo	word	l for t	ho C	ouar	ire	
	Averaged 5.8 point		ounc	ls, 2.1	ass	ists a	nd 1.1	stea	ıls wh	ile			el is c ed a mi												ints
1/13	shooting .481 from										i	in Ru	ssia												
- 1/16/14	throw linePosted season hig	lo			recruite uette, '							e, Ar	izona	Stat	e, Ut	ah,									
dine – 12/30/13	and 3 blocks	lis	1	warq	uette,	virgii	lia, o	lanio	ru ar	u ua	50														
erdine – 1/09/14	Scored in double f																								
30/13	times and had 1 d																								
30/13	2013-14 GAME	-BY-GA	ME																						
10/10	Opponent	Date	GS	Min	FG	FGA	Pct	3FG	FGA	Pct	FT	FTA	Pct	Off	Def	TR	Avg	PF	FO	Α	TO	Blk	Stl	Pts	Avg
2/3/13	WEBER STATE	11/08/12	*	37	4	9	.444	0	0	.000	3	4	.750	2	8	10	10	3	0	6	2	1	1	11	11.0
- 12/28/13	at Stanford	11/11/13	*	36	4	11	.364	1	1	1.000	5	8	.625	2	5	7	8.5	4	0	9	3	1	3		12.5
	MOUNT ST. MARY'S	11/15/13	*	32	5	7	.714	1	1	1.000	2	4	.500	0	10	10	9.0	1	0	4	1	0	1		12.7
- 12/7/13	COLORADO MESA	11/16/13	*	33	5	11	.455	1	3	.333	4	7	.571	2	4	6	8.3	2	0	6	1	0	4		13.3
8/14	IOWA STATE	11/20/13	*	34	4	12	.333	0	0	.000	3	4	.750	1	8	9	8.4	2	0	4	0	0	0		12.8
/18/14	vs. Texas	11/25/13	*	35	5	9	.556	0	0	.000	3	5	.600	0	8	8	8.3	4	0	5	6	0	1	13	12.8
10/11	vs. Wichita State	11/26/13	*	31	2	6	.333	0	0	.000	2	6	.333	2	7	9	8.4	4	0	3	4	0	1		11.9
	vs. Utah State	11/30/12	<u></u>	38	3	7	.429	0	0	.000	1	4	.250	4	9	13	9.0	2	0	8	1	2	2		11.3
ļ	NORTH TEXAS	12/03/13 12/07/13	*	25 37	8	12 9	.667	0	0	.000	1	1 7	1.000	2	3 6	5	8.6	3 3	0	6 3	3 5	0	1		11.9 12.1
11	vs. UMass PRAIRIE VIEW A&M	12/07/13	*	37	4	9 12	.444	0	3	.000	4	8	.571 .625	1	ь 5	6	8.4 8.2	3	0	3	5 0	2	0		12.1
erdine – 1/09/14	at Utah	12/11/13	*	37	3	11	.273	0	2	.000	6	0	.625	2	7	9	0.2 8.3	0	0	4	2	2	1	12	12.7
	at Oregon	12/21/13	*	41	5	13	.385	0	1	.000	5	8	.625	2	3	5	8.0	2	0	8	4	2	1		12.8
30/13	at Loyola Marymount	12/28/13	*	34	7	13	.538	0	0	.000	4	5	.800	3	5	8	8.0	1	0	3	5	1	1	18	13.2
- 1/11/14	at Pepperdine	12/30/13	*	38	4	8	.500	0	0	.000	3	6	.500	6	7	13	8.3	2	0	7	3	2	5		13.1
/3/13	SAN DIEGO	01/04/14	*	30	5	6	.833	1	1	1.000	1	2	.500	3	4	7	8.3	2	0	8					
	JOAN DILUO						0.000			1.0001		2	.000 1	3	4	1	0.31	2 1	0	0	2	0	1	12	13.0
- 12/28/13	PEPPERDINE	01/09/14	*	35	5	11	.455	0	0	.000	5	2 8	.625	4	6	10	o.3 8.4	2	0	9	2	0	3		13.0

.000

000 5 7 714 3

.000 8

0

0 0

0

6 8 .750 6

3

12 .667

9 8.4 4

4 8.2 3 0

4 7 8.1 2 0

0 5 4 3

1

0

4

3

1

2013-14 SEASON - PPG: 14.0 RPG: 8.1 APG: 5.3 SPG: 1.7 BPG: 0.8 FG%: .508 3FG%: .462 FT%: .613

Before BYU

SAINT MARY'S SANTA CLARA SAN FRANCISCO

20-plus Poin	nts	1 (1-	-0)	1 (1-0)	at F	Pacific		02/13	3/14																				
Double-Figur	re Reb	5 (4-	-1)	9 (7-2)		Saint Mar	y's	02/15																					
Double-Doub	oles	4 (3-	-1)	5 (4-1)		NZAGA		02/20																					
3-plus Steals		5 (4-	<i>'</i>	10 (9-1)		RTLAND		02/22									_												
		· ·	,	10 (0 1)	_ at S	San Diego)	03/01	1/14																				
3-plus Block	S	1 (1-	-0)	1 (1-0)	Tot	als				20 68	2 99	195 .	508 6	13	.462	76 12	4 .613	49	113	162	8.1	48	0	105	53	15	34	280 1	14.0
3-plus 3-poir	nt FG	0 (0-	-0)	0 (0-0)																									
Scoring Lead	lor	4 (3-	-1)	4 (3-1)	7																								
Cooling Louis	101	- (0	''	1 (0 1)																									
Rebound Lea		9 (7-	<i>'</i>	20 (16-4)	1																								
	ader	· ·	-2)	()	-																								
Rebound Lea	ader Ir	9 (7- 11 (7	-2) -4)	20 (16-4) 16 (10-6)		5(1		
Rebound Lea Assist Leade	ader Ir	9 (7- 11 (7	-2) -4)	20 (16-4) 16 (10-6)		5) FGA	Pct	3FG	FGA	Pct	FT	FTA	Pct	Off	Def	TR	Avg	PF		FO	A		ТО	Blk		Stl	Pts	A	vg
Rebound Lea Assist Leade	ader er R STA	9 (7- 11 (7-	-2) -4) CS (/	20 (16-4) 16 (10-6) ALL G/		<u> </u>	Pct .481	3FG 7	FGA 27	Pct .259	FT 46	FTA 81	Pct .568	Off 55	Def			PF 73		FO 1	A 75		TO 56	Blk 16	_	Stl 39	Pts 209	_	-
Rebound Lea Assist Leade CAREEI Year	ader er R STA GP	9 (7- 11 (7- TISTI GS	-2) -4) CS (/ Min	20 (16-4) 16 (10-6) ALL G/ Avg	AMES FG	FGA		3FG 7 6	-			-	.568	55		183	5.1		3	FO 1 0		;	-					5.	

LOYOLA MARYMOUNT

at San Francisco

at Santa Clara

at Portland

at Gonzaga PACIFIC

01/11/14

01/16/14

01/18/14

01/23/14 01/25/14

01/30/14

02/01/14

02/06/14

02/08/14

30

28

37 5 9 .556

7 9 .778 0 0

7

10 700

2013-14	20	20	682	34.1	99	195	.508	6	13	.462	76	124	.613	49	113	162	8.1	48	0	105	53	15	34	280	14.0
TOTAL	56	47	1608	28.7	177	357	.496	13	40	.325	122	205	.595	104	241	345	6.2	121	1	180	109	31	73	489	8.7
CAREE	R STA	TIST	CS (C	CONF	EREN	ICE G	AME	S)																	
Year	GP	GS	Min	Avg	FG	FGA	Pct	3FG	FGA	Pct	FT	FTA	Pct	Off	Def	TR	Avg	PF	FO	Α	TO	Blk	Stl	Pts	Avg
2010-11	15	10	365	24.3	26	57	.456	3	8	.375	23	31	.742	20	59	79	5.3	31	1	32	26	8	10	78	5.2
2013-14	7	7	232	33.1	40	66	.606	1	1	1.000	32	48	.667	28	30	58	8.3	17	0	36	21	6	18	113	16.1
TOTAL	22	17	597	27.1	66	123	.537	4	9	.444	55	79	.696	48	89	137	6.2	48	1	68	47	14	28	191	8.7

JOSH SHARP

#12 • 6-7 • 18	5 • JR. • FORWARD
(
	10 10
	1> 0
	Committee of the second

HIGHLAND, UTAH UTAH

2013-14 SEASON HIGHS

2010	
PTS	10 vs. LMU – 1/11/14
1st H	6 vs. LMU – 1/11/14
2nd H	4, twice, last vs. LMU – 1/11/14
REB	6 at Pepperdine – 12/30/13
AST	3 vs. San Diego – 1/04/14
STL	1, twice, last vs. LMU – 1/11/14
BLK	1, 6 times, last at SC – 1/18/14
FGM	3 vs. LMU – 1/11/14
FGA	4 vs. LMU – 1/11/14
3PM	—
3PA	1 at Utah – 12/21/13
FTM	4 vs. LMU – 1/11/14
FTA	5 vs. LMU – 1/11/14

CAREER HIGHS

MISCELLANEOUS

Double-Figure Points

Double-Figure Reb

Double-Doubles

3-plus Steals

3-plus Blocks

3-plus 3-point FG

Scoring Leader

Rebound Leader

Assist Leader

20-plus Points

PTS	11-10-000 1/04/10 000 0/0/10
PIS	14 at Gonzaga – 1/24/13, SCU – 2/2/13
REB	12 vs. LMU – 1/3/13
AST	3, twice, last vs. San Diego - 1/04/14
STL	2, 3 times, last at SCU – 1/12/13
BLK	2, twice, last vs. CSUN - 11/24/12
FGM	6 vs. Montana – 11/28/12
FGA	8 vs. Montana – 11/28/12
3PM	1, 3 times, last vs. SMC - 1/16/13
3PA	1, 11 times, last at Gonzaga – 1/24/13
FTM	4, 4 times, last vs. LMU – 1/11/14
FTA	6 at Gonzaga – 1/24/13

13-14

0 (0-0)

0 (0-0)

0 (0-0)

0 (0-0)

0 (0-0)

0 (0-0)

0 (0-0)

0 (0-0)

0 (0-0)

1 (1-0)

Career

4 (3-1)

0 (0-0)

3 (2-1)

0 (0-0)

0 (0-0)

0 (0-0)

0 (0-0)

1 (0-1)

4 (3-1)

1 (1-0)

2013-14 SEASON - PPG: 2.0 RPG: 3.2 APG: 0.4 SPG: 0.1 BPG: 0.4 FG%: .600 3FG%: .000 FT%: .625 In 2011-12 • Freshman Last Time Out

Had 6 rebounds, 4 points and 1 block against Santa Clara

In 2013-14 • Junior

- Set a season high in points with 10 against LMU
- Tied a career high with 3 assists against San Diego
- · Pulled down a season-high 6 rebounds at Pepperdine
- · Scored 4 points and pulled down 2 rebounds in 6 minutes against Prairie View A&M
- . Grabbed 5 rebounds in 3 minutes against North Texas
- Pulled down 2 rebounds in 4 minutes vs. Weber State
- · Had 4 rebounds in 8 minutes vs. Colorado Mesa

In 2012-13 • Sophomore

- Was 15th in the WCC in all games in offensive rebounds and 9th in the WCC in conference games
- Played in 32 games, started 22, recorded double-figure points 4 times, double-figure rebounds 3 times ... did not play in the last four games of the season due to a strained Achilles Had 3 or more offensive rebounds 11 times
- Tied for second all-time at BYU with 9 offensive rebounds against
- Loyola Marymount in Provo
- Led team in scoring once against No. 10 Gonzaga and in rebounding 4 times
- · Posted season highs of 14 points (at Gonzaga, vs. Santa Clara), 12 rebounds (vs. LMU), 2 assists (5 times), 2 steals (three times) and 2 blocks (twice)
- Averaged 4.4 points, 3.9 rebounds, 0.7 assists and 0.4 steals, shot .567 from the field and .718 from the free throw line

- Played in 28 games
- · Received Bronze Honors on the WCC Commissioner's Honor Roll
- · Posted season highs of 5 points, 6 rebounds, 3 assists, 1 block and 1 steal
- · Had at least 1 offensive rebound in 11 games
- Averaged 1.2 points and 1.4 rebounds
- · Knocked down first career 3-pointer vs. Prairie View A&M • Shot .391 from the field and .609 from the free throw line

Before BYU

- · Played for Quincy Lewis · Helped the Knights to back-to-back state titles in 2007-08
- Named first-team all-state by the Deseret News and Salt Lake Tribune
- A team captain as a senior
- Averaged 13.5 points and 6.3 rebounds as a senior
- · Redshirted the 2008-09 season at Utah after graduating from Lone Peak

Personal

- Parents are Joe and Debbie Sharp
- Wife's name is Jordan
- Served a mission for The Church of Jesus Christ of Latter-day Saints in Houston

Opponent Date GS Min FG FGA Pct 3FG FGA Pct FT FTA Pct Off Def TR Avg PF FO A WEBER STATE 11/08/12 4 0 1 .000 0 .000 0 .000 1 1 1 2 2.0 0 0 0 at Stanford 11/11/13 4 1 1 1.000 0 .000 0 .000 1 0 1 1.5 1 0 0	TO	Blk			
		DIK	Stl	Pts	Avg
at Stanford 11/11/13 4 1 1 1.000 0 0 0.000 0 0 0 .000 1 0 1 1.5 1 0 0	0	0	0	0	0.0
	0	0	0	2	1.0
MOUNT ST. MARY'S 11/15/13 9 0 1 0.00 0 0 0.00 2 2 1.000 1 4 5 2.7 0 0 0 0	0	1	0	2	1.3
COLORADO MESA 11/16/13 8 0 0 .000 0 0 .000 0 0 0 .000 0 4 4 3.0 0 0 0	0	0	0	0	1.0
IOWA STATE 11/20/12 DNP					
vs. Texas 11/25/13 DNP					
vs. Wichita State 11/26/13 2 0 0 .000 0 0 0 .000 0 0 0 0 0 0 0 0 0	0	0	0	0	0.8
vs. Utah State 11/30/12 DNP					
NORTH TEXAS 12/03/13 3 0 0 .000 0	1	0	0	0	0.7
vs. UMass 12/07/13 2 0 0 .000 0 0 .000 0 0 0 0 .000 0 1 1 1 2.6 0 0 0	1	0	0	0	0.6
PRAIRIE VIEW A&M 12/11/13 6 2 3 .667 0 0 .000 0 0 .000 1 1 2 2.5 0 0 0 0	0	0	0	4	1.0
at Utah 12/14/13 15 2 3 .667 0 1 .000 0 1 .000 1 2 3 2.6 2 0 1	0	1	0	4	1.3
at Oregon 12/21/13 12 0 0 .000 0 0 0 0 0 0 0 0 1 2 3 2.6 3 0 0	1	1	0	0	1.2
at Loyola Marymount 12/28/13 8 0 0 .000 0 0 .000 0 0 .000 0 1 1 1 2.5 1 0 0	0	0	1	0	1.1
at Pepperdine 12/30/13 16 1 2 .500 0 1 .000 2 2 1.000 1 5 6 2.8 2 0 0	0	1	0	4	1.3
SAN DIEGO 01/04/14 16 0 0 .000 0 1 2 .500 0 2 2 2.7 3 0 3	0	0	0	1	1.3
PEPPERDINE 01/09/14 * 16 0 0.000 0 0.000 0 1 .000 4 1 5 2.9 4 0 1	1	0	0	0	1.2
LOYOLA MARYMOUNT 01/11/14 * 27 3 4 .750 0 0 .000 4 5 .800 0 4 4 2.9 2 0 1	0	0	1	10	1.8
at San Francisco 01/16/14 21 1 3 .333 0 0 .000 1 2 .500 1 4 5 3.1 1 0 1	0	1	0	3	1.9
at Santa Clara 01/18/14 25 2 2 1.000 0 0 0 .000 0 1 .000 0 6 6 3.2 4 0 0	0	1	0	4	2.0
at Portland 01/23/14					
at Gonzaga 01/25/14					
PACIFIC 01/30/14					
SAINT MARY'S 02/01/14 000000000000000000000000000000000					
SANTA CLARA 02/06/14					
SAN FRANCISCO 02/08/14 000000000000000000000000000000000000					
at Pacific 02/13/14					
at Saint Mary's 02/15/14 02/15/14 02/15/14 02/15/14 02/15/14					
GONZAGA 02/20/14 00000000000000000000000000000000000					
PORTLAND 02/22/14 02/22/22/14 02/22/14 02/22/14 02/20/20000000000000000000000000000000					
at San Diego 03/01/14					
Totals 2 194 12 20 .600 0 2 .000 10 16 .625 13 42 55 3.2 23 0 7	4	6	2	34	2.0
MES)					
FG FGA Pct 3FG FGA Pct FT FTA Pct Off Def TR Avg PF FO A TO BI	lk	Stl	Pt	s	Avg
9 23 .391 1 5 .200 14 23 .609 16 22 38 1.4 21 0 12 12 3		4	3		1.2

CAREE	R STA	TIST	ICS (A	LL G	AME	S)																			
Year	GP	GS	Min	Avg	FG	FGA	Pct	3FG	FGA	Pct	FT	FTA	Pct	Off	Def	TR	Avg	PF	FO	А	TO	Blk	Stl	Pts	Avg
2011-12	28	0	197	7.0	9	23	.391	1	5	.200	14	23	.609	16	22	38	1.4	21	0	12	12	3	4	33	1.2
2012-13	32	22	592	18.5	55	97	.567	2	6	.333	28	39	.718	60	64	124	3.9	68	0	21	21	7	13	140	4.4
2013-14	17	2	194	11.4	12	20	.600	0	2	.000	10	16	.625	13	42	55	3.2	23	0	7	4	6	2	34	2.0
TOTAL	77	24	983	12.8	76	140	.543	3	13	.231	52	78	.667	89	128	217	2.8	112	0	40	37	16	19	207	2.7

R STA	TISTI	ICS (C	ONF	EREN	ICE G	AME	S)																	
GP	GS	Min	Avg	FG	FGA	Pct	3FG	FGA	Pct	FT	FTA	Pct	Off	Def	TR	Avg	PF	FO	А	TO	Blk	Stl	Pts	Avg
13	0	63	4.8	0	4	.000	0	1	.000	10	14	.714	6	4	10	0.8	7	0	3	2	3	2	10	0.8
16	11	286	17.9	26	43	.605	2	3	.667	14	19	.737	33	27	60	3.8	32	0	15	9	0	8	68	4.3
7	2	129	18.4	7	11	.636	0	1	.000	8	13	.615	6	23	29	4.1	17	0	6	1	3	2	22	3.1
36	13	478	13.3	33	58	.569	2	5	.400	32	46	.696	45	54	99	2.8	56	0	24	12	6	12	100	2.8
	GP 13 16 7	GP GS 13 0 16 11 7 2	GP GS Min 13 0 63 16 11 286 7 2 129	GP GS Min Avg 13 0 63 4.8 16 11 286 17.9 7 2 129 18.4	GP GS Min Avg FG 13 0 63 4.8 0 16 11 286 17.9 26 7 2 129 18.4 7	GP GS Min Avg FG FGA 13 0 63 4.8 0 4 16 11 286 17.9 26 43 7 2 129 18.4 7 11	GP GS Min Avg FG FGA Pct 13 0 63 4.8 0 4 .000 16 11 286 17.9 26 43 .605 7 2 129 18.4 7 11 .636	13 0 63 4.8 0 4 .000 0 16 11 286 17.9 26 43 .605 2 7 2 129 18.4 7 11 .636 0	GP GS Min Avg FG FGA Pct 3FG FGA 13 0 63 4.8 0 4 .000 0 1 16 11 286 17.9 26 43 .605 2 3 7 2 129 18.4 7 11 .636 0 1	GP GS Min Avg FG FGA Pct 3FG FGA Pct 13 0 63 4.8 0 4 .000 0 1 .000 16 11 286 17.9 26 43 .605 2 3 .667 7 2 129 18.4 7 11 .636 0 1 .000	GP GS Min Avg FG FGA Pct 3FG FGA Pct FT 13 0 63 4.8 0 4 .000 0 1 .000 10 16 11 286 17.9 26 43 .605 2 3 .667 14 7 2 129 18.4 7 11 .636 0 1 .000 8	GP GS Min Avg FG FGA Pct 3FG FGA Pct FT FTA 13 0 63 4.8 0 4 .000 0 1 .000 10 14 16 11 286 17.9 26 43 .605 2 3 .667 14 19 7 2 129 18.4 7 11 .636 0 1 .000 8 13	GP GS Min Avg FG FGA Pct 3FG FGA Pct FT FTA Pct 13 0 63 4.8 0 4 .000 0 1 .000 10 14 .714 16 11 286 17.9 26 43 .605 2 3 .667 14 19 .737 7 2 129 18.4 7 11 .636 0 1 .000 8 13 .615	GP GS Min Avg FG FGA Pct 3FG FGA Pct FTA FTA Pct Off 13 0 63 4.8 0 4 .000 0 1 .000 10 14 .714 6 16 11 286 17.9 26 43 .605 2 3 .667 14 19 .737 33 7 2 129 18.4 7 11 .636 0 1 .000 8 13 .615 6	GP GS Min Avg FG FGA Pct 3FG FGA Pct FTA FTA Pct Off Def 13 0 63 4.8 0 4 .000 0 1 .000 10 14 .714 6 4 16 11 286 17.9 26 43 .605 2 3 .667 14 19 .737 33 27 7 2 129 18.4 7 11 .636 0 1 .000 8 13 .615 6 23	GP GS Min Avg FG FGA Pct 3FG FGA Pct FTA FTA Pct Off Def TR 13 0 63 4.8 0 4 .000 0 1 .000 10 14 .714 6 4 .00 16 11 286 17.9 26 43 .605 2 3 .667 14 19 .737 33 27 60 7 2 129 18.4 7 11 .636 0 1 .000 8 13 .615 6 23 .29	GP GS Min Avg FG FGA Pct 3FG FGA Pct FTA FTA Pct Off Def TR Avg 13 0 63 4.8 0 4 .000 0 1 .000 10 14 .714 6 4 .00 0.8 16 11 286 17.9 26 43 .605 2 3 .667 14 19 .737 33 27 60 3.8 7 2 129 18.4 7 11 .636 0 1 .000 8 13 .615 6 23 .29 4.1	GP GS Min Avg FG FGA Pct 3FG FGA Pct FT FTA Pct Off Def TR Avg PF 13 0 63 4.8 0 4 .000 0 1 .000 10 14 .714 6 4 .00 .0 16 11 286 17.9 26 43 .605 2 3 .667 14 19 .737 33 27 60 3.8 32 7 2 129 18.4 7 11 .636 0 1 .000 8 13 .615 6 23 .29 .4.1 .17	GP GS Min Avg FG FGA Pct 3FG FGA Pct FTA Pct Off Def TR Avg PF FO 13 0 63 4.8 0 4 .000 0 1 .000 10 14 .714 6 4 .00 .0 .000 10 14 .714 6 4 .00 .0 .000 .00 10 14 .714 6 4 .00 .0 .000 .00 .000 .000 10 .14 .714 6 .4 .00 .0 .000	GP GS Min Avg FG FGA Pct 3FG FGA Pct FT FTA Pct Off Def TR Avg PF FO A 13 0 63 4.8 0 4 .000 0 1 .000 10 14 .714 6 4 10 0.8 7 0 3 16 11 286 17.9 26 43 .605 2 3 .667 14 19 .737 33 27 60 3.8 32 0 15 7 2 129 18.4 7 11 .636 0 1 .000 8 13 .615 6 23 29 4.1 17 0 65	GP GS Min Avg FG FGA Pct 3FG FGA Pct FT FTA Pct Off Def TR Avg PF FO A TO 13 0 63 4.8 0 4 .000 0 1 .000 10 14 .714 6 4 10 0.8 7 0 3 2 16 11 286 17.9 26 43 .605 2 3 .667 14 19 .737 33 27 60 3.8 32 0 15 9 7 2 129 18.4 7 11 .636 0 1 .000 8 13 .615 6 23 29 4.1 17 0 6 1	GP GS Min Avg FG FGA Pct 3FG FGA Pct FT FTA Pct Off Def TR Avg PF FO A TO Blk 13 0 63 4.8 0 4 .000 0 1 .000 10 14 .714 6 4 10 0.8 7 0 3 2 3 16 11 286 17.9 26 43 .605 2 3 .667 14 19 .737 33 27 60 3.8 32 0 15 9 0 7 2 129 18.4 7 11 .636 0 1 .000 8 13 .615 6 23 29 4.1 17 0 6 1 .31	GP GS Min Avg FG FGA Pct 3FG FGA Pct FT FTA Pct Off Def TR Avg PF FO A TO Blk Stl 13 0 63 4.8 0 4 .000 0 1 .000 10 14 .714 66 4 10 0.8 7 0 3 2 3 .2 16 11 286 17.9 26 43 .605 2 3 .667 14 19 .737 33 27 60 3.8 32 0 15 9 0 8 7 2 129 18.4 7 11 .636 0 1 .000 8 13 .615 6 23 29 4.1 17 0 6 1 3 2 7 2 129 18.4 7 11 .636 0 1 .000 8 13 .615 6 23 <td< td=""><td>GP GS Min Avg FG FGA Pct 3FG FGA Pct FT FTA Pct Off Def TR Avg PF FO A TO Blk Stl Pts 13 0 63 4.8 0 4 .000 0 1 .000 10 14 .714 66 4 10 0.8 7 0 3 2 3 2 10 16 11 286 17.9 26 43 .605 2 3 .667 14 19 .737 33 27 60 3.8 32 0 15 9 0 8 68 7 2 129 18.4 7 11 .666 1 .01 .616 6 23 29 4.1 17 0 6 1 .3 2 .2 7 2 129 18.4 7 11 .000 8 13 .615 6 23 29 4.1</td></td<>	GP GS Min Avg FG FGA Pct 3FG FGA Pct FT FTA Pct Off Def TR Avg PF FO A TO Blk Stl Pts 13 0 63 4.8 0 4 .000 0 1 .000 10 14 .714 66 4 10 0.8 7 0 3 2 3 2 10 16 11 286 17.9 26 43 .605 2 3 .667 14 19 .737 33 27 60 3.8 32 0 15 9 0 8 68 7 2 129 18.4 7 11 .666 1 .01 .616 6 23 29 4.1 17 0 6 1 .3 2 .2 7 2 129 18.4 7 11 .000 8 13 .615 6 23 29 4.1

ANDREW JOHNSTON

#13 • ANDREW JOHNSTON 6-3 • 185 • SO. • GUARD

ST. GEORGE, UTAH SNOW CANYON HS

2013-14 SEASON HIGHS

PTS	3 vs. Prairie Vie A&M – 12/11/13
1st H	—
2nd H	3 vs. Prairie View A&M – 12/11/13
REB	1, 3 times, last vs. PVAMU - 12/11/13
AST	1 vs. Mount St. Mary's – 11/15/13
STL	1 vs. LMU – 1/11/14
BLK	—
FGM	1 vs. Prairie View A&M – 12/11/13
FGA	1, twice, last vs. PVAMU – 12/11/13
3PM	1 vs. Prairie View A&M – 12/11/13
3PA	1, 3 times, last vs. PVAMU - 12/3/13
FTM	1 vs. Mount St. Mary's – 11/15/13
FTA	2 vs. Mount St. Mary's – 11/15/13

MISCELLANE	ous	
	13-14	Career
Double-Figure Points	0 (0-0)	0 (0-0)
20-plus Points	0 (0-0)	0 (0-0)
Double-Figure Reb	0 (0-0)	0 (0-0)
Double-Doubles	0 (0-0)	0 (0-0)
3-plus Steals	0 (0-0)	0 (0-0)
3-plus Blocks	0 (0-0)	0 (0-0)
3-plus 3-point FG	0 (0-0)	0 (0-0)
Scoring Leader	0 (0-0)	0 (0-0)
Rebound Leader	0 (0-0)	0 (0-0)
Assist Leader	0 (0-0)	0 (0-0)

2013-14 SEASON - PPG: 0.7 RPG: 0.5 APG: 0.2 SPG: 0.2 BPG: 0.0 FG%: .333 3FG%: .333 FT%: .500 Last Time Out Did not play at Santa Clara In 2013-14 • Freshman

- Made his first career field goal, a 3-pointer, against Prairie View A&M
- Played 2 minutes and attempted a 3-pointer vs. North Texas • Saw the first action of his career against Mount St. Mary's and had 1
- point, 1 rebound and 1 assist

Before BYU Played for James Brown

- Led Snow Canyon to records of 16-7 as a junior and 15-8 as a senior
- Named Region IX MVP and academic all-state as a senior
- Also played football at Snow Canyon and totaled four interceptions as a senior

Personal

- Parents are Dave and Jan Johnston
- · Has two sisters
- Sister Jordan plays volleyball at University of Charleston-Beckley Served a mission for The Church of Jesus Christ of Latter-day Saints
- in Osorno, Chile

STL 1 vs. LMU - 1/11/14 BLK FGM 1 vs. Prairie View A8M - 12/11/13 JPM 1 vs. Prairie View A8M - 12/11/13 JPM JPM 1 vs. Prairie View A8M - 12/11/13 JPM	
BLK Opponent Date GS Min FG FGA Pct FT FTA Pct Off Def TR Aug PF FO FGA 1, twice, last vs. PVAMU - 12/11/13 SM 1vs. Prairie View A&M - 12/11/13 TM New TA T	1, twice, last1 vs. Prairie V1, 3 times, last1 vs. Mount S2 vs. Mount S
FGM 1 vs. Prair6 View A&M - 12/11/13 FGA 1, twice, last vs. PVAMU - 12/11/13 BPA 1, strice, last vs. PVAMU - 12/11/13 BPA 11/12/12 DNP Vs. Mary's - 11/15/13 Vs. Wichila State 11/26/12 DNP Vs. Texas 11/26/13 DNP Vs. UMass 12/07/13 DNP Ouble-Figure Points 0 (0-0) 0 (0-0) 0 (0-0) 1 1 0.80 0 0 3-plus Steals 0 (0-0) 0 (0-0) 1/10/14 2 0 0 0.000 0 0.000 0 </td <td>1, twice, last1 vs. Prairie V1, 3 times, last1 vs. Mount S2 vs. Mount S</td>	1, twice, last1 vs. Prairie V1, 3 times, last1 vs. Mount S2 vs. Mount S
FGA 1, twice, last vs. PVAMU – 12/11/13 WEBER STATE 11/06/12 DNP 3PM 1 vs. Prairie View A&M – 12/11/13 GLOBADO MESA 11/11/13 DNP 3PA 1, 3 times, last vs. PVAMU – 12/3/13 GLOBADO MESA 11/16/13 3 0 0 0.000 0 0.000 0 1 1 1 0 0 3PA 1, 3 times, last vs. PVAMU – 12/3/13 GLOBADO MESA 11/16/13 3 0 1 0.000 0 1 0.000 0 1 1 1 0 0 FTM 1 vs. Mount St. Mary's – 11/15/13 TI 11/26/12 DNP	1, twice, last1 vs. Prairie V1, 3 times, last1 vs. Mount S2 vs. Mount S
3PM 1 vs. Prairie View A&M - 12/11/13 3 0 0 000 0 0 0 0 0 0 0 0 1 1 1 0 1 1 0 1 1 0 1 1 0 1 1 0 1 1 0 1 1 0 1 1 0 1 1 0 1 1 0 1 1 0 1 1 0 1 1 0 1 1 0 1 1 0 1 1 0 1 1 0 1 1 0 1 1 0 1 0 0 0 0 0 0 1 1 0 1 0	1 vs. Prairie V 1, 3 times, las 1 vs. Mount S 2 vs. Mount S
3PA 1, 3 times, last vs. PVAMU – 12/3/13 FTM 1 vs. Mount St. Mary's – 11/15/13 FTA 2 vs. Mount St. Mary's – 11/15/13 Duble - Figure Points 0 (0 - 0) 0 (0 - 0) 0 (0 - 0) 20-plus Points 0 (0 - 0) 0 (0 - 0) 0 (0 - 0) 20-plus Points 0 (0 - 0) 0 (0 - 0) 0 (0 - 0) 20-plus Points 0 (0 - 0) 0 (0 - 0) 0 (0 - 0) 20-plus Points 0 (0 - 0) 0 (0 - 0) 0 (0 - 0) 3-plus Steals 0 (0 - 0) 3-plus Steals 0 (0 - 0) 3-plus Stealer 0 (0 - 0) 3-plus Cleader 0 (0 - 0) Rebound Leader 0 (0 - 0) 4 0 (0 - 0) 4 0 (0 - 0) Assist Leader 0 (0 - 0) Ason Francisco	1, 3 times, las 1 vs. Mount S 2 vs. Mount S
OPA 1, Stiffes, Jaski Ve. PWW0 - 12/S/13 FTM 1 vs. Mount St. Mary's - 11/15/13 TA 2 vs. Mount St. Mary's - 11/15/13 IOWA STATE 11/20/12 DNP Vs. Wount St. Mary's - 11/15/13 MISCELLANEOUS Vs. Wohth State 11/26/12 DNP Vs. Wohth State 11/26/13 DNP Vs. Wohth State 11/26/13 DNP Vs. Utals State 11/26/13 DNP PRAIRE VIEW A&M 12/11/13 DNP Vs. Utals State 11/26/13 DNP Option Soins 0 (0-0) 0 (0-0) Option Soins 0 (0-0) 0 (0-0) N	1 vs. Mount S 2 vs. Mount S
FTM Tvs. Mount St. Mary's - 11/15/13 vs. Texas 11/25/13 DNP Strain St. Mary's - 11/15/13 vs. Wichita State 11/26/12 DNP MISCELLANEOUS vs. Utah State 11/30/12 DNP vs. Utah State 11/30/12 DNP Vo. Utah State 12/07/13 DNP Vo. Utah State 12/11/13 2 1 1 1.000 0 0.000 0	2 vs. Mount S
FTA 2 vs. Mount St. Mary's - 11/15/13 MISCELLANEOUS vs. Ukah State 11/26/12 DNP Double-Figure Points 0 (0-0)	
MISCELLANEOUS vs. Utah State 11/30/12 DNP Double-Figure Points 0 (0-0) 0 (0-0	
13-14 Career Double-Figure Points 0 (0-0) 1 1 0.00 1 1 0.00 0 0 0 0 0 0 0 0 0 0 0 0 0 0 0 0 0 0 0 0 0 0 0 0	
Double-Figure Points 0 (0-0) 0 (0-0) 20-plus Points 0 (0-0) 0 (0-0) Double-Figure Reb 0 (0-0) 0 (0-0) Double-Figure Reb 0 (0-0) 0 (0-0) Double-Soubles 0 (0-0) 0 (0-0) 3-plus Stais 0 (0-0) 0 (0-0) SAN DEGO 01/09/14 2 0 0 0.00 0<	SCELLANE
20-plus Points 0 (0-0) 0 (0-0) 20-plus Points 0 (0-0) 0 (0-0) Double-Figure Reb 0 (0-0) 0 (0-0) 3-plus Steals 0 (0-0) 0 (0-0) 3-plus Steals 0 (0-0) 0 (0-0) 3-plus Blocks 0 (0-0) 0 (0-0) 3-plus Blocks 0 (0-0) 0 (0-0) 3-plus All Cara 0 (1/0/1/1/1/4 1 0 0 0.000 0	
Double-Figure Reb 0 (0-0) 0 (0-0) Double-Doubles 0 (0-0) 0 (0-0) 3-plus Steals 0 (0-0) 0 (0-0) 3-plus Stealer 0 (0-0) 0 (0-0) Scoring Leader 0 (0-0) 0 (0-0) At San Eracisco 01/16/14 DNP LOYOLA MARYMOUNT 01/18/14 DNP at San Francisco 01/16/14 DNP at San Francisco 01/23/14 1 0 0 0.00 0	le-Figure Points
at Loyala Marymount 12/28/13 DNP at Loyala Marymount 12/28/13 DNP 3-plus Steals 0 (0-0) 0 (0-0) 3-plus Blocks 0 (0-0) 0 (0-0) 3-plus Chader 0 (0-0) 0 (0-0) Scoring Leader 0 (0-0) 0 (0-0) Assist Clara 01/23/14 0 0 0 0 0 0 0 0 0	lus Points
Double-Doubles O (0-0) O (0-0) 3-plus Steals O (0-0) O (0-0) 3-plus Steals O (0-0) O (0-0) 3-plus Blocks O (0-0) O (0-0) 3-plus A-point FG O (0-0) O (0-0) Scoring Leader O (0-0) O (0-0) Rebound Leader O (0-0) O (0-0) Assist Leader O (0-0) O (0-0) Actific O1/23/14 O	le-Figure Reb
ar legperdine 12/30/13 DNP 3-plus Steals 0 (0-0) 0 (0-0) SAN DIEGO 01/04/14 2 0 0 0.00 0 </td <td>le-Doubles</td>	le-Doubles
Same O(0-0) O(0-0) <td></td>	
Instruction	
Scoring Leader 0 (0-0) 0 (0-0) Rebound Leader 0 (0-0) 0 (0-0) Assist Leader 0 (0-0) 0 (0-0) Santra Clara 01/23/14 0 Assist Leader 0 (0-0) 0 (0-0) Santra Clara <	
Jocking Leader 0 (0-0) 0 (0-0) Assist Leader 0 (0-0) 0 (0-0) Assist Leader 0 (0-0) 0 (0-0) Assist Leader DNP	us 3-point FG
Hebound Leader 0 (0-0) 0 (0-0) at Portland 01/23/14 Image: Constraint of the constra	ing Leader
Assist Leader 0 (0-0) 0 (0-0) at Gonzaga 01/25/14 at Gonzaga at Gonzaga at Gonzaga 01/25/14 at Gonzaga at Gonzaga at Gonzaga at Gonzaga 01/25/14 at Gonzaga	und Leader
PACIFIC 01/30/14 Image: Constraint of the con	st Leader
SAINT MARY'S 02/01/14 Image: Constraint of the constraint of th	
SANTA CLARA 02/06/14 Image: Constraint of the	
SAN FRANCISCO 02/08/14	
at Pacific 02/13/14	
at Saint Many's 02/15/14	
GONZAGA 02/20/14 00000000000000000000000000000000000	
PORTLAND 02/22/14 Image: Contract of the second se	
at San Diego 03/01/14	
Totals 0 13 1 3 .333 1 3 .333 1 2 .500 0 3 3 0.5 2 0	
CAREER STATISTICS (ALL GAMES)	REER STA
Year GP GS Min Avg FG FGA Pct 3FG FGA Pct FT FTA Pct Off Def TR Avg PF FO A TO	
2013-14 6 0 13 2.2 1 3 .333 1 3 .333 1 2 .500 0 3 3 0.5 2 0 1 1	
TOTAL 6 0 13 2.2 1 3 .333 1 3 .333 1 2 .500 0 3 3 0.5 2 0 1 1	IAL 6
CAREER STATISTICS (CONFERENCE GAMES)	REER STA
Voor GR GS Min Ava EG EGA Dat SEG EGA Dat ET ETA Dat Off Dat TR Ava DE EG A TO	r CD
Year GP GS Min Avg FG FGA Pct 3FG FGA Pct FT FTA Pct Off Def TR Avg PF FO A TO	-
Year GP GS Min Avg FG FGA Pct 3FG FGA Pct FT FTA Pct Off Def TR Avg PF FO A TO 2013-14 2 0 3 1.5 0 0 .000 0	3-14 2

ANSON WINDER



LAS VEGAS, NEV. **BISHOP GORMAN**

2013-14 SEASON HIGHS

2010	
PTS	22 vs. Mount St. Mary's - 11/15/13
1st H	16 at Santa Clara - 1/18/14
2nd H	11 vs. Prairie View A&M - 12/11/13
REB	5 vs. Colorado Mesa - 11/16/13
AST	6 vs. Mount St. Mary's - 11/15/13
STL	2 at LMU – 12/28/13
BLK	1 vs. Iowa State - 11/20/13
FGM	9 vs. Mount St. Mary's - 11/15/13
FGA	12 vs. Mount St. Mary's – 11/15/13
3PM	3 vs. Prairie View A&M – 12/11/13
3PA	7 vs. Colorado Mesa - 11/16/13
FTM	6, vs. Colorado Mesa - 11/16/13
FTA	6, vs. Colorado Mesa - 11/16/13

CAREER HIGHS

PTS	22 vs. Mount St. Mary's - 11/15/13
REB	6 at San Francisco – 2/16/12
AST	9 vs. Northern Arizona – 11/30/11
STL	4 vs. Nevada - 11/25/11
BLK	2 vs. Northern Arizona – 11/30/11
FGM	9 vs. Mount St. Mary's – 11/15/13
FGA	12 vs. Mount St. Mary's – 11/15/13
3PM	6 vs. Buffalo – 12/20/11
3PA	7, twice, last vs. Pepperdine - 2/11/12
FTM	6, twice, last vs. CMU - 11/16/13
FTA	8 at SCU – 1/12/13

MISCELLANEOUS

	13-14	Career
Double-Figure Points	4 (4-0)	10 (10-0)
20-plus Points	1 (1-0)	2 (2-0)
Double-Figure Reb	0 (0-0)	0 (0-0)
Double-Doubles	0 (0-0)	0 (0-0)
3-plus Steals	0 (0-0)	8 (6-2)
3-plus Blocks	0 (0-0)	0 (0-0)
3-plus 3-point FG	1 (1-0)	3 (3-0)
Scoring Leader	1 (1-0)	1 (1-0)
Rebound Leader	0 (0-0)	1 (1-0)
Assist Leader	0 (0-0)	7 (7-0)

2013-14 SEASON - PPG: 5.9 RPG: 1.6 APG: 1.4 SPG: 0.5 BPG: 0.1 FG%: .506 3FG%: .366 FT%: .654

Last Time Out

Scored 16 points, grabbed 3 rebounds and had 1 assist against Santa Clara ... hit 5 of 7 from the field, 2 of 3 from three and 4 of 4 from the free throw line

In 2013-14 • Junior

- Scored 11 points off the bench against Prairie View A&M · Totaled 10 points on 4 of 5 shooting from the field and 2 of 3 from
- three and added 5 assists at Stanford · Had 5 points, 1 assist and 1 steal vs. Weber State

In 2012-13 • Sophomore

- Played in 31 games Scored in double figures once at Santa Clara
- · Recorded 3-plus steals once at Pepperdine
- Posted season highs of 10 points (at Santa Clara), 4 rebounds (3 times), 3 steals (at Pepperdine) and 3 assists (twice)
- Averaged 2.1 points, 1.9 rebounds, 0.5 assists and shot .380 from the field
- Played in 25-straight games between Dec. 18 and March 27 where he improved his points per game average from 1.0 to 2.1

In 2011-12 • Freshman

- Started 15 times and played in 34 games · Posted season highs of 20 points, 4 rebounds, 9 assists, 4 steals and 2 blocks
- · Was 14th in the WCC in steals
- Was BYU's assist leader in 7 games, scored in double figures 5 times and had 3-plus steals 7 times

- Got first start in 14 games vs. Gonzaga and posted 10 points, 5 assists, 4 boards and 3 steals
- Hit 7 of 8 from the field and 6 of 7 from downtown for a career-best 20 points vs. Buffalo
- · Had 9 points, 4 rebounds, 4 assists and 4 steals against Nevada, his first career start
- · Averaged 4.3 points, 1.7 assists, 1.6 rebounds and 1.0 steals

Before BYU

- Coached by Grant Rice at Bishop Gorman High School
- Helped lead Bishop Gorman to back-to-back Nevada 4A state titles
- Averaged 17 points and 7 boards as a senior and led Bishop Gorman to a 30-2 record
- · Earned first-team All-Southwest League and first-team All-Sunset Division honors
- As a junior averaged 13.8 points, 8.2 rebounds and 3.0 assists and helped Bishop Gorman to a 28-5 record
- · Earned All-Southwest League honors and Bishop Gorman's Sportsmanship Award as a junior
- · Earned all-tournament honors at the Wyoming Energy Classic
- Played for Triple Double Elite AAU team coached by Terrell Jamerson

Personal

- Parents are Chuck Winder and Teresa Williams
- · Has one sister • Also recruited by Nevada, SMU, Portland, UC Riverside and Idaho

		ME																						
Opponent	Date	GS	Min	FG	FGA	Pct	3FG	FGA	Pct	FT	FTA	Pct	Off	Def	TR	Avg	PF	FO	Α	TO	Blk	Stl	Pts	Avg
WEBER STATE	11/08/12		17	2	5	.400	1	2	.500	0	0	.000	0	0	0	0.0	1	0	1	0	0	1	5	5.0
at Stanford	11/11/13		21	4	5	.800	2	3	.667	0	0	.000	0	2	2	1.0	4	0	5	0	0	0	10	7.5
MOUNT ST. MARY'S	11/15/13	*	30	9	12	.750	2	4	.500	2	4	.500	0	3	3	1.7	2	0	6	1	0	1	22	12.3
COLORADO MESA	11/16/13	*	27	4	14	.286	0	7	.000	6	6	1.000	1	4	5	2.5	2	0	1	0	0	1	14	12.8
IOWA STATE	11/20/13		21	2	7	.286	1	3	.333	1	2	.500	1	2	3	2.6	0	0	2	2	1	1	6	11.4
vs. Texas	11/25/13		13	0	0	.000	0	0	.000	0	0	.000	0	1	1	2.3	1	0	1	0	0	0	0	9.5
vs. Wichita State	11/26/13		7	0	1	.000	0	1	.000	0	0	.000	0	0	0	2.0	2	0	0	0	0	0	0	8.1
vs. Utah State	11/30/12		1	0	0	.000	0	0	.000	0	0	.000	0	0	0	1.8	1	0	1	0	0	0	0	7.1
NORTH TEXAS	12/03/13		14	2	2	1.000	0	0	.000	0	0	.000	0	2	2	1.8	1	0	2	0	0	0	4	6.8
vs. UMass	12/07/13		6	0	1	.000	0	0	.000	0	0	.000	0	1	1	1.7	1	0	0	0	0	0	0	6.1
PRAIRIE VIEW A&M	12/11/13		16	4	4	1.000	3	3	1.000	0	0	.000	0	3	3	1.8	2	0	1	0	0	1	11	6.5
at Utah	12/14/13		13	2	4	.500	1	3	.333	2	3	.667	0	1	1	1.8	1	0	1	1	0	1	7	6.6
at Oregon	12/21/13		1	0	0	.000	0	0	.000	0	0	.000	0	0	0	1.6	0	0	0	0	0	0	0	6.1
at Loyola Marymour	t 12/28/13		18	2	4	.500	0	1	.000	0	2	.000	0	0	0	1.5	4	0	2	2	0	2	4	5.9
at Pepperdine	12/30/13		4	2	4	.500	1	2	.500	0	0	.000	0	0	0	1.4	1	0	0	0	0	0	5	5.9
SAN DIEGO	01/04/14		17	2	4	.500	2	4	.500	2	4	.500	0	1	1	1.4	2	0	0	0	0	0	8	6.0
PEPPERDINE	01/09/14		20	0	4	.000	0	3	.000	0	0	.000	0	2	2	1.4	1	0	2	0	0	0	0	5.6
LOYOLA MARYMOU	NT 01/11/14		20	3	5	.600	0	1	.000	0	1	.000	1	2	3	1.5	3	0	1	1	0	1	6	5.7
at San Francisco	01/16/14		5	0	2	.000	0	1	.000	0	0	.000	0	1	1	1.5	0	0	0	0	0	0	0	5.4
at Santa Clara	01/18/14		21	5	7	.714	2	3	.667	4	4	1.000	0	3	3	1.6	1	0	1	1	0	0	16	5.9
at Portland	01/23/14																							
at Gonzaga	01/25/14																							
PACIFIC	01/30/14																							
SAINT MARY'S	02/01/14																							
SANTA CLARA	02/06/14																							
SAN FRANCISCO	02/08/14																							
at Pacific	02/13/14																							
at Saint Mary's	02/15/14																							
GONZAGA	02/20/14																							
PORTLAND	02/22/14																							
at San Diego	03/01/14																							
Totals		2	292	43	85	.506	15	41	.366	17	26	.654	3	28	31	1.6	30	0	27	8	1	9	118	5.9

CAREER STATISTICS (ALL GAMES)

Year	GP	GS	Min	Avg	FG	FGA	Pct	3FG	FGA	Pct	FT	FTA	Pct	Off	Def	TR	Avg	PF	FO	A	TO	Blk	Stl	Pts	Avg
2011-12	34	15	551	16.2	48	131	.366	25	84	.298	26	41	.634	3	50	53	1.6	40	0	57	32	3	35	147	4.3
2012-13	31	1	250	8.1	19	50	.380	5	20	.250	21	33	.636	8	24	32	1.0	28	0	16	9	2	13	64	2.1
2013-14	20	2	292	14.6	43	85	.506	15	41	.366	17	26	.654	3	28	31	1.6	30	0	27	8	1	9	118	5.9
TOTAL	85	18	1093	12.9	110	266	.414	45	145	.310	64	100	.640	14	102	116	1.4	98	0	100	49	6	57	329	3.9

CAREER	R STA	TIST	ICS (C	ONF	EREN	ICE G	AME	S)																	
Year	GP	GS	Min	Avg	FG	FGA	Pct	3FG	FGA	Pct	FT	FTA	Pct	Off	Def	TR	Avg	PF	FO	А	TO	Blk	Stl	Pts	Avg
2011-12	16	7	238	14.9	23	62	.371	10	36	.278	11	14	.786	1	26	27	1.7	26	0	19	11	0	20	67	4.2
2012-13	16	1	160	10.0	17	35	.486	5	14	.357	12	17	.706	6	12	18	1.1	21	0	10	4	1	11	51	3.2
2013-14	7	0	105	15.0	14	30	.467	5	15	.333	6	11	.545	1	9	10	1.4	12	0	6	4	0	3	39	5.6
TOTAL	39	8	503	12.9	54	127	.425	20	65	.308	29	42	.690	8	47	55	1.4	59	0	35	19	1	34	157	4.0

SKYLER HALFORD



OREM, UTAH SALT LAKE CC

2013-14 SEASON HIGHS

PTS	28 vs. San Diego – 1/04/14
1st H	15 vs. San Diego – 1/04/14
2nd H	14 at USF – 1/16/14
REB	6 vs. Pepperdine – 1/09/14
AST	3, twice, last vs. San Diego – 1/04/14
STL	3 at USF – 1/16/14
BLK	—
FGM	11 vs. San Diego – 1/04/14
FGA	16 vs. San Diego – 1/04/14
3PM	4 vs. San Diego – 1/04/14
3PA	8, vs. San Diego – 1/04/14
FTM	11 at USF – 1/16/14
FTA	12 at USF – 1/16/14

MISCELLANE	OUS	
	13-14	Career
Double-Figure Points	9 (7-2)	9 (7-2)
20-plus Points	1 (1-0)	1 (1-0)
Double-Figure Reb	0 (0-0)	0 (0-0)
Double-Doubles	0 (0-0)	0 (0-0)
3-plus Steals	1 (1-0)	1 (1-0)
3-plus Blocks	0 (0-0)	0 (0-0)
3-plus 3-point FG	2 (2-0)	2 (2-0)
Scoring Leader	1 (1-0)	1 (1-0)
Rebound Leader	0 (0-0)	0 (0-0)
Assist Leader	1 (1-0)	1 (1-0)

CAREER STATISTICS

GP GS M

20

20

CAREER STATISTICS

GP

7

7

5

5

GS M

5

5

Year

2013-14

TOTAL

Year

2013-14

TOTAL

2013-14 SEASON – PPG: 9.0 RPG: 1.4 APG: 0.9 SPG: 0.6 BPG: 0.0 FG%: .534 3FG%: .408 FT%: .850 Last Time Out • Averaged 10.6 points, 3.1 rebounds, 1.8 assists and 1.1 steals

 Scored 10 points on 4 of 5 shooting from the field and 2 of 2 from three and added 1 rebound against Santa Clara

In 2013-14 • Junior

- Hit a career-best 11 of 12 free throws against San Francisco
 Set a career high in points with 28 in his first career start vs. San
- Diego and was named WCC Player of the Week
- Had 18 points and a career-high 6 boards vs. Pepperdine
 Totaled 12 points and 2 rehounds against Oregon
- Totaled 12 points and 2 rebounds against Oregon
 Scored 18 points and added 3 rebounds, 1 assist and 3 steals at San
- Francisco ... hit a career-best 11 of 12 free throws
 Totaled 11 points, 2 steals, 2 rebounds and 1 assist at Pepperdine
- Set eight different season highs against North Texas
- Scored a career-high 15 points against Mount St. Mary's
- · Posted 2 points and 1 board at Stanford
- Scored 2 points vs. Weber State

Before BYU

- Named an NJCAA All-America First Team honoree as a sophomore at Salt Lake CC
- Region 18 MVP and Scenic West Athletic Conference Player of the Year
- Led SLCC to a record of 29-5 overall and 14-1 in the SWAC
- Led SLCC to the SWAC and Region 18 titles and to the round of 16 in the NJCAA Tournament
- Averaged 17.4 points, 4.5 rebounds, 4.0 assists and 1.6 steals
- Shot .461 from the field, .393 from three and .908 from the free throw line

2013-14 GAME-BY-GAME

- Averaged 10.6 points, 3.1 rebounds, 1.8 assists and 1.1 steals as a freshman
- $^{\circ}$ Shot .452 from the field, .450 from three and .819 from the free throw line
- Earned second-team all-region honors
- Led SLCC to a record of 22-9 overall and 9-6 in the SWAC
- As a senior at Timpanogos High School was second in 5A in scoring at 23.6 points per game
- Also averaged 5.0 rebounds and 4.5 assists as a senior and led the Timberwolves to the state tournament
- Averaged 19.8 points per game as a junior
- Averaged 13.2 points per game as sophomore

Personal

- Parents are Rod and Jill
- Has four siblings
 Served a mission for The Church of Jesus Christ of Latter-day Saints in Brazil

			20)13-14	4 GAN	ΛE-B	/-GA	ME																						
/04/14	4			oonent		D	ate	GS	Min	FG	FGA	Pct	3FG	FGA	Pct	FT	FTA	Pct	Off	Def	TR	Avg	PF	FO	Α	TO	Blk	Stl	Pts	Avg
			WE	BER STA	TE	11/0	08/12		5	1	2	.500	0	1	.000	0	0	.000	0	0	0	0.0	2	0	0	0	0	0	2	2.0
/04/1	4			Stanford		11/	11/13		8	1	2	.500	0	0	.000	0	0	.000	0	1	1	0.5	0	0	0	0	0	0	2	2.0
04/14				UNT ST.		_	15/13		26	6	11	.545	1	5	.200	2	3	.667	0	1	1	0.7	4	0	1	1	0	0	15	6.3
04/14			CO	LORADO	MESA	11/	16/13		22	4	7	.571	0	2	.000	4	4	1.000	0	2	2	1.0	1	0	1	2	0	1	12	7.8
			100	VA STATE		11/2	20/13		5	2	2	1.000	1	1	1.000	0	0	.000	0	0	0	0.8	0	0	0	0	0	0	5	7.2
			VS.	Texas		11/2	25/13		2	0	0	.000	0	0	.000	0	0	.000	0	0	0	0.7	2	0	0	0	0	0	0	6.0
			VS.	Wichita S	tate		26/13		5	0	2	.000	0	2	.000	1	2	.500	0	0	0	0.6	1	0	0	0	0	0	1	5.3
;				Utah Sta		11/3	30/12		13	4	7	.571	0	1	.000	0	0	.000	0	1	1	0.6	2	0	1	0	0	1	8	5.6
-14		Career	NO	RTH TEX	AS		03/13		20	5	7	.714	3	5	.600	3	4	.750	0	2	2	0.8	2	0	1	0	0	0	16	6.8
			VS.	UMass		12/0	07/13		14	1	3	.333	0	0	.000	0	1	.000	0	1	1	0.8	1	0	2	0	0	1	2	6.3
′-2)		9 (7-2)		AIRIE VIE	N A&M		11/13		15	2	5	.400	1	2	.500	2	2	1.000	0	0	0	0.7	1	0	3	1	0	2	7	6.4
-0)		1 (1-0)	at l	Jtah		12/	14/13		12	2	3	.667	2	2	1.000	0	0	.000	0	0	0	0.7	3	0	0	1	0	1	6	6.3
)-0)		0 (0-0)		Oregon			21/13		14	4	6	.667	2	2	1.000	2	2	1.000	1	1	2	0.8	1	0	0	1	0	0	12	6.8
)-0)		0 (0-0)		Loyola Ma			28/13		11	2	2	1.000	1	1	1.000	0	0	.000	0	1	1	0.8	1	0	0	0	0	0	5	6.6
-0)	-	1 (1-0)		Pepperdir	ne		30/13		23	4	10	.400	0	3	.000	3	4	.750	1	1	2	0.9	1	0	1	0	0	2	11	6.9
,	-	()	-	N DIEGO			04/14	*	26	11	16	.688	4	8	.500	2	2	1.000	0	2	2	0.9	0	0	3	1	0	1	28	8.3
)-0)		0 (0-0)		PPERDINE			09/14	*	31	7	14	.500	2	6	.333	2	2	1.000	1	5	6	1.2	3	0	1	3	0	0	18	8.8
2-0)		2 (2-0)		Yola Ma			11/14	*	20	0	5	.000	0	3	.000	2	2	1.000	0	3	3	1.3	1	0	1	1	0	0	2	8.4
-0)		1 (1-0)		San Franc			16/14	*	31	3	9	.333	1	3	.333	11	12	.917	0	3	3	1.4	3	0	1	2	0	3	18	8.9
)-0)		0 (0-0)		Santa Cla	ra		18/14	*	21	4	5	.800	2	2	1.000	0	0	.000	0	1	1	1.4	2	0	1	2	0	0	10	9.0
-0)		1 (1-0)		Portland		_	23/14																							
-0)		1 (1-0)		Gonzaga			25/14																							
				CIFIC			30/14																							
				NT MARY			01/14																							
			-	NTA CLA		_	06/14																							
			-	N FRANC	ISCO		08/14																							
				Pacific			13/14																							
				Saint Mar	y's		15/14																							
				NZAGA			20/14																							
			-	RTLAND			22/14																							
				San Diego)	03/0	01/14	_																						
			Tot	als				5	324	63	118	.534	20	49	.408	34	40	.850	3	25	28	1.4	31	0	17	15	0	12	180	9.0
ICS	(A	LL GA	MES	S)																										
Mi	<u>`</u>	Avg	FG	FGA	Pct	3FG	FGA	P	ct	FT	FT		Pct	Off	De	f	TR	Avg	P	-	FO	A		ТО	BI	,	Stl	Pts		Avg
-	_		-	-	.534	20	49	_	08	34	4	_	350	3	25				3		-	-	_	-	0		12			
32	_	16.2	63	118		-								-		_	28	1.4			0	17	_	15	-			180		9.0
32	4	16.2	63	118	.534	20	49	.4	08	34	4	8. 0	350	3	25		28	1.4	3.	1	0	17	7	15	0		12	18	2 2	9.0
ICS	(C	ONFE	REN	ICE G	AME	S)																								
Mi		Avg	ERENCE GAMES		3FG	FGA	P	'ct	FT	FT		Pct	Off	De	f	TR	Avg	P	-	FO	A		ТО	BI	<	Stl	Pts		Avg	
-	-	23.3	31	-	.508	10	26		85	20	2		909	2	16		18	2.6	-		0	8		9	0	、 	6	92		
16				61				-								_		-	1.		-			-						3.1
16	3	23.3	31	61	.508	10	26	.3	85	20	2	2 .9	909	2	16		18	2.6	1	1	0	8		9	0		6	92	. 1	3.1

FRANK BARTLEY IV

#24 • FRANK BARTLEY IV 6-3 • 200 • FR. • GUARD

BATON ROUGE, LA. FUTURE COLLEGE PREP

2013-14 SEASON HIGHS

2010	
PTS	16 vs. Mount St. Mary's - 11/15/13
1st H	10 vs. Mount St. Mary's - 11/15/13
2nd H	11 vs. Utah State - 11/30/13
REB	7 vs. Mount St. Mary's – 11/15/13
AST	6 vs. Prairie View A&M – 12/11/13
STL	2 vs. Colorado Mesa - 11/16/13
BLK	1, 4 times, last vs. PVAMU - 12/11/13
FGM	6 vs. Mount St. Mary's – 11/15/13
FGA	11 vs. Utah State – 11/30/13
3PM	3 vs. Texas - 11/25/13
3PA	5 vs. Wichita State - 11/26/13
FTM	6, twice, last at UMass – 12/7/13
FTA	8, twice, last at UMass – 12/7/13

MISCELLANE	OUS	
	13-14	Career
Double-Figure Points	5 (4-1)	5 (4-1)
20-plus Points	0 (0-0)	0 (0-0)
Double-Figure Reb	0 (0-0)	0 (0-0)
Double-Doubles	0 (0-0)	0 (0-0)
3-plus Steals	0 (0-0)	0 (0-0)
3-plus Blocks	0 (0-0)	0 (0-0)
3-plus 3-point FG	1 (1-0)	1 (1-0)
Scoring Leader	0 (0-0)	0 (0-0)
Rebound Leader	0 (0-0)	0 (0-0)
Assist Leader	2 (1-1)	2 (1-1)

CAREER STATISTICS (ALL GA

GS Min

0

GS Min

0

0

CAREER STATISTICS (CONFE

273

273

46 66

46 6.6

GP

20 0

20

GP

7

7

Year

2013-14

TOTAL

Year

2013-14

TOTAL

Avg

13.7

13.7

Avg

2013-14 SEASON - PPG: 5.3 RPG: 2.6 APG: 1.0 SPG: 0.5 BPG: 0.3 FG%: .389 3FG%: .310 FT%: .565 • Was a member of the state championship team as a sophomore Last Time Out · Played football at Christian Life, earned all-district honors and record-Played 1 minute against Santa Clara

In 2013-14 • Freshman

- Recorded 6 assists against Prairie View A&M
- · Scored 14 points at UMass
- · Had 14 points, five rebounds, a block and a steal vs. Utah State · Had 11 points, 4 boards, 2 assists and 1 block vs. Texas ... hit 3 of 3 from three
- · Scored a career-best 16 points on 6 of 7 shooting vs. Mount St. Marv's
- Hit his first career three at Stanford and finished with 3 points, 1 board and 1 steal
- · Scored 2 points vs. Weber State

Before BYU

- Played in 2012-13 at Future College Prep for Les Bean
- Led Future College Prep to a record of 52-13 and the West Coast Prep title
- Averaged 19.7 points, 8.5 rebounds, 6.7 assists, 3.3 steals and 1.0 blocks
- ٠ Played three years of high school basketball at Christian Life Academy · As a senior led Christian Life to a 26-7 overall record and the 1A state
- title · Was named LSWA Class 1A MVP, first-team all-state and District
- 7-1A co-MVP while averaging 14.2 points, 6.2 rebounds and 3.3

assists • As a junior earned District 7-1A MVP honors and was named all-state and all-metro

ed 800-plus receiving yards as a senior

Personal

- Parents are Frank Bartley III and Janice
- · Has three sisters
- Also recruited by Auburn, Fordham, George Mason, Marquette, San Diego State and Utah

20)13-14	GAN	IE-B	Y-GA	ME																						
Opp	onent		[)ate	GS	Min	FG	FGA	Pct	3FG	FGA	Pct	FT	FTA	Pct	Off	Def	TR	Avg	PF	FO	Α	TO	Blk	Stl	Pts	Av
WE	BER STA	TE	11/	08/12		5	1	2	.500	0	0	.000	0	1	.000	0	0	0	0.0	3	0	0	1	0	0	2	2.
at S	Stanford		11/	11/13		11	1	3	.333	1	2	.500	0	0	.000	1	0	1	0.5	0	0	0	0	0	1	3	2.
MO	UNT ST.	MARY'S	11/	15/13		19	6	7	.857	1	1	1.000	3	3	1.000	2	5	7	2.7	2	0	1	1	0	1	16	7.
COL	ORADO	MESA	11/	16/13		17	2	4	.500	0	2	.000	6	7	.857	1	2	3	2.8	3	0	1	0	0	2	10	7.
IOW	/A STATE		11/	20/13		8	2	3	.667	0	1	.000	0	2	.000	0	1	1	2.4	2	0	0	0	0	0	4	7.
VS.	Texas		11/	25/13		26	3	3	1.000	3	3	1.000	2	5	.400	0	4	4	2.7	2	0	2	2	1	0	11	7.
VS.	Wichita S	tate	11/	26/13		20	3	8	.375	1	5	.200	0	0	.000	2	1	3	2.7	1	0	0	0	0	0	7	7.
VS.	Utah Stat	te	11/	30/12		20	4	11	.364	1	2	.500	5	8	.625	0	5	5	3.0	0	0	1	0	1	1	14	8.
NOF	RTH TEX/	4S	12/	03/13		13	1	8	.125	0	2	.000	1	2	.500	1	2	3	3.0	1	0	1	0	1	2	3	7.
VS.	UMass		12/	07/13		24	4	10	.400	0	2	.000	6	8	.750	1	1	2	2.9	2	0	1	1	0	1	14	8.
PR/	AIRIE VIEV	N A&M	12/	11/13		25	2	5	.400	1	1	1.000	0	0	.000	0	4	4	3.0	1	0	6	3	1	1	5	8.
at L	Jtah		12/	14/13		19	0	5	.000	0	2	.000	0	0	.000	0	3	3	3.0	1	0	1	1	1	0	0	7.
at (Dregon		12/	21/13		20	1	3	.333	1	2	.500	2	4	.500	2	2	4	3.1	2	0	0	2	0	0	5	7.
at L	oyola Ma	arymount	t 12/	28/13		18	3	7	.429	0	2	.000	0	2	.000	1	6	7	3.4	0	0	4	1	0	0	6	7.
at F	Pepperdir	ie	12/	30/13		12	2	7	.286	0	1	.000	1	4	.250	0	2	2	3.3	0	0	1	0	0	1	5	7.
SAN	N DIEGO		01/	04/14		9	0	3	.000	0	1	.000	0	0	.000	0	2	2	3.2	0	0	0	0	0	0	0	6.
PEP	PERDINE		01/	09/14		2	0	1	.000	0	0	.000	0	0	.000	0	0	0	3.0	0	0	0	1	0	0	0	6.
LOY	OLA MA	RYMOUN	IT 01/	11/14		1	0	0	.000	0	0	.000	0	0	.000	0	0	0	2.8	0	0	0	0	0	0	0	5
at San Francisco		01/	16/14		3	0	0	.000	0	0	.000	0	0	.000	0	0	0	2.7	1	0	1	0	0	0	0	5	
at Santa Clara		01/	18/14		1	0	0	.000	0	0	.000	0	0	.000	0	0	0	2.6	0	0	0	0	0	0	0	5.	
at F	Portland		01/	23/14																							
at G	Gonzaga		01/	25/14																							
PAC	CIFIC		01/	30/14																							
SAI	NT MARY	″S	02/	01/14																							
SAN	NTA CLAF	RA	02/	06/14																							
SAN	I FRANCI	SC0	02/	08/14																							
at F	Pacific		02/	13/14																							
at S	Saint Mar	y's	02/	15/14																							
GOI	NZAGA		02/	20/14																							
POF	rtland		02/	22/14																							
at S	San Diego)	03/	01/14																							
Tota	als				0	273	35	90	.389	9	29	.310	26	46	.565	11	40	51	2.6	21	0	20	13	5	10	105	5.
E	3)																										
à	FGA	Pct	3FG	FGA	F	Pct	FT	FT	AF	Pct	Off	De	F	TR	Avg	P	F	FO	A		ТО	BI	k	Stl	Pts	s /	400
5	90	.389	9	29		310	26	4	_	65	11	40		51	2.6	2		0	20)	13	5		10	10		5.3
5	90	.389	9	29	.3	310	26	4	6.5	65	11	40		51	2.6	2	1	0	20)	13	5		10	10	5 !	5.3
ΞN	CE G		S)												_												
З.	FGA	Pct	3FG	FGA	F	Pct	FT	FT	AF	Pct	Off	De	:	TR	Avg	P	F	FO	A		ТО	BI	k	Stl	Pts	5 4	Ave
-	18	.278	0	4	_	000	1	6		67	1	10		11	1.6	1	_	0	6		2	0	_	1	11		1.6
	18	.278	0	4	_		1	6	_	67	1	10		11	1.6	1		0	6		2	0		1	11		1.6
	10	.210								51		10			1.0			0	0		2						

NATE AUSTIN

#33 • NATE AUSTIN 6-11 • 230 • JR. • FORWARD

ALPINE, UTAH LONE PEAK HS

2013-14 SEASON HIGHS

2010	
PTS	12 at Stanford – 11/11/13
1st H	6 vs. Prairie View A&M – 12/11/13
2nd H	10, twice, last vs. North Texas - 12/3/13
REB	13, twice, last vs. North Texas - 12/3/13
AST	4 vs. Prairie View A&M – 12/11/13
STL	4 vs. Prairie View A&M – 12/11/13
BLK	3 vs. North Texas – 12/3/13
FGM	5 at Stanford – 11/11/13
FGA	7 at Stanford – 11/11/13
3PM	1, twice, last vs. Mt. St. Mary's - 11/15/13
3PA	2 at Stanford – 11/11/13
FTM	4 vs. North Texas – 12/3/13
FTA	5 vs. North Texas – 12/3/13

CAREER HIGHS

MISCELLANEOUS

Double-Figure Points

20-plus Points

Double-Figure Reb

Double-Doubles

3-plus Steals

3-plus Blocks

3-plus 3-point FG

Scoring Leader

Rebound Leader

Assist Leader

PTS	15 vs. Weber State – 12/07/11
REB	13, twice, last vs. North Texas - 12/3/13
AST	4, twice, last vs. PVAMU - 12/11/13
STL	4 vs. Prairie View A&M – 12/11/13
BLK	3, three times, last vs. UNT -12/3/13
FGM	7 vs. Weber State - 12/07/11
FGA	8 vs. Weber State - 12/07/11
3PM	1, 12 times, last vs. Mt. St. Mary's – 11/15/13
3PA	2, 12 times, last at Stanford – 11/11/13
FTM	5 vs. NAU – 12/27/12
FTA	6 vs. NAU – 12/27/12

Career

4 (4-0)

0 (0-0)

8 (3-5)

1 (1-0)

2 (1-1)

3 (2-1)

0 (0-0)

0 (0-0)

18 (13-5)

0 (0-0)

Last Time Out Scored 2 points and added 7 rebounds and 2 assists at Santa Clara

In 2013-14 • Junior

- Has totaled double-digit rebounds 6 times
- · Recorded first career double-double with 13 rebounds and 10 points against North Texas
- Pulled down a career-best 13 boards vs. Iowa State and added 6 points, 1 block and 2 steals
- Scored 12 points on 5 of 7 shooting and added 8 rebounds, 2 blocks and 1 steal at Stanford
- · Totaled 4 points and a career-high 12 rebounds along with 2 assists and 2 blocks vs. Colorado Mesa

In 2012-13 • Sophomore

- Was 17th in the WCC in rebounding, 13th in blocked shots, 9th in offensive rebounds
- Plaved in all 36 games and started 7, including the last 5-straight
- · Recorded 3-plus steals once and at least one block in 14 games Recorded double-figure rebounds once, against Baylor in the final game of the season
- Let the team in rebounding 4 times

- Posted season highs of 9 points (at Gonzaga, vs. Baylor), 11 rebounds (vs. Baylor), 4 assists (vs. Eastern New Mexico), 3 steals (at lowa State) and 3 blocks (twice)
- Averaged 3.6 points, 4.6 rebounds and 0.6 blocks, shot .477 from the field and .585 from the free throw line
- · Hit 14 of 22 from the field (.636) in the last 8 games of the season

· Career-high 15 points came on 7 of 8 shooting vs. Weber State • Hit 3-pointers in four-straight games (Northern Arizona, Oregon, Weber State, Utah)

blocks

In 2011-12 • Freshman

2013-14 SEASON - PPG: 3.8 RPG: 8.2 APG: 1.3 SPG: 0.8 BPG: 0.9 FG%: .545 3FG%: .500 FT%: .542

Tied for 10th in the WCC in offensive rebounds in league games

Played in every game this season and started 1 game • Posted season highs of 15 points, 10 rebounds, 3 assists and 2

Before BYU

- Helped Lone Peak to a 22-3 record as a senior · Earned first-team all-state honors as a senior
- Averaged 11.5 points while helping the Knights to a trip to the state title game in 2009
- Helped Lone Peak win the 2008 state title
- Played with fellow Cougars Tyler Haws and Josh Sharp at Lone Peak · Coached by Quincy Lewis
- Played for Salt Lake Metro club team directed by Dave Hammer and coached by Marty Haws
- At Las Vegas Spring Showcase scored 24 points and grabbed 22 rebounds in a gold bracket quarterfinal game

Personal

- Parents are Randy and Leslie Austin • Served a mission for The Church of Jesus Christ of Latter-day Saints
- in McAllen, Texas
- · Also recruited by Boise State and Utah State

2013-14 GAME	:-BY-GA	ME																						
Opponent	Date	GS	Min	FG	FGA	Pct	3FG	FGA	Pct	FT	FTA	Pct	Off	Def	TR	Avg	PF	FO	Α	TO	Blk	Stl	Pts	Avg
WEBER STATE	11/08/12	*	26	1	2	.500	0	0	.000	0	0	.000	1	7	8	8.0	4	0	2	0	1	0	2	2.0
at Stanford	11/11/13	*	26	5	7	.714	1	2	.500	1	2	.500	3	5	8	8.0	4	0	1	0	2	1	12	7.0
MOUNT ST. MARY'S	11/15/13	*	25	1	2	.500	1	1	1.000	2	2	1.000	3	6	9	8.3	3	0	3	2	1	1	5	6.3
COLORADO MESA	11/16/13	*	31	2	2	1.000	0	0	.000	0	2	.000	3	9	12	9.3	3	0	2	1	2	0	4	5.8
IOWA STATE	11/20/13	*	35	3	5	.600	0	1	.000	0	0	.000	5	8	13	10.0	4	0	0	2	1	2	6	5.8
vs. Texas	11/25/13	*	22	0	2	.000	0	0	.000	2	2	1.000	1	3	4	9.0	4	0	0	1	1	2	2	5.2
vs. Wichita State	11/26/13	*	29	0	1	.000	0	0	.000	0	0	.000	2	10	12	9.4	3	0	0	2	1	1	0	4.4
vs. Utah State	11/30/12	*	25	1	2	.500	0	0	.000	0	0	.000	2	1	3	8.6	0	0	1	1	0	1	2	4.1
NORTH TEXAS	12/03/13	*	29	3	6	.500	0	0	.000	4	5	.800	2	11	13	9.1	4	0	2	2	3	1	10	4.8
vs. UMass	12/07/13	*	19	0	0	.000	0	0	.000	0	0	.000	1	4	5	8.7	5	1	2	0	0	0	0	4.3
PRAIRIE VIEW A&M	12/11/13	*	28	3	5	.600	0	0	.000	2	2	1.000	2	9	11	8.9	1	0	4	0	0	4	8	4.6
at Utah	12/14/13	*	19	1	2	.500	0	0	.000	0	0	.000	2	1	3	8.4	4	0	0	1	2	1	2	4.4
at Oregon	12/21/13	*	30	1	4	.250	0	0	.000	2	4	.500	4	8	12	8.7	5	1	2	1	0	1	4	4.4
at Loyola Marymount	12/28/13	*	25	1	1	1.000	0	0	.000	0	0	.000	0	5	5	8.4	5	1	2	0	0	0	2	4.2
at Pepperdine	12/30/13	*	18	2	4	.500	0	0	.000	0	0	.000	3	2	5	8.2	5	1	0	1	1	0	4	4.2
SAN DIEGO	01/04/14	*	24	1	2	.500	0	0	.000	0	0	.000	1	6	7	8.1	3	0	2	0	0	1	2	4.1
PEPPERDINE	01/09/14	*	30	3	3	1.000	0	0	.000	0	2	.000	4	5	9	8.2	4	0	0	2	2	0	6	4.2
LOYOLA MARYMOUNT	01/11/14	*	30	1	3	.333	0	0	.000	0	1	.000	5	4	9	8.2	1	0	1	0	0	0	2	4.1
at San Francisco	01/16/14	*	30	0	1	.000	0	0	.000	0	1	.000	2	6	8	8.2	4	0	0	1	1	0	0	3.8
at Santa Clara	01/18/14	*	27	1	1	1.000	0	0	.000	0	1	.000	1	6	7	8.2	4	0	2	1	0	0	2	3.8
at Portland	01/23/14																							
at Gonzaga	01/25/14																							
PACIFIC	01/30/14																							
SAINT MARY'S	02/01/14																							
SANTA CLARA	02/06/14																							
SAN FRANCISCO	02/08/14																							
at Pacific	02/13/14																							
at Saint Mary's	02/15/14																							
GONZAGA	02/20/14																							
PORTLAND	02/22/14																							
at San Diego	03/01/14																							
Totals		20	528	30	55	.545	2	4	.500	13	24	.542	47	116	163	8.2	70	4	26	18	18	16	75	3.8

0 (0-0) CAREER STATISTICS (ALL GAMES)

13-14

2 (2-0)

0 (0-0)

6 (3-3)

1 (1-0)

1 (1-0)

1 (1-0)

0 (0-0)

0 (0-0)

11 (8-3)

						- /																			
Year	GP	GS	Min	Avg	FG	FGA	Pct	3FG	FGA	Pct	FT	FTA	Pct	Off	Def	TR	Avg	PF	FO	A	TO	Blk	Stl	Pts	Avg
2011-12	35	1	450	12.9	58	107	.542	7	23	.304	20	39	.513	53	79	132	3.8	95	6	19	20	15	9	143	4.1
2012-13	36	7	631	17.5	52	109	.477	3	15	.200	24	41	.585	77	88	165	4.6	92	5	20	21	23	21	131	3.6
2013-14	20	20	528	26.4	30	55	.545	2	4	.500	13	24	.542	47	116	163	8.2	70	4	26	18	18	16	75	3.8
TOTAL	91	28	1609	17.7	140	271	.517	12	42	.286	57	104	.548	177	283	460	5.1	257	15	65	59	56	46	349	3.8

CAREE	R STA	TIST	ICS (C	ONF	EREN	ICE G	AME	S)																	
Year	GP	GS	Min	Avg	FG	FGA	Pct	3FG	FGA	Pct	FT	FTA	Pct	Off	Def	TR	Avg	PF	FO	А	TO	Blk	Stl	Pts	Avg
2011-12	16	1	230	14.4	28	52	.538	2	10	.200	12	22	.545	33	36	69	4.3	48	4	9	8	5	5	70	4.4
2012-13	16	0	281	17.6	20	39	.513	1	8	.125	7	15	.467	29	39	68	4.3	41	2	8	9	10	9	48	3.0
2013-14	7	7	184	26.3	9	15	.600	0	0	.000	0	5	.000	16	34	50	7.1	26	2	7	5	4	1	18	2.6
TOTAL	39	8	695	17.8	57	106	.538	3	18	.167	19	42	.452	78	109	187	4.8	115	8	24	22	19	15	136	3.5
20 #BYUh	oops																								

GTON

BYU BASKET	BALL																					UK	ΕW	ORI	HIN	IGT
#41 • LUKE \	VORTHI	NGTON	2013-14 SEAS	ON — F	PG	: 0.9	RP	G: ().7 A	PG:	0.2	SPO	G: 0	.0 E	PG:	0.0	FG	%:.	375	3F	G%	: .00	0 F	Т%	.25	60
6-10 • 245 • 1			Last Time Out												ived a											
0	-		 Did not play at Sar 	nta Clara											uited k						1					
115	-		In 2013-14 • Freshr	man											ained r Soc		PA ab	ove 4	4.0 ar	nd wa	as a i	mem	ber o	t the	Natio	onal
10			Totaled 2 points a	nd 2 reboi			st No	orth T	exas					10110	1 000	loty										
			 Scored 4 points vs Scored 2 points ar 				duo	W/ok	oor Ctr	**				poror	al nts are			1 Krio	W/or	thing						
N Co	10%	7	 Scored 2 points ar 	iu grabbe	u i re	abour	iu vs.	. vvei	Uer Sta	ale					ns are						.011					
	1.5	<u>N</u>	Before BYU										• ,	Also i	recruit	ted b	y Butl	er, P	rince	ton, F			idsor	n, Yal	e, De	Pau
	1000	R.	 Played for Kevin N Ranked the No. 7 							etato	of		I	Lehig	h, Bu	cknel	I, Uta	h Sta	ate ar	nd Sa	int Lo	ouis				
		0	Wisconsin and No									N.														
10			com		•																					
		7	 One of seven Wisc America Game 	consin play	/ers r	nomin	ated	tor th	ne McE	Jonal	d's A	NI-														
			 As a senior was a 	team capt	tain a	nd av	erage	ed 13	3.6 poi	nts a	nd 10	0.0														
	1		rebounds per gam		-1 -1 -	. – .																				
MEQU	ON, WIS		 Led Homestead to Named Wisconsin 																							
	STEAD H		Honorable Mentior	n								Juio														
2013-14 SEAS		ня	Named third-team Septing	All-Area b	by the	e Milw	auke	e Wis	sconsii	n Jou	rnal															
TS 4 vs. Mount S			 Sentinel Named first-team . 	All-North S	Shore	Conf	erend	ce																		
st H 2.3 times, last	,		 As a junior, averag 	ed 12 poi	nts, 9) rebo	unds	and																		
nd H 2, 4 times, las			 Led Homestead to Named first-team J 						10-3 in	leag	ue pl	lay														
REB 2 vs. North Tex		/ 1 1/ 1 4	 Played for Wiscons 						ov Dua	ne "lł	ke" W	Vilson														
AST 1 vs. Mount S		/15/13	 Played football at I 	Homestea	d, wa	as a te																				
STL —			team to the 2012	Wisconsin	state	e title																				
BLK —			2013-14 GAME																							
GM 2 vs. Mount S	t. Mary's – 11	/15/13	Opponent WEBER STATE	Date 11/08/12	GS	Min 10	FG 1	FGA 2	Pct .500	3FG 0	FGA 0	Pct .000	FT 0	FTA 0	Pct .000	0ff 1	Def 0	TR 1	Avg 1.0	PF 1	F0 0	A 0	T0 1	Blk 0	Stl 0	Pts 2
GA 5 vs. Mount S	t. Mary's – 11	/15/13	at Stanford	11/11/13		11	0	0	.000	0	0	.000	0	1	.000	0	0	0	0.5	3	0	0	0	0	0	0
BPM —			MOUNT ST. MARY'S	11/15/13		7	2	5	.400	0	0	.000	0	2	.000		1	1	0.7	0	0	1	2	0	0	4
BPA —			COLORADO MESA	11/16/13		7	1	1	1.000		0	.000	0	2	.000		0	0	0.5	3	0	0	0	0	0	2
TM 2 vs. LMU – 1	/11/14		IOWA STATE	11/20/13		3	0	1	.000	0	0	.000	0	0	.000	-	0	0	0.4	0	0	0	0	0	0	0
TA 2, 3 times, las	st vs. LMU – 1	/11/14	vs. Texas vs. Wichita State	11/25/13 11/26/13		5	0	2	.000	0	0	.000	0	0	.000	0	1	1	0.5	2	0	0	0	0	0	0
MISCELLANE			vs. Utah State	11/30/12	DNP								1.0			10			0.0		5			5	5	5
	13-14	Career	NORTH TEXAS	12/03/13		6	1	2	.500	0	0	.000	0	1	.000	0	2	2	0.8	0	0	0	0	0	0	2
Oouble-Figure Points	0 (0-0)	0 (0-0)	vs. UMass	12/07/13		7	0	0	.000	0	0	.000	0	0	.000	0	0	0	0.7	2	0	0	1	0	0	0
O-plus Points	0 (0-0)	0 (0-0)	PRAIRIE VIEW A&M at Utah	12/11/13 12/14/13		9 3	1	1	1.000	0	0	.000	0	0	.000. 000.		0	1	0.7	1	0	1	0	0	0	2
ouble-Figure Reb	0 (0-0)	0 (0-0)	at Oregon	12/14/13	DNP	5		0	.000	0	0	.000	0	0	.000	0	0	0	0.0		U	0	U	U	U	U
ouble-Figure Reb	0 (0-0)	0 (0-0)	at Loyola Marymount	12/28/13		4	0	0	.000	0	0	.000	0	0	.000	0	1	1	0.7	1	0	0	0	0	0	0
B-plus Steals	0 (0-0)	0 (0-0)	at Pepperdine	12/30/13		6	0	0	.000	0	0	.000	0	0	.000		0	0	0.6	1	0	0	0	0	0	0
3-plus Steals 3-plus Blocks	0 (0-0)	0 (0-0)	SAN DIEGO	01/04/14		9	0	2	.000	0	0	.000	-	0	.000	-	0	1	0.6	5	1	1	0	0	0	0
-plus 3-point FG	0 (0-0)	0 (0-0)	PEPPERDINE LOYOLA MARYMOUNT	01/09/14		11	0	0	.000		0	.000			1.000	1	1	1	0.7	1	0	0	2	0	0	0
Scoring Leader	0 (0-0)	0 (0-0)	at San Francisco	01/16/14	DNP	,			.000	0	5		1 4	1 4	1.000	10			0.1	'	5		5	5	5	-
Rebound Leader	0 (0-0)	0 (0-0)	at Santa Clara	01/18/14			1	T					T	r T		T		T		I		I				
Assist Leader	0 (0-0)	0 (0-0)	at Portland	01/23/14																						
CONTENTION	0 (0 0)	0 (0 0)	at Gonzaga PACIFIC	01/25/14 01/30/14										-		-										
			SAINT MARY'S	01/30/14																						
			SANTA CLARA	02/06/14																						
			SAN FRANCISCO	02/08/14																						
			at Pacific	02/13/14																						
			at Saint Mary's GONZAGA	02/15/14																						
			PORTLAND	02/20/14 02/22/14									-	-		-	-		-							

CAREER STATISTICS (ALL GAMES) Avg Year GP GS Min FG FGA Pct 3FG FGA Pct FT FTA Pct Off Def TR Avg PF FO А ТО Blk Stl Pts 2013-14 16 0 109 6.8 6 16 .375 0 0 .000 2 8 .250 4 7 11 0.7 24 1 3 7 0 0 14 0.9 TOTAL 16 0 109 6.8 6 16 .375 0 0 .000 2 8 .250 4 7 11 0.7 24 1 3 7 0 0 14 **CAREER STATISTICS (CONFERENCE GAMES)** GP Year GS Min Avg FG FGA Pct 3FG FGA Pct FTA Pct Off Def TR PF FO TO Blk Stl FT Avg А Pts 5 37 7.4 2 .000 0 .000 2 2 2 2 4 0.8 9 1 2 0 2 2013-14 0 0 0 1.000 1 0 TOTAL 5 0 7.4 0 2 0 0 .000 2 2 1.000 2 2 4 0.8 9 2 0 0 2 37 .000 1 1

0 109 6 16 .375 0 0 .000 2 8 .250 4 7 11 0.7 24 1 3 7 0 0 14 0.9

03/01/14

at San Diego

Totals

Avg

0.9

Avg 0.4

0.4

GRAHAM PINGREE

#45 • GRAHAM PINGR 6-8 • 235 • FR. • FORWAR

GREENWOOD VILLAGE, COLO. CHERRY CREEK HS

2013-14 SEASON HIGHS

PTS	—
1st H	—
2nd H	—
REB	1 vs. Mount St. Mary's - 11/15/13
AST	—
STL	—
BLK	—
FGM	—
FGA	—
3PM	—
3PA	_
FTM	—
FTA	-

MISCELLANE	OUS	
	13-14	Career
Double-Figure Points	0 (0-0)	0 (0-0)
20-plus Points	0 (0-0)	0 (0-0)
Double-Figure Reb	0 (0-0)	0 (0-0)
Double-Doubles	0 (0-0)	0 (0-0)
3-plus Steals	0 (0-0)	0 (0-0)
3-plus Blocks	0 (0-0)	0 (0-0)
3-plus 3-point FG	0 (0-0)	0 (0-0)
Scoring Leader	0 (0-0)	0 (0-0)
Rebound Leader	0 (0-0)	0 (0-0)
Assist Leader	0 (0-0)	0 (0-0)

CAREER STATISTICS

CAREER STATISTICS GΡ

Year 2013-14

TOTAL

Year

2013-14

TOTAL

		1
REE	2013-14 SEASON - PPG: 0.0 RPG: 0.2 APG: 0.0 SPG: 0.0 BPG: 0.0 FG%: .000 3FG%: .000 FT%: .000	
RD	Last Time Out	
	Did not play at Santa Clara	
	In 2013-14 • Freshman	
	Grabbed one rebound in first career action vs. Mount St. Mary's	

· Grabbed two rebounds in an exhibition vs. Colorado College

Before BYU

- Averaged 11.5 points, 5.5 rebounds and 1.2 assists as a senior at Cherry Creek High School playing for Mike Brookhart
- Shot .557 from the field and .838 from the free throw line as a senior
- Led Cherry Creek to a 14-12 record and a spot in the state playoffs
- Named second-team all-conference as a senior
- Earned academic all-state honors as a junior and senior
 Played AAU ball for BCC for Jason Wilkins and the Elevation for Drew Peterson

Personal

- Parents are Tim and LouAnn Pingree
- Has three siblings
- Planning to serve a mission for The Church of Jesus Christ of Latterday Saints in May 2014

				_																											
				_ 0	013-14		/E_B\		ME																						
					ponent					Min	EG	EGΔ	Pct	3EG	FGΔ	Pct	FT	FTΔ	Pct	∩ff	Def	TR	Avg	PF	FO	А	TO	Blk	Stl	Pts	Δνα
					EBER STA	TE)8/12		IVIIII	lin	TUA	1.01	1010	TIUA	161	11	TIA	101	UII	Dei	III	Avy	11	10	~	10	DIK	Ju	110	Avy
					Stanford			1/13																					_	_	
					OUNT ST.	MARVIS		5/13		3	0	0	.000	0	0	.000	0	0	.000	0	1	1	1.0	1	0	0	0	0	0	0	0.0
					OLORADO			6/13		1	0	0	.000	0	0	.000	0	0	.000	0	0	0	0.5	0	0	0	0	0	0	0	0.0
					WA STAT	-		20/12	סואר		0	0	.000	0		.000	0	0	000]	0	0	0	0.5	0	0	0		0		0	0.0
					. Texas	L		25/13																							
					. Wichita S	Stato		26/12						_				_													
					. Utah Sta		-	30/12																							
LANE	ous				ORTH TEX)3/13	JINP	1	0	0	.000	0	0	.000	0	0	.000	0	0	0	0.3	0	0	0	0	0	0	0	0.0
	13-1	14	Career		UMass	AS			סואר	1	0	0	.000	0		.000	0	0	.000	0	0	0	0.3	0	U	0	0	0			0.0
re Points	0 (0-	.0)	0 (0-0)					07/13	JINP	0			000			000	0	0	000		0	0		4		0	0				0.0
	(,	. ,	\neg	RAIRIE VIE	W A&W		1/13		2	0	0	.000	0	0	.000	0	0	.000	0	0	0	0.3	1	0	0	0	0	0	0	0.0
nts	0 (0-	,	0 (0-0)		Utah			4/13										_													
re Reb	0 (0-	-0)	0 (0-0)		Oregon			21/13																							
oles	0 (0-	-0)	0 (0-0)		Loyola M			28/13																							
s	0 (0-	,	0 (0-0)		Pepperdir	ne		30/13																							
			. ,		AN DIEGO)4/14																							
(S	0 (0-	,	0 (0-0)		PPERDIN			09/14	DNP																						
int FG	0 (0-	·0)	0 (0-0)		oyola Ma			1/14		0	0	0	.000	0	0	.000	0	0	.000	0	0	0	0.2	0	0	0	0	0	0	0	0.0
der	0 (0-	-0)	0 (0-0)		San Fran			6/14	DNP																						
ader	0 (0-	-0)	0 (0-0)		Santa Cla	ara		8/14																							
er	0 (0-	,	0 (0-0)		Portland			23/14																							
1	0 (0-	.0)	0 (0-0)		Gonzaga			25/14																							
					ACIFIC			30/14																							
					aint mar)1/14																							
					ANTA CLA			06/14																							
				SA	AN FRANC	ISCO)8/14																							
					Pacific			3/14																							
				at	Saint Mar	ry's	02/	15/14																							
					ONZAGA			20/14																							
				P	ORTLAND		02/2	22/14																							
				at	San Dieg	0	03/0)1/14																							
				To	otals				0	7	0	0	.000	0	0	.000	0	0	.000	0	1	1	0.2	2	0	0	0	0	0	0	0.0
R STAT	IST	CS (S)																										
GP	GS	Min	Avg	FG	FGA	Pct	3FG	FGA		ct	FT	FT	N I	Pct	Off	Def	: -	TR	Avg	PF	-	FO	A		ТО	BI	/	Stl	Pts		Avg
-		7	<u> </u>	-	-			0	-	_		-				-	_		<u> </u>	2	_	-	-			0	_	0	0		
5	0		1.4	0	0	.000	0	-	-	00	0	0		000	0	1	_	1	0.2			0	0		0	÷	_	-	-		0.0
5	0	7	1.4	0	0	.000	0	0	0.	00	0	0) .(000	0	1		1	0.2	2		0	0		0	0		0	0		0.0
R STAT	FISTI	CS (CONE	ERE	NCE G	AME	S)																								
GP	GS	Min	Avg	FG	FGA	Pct	3FG	FGA	P	ct	FT	FT	A	Pct	Off	Det	F -	TR	Avg	PF	=	FO	A		TO	BI	ĸ	Stl	Pts	3 /	Avg
1	0	0	0.0	0	0	.000	0	0	-	00	0	0		000	0	0	_	0	0.0	0	_	0	0	_	0	0		0	0		0.0
1	0	0	0.0	0	0	.000	0	0		00	0	0		000	0	0		0	0.0	0		0	0		0	0		0	0	-	0.0
	-	-		-	-		-	-			-	1										-			-			-			

5 players scored in double figures 1/16/14 at San Francisco, Collinsworth 19, Halford 18, Carlino 17, Haws 15, Mika 11

6 players scored in double figures 1/18/14 at Santa Clara, Collinsworth 18, Haws 16, Winder 16, Carlino 15, Mika 10, Halford 10

No players scored in double figures 2/21/05 at Air Force, 39-70 L

One player recorded a double-double 1/09/14 vs. Pepperdine Kyle Collinsworth, 15 points, 10 rebounds

Two players recorded a double-double 12/03/13 vs. North Texas Matt Carlino, 11 assists, 10 rebounds Nate Austin, 13 rebounds, 10 points Eric Mika, 17 points, 11 rebounds

Two double-digit rebounders 12/21/13 at Oregon Austin and Carlino - 12 and 11 rebounds

Six players had 5 or more rebounds 1/1/11 vs. Fresno Pacific, C. Collinsworth-8, Rogers-5, Emery-5, Hartsock-5, Abouo-5, Davies-5

Five players had 6 or more rebounds 11/20/10 vs. Chicago State, Abouo-8, K. Collinsworth-7, Rogers-7, Anderson-6, C. Collinsworth-6, Davies-6

Four players had 9 or more rebounds 12/30/06 vs. Seton Hall, Cummard-12, Plaisted-9 Young-9, Ainge-9

Two players fouled out 12/30/13 at Pepperdine Nate Austin, Eric Mika

 Three or more players fouled out

 1/3/09
 vs. Wake Forest

 Chris Miles, Gavin MacGregor, Charles Abouo

A BYU player received a technical foul 12/30/13 at Pepperdine, Eric Mika

An opponent player received a technical foul 12/7/13 at UMass, Chaz Williams

BYU coach received a technical foul 11/26/13 vs. Wichita State, Dave Rose

An opponent Coach received a technical foul 1/19/13 vs. San Diego, Bill Grier

A BYU player ejected from a game 12/14/13 at Utah, Eric Mika (flagrant 2 foul)

An opponent player ejected from a game 11/20/13 vs. Iowa State, DeAndre Kane (flagrant 2 foul)

A coach ejected from the game 11/30/05 vs. Lamar (at Delta Center) Lamar coach Billy Tubbs (2 technical fouls)

AT LEAST two players scored 20+ points 1/11/14 vs. LMU, Haws 31, Collinsworth 20

Three players scored 20+ points3/19/13vs. Washington, Haws 37, Davies 22, Carlino 20

Four players scored 20+ points 1/13/79 vs. UNM, D. Ainge-27, Scott Runia-25, Devin Durrant-20, Alan Taylor-20

Two players scored 25+ points 3/18/10 vs. Florida-NCAA 1st Round Jimmer Fredette 37, Michael Loyd, Jr. 26

A player scored 30+ points 1/11/14 vs. LMU, Tyler Haws, 31

A player attempted 20 or more field goals 1/09/14 vs. Pepperdine, Tyler Haws, 23

A player with 5 or more steals 12/30/13 at Pepperdine, Kyle Collinsworth, 5

A player had double-digit assists 12/03/13 vs. North Texas, Matt Carlino, 11

A player made double-digit free throws 1/16/14 at San Francisco, Skyler Halford (11-12)

A player shot 100% at the free throw line (min. 8 atts)1/09/14vs. Pepperdine, Tyler Haws (9-9)

A player shot 100% from the floor (min. 5 atts) 1/7/12 vs. San Francisco, Brock Zylstra (8-8)

A player shot 100% on threes (min. 3 atts) 12/11/13 vs. Prairie View A&M, Anson Winder (3-3)

Did not make a three 11/22/96 vs. CS Fullerton (0-9)

Last time opponent did not make a three 2/2/08 at Wyoming (0-15)

BYU had six or fewer turnovers 1/10/13 vs. Pepperdine, 6 BYU committed 25-plus turnovers 12/15/07 vs. Pepperdine, 86-67 W (29)

BYU committed 11 or less team fouls in a game 1/21/12 at Pepperdine, 11

BYU scored 90 points 1/18/14 at Santa Clara, 91-81 W

BYU scored 100 points 12/11/13 vs. Prairie View A&M, 100-52 W

BYU scored 110 points 11/15/13 vs. Mount St. Mary's, 108-76 W

BYU scored less than 50 points in a game 1/15/08 at UNLV 41-70 L

Held opponent to less than 50 points in a game 12/10/11 $\,$ at Utah 61-42 W $\,$

BYU scored less than 40 points in a game 2/21/05 at Air Force 39-70 L

Held opponent to less than 40 points in a game 11/23/10 $\,$ vs. Mississippi Valley State $\,$ 83-36 W $\,$

Shot 60% from the field 1/18/14 at Santa Clara (.615) 32-52

Opponent shot 60% from the field 12/22/05 at Utah State (.600) 36-60

Shot 70% from the field in a half 3/6/10 at TCU (.720) 18-25

Did not miss a 2-point FG attempt in a half 2/23/04 vs. Air Force, 13-13 inside the arc, (14-17, .824 overall)

Shot less than 30% from the field 2/21/05 at Air Force, (.280), 14-50

Shot 100% from the free throw line 11/26/11 vs. Wisconsin (11-11)

Shot 90% from the free throw line (at least 10 attempts) 3/19/13 vs. Washington, (.913), 21-23

Shot less than 50% from the free throw line 11/20/08 vs. North Florida, (.400), 4-10

Shot 60% on 3-pointers 1/18/14 at Santa Clara (.636), 7-11

Shot 70% on 3-pointers 12/11/13 vs. Prairie View A&M (.714), 10-14

Opponent scored less than 20 points in the 1st half 12/10/11 at Utah, 17 (25-17, 61-42 W)

Opponent scored less than 20 points in the 2nd half 1/10/13 vs. Pepperdine, 16 (46-16, 76-51 W)

BYU scored less than 20 points in the 1st half 2/21/05 at Air Force, 13 (BYU trailed 13-37)

BYU scored less than 20 points in the 2nd half 1/15/00 vs. Utah, 19

Opponent scored 50 or more points in a half 12/07/13 at UMass, 53 (2nd half)

BYU scored 50 or more points in the first half 11/15/13 vs. Mount St. Mary's, 54

BYU scored 50 or more points in the second half 1/11/14 vs. LMU, 54

BYU scored 60 or more points in the first half 11/20/10 vs. Chicago State, 60

BYU scored 60 or more points in the second half 12/22/09 vs. Nevada, 64

Won by 50 or more points (largest margin ever)12/22/06vs. W. Oregon (62) 102-40

Won by 50 or more points 11/23/10 vs. Mississippi Valley State (50) 86-36

Won by 40 or more points 12/11/13 vs. Prairie View A&M (48) 100-52

Won by 30 or more points 1/04/14 vs. San Diego (34) 87-53

Won by 25 or more points 11/15/13 vs. Mount St. Mary's (32) 108-76

Lost by 35-plus points 11/22/04 vs. North Carolina (36) 86-50

Lost by 30-plus points 2/21/05 at Air Force (31) 39-70

Lost by 25-plus points 1/15/08 at UNLV (29) 70-41

Played an overtime game 12/21/13 at Oregon, 100-96 L (OT) Won in single overtime2/26/08at New Mexico, 70-69

Lost in overtime 12/21/13 at Oregon, 96-100 (OT)

Played a double OT game 11/26/10 vs. South Florida, 77-75 (2OT)

Played a triple OT game 2/28/98 at UTEP 76-75 W (3OT)

Won 15-straight games 2009-10 (15)

Won 10-straight games 2010-11 (10)

Lost 3-straight games 2013-14 @ Utah, @ Oregon, @ LMU

Lost 4-straight games 2013-14 @ Utah, @ Oregon, @ LMU, @ Pepperdine

Lost 5-straight games 2004-05 @ UNM, @ AFA, @ Utah, UNLV, vs. UNM (at MWC)

Lost 9-straight games

Lost 10-straight games 1996-97 (21) - school record

Played an NCAA tournament game 3/15/12 vs. Marquette-NCAA 2nd Round, 68-88

Won an NCAA Tournament game 3/13/12 vs. Iona-NCAA 1st Round, 78-72

 Won two
 NCAA
 Tournament games

 1980-81
 Princeton 60-51, UCLA 78-55, Notre Dame 51-50, then lost to Virginia 60-74

 2010-11
 Wofford 74-66, Gonzaga 89-67

 Won three
 NCAA Tournament games

 1980-81
 Princeton 60-51, UCLA 78-55, Notre Dame

 51-50, then lost to Virginia 60-74

Played in the NIT 4/2/13 vs. Baylor, 76-70 L

Won an NIT game 3/27/13 at Southern Miss 79-62 W

Won two NIT games 2012-13 Washington, 90-79, Mercer 90-79, Southern Miss 79-62

Won three NIT games 2012-13 Advanced to NIT semifinals 1965-66 NIT CHAMPIONS 1950-51 NIT CHAMPIONS

Won a conference tournament 2000-01

Won a regular season conference title 2010-11

Won a conference regular season outright 2007-08

Defeated a ranked team 2/2/12 vs. Gonzaga (24/RV), 83-73

Defeated a ranked team at home 2/2/12 vs. Gonzaga (24/RV), 83-73

Defeated a ranked team on the road 2/26/11 at SDSU (6/4), 80-67

Was ranked in the top 25 AP Poll 3/14/11 Ranked 10th

Was ranked in the top 25 Coaches Poll 3/29/11 Ranked 13th

Finished season ranked in the top 25 polls 2010-11 10th (AP), 13th (Coaches)

23 #BYUhoops

Weber State 72 • 0-1

Official Basketball Box Score -- Game Totals -- Final Statistics Weber State vs BYU 11/08/13 7:05pm at Provo, Utah, Marriott Center

			Total	3-Ptr		Reb	oun	ıds							
##	Player		FG-FGA	FG-FGA	FT-FTA	Off	Def	Tot	PF	TP	Α	то	Blk	Stl	Min
05	RICHARDSON, Jordan	*	0-4	0-4	0-0	0	1	1	1	0	3	1	0	0	28
15	BERRY, Davion	*	8-16	3-6	4-5	0	5	5	1	23	2	2	0	0	34
21	BOLOMBOY, Joel	*	4-12	0-0	3-6	6	7	13	3	11	0	1	2	0	34
30	SENGLIN, Jeremy	*	4-11	3-5	3-4	1	5	6	3	14	2	2	0	1	35
44	TRESNAK, Kyle	*	10-16	0-0	4-4	1	5	6	3	24	1	3	1	0	33
23	GITTENS, Richaud		0-1	0-0	0-2	1	1	2	2	0	1	1	0	1	10
32	WILLIAMS, Royce		0-3	0-2	0-0	0	1	1	1	0	0	0	2	0	12
35	HILL, Kyndahl		0-3	0-1	0-0	0	1	1	3	0	0	0	2	1	14
	Team					1	4	5							
	Totals		26-66	6-18	14-21	10	30	40	17	72	9	10	7	3	200
3FC	6 % 1st Half: 13-32 40.6% 6 % 1st Half: 2-7 28.6% 7 % 1st Half: 5-6 83.3%	2nc		-34 38.2 11 36.4 15 60.0	% Gan	ne: 2 ne: (ne: 1	5-18	33	.4% .3% .7%						Deadball Lebounds 4

BYU 81 • 1-0

BY	081 • 1-0														
			Total	3-Ptr		Reb	oun	ds							
##	Player		FG-FGA	FG-FGA	FT-FTA	Off	Def	Tot	PF	TP	Α	то	Blk	Stl	Min
00	MIKA, Eric	*	3-6	0-0	1-2	1	4	5	4	7	2	0	3	0	24
02	CARLINO, Matt	*	10-22	1-4	1-1	3	3	6	0	22	6	2	0	2	36
03	HAWS, Tyler	*	9-21	1-2	9-12	4	9	13	2	28	1	1	0	0	36
05	COLLINSWORTH, Kyle	*	4-9	0-0	3-4	2	8	10	3	11	6	2	1	1	37
33	AUSTIN, Nate	*	1-2	0-0	0-0	1	7	8	4	2	2	0	1	0	26
12	SHARP, Josh		0-1	0-0	0-0	1	1	2	0	0	0	0	0	0	4
20	WINDER, Anson		2-5	1-2	0-0	0	0	0	1	5	1	0	0	1	17
23	HALFORD, Skyler		1-2	0-1	0-0	0	0	0	2	2	0	0	0	0	5
24	BARTLEY IV, Frank		1-2	0-0	0-1	0	0	0	3	2	0	1	0	0	5
41	WORTHINGTON, Luke		1-2	0-0	0-0	1	0	1	1	2	0	1	0	0	10
	Team					0	1	1							
	Totals		32-72	3-9	14-20	13	33	46	20	81	18	7	5	4	200
3FG FT	i % 1st Half: 17-40 42.5% i % 1st Half: 3-5 60.0% i % 1st Half: 7-10 70.0%	2nc 2nc	half: 7	-4 0.0 -10 70.0	0% Gan	ne: 3 ne: ne: 1	3-9	33	.4% .3% .0%						Deadball Lebounds 3
	ials: Mark Cook, Michael Rapp														

Technical fouls: Weber State-BOLOMBOY, Joel. BYU-None. Attendance: 15696

Score by periods	1st	2nd	Total		In	Off	2nd	Fast	
Weber State	33	39	72	Points	Paint	T/O	Chance	Break	
BYU	44	37	81	WSU BYU	36 40	12	8 12	10	0
Last FG - WSU 2nd-01:09, BYU 2nd Largest lead - WSU None, BYU by 2							- 1 time. iged - 0 ti		

Official Basketball Box Score -- Game Totals -- Final Statistics BYU vs Stanford 11/11/13 8 p.m. at Stanford, CA

BYU 112 • 2-0

BYU 112 • 2-0 Total 3-Ptr Rebounds															
			Total	3-Ptr		Ret	ooun	ds							
##	Player		FG-FGA	FG-FGA	FT-FTA	Off	Def	Tot	PF	TP	Α	то	Blk	Stl	Min
00	MIKA, Eric	f	4-8	0-0	4-7	2	2	4	3	12	2	0	0	0	26
33	AUSTIN, Nate	f	5-7	1-2	1-2	3	5	8	4	12	1	0	2	1	26
02	CARLINO, Matt	g	8-16	1-4	9-12	2	3	5	3	26	3	7	0	0	22
03	HAWS, Tyler	g	10-18	2-3	9-13	1	7	8	2	31	3	1	0	3	35
05	COLLINSWORTH, Kyle	g	4-11	1-1	5-8	2	5	7	4	14	9	3	1	3	36
12	SHARP, Josh		1-1	0-0	0-0	1	0	1	1	2	0	0	0	0	4
20	WINDER, Anson		4-5	2-3	0-0	0	2	2	4	10	5	0	0	0	21
23	HALFORD, Skyler		1-2	0-0	0-0	0	1	1	0	2	0	0	0	0	8
24	BARTLEY IV, Frank		1-3	1-2	0-0	1	0	1	0	3	0	0	0	1	11
41	WORTHINGTON, Luke		0-0	0-0	0-1	0	0	0	3	0	0	0	0	0	11
	Team					2	0	2							
	Totals		38-71	8-15	28-43	14	25	39	24	112	23	11	3	8	200
	6 % 1st Half: 22-41 53.7%	2	dhalf: 16		20/ Car	ne: 3	0 71	E 2	E0/						Deadball
	6 % 1st Half: 5-9 55.6%			3-30 53.3 3-6 50.0		ne: 3									ebound:
	6 % 1st Half: 5-11 45.5%		d half: 23			ne: 2									12,1
Sta	anford 103 • 1-1														
			Total	3-Ptr		Ret	ooun	ds							
##	Player		FG-FGA	FG-FGA	FT-FTA	Off	Def	Tot	PF	TP	Α	то	Blk	Stl	Min
24	Huestis, Josh	f	3-12	0-4	1-2	4	5	9	3	7	2	1	2	0	32
33	Powell, Dwight	f	10-15	1-1	7-10	4	3	7	4	28	3	5	0	3	39
04	Nastic, Stefan	с	1-3	0-0	2-2	0	2	2	2	4	0	1	0	1	12
05	Randle, Chasson	q	12-23	2-7	7-9	2	5	7	4	33	2	3	1	1	38
21	Brown, Anthony	g	4-11	2-6	6-7	2	3	5	4	16	2	4	0	0	33
02	Bright, Aaron		0-5	0-4	3-4	0	0	0	2	3	3	0	0	0	18
10	Lemons, Robbie		0-0	0-0	0-0	0	0	0	1	0	0	0	0	0	5
30	Verhoeven, Grant		0-0	0-0	0-0	0	1	1	3	0	0	0	0	0	6
40	Gage, John		4-5	4-5	0-0	2	1	3	5	12	2	2	1	0	17
	Team					3	2	5							
	Totals		34-74	9-27	26-34	17	22	39	28	103	14	16	4	5	200
						· .									
	6 % 1st Half: 15-36 41.7% 6 % 1st Half: 2-11 18.2%		d half: 19 d half: 7	-38 50.0 -16 43.8		ne: 3 ne: 1			.9%						Deadball ebound
	6 % 1st Half: 2-11 18.2%		d half: 12			ne: 2									5
									2.3						
	ials: Ken Ditty, David Hall, I														
	nnical fouls: BYU-None. Stan ndance: 5994	tord-I	None.												
ALLE	iluance: 5994														
Sco	ore by periods	1st	2nd T	otal					In	0		2nd		ast	
BYL		54	58 1	12			Point	ts	Pain				e Br		Bench
	nford	46	57 1	03			BYU	u.	28 34	2		14 17		2	17 15
							JIAI		54	1	-	1/		2	13
	FG - BYU 2nd-02:11, STAN 2nd									Score t					
.arg	est lead - BYU by 19 2nd-06:30	, STAI	N by 3 1st-	18:05.					L	ead ch	nange	d - 1	time.		

Official Basketball Box Score -- Game Totals -- Final Statistics Colorado Mesa vs BYU 11/16/13 7:30 pm at Provo, Utah, Marriott Center

Colorado	Mesa	60	. 0-3	0-0

			Total	3-Ptr											
##	Player		FG-FGA	FG-FGA	FT-FTA	Off	Def	Tot	PF	TP	Α	то	Blk	Stl	Min
04	Landon Vermeer	*	6-13	5-8	6-6	2	0	2	3	23	2	2	0	0	32
13	Jon Orr	*	2-5	2-5	3-8	0	5	5	3	9	0	1	2	0	27
23	Ryan Stephan	*	1-6	0-1	2-4	2	3	5	5	4	0	4	0	0	16
31	Joe Kiely	*	0-5	0-1	0-0	0	6	6	2	0	7	2	0	1	31
32	Mike Melillo	*	3-6	1-2	0-2	0	3	3	3	7	0	0	0	0	23
00	Kane Gunther		0-1	0-1	0-0	0	1	1	0	0	0	0	0	0	3
15	Clay Kame		0-1	0-0	3-4	0	3	3	3	3	3	3	0	3	17
20	Jerry Duckworth		4-7	1-4	3-3	1	2	3	5	12	0	5	0	0	14
21	Carlos Perez		0-3	0-0	0-0	0	2	2	2	0	0	1	0	0	18
22	Daniel Estes		0-0	0-0	0-0	0	0	0	1	0	1	2	0	0	8
24	Mac Alexander		0-0	0-0	0-0	0	0	0	0	0	0	0	0	0	2
33	Nate Hawley		0-1	0-1	0-0	0	0	0	0	0	0	0	0	0	1
35	Jake Ames		0-0	0-0	0-0	0	0	0	0	0	0	0	0	0	1
42	Taylor Shaffer		0-0	0-0	0-0	0	0	0	0	0	0	0	0	0	1
50	Trevor VanTassel		1-1	0-0	0-0	0	0	0	1	2	0	0	0	0	6
	Team					1	3	4							
	Totals		17-49	9-23	17-27	6	28	34	28	60	13	20	2	4	200
FG % 1st Half: 10-22 45.5% 2nd half: 7-27 25.9% Game: 17-49 34.7% Deadbal 3FG % 1st Half: 5-10 50.0% 2nd half: 4-13 30.8% Game: 9-23 39.1% Rebound FT % 1st Half: 3-5.3% 2nd half: 14-19 73.7% Game: 17-27 63.0% 4															

BYU 84 • 4-0, 0-0

21 25

26 19

7 3

			Total	3-Ptr		Rebounds									
##	Player		FG-FGA	FG-FGA	FT-FTA	Off	Def	Tot	PF	TP	Α	то	Blk	Stl	Min
00	MIKA, Eric	*	3-5	0-0	5-7	2	1	3	4	11	0	0	0	2	19
02	CARLINO, Matt	*	5-17	0-6	6-8	1	4	5	0	16	3	2	1	2	32
05	COLLINSWORTH, Kyle	*	5-11	1-3	4-7	2	4	6	2	15	6	1	0	4	33
20	WINDER, Anson	*	4-14	0-7	6-6	1	4	5	2	14	1	0	0	1	27
33	AUSTIN, Nate	*	2-2	0-0	0-2	3	9	12	3	4	2	1	2	0	31
12	SHARP, Josh		0-0	0-0	0-0	0	4	4	0	0	0	0	0	0	8
13	JOHNSTON, Andrew		0-1	0-1	0-0	0	1	1	1	0	0	1	0	0	3
23	HALFORD, Skyler		4-7	0-2	4-4	0	2	2	1	12	1	2	0	1	22
24	BARTLEY IV, Frank		2-4	0-2	6-7	1	2	3	3	10	1	0	0	2	17
41	WORTHINGTON, Luke		1-1	0-0	0-2	0	0	0	3	2	0	0	0	0	7
45	PINGREE, Graham		0-0	0-0	0-0	0	0	0	0	0	0	0	0	0	1
	Team					2	1	3							
	Totals		26-62	1-21	31-43	12	32	44	19	84	14	7	3	12	200
3FG	FG % 1st Half: 11-28 39.3% 2nd half: 15-34 44.1% Game: 26-62 41.9% Deadball FG % 1st Half: 0-9 0.0% 2nd half: 15-34 44.1% Game: 26-62 41.9% Deadball FG % 1st Half: 0-9 0.0% 2nd half: 1-12 8.3% Game: 1-21 4.8% Rebounds FT % 1st Half: 14-16 87.5% 2nd half: 17-27 63.0% Game: 31-43 72.1% 8														
Tech	cials: Terry Davis, Toby Martin nnical fouls: Colorado Mesa-No			2.											

Attendance: 16018 CBE HALL OF FAME CLASSIC

Score by periods	1st	2nd	Total
Colorado Mesa	28	32	60
BYU	36	48	84

Last FG - CMU 2nd-02:24, BYU 2nd-00:30. Largest lead - CMU by 2 1st-15:42, BYU by 28 2nd-12:16.



Official Basketball Box Score -- Game Totals -- Final Statistics Mount St. Mary's vs BYU 11/15/13 7:30 pm at Provo, Utah, Marriott Center

Mount St. Mary's 76 • 0-3, 0-0 Cotal 2 Dtr

	and bu Mary 570 v o	<i>.</i> , .													
			Total	3-Ptr		Reb	ooun	ds							
##	Player		FG-FGA	FG-FGA	FT-FTA	Off	Def	Tot	PF	TP	Α	то	Blk	Stl	Min
02	ASHE, Byron	*	4-10	3-9	0-0	1	0	1	3	11	0	0	0	1	25
03	PRESCOTT, Sam	*	3-8	1-4	0-1	1	1	2	4	7	0	0	0	1	20
13	KRAJINA, Kristijan	*	2-4	0-0	0-1	0	2	2	5	4	0	1	0	1	14
15	GRAVES, Gregory	*	3-6	1-3	0-1	0	2	2	4	7	0	0	2	1	22
23	NORFLEET, Julian	*	7-14	2-4	1-2	0	3	3	1	17	6	2	1	0	27
04	NWANDU, Khalid		0-1	0-0	3-4	2	2	4	2	3	6	2	0	2	20
05	McMANIMON, Liam		0-2	0-2	0-0	0	1	1	1	0	0	0	0	0	3
11	MILLER, Will		2-10	2-10	0-0	1	3	4	3	6	0	1	0	0	22
22	WHACK, Rashad		5-15	3-8	6-6	1	5	6	3	19	1	4	0	4	26
50	DANAHER, Taylor		0-0	0-0	2-3	1	4	5	2	2	0	0	2	0	21
	Team					2	0	2							
	Totals		26-70	12-40	12-18	9	23	32	28	76	13	10	5	10	200
3FG	FG % 1st Half: 13-34 38.2% 2nd half: 13-36 36.1% Game: 26-70 37.1% Deadball 3FG % 1st Half: 6-19 31.6% 2nd half: 6-21 28.6% Game: 12-40 30.0% Rebounds FT % 1st Half: 2-4 50.0% 2nd half: 10-14 71.4% Game: 12-18 66.7% 1														

Rehounds

BYU 108 • 3-0, 0-0

Player FG-FGA FG-FGA FT-FTA Off Def Tot PF TP A TO Blk Stl Min 9-10 3-13 5-7 9-12 MIKA, Eric * CARLINO, Matt * 0-0 2-6 2-4 2-4 2 2 4 1 5 6 3 20 1 1 2 3 10 8 3 1 0 3 00 02 COLLINSWORTH, Kyle * WINDER, Anson * 1-1 2-4 2-4 2-4 05 20 AUSTIN, Nate SHARP, Josh JOHNSTON, Andrew 1-2 0-1 0-0 1-1 0-0 0-0 2-2 2-2 1-2 33 12 13 2-3 3-3 0-2 23 HALFORD, Skyler
 24 BARTLEY IV, Frank 6-11 6-7 2-5 0-0 1-5 1-1 WORTHINGTON, Luke 0-0 41 45 PINGREE, Graham 0-0 0-0 Team Totals
 3
 1
 4

 41-68
 8-18
 18-30
 12
 40
 52
 20
 108
 26
 12
 7 200 5
 FG % 1st Half:
 18-35
 51.4%
 2nd half:
 23-33
 69.7%

 3FG % 1st Half:
 6-12
 50.0%
 2nd half:
 2-6
 33.3%

 FT % 1st Half:
 12-17
 70.6%
 2nd half:
 6-13
 46.2%
 Game: 41-68 60.3% Game: 8-18 44.4% Game: 18-30 60.0% Deadball Rebounds 4

3-Ptr

Total

Officials: Hal Lusk, K.C. Ely, Byron Jarrett Technical fouls: Mount St. Mary's-None. BYU-None. Attendance: 16481 CBE Hall of Fame Classic

24 #BYUhoops

Score by	y periods	1st	2nd	Total
Mount St.	t. Mary's	34	42	76
BYU		54	54	108
	MOUNT 2nd-01:32, BYU ad - MOUNT by 2 1st-19			6 2nd-

Official Basketball Box Score -- Game Totals -- Final Statistics Iowa State vs BYU 11/20/13 7:35 pm at Provo, Utah, Marriott Center

10	wa State 90 • 4-0,	0-0													
			Total	3-Ptr		Reb	oun	ds							
##	Player		FG-FGA	FG-FGA	FT-FTA	Off	Def	Tot	PF	TP	Α	то	Blk	Stl	Min
03	Ejim, Melvin	*	8-15	3-6	2-2	0	4	4	5	21	3	4	0	1	28
21	Thomas, Matt	*	5-8	2-5	0-0	1	5	6	2	12	0	3	0	2	34
22	Hogue, Dustin	*	4-6	0-0	0-0	2	8	10	5	8	1	0	2	1	33
31	Niang, Georges	*	9-19	1-5	0-0	0	5	5	3	19	8	2	1	0	36
50	Kane, DeAndre	*	9-15	0-2	3-4	3	8	11	3	21	3	3	0	2	28
11	Morris, Monté		0-3	0-2	3-5	0	0	0	2	3	1	1	0	0	13
15	Long, Naz		1-4	1-4	2-4	0	1	1	0	5	0	0	0	0	21
23	Bluford, K.J.		0-0	0-0	0-0	0	0	0	0	0	0	0	0	0	0+
42	Edozie, Daniel		0-0	0-0	1-2	1	1	2	0	1	0	0	1	0	7
	Team					1	6	7							
	Totals		36-70	7-24	11-17	8	38	46	20	90	16	13	4	6	200
3FC	FG % 1st Half: 17-37 45.9% 2nd half: 19-33 57.6% Game: 36-70 51.4% Deadball 3FG % 1st Half: 5-15 33.3% 2nd half: 2-9 22.2% Game: 7-24 29.2% Rebounds FT % 1st Half: 3-4 75.0% 2nd half: 8-13 61.5% Game: 11-17 64.7% 2,1														

BYU 88 • 4-1, 0-0

BYU 62 • 5-2

			Total 3-Ptr Rebounds												
##	Player		FG-FGA	FG-FGA	FT-FTA	Off	Def	Tot	PF	TP	A	то	Blk	Stl	Min
00	MIKA, Eric	*	8-15	0-0	1-4	5	4	9	3	17	2	1	1	0	32
02	CARLINO, Matt	*	9-20	1-5	0-0	1	3	4	1	19	7	0	0	4	29
03	HAWS, Tyler	*	6-19	1-3	7-8	1	2	3	3	20	0	3	0	1	33
05	COLLINSWORTH, Kyle	*	4-12	0-0	3-4	1	8	9	2	11	4	0	0	0	34
33	AUSTIN, Nate	*	3-5	0-1	0-0	5	8	13	4	6	0	2	1	2	35
20	WINDER, Anson		2-7	1-3	1-2	1	2	3	0	6	2	2	1	1	21
23	HALFORD, Skyler		2-2	1-1	0-0	0	0	0	0	5	0	0	0	0	5
24	BARTLEY IV, Frank		2-3	0-1	0-2	0	1	1	2	4	0	0	0	0	8
41	WORTHINGTON, Luke		0-1	0-0	0-0	0	0	0	0	0	0	0	0	0	3
	Team					0	2	2							
	Totals		36-84	4-14	12-20	14	30	44	15	88	15	8	3	8	200
3FC	6 % 1st Half: 2-8 25.0%	2nc	half: 14 half: 2 half: 11	-6 33.3	3% Gan	ne: 3 ne: 4 ne: 1	4-14	28	.9% .6% .0%						Deadball ebounds 3
Officials: Micahel Reed, Gregory Nixon, Ken Ditty Technical fouls: Iowa State-Kane, DeAndre. BYU-None. Attendance: 15808 ISU #50 called for Flagrant 2 and disqualified															
Sco	re by periods		2nd To	tal					In	0	ff	2nd	Es	act	

Score by periods	1st	2nd	Total		In	Off	2nd	Fast	
Iowa State	42	48	90	Points	Paint	T/O	Chance 10		Bench
BYU	47	41	88	ISU BYU	50 44	10 20	11	10 8	9 15
Last FG - ISU 2nd-01:23, BYU 2nd- Largest lead - ISU by 5 1st-17:51,			st-05:53.				- 4 times ged - 6 ti		

Official Basketball Box Score -- Game Totals -- Final Statistics

Total

3-Ptr

Rebounds

TP A TO Blk Stl Min

BYU vs Wichita State 11/26/13 9:20 p.m. at Kansas City, Mo. - Sprint Center

Iowa State 90 • 4-0, 0-0

Official Basketball Box Score -- Game Totals -- Final Statistics BYU vs Texas 11/25/13 6:30 p.m. at Kansas City, Mo. - Sprint Center

BYU 86 • 5-1

Total 3-Ptr Rebounds															
			Total	3-Ptr		Rel	boun	ds .							
##	Player		FG-FGA	FG-FGA	FT-FTA	Off	Def	Tot	PF	TP	Α	то	Blk	Stl	Min
00	MIKA, Eric	f	6-14	0-0	3-4	1	6	7	4	15	2	1	0	2	26
33	AUSTIN, Nate	f	0-2	0-0	2-2	1	3	4	4	2	0	1		2	22
02	CARLINO, Matt	g	7-16	5-7	1-2	1	5	6	2	20	6	4	0	2	34
03	HAWS, Tyler	g	7-16	2-2	9-10	1	4	5	2	25	2	2	0	0	37
05	COLLINSWORTH, Kyle	g	5-9	0-0	3-5	0	8	8	4	13	5	6	0	1	35
20	WINDER, Anson		0-0	0-0	0-0	0	1	1	1	0	1	0	0	0	13
23	HALFORD, Skyler		0-0	0-0	0-0	0	0	0	2	0	0	0	0	0	2
24	BARTLEY IV, Frank		3-3	3-3	2-5	0	4	4	2	11	2	2	1	0	26
41	WORTHINGTON, Luke		0-2	0-0	0-0	0	1	1	2	0	0	0	0	0	5
	Team					3	1	4							
	Totals		28-62	10-12	20-28	7	33	40	23	86	18	16	2	7	200
3F0 F	G % 1st Half: 16-35 45.7% G % 1st Half: 7-9 77.8% F % 1st Half: 4-6 66.7% xas 82 ● 4-1	2ni	d half:	2-27 44.4 3-3 10 5-22 72.3	0.0 Gar	ne: 2 ne: 1 ne: 2	10-12	83	.3%						Deadball Rebounds 3,1
ie	Xas 02 • 4-1		Total	3-Ptr		Rel	boun	ds							
##	Player				FT-FTA		Def		PF	ΤР	^	то	Blk	C+I	Min
## 10	Holmes, Jonathan	f	4-8	0-1	2-3	4	6	10	2	10	0	10	1	2	31
55	Ridley, Cameron	c	4-7	0-0	4-8	4	6	10	2	12	1	3		1	
01	Taylor, Isaiah	g	0-5	0-1	7-10	1	1	2	1	7	3			0	
02	Holland, Demarcus	q	3-11	1-3	0-0	1	4	5	4	7	5	3		3	
02	Croaker, Damarcus	q	4-11	3-9	3-3	Ō	4	4	2	14	0	1		0	17
00	Yancy, Kendal	9	1-2	0-1	0-0	Ő	1	1	0	2	0	0	0	0	3
03	Felix, Javan		6-18	2-7	3-5	ŏ	3	3	3	17	4			4	
21	Lammert, Connor		0-1	0-1	0-0	Ő	3	3	4	0	0	0	0	0	10
24	Walker, Martez		1-2	0-1	0-0	Ő	1	1	0	2	õ	1	Ő	õ	2
44	Ibeh, Prince		5-9	0-0	1-2	5	1	6	4	11	Ő	1	2	2	12
	Team		55	00		2	Ô	2		**	0	-	-	-	
	Totals		28-74	6-24	20-31	17	30	47	22	82	13	13	9	12	200
FG % 1st Half: 14-39 35.9% 2nd half: 14-36 40.0% Game: 28-74 37.8% Deadball 3FG % 1st Half: 2-12 16.7% 2nd half: 4-12 33.3% Game: 28-74 37.8% Deadball 3FG % 1st Half: 2-12 16.7% 2nd half: 4-12 33.3% Game: 6-24 25.0% Rebounds FT % 1st Half: 2-19 63.2% 2nd half: 8-12 66.7% Game: 20-31 64.5% 6,2 Officials: Kelp Neiper, Terry Oglesby Technical fouls: BVU-None. Fexas-None. Attendance: 7682 Game one of CBE Hall of Fame Classic. CBE Hall of Fame Classic. 54 54 55															
Sc	ore by periods	1st	2nd T	otal					In	0	ff	2nd	F	ast	
BYI		43		86			Poin	ts	Paint						Bench

BYU Texas 42 40 **82** Last FG - BYU 2nd-00:43, UT 2nd-00:19. Largest lead - BYU by 9 1st-13:38, UT by 5 2nd-10:59.

BYU 32 11 5 14 34 14 24 9 11 32 Score tied - 18 times. Lead changed - 21 times.

Official Basketball Box Score -- Game Totals -- Final Statistics Utah State vs BYU 11/30/13 7:05 pm at Salt Lake City, EnergySolutions Arena

Utah State 74 • 5-1, 0-0

Uta	an State 74 • 5-1, 0-0														
			Total	3-Ptr		Rel	bour	ds							
##	Player		FG-FGA	FG-FGA	FT-FTA	Off	Def	Tot	PF	TP	Α	то	Blk	Stl	Min
05	SHAW, Jarred	*	6-13	0-0	0-0	2	11	13	4	12	3	3	1	1	30
13	MEDLIN, Preston	*	3-12	2-7	2-4	0	3	3	3	10	7	3	0	1	35
20	ROLAND, TeNale	*	0-3	0-2	0-0	0	1	1	2	0	2	1	0	0	20
21	BUTTERFIELD, Spencer	*	8-15	4-8	0-0	1	6	7	4	20	0	4	1	1	33
23	DAVIS, Kyle	*	7-11	0-0	2-2	4	5	9	2	16	3	2	1	1	29
00	DAVIS, Marcel		3-5	1-2	0-0	0	0	0	1	7	3	1	0	0	20
01	CLIFFORD, Ben		0-0	0-0	0-0	0	0	0	1	0	0	0	0	0	3
12	BERGER, Danny		0-1	0-1	0-0	0	0	0	0	0	0	0	0	0	2
14	MOORE, Jalen		3-5	1-2	0-0	1	2	3	0	7	1	2	0	0	16
24	MCGLASTON, JoJo		0-0	0-0	0-0	0	0	0	0	0	0	0	0	0	2
25	STONE, Jordan		1-1	0-0	0-0	1	0	1	0	2	0	0	0	0	10
	Team					2	0	2							
	Totals		31-66	8-22	4-6	11	28	39	17	74	19	16	3	4	200
3FG	FG % 1st Half: 19-12 59-16 62-2 4 6 11-26 59-17 74-15 10 5 4 200 FG % 1st Half: 19-32 59.4% 2nd half: 12-34 35.3% Game: 31-66 67.0% Deadball FG % 1st Half: 5-11 45.5% 2nd half: 3-11 27.3% Game: 8-22 36.4% Rebounds FT % 1st Half: 1-2 50.0% 2nd half: 3-4 75.0% Game: 4-6 66.7% 1														

BYU 85 • 6-2, 0-0

			Total	3-Ptr		Ret	oun	ds							
##	Player		FG-FGA	FG-FGA	FT-FTA	Off	Def	Tot	PF	TP	Α	то	Blk	Stl	Min
00	MIKA, Eric	*	7-12	0-0	1-1	5	4	9	1	15	1	2	0	1	34
02	CARLINO, Matt	*	7-17	0-4	4-6	2	2	4	1	18	2	2	0	2	35
03	HAWS, Tyler	*	6-13	1-5	8-8	0	2	2	2	21	3	1	0	2	34
05	COLLINSWORTH, Kyle		3-7	0-0	1-4	4	9	13	2	7	8	1	2	2	38
33	AUSTIN, Nate	*	1-2	0-0	0-0	2	1	3	0	2	1	1	0	1	25
20	WINDER, Anson		0-0	0-0	0-0	0	0	0	1	0	1	0	0	0	1
23	HALFORD, Skyler		4-7	0-1	0-0	0	1	1	2	8	1	0	0	1	13
24	BARTLEY IV, Frank		4-11	1-2	5-8	0	5	5	0	14	1	0	1	1	20
	Team					0	1	1							
	Totals		32-69	2-12	19-27	13	25	38	9	85	18	7	3	10	200
3F0	G % 1st Half: 16-35 45.7% G % 1st Half: 1-7 14.3% F % 1st Half: 6-9 66.7%	5 2n	d half: 16 d half: 1 d half: 13	-5 20.0	% Gan	ne: 3 ne: 3 ne: 1	2-12	16	.4% .7% .4%						Deadball ebounds 4
Tec	cials: Mike Reed, Mike Scyph nnical fouls: Utah State-TEA Indance: 18235			inez											
	ore by periods	1st		otal					In	0		2nd		ast	
Uta	h State	44		74			Poin		Paint 38	T/ 6		hanc 10		eak 0	Bench 16
BYI	J	39	46 8	35			BYU		54	1		9		20	22
	FG - USU 2nd-00:49, BYU 2nd- est lead - USU by 6 2nd-15:11,			03:39.						ore ti ad ch				i.	

##	Player		EG-EGA	FG-FGA	ET-ETA	Off	Def	Tot	PF	TP	А	то	Blk	Stl	Min
00	MIKA, Eric	f	3-6	0-0	4-6	1	0	1	4	10	1	1	0	0	25
33	AUSTIN, Nate	f	0-1	0-0	0-0	2	10	12	3	0	0	2	1	1	29
	CARLINO, Matt		7-19	4-9	3-5	2	6	12	2	21	2	2	0	1	39
02		g					2	3	2	17	1	2	0	2	39
03	HAWS, Tyler	g	3-15 2-6	0-3 0-0	11-11 2-6	1	2	3	2	1/	3	4	0	2	38
05	COLLINSWORTH, Kyle	g	2-6	0-0	0-0		0	0	4	0	0	4	0	0	2
12	SHARP, Josh					0									2
20	WINDER, Anson	_	0-1	0-1	0-0	0	0	0	2	0	0	0	0	0	
23	HALFORD, Skyler		0-2	0-2	1-2	0	0	0	1	1	0	0	0	0	5
24	BARTLEY IV, Frank	_	3-8	1-5	0-0	2	1	3	1	7	0	0	0	0	20
41	WORTHINGTON, Luke		0-0	0-0	0-0	0	1	1	2	0	0	1	0	0	4
	Team					5	2	7							
	Totals		18-58	5-20	21-30	13	29	42	21	62	7	13	1	5	200
F			half: 0- half: 14	-10 0.0 -17 82.4		ne: ne: 2			.0%					R	4,1
••••			Total	3-Ptr			ooun								
##	Player			3-Ptr FG-FGA	FT-FTA		ooun Def		PF	ТР	A	то	Blk	Stl	Min
		f			FT-FTA 4-5				PF 3	TP 12	<u>А</u> З	<u>то</u> 4	Blk 0	Stl 2	Min 35
##	Player	f c	FG-FGA	FG-FGA		Off	Def 5 2	Tot							35
##	Player Early, Cleanthony		FG-FGA 4-14	FG-FGA 0-3	4-5	Off 1	Def 5 2 3	Tot 6 4 4	3	12	3 0 3	4	0 0 1	2 0 1	35
## 11 20	Player Early, Cleanthony Coleby, Kadeem VanVleet, Fred	c	FG-FGA 4-14 2-4	FG-FGA 0-3 0-0	4-5 0-0	Off 1 2	Def 5 2	Tot 6 4	3 1	12 4	3 0	4 0	0	2 0	35 11
## 11 20 23	Player Early, Cleanthony Coleby, Kadeem	c g	FG-FGA 4-14 2-4 5-10	FG-FGA 0-3 0-0 2-4	4-5 0-0 0-0	Off 1 2 1	Def 5 2 3	Tot 6 4 4	3 1 3	12 4 12	3 0 3	4 0 0	0 0 1	2 0 1	35 11 34
## 11 20 23 31	Player Early, Cleanthony Coleby, Kadeem VanVleet, Fred Baker, Ron	c g g	FG-FGA 4-14 2-4 5-10 5-16	FG-FGA 0-3 0-0 2-4 2-11	4-5 0-0 0-0 11-11	Off 1 2 1 1	Def 5 2 3 6	Tot 6 4 4 7	3 1 3 4	12 4 12 23	3 0 3 3	4 0 0	0 0 1 2	2 0 1 2	35 11 34 33
## 11 20 23 31 32	Player Early, Cleanthony Coleby, Kadeem VanVleet, Fred Baker, Ron Cotton, Tekele Lufile, Chadrack	c g g	FG-FGA 4-14 2-4 5-10 5-16 3-6	FG-FGA 0-3 0-0 2-4 2-11 1-3	4-5 0-0 0-0 11-11 0-0	Off 1 2 1 1 2	Def 5 2 3 6 4	Tot 6 4 4 7 6	3 1 3 4 4	12 4 12 23 7	3 0 3 3 3	4 0 0 0	0 0 1 2 0	2 0 1 2 0	35 11 34 33 23
## 11 20 23 31 32 00	Player Early, Cleanthony Coleby, Kadeem VanVleet, Fred Baker, Ron Cotton, Tekele Lufile, Chadrack Green, Derail	c g g	FG-FGA 4-14 2-4 5-10 5-16 3-6 0-0	FG-FGA 0-3 0-0 2-4 2-11 1-3 0-0	4-5 0-0 11-11 0-0 0-0	Off 1 2 1 1 2 1 2 1	Def 5 2 3 6 4 1	Tot 6 4 7 6 2 0	3 1 3 4 4 2	12 4 12 23 7 0	3 0 3 3 3 0	4 0 0 0 0 3	0 1 2 0 1	2 0 1 2 0 0	35 11 34 33 23 11
## 11 20 23 31 32 00 01	Player Early, Cleanthony Coleby, Kadeem VanVleet, Fred Baker, Ron Cotton, Tekele Lufile, Chadrack	c g g	FG-FGA 4-14 2-4 5-10 5-16 3-6 0-0 0-0	FG-FGA 0-3 0-0 2-4 2-11 1-3 0-0 0-0	4-5 0-0 11-11 0-0 0-0 0-0	Off 1 2 1 1 2 1 2 1 0	Def 5 2 3 6 4 1 0	Tot 6 4 7 6 2	3 1 3 4 4 2 0	12 4 12 23 7 0 0	3 0 3 3 3 0 0	4 0 0 0 3 0	0 1 2 0 1 0	2 0 1 2 0 0 0	35 11 34 33 23 11 0+
## 11 20 23 31 32 00 01 03	Player Early, Cleanthony Coleby, Kadeem VanVleet, Fred Baker, Ron Cotton, Tekele Lufile, Chadrack Green, Derail Wessel, Evan Bush, Zach	c g g	FG-FGA 4-14 2-4 5-10 5-16 3-6 0-0 0-0 0-0 0-1	FG-FGA 0-3 0-0 2-4 2-11 1-3 0-0 0-0 0-0 0-1	4-5 0-0 11-11 0-0 0-0 0-0 0-0 0-0	Off 1 2 1 1 2 1 0 1	Def 5 2 3 6 4 1 0 1	Tot 6 4 7 6 2 0 2	3 1 3 4 4 2 0 2	12 4 12 23 7 0 0 0	3 0 3 3 0 0 0	4 0 0 0 3 0 0	0 0 1 2 0 1 0 0	2 0 1 2 0 0 0 0 0	35 11 34 33 23 11 0+ 9
## 11 20 23 31 32 00 01 03 05	Player Early, Cleanthony Coleby, Kadeem VanVleet, Fred Baker, Ron Cotton, Tekele Lufile, Chadrack Green, Derail Wessel, Evan Bush, Zach Carter, Darius	c g g	FG-FGA 4-14 2-4 5-10 5-16 3-6 0-0 0-0 0-0 0-1 0-0	FG-FGA 0-3 0-0 2-4 2-11 1-3 0-0 0-0 0-0 0-1 0-0	4-5 0-0 11-11 0-0 0-0 0-0 0-0 0-0 0-0	Off 1 2 1 1 2 1 0 1 0 1 0	Def 5 2 3 6 4 1 0 1 0	Tot 6 4 7 6 2 0 2 0 2	3 1 3 4 4 2 0 2 0	12 4 12 23 7 0 0 0 0 0	3 0 3 3 0 0 0 0 0	4 0 0 0 3 0 0 0 0	0 0 1 2 0 1 0 0 0 0	2 0 1 2 0 0 0 0 0 0	35 11 34 33 23 11 0+ 9 0+
## 11 20 23 31 32 00 01 03 05 12 14	Player Early, Cleanthony Coleby, Kadeem VanVleet, Fred Baker, Ron Cotton, Tekele Lufile, Chadrack Green, Derail Wessel, Evan Bush, Zach Carter, Darius Simon, John Robert	c g g	FG-FGA 4-14 2-4 5-10 5-16 3-6 0-0 0-0 0-0 0-1 0-0 3-9	FG-FGA 0-3 0-0 2-4 2-11 1-3 0-0 0-0 0-1 0-0 0-0 0-0	4-5 0-0 0-0 11-11 0-0 0-0 0-0 0-0 0-0 3-5 1-2	Off 1 2 1 1 2 1 0 1 0 1 0 2 0	Def 5 2 3 6 4 1 0 1 0 3	Tot 6 4 7 6 2 0 2 0 5 0	3 1 3 4 4 2 0 2 0 1	12 4 12 23 7 0 0 0 0 9	3 0 3 3 0 0 0 0 0 0	4 0 0 0 3 0 0 0 1	0 0 1 2 0 1 0 0 0 0 1	2 0 1 2 0 0 0 0 0 0 0 0	35 11 34 33 23 11 0+ 9 0+ 21 0+
## 11 20 23 31 32 00 01 03 05 12	Player Early, Cleanthony Coleby, Kadeem VanVleet, Fred Baker, Ron Cotton, Tekele Lufile, Chadrack Green, Derail Wessel, Evan Bush, Zach Carter, Darius Simon, John Robert Wiggins, Nick	c g g	FG-FGA 4-14 2-4 5-10 5-16 3-6 0-0 0-0 0-1 0-0 3-9 0-0	FG-FGA 0-3 0-0 2-4 2-11 1-3 0-0 0-0 0-0 0-1 0-0 0-0 0-0	4-5 0-0 0-0 11-11 0-0 0-0 0-0 0-0 0-0 3-5	Off 1 2 1 1 2 1 0 1 0 1 0 2	Def 5 2 3 6 4 1 0 1 0 3 0	Tot 6 4 7 6 2 0 2 0 5 0 8	3 1 3 4 4 2 0 2 0 2 0 1 0	12 4 12 23 7 0 0 0 0 9 1	3 3 3 0 0 0 0 0 0 0 0	4 0 0 0 3 0 0 0 1 0	0 0 1 2 0 1 0 0 0 0 1 0	2 0 1 2 0 0 0 0 0 0 0 0 0 0	35 11 34 33 23 11 0+ 9 0+ 21
## 11 20 23 31 32 00 01 03 05 12 14	Player Early, Cleanthony Coleby, Kadeem VanVleet, Fred Baker, Ron Cotton, Tekele Lufile, Chadrack Green, Derail Wessel, Evan Bush, Zach Carter, Darius Simon, John Robert	c g g	FG-FGA 4-14 2-4 5-10 5-16 3-6 0-0 0-0 0-1 0-0 3-9 0-0	FG-FGA 0-3 0-0 2-4 2-11 1-3 0-0 0-0 0-0 0-1 0-0 0-0 0-0	4-5 0-0 0-0 11-11 0-0 0-0 0-0 0-0 0-0 3-5 1-2	Off 1 2 1 1 2 1 0 1 0 1 0 2 0 3	Def 5 2 3 6 4 1 0 1 0 3 0 5	Tot 6 4 7 6 2 0 2 0 5 0	3 1 3 4 4 2 0 2 0 1 0 3	12 4 12 23 7 0 0 0 0 9 1	3 3 3 0 0 0 0 0 0 1	4 0 0 0 3 0 0 0 1 0	0 0 1 2 0 1 0 0 0 0 1 0	2 0 1 2 0 0 0 0 0 0 0 0 0 0	35 11 34 33 23 11 0+ 9 0+ 21 0+ 23

Deadball Rebounds 3,1 FG % 1st Half: 3-17 17.6% 2nd half: 3-11 27.3% Game: 24-06 21.4% FT % 1st Half: 5-7 71.4% 2nd half: 16-18 88.9% Game: 21-25 84.0%

Officials: Duke Edsall, Rick Crawford, Ray Natili Technical fouls: BYU-TEAM. Wichita State-None. Attendance: 8324 Championship Game of 2013 CBE Hall of Fame Classic. #33 for BYU ejected for Flagrant #2 Foul with :45.3 left in game.

eriods	1st	2nd	Total		In	Off	2nd	Fast	
	36	26	62	Points	Paint 20	T/O 8	Chance	Break	B
te	34	41	75	BYU WSU	20	11	17	0	
te I 2nd-08:37, WSU 2n	1 .		/5	WSU			17 - 5 times	0	

Official Basketball Bo	x Score	Game Totals	Final Statistics
North Texas vs BYU			

12/03/13 7:05 pm at Provo, Utah, Marriott Center

$ \begin{array}{c c c c c c c c c c c c c c c c c c c $	
Ore VAUCHINS, Vertrail * 4-14 1-5 0-0 0 3 3 2 9 3 2 0 1 2 1<	
os jONES, Chris * 3-12 0-0 3-5 0 2 2 3 3 9 6 3 0 0 2 1 3 VOSS, Colin * 1-4 0-0 0-0 1 2 3 2 2 0 0 0 0 1 31 44 COLEMAN, Keith * 2-3 0-0 1-2 2 4 6 3 5 0 0 0 1 1 1 0 ANLEFICK, Maurice * 7 3-5 0-0 0 6 6 4 11 2 1 1 0 1 1 0 ANLETOK, Maurice * 7 3-5 0-0 0 4 4 3 3 0 0 0 0 2 20 FLANNICA, Arman * 3-3 0-0 0-0 0 1 1 0 0 6 0 0 1 1 5 21 TAYLOR, T.J. * 8 1-3 0-2 1 0 1 2 9 2 1 0 1 2 1 9 21 TAYLOR, T.J. * 8 1-3 0-2 1 0 1 1 2 9 2 1 0 1 2 9 21 TAYLOR, T.J. * 8 1-3 0-2 1 0 1 2 9 2 1 0 1 2 9 21 Totals * 28-79 6-23 5-14 8 30 8 20 67 1 3 12 5 8 200 F6 % 1st Haf 16-4 39.0 Anthef 12-3 31.6 G Game: 6-23 26.1 F7 % 1st Haf 2-2 0.0 * 7 10 1 1 0 2 9 21 TAYLOR, T.J. * 7 16 0-0 3-5 5 5 6 11 1 1 7 0 1 1 0 2 9 20 MINA, Fric * 7 7-16 0-0 3-5 5 5 6 11 1 1 7 0 1 1 0 2 9 20 ANLETOK, Matte * 2-11 0 0 3-5 1 5 6 11 1 1 7 0 1 1 0 2 9 20 ANLEY V9 7 7-2, 0-0 ** Player * 7-3 5.4 0 0 0 0 0 0 0 0 0 0 0 0 0 0 0 0 0 0 0	
$ \begin{array}{cccccccccccccccccccccccccccccccccccc$	
44 COLEMAN, Keith * 2-3 0-0 1-2 2 4 6 3 5 0 3 0 0 0 2 1	
$\begin{array}{c c c c c c c c c c c c c c c c c c c $	
44 FLANNIGAN, Armani 3-3 0-0 0 0 1 1 0 6 0 0 1 1 2 9 2 1 0 2 1 1 1 2 9 2 1 0 2 1 0 2 1	
1 TAVLOR, T.J. 4-8 1-3 0-2 1 0 1 2 9 2 1 0 2 10 Team 3-14 0-5 1-2 3 0 4 4 0 7 0 1 0 2 10 Totals 28-79 6-23 5-14 8 30 38 20 67 13 12 5 8 200 G % 1st Hai 1-2 3.04 Game: 23-73 Game: 5-23 26.1 7 0 1 10 2 20 10 11 7 0 1 10 2 23 1 0 29 20 6.1 11 1 10 1 10 0 12 23 1 0 0 1 23 12 2 23 1 10 0 12 23 1 10 0 12 13 1 0 0 0 0 0 0 0 0 0 0 <	
3 WILLIANS, Jordan 3 14 0 1 0 1 0 2 1 0 2 1 0 2 1 0 2 1 0 2 1 0 2 1 0 2 1	
Team Image: Constraint of the second s	
G % 1st Haif 16-4 39.0 2nd haif 12-3 31.6 Game: 28-7 35.4 T FG % 1st Hai 312 25.0 2nd haif 311 27.3 Game: 6-23 25.1 R Game: 5-23 25.0 2nd haif 311 27.3 Game: 5-23 25.1 R GVUSTP -2.0.0 Total 3-Ptr Rebounds T PT A T BI Stl <min< td=""> P 2 CARLINO, Matt * 7-16 0-0 3-5 5 6 11 1 7 0 1 29 2 CARLINO, Matt * 2-11 0-2 1-2 0 10 10 15 17 0 0 1 29 2 CARLINO, Matt * 2-12 1-2 4-4 1 3 4 2 23 1 10 0 29 2 3 1 0</min<>	
FG % 15t Ha 3-12 25.0 2nd half 5-12 21.7 Game: 6-23 26.1 R SYU 97 • 7-2, 0-0 Total 3-Ptr Rebounds R R N Total 3-Ptr Rebounds 2 CARLINO, Matt * 7-16 0-0 3-5 5 6 11 1 7 0 29 2 CARLINO, Matt * 7-16 0-0 1-1 2 3 1 0 0 0 0 0 0 29 3 HAWS, Tyler * 9-12 1-2 4-4 1 3 4 2 3 1 2 3 1 29 3 1 1 0 0 29 3 1 1 0	
IfG % 1st Ha 3-12 25.0 2nd half 5-12 27.3 Game: 5-14 35.7 Style Jack Style Jac	
SPU 97 + 7-2, 0-0 Total 3-Ptr Rebounds Player FG-FG F	
Total 3-Ptr Rebounds Player FG-FG FG FG <td< td=""></td<>	
I=2 Player FG-FG FG	
0 MIKA, Eric * 7-16 0 0 3-5 5 6 11 1 7 10 2 2 2 CARLINO, Matt * 2-11 0-2 1 1 3 4 2 23 1 1 0 0 2 3 3 HAWS, Tyler * 8-12 0-0 1-1 2 3 5 3 1 10 0 0 2 2 3 1 2 2 3 1 1 0 0 2 2 3 1 12 0<	
Advis, Tyler * 9-12 1-2 1-2 1-2 1-1 1 3 1 1 0 0 2 9 12 1 1 1 1 1 1 0 0 2 1 1 1 0 0 2 2 1 1 1 0 0 2 2 1 1 1 0 0 2 2 1 1 1 0 <th0< th=""> 0 1 1<!--</td--></th0<>	
$ \frac{1}{12} + \frac{1}{12}$	
3 AUSTIN, Nate * 3-6 0-0 4-2 2 11 3 4 10 2 2 3 1 2 2 3 1 2 2 3 1 0	
$ \begin{array}{c c c c c c c c c c c c c c c c c c c $	
$ \begin{array}{c c c c c c c c c c c c c c c c c c c $	
3 HALFORD, Skyler 5-7 3-5 3-4 0 2 2 16 1 0	
4 BARTLEY IV, Frank 1-8 0-2 1-2 1 2 3 1 0 1 2 13 1 WORTHINGTON, Luke 1-2 0 <td< td=""></td<>	
1 WORTHINGTON, Luke 1-2 0-0 0-1 0 2 0 2 0 </td	
S PINGREE, Graham 0-0 <	
Team I	
Totals 38-77 4-12 17-24 13 47 60 15 97 24 15 5 7 200 G % 1st Half 17-3 48.6 2nd half 21-4 50.0 Game: 38-7 9.4 15 5 7 200 G % 1st Half 14-26 33.3 2nd half 21-4 50.0 Game: 38-7 9.4 38-7 9.4 38-7 9.4 38-7 9.4 37 66 7 2nd half 76 0.51 7 200 7 7 8 7 69.0 1st 2nd 70.8 7 8 7 7 8 7 7 8 7 7 8 7 7 8 7 7 8 7 7 8 7 7 8 7 7 8 7 7 8 7 7 8 7 7 8 7 7 8 8 7 7 7 8 8 7 7 7 8 8 7 7	
FG % 1st Ha 2-6 33.3 2nd half 2-6 33.3 Game: 4-12 33.3 Game: 4-12 70.8 33.3 Game: 4-12 33.3 Game: 4-12 70.8 fficials: Michael Greenstein, Michael Scyphers, Rob Rorke chnical fouls: North Texas-None. BYU-None. tradance: 13908 In Off 2nd Fast Paint T/O Chance Break Be NT 50 12 5 2 5 core byperiods 1st 2nd Total Total 1308 Points Paint T/O Chance Break Be NT 50 12 5 2 5 In Off 2nd Fast Drate	
FG % 1st Ha 2-6 33.3 2nd half 2-6 33.3 Game: 4-12 33.3 Game: 4-12 70.8 33.3 Game: 4-12 33.3 Game: 4-12 70.8 fficials: Michael Greenstein, Michael Scyphers, Rob Rorke chnical fouls: North Texas-None. BYU-None. tradational form 1 and	
ficials: Michael Greenstein, Michael Scyphers, Rob Rorke core by periods ist 2nd Total print In Off Core by periods ist 2nd Total print In Off Core by periods ist 2 Total prints In Off Core by periods Ist 2 So it 2 5 So it 2 So it 2 <th colsp<="" td=""></th>	
Seche Lag for the Texas-None. BYU-None. tendance: 13908 In Off Znd Fast Beach Strateging Strategin	
Core by periods 1st Znd Total Jorth Texas 35 32 67 YU 42 55 97 St FG - NT 2nd-00:41, BYU 2nd-00:30. BYU 30 21 5 2 5 2 St FG - NT 2nd-00:41, BYU 2nd-00:30. St FG - NT 2nd-00:41, BYU 2nd-00:30. Score ted - 6 fbar 2nd	
Iorth Texas 35 32 67 YU 42 55 97 WI 58 18 13 26 2 BYU 518 18 13 26 2 WI SI 18 13 26 2 WI SI	
NT 30 12 5 2 Strut 42 55 97 97 30 12 5 26 2 BYU 58 18 13 26 2 1 3 2 4 0 1 3 2 4 0 1 1 3 2 4 0 1 1 3 2 4 0 1 1 3 2 4 0 1 1 1 1 1 1 3 2 4 1	
Ast FG - NT 2nd-00:41, BYU 2nd-00:30. argest lead - NT by 5 1st-18:01, BYU by 30 2nd-02:55. Source led - 6 times. Lead changed - 9 times. Deficial Basketball Box Score Game Totals Final Statistics Prairie View A&M vs BYU .2/11/13 7:05 pm at Provo, Utah, Marriott Center Source led - 6 times. Prairie View A&M 52 • 2-7, 0-0 Total 3-Ptr Total 3-Ptr Rebounds Prairie View A&M 52 • 2-7, 0-0 S Hagood, Tre * 1-1 1-1 0-0 2 2 4 1 3 2 4 0 1 25 Hagood, Tre * 1-1 1-1 0-0 2 2 4 1 3 2 4 0 1 25 Hagood, Tre * 1-5 1-4 0-0 0 0 1 3 2 2 1 25 Scott, Montrael * 1-5 1-4 0-0 0 0 1 1 0 1 26 Oddams, Andre 1-2 0-0 0 1 1 0 1 1 0 1 1 0 1 1 0 1 0 1 1 0 1 1 0 1 0 1 1 0<	
Lead changed - 9 times. Lead changed - 9 times. DOfficial Basketball Box Score Game Totals Final Statistics Prairie View A&M vs BYU L2/11/13 7:05 pm at Provo, Utah, Marriott Center Prairie View A&M 52 • 2-7, 0-0 Total 3-Ptr Rebounds ## Player FG-FGA FG-FGA FT-FTA Off Def Tot PF Provo, Utah, Marriott Center Prairie View A&M 52 • 2-7, 0-0 Total 3-Ptr Rebounds ## Player FG-FGA FG-FGA FT-FTA Total 3-Ptr Rebounds ## Player FG-FGA FG-FGA FT-FTA Off Def Tot PF Pr Batter Statistics State Total 3-Ptr Rebounds Total 3-Ptr Total 3-Ptr Total 3-Ptr	
Difficial Basketball Box Score Game Totals Final Statistics Prairie View A&M vs BYU L2/11/13 7:05 pm at Provo, Utah, Marriott Center Prairie View A&M 52 • 2-7, 0-0 Total 3-Ptr Rebounds ## Player FG-FGA FG-FGA FT-FTA Off Def Tot PF TP A TO Blk Stl 55 Hagood,Tre * 1-1 1-1 0-0 2 2 4 0 1 11 Robinson,Hershey * 5-11 2-7 0-2 2 4 0 2 0 1 12 Brisco,John * 3-14 0-5 0-0 0 0 2 6 2 2 0 1 12 Brisco,John * 3-14 0-5 0-0 0 0 1 3 0 2 0 1 1 0 1 0 2 0 1 1 0 1 0 1 0 2 <td< td=""></td<>	
Prairie View A&M vs BYU L2/11/13 7:05 pm at Provo, Utah, Marriott Center Prairie View A&M 52 • 2-7, 0-0 Total 3-Ptr Rebounds Prayer Total 3-Ptr Rebounds 8 Piagod, Tre * 1-1 1-1 0.0 2 4 0 11 Rebounds FG-FGA FG-FGA FT-FTA Off Def Tot PF T A TO Bik Stil 2 2 4 1 1 1 1 0 0 0 1 2 1 1 1 0 0 1 0 0 1 0 0 0 1 1 0 0 0 <td cols<="" td=""></td>	
Prairie View A&M vs BYU 12/11/13 7:05 pm at Provo, Utah, Marriott Center Prairie View A&M 52 • 2-7, 0-0 Total 3-Ptr Rebounds FG-FGA	
Prairie View A&M vs BYU L2/11/13 7:05 pm at Provo, Utah, Marriott Center Prairie View A&M 52 • 2-7, 0-0 Total 3-Ptr Rebounds Prayer Total 3-Ptr Rebounds 8 Piagod, Tre * 1-1 1-1 0.0 2 4 0 11 Rebounds FG-FGA FG-FGA FT-FTA Off Def Tot PF T A TO Bik Stil 2 2 4 1 1 1 1 0 0 0 1 2 1 1 1 0 0 1 0 0 1 0 0 0 1 1 0 0 0 <td cols<="" th=""></td>	
Prairie View A&M vs BYU L2/11/13 7:05 pm at Provo, Utah, Marriott Center Prairie View A&M 52 • 2-7, 0-0 Total 3-Ptr Rebounds Prayer Total 3-Ptr Rebounds 8 Piagod, Tre * 1-1 1-1 0.0 2 4 0 11 Rebounds FG-FGA FG-FGA FT-FTA Off Def Tot PF T A TO Bik Stil 2 2 4 1 1 1 1 0 0 0 1 2 1 1 1 0 0 1 0 0 1 0 0 0 1 1 0 0 0 <td cols<="" th=""></td>	
## Player FG-FGA FG-FGA FT-FTA Off Def TD P TP A TO Bik Sti 05 Hagood,Tre * 1-1 1-1 0-0 2 2 4 1 3 2 4 0 1 11 Robinson,Hershey * 5-11 2-7 0-2 2 2 2 2 2 2 0 1 12 Brisco,John * 3-14 0-5 0-0 0 0 1 3 2 0 1 1 0 1 3 3 0 0 0 1 3 0 0 0 0 1 1 0 1 0 0 1 1 0 0 1 1 0 0 1 1 0 0 0 1 0 0 1 0 0 1 0 0 0	
55 Hagood,Tre * 1-1 1-1 0-0 2 2 4 1 3 2 4 0 1 11 Robinson,Hershey * 5-11 2-7 0-2 2 2 4 2 12 2 2 0 1 12 Brisco,John * 3-14 0-5 0-0 0 0 0 1 3 2 2 0 1 31 Scott,Montrael * 1-5 1-4 0-0 0 0 0 1 3 0 1 0 0 1 1 0 0 1 0 0 1 1 0 1 0 1 0 1 1 0 1 0 1 0 0 1 0 0 1 0 1 0 1 0 0 1 0 0 1 0 0 1 0 0 1 0 0 1 0 0 0 0 0 0	
11 Robinson,Hershey * 5-11 2-7 0-2 2 2 4 2 12 2 0 1 12 Brisco,John * 3-14 0-5 0-0 0 0 0 2 6 2 0 1 12 Brisco,John * 1-5 1-4 0-0 0 0 0 2 6 2 0 1 13 Soctt,Montrael * 1-5 1-4 0-0 0 0 1 3 0 2 0 1 1 0 1 1 0 1 1 0 0 1 1 0 1 1 0 1 1 0 0 1 1 0 1 1 0 1 1 0 1 1 0 1 1 0 1 1 0 1 1 0 1 1 0 1 1 0 1 1 0 1 1 0 1 1 0	
2 Brisco, John * 3-14 0-5 0-0 0 0 2 6 2 2 0 1 1 Scott, Montrael * 1-5 1-4 0-0 0 0 1 3 0 2 0 1 5 Onuxkumuche, Reggis * 0-0 0 0 0 0 1 2 0 0 1 1 0 0 1 1 0 0 1 1 0 0 1 1 0 0 1 1 0 1 1 0 1 1 0 1 0 1 1 0 1 0 1 0 1 0 1 0 1 0 1 0 1 0 0 1 0 0 0 0 1 0 <t< td=""></t<>	
1 Scott, Montrael * 1-5 1-4 0-0 0 0 0 1 3 0 2 0 5 Onwukamuche, Reggis * 0-0 0-0 1 1 2 0 0 1 1 0 0 1 1 0 0 1 1 0 0 1 1 0 0 1 1 0 1 0 1 1 0 0	
is Onwukamuche,Reggis * 0-0 0-0 0 1 1 2 4 0 0 1 1 0 0 Adams,Andre 1-2 0-0 2-2 0 0 0 1 4 1 0 1 1 Surles,Rashaan 2-4 0-1 0-0 0 1 1 0 1 0 1 0 0 1 1 0 1 0 1 0 0 1 0 1 0 1 0 1 0 1 0 1 0 1 0 1 0 0 1 0 0 1 0 0 1 0 <	
1-2 0-0 2-2 0 0 1 4 1 0 1 0 1 1 1 0 0 1 0 0 1 0 0 1 0 0 1 0 0 0 0 0 0 0 0 0 1 0 0 1 1 0 1 1 0 1 1 0 1 1 0 1 1 0 1 1 </td	
3 Munks,Louis 1-9 0-6 5-6 0 1 1 0 7 1 3 0 0 5 Agho,Patrick 2-4 0-0 0-0 1 3 4 2 4 0 1 1 0 7 1 3 0 0 5 Agho,Patrick 2-4 0-0 0-0 1 3 4 2 4 0 1 0 0 0 Montgomery,Jules 1-5 0-0 1-2 1 1 2 4 3 0 1 0 0 2 Jenkins,Rasi 0-0 0-0 2-2 2 1 2 0 <	
s Agho,Patrick 2-4 0-0 0-0 1 3 4 2 4 0 1 1 0 ∞ Montgomery,Jules 1-5 0-0 1-2 1 1 2 4 3 0 1 0 0 2 2 1 1 2 4 3 0 1 0 0 2 2 4 3 0 1 0 0 2 2 1 3 4 3 0 1 0 0 2 2 1 3 4 3 0 1 0 0 2 2 1 3 4 3 0 1 0 0 2 2 1 2 0 0 0 0 2 2 1 2 0 0 0 0 2 1 2 0 0 0 0 2 2 1 2 0 0	
0 Montgomery,Jules 1-5 0-0 1-2 1 1 2 4 3 0 1 0 0 2 Jenkins,Rasi 0-0 0-0 2-2 0 2 2 1 2 0	
2 Jenkins,Rasi 0-0 0-0 2-2 0 2 2 1 2 0 0 0 0	
Team 4 3 7 Totals 19-65 4-27 10-14 13 18 31 20 52 8 20 2 7	
FG % 1st Half: 10-31 32.3% 2nd half: 9-34 26.5% Game: 19-65 29.2% D	
FG % 1st Half: 4-18 22.2% 2nd half: 0-9 0.0% Game: 4-27 14.8% R4 FT % 1st Half: 4-6 66.7% 2nd half: 6-8 75.0% Game: 10-14 71.4%	
SYU 100 • 8-3, 0-0 Total 3-Ptr Rebounds	
# Player FG-FGA FG-FGA FT-FTA Off Def Tot PF TP A TO BIk Sti	
00 MIKA, Eric * 4-8 0-0 7-11 3 3 6 3 15 1 3 1 0	
2 CARLINO, Matt * 2-2 0-0 3-4 0 1 1 1 7 7 6 0 4	
13 HAWS, Tyler * 7-11 4-6 1-2 1 4 5 1 19 1 2 0 1	
5 COLLINSWORTH, Kyle * 7-12 0-1 5-8 1 5 6 1 19 3 0 2 0	
3 AUSTIN, Nate * 3-5 0-0 2-2 2 9 11 1 8 4 0 0 4	
2 SHARP, Josh 2-3 0-0 0-0 1 1 2 0 4 0 0 0 0	
I3 JOHNSTON, Andrew I-1 I-1 O-0 O I I O	
23 HALFORD, Skyler 2-5 1-2 2-2 0 0 0 1 7 3 1 0 2	
13 HALFORD, Skyler 2-5 1-2 2-2 0 0 1 7 3 1 0 2 24 BARTLEY IV, Frank 2-5 1-1 0-0 0 4 4 1 5 6 3 1 1	
BARLFORD, Skyler 2-5 1-2 2-2 0 0 1 7 3 1 0 2 24 BARTLEY IV, Frank 2-5 1-1 0-0 0 4 4 1 5 6 3 1 1 2 14 WORTHINGTON, Luke 1-1 0-0 0 0 1 0 1 2 1 0 0 0 1 1 2 1 0 0 1 1 2 1 0 0 1 1 2 1 0 0 1 1 2 1 0 0 1 1 2 1 0 0 1 1 2 1 0 0 1 1 2 1 0 0 1 1 1 1 1 1 1 1 1 1 1 1 1 1 1 1 1 1 1	
13 HALFORD, Skyler 2-5 1-2 2-2 0 0 0 1 7 3 1 0 2 4 BARTLEY IV, Frank 2-5 1-1 0-0 0 4 4 1 5 6 3 1 1 0 0 0 1 1 5 6 3 1 1 0	
HALFORD, Skyler 2-5 1-2 2-2 0 0 1 7 3 1 0 2 4 BARTLEY IV, Frank 2-5 1-1 0-0 0 4 4 1 5 6 3 1 1 1 WORTHINGTON, Luke 1-1 0-0 0-0 1 0 1 1 2 1 0 0 5 PINGREE, Graham 0-0 0 <td< td=""></td<>	
HALFORD, Skyler 2-5 1-2 2-2 0 0 0 1 7 3 1 0 2 HALFORD, Skyler 2-5 1-1 0-0 0 4 4 1 5 6 3 1 1 HALFORD, Skyler 2-5 1-1 0-0 0 4 4 1 5 6 3 1 1 HORGEE, Graham 0-0 0	
13 HALFORD, Skyler 2-5 1-2 2-2 0 0 0 1 7 3 1 0 2 4 BARTLEY IV, Frank 2-5 1-1 0-0 0 4 4 1 5 6 1 1 0 2 1 WORTHINGTON, Luke 1-1 0-0 0 0 1 1 2 1 0	
23 HALFORD, Skyler 2-5 1-2 2-2 0 0 0 1 7 3 1 0 2 24 BARTLEY IV, Frank 2-5 1-1 0-0 0 4 4 1 5 6 3 1 0 2 24 BARTLEY IV, Frank 1-1 0-0 0-0 1 0 1 2 1 0 0 0 14 WORTHINGTON, Luke 1-1 0-0 0-0 0 0 0 1 2 1 0 <t< td=""></t<>	
BALFORD, Skyler 2-5 1-2 2-2 0 0 1 7 3 1 0 2 44 BARTLEY IV, Frank 2-5 1-1 0-0 0 4 4 1 5 6 3 1 1 0 2 44 BARTLEY IV, Frank 2-5 1-1 0-0 0 4 4 1 5 6 3 1 1 0 0 0 1 1 2 1 0 0 0 0 1 1 2 1 0	
33 HALFORD, Skyler 2-5 1-2 2-2 0 0 0 1 7 3 1 0 2 4 BARTLEY IV, Frank 2-5 1-1 0-0 0 4 4 1 5 6 3 1 0 2 4 BARTLEY IV, Frank 1-1 0-0 0-0 1 0 1 2 1 0	

Score by periods	1st	2nd	Total
Prairie View A&M	28	24	52
BYU	46	54	100

Brigham Young 96 • 7-3

Brigham Young 96 • 7-3		Total	2 D+r		Dob	ound								
## Player		Total FG-FGA	3-Ptr	FT-FTA		ound Def T	ot	PF	TP	А	то	Blk	Stl	Min
00 MIKA, Eric	f	6-11	0-0	6-7	5	3	8	4	18	0	0	0	1	28
33 AUSTIN, Nate	f	0-0	0-0	0-0	1	4	5	5	0	2	0	0	0	19
02 CARLINO, Matt	g	9-18	1-5	4-4	0	3	3	2	23	6	1	0	0	28
03 HAWS, Tyler	g	9-16	1-3	6-6	1	2	3	4	25	1	2	1	0	35
 COLLINSWORTH, Kyle SHARP, Josh 	g	4-9 0-0	2-3 0-0	4-7 0-0	1	6 1	7	3 0	14 0	3 0	5 1	0	0	37 2
20 WINDER, Anson		0-0	0-0	0-0	0	1	1	1	0	0	0	0	0	6
23 HALFORD, Skyler		1-3	0-0	0-1	0	1	1	1	2	2	0	0	1	14
24 BARTLEY IV, Frank		4-10	0-2	6-8	1	1	2	2	14	1	1	0	1	24
41 WORTHINGTON, Luke		0-0	0-0	0-0	0	0	0	2	0	0	1	0	0	7
Team Totals	_	33-68	4-13	26-33	2	22 3	2 33	24	96	15	11	1	3	200
Totals	204							.5%	901	15	11	1		
3FG % 1st Half: 2-6 33.3%	2nd	l half: 19 l half: 2 l half: 15	-7 28.6	5% Gan		4-13	30	.8% .8%					R	Deadball ebounds 5,2
		Total	3-Ptr		1	ound	- I							
## Player		FG-FGA		FT-FTA		Def T		PF	TP	A		Blk	Stl	Min
22 CARTER, Sampson	f f	7-10	1-3	5-6	1	2	3	5	20	1	4	0	0	30
 PUTNEY, Raphiael LALANNE, Cady 	C	4-7 2-3	3-6 0-0	4-5	0	2	2	3	15 5	1	2	0	0	22 21
02 GORDON, Derrick	g	4-9	0-1	2-4	0	2	2	1	10	6	2	0	2	36
03 WILLIAMS, Chaz	g	9-14	5-7	9-9	1	2	3	3	32	15	1	0	0	34
00 DYSON, Demetrius		0-0	0-0	0-0	0	1	1	1	0	0	0	0	0	3
01 ESHO, Maxie		6-10	0-1	0-0	0	6	6	3	12	0	2	2	2	26
 05 SANTEE, Clyde 11 BERGANTINO, Tyler 		0-0 0-0	0-0 0-0	0-0	0	0	0	0	0	0	0	0	0	0+
11 BERGANTINO, Tyler 12 DAVIS, Trey		3-10	0-5	5-6	0	3	3	0	11	6	2	0	0	17
24 BERGER, Seth		0-0	0-0	0-0	0	0	0	0	0	0	0	0	0	0+
Team					2	3	5							
Totals		35-63	9-23	26-31	4	25 2	29	24	105	29	14	6	4	200
3FG % 1st Half: 5-15 33.3%	2nd		-29 58.6 -8 50.0 -18 83.3)% Gan		5-63 9-23 6-31	39	.6% .1% .9%						Deadball ebounds 5,1
Officials: Tony Crisp, Damon Willia Technical fouls: Brigham Young-MI Massachusetts-WILLIAMS, Chaz. Attendance: 7331 Sellout	IKA	, Eric; HA	.WS, Tyle	r.										
Score by periods 1s Brigham Young 4			ətal Ə6			Points		In Pain	0 t T/		2nd Chanc		est eak	Bench
Massachusetts 5			05			BYU UMASS	c	42 50	2		13 7	-	8 9	16 23
							5	50		-				
Last FG - BYU 2nd-00:13, UMASS 2nd- Largest lead - BYU by 5 1st-16:20, UM	02:4 ASS	41. by 17 2nd	I-05:25.				5	9	Score ti .ead ch	ed -			-	
Last FG - BYU 2nd-00:13, UMASS 2nd- Largest lead - BYU by 5 1st-16:20, UM, Official Basketball Box Sc BYU vs Utah 12/14/13 8:00 pm at Salt BYU 64 • 8-4	ore	by 17 2nd	ne Tota		an C	Stati	sti er)	ŝ	Score ti	ed -				
Official Basketball Box Sc BYU vs Utah 12/14/13 8:00 pm at Salt	ore	e Gai ake Cit	ne Tota y, UT (I	Huntsm	i an C Ret	Statis	sti er)	ŝ	Score ti	ed -	d - 1		Stl	Min
Official Basketball Box Sc BYU vs Utah 12/14/13 8:00 pm at Salt BYU 64 • 8-4 ## Player 00 MIKA, Eric	or t La	e Gai ake Cit Total FG-FGA 5-10	me Tota y, UT (I ^{3-Ptr} FG-FGA 0-0	Huntsm FT-FTA 2-6	Ret Off 7	Statis Cente Dound Def T 3 1	sti er) s ot 10	es PF 2	Score ti lead ch	ed - ange	d - 1 TO 2	Blk 1	Stl 1	28
BYU 64 • 8-4 ## Player 00 MIKA, Eric 33 AUSTIN, Nate	ore t La	e Gai ake Cit Total FG-FGA 5-10 1-2	me Tota y, UT (I 3-Ptr FG-FGA 0-0 0-0	Huntsm FT-FTA 2-6 0-0	Ret Off 7 2	Statis Cente Def T 3 1 1	sti s s tot 10 3	PF 2 4	Score ti ead ch TP 12 2	ed - ange A 2 0	TO 2 1	Blk 1 2	Stl 1 1	28 19
Largest lead - BYU by 5 1st-16:20, UM. Official Basketball Box Sc BYU vs Utah 12/14/13 8:00 pm at Salt BYU 64 • 8-4 ## Player 00 MIKA, Eric 33 AUSTIN, Nate 02 CARLINO, Matt	oro t Li f g	by 17 2nd ake Cit: Total FG-FGA 5-10 1-2 3-15	me Tota y, UT (I ^{3-Ptr} FG-FGA 0-0 0-0 1-5	FT-FTA 2-6 0-0 0-2	Reb Off 7 2 0	Statis Cente Def T 3 1 1 4	sti er) s iot 10 3 4	PF 2 4 3	TP 12 7	ed - ange A 2 0 0	TO 2 1 2	Blk 1 2 0	Stl 1 1 2	28 19 20
BYU 64 • 87U by 5 1st-16:20, UM Official Basketball Box Sc BYU vs Utah 12/14/13 8:00 pm at Salt BYU 64 • 8-4 ## Player 00 MIKA, Eric 33 AUSTIN, Nate 02 CARLINO, Matt 03 HAWS, Tyler	or t Li	by 17 2nd e Gan ake Cit: FG-FGA 5-10 1-2 3-15 3-11	me Tota y, UT (I ^{3-Ptr} FG-FGA 0-0 0-0 1-5 1-4	FT-FTA 2-6 0-0 0-2 7-9	Ret Off 7 2 0 0	Statis Cente Def T 3 1 1	sti er) s ot 10 3 4 6	PF 2 4 3 2	TP 12 7 14	A A 2 0 0 1	TO 2 1 2 0	Blk 1 2 0 0	Stl 1 1 2 1	28 19 20 34
Largest lead - BYU by 5 1st-16:20, UM. Official Basketball Box Sc BYU vs Utah 12/14/13 8:00 pm at Salt BYU 64 • 8-4 ## Player 00 MIKA, Eric 33 AUSTIN, Nate 02 CARLINO, Matt	oro t Li f g	by 17 2nd ake Cit: Total FG-FGA 5-10 1-2 3-15	me Tota y, UT (I ^{3-Ptr} FG-FGA 0-0 0-0 1-5	FT-FTA 2-6 0-0 0-2	Reb Off 7 2 0	Statis Cente Def T 3 1 1 4 6	sti er) s iot 10 3 4	PF 2 4 3	TP 12 7	ed - ange A 2 0 0	TO 2 1 2	Blk 1 2 0	Stl 1 1 2	28 19 20
Official Basketball Box Sc BYU vs Utah 12/14/13 8:00 pm at Salt BYU 64 • 8-4 ## Player 00 MIKA, Eric 03 AUSTIN, Nate 02 CARLINO, Matt 03 HAWS, Tyler 05 COLLINSWORTH, Kyle 12 SHARP, Josh 20 WINDER, Anson	or t Li	total FG-FGA 5-10 1-2 3-15 3-11 2-3 2-4	me Tota 3-Ptr FG-FGA 0-0 0-0 1-5 1-4 0-2 0-1 1-3	FT-FTA 2-6 0-0 0-2 7-9 6-10 0-1 2-3	Ret Off 7 2 0 0 2 1 0	Statis cente bound Def T 3 1 4 6 7 2 1	sti er) s 10 3 4 6 9 3 1	PF 2 4 3 2 0 2 1	TP 12 2 7 14 12 4 7	ed - ange A 2 0 0 1 4 4 1 1	TO 2 1 2 0 2 0 1	Blk 1 2 0 0 1 1 1 0	Stl 1 1 2 1 1 1 0 1	28 19 20 34 37 15 13
Argest lead - BYU by 5 1st-16:20, UM Official Basketball Box Sc BYU vs Utah 12/14/13 8:00 pm at Salt BYU 64 • 8-4 ## Player 00 MIKA, Eric 33 AUSTIN, Nate 02 CARLINO, Matt 03 HAWS, Tyler 15 COLLINSWORTH, Kyle 12 SHARP, Josh 20 WINDER, Anson 23 HALFORD, Skyler	or t Li	by 17 2nd ake Cit Total FG-FGA 5-100 1-2 3-15 3-11 3-11 2-3 2-4 2-3	me Tota 3-Ptr FG-FGA 0-0 0-0 1-5 1-4 0-2 0-1 1-3 2-2	Huntsm 2-6 0-0 0-2 7-9 6-10 0-1 2-3 0-0	Ret Off 7 2 0 0 2 1 0 0 2 1 0 0	Statis Cente Def T 3 1 4 6 7 2 1 0	sti er) s iot 10 3 4 6 9 3 1 0	PF 2 4 3 2 0 2 1 3	TP 12 2 7 14 12 4 7 6	ed - ange A 2 0 0 1 4 1 1 0	TO 2 1 2 0 2 0 1 1	Blk 1 2 0 0 1 1 0 0 0	Stl 1 1 1 1 1 1 1 1 1 1 1 1	28 19 20 34 37 15 13 12
Argest lead - BYU by 5 1st-16:20, UM Official Basketball Box Sc BYU vs Utah 12/14/13 8:00 pm at Salt BYU 64 • 8-4 ## Player 00 MIKA, Eric 33 AUSTIN, Nate 02 CARLINO, Matt 03 HAWS, Tyler 05 COLLINSWORTH, Kyle 12 SHARP, Josh 20 WINDER, Anson 23 HALFORD, Skyler 24 BARTLEY IV, Frank	or t Li	by 17 2nc Gan ake Cit FG-FGA 5-10 1-2 3-11 3-11 2-3 2-4 2-3 0-5	me Tota 3-Ptr FG-FGA 0-0 1-5 1-4 0-2 0-1 1-3 2-2 0-2	FT-FTA 2-6 0-0 0-2 7-9 6-10 0-1 2-3 0-0 0-0	Reb Off 7 2 0 0 2 1 0 0 0 0 0 0 0	Statis Cente Def T 3 1 4 6 7 2 1 0 3	sti s ot 10 3 4 6 9 3 1 0 3	PF 2 4 3 2 0 2 1 3 1	TP 12 7 14 12 4 7 6 0	ed - ange A 2 0 0 1 4 1 1 1 0 1	TO 2 1 2 0 2 0 1 1 1 1	Blk 1 2 0 0 1 1 0 0 1 1 0 0 1	Stl 1 1 1 2 1 1 1 0 1 1 1 0	28 19 20 34 37 15 13 12 19
Argest lead - BYU by 5 1st-16:20, UM Official Basketball Box Sc BYU vs Utah 12/14/13 8:00 pm at Salt BYU 64 • 8-4 ## Player 00 MIKA, Eric 33 AUSTIN, Nate 02 CARLINO, Matt 03 HAWS, Tyler 15 COLLINSWORTH, Kyle 12 SHARP, Josh 20 WINDER, Anson 23 HALFORD, Skyler	or t Li	by 17 2nd ake Cit Total FG-FGA 5-100 1-2 3-15 3-11 3-11 2-3 2-4 2-3	me Tota 3-Ptr FG-FGA 0-0 0-0 1-5 1-4 0-2 0-1 1-3 2-2	Huntsm 2-6 0-0 0-2 7-9 6-10 0-1 2-3 0-0	Ret Off 7 2 0 0 2 1 0 0 2 1 0 0	Statis Cente Def T 3 1 4 6 7 2 1 0	sti er) s iot 10 3 4 6 9 3 1 0	PF 2 4 3 2 0 2 1 3	TP 12 2 7 14 12 4 7 6	ed - ange A 2 0 0 1 4 1 1 0	TO 2 1 2 0 2 0 1 1	Blk 1 2 0 0 1 1 0 0 0	Stl 1 1 1 1 1 1 1 1 1 1 1 1	28 19 20 34 37 15 13 12
Official Basketball Box Sc BYU vs Utah 12/14/13 8:00 pm at Salt BYU 64 • 8-4 ## Player 00 MIKA, Eric 03 AUSTIN, Nate 02 CARLINO, Matt 03 HAWS, Tyler 05 COLLINSWORTH, Kyle 12 SHARP, Josh 00 WINDER, Anson 02 HALFORD, Skyler 04 BARTLEY IV, Frank 14 WORTHINGTON, Luke	or t Li	total FG-FGA 5-10 1-2 3-15 3-11 3-11 2-3 2-4 2-3 0-5 0-0	ne Tota 3-Ptr FG-FGA 0-0 1-5 1-4 0-2 0-1 1-3 2-2 0-2 0-0	FT-FTA 2-6 0-0 0-2 7-9 6-10 0-1 2-3 0-0 0-0	Ret Off 7 2 0 0 2 1 0 0 2 1 0 0 0 0 0 0 0 3	Statis cente cound Def T 3 1 4 6 7 2 1 0 3 0 2	sti sot 10 3 4 6 9 3 1 0 3 0 5	PF 2 4 3 2 0 2 1 3 1 1	TP 12 2 7 14 12 4 7 6 0 0	ed ange A 2 0 0 1 4 1 1 0 1 0	TO 2 1 2 0 2 0 1 1 1 1	Blk 1 2 0 0 1 1 0 0 1 1 0 0 1	Stl 1 1 1 1 1 1 1 1 1 0 0	28 19 20 34 37 15 13 12 19
Argest lead - BYU by 5 1st-16:20, UM Official Basketball Box Sc BYU vs Utah 12/14/13 8:00 pm at Salt BYU 64 • 8-4 ## Player 00 MIKA, Eric 33 AUSTIN, Nate 02 CARLINO, Matt 03 HAWS, Tyler 05 COLLINSWORTH, Kyle 12 SHARP, Josh 20 WINDER, Anson 23 HALFORD, Skyler 24 BARTLEY IV, Frank 14 WORTHINGTON, Luke Team Totals FG % 1st Half: 11-35 31.4%	ord t L:	by 17 2nc ake Cit Total FG-FGA 5-10 1-2 3-11 3-11 2-3 15 3-11 2-4 2-3 0-5 0-0 21-64 half: 10 half: 10	me Tota y, UT (I <u>FG-FGA</u> 0-0 0-0 1-5 1-4 0-2 0-1 1-3 2-2 0-0 5-19 -29 34.5 10 30.6	FT-FTA 2-6 0-0 0-2 7-9 6-10 0-1 2-3 0-0 0-0 0-0 17-31 5% Gan %6 Gan	Ret Off 7 2 0 0 2 1 0 0 0 2 1 0 0 0 0 3 15 ne: 2	Statis Def T 1 4 6 7 2 1 4 6 7 2 1 4 6 7 2 1 0 2 29 1-64	sti s ot 10 3 4 6 9 3 1 0 3 0 5 44 226	PF 2 4 3 2 0 2 1 3 1 1 1 1 9 .8%	TP 12 2 7 14 12 4 7 6 0 0	ed ange A 2 0 0 1 4 1 1 0 1 0	TO 2 1 2 0 2 0 1 1 1 1 0	Blk 1 2 0 0 1 1 0 0 1 0 0 1 0	Stl 1 1 1 1 1 1 1 1 1 0 0 0 8	28 19 20 34 37 15 13 12 19 3
Argest lead - BYU by 5 1st-16:20, UM Official Basketball Box Sc BYU vs Utah 12/14/13 8:00 pm at Salt BYU 64 • 8-4 ## Player 00 MIKA, Eric 33 AUSTIN, Nate 02 CARLINO, Matt 03 HAWS, Tyler 10 SCOLLINSWORTH, Kyle 12 SHARP, Josh 20 WINDER, Anson 21 HALFORD, Skyler 24 BARTLEY IV, Frank 41 WORTHINGTON, Luke Team Totals FG % 1st Half: 11-35 31.4% 3FG % 1st Half: 2-9 22.2%	ord t L:	by 17 2nc a Gar ake Cit FG-FGA 5-10 3-11 3-11 2-3 2-4 2-3 0-5 0-0 21-64 half: 10 half: 12 half: 12	me Tota y, UT (I FG-FGA 0-0 0-0 1-5 1-4 0-2 0-1 1-3 2-2 0-0 5-19 -29 34.5 -10 30.0 -19 63.2	FT-FTA 2-6 0-0 0-2 7-9 6-10 0-1 2-3 0-0 0-0 0-0 17-31 5% Gan %6 Gan	Ret Off 7 2 0 0 2 1 0 0 0 2 1 0 0 0 0 0 0 3 1 15 ne: 2 ne: 1	Statis Cente Def T 3 1 4 6 7 2 1 4 6 7 2 1 0 3 0 2 2 9 4 1 -64 5-19 7-31	sti solution	PF 2 4 3 2 0 2 1 3 1 1 1 1 9 .8%	TP 12 2 7 14 12 4 7 6 0 0	ed ange A 2 0 0 1 4 1 1 0 1 0	TO 2 1 2 0 2 0 1 1 1 1 0	Blk 1 2 0 0 1 1 0 0 1 0 0 1 0	Stl 1 1 1 1 1 1 1 1 1 0 0 0 8	28 19 20 34 37 15 13 12 19 3 200 Deadball ebounds
Arright lead - BYU by 5 1st-16:20, UM Official Basketball Box Sc BYU vs Utah 12/14/13 8:00 pm at Salt BYU 64 • 8-4 ## Player 00 MIKA, Eric 33 AUSTIN, Nate 02 CARLINO, Matt 03 HAWS, Tyler 05 COLLINSWORTH, Kyle 12 SHARP, Josh 20 WINDER, Anson 23 HALFORD, Skyler 24 BARTLEY IV, Frank 41 WORTHINGTON, Luke Team Totals FG % 1st Half: 11-35 31.4% 3FG % 1st Half: 5-12 41.7% Utah 81 • 9-1	ord t L:	e Gal ake Cit Total FG-FGA 5-10 1-2 3-15 3-11 2-3 -13 -11 2-3 -12 2-3 -15 0-5 0-0 21-64 haff: 12 haff: 12 haff: 12 total haff: 12 2-4 2-3 -5 -0-5 0-0 21-64 21 total 1-2 3-15 2-4 2-4 2-3 1-1 2-4 2-4 2-4 2-4 2-5 3-15 2-4 2-4 2-4 2-5 3-15 2-4 2-4 2-5 3-15 2-4 2-5 3-15 2-5 4 2-5 3-15 2-5 3-15 2-5 4 2-5 3-15 2-5 3-15 2-5 3-15 2-5 3-15 2-5 3-15 2-5 3-15 2-5 3-15 2-5 3-15 2-5 3-15 2-5 3-15 2-5 3-15 2-5 3-15 2-5 3-15 2-5 3-15 2-5 3-15 2-5 2-5 3-15 2-5 2-5 2-5 3-15 2-5 3-15 2-5 2-5 3-15 2-5 2-5 3-15 2-5 2-5 2-5 2-5 2-5 2-5 2-5 2-5 2-5 2-	me Tota 3-Ptr FG-FGA 0-0 0-0 1-5 1-4 0-2 0-1 1-3 2-2 0-0 5-19 -29 34.5 -10 30.0 -19 63.2 3-Ptr	FT-FTA 2-6 0-0 0-2 7-9 6-10 0-1 2-3 0-0 0-0 0-0 0-0 17-31 3% Gan 9% Gan	Rett Off 7 2 0 0 2 1 1 0 0 0 0 0 0 0 0 0 0 0 0 0 0	Statis cound Def T 1 4 6 7 2 1 4 0 2 1 0 2 1-64 5-19 7-31	sti s ot 10 3 4 6 9 3 1 0 5 44 32 26 54 54 s	PF 2 4 3 2 0 2 1 3 1 1 1 9 .8% .3%	TP 12 2 7 14 12 2 7 6 0 0 0	ed - aange A 2 0 0 1 4 1 1 0 1 0 1 0	TO 2 1 2 0 2 0 1 1 1 0 10	Blk 1 2 0 0 1 1 1 0 0 1 1 0 0 1 1 0 0 1 5 6	Stl 1 1 1 1 1 1 1 0 0 1 1 1 0 0 8	28 19 20 34 37 15 13 12 19 3 200 Deadball ebounds 8
Largest lead - BYU by 5 1st-16:20, UM. Official Basketball Box Sc BYU vs Utah 12/14/13 8:00 pm at Salt BYU 64 • 8-4 ## Player 00 MIKA, Eric 33 AUSTIN, Nate 02 CARLINO, Matt 03 HAWS, Tyler 05 COLLINSWORTH, Kyle 12 SHARP, Josh 00 WINDER, Anson 23 HALFORD, Skyler 24 BARTLEY IV, Frank 41 WORTHINGTON, Luke Team Totals FG % 1st Half: 11-35 31.4% 3FG % 1st Half: 5-12 41.7% Utah 81 • 9-1 ## Player	ord t Li f f g g 2nd 2nd	e Gau ake Cit Total FG-FGA 5-10 1-2 3-15 3-11 2-3 0-5 2-3 0-5 2-3 0-0 0-0 21-64 half: 10 kalf: 12 Total FG-FGA	me Tota y, UT (1 <u>FG-FGA</u> 0-0 0-0 1-5 1-4 0-2 0-1 1-3 2-2 0-0 5-19 -29 34.5 -10 30.0 -19 63.2 3-Ptr FG-FGA	FT-FTA 2-6 0-0 0-2 7-9 6-10 0-1 2-3 0-0 0-0 17-31 3% Gar 2% Gar FT-FTA	Rett Off 7 2 0 0 2 1 0 0 0 2 1 1 0 0 0 0 0 0 0 0 0	Statis Center Def T 3 1 4 6 7 2 2 9 2 9 2 9 2 9 2 9 2 9 2 9 2 9 2 9	sti s ot 10 3 4 6 9 3 1 0 3 0 5 4 4 3 2 6 5 4 5 4 5 5 4	PF 2 4 3 2 0 2 1 3 1 1 1 1 9 .8% .8% PF	TP 12 2 7 14 12 2 7 14 12 2 7 6 6 0 0 0 0	A 2 0 0 1 4 1 1 0 10 10	TO 2 1 2 0 1 1 1 1 0 10 TO	Blk 1 2 0 0 1 1 0 0 0 1 1 0 0 0 1 1 0 0 6 Blk	Stl 11 11 11 11 11 10 00 8 8 8 8 8	28 19 20 34 37 15 13 12 19 3 200 Deadball ebounds 8
Argest lead - BYU by 5 1st-16:20, UM Official Basketball Box Sc BYU vs Utah 12/14/13 8:00 pm at Salt BYU 64 • 8-4 ## Player 00 MIKA, Eric 33 AUSTIN, Nate 02 CARLINO, Matt 03 HAWS, Tyler 05 COLLINSWORTH, Kyle 12 SHARP, Josh 00 WINDER, Anson 23 HALFORD, Skyler 24 BARTLEY IV, Frank 41 WORTHINGTON, Luke Team Totals FG % 1st Half: 11-35 31.4% 3FG % 1st Half: 2-9 22.2% FT % 1st Half: 2-9 22.2% FT % 1st Half: 2-9 22.2% FT % 1st Half: 2-9 22.2% Utah 81 • 9-1 ## Player 10 Lenz, Renan	ord f f g g g 2nd 2nd 2nd	by 17 2nc by 17 2nc FG-FGA Total FG-FGA 7 7 7 7 1 7 7 7 1 7 7 1 7 7 1 7 1 1 2 3 1 1 2 3 1 1 2 3 1 1 2 3 1 1 2 3 1 1 2 3 1 1 2 3 1 1 2 3 2 1 2 3 2 3 2 1 2 3 2 3 2 3 2 3 2 3 2 3 2 3 2 3 2 3 2 3 2 3 2 3 2 3 2 3 2 3 2 3 2 3 2 3 2 3 2 3 2 3 2 3 2 3 2 3 2 3 2 3 2 3 2 3 2 3 2 3 2 3 2 3 2 3 2 3 2 3 2 3 2 3 2 3 2 3 2 3 2 3 2 3 1 5 1 1 1 3 1 1 1 1 1 1 1 1 1 1	ne Totx y, UT (I 3-Ptr FG-FGA 0-0 0-0 1-5 1-4 0-2 0-1 1-3 2-2 0-0 5-19 5-19 5-19 3-Ptr FG-FGA 0-0 0-2 0-0 5-19 6.3 3-Ptr 5-19 0-0 0-0 0-0 0-0 0-0 0-0 0-0 0-0 0-0 0-	FT-FTA 2-6 0-0 0-2 7-9 6-10 0-1 2-3 0-0 0-0 0-0 17-31 3% Gan PT-FTA 0-0	Ret Off 7 2 0 0 2 1 0 0 0 0 0 0 0 0 0 0 1 5 me: 1 1 5 me: 1 1 5 me: 1 5 0 ff 0 0 0 0 0 0 0 0 0 0 0 0 0 1 5 1 5 1 5 1	Statis Cente Def T 3 1 4 6 7 2 1 6 7 7 2 1 0 3 0 2 2 9 2 9 2 9 2 9 2 9 2 9 2 9 2 9 2 9	sti sot 10 3 4 6 9 3 1 0 5 44 32 264 54 5 4 2	PF 2 4 3 2 0 2 1 3 1 1 1 1 9 .8% .8% PF 2	TP 12 2 2 7 14 12 2 4 4 7 6 0 0 0 64	ed - aange 2 0 0 1 1 1 0 10 10 10	TO 2 1 2 0 1 1 1 1 0 10 TO 1	Blk 1 2 0 0 1 1 1 0 0 0 1 1 0 0 0 1 1 0 0 0 1 1 0 0 0 1 1 0 0 0 0 1 1 0 0 0 0 1 1 0 0 0 0 1 1 0 0 0 0 0 1 1 0	Stl 1 1 1 1 1 0 1 1 1 0 0 8 8 8 8 8 1 1	28 19 20 34 37 15 13 12 19 3 200 Deadball ebounds 8
Largest lead - BYU by 5 1st-16:20, UM. Official Basketball Box Sc BYU vs Utah 12/14/13 8:00 pm at Salt BYU 64 • 8-4 ## Player 00 MIKA, Eric 33 AUSTIN, Nate 02 CARLINO, Matt 03 HAWS, Tyler 05 COLLINSWORTH, Kyle 12 SHARP, Josh 00 WINDER, Anson 23 HALFORD, Skyler 24 BARTLEY IV, Frank 41 WORTHINGTON, Luke Team Totals FG % 1st Half: 11-35 31.4% 3FG % 1st Half: 5-12 41.7% Utah 81 • 9-1 ## Player	ord t Li f f g g 2nd 2nd	e Gau ake Cit Total FG-FGA 5-10 1-2 3-15 3-11 2-3 2-4 2-3 0-5 2-3 0-0 0-0 21-64 half: 10 kalf: 12 Total FG-FGA	me Tota y, UT (1 <u>FG-FGA</u> 0-0 0-0 1-5 1-4 0-2 0-1 1-3 2-2 0-0 5-19 -29 34.5 -10 30.0 -19 63.2 3-Ptr FG-FGA	FT-FTA 2-6 0-0 0-2 7-9 6-10 0-1 2-3 0-0 0-0 17-31 3% Gar 2% Gar FT-FTA	Rett Off 7 2 0 0 2 1 0 0 0 2 1 1 0 0 0 0 0 0 0 0 0	Statis Center Def T 3 1 4 6 7 2 2 9 2 9 2 9 2 9 2 9 2 9 2 9 2 9 2 9	sti s ot 10 3 4 6 9 3 1 0 3 0 5 4 4 3 2 6 5 4 5 4 5 5 4	PF 2 4 3 2 0 2 1 3 1 1 1 1 9 .8% .8% PF	TP 12 2 7 14 12 2 7 14 4 7 6 6 0 0 0	A 2 0 0 1 4 1 1 0 10 10	TO 2 1 2 0 1 1 1 1 0 10 TO	Blk 1 2 0 0 1 1 0 0 0 1 1 0 0 0 1 1 0 0 6 Blk	Stl 11 11 11 11 11 10 00 8 8 8 8 8	28 19 20 34 37 15 13 12 19 3 200 Deadball ebounds 8
Largest lead - BYU by 5 1st-16:20, UM. Official Basketball Box Sc BYU vs Utah 12/14/13 8:00 pm at Salt BYU 64 • 8-4 ## Player 00 MIKA, Eric 33 AUSTIN, Nate 02 CARLINO, Matt 03 HAWS, Tyler 05 COLLINSWORTH, Kyle 12 SHARP, Josh 00 WINDER, Anson 23 HALFORD, Skyler 24 BARTLEY IV, Frank 11 WORTHINGTON, Luke Team Totals FG % 1st Half: 11-35 31.4% 3FG % 1st Half: 2-9 22.2% FT % 1st Half: 2-9 22.2% FT % 1st Half: 5-12 41.7% Utah 81 • 9-1 ## Player 10 Lenz, Renan 11 Taylor, Brandon 11 Taylor, Brandon	ord f f g g g 2nd 2nd 2nd f f	e Gau FG-FGA	ne Tota 3-Ptr (1) FG-FGA 0-0 0-0 1-5 1-4 0-2 0-1 1-3 2-2 0-0 0-0 -1-3 3-2 2-2 0-0 0-0 -1-3 3-2 2-2 0-0 0-0 0-0 0-0 0-0 0-0 0	FT-FTA 2-6 0-0 7-9 6-10 0-1 2-3 0-0 0-1 2-3 0-0 0-0 17-31 5% Gar FT-FTA 0-0 17-31 5% Gar FT-FTA 0-0 4-4 2-2 2-4	Ret Off 7 2 0 0 2 1 0 0 0 2 1 1 0 0 0 0 3 15 ne: 1 Ret Off 0 1 1 0 0 1 1 0 0 0 0 0 0 0 1 0 0 0 0	Stati: Center bound Def T 3 1 1 4 6 7 2 2 2 2 2 2 2 2 2 2 2 2 2	sti s ot 10 3 4 6 9 3 1 0 5 4 4 3 2 6 2 3 5 0 1 2 6 2 3 1 0 5 1 2 6 2 3 1 0 5 1 2 6 1 1 1 1 1 1 1 1 1 1 1 1 1	PF 2 4 3 2 0 2 1 3 1 1 1 1 9 8% .8% PF 2 3 4 1	TP 12 2 7 14 12 2 7 7 14 4 7 6 0 0 0 0 0 0 11 8 8 8	A 2 0 0 1 4 1 1 0 10 10 10 5 5 5 1	TO 2 1 2 0 2 0 1 1 1 1 0 2 0 1 1 1 1 0 10 10	Blk 1 2 0 0 0 1 1 1 0 0 0 1 1 1 0 0 1 1 1 0 0	Stl 1 1 1 1 1 1 1 1 1 1 1 1 1 1 1 2 0	28 19 20 34 37 15 13 12 19 3 200 Deadball ebounds 8 Min 8 8 38 30 26
Arright lead - BYU by 5 1st-16:20, UM Official Basketball Box Sc BYU vs Utah 12/14/13 8:00 pm at Salt BYU 64 • 8-4 ## Player 00 MIKA, Eric 33 AUSTIN, Nate 02 CARLINO, Matt 03 HAWS, Tyler 05 COLLINSWORTH, Kyle 12 SHARP, Josh 14 WUSR, Anson 23 HALFORD, Skyler 24 BARTLEY IV, Frank 41 WORTHINGTON, Luke Team Totals FG % 1st Half: 2-9 22.2% FT % 1st Half: 5-12 41.7% Utah 81 • 9-1 ## Player 10 Lenz, Renan 21 Loveridge, Jordan 11 Taylor, Brandon 14 Tucker, Dakarai 55 Wright, Delon	ord t L: f f g g g 2nd 2nd 2nd 2nd 2nd	by 17 2nc a	ne Toti y, UT (I FG-FGA 0-0 0-0 1-5 1-4 0-2 0-1 1-3 2-2 0-2 0-0 5-19 5-19 3-Ptr FG-FGA 3-Ptr FG-FGA 0-0 0-0 3-Ptr 3-Ptr 5-19 6-3,7 7 9-2 6-3,2 9-2 6-2 0-2 0-2 0-2 0-2 0-2 0-0 0-0 0-0 0-1 5-19 1-5 0-2 0-2 0-2 0-2 0-2 0-2 0-2 0-2 0-2 0-2	FT-FTA 2-6 0-0 0-2 7-9 0-1 2-3 0-1 2-3 0-0 0-0 0-0 0-0 0-0 0-0 0-0 7-9% Gar FT-FTA 0-0 0-0 0-0 0-0 0-0 0-1 2-2 2-4 2-2 2-4 2-2 2-4 2-2 2-4 2-5 2-6	Ret Off 7 2 0 0 2 1 1 0 0 0 0 0 0 0 0 0 0 0 0 0 0	Statis Sente bound Def T 3 1 1 4 6 7 2 1 4 6 7 2 2 9 2 1 -64 -5-19 7-31 bound Def T 2 9 2 -1 -1 -6 -1 -1 -1 -1 -1 -1 -1 -1 -1 -1	sti s ot 10 3 4 6 9 3 1 0 5 14 3 0 5 14 3 2 2 6 2 3 6	PF 2 4 3 2 0 2 1 3 1 1 1 9 .8% .3% .8% PF 2 3 4 1 3	TP 12 2 7 14 12 2 7 7 4 4 7 6 6 0 0 0 0 21 8 8 16	A 2 0 0 1 4 1 1 0 10 10 10 5 5 1 7	TO 2 1 2 0 2 1 1 1 1 0 10 10 10 10 10 4	Blk Blk 0 1 0 0 1 0 0 1 0 1 0 1 0 1 1 0 1 0 1 0 1 0 1 0 1 0 1 0 1 0 0 1 1 0 0 0 0 1 1 0 0 0 0 0 1 1 0 0 0 0 0 1 0 1 0 0 0 0 1 0 1 0 0 0 0 0 0 1 0 0 0 0 0 1 0 0 0 0 0 1 0 0 0 0 0 0 0 0 0 0 0 0 0	Stl 1 1 1 1 1 0 1	28 19 20 34 37 15 13 12 19 3 200 2eadball ebounds 8 8 Min 8 38 30 26 38
Largest lead - BYU by 5 1st-16:20, UM Official Basketball Box Sc BYU vs Utah 12/14/13 8:00 pm at Salt BYU 64 • 8-4 ## Player 00 MIKA, Eric 33 AUSTIN, Nate 02 CARLINO, Matt 03 HAWS, Tyler 05 COLLINSWORTH, Kyle 12 SHARP, Josh 02 WINDER, Anson 23 HALFORD, Skyler 24 BARTLEY IV, Frank 41 WORTHINGTON, Luke Team Totals FG % 1st Half: 11-35 31.4% 97G % 1st Half: 2-9 22.2% FT % 1st Half: 5-12 41.7% Utah 81 • 9-1 ## Player 10 Lenz, Renan 11 Taylor, Brandon 14 Tucker, Dakarai 5 Wright, Delon 03 Onwas, Princeton	ord t L: f f g g g 2nd 2nd 2nd 2nd 2nd 2nd	by 17 2nc by 17 2nc FG-FGA FG-FGA 5-10 1-2 3-15 3-11 3-11 3-11 3-11 3-11 3-11 3-11	ne Totx y, UT (I 3-Ptr FG-FGA 0-0 0-0 1-5 1-4 0-2 0-1 1-3 2-2 0-0 5-19 -29 3-4, 0-0 3-9 3-Ptr FG-FGA 0-0 0-0 0-0 0-0 0-2 0-0 0-0 0-0	FT-FTA 2-6 0-0 0-2 7-9 0-1 2-3 0-1 2-3 0-1 2-3 0-1 17-31 17-31 9% Gam FT-FTA 0-0 4-4 0-6 4-2 2-4 6-6 0-1	Retuined and a constraint of the second seco	Statis Center Def T 3 1 1 4 6 7 2 2 9 2 9 2 9 2 9 2 9 2 9 2 9 2 9 2 1 -64 5-19 0 0 2 2 9 2 9 2 1 1 -64 5-19 5 4	sti s ot 10 3 4 6 9 3 1 0 3 0 5 4 4 2 26 5 5 5 5	PF 2 4 3 2 0 2 1 3 1 1 1 1 9 .8% .3% .8% PF 2 3 4 1 3 3 3	TP 12 2 7 14 12 2 7 14 4 7 6 6 0 0 0 64 64 7 7 12 12 2 8 8 8 16 2	A A 2 0 0 1 4 1 1 0 1 0 1 0 1 0 1 0 1 0 5 5 1 7 7 0	TO 2 1 2 0 0 1 1 1 0 0 1 0 1 0 1 0 1 0 1 0	Blk 1 2 0 0 1 1 1 0 0 0 1 1 0 0 0 1 1 1 0 0 1 1 0 0 1 1 0 0 0 1 1 0 0 0 1 1 0 0 0 0 1 1 0 0 0 0 1 1 0 0 0 0 0 1 0	Stl 1 1 1 1 1 1 1 0 0 1 1 1 2 0 0 8 8 8 1 1 1 2 1 1 1 2 1 1 1 2 1 1 1 2 1 1 1 2 1 1 1 2 1 1 1 2 1 1 1 2 1 1 1 2 1 1 1 2 1 1 1 2 1 1 1 2 1 1 1 2 1 1 1 2 1 1 1 1 2 1 1 1 1 1 1 1 1 1 1 1 1 1	28 19 20 34 37 15 13 12 19 3 200 200 200 200 200 200 8 8 8 8 38 30 26 38 38 30 26 38 37 17
Argest lead - BYU by 5 1st-16:20, UM Official Basketball Box Sc BYU vs Utah 12/14/13 8:00 pm at Salt BYU 64 • 8-4 ## Player 00 MIKA, Eric 33 AUSTIN, Nate 02 CARLINO, Matt 03 HAWS, Tyler 05 COLLINSWORTH, Kyle 12 SHARP, Josh 00 WINDER, Anson 23 HALFORD, Skyler 24 BARTLEY IV, Frank 14 WORTHINGTON, Luke Team Totals FG % 1st Half: 2-9 FT % 1st Half: 2-9 FT % 1st Half: 2-9 FT % 1st Half: 2-9 FT % 1st Half: 5-12 41.7% Utah 81 • 9-1 ## Player 10 Lenz, Renan 11 Taylor, Brandon 11 Taylor, Brandon 14 Tucker, Dakarai 55 Wright, Delon 03 Onwas, Princeton 05 Van Dyke, Parker	ord t L: f f g g g 2nd 2nd 2nd 2nd 2nd 2nd	e Gal ake Cit Total FG-FGA 5-10 1-2 3-15 3-11 2-3 -3-5 0-5 2-4 2-3 -5 0-0 21-64 half: 3 half: 10 half: 3 half: 12 Total FG-FGA 0-0 7-18 2-11 Cotal FG-FGA 0-0 7-18 2-7 5-10 1-4 2-4	ne Toti y, UT (I FG-FGA 0-0 0-0 1-5 1-4 0-2 0-1 3-2 2-0-2 0-1 3-2 7-19 3-9 3-Ptr FG-FGA 0-0 0-0 0-0 3-Ptr FG-FGA 0-0 0-0 0-0 0-1 5-19 3-9 3-9 2-6 0-2 0-2 0-2 0-2 2-4	Huntsm FT-FTA 2-6 6-10 0-0 0-2 7-9 0-0 0-2 -2 -3 0-0 0-0 -1 17-31 3 ⁻⁶ 6-a 0-0 0-0 -1 -2 -3 -3 -0 0-0 -0 -0 -0 -1 -1 -3 -3 -0 -0 -0 -0 -0 -0 -1 -1 -3 -0 -0 -0 -0 -0 -0 -1 -1 -3 -0 -0 -0 -0 -0 -0 -1 -1 -3 -0 -0 -0 -0 -0 -0 -0 -0 -0 -0	Ret Off 7 2 0 0 0 2 1 0 0 0 0 0 0 0 0 0 0 0 0 0 0	Statis Center Dound Def T 3 1 1 4 6 7 7 2 1 4 6 7 7 3 0 2 2 9 6 4 5 1 9 7 -31 0 0 2 2 9 6 4 5 19 7 -31 1 4 0 0 2 2 9 7 -1 1 0 3 0 0 2 2 9 7 1 -1 1 0 3 1 1 4 6 7 7 1 1 4 6 7 7 1 1 4 6 7 7 1 1 4 6 7 7 1 1 4 6 7 7 1 1 4 6 7 7 1 1 4 6 7 7 1 1 4 6 7 7 1 1 4 6 7 7 1 1 4 6 7 7 1 1 4 6 7 7 1 1 4 6 7 7 7 1 1 4 6 7 7 1 1 4 6 7 7 7 1 1 4 6 7 7 7 7 7 1 1 4 6 7 7 7 1 1 4 7 7 7 7 7 7 7 7 7 7 7 7 7 7	sti s ot 10 3 4 6 9 3 1 0 3 0 5 4 32265 s ot 2 6 2 3 6 5 2	PF 2 4 3 2 0 2 1 1 3 1 1 1 1 9 F 7 2 3 % 8% 8% PF 2 3 3% 8% 8%	TP 12 2 2 7 14 12 2 2 7 6 0 0 0 0 21 1 8 8 8 16 6 2 6	A 2 0 0 1 4 1 1 1 0 10 10 10 5 5 5 1 7 0 0 0	TO 2 1 2 0 2 0 1 1 1 1 0 10 10 10 10 2 0 0 1 1 2 2 0 0 4 0 0 0 0 0 0 0 0 0 0 0 0 0 0 0	Blk 1 2 0 0 1 1 1 0 0 1 1 0 0 1 1 0 0 1 1 0 0 1 1 0 0 0 0 1 1 0 0 0 0 0 0 1 1 0 0 0 0 0 0 1 1 0	Stl 11 11 11 10 0 11 11 0 8 8 8 8 8 8 8 8 8	28 19 20 34 37 15 13 12 19 3 200 Decedball ebounds 8 8 Min 8 8 38 30 26 38 17 11
BYU 64 • 8-4 ## Player 00 MIKA, Eric 33 AUSTIN, Nate 02 CARLINO, Matt 03 HAWS, Tyler 05 COLLINSWORTH, Kyle 12 SHARP, Josh 20 WINDER, Anson 21 HALFORD, Skyler 24 BARTLEY IV, Frank 41 WORTHINGTON, Luke Totals FG % 1st Half: 11-35 31.4% 3FG % 1st Half: 5-12 41.7% Utah 81 • 9-1 ## Player 10 Lenz, Renan 21 Loveridge, Jordan 11 Taylor, Brandon 24 SWARR 55 Wright, Delon 03 Onwas, Princeton 05 Onwas, Princeton 05 Onwas, Parker 11 Bachynski, Dallin	ord t L: f f g g g 2nd 2nd 2nd 2nd 2nd 2nd	by 17 2nc by 17 2nc	ne Tota y, UT (I 3-Ptr FG-FGA 0-0 0-0 1-5 1-4 0-2 0-1 1-3 2-2 0-2 0-1 5-19 4.5 1-3 -19 63.2 3-Ptr FG-FGA 0-0 0-0 3-9 2-6 2-6 0-0 0-0 0-0 0-1 5-19 4.5 1-5 1-5 1-5 1-5 1-5 1-5 1-5 1-	FT-FTA 2-6 0-0 0-2 7-9 6-10 0-1 2-3 0-0 0-0 0-0 17-31 5% Gard %6 Gard %6 Gard 4-4 2-2 2-4 4-2 2-4 2-2 3-4	Ret Off 7 2 0 0 0 2 1 0 0 0 0 0 0 0 0 0 0 0 0 0	Statis Center Def T 3 1 1 4 6 7 2 2 9 2 9 2 9 2 9 2 9 2 9 2 9 2 9 2 1 -64 5-19 0 0 2 2 9 2 9 2 1 1 -64 5-19 5 4	sti solution	PF 2 4 3 2 0 2 1 3 1 1 1 9 .8% .3% PF 2 3 4 1 3 3 1 3 1 3 3 1 3	TP 12 2 7 14 12 4 4 7 6 0 0 0 64 64 7 7 6 0 0 0 21 8 8 16 2 12 12 12 14 12 12 12 12 12 12 12 12 12 12 12 12 12	A A 2 0 0 1 4 1 1 0 1 0 1 0 1 0 1 0 1 0 5 5 1 7 7 0	TO 2 1 2 0 2 1 2 0 0 1 1 1 0 0 10 10 10 10 10 10 0 0 0	Blk 1 2 0 0 1 1 1 0 0 1 1 0 0 1 1 1 0 0 1 1 1 0 0 2	Stl 1 1 1 2 1 1 0 1 1 0 0 8 stl 1 1 0 0 1 1 1 1 1 1 1 1 1 1 1 1 1 1 0 0 0 0	28 19 20 34 37 15 13 12 19 3 200 Deadball ebounds 8 Min 8 38 30 26 38 17 11 19
Largest lead - BYU by 5 1st-16:20, UM. Official Basketball Box Sc BYU vs Utah 12/14/13 8:00 pm at Salt BYU 64 • 8-4 ## Player 00 MIKA, Eric 33 AUSTIN, Nate 02 CARLINO, Matt 03 HAWS, Tyler 05 COLLINSWORTH, Kyle 12 SHARP, Josh 01 WINDER, Anson 23 HALFORD, Skyler 24 BARTLEY IV, Frank 41 WORTHINGTON, Luke Team Totals FG % 1st Half: 11-35 31.4% 3FG % 1st Half: 2-9 22.2% FT % 1st Half: 2-9 22.2% FT % 1st Half: 5-12 41.7% Utah 81 ● 9-1 ## Player 10 Lenz, Renan 21 Loveridge, Jordan 11 Taylor, Brandon 14 Tucker, Dakarai 55 Wright, Delon 33 Onwas, Princeton 93 Onwas, Princeton 93 Onwas, Princeton 94 Osen, Jeremy	ord t L: f f g g g 2nd 2nd 2nd 2nd 2nd 2nd	e Gal ake Cit Total FG-FGA 5-10 1-2 3-15 3-11 2-3 -3-5 0-5 2-4 2-3 -5 0-0 21-64 half: 3 half: 10 half: 3 half: 12 Total FG-FGA 0-0 7-18 2-11 Cotal FG-FGA 0-0 7-18 2-7 5-10 1-4 2-4	ne Toti y, UT (I FG-FGA 0-0 0-0 1-5 1-4 0-2 0-1 3-2 2-0-2 0-1 3-2 7-19 3-9 3-Ptr FG-FGA 0-0 0-0 0-0 3-Ptr FG-FGA 0-0 0-0 0-0 0-1 5-19 3-9 3-9 2-6 0-2 0-2 0-2 0-2 2-4	Huntsm FT-FTA 2-6 6-10 0-0 0-2 7-9 0-0 0-2 -2 -3 0-0 0-0 -1 17-31 3 ⁻⁶ 6-a 0-0 0-0 -1 -2 -3 -3 -0 0-0 -0 -0 -0 -1 -1 -3 -3 -0 -0 -0 -0 -0 -0 -1 -1 -3 -0 -0 -0 -0 -0 -0 -1 -1 -3 -0 -0 -0 -0 -0 -0 -1 -1 -3 -0 -0 -0 -0 -0 -0 -0 -0 -0 -0	Ret Off 7 2 0 0 0 2 1 0 0 0 0 0 0 0 0 0 0 0 0 0 0	Statis Center Dound Def T 1 4 6 7 2 1 4 6 7 7 1 0 3 0 2 2 9 4 0 0 2 2 9 4 7 3 1 0 0 2 2 9 4 7 3 1 0 0 2 2 9 4 7 5 1 4 5 5 4 6 5 5 6 6 7 1 7 7 1 8 7 1 7 7 7 7 7 7 7 7 7 7 7 7	sti s ot 10 3 4 6 9 3 1 0 3 0 5 4 32265 s ot 2 6 2 3 6 5 2	PF 2 4 3 2 0 2 1 1 3 1 1 1 1 9 F 7 2 3 % 8% 8% PF 2 3 3% 8% 8%	TP 12 2 2 7 14 12 2 2 7 6 0 0 0 0 21 1 8 8 8 16 6 2 6	A 2 0 0 1 4 1 1 0 1 0 1 0 1 0 1 0 1 0 1 0 1	TO 2 1 2 0 2 0 1 1 1 1 0 10 10 10 10 2 0 0 4 0 0 0 0 0	Blk 1 2 0 0 1 1 1 0 0 1 1 0 0 1 1 0 0 1 1 0 0 1 1 0 0 0 0 1 1 0 0 0 0 0 0 1 1 0 0 0 0 0 0 1 1 0	Stl 11 11 11 10 0 11 11 0 8 8 8 8 8 8 8 8 8	28 19 20 34 37 15 13 12 19 3 200 Decedball ebounds 8 8 Min 8 8 38 30 26 38 17 11
BYU 64 • 8-4 ## Player 00 MIKA, Eric 33 AUSTIN, Nate 02 CARLINO, Matt 03 HAWS, Tyler 05 COLLINSWORTH, Kyle 12 SHARP, Josh 20 WINDER, Anson 21 HALFORD, Skyler 24 BARTLEY IV, Frank 41 WORTHINGTON, Luke Totals FG % 1st Half: 11-35 31.4% 3FG % 1st Half: 5-12 41.7% Utah 81 • 9-1 ## Player 10 Lenz, Renan 21 Loveridge, Jordan 11 Taylor, Brandon 24 SWARR 55 Wright, Delon 03 Onwas, Princeton 05 Onwas, Princeton 05 Onwas, Parker 11 Bachynski, Dallin	ord t L: f f g g g 2nd 2nd 2nd 2nd 2nd 2nd	by 17 2nc by 17 2nc	ne Toti; y, UT (I 3-Ptr FG-FGA 0-0 0-0 1-5 1-4 0-2 0-1 1-3 2-2 0-2 0-2 0-1 0-0 0-0 5-19 5-19 5-19 0-2 3-Ptr FG-FGA 0-0 0-0 3-9 2-6 0-2 0-2 0-2 2-6 2-6 2-6 2-6 2-6 2-6 0-0 0-0 0-0 0-0 0-0 0-0 0-0 0-0 0-0 0	FT-FTA 2-6 0-0 0-2 7-9 6-10 0-1 2-3 0-0 0-0 0-0 17-31 5% Gard %6 Gard %6 Gard 4-4 2-2 2-4 4-2 2-4 2-2 3-4	Ret Off 7 2 0 0 0 2 1 0 0 0 0 2 1 1 0 0 0 0 3 3 1 5 Ret C ff 7 2 0 0 0 2 1 1 0 0 0 0 1 1 5	Statis center oound Def T 3 1 1 4 6 7 2 2 9 2 9 2 9 2 9 2 9 2 9 2 9 2 9 2 9	sti s ot 10 3 4 6 9 3 1 0 3 0 5 4 4 3 2 2 6 2 3 6 5 2 8 4	PF 2 4 3 2 0 0 2 1 3 3 1 1 1 1 9 .8% .3% .8% PF 2 3 4 1 1 3 3 1 1 3 3 2 1	TP 12 2 7 14 12 4 4 7 6 0 0 0 64 64 7 7 6 0 0 0 21 8 8 16 2 12 12 12 14 12 12 12 12 12 12 12 12 12 12 12 12 12	A 2 0 0 1 1 1 0 1 0 1 0 1 0 1 0 1 0 1 0 1	TO 2 1 2 0 0 1 1 1 0 0 10 10 10 10 10 10 0 0 0	Blk 1 2 0 0 1 1 1 0 0 1 1 0 0 1 1 1 0 0 1 1 1 0 0 2	Stl 1 1 1 2 1 1 0 1 1 0 0 8 stl 1 1 0 0 1 1 1 1 1 1 1 1 1 1 1 1 1 1 0 0 0 0	28 19 20 34 37 15 13 12 19 3 200 Deedball 8 8 8 8 8 8 8 8 8 8 8 8 8 8 8 8 8 8
By Basketball Box Sc BYU vs Utah 12/14/13 8:00 pm at Salt BYU 64 • 8-4 ## Player 00 MIKA, Eric 33 AUSTIN, Nate 02 CARLINO, Matt 03 03 HAWS, Tyler CCALLINO, Matt 02 CARLINO, Matt 03 03 HAWS, Tyler COLLINSWORTH, Kyle 02 SHARP, Josh 20 21 HALFORD, Skyler 24 24 BARTLEY IV, Frank 41 41 WORTHINGTON, Luke Team Totals FG % 1st Half: 11-35 31.4% 31.4% 3FG % 1st Half: 5-12 41.7% Utah 81 • 9-1 ## Player 10 10 Lenz, Renan 11 11 Taylor, Brandon 11 12 Loveridge, Jordan 11 13 Bachynski, Dallin 01 03 Onwas, Princeton 03 15 Wright, Delon 03 16 Josen, Jeremy Team Totals FG % 1st Half: 16-38 42.1% FG % 1st Half: 16-38 42.1% 33.3%	f f f g g g	by 17 2nc by 17 2nc ake Citi Total ake Citi Total a a a b a b a b a b a b a c b a c b a c b a c a c a a c a a c a a c a a c a a c a a c a a c a c a c a c a c a c a c a c a c a c a c a c a c a c a c a c c a c c c c c c c c	ne Toti y, UT (I 3-Ptr FG-FGA 0-0 0-0 1-5 1-4 0-2 0-1 1-5 1-4 0-2 0-2 0-1 1-3 3-22 0-2 0-2 0-2 0-3 0-3 0-2 3-9 1-5 5-19 3-9 3-9 3-9 5-19 3-9 5-19 3-9 3-9 3-9 3-9 5-19 3-9 3-9 3-9 3-9 3-9 3-9 5-19 3-9 3-9 3-9 3-9 3-9 3-9 3-9 3-	FT-FTA 2-6 2-7-9 0-0 0-1 2-3 12-31 0-0 0-1 2-3 3% Gar 9% Gar 9% Gar 9% Gar 9% Gar 0-0 0-0 0-1 1-31 3% Gar 0-1 0-0 0-2 -4 2-2 2-4 2-4 2-2 2-4 -4-4 2-2 2-4 1-2 18 18-23 3% 3% Gar	Rett Off 7 2 0 0 2 1 1 0 0 0 2 1 1 0 0 0 0 0 0 0 0	Statis cente oound Def T 3 1 4 6 7 2 2 2 2 2 2 1-64 5-19 5 1 3 5 4 2 6 4 2 34	still solution soluto	PF 2 4 3 2 0 2 1 1 3 1 1 1 1 9 8% .3% .8% PF 2 3 4 1 3 3 1 1 3 2 2 2 2 2 2 2 2 2 5% .00%	TP 12 2 7 14 12 7 7 4 7 6 0 0 0 0 64 64 64 11 8 8 16 2 6 11 1 9 9	A 2 0 0 1 1 1 0 1 0 1 0 1 0 1 0 1 0 1 0 1	TO 2 1 2 0 2 0 1 1 1 0 2 0 1 1 1 0 10 10 10 10 0 0 0	Blk 1 2 0 0 0 1 1 1 0 0 0 1 1 0 0 0 1 1 1 0 0 1 1 1 0 0 2 2	Stl 1 1 1 1 1 0 1 1 1 0 0 8 Image: Still state sta	28 19 20 34 37 15 13 12 19 3 200 Deedball 8 8 8 8 8 8 8 8 8 8 8 8 8 8 8 8 8 8

		_	
Score by periods	1st	2nd	Total
BYU	29	35	64
Utah	42	39	81

Last FG - BYU 2nd-00:44, UTAH 2nd-00:52. Largest lead - BYU by 2 1st-19:45, UTAH by 23 2nd-05:30.

In Paint 26 28 Off 2nd Fast T/O Chance Break 8 13 6 10 9 9 Bench 17 28 Score tied - 1 time. Lead changed - 1 time.

Official Basketball Box Score -- Game Totals -- Final Statistics Brigham Young vs Oregon 12/21/13 7:36 PM at Matthew Knight Arena, Eugene, Ore.

Brigham Young 96 • 8-5

			Total	3-Ptr		Reb	oun	ds							
##	Player		FG-FGA	FG-FGA	FT-FTA	Off I			PF	TP	А	то	Blk	Stl	Min
00	MIKA, Eric	f	5-8	0-0	3-9	4	4	8	5	13	1	4	0	0	28
33	AUSTIN, Nate	f	1-4	0-0	2-4	4	8	12	5	4	2	1	0	1	30
02	CARLINO, Matt	g	5-17	2-7	3-4	2	9	11	2	15	4	3	0	2	37
03	HAWS, Tyler	g	13-21	1-4	5-5	0	2	2	3	32	0	2	1	1	42
05	COLLINSWORTH, Kyle	g	5-13	0-1	5-8	2	3	5	2	15	8	4	2	1	41
12	SHARP, Josh		0-0	0-0	0-0	1	2	3	3	0	0	1	1	0	12
20	WINDER, Anson		0-0	0-0	0-0	0	0	0	0	0	0	0	0	0	1
23	HALFORD, Skyler		4-6	2-2	2-2	1	1	2	1	12	0	1	0	0	14
24	BARTLEY IV, Frank		1-3	1-2	2-4	2	2	4	2	5	0	2	0	0	20
	Team					3	1	4							
	Totals		34-72	6-16	22-36	19	32	51	23	96	15	18	4	5	225
FG	6 % 1st Half: 17-30 56.7%	2nc	half: 13	-31 41.9	% OT:	4-11	L 3	6.4%	6 0	ame:	34-	72	47.2%	5 0	Deadball
	6 % 1st Half: 4-8 50.0%			-3 66.7		0-5		0.0%		ame:			37.5%		ebounds
FI	Г % 1st Half: 9-14 64.3%	2nc	i half: 9-	16 56.3	% OT:	4-6	6	6.7%	6 0	lame:	22-	36	61.1%	D	9,2

Oregon 100 • 11-0

Ore	egon 100 • 11-0														
			Total	3-Ptr		Reb	oun	ds							
##	Player		FG-FGA	FG-FGA	FT-FTA	Off [Def	Tot	PF	TP	Α	то	Blk	Stl	Min
00	Moser, Mike	f	4-12	1-6	3-4	1	8	9	4	12	3	2	4	2	38
20	Austin, Waverly	с	0-0	0-0	0-0	0	0	0	1	0	0	1	0	0	3
03	Young, Joseph	g	10-23	4-11	1-1	2	3	5	4	25	1	0	0	1	32
10	Loyd, Johnathan	g	0-5	0-4	4-4	0	0	0	0	4	6	2	0	2	38
21	Dotson, Damyean	g	6-14	1-2	2-2	1	2	3	2	15	1	0	0	3	23
01	Artis, Dominic		0-3	0-1	0-0	0	1	1	0	0	1	0	0	0	11
12	Calliste, Jason		7-13	4-7	13-13	1	2	3	1	31	2	3	0	2	31
13	Amardi, Richard		3-3	0-0	0-0	4	4	8	4	6	0	1	0	2	19
23	Cook, Elgin		3-7	0-1	1-6	5	1	6	2	7	1	1	2	0	24
32	Carter, Ben		0-1	0-0	0-1	0	0	0	4	0	0	0	0	0	6
	Team					3	2	5							
	Totals		33-81	10-32	24-31	17	23	40	22	100	15	10	6	12	225
FG	% 1st Half: 16-40 40.0%	2nc	i half: 11	-30 36.7	'% OT:	6-11	. 5	4.5%	6 (Game:	33-	81 4	40.7%	6 1	Deadball
3FG	% 1st Half: 6-20 30.0%	2nc	i half: 3	-9 33.3	% OT:	1-3		3.3%		Game:					ebounds
FT	% 1st Half: 3-5 60.0%	2nc	i half: 18	-22 81.8	% OT:	3-4	7	5.0%	6 (Game:	24-	31 3	77.49	6	4,1
	ials: Mike Irving, Frank Harvey														

Technical fouls: Brigham Young-None. Oregon-None. Attendance: 8035

1s	ore by periods	2nd	ОТ	Total		In	Off	2nd	Fast	
47	gham Young	37	12	96	Points	Paint	T/O	Chance	Break	В
41	egon	43	16	100	BYU ORE	44 42	10 22	20 18	1/	
	egon : FG - BYU OT-01:21, ORE OT		110	100	ORE			18 - 8 times		

Official Basketball Box Score -- Game Totals -- Final Statistics BYU vs Loyola Marymount 12/28/13 1:00 pm at Los Angeles, CA (Gersten Pavilion)

.....

	'U 76 • 8-6 (0-1 WCC)														
	. ,		Total	3-Ptr		Reb	oun	ds							
##	Player		FG-FGA	FG-FGA	FT-FTA	Off	Def	Tot	PF	ΤР	А	то	Blk	Stl	Min
00	MIKA, Eric	f	5-8	0-0	7-11	2	5	7	3	17	1	0	1	0	26
33	AUSTIN, Nate	f	1-1	0-0	0-0	0	5	5	5	2	2	0	0	0	25
02	CARLINO, Matt	g	4-13	1-4	4-4	1	1	2	5	13	1	0	0	0	22
03	HAWS, Tyler	g	4-15	1-2	2-2	2	4	6	0	11	1	5	0	0	34
05	COLLINSWORTH, Kyle	g	7-13	0-0	4-5	3	5	8	1	18	3	5	1	1	34
12	SHARP, Josh		0-0	0-0	0-0	0	1	1	1	0	0	0	0	1	8
20	WINDER, Anson		2-4	0-1	0-2	0	0	0	4	4	2	2	0	2	18
23	HALFORD, Skyler		2-2	1-1	0-0	0	1	1	1	5	0	0	0	0	11
24	BARTLEY IV, Frank		3-7	0-2	0-2	1	6	7	0	6	4	1	0	0	18
41	WORTHINGTON, Luke		0-0	0-0	0-0	0	1	1	1	0	0	0	0	0	4
	Team					2	2	4							
	Totals		28-63	3-10	17-26	11	31	42	21	76	14	13	2	4	200
3FC FT	G % 1st Half: 1-2 50.0% 2	nc	l half: 2 l half: 11	-31 48.4 -8 25.0 -18 61.1	% Gan	ne: 2 ne: 3 ne: 1	3-10	30	.0%						Deadbal ebound 5
	,,		Total	3-Ptr		Rot	oun	de							
##	Player			FG-FGA	ET-ETA				PF	ΤР	۸	то	Blk	C+I	Min
15	OSBORNE, Alex	f	4-6	0-0	0-0	2	6	8	4	8	0	0	1	1	21
32	LEVIN, Gabe	f	4-9	1-1	3-5	2	5	7	3	12	3	0	1	0	33
01															
	PAYNE Evan	a	6-18	5-9	10-12	0	1	1	3						
	PAYNE, Evan BLACKWELL_C1	g a	6-18 5-9	5-9 0-1	10-12 1-1	0	1	1	3	27	3	1	0	1	36
02	BLACKWELL, CJ	ġ	5-9	0-1	1-1	0	2	2	3	27 11	3 0	1	0	1	36 16
02 03	BLACKWELL, CJ IRELAND, Anthony		5-9 5-15	0-1 1-3	1-1 3-5	0	2	2 5	3	27 11 14	3 0 9	1 2 1	0 0 0	1 1 3	36 16 36
02 03 10	BLACKWELL, CJ IRELAND, Anthony DICKINSON, Ben	ġ	5-9 5-15 1-6	0-1 1-3 0-1	1-1	0	2	2 5 5	3 1 2	27 11 14 4	3 0	1	0 0 0 0 0	1	36 16 36 15
02 03 10 11	BLACKWELL, CJ IRELAND, Anthony DICKINSON, Ben STOVER, Nick	ġ	5-9 5-15	0-1 1-3	1-1 3-5 2-2	0 2 3	2 3 2	2 5	3	27 11 14	3 0 9 0	1 2 1 0	0 0 0	1 1 3 1	36 16 36
02 03 10 11 23	BLACKWELL, CJ IRELAND, Anthony DICKINSON, Ben STOVER, Nick FLINT, Chase	ġ	5-9 5-15 1-6 1-1	0-1 1-3 0-1 0-0	1-1 3-5 2-2 0-0	0 2 3 0	2 3 2 1	2 5 5 1	3 1 2 2	27 11 14 4 2	3 0 9 0 1	1 2 1 0 1	0 0 0 0 0 0 0 0	1 1 3 1 0	36 16 36 15 9
02 03 10 11 23	BLACKWELL, CJ IRELAND, Anthony DICKINSON, Ben STOVER, Nick FLINT, Chase MORNAR, Marin	ġ	5-9 5-15 1-6 1-1 1-2	0-1 1-3 0-1 0-0 1-2	1-1 3-5 2-2 0-0 0-0	0 2 3 0 0	2 3 2 1 4	2 5 1 4 3	3 1 2 2 1	27 11 14 4 2 3	3 0 9 0 1 3	1 2 1 0 1 0 1	0 0 0 0 0 0	1 1 3 1 0 2	36 16 36 15 9 23
02 03 10 11 23	BLACKWELL, CJ IRELAND, Anthony DICKINSON, Ben STOVER, Nick FLINT, Chase	ġ	5-9 5-15 1-6 1-1 1-2	0-1 1-3 0-1 0-0 1-2	1-1 3-5 2-2 0-0 0-0	0 2 3 0 0	2 3 2 1 4 2	2 5 1 4	3 1 2 2 1 1	27 11 14 4 2 3	3 0 9 0 1 3	1 2 1 0 1 0	0 0 0 0 0 0	1 1 3 1 0 2	36 16 36 15 9 23 11
02 03 10 11 23 42 FC 3FC FI Offic	BLACKWELL, CJ IRELAND, Anthony DICKINSON, Ben STOVER, Nick FLINT, Chase MORNAR, Marin Team Totals 5 % 1st Half: 16-40 40.0% 2 9 % 1st Half: 3-9 33.3% 2	g g 2nd 2nd 2nd	5-9 5-15 1-6 1-1 1-2 2-3 29-69 half: 13 half: 5 half: 8- raryl Gelin	0-1 1-3 0-1 0-0 1-2 0-0 8-17 -29 44.8 -8 62.5 -12 66.7 as	1-1 3-5 2-2 0-0 0-0 2-2 21-27 % Gan	0 2 3 0 0 1 1	2 3 2 1 4 2 2 28 9-69 3-17	2 5 1 4 3 3 39 42 47	3 1 2 1 1 20 .0%	27 11 14 4 2 3 6	3 0 9 0 1 3 0	1 2 1 0 1 0 1 1	0 0 0 0 0 0 2	1 1 3 1 0 2 0 9	36 16 36 15 9 23 11 200
02 03 10 11 23 42 FC 3FC FT Offic Atte	BLACKWELL, CJ IRELAND, Anthony DICKINSON, Ben STOVER, Nick FLINT, Chase MORNAR, Marin Team Totals 5 % 1st Half: 16-40 40.0% 2 % 1st Half: 13-9 33.3% 5 % 1st Half: 13-15 86.7% 2 (st Half: 13-15 86.7%) 2 ctals: Michael Irving, Rob Rorke, nical fouls: BYU-None. Loyola I nadance: 2908	g g g no 2nd 2nd 2nd 2nd 2nd 2nd 2nd 2nd 2nd 2nd	5-9 5-15 1-6 1-1 2-3 29-69 1 half: 13 1 half: 5 1 half: 8- aryl Gelin rymount-1 2nd T	0-1 1-3 0-1 0-0 1-2 0-0 8-17 -29 44.8 -5 -29 44.8 -5 -12 66.7 as Vone. b	1-1 3-5 2-2 0-0 0-0 2-2 21-27 % Gan	0 2 3 0 1 1 11 ne: 2 ne: 8	2 3 2 1 4 2 2 28 9-69 3-17 1-27	2 5 5 1 4 3 3 39 42 47 77	3 1 2 1 1 20 .0% .1% .8%	27 11 14 4 2 3 6 87	3 0 9 0 1 3 0 19	1 2 1 0 1 0 1 1 1 7	0 0 0 0 0 0 2 4	1 1 3 1 0 2 0 9 9	36 16 36 15 9 23 11 200 200 200 200 200 4
02 03 10 11 23 42 FC 3FC FT Offic Cech	BLACKWELL, CJ IRELAND, Anthony DICKINSON, Ben STOVER, Nick FLINT, Chase MORNAR, Marin Team Totals 5 % 1st Half: 16-40 40.0% 2 5 % 1st Half: 13-40 40.0% 2 5 % 1st Half: 13-15 86.7% 2 7 % 1st Half: 13-15 86.7% 2 8 % 1st Half: 13-15 86.7% 2 % 1st Half: 13-15 86.7%	g g g no 2nd 2nd 2nd 2nd 2nd 2nd 2nd 2nd 2nd 2nd	5-9 5-15 1-6 1-1 2-3 29-69 1 half: 13 1 half: 5 1 half: 8- aryl Gelin rymount-1 2nd T	0-1 1-3 0-1 0-0 1-2 0-0 8-17 -29 44.8 62.5 12 66.7 as None.	1-1 3-5 2-2 0-0 0-0 2-2 21-27 % Gan	0 2 3 0 1 1 11 ne: 2 ne: 8	2 3 2 1 4 2 2 28 9-69 3-17	2 5 5 1 4 3 3 39 42 47 77	3 1 2 2 1 1 1 20 .0% .1% .8%	27 11 14 4 2 3 6 87	3 0 9 0 1 3 0 19	1 2 1 0 1 0 1 1 1 7	0 0 0 0 0 0 0 2 4	1 1 3 1 0 2 0 9 9	36 16 36 15 9 23 11 200 Deadbal ebound

BYU	33	43	76
Loyola Marymount	48	39	87
Last EC RVII and 00:25 LMII and	01.20		

Last FG - BYU 2nd-00:35, LMU 2nd-01:20. Largest lead - BYU by 1 1st-18:27, LMU by 21 2nd-14:05.

BYU LMU 45 8 10 11 30 8 15 6 Score tied - 0 times. Lead changed - 4 times.

Official Basketball Box Score -- Game Totals -- Final Statistics San Diego vs BYU 01/04/14 7:05 pm at Provo, Utah, Marriott Center

San	Diego	53	. 9-7	0-3	wcc

## Player FG-FGA FG-FGA FT-FTA Off Def Tot PF TP A TO Bik Stl Min 00 ANDERSON, Christopher * 2-11 0-3 2-4 0 1 1 3 6 4 1 1 0 10 DEE, Johnny * 2-10 1-4 3-3 0 1 1 2 8 2 2 0 24 32 BAILEY, Brett * 2-2 0-0 2-4 0 3 3 2 6 0 0 1 1 2 2 0 1 2 2 0 1 2 2 0 1 2 2 0 1 2 2 0 1 2 2 0 1 2 2 0 1 2 2 0 1 2 2 0 1 2 2 2 0 1 0 1 0 1 2 2 2 0 1 0 <td< th=""><th></th><th></th><th></th><th>Total</th><th>3-Ptr</th><th></th><th>Rel</th><th>ooun</th><th>ds</th><th></th><th></th><th></th><th></th><th></th><th></th><th></th></td<>				Total	3-Ptr		Rel	ooun	ds							
01 DEE, Johnny * 2-10 1-4 3-3 0 1 1 2 8 2 2 0 24 32 BALLEY, Brett * 2-2 0-0 2-4 0 3 3 2 6 0 0 0 16 33 KOK, Nito * 0-3 0-0 2-4 0 1 1 2 2 0 0 0 16 34 KOK, Nito * 0-3 0-0 2-4 0 1 1 2 2 0 1 2 0 1 2 0 1 2 0 1 2 0 1 2 0 1 0 0 1 1 0 0 1 1 0 0 1 2 0 0 0 1 0 0 1 0 0 1 0 0 1 0 0	##	Player		FG-FGA	FG-FGA	FT-FTA	Off	Def	Tot	PF	TP	Α	то	Blk	Stl	Min
32 BAILEY, Brett * 2-2 0-0 2-4 0 3 3 2 6 0 0 0 16 33 KCM, Jito * 0-3 0-0 2-4 0 1 1 2 2 0 0 0 0 16 34 KAMER, Dennis * 4-7 1-2 0-0 1 2 3 4 9 0 0 0 1 2 2 4 9 0 0 0 7 0 5 ARBAUGH, Chris 5-7 0-1 1 1 2 4 4 0 3 0 1 25 1 0 0 1 2 1 0 0 1 1 2 4 4 0 3 0 1 2 1 0 0 1 1 3 1 2 1 0 0 1 1 3 1 3 1 1 3 1 1 1 3 1 1	00	ANDERSON, Christopher	*	2-11	0-3	2-4	0	1	1	3	6	4	1	1	0	29
33 KOK, Jito * 0-3 0-0 2-4 0 1 1 2 2 0 1 2 0 1 2 0 1 2 0 1 2 0 1 2 0 1 2 0 1 2 0 1 2 0 1 2 0 1 2 0 1 2 0 1 2 0 1 2 0 1 2 0 1 2 0 1 2 0 1 2 0 1 2 0 1 1 0 1 0 0 0 1 1 0 1 0 0 0 1 1 1 2 1 0 0 0 1	01	DEE, Johnny	*	2-10	1-4	3-3	0	1	1	2	8	2	2	0	0	24
04 KERR, Nick 0-1 0-1 0-1 0-1 0-1 0-1 0-1 1 1 1 0 1 0 0 7 05 SARADUGH, Chris 5-7 0-1 0-1 1 1 2 4 10 2 0 0 7 05 SARADZE, Duda 2-12 0-6 0-0 0 1 1 4 4 0 3 0 1 25 15 JACOBS, Thomas 1-2 0-0 2-2 1 1 2 0 4 2 0 0 1 3 7 12 5 0-0 0 2 3 5 2 4 0 1 0 0 13 12 11-18 9 18 27 24 53 11 9 3 2 200 16 % 11-30 36.7% Game: 20-58 34.	32	BAILEY, Brett	*	2-2	0-0	2-4	0	3	3	2	6	0	0	0	0	16
04 KERR, Nick 0-1 0-1 0-1 0-0 0 0 1 0 1 0 0 7 05 SARBAUGH, Chris 5-7 0-1 0-1 1 1 1 2 4 10 2 1 0 0 7 05 SARBAUGH, Chris 5-7 0-1 0-1 1 1 2 4 10 2 0 0 1 25 10 SARDAUGH, Chris 2-12 0-6 0-0 1 1 4 4 0 3 0 1 23 15 JACOBS, Thomas 1-2 0-0 2-2 1 1 2 0 4 2 0 0 1 13 Team 2-3 0-0 0 0 1 1 1 0 1 4 4 8 1 1 0 0 1 1 1 1 0	33	KOK, Jito	*	0-3	0-0	2-4	0	1	1	2	2	0	1	2	0	24
$ \begin{array}{c ccccccccccccccccccccccccccccccccccc$	40	KRAMER, Dennis	*	4-7	1-2	0-0	1	2	3	4	9	0	0	0	1	26
10 SANADZE, Duda 2-12 0-6 0-0 0 1 1 4 4 0 3 0 1 23 15 JACOBS, Thomas 1-2 0-0 2-2 1 1 2 0 4 2 0 0 1 33 1 23 15 JACOBS, Thomas 1-2 0-0 2-2 1 1 2 0 4 2 0 0 1 33 1 23 5 FAJEMISIN, Simi 2-3 0-0 0-0 2 3 5 2 4 0 1 0 0 13 Team 20-58 2-17 11-18 9 18 27 24 53 11 9 3 2 200 FG % 1st Half: 9-28 32.1% 20 half: 11-30 36.7% Game: 2-17 11.8% Paedball Rebounds Rebounds Rebounds Rebounds	04	KERR, Nick		0-1	0-1	0-0	0	0	0	1	0	1	0	0	0	7
15 JACOBS, Thomas 1-2 0-0 2-2 1 1 2 0 4 2 0 0 13 25 FAJEMISIN, Simi 2-3 0-0 0-0 2 3 5 2 4 0 0 13 Team 2-3 0-0 0-0 2 3 5 2 4 0 10 0 Totals 20-58 2-17 11-18 9 18 27 24 53 11 9 3 2 200 FG % ist Half: 2-11 13-26% 20-58 32-1% 20-66 Game: 20-58 34-5% Deadball Rebounds	05	SARBAUGH, Chris		5-7	0-1	0-1	1	1	2	4	10	2		0	0	
25 FAJEMISIN, Simi 2-3 0-0 0-0 2 3 5 2 4 0 1 0 13 Team 20-58 2-17 11-18 9 18 27 24 53 11 9 3 2 200 FG % 1st Half: 9-28 32.1% 2nd half: 11-30 36.7% Game: 20-58 34.5% Deadball FG % 1st Half: 2-11 18.2% 2nd half: 0-6 0.0% Game: 2-17 11.8% Rebounds	10	SANADZE, Duda		2-12	0-6	0-0	0	1	1		4	•		0	1	
Team 4 4 8 1 <th1< th=""> <th1< th=""> <th1< th=""> <th1< th=""></th1<></th1<></th1<></th1<>	15	JACOBS, Thomas		1-2	0-0	2-2	1	1			4	2	0	0	0	13
Totals 20-58 2-17 11-18 9 18 27 24 53 11 9 3 2 200 FG % 1st Half: 9-28 32.1% 2nd half: 11-30 36.7% Game: 20-58 34.5% Deadball 3FG % 1st Half: 2-11 18.2% 2nd half: 0-6 0.0% Game: 2-17 11.8% Rebounds	25	FAJEMISIN, Simi		2-3	0-0	0-0	2	3	5	2	4	0	1	0	0	13
FG % 1st Half: 9-28 32.1% 2nd half: 11-30 36.7% Game: 20-58 34.5% Deadball 3FG % 1st Half: 2-11 18.2% 2nd half: 0-6 0.0% Game: 2-17 11.8% Rebounds		Team					4	4	8							
3FG % 1st Half: 2-11 18.2% 2nd half: 0-6 0.0% Game: 2-17 11.8% Rebounds		Totals		20-58	2-17	11-18	9	18	27	24	53	11	9	3	2	200
	3FG	% 1st Half: 2-11 18.2%	2nd	half: 0	-6 0.0	0% Gan	ne:	2-17	11	.8%						
BYU 87 • 9-7, 1-2 WCC	BY	U 87 • 9-7, 1-2 WCC														
Total 3-Ptr Rebounds																

##	Player		FG-FGA	FG-FGA	FT-FTA	Off	Def	Tot	PF	TP	Α	то	Blk	Stl	Min
00	MIKA, Eric	*	5-7	0-0	3-3	0	3	3	1	13	2	3	1	0	17
03	HAWS, Tyler	*	5-12	1-1	6-7	0	3	3	1	17	2	1	0	0	29
05	COLLINSWORTH, Kyle	*	5-6	1-1	1-2	3	4	7	2	12	8	2	0	1	30
23	HALFORD, Skyler	*	11-16	4-8	2-2	0	2	2	0	28	3	1	0	1	26
33	AUSTIN, Nate	*	1-2	0-0	0-0	1	6	7	3	2	2	0	0	1	24
02	CARLINO, Matt		2-6	0-2	2-4	0	2	2	1	6	4	2	0	1	21
12	SHARP, Josh		0-0	0-0	1-2	0	2	2	3	1	3	0	0	0	16
13	JOHNSTON, Andrew		0-0	0-0	0-0	0	0	0	0	0	0	0	0	0	2
20	WINDER, Anson		2-4	2-4	2-4	0	1	1	2	8	0	0	0	0	17
24	BARTLEY IV, Frank		0-3	0-1	0-0	0	2	2	0	0	0	0	0	0	9
41	WORTHINGTON, Luke		0-2	0-0	0-0	1	0	1	5	0	1	0	0	0	9
	Team					8	7	15							
	Totals		31-58	8-17	17-24	13	32	45	18	87	25	9	1	4	200
3FC	% 1st Half: 4-6 66.7%	2nd	l half: 14 l half: 4- l half: 14	11 36.4	% Gan	ne:	31-58 8-17 17-24	47	.4% '.1% .8%						Deadball ebounds 3

Officials: Glen Mayberry, Ronald Brokenbrough, Kurt Walker Technical fouls: San Diego-None. BYU-None.

Attendance	a: 15760			
Score by	periods	1st	2nd	
San Diego		23	30	1

Score by periods	1st	2nd	Total
San Diego	23	30	53
BYU	41	46	87

Last FG - USD 2nd-00:59, BYU 2nd-01:19. Largest lead - USD by 2 1st-11:56, BYU by 37 2nd-06:51.

Points USD BYU	In Paint 24 24	Off T/O 5 11	2nd Chance 4 21	Fast Break 2 4	Bench 22 15
			- 2 times ged - 6 ti		

Official Basketball Box Score -- Game Totals -- Final Statistics Brigham Young vs Pepperdine 12/30/13 7:04 p.m. at Malibu, Calif. (Firestone Fieldhouse)

Brigham Young 74 • 8-7, 0-2 WCC

Bri	gnam Young 74 • 8-7,	0-	2 WCC												
			Total	3-Ptr		Reb	oun	ds							
##	Player		FG-FGA	FG-FGA	FT-FTA	Off	Def	Tot	PF	TP	Α	то	Blk	Stl	Min
00	MIKA, Eric	f	4-7	0-0	2-4	5	2	7	5	10	0	0	2	0	27
33	AUSTIN, Nate	f	2-4	0-0	0-0	3	2	5	5	4	0	1	1	0	18
02	CARLINO, Matt	g	1-7	0-1	2-2	0	1	1	0	4	2	3	0	1	19
03	HAWS, Tyler	g	7-18	0-3	6-7	2	4	6	1	20	1	2	0	1	37
05	COLLINSWORTH, Kyle	g	4-8	0-0	3-6	6	7	13	2	11	7	3	2	5	38
12	SHARP, Josh		1-2	0-1	2-2	1	5	6	2	4	0	0	1	0	16
20	WINDER, Anson		2-4	1-2	0-0	0	0	0	1	5	0	0	0	0	4
23	HALFORD, Skyler		4-10	0-3	3-4	1	1	2	1	11	1	0	0	2	23
24	BARTLEY IV, Frank		2-7	0-1	1-4	0	2	2	0	5	1	0	0	1	12
41	WORTHINGTON, Luke		0-0	0-0	0-0	0	0	0	1	0	0	0	0	0	6
	Team					0	0	0							
	Totals		27-67	1-11	19-29	18	24	42	18	74	12	9	6	10	200
3FC	6 % 1st Half: 0-5 0.0%	2nc	i half: 15 i half: 1 i half: 15	-6 16.7	% Gan	ne: 2 ne: 1 ne: 1	1-11	9	.3% .1% .5%						Deadball ebounds 5

Pepperdine 80 • 9-5, 2-0 WCC Total 3-Ptr

##	Player		FG-FGA	FG-FGA	FT-FTA	Off	Def	Tot	PF	TP	A	то	Blk	Stl	Min
05	DAVIS, Stacy	f	3-8	0-1	6-8	7	7	14	2	12	3	7	4	1	35
21	LANE, Brendan	f	4-11	0-0	3-4	0	6	6	4	11	1	0	3	0	31
03	MAJOR, Jeremy	g	4-6	2-3	3-4	1	2	3	1	13	2	3	0	0	28
11	RUSSELL, Atif	g	1-7	0-2	0-0	3	1	4	3	2	2	1	0	1	27
15	BROOKS, Malcolm	g	8-12	6-9	2-3	0	5	5	3	24	1	0	0	1	33
00	UDENYI, Amadi	-	4-6	4-6	0-0	0	0	0	4	12	5	2	0	0	17
30	MURRAY JR., Lamond		0-3	0-1	0-0	0	1	1	0	0	0	0	0	0	7
31	SKOUEN, Nikolas		1-2	1-2	0-0	0	2	2	1	3	0	1	0	0	9
45	RAINES, Jett		1-3	0-0	1-4	2	1	3	2	3	0	0	2	0	13
	Team					0	2	2				1			
	Totals		26-58	13-24	15-23	13	27	40	20	80	14	15	9	3	200
3FC	6 % 1st Half: 14-31 45.2% 6 % 1st Half: 6-11 54.5% 7 % 1st Half: 6-9 66.7%	2nc		-27 44.4 -13 53.8 -14 64.3	% Gan	ne: 2 ne: 1 ne: 1	3-24	54	.8% .2% .2%						Deadball ebounds 3

Rebounds

Officials: Ken Ditty, Michael Scyphers, Deron White Technical fouls: Brigham Young-MIKA, Eric. Pepperdine-None.

Attendance: 2317	7		

Score by periods	1st	2nd	Total
Brigham Young	28	46	74
Pepperdine	40	40	80
Last FG - BYU 2nd-00:23, PEF Largest lead - BYU by 2 1st-1			nd-08:39.

Official Basketball Box Score -- Game Totals -- Final Statistics Pepperdine vs BYU 01/09/14 7:05 pm at Provo, Utah, Marriott Center

Pepperdine 72 • 10-7,	3-2											
		Total	3-Ptr		Rebou	inds						
## Player		FG-FGA	FG-FGA	FT-FTA	Off Def	f Tot	PF	TP	А	то	Blk	Stl Min
03 MAJOR, Jeremy	*	3-8	2-4	4-4	2 2	2 4	2	12	6	3	0	2 34
05 DAVIS, Stacy	*	6-16	1-3	4-6	2 2	2 4	4	17	1	2	1	0 29
30 MURRAY JR., Lamond		3-4	1-1	7-9	24	16	2	14	2	2	0	3 29
44 KRAMER, Malte	*	0-3	0-3	0-0	1 0) 1	4	0	1	0	0	0 13
45 RAINES, Jett	*	3-5	0-0	3-3	1 0		3	9	0	1	0	0 18
00 UDENYI, Amadi		2-5	1-4	2-4	0 2		2	7	0	1	0	0 16
10 VAN DYKE, Jeff		1-4	1-4	0-0	0 0		3	3	0	0	0	0 12
11 RUSSELL, Atif		1-3	0-1	0-0	0 2		1	2	0	1	0	0 7
12 JESPERSON, David		0-0	0-0	3-4	0 5		1	3	0	0	0	0 21
13 MILLS, Austin		2-4	1-3	0-0	0 0		1	5	1	0	0	0 15
23 ALLEN, Jonathan		0-0	0-0	0-0	0 1		3	0	0	0	0	1 6
Team					1 0							
Totals		21-52	7-23	23-30	9 18	3 27	26	72	11	10	1	6 200
FG % 1st Half: 9-21 42.9% 3FG % 1st Half: 3-9 33.3% FT % 1st Half: 9-12 75.0%	% 2nd	d half: 12 d half: 4 d half: 14	-14 28.6	5% Gan	ne: 21-5 ne: 7-2 ne: 23-3	3 30	.4% .4% .7%					Deadball Rebounds 6
BYU 84 • 10-7, 2-2		T I	2.0		D. I.							
8		Total	3-Ptr	I	Rebou							
## Player	. de			FT-FTA			PF	TP	<u>A</u>	TO		Stl Min
03 HAWS, Tyler	*	11-23	4-6	9-9	0 1		3	35	0	0	0	1 33
05 COLLINSWORTH, Kyl	e *	5-11	0-0	5-8	4 6		3	15	9	2	0	3 35
12 SHARP, Josh	*	0-0	0-0	0-1	4 1		4	0	1	1	0	0 16
23 HALFORD, Skyler	*	7-14	2-6	2-2	1 5		3	18	1	3	0	0 31
33 AUSTIN, Nate	*	3-3	0-0	0-2 7-9	4 5		4	6 10	0	2	2	0 30
02 CARLINO, Matt 20 WINDER, Anson		1-2	1-2 0-3	0-0	0 2		3	0	2	0	0	0 22
20 WINDER, Anson 24 BARTLEY IV, Frank		0-4	0-3	0-0	0 0		0	0	0	1	0	0 20
41 WORTHINGTON, Luke	0	0-0	0-0	0-0	1 0		1	ŏ	0	2	0	0 11
Team				00	2 1		-		0	2	0	0 11
Totals		27-58	7-17	23-31	17 23	-	22	84	19	11	2	4 200
FG % 1st Half: 12-30 40.0%	% 2nd	d half: 15			ne: 27-5		.6%	1				Deadball
3FG % 1st Half: 2-8 25.09 FT % 1st Half: 7-11 63.69	% 2nd		i-9 55.6	5% Gan		7 41	.2% .2%					Rebounds 4
Officials: Richard Batsell, Nate Technical fouls: Pepperdine-Nor Attendance: 14012			:Clellan									
Score by periods	1st	2nd Te	otal				In	~			Fa	-+
								Of	t	2nd		
	30		72		Poi		Paint	Т/0		hance	e Bre	ak Bench
Pepperdine BYU Last FG - PEP 2nd-00:24, BYU 2nd-	30 33 -01:58.	42 7 51 8			Poi PEF BYI	Р	Paint 22 34 S	T/0 9 13 core ti	D C B ed - 2	hance 12 15 2 time	e Bre C 6	ak Bench 20 i 10
Pepperdine BYU	30 33 -01:58.	42 7 51 8	72		PER	Р	Paint 22 34 S	T/0 9 13	D C B ed - 2	hance 12 15 2 time	e Bre C 6	ak Bench 20 i 10
Pepperdine BYU Last FG - PEP 2nd-00:24, BYU 2nd Largest lead - PEP None, BYU by 1- Official Basketball Box BYU vs San Francisco 1/16/14 6:00 p.m. at S	30 33 -01:58. 4 2nd-0 Score	42 51 8 0:34.	72 34 me Tota		nal Sta	atisti	Paint 22 34 Si Lu	T/0 9 13 core ti ad ch	D C B ed - 2	hance 12 15 2 time	e Bre C 6	ak Bench 20 i 10
Pepperdine BYU Last FG - PEP 2nd-00:24, BYU 2nd Largest lead - PEP None, BYU by 14 Official Basketball Box BYU vs San Francisco	30 33 -01:58. 4 2nd-0 Score	42 51 8 0:34.	72 34 me Tota		nal Sta	atisti	Paint 22 34 Si Lu	T/0 9 13 core ti ad ch	D C B ed - 2	hance 12 15 2 time	e Bre C 6	ak Bench 20 i 10
Pepperdine BYU Last FG - PEP 2nd-00:24, BYU 2nd Largest lead - PEP None, BYU by 1- Official Basketball Box BYU vs San Francisco 1/16/14 6:00 p.m. at S	30 33 -01:58. 4 2nd-0 Score	42 7 51 8 0:34.	72 34 me Tota o, CA (1		nal Sta al Gym	atisti	Paint 22 34 Si Lu	T/0 9 13 core ti ad ch	D C B ed - 2	hance 12 15 2 time	e Bre C és.	ak Bench 20 i 10
Pepperdine BYU Last FG - PEP 2nd-00:24, BYU 2nd Largest lead - PEP None, BYU by 1/ Official Basketball Box BYU vs San Francisco 1/16/14 6:00 p.m. at S BYU 83 • 12-7 (4-2 WC ## Player	30 33 -01:58. 4 2nd-0 Score	42 7 51 8 0:34.	72 34 me Tota o, CA (1	Memori	nal Sta al Gym	nnasi f Tot	Paint 22 34 Si Lo	T/0 9 13 core ti- ead ch	D C	12 12 15 2 time 1 - 0 t	e Bre C és.	kak Bench 20 10
Pepperdine BYU Last FG - PEP 2nd-00:24, BYU 2nd Largest lead - PEP None, BYU by 1- Official Basketball Box BYU vs San Francisco 1/16/14 6:00 p.m. at S BYU 83 • 12-7 (4-2 WC ## Player 00 MIKA, Eric	30 33 -01:58. 4 2nd-0 Score San F	42 2 51 8 0:34. e Gai rancisc Total FG-FGA	72 34 me Tota o, CA (1 3-Ptr FG-FGA	Memori	PEF BYI nal Sta al Gym Rebou Off Def	nds	Paint 22 34 Si Lo CS PF	T/0 9 13 core ti ead ch	A	TO	Bre C es. ss. ss. Blk	ak Bench) 20) 10
Pepperdine BYU Last FG - PEP 2nd-00:24, BYU 2nd Largest lead - PEP None, BYU by 14 Official Basketball Box BYU vs San Francisco 1/16/14 6:00 p.m. at S BYU 83 • 12-7 (4-2 WC ## Player 00 MIKA, Eric	30 33 -01:58. 4 2nd-0 Score San F CC) * *	42 2 51 8 0:34. e Gar rancisc Total FG-FGA 4-9	72 34 me Tota o, CA (I 3-Ptr FG-FGA 0-0	Memori FT-FTA 3-4	PEF BYI nal Sta al Gym Rebou Off Det 2 2	atisti inds f Tot 2 4 0 0 4 4	Paint 22 34 Si La CCS F F 5 4 3	T/(9 13 core ti ead ch	A 0	TO	Bre C C ess. times. Blk 1	ak Bench 2005 10 Stl Min 0 24
Pepperdine BYU Last FG - PEP 2nd-00:24, BYU 2nd Largest lead - PEP None, BYU by 1- PEP None, BYU by 1- Difficial Basketball Box BYU vs San Francisco 1/16/14 6:00 p.m. at S BYU 83 • 12-7 (4-2 WC ## Player 00 MIKA, Eric 03 HAWS, Tyler 05 COLLINSWORTH, Kyl 20 ALLFORD, Skyler	30 33 -01:58. 4 2nd-0 Score San F CCC) * * * *	42 51 8 Gar rancisc Total FG-FGA 4-9 5-10 7-10 3-9	72 34 me Tota o, CA (1 FG-FGA 0-0 1-1 0-0 1-3	FT-FTA 3-4 4-5 5-7 11-12	Rebou Off Det 2 2 0 0 3 1 0 3	P U atisti nnasi f Tot 2 4 0 0 1 4 3 3	Paint 22 34 S L CS PF 5 4 3 3	T/(9 13 core ti ead ch 14 11 15 19 18	A 0 1 0 1	TO 12 15 2 time 1 - 0 1 1 3 1 2	Blk 0 0 1 0 0 0 0	Min Min 0 20 10 20 10 21 0 24 0 31 3 31
Pepperdine BYU Last FG - PEP 2nd-00:24, BYU 2nd Largest lead - PEP None, BYU by 1/ Official Basketball Box BYU vs San Francisco 1/16/14 6:00 p.m. at S BYU 83 • 12-7 (4-2 W(## Player 00 MIKA, Eric 03 HAWS, Tyler 05 COLLINSWORTH, Kyl 23 HALFORD, Skyler 33 AUSTIN, Nate	30 33 -01:58. 4 2nd-0 Score San F CC) * *	42 51 4 0:34. e Gau rancisc FG-FGA 4-9 5-10 7-10 3-9 0-1	72 34 me Tota o, CA (1 FG-FGA 0-0 1-1 0-0 1-3 0-0	FT-FTA 3-4 4-5 5-7 11-12 0-1	Rebou Off Def 2 2 0 0 3 1 0 3 2 6	P U Innasi f Tot 2 4 3 3 5 8	Paint 22 34 S L CS PF 5 4 3 3 4	T/(9 13 core ti ead ch 11 15 19 18 0	A 0 1 0 1 0 1 0	TO 12 15 2 time d - 0 1 1 3 1 2 1	Blk 1 0 0 1 1 0 0 1	Stl Min 0 20 10
Pepperdine BYU Last FG - PEP 2nd-00:24, BYU 2nd- Largest lead - PEP None, BYU by 1- Official Basketball Box BYU vs San Francisco 1/16/14 6:00 p.m. at S BYU 83 • 12-7 (4-2 WC ## Player 00 MIKA, Eric 03 HAWS, Tyler 05 COLLINSWORTH, Kyl 23 HALFORD, Skyler 33 AUSTIN, Nate 02 CARLINO, Matt	30 33 -01:58. 4 2nd-0 Score San F CCC) * * * *	42 51 4 0:34. e Gai rancisc FG-FGA 4-9 5-10 7-10 3-9 0-1 5-9	72 34 me Tota o, CA (1 FG-FGA 0-0 1-1 0-0 1-3 0-0 3-6	FT-FTA 3-4 4-5 5-7 11-12 0-1 4-6	PEF BYI al Gym Rebou Off Def 2 2 0 0 3 1 0 3 2 6 6 0 3	P U nnasi f Tot 2 4) 0 1 3 3 5 8 3 3	Paint 22 34 S L C CS PF 5 4 3 3 4 2	T/(9 13 core ti ead ch 13 14 15 19 18 0 17	A 0 1 0 1 0 1 0	TO 12 15 2 time d - 0 1 1 3 1 2 1 2 1 2	Blk Blk 0 0 0 0 0 1 0	Stl Min 0 24 0 31 3 28 3 31 0 30 2 27
Pepperdine BYU Last FG - PEP 2nd-00:24, BYU 2nd Last FG - PEP None, BYU by 12 Official Basketball Box BYU DYU San Francisco J16/14 6:00 p.m. at S BYU 83 • 12-7 (4-2 WC ## Player 00 MIKA, Eric 03 HAWS, Tyler 05 COLLINSWORTH, Kyle 31 AUSTIN, Nate 02 CARLINO, Matt 12 <sharp, josh<="" td=""></sharp,>	30 33 -01:58. 4 2nd-0 Score San F CCC) * * * *	42 5 51 4 0:34. e Gau rancisc Total FG-FGA 4-9 5-10 7-10 3-9 0-1 5-9 1-3	72 34 me Tota o, CA (1 ^{3-Ptr} F <u>G-FGA</u> 0-0 1-1 0-0 1-3 0-0 3-6 0-0	FT-FTA 3-4 4-5 5-7 11-12 0-1 4-6 1-2	Rebou Off Def 2 2 0 0 3 1 0 3 2 6 0 3 1 4	P 0 0 0 0 0 0 0 0 0 0 0 0 0	Paint 22 34 S L CCS CCS F 5 4 3 3 4 2 1	T/(9 13 core ti ead ch 13 13 13 14 15 19 18 0 17 3	A 0 1 0 1 0 1 1	TO 12 15 2 time 1 - 0 1 1 3 1 2 1 2 1 2 0	Blk Blk 0 0 1 0 1	Stl Min 0 20 10 10 10 24 0 31 3 31 3 31 0 30 2 27 0 21
Pepperdine BYU Last FG - PEP 2nd-00:24, BYU 2nd Largest lead - PEP None, BYU by 1/ Official Basketball Box BYU vs San Francisco 1/16/14 6:00 p.m. at S BYU 83 • 12-7 (4-2 W(## Player 00 MIKA, Eric 03 HAWS, Tyler 05 COLLINSWORTH, Kyl 23 HALFORD, Skyler 33 AUSTIN, Nate 02 CARLINO, Matt 12 SHARP, Josh 04 WINDER, Anson	30 33 -01:58. 4 2nd-0 Score San F CCC) * * * *	42 51 4 0:34. e Gar rancisc Total FG-FGA 4-9 5-10 7-10 3-9 0-1 5-9 1-3 0-2	72 34 me Tota o, CA (1 FG-FGA 0-0 1-1 0-0 1-3 0-0 3-6 0-1	FT-FTA 3-4 4-5 5-7 11-12 0-1 4-6 1-2 0-0	PEF BYI al Gym Rebou Off Del 2 2 0 0 3 1 0 3 2 6 0 3 1 4 0 1	P 0 0 0 0 0 0 0 0 0 0 0 0 0	Paint 22 34 Since CCS CCS CCS CCS CCS CCS CCS CCS CCS CC	T/(9 913 core the said choice 11 15 19 18 0 17 3 0	A 0 1 0 1 0 1 0 1 0 0	TO 12 15 2 time 1 - 0 1 1 3 1 2 1 2 0 0 0	Blk Blk 0 0 0 1 0 1 0	Stl Min 0 24 0 31 3 28 3 31 0 30 2 27 0 21 0 30
Pepperdine BYU Last FG - PEP 2nd-00:24, BYU 2nd Largest lead - PEP None, BYU by 1- PEP None, BYU by 1- Stransform, BYU vs San Francisco 116/14 6:00 p.m. at S BYU vs San Francisco 116/14 6:00 p.m. at S BYU 83 • 12-7 (4-2 WC ## Player 00 MIKA, Eric 03 HAWS, Tyler 05 COLLINSWORTH, Kyl 21 HALFORD, Skyler 21 CARLIFORD, Skyler 22 CARLINO, Matt 12 SHARP, Josh 20 WINDER, Anson 24 BARTLEY IV, Frank	30 33 -01:58. 4 2nd-0 Score San F CCC) * * * *	42 5 51 4 0:34. e Gau rancisc Total FG-FGA 4-9 5-10 7-10 3-9 0-1 5-9 1-3	72 34 me Tota o, CA (1 ^{3-Ptr} F <u>G-FGA</u> 0-0 1-1 0-0 1-3 0-0 3-6 0-0	FT-FTA 3-4 4-5 5-7 11-12 0-1 4-6 1-2	Rebou Off Det 2 2 0 0 3 1 0 3 2 6 0 3 1 4 0 1 0 1 0 0 1	P 0 0 0 0 0 0 0 0 0 0 0 0 0	Paint 22 34 S L CCS CCS F 5 4 3 3 4 2 1	T/(9 13 core ti ead ch 13 13 13 14 15 19 18 0 17 3	A 0 1 0 1 0 1 1	TO 12 15 2 time 1 - 0 1 1 3 1 2 1 2 1 2 0	Blk Blk 0 0 1 0 1	Stl Min 0 20 10 10 10 24 0 31 3 31 3 31 0 30 2 27 0 21
Pepperdine BYU Last FG - PEP 2nd-00:24, BYU 2nd Largest lead - PEP None, BYU by 1 Official Basketball Box BYU vs San Francisco 1/16/14 6:00 p.m. at S BYU 83 • 12-7 (4-2 WC ## Player 00 MIKA, Eric 03 HAWS, Tyler 05 COLLINSWORTH, Kyl 13 HALFORD, Skyler 23 AUSTIN, Nate 02 CARLINO, Matt 12 SHARP, Josh 20 WINDER, Anson 24 BARTLEY IV, Frank Team	30 33 -01:58. 4 2nd-0 Scorr San F CC) * * * *	42 51 4 51 4 0:34. Total FG-FGA 4-9 5-10 7-10 3-9 0-1 5-9 1-3 0-2 0-0	72 34 me Tota o, CA (1 FG-FGA 0-0 1-1 0-0 1-3 0-0 3-6 0-0 0-1 0-0	FT-FTA 3-4 4-5 5-7 11-12 0-1 4-6 1-2 0-0 0-0	Rebou Off Ded 2 2 0 0 3 1 0 3 2 6 0 3 1 4 0 1 0 0 1 0 0	P 0 0 0 0 0 0 0 0 0 0 0 0 0	Paint 22 34 Since 22 5 4 5 4 3 3 4 2 1 0 1	T/(9 13 core til head ch 12 11 15 19 18 0 17 3 0 0 0	A 0 1 1 0 1 0 1 0 1 0 1 1 0 1 1 0 1 1 0 1 1 0 1 1 1 1 1 1 1 1 1 1 1 1 1	TO 12 15 2 time 1 - 0 1 1 3 1 2 0 0 0 0	Blk Blk 1 0 0 1 0 1 0 0 0	Stl Min 0 20 10 10 3 31 3 31 3 31 0 20 20 30 2 27 0 21 0 30 2 27 0 21 0 5 0 31
Pepperdine BYU Last FG - PEP 2nd-00:24, BYU 2nd Largest lead - PEP None, BYU by 1- PEP None, BYU by 1- Stransform, BYU vs San Francisco 116/14 6:00 p.m. at S BYU vs San Francisco 116/14 6:00 p.m. at S BYU 83 • 12-7 (4-2 WC ## Player 00 MIKA, Eric 03 HAWS, Tyler 05 COLLINSWORTH, Kyl 21 HALFORD, Skyler 21 CARLIFORD, Skyler 22 CARLINO, Matt 12 SHARP, Josh 20 WINDER, Anson 24 BARTLEY IV, Frank	30 33 -01:58. 4 2nd-0 Scorr San F CC) * * * *	42 51 4 0:34. e Gar rancisc Total FG-FGA 4-9 5-10 7-10 3-9 0-1 5-9 1-3 0-2	72 34 me Tota o, CA (1 FG-FGA 0-0 1-1 0-0 1-3 0-0 3-6 0-0 0-1 0-0	FT-FTA 3-4 4-5 5-7 11-12 0-1 4-6 1-2 0-0	Rebou Off Ded 2 2 0 0 3 1 0 3 2 6 0 3 1 4 0 1 0 0 1 0 0	P 0 0 0 0 0 0 0 0 0 0 0 0 0	Paint 22 34 Since CCS CCS CCS CCS CCS CCS CCS CCS CCS CC	T/(9 913 core the said choice 11 15 19 18 0 17 3 0	A 0 1 0 1 0 1 0 1 0 0	TO 12 15 2 time 1 - 0 1 1 3 1 2 1 2 0 0 0	Blk Blk 0 0 0 1 0 1 0	Stl Min 0 24 0 31 3 28 3 31 0 30 2 27 0 21 0 30
Pepperdine BYU Last FG - PEP 2nd-00:24, BYU 2nd Largest lead - PEP None, BYU by 1- PEP None, BYU by 1- State of the second second second BYU 83 • 12-7 (4-2 WC ## Player 00 MIKA, Eric 03 HAWS, Tyler 05 COLLINSWORTH, Kyl 13 HALFORD, Skyler 03 AUSTIN, Nate 04 CARLINO, Matt 12 SHARP, Josh 04 WINDER, Anson 24 BARTLEY IV, Frank Team	30 33 -01:58. 4 2nd-0 Scorr San F CC) * * * * * * * *	42 51 4 51 4 0:34.	72 34 me Tot: 3-Ptr FG-FGA 0-0 1-1 0-0 1-3 0-0 0-1 0-0 0-1 0-0 0-1 0-0 5-111 -5-151 -5-25 3-3 33.3	FT-FTA 3-4 4-5 5-7 11-12 0-1 4-6 1-2 0-0 0-0 28-37 0% Gan 1% Gan	Rebou Off Ded 2 2 0 0 3 1 0 3 2 6 0 3 1 4 0 1 0 0 1 0 0	P U atistic nnasi f Tot 2 4 0 0 L 4 3 3 3 3 4 5 8 3 3 3 1 1 0 0 1 1 0 29 1 45 3 477 1 45 3 477 1 45 5 4 1 45 5 4 1 45 5 4 1 45 5 4 1 45 5 4 1 45 1 4	Paint 22 34 Sub CCS PF 5 4 3 3 4 2 1 0 1 23	T/(9 13 core til head ch 12 11 15 19 18 0 17 3 0 0 0	A 0 1 1 0 1 0 1 0 1 0 1 1 0 1 1 0 1 1 0 1 1 0 1 1 1 1 1 1 1 1 1 1 1 1 1	TO 12 15 2 time 1 - 0 1 1 3 1 2 0 0 0 0	Blk Blk 1 0 0 1 0 1 0 0 0	Stl Min 0 20 10 10 3 31 3 31 3 31 0 20 20 30 2 27 0 21 0 30 2 27 0 21 0 5 0 31
Pepperdine BYU Last FG - PEP 2nd-00:24, BYU 2nd Largest lead - PEP None, BYU by 1 Official Basketball Box BYU vs San Francisco BYU vs San Francisco O0 MIKA, Eric 00 MIKA, Eric 01 HAWS, Tyler 05 COLLINSWORTH, KVI 12 SHARP, Josh 20 WINDER, Anson 21 BARP, Josh 20 WINDER, Anson 24 BARTLEY IV, Frank Team Totals FG % 1st Half: 14-33 42.49 3FG % 1st Half: 2-6 33.39 San Francisco 76 • 11-	30 33 -01:58. 4 2nd-0 Scorr San F CCC) * * * * * * * * * *	422 : 51 4 51 4 0:34. Total FG-FGA. 4-9 5-10 7-10 3-9 0-1 3-9 0-1 1-3 0-2 0-2 0-2 0-3 9 1-3 0-2 0-2 1-3 1-3 1-3 1-3 1-3 1-3 1-3 1-3	72 34 me Tota 3 -Ptr FG-FGA 0 -0 0 -1 1 -1 1 -3 0 -0 0 -1 0 -1 0 -1 0 -0 1 -1 1 -3 1 -3 1 -3 1 -3 1 -3 1 -3 1 -3 1 -3 1 -3 1 -1 1 -3 1 -3 1 -1 1 -3 1 -3 1 -1 1 -3 1 -3 1 -1 1 -3 1 -1 1 -3 1 -1 1 -3 1 -1 1 -3 1 -1 1 -3 1 -1 1 -1 1 -3 1 -1 1 -1 1 -3 1 -1 1	FT-FTA 3-4 4-5 5-7 11-12 0-1 4-6 1-2 0-0 0-0 28-37 0% Gan 0% Gan	PEF BYI Anal Stat Al Gym Rebou Off Del 2 2 0 0 3 1 4 0 3 1 4 0 3 1 4 0 3 1 4 0 1 0 0 2 2 0 3 1 4 0 1 0 2 2 2 0 3 1 4 0 3 1 4 0 1 0 4 0 3 1 4 0 1 0 4 0 3 1 4 0 1 0 4 0 3 1 4 0 1 0 4 0 3 1 4 0 3 1 4 0 4 0 3 1 4 0 3 1 4 0 4 0 3 1 4 0 4 0 3 1 4 0 3 1 4 0 4 0 3 1 4 0 5 0 4 0 5 0 3 1 4 0 5 0 5 0 5 0 5 0 5 0 5 0 5 0 5	P U D D D D D D D D D D D D D	Paint 22 34 SLa CCS PF 5 4 3 3 4 2 2 1 0 1 2 3 4 2 2 1 0 1 2 3 3 4 2 7 %	T/P 113 core ti sead ch 12 11 15 19 18 0 17 3 0 0 0 83	A 0 1 0 1 0 1 0 1 5	TO 12 15 2 time 1 - 0 1 1 - 0 1 - 0 1 1 - 0 1 - 0 1	Blk Blk 1 0 0 1 0 1 0 3	Stl Min 0 20 10 10 3 11 3 31 3 31 0 20 2 27 0 20 8 2000 Deadball Rebounds 4 4
Pepperdine BYU Last FG - PEP 2nd-00:24, BYU 2nd. Last FG - PEP None, BYU by 12 Official Basketball Box BYU Vy San Francisco 1/16/14 6:00 p.m. at S BYU 83 • 12-7 (4-2 WG ## Player 00 MIKA, Eric 03 HAWS, Tyler 05 COLLINSWORTH, Kyl 31 AUSTIN, Nate 02 CARLINO, Matt 12 SHARP, Josh 20 WINDER, Anson 24 BARTLEY IV, Frank Team Totals FG % 1st Half: 14-33 42.49 FG % 1st Half: 14-33 42.49 FG % 1st Half: 14-33 3.33 San Francisco 76 • 11- ## Player	30 33 -01:58. 4 2nd-0 Scorr San F CCC) * * * * * * * * * *	422 : 51 4 0:34. e Gal rancisc rotal rG-FGA 7-10 7-10 7-10 7-10 7-10 7-10 7-10 7-10 7-10 7-10 7-10 7-10 7-10 7-10 7-10 7-10 7-10 7-10 7-10 7-10 7-10 7-10 7-10 7-10 7-10 7-10 7-10 7-10 7-10 7-10 7-10 7-10 7-10 7-10 7-10 7-10 7-10 7-10 7-10 7-10 7-10 7-10 7-10 7-10 7-10 7-10 7-10 7-10 7-10 7-10 7-10 7-10 7-10 7-10 7-10 7-10 7-10 7-10 7-10 7-10 7-10 7-10 7-10 7-10 7-10 7-10 7-10 7-10 7-10 7-10 7-10 7-10 7-10 7-10 7-10 7-10 7-10 7-10 7-10 7-10 7-10 7-10 7-10 7-10 7-10 7-10 7-10 7-10 7-10 7-10 7-10 7-10 7-10 7-10 7-10 7-10 7-10 7-10 7-10 7-10 7-10 7-10 7-10 7-10 7-10 7-10 7-10 7-10 7-10 7-10 7-10 7-10 7-10 7-10 7-10 7-10 7-10 7-10 7-10 7-10 7-10 7-10 7-10 7-10 7-10 7-10 7-10 7-10 7-10 7-10 7-10 7-10 7-10 7-10 7-10 7-10 7-10 7-10 7-10 7-10 7-10 7-10 7-10 7-10 7-10 7-10 7-10 7-10 7-10 7-10 7-10 7-10 7-10 7-10 7-10 7-10 7-10 7-10 7-10 7-10 7-10 7-10 7-10 7-10 7-10 7-10 7-10 7-10 7-10 7-10 7-10 7-10 7-10 7-10 7-10 7-10 7-10 7-10 7-10 7-10 7-10 7-10 7-10 7-10 7-10 7-10 7-10 7-10 7-10 7-10 7-10 7-10 7-10 7-10 7-10 7-10 7-10 7-10 7-10 7-10 7-10 7-10 7-10 7-10 7-10 7-10 7-10 7-10 7-10 7-10 7-10 7-10 7-10 7-10 7-10 7-10 7-10 7-10 7-10 7-10 7-10 7-10 7-10 7-10 7-10 7-10 7-10 7-10 7-10 7-10 7-10 7-10 7-10 7-10 7-10 7-10 7-10 7-10 7-10 7-10 7-10 7-10 7-10 7-10 7-10 7-10 7-10 7-10 7-10 7-10 7-10 7-10 7-10 7-10 7-10 7-10 7-10 7-10 7-10 7-10 7-10 7-10 7-10 7-10 7-10 7-10 7-10 7-10 7-10 7-10 7-10 7-10 7-10 7-10 7-10 7-10 7-10 7-10 7-10 7-10 7-10 7-10 7-10 7-10 7	72 34 75 76 76 76 76 76 76 76 76 76 76 76 76 76 76 76 76 76 76 76 76 76 76 76 76 76 76 76 76 76 76 76 76 76 76 76 76 76 76 76 76 76 76 76 76 76 76 76 76 76 76 76 76 76 76 76 76 76 76 76 76 76 76 76 76 76 76 76 76 76 76 76 76 76 76 76 76 76 76 76 76 76 76 76 76 76 76 76 76 76 76 76 76 76 76 76 76 76 76 76 77 77 78 78 78 78 78 78 78 78 78 78 78 78 78 78 78 78 78 78 78 78 78 78 78 78 78 78 78 78 78 78 78 78 78 78 78 78 78 78 78 78 78 78 78 78 78 78 78 78 78 78 78 78 78 78 78 78 78 78 78 78 78 78 78 78 78 78 78 78 78 78 78 78 78 78 78 78 78 78 78 78 78 78 78 78 78 78 78 78 78 78 78 78 78 78 78 78 78 78 78 78 78 78 78 78 78 78 78 78 78 78 78 78 78 78 78 78 78 78 78 78 78 78 78 78 78 78 78 78 78 78 78 78 78 78 78 78 78 78 78 78 78 78 78 78 78 78 78 78 78 78 78 78 78 78 78 78 78 78 78 78 78 78 78 78 78 78 78 78 78 78 78 78 78 78 78 78 78 78 78 78 78 78 78 78 78 78 78 78 78 78 78 78 78 78 78 78 78 78 78 78 78 78 78 78 78 78 78 78 78 78 78 78 78 78 78 78 78 78 78 78 78 78 78 78 78 78 78 78 78 78 78 78 78 78 78 78 78	FT-FTA 3-4 4-5 5-7 11-12 0-1 4-6 1-2 0-0 0-0 28-37 1% Gan 9% Gan FT-FTA	PEF BYI nal Sta al Gym Rebou Off Del 2 2 2 0 0 0 3 1 0 3 2 0 3 1 4 0 1 0 1 0 2 2 2 2 2 0 0 0 0 1 0 2 2 2 2 0 0 0 1 0 1 0 2 2 2 2 2 0 0 0 1 0 1 0 1 0 1 0 1 0 1 0 1	P U atistic nnasi nds f Tot 2 4 3 3 4 3 3 3 4 1 0 0 1 4 5 8 3 3 4 1 0 0 1 1 0 29 3 47 7 5 5 5 7 75 5 5 7 75 5 7 7 5 7 5 7 7 5 7 7 5 7 7 5 7 7 7 5 7 7 5 7 7 5 7 7 7 5 7 7 7 7 7 7 7 7 7 7 7 7 7	Paint 22 34 Si Li CCS PF 5 4 3 3 4 2 1 0 1 2 3 .2% .5% PF	T/P 13 core the head chi TP 11 15 19 18 0 17 3 0 0 83 TP	A 0 1 0 1 1 0 0 1 1 0 1 0 1 1 0 0 1 1 0 0 1 1 0 0 1 1 0 0 1 1 0 0 1 1 0 0 1 1 0 0 1 0	TO 12 15 2 time 1 - 0 1 1 - 0 1 - 0	Blk Blk	Stl Min. 0 20 10 10 0 24 0 31 3 31 3 31 0 27 0 21 0 21 0 30 2 270 0 21 0 30 2 270 0 21 0 30 2 270 0 21 0 31 3 31 0 21 0 3 8 2000 Deadball Rebounds 4 Stt
Pepperdine BYU Last FG - PEP 2nd-00:24, BYU 2nd Last FG - PEP None, BYU by 1- Official Basketball Box BYU vs San Francisco 1/16/14 6:00 p.m. at S BYU vs San Francisco 1/16/14 6:00 p.m. at S BYU 83 • 12-7 (4-2 WG ** Player 00 MIKA, Eric 03 04 05 04 05 05 04 05 05 04 04 04 05 05 04 05 05 04 05 04 05 04 05 04 05 04 04 05 05 05 03 04 05 05 05 <td>33 33 30 33 30 33 30 30 50 50 50 50 50 50 50 50 50 50 50 50 50</td> <td>422 : 51 4 0:34. rancisc rancisc rancisc rancisc 4-9 5-10 7-2 7-2 7-2 7-2 7-2 7-2 7-2 7-2</td> <td>72 34 me Tota 3-Ptr FG-FGA 0-0 0-0 1-1 0-0 1-1 0-0 1-1 0-0 1-3 3-81 3-81 3-Ptr (-3 3-3 3-3 3-3 3-3 3-3 3-3 3-7 1-3 1-3 1-3 1-3 1-3 1-3 1-3 1-3</td> <td>FT-FTA 3-4 4-5 5-7 11-12 0-1 4-6 1-2 0-0 28-37 1% Gan % Gan % Gan % Gan % Gan</td> <td>PEF BYI al Gym Rebou Off Del 2 2 0 0 3 1 4 3 2 6 0 3 1 4 0 1 0 0 2 2 2 0 0 0 1 0 3 1 0 3 2 6 0 3 1 4 0 1 0 0 1 0 0 3 1 0 3 1 0 3 2 6 0 3 1 0 3 1 0 3 2 6 0 3 1 0 3 1 0 3 2 6 0 0 0 0 1 0 1 0 1 0 1 0 1 0 1 0</td> <td>P u atistic nnasi f Tot 2 4 0 0 4 4 3 3 3 3 4 5 4 5 1 4 5 3 7 7 5 nnasi f Tot 3 7 7 5 1 45 3 7</td> <td>Paint 22 34 SLU CCS PF 5 4 3 3 4 2 2 1 0 1 1 2 3 4 2 2 1 0 1 1 2 3 4 2 2 4 3 4 2 2 1 2 2 3 4 5 5 4 3 4 9 7 4 9 7 9 7 9 7 9 7 9 7 9 7 9 7 9 7</td> <td>T/P 11 TP 11 15 19 18 0 17 3 0 0 83 TP 4</td> <td>A 0 1 0 1 0 1 0 1 0 1 0 1 0 1 3 5 A 3</td> <td>TO 12 15 2 time 1 - 0 1 1 - 0 1 1</td> <td>Blk 0 0 0 0 1 0 0 0 1 0 0 0 1 0 0 0 1 0 0 0 1 0 0 0 0 0 1 0 0 0 0 0 0 1 0</td> <td>Stl Min 0 20 10 10 10 24 0 24 0 31 3 28 3 31 0 30 2 27 0 5 0 3 8 2000 Deadball Rebounds 4 Stl Min 1 27</td>	33 33 30 33 30 33 30 30 50 50 50 50 50 50 50 50 50 50 50 50 50	422 : 51 4 0:34. rancisc rancisc rancisc rancisc 4-9 5-10 7-2 7-2 7-2 7-2 7-2 7-2 7-2 7-2	72 34 me Tota 3-Ptr FG-FGA 0-0 0-0 1-1 0-0 1-1 0-0 1-1 0-0 1-3 3-81 3-81 3-Ptr (-3 3-3 3-3 3-3 3-3 3-3 3-3 3-7 1-3 1-3 1-3 1-3 1-3 1-3 1-3 1-3	FT-FTA 3-4 4-5 5-7 11-12 0-1 4-6 1-2 0-0 28-37 1% Gan % Gan % Gan % Gan % Gan	PEF BYI al Gym Rebou Off Del 2 2 0 0 3 1 4 3 2 6 0 3 1 4 0 1 0 0 2 2 2 0 0 0 1 0 3 1 0 3 2 6 0 3 1 4 0 1 0 0 1 0 0 3 1 0 3 1 0 3 2 6 0 3 1 0 3 1 0 3 2 6 0 3 1 0 3 1 0 3 2 6 0 0 0 0 1 0 1 0 1 0 1 0 1 0 1 0	P u atistic nnasi f Tot 2 4 0 0 4 4 3 3 3 3 4 5 4 5 1 4 5 3 7 7 5 nnasi f Tot 3 7 7 5 1 45 3 7	Paint 22 34 SLU CCS PF 5 4 3 3 4 2 2 1 0 1 1 2 3 4 2 2 1 0 1 1 2 3 4 2 2 4 3 4 2 2 1 2 2 3 4 5 5 4 3 4 9 7 4 9 7 9 7 9 7 9 7 9 7 9 7 9 7 9 7	T/P 11 TP 11 15 19 18 0 17 3 0 0 83 TP 4	A 0 1 0 1 0 1 0 1 0 1 0 1 0 1 3 5 A 3	TO 12 15 2 time 1 - 0 1 1	Blk 0 0 0 0 1 0 0 0 1 0 0 0 1 0 0 0 1 0 0 0 1 0 0 0 0 0 1 0 0 0 0 0 0 1 0	Stl Min 0 20 10 10 10 24 0 24 0 31 3 28 3 31 0 30 2 27 0 5 0 3 8 2000 Deadball Rebounds 4 Stl Min 1 27
Рередение BYU Last FG - PEP 2nd-00:24, BYU 2nd Largest lead - PEP None, BYU by 12 Official Basketball Box BYU vs San Francisco BYU vs San Francisco BYU 83 • 12-7 (4-2 WG ## Player 00 MIKA, Eric 03 HAWS, Tyler 05 COLLINSWORTH, Kyle 23 HAUSTIN, Nate 02 CARLINO, Matt 12 SHARP, Josh 20 WINDER, Anson 24 BARTLP IV, Frank Team Totals FG % 1st Half: 14-33 42.49 3FG % 1st Half: 14-33 42.49 3FG % 1st Half: 2-6 33.39 San Francisco 76 • 11- ## Player 05 GLOVER, Matt 12 HOLVES, AVY	30 33 -01:58.4 4 2nd-0 Scorr San F CC) ** * * * * * * * * * * * * * * * *	422 51 4 51 4 0 0 6	72 34 me Tota 3 -Ptr FG-FGA 0 -0 1 -1 1 -1 0 -0 3 -66 1 -1 1 -3 0 -0 0 -1 0 -0 1 -1 1 -3 0 -0 0 -1 0 -0 1 -1 1 -3 1 -1 1 -3 1 -3 1 -1 1 -3 1 -3 1 -1 1 -3 1 -20 1 -5 1 -1 1 -20 1 -1 1 -20 1 -5 1 -1 1 -	FT-FTA 3-4 4-5 5-7 11-12 0-1 4-6 1-2 0-0 28-37 1% Gan 5% FT-FTA 0-0 3-3	PEF BYI al Gym Rebou Off Del 2 2 0 0 3 1 4 2 2 2 0 0 3 1 0 3 2 6 0 3 1 4 0 1 0 0 2 2 2 0 0 0 3 1 0 3 1 0 0 3 2 0 0 3 1 0 0 3 2 0 0 0 3 1 0 0 3 1 0 0 3 1 0 0 3 1 0 0 3 1 0 0 0 3 2 2 2 0 0 0 0 3 1 0 0 3 1 0 0 3 2 2 2 0 0 0 3 1 0 0 3 1 0 0 3 1 0 0 3 1 0 0 3 1 0 0 3 1 0 0 0 3 2 2 2 0 0 0 0 3 1 0 0 0 3 1 0 0 0 3 1 0 0 0 3 1 0 0 0 3 1 0 0 0 0 3 1 0 0 0 0 3 1 0 0 0 0 3 1 0 0 0 0 3 0 0 0 3 1 0 0 0 0 0 0 3 0 0 0 0 0 0 0 0 0	P u atisti nnasi f Tot 2 4 3 3 4 5 8 3 4 5 1 1 0 0 1 1 2 29 1 4 5 8 3 4 5 8 3 4 5 7 7 5 7 5 7 5 7 5 7 5 7 5 7 7 5 7 7 5 7 7 7 7 7 7 7 7 7 7 7 7 7	Paint 22 34 SL CCS PF 5 4 3 3 4 2 2 1 0 1 2 3 4 2 2 1 0 1 2 2 3 4 2 2 4 2 2 4 2 2 4 2 2 3 4	T/P 13 core ti- had ch TP 11 15 19 18 0 17 3 0 0 83 TP 4 16	A A A A A A A A A A A A A A	TO 12 15 2 time 1 - 0 1 1	Blk Blk 0 0 Blk 0 0 0 0 0 0 0 0 0 0 0 0 0	Stl Min 0 20 10 10 3 11 0 24 0 31 3 31 0 20 0 21 0 33 8 200 Deadball Rebounds 4 4 Stl Min 1 27 0 34
Pepperdine BYU Last FG - PEP 2nd-00:24, BYU 2nd Largest lead - PEP None, BYU by 12 Official Basketball Box BYU vs San Francisco 1/16/14 6:00 p.m. at S BYU 83 • 12-7 (4-2 WG ## Player 00 MIKA, Eric 03 HAWS, Tyler 05 COLLINSWORTH, Kyle 13 AUSTIN, Nate 02 CARLINO, Matt 12 SHARP, Josh 00 WINDER, Anson 24 BARTLEY IV, Frank Team Totals FG % 1st Half: 14-33 42.49 SG h 1st Half: 2-6 33.39 San Francisco 76 • 11- ## Player 05 GLOVER, Matt 12 HOLMER, Avry 15 15 PLAYER	30 33 -01:58. 4 2nd-0 Scorr (CC) * * * * * * * *	422 51 4 51 0:34. 4 7 10 5-10 7 7.10 0.1 5-9 1.3 0.2 0.1 5-9 1.3 0.25-53 1.43 0.1 1.5-9 0.1 3-9 0.1 5-10 7.10 1.64 1.1 1.44 1.9 2.5-53 1.43 1.9 1.43 2.5 1.9 1.7 1.7 1.9 1.7 1.7 1.9 1.7 1.7 1.9 1.7 1.7 1.9 1.7 1.7 1.9 1.7 1.7 1.9 1.7 1.7 1.9 1.7 1.7 1.9 1.7 1.7	72 34 me Tota 3-Ptr FG-FGA 0-0 1-1 0-0 1-3 0-0 0-1 0-0 0-1 0-1 3-Ptr FG-FGA 0-1 3-Ptr FG-FGA 0-1 3-Ptr FG-FGA 0-1 3-Ptr FG-FGA 0-1 3-Ptr FG-FGA 0-1 3-Ptr FG-FGA 0-1 3-Ptr FG-FGA 0-1 3-Ptr FG-FGA 0-1 3-Ptr FG-FGA 0-1 3-Ptr FG-FGA 0-1 3-Ptr FG-FGA 0-1 3-Ptr FG-FGA 0-1 3-Ptr FG-FGA 0-1 3-Ptr FG-FGA 0-1 3-Ptr FG-FGA 0-1 3-Ptr FG-FGA 0-1 3-Ptr FG-FGA 0-1 3-Ptr FG-FGA 0-1 3-Ptr FG-FGA 0-1 3-Ptr FG-FGA 0-1 3-Ptr FG-FGA 0-1 3-Ptr FG-FGA 0-1 3-Ptr FG-FGA 0-1 3-Ptr FG-FGA 0-1 3-Ptr FG-FGA 0-1 3-Ptr FG-FGA 0-1 3-Ptr FG-FGA 0-1 3-Ptr FG-FGA 0-1 3-Ptr FG-FGA 0-1 3-Ptr FG-FGA 0-1 3-Ptr FG-FGA 0-1 3-Ptr FG-FGA 0-1 3-Ptr FG-FGA 0-1 3-Ptr FG-FGA 0-1 3-Ptr FG-FGA 0-1 3-Ptr FG-FGA 0-1 3-Ptr FG-FGA 1-1 3-Ptr 1-1 3-Ptr 1-1 3-Ptr 1-1 3-Ptr 1-1 3-1 3-1 3-1 3-1 3-1 3-1 3-1 3-1 3-1 3-1 3-1 3-1 3-1 3-1 3-1 3-1 3-1 3-1 3-1 3-1 3-1 3-1 3-1 3-1 3-1 3-1 3-1 3-1 3-1 3-1 3-1 3-1 3-1 3-1 3-1 3-1 3-1 3-1 3-1 3-1 3-1 3-1 3-1 3-1 3-1 3-1 3-1 3-1 3-1 3-1 3-1 3-1 3-1 3-1 3-1 3-1 3-1 3-1 3-1 3 3 3 3 3 3 3 3	FT-FTA 3-4 4-5 5-7 11-12 0-1 4-6 1-2 0-0 28-37 9% Gan %% Gan FT-FTA 0-0 3-3 4-8	PEF BYI Anal Sta al Gym Rebou Off Del 2 2 2 0 0 3 1 0 3 2 2 0 3 1 4 0 1 0 3 2 2 0 0 0 3 1 0 9 20 0 0 1 0 9 20 0 0 0 1 0 1 0 4 3 1 0 3 1 0 3 1 0 1 0 1 0 1 0 1 0 1 0 1 0 1 0	P U u u u u u u u u u u u u u	Paint 22 34 SL CCS PF 5 4 3 3 4 2 1 0 1 2 3 3 4 4 2 1 0 1 2 3 3 4 4 2 1 0 1 2 3 5 5 % 7%	TP 11 15 19 17 19 17 19 17 19 17 19 18 0 0 0 83 TP 4 16 14	A A A A A A A 3 5 0	TO 12 15 2 time 1 - 0 1 1	Blk Blk 0 0 1 0 0 1 0 0 1 0 0 0 1 0 0 0 0 0 0 0 0 0 0 0 0 0	Stl Min 0 20 10 10 3 11 3 31 3 31 0 22 0 21 3 31 0 20 2 27 0 21 3 31 0 20 8 2000 Deadball Rebualls 4 1 27 0 0 27 0 27 0 27 0 27 0 27 0 27 0 27
Pepperdine BYU Last FG - PEP 2nd-00:24, BYU 2nd Largest lead - PEP None, BYU by 1 Official Basketball Box BYU vs San Francisco 1/16/14 6:00 p.m. at S BYU 83 • 12-7 (4-2 WG ## Player 00 MIKA, Eric 03 HAWS, Tyler 05 COLLINSWORTH, Kyl 02 CARLINO, Matt 12 SHAPR, Josh 20 WINDER, Anson 2 BARTLEY IV, Frank Team Totals FG % 1st Half: 14-33 42.49 FG % 1st Half: 14-33 42.49 San Francisco 76 • 11- ## Player 05 GLOVER, Matt 12 SHAPP - 05 GLOVER, Matt 12 HAIF: 2-6 33.39 San Francisco 76 • 11- ## Player 05 GLOVER, Matt 12 HOLMES, Avry 15 PINKINS, Kruize 20 TOLLEFSEN, Mark	30 33 -01:58. 4 2nd-0 Scorr San F CC) ** * * * * * * * * *	422 : 51 4 51 4 6	72 34 ne Tot: 3 -Ptr FG-FGA 0 -0 1 -1 0 -0 0 -1 1 -1 0 -0 0 -1 1 -3 0 -0 0 -1 1 -3 1 -3 1 -3 1 -3 1 -3 1 -3 1 -1 1 -20 5 -5-11 1 -20 5 -5-11 1 -20 5 -5-11 1 -20 5 -11 1 -20 5 -11 1 -20 5 -11 1 -20 5 -11 1 -20 1 -3-14 1 -21 1	FT-FTA 3-4 3-5 5-7 11-12 0-1 4-6 1-2 0-0 0-0 28-37 2% Gan % FT-FTA 0-0 3-4 -8 -7	PEF BYI al Gym Rebou Off Def 2 2 0 0 3 1 4 3 4 3 4 3 2 3 3 4 3 2 3	P u atistic nnasi f Tot 2 0 0 4 3 3 5 8 3 3 5 1 4 5 3 7 5 3 7 5 3 7 5 3 7 5 5 7 5 5 7 5 7 5 7 5 7 5 7 5 7 5 7 5 7 5 7 5 7 5 7 5 7 5 7 5 7 5 7 5 7 5 7 5 7 7 5 7 7 5 7 7 5 7 7 5 7 7 5 7 7 5 7 7 7 5 7 7 7 7 7 7 7 7 7 7 7 7 7	Paint 22 34 Star Star Star Star Star Star Star Star	TP 11 corre ti aad ch 12 13 13 10 17 17 13 10 17 3 3 0 0 0 17 3 3 0 0 17 4 16 14 11 11	A A A A 0 1 0 1 1 0 1 1 0 1 1 5 5 A 3 5 0 1	TO 12 15 2 time 1 - 0 1 1	Blk Blk 1 0 0 1 0 0 1 0 0 3 Blk 0 0 3 Blk 0 0 3 3	Stil Min 0 20 10 10 3 10 3 24 0 31 3 28 3 31 0 20 0 30 2 27 0 21 0 30 2 20 3 8 200 30 2 27 0 30 2 27 0 30 2 27 0 30 2 27 0 30 2 200 Deadball Rebounds 4 4 Stil Min 1 34
Pepperdine BYU Last FG - PEP 2nd-00:24, BYU 2nd. Largest lead - PEP None, BYU by 12 Official Basketball Box BYU vs San Francisco 1/16/14 6:00 p.m. at S BYU 83 • 12-7 (4-2 WG ## Player 00 MIKA, Eric 03 HAWS, Tyler 05 COLLINSWORTH, Kyl 14 ALFORD, Skyler 23 AUSTIN, Nate 12 SHARP, Josh 20 WINDER, Anson 24 BARTLEY IV, Frank Team Totals FG % 1st Half: 14-33 42.49 FG % 1st Half: 2-6 33.39 San Francisco 76 • 11- ## Player 05 GLOVER, Matt 12 HOLMES, Avry 15 PINKINS, Kruize 23 TOLLEFSEN, Mark 24 DICKERSON, Cole	30 33 -01:58. 4 2nd-0 Scorr (CC) * * * * * * * *	422 51 4 51 4 0:34. rancisc Total FG-FGA 4-9 9 0-1 5-9 0-1 5-9 0-1 5-9 0-1 5-9 0-1 5-9 0-1 5-9 0-1 5-9 0-1 5-9 0-1 5-9 0-1 5-9 0-1 5-10 Total FG-FGA Total FG-FGA Total FG-FGA 2-11 3-6 10-16	72 34 me Tota 3-Ptr FG-FGA 0-0 0-1 0-0 0-1 0-1 0-1 0-1 0-1 0-1 0-1 1-1 1-3 0-0 0-1 1-1 1-3 0-0 0-1 1-1 1-3 3-20 5 (.1) 5	FT-FTA 3-4 4-5 5-7 10-1 4-6 0-0 28-37 0% Gan 0% Gan % 6-0 3% 6-0 0-0 28-37 % Gan % Gan % 6-0 3-3 4-8 4-4 5-6	Per Byr Anal Sta al Gym Coff Del 2 2 2 0 0 0 1 2 2 2 0 3 1 0 3 2 1 4 0 1 0 3 1 4 0 1 0 0 0 1 0 0 0 1 0 0 0 1 0 0 0 0	P U atistic Innasi f Toti 2 2 4 0 0 L 4 3 3 4 5 5 8 3 3 4 5 5 8 3 3 6 7 5 3 6 7 5 3 3 7 3 3 3 7 3 7 3 7 3 7 3 7 3 7 3 7 3 7 3 7 3 7 3 7 3 7 3 7 3 7 3 7 3 7 3 7	Paint 22 34 SL CCS PF 5 4 3 3 4 2 2 3 4 2 2 3 4 2 2 3 4 2 2 3 4 2 2 5 5 4 2 2 5 7% PF 5 4 3 3 4 2 2 3 4	TP 11 corre ti corre ti correti corre ti corre ti	A 0 1 0 1 0 1 0 1 0 1 1 0 1 1 0 1 1 0 1 1 0 1 2 5 0 1 2 0 1 2 0 1 2 1 1 1 1 1 1 1 1 1 1 1 1 1	TO 1 1 1 1 1 1 1 1 1 1 2 1 1 1 2 1 1 1 2 1 1 1 1 1 1 1 1 1 1 1 1 1	BIK BIK 0 0 0 0 0 0 0 0 0 0 0 0 0	Stl Min 0 20 10 10 10 24 0 24 0 31 3 31 0 22 0 23 8 200 0 33 0 30 2 27 0 33 0 33 0 33 0 33 0 34 0 24 0 34
Pepperdine BYU Last FG - PEP 2nd-00:24, BYU 2nd Largest lead - PEP None, BYU by 1- Official Basketball Box BYU vs San Francisco BYU San Francisco 1/16/14 6:00 p.m. at S BYU 83 • 12-7 (4-2 WG # Player 00 MIKA, Eric 03 HAWS, Tyler 05 COLLINSWORTH, Kyl 23 HALFORD, Skyler 34 AUSTIN, Nate 02 CARLINO, Matt 12 SHARP, Josh 00 WINDER, Anson 24 BARTLEY IV, Frank Totals FG % 1st Half: 14-33 42.49 3FG % 1st Half: 14-33 42.49 3FG % 1st Half: 14-33 42.49 San Francisco 76 • 11- ## Player 05 GLOVER, Matt 12 HOLMES, Avry 13 FOLOVER, Matt 14 HOLMES, Avry 15 PINKINS, Kruize 21 OLCKERSON, Cole 10 ADAMS, Chris	30 33 -01:58. 4 2nd-0 Scorr San F CC) ** * * * * * * * * *	422 : 51 4 51 4 0:34. Factors Factors FG-FGA 4-9 5-10 7-2 7-2 7-2 7-2 7-2 7-2 7-2 7-2	72 34 me Tota 3-Ptr FG-FGA 0-0 1-1 0-0 0-1 1-1 0-0 0-1 3-8tr 76-FGA 3-3 33-7tr 76-FGA 0-1 3-Ptr 76-FGA 0-0 0-1 0-0 0-1 0-0 0-1 3-7tr 76-FGA 0-1 3-7tr 76-FGA 0-1 3-7tr 76-FGA 0-1 3-7tr 76-FGA 0-1 3-7tr 76-FGA 0-1 3-7tr 76-FGA 0-1 3-7tr 76-FGA 0-1 3-7tr 76-FGA 0-1 3-7tr 76-FGA 0-1 3-7tr 76-FGA 0-1 3-7tr 76-FGA 0-1 3-7tr 76-FGA 0-1 3-7tr 76-FGA 0-1 3-7tr 76-FGA 0-1 3-7tr 76-FGA 0-1 3-7tr 76-FGA 0-1 3-7tr 76-FGA 0-1 3-7tr 7-7tr 3-7tr 7-7tr 3-7tr 7-7tr 3-7tr 7-7tr 3-7tr 7-7tr 3-7tr 7-7tr 3-7tr 7-7tr 3-7tr 7-7tr 3-7tr 7-7tr 3-7tr 7-7tr 3-7tr 7-7tr 3-7tr 7-7tr 3-7tr 7-7tr 3-7tr 7-7tr 3-7tr 7-7tr 3-7tr 7-7tr 3-7tr 7-7tr 3-7tr 7-7tr 3-7tr 7-7tr 3-7tr 7-7tr 3-7tr 7-7tr 3-7tr 7-7tr 3-7tr 7-7tr 3-7tr 7-7tr 3-7tr 7-7tr 3-7tr 7-7tr 3-7tr 7-7tr 3-7tr 7-7tr 3-7tr 7-7tr 3-7tr 7-7tr 3-7tr 7-7tr 3-7tr 7-7tr 3-7tr 7-7tr 3-7tr 7-7tr 3-7tr 7-7tr 3-7tr 7-7tr 3-7tr 7-7tr 3-7tr 7-7tr 3-7tr 7-7tr 3-7tr 7-7tr 3-7tr 7-7tr 3-7tr 7-7tr 3-7tr 7-7tr 3-7tr 7-7tr 3-7tr 7-7tr 3-7tr 7-7tr 3-7tr 7-7tr 3-7tr 7-7tr 3-7tr 7-7tr 3-7tr 7-7tr 3-7tr 3-7tr 3-7tr 3-7tr 3-7tr 3-7tr 3-7tr 3-7tr 3-7tr 3-7tr 3-7tr 3-7tr 3-7tr 3-7tr 3-7tr 3-7tr 3-7tr 3-7tr 3-7tr 3-7tr 3-7tr 3-7tr 3-7tr 3-7tr 3-7tr 3-7tr 3-7tr 3-7tr 3-7tr 3-7tr 3-7tr 3-7tr 3-7tr 3-7tr 3-7tr 3-7tr 3-7tr 3-7tr 3-7tr 3-7tr 3-7tr 3-7tr 3-7tr 3-7tr 3-7tr 3-7tr 3-7tr 3-7tr 3-7tr 3-7tr 3-7tr 3-7tr 3-7tr 3-7tr 3-7tr 3-7	FT-FTA 3-4 4-5 5-7 11-12 0-1 4-6 1-2 0-0 28-37 % Gan FT-FTA 0-0 3-3 4-4 5-6 0-0	PEF BYI al Gym Rebou Off Del 2 2 0 0 3 1 0 3 2 2 0 3 1 4 0 3 1 4 0 1 0 3 2 0 3 1 0 3 2 0 0 3 1 0 3 1 0 3 2 0 0 0 1 0 0 3 1 0 3 1 0 3 2 0 0 0 0 3 1 0 3 1 0 3 0 3 0 3 0 3 0 3 0 3 0 3 1 0 0 1 0 0 0 3 1 0 0 1 0 0 0 0	P 0 0 0 0 0 0 0 0 0 0 0 0 0	Paintin 22 34 Star 234 Star 234 Star 23 23 23 23 23 23 23 23 23 23 23 23 23	TP 13 core ti bad ch 15 19 17 3 0 0 0 8 3 17 4 16 14 11 26 0 0	A A A 0 1 0 1 1 0 1 1 0 1 1 0 1 1 0 1 1 0 1 1 2 2	TO 12 15 2 time 1 - 0 1 1	Blk Blk 0 0 1 0 0 1 0 0 0 1 0 0 0 0 0 0 0 0 0 0 0 0 0	Stl Min 0 20 10 10 3 10 3 28 3 31 3 28 3 21 0 5 0 3 8 200 Deadball Rebounds 4 4 Stl Min 1 27 0 34 0 27 1 34 0 18
Pepperdine BYU Last FG - PEP 2nd-00:24, BYU 2nd Largest lead - PEP None, BYU by 1- Section 2014 - PEP None, BYU by 1- Sec	30 33 -01:58. 4 2nd-0 Scorr San F CC) ** * * * * * * * * *	422 51 4 51 1 1 1 51 1 1 1 1 rancisc rancisc rancisc 1 <td>72 34 me Tota 3-Ptr FG-FGA 0-0 3-11 0-0 3-6 0-1 0-0 3-61 3-31 3-31 3-31 3-70 FG-FGA 0-1 0-1 0-20 55.11 2-20 55.11 2-20 55.11 2-20 55.11 3-20 55.11 2-20 55.11 2-20 55.11 3-31 8.3 3-31 3-4 3-4 3-4 3-4 3-4 3-1 3-1 1-3 0-1</td> <td>FT-FTA 3-4 4-5 5-7 0-1 4-5 28-37 0-0 0-0 0-0 0-0 0-1 4-6 5-7 11-12 0-0 0-0 0-0 0-0 0-0 3-3 4-8 5-6 0-0 3-3</td> <td>PEF BYI BYI Rebou Off Det 2 2 0 0 3 1 2 2 0 3 3 1 4 3 0 3 1 4 0 1 0 3 1 4 0 3 1 4 0 3 1 4 0 3 1 4 0 3 1 4 0 3 1 9 2 0 0 3 1 0 3 1 0 3 1 0 0 3 1 0 0 3 1 0 0 3 1 0 0 3 1 0 0 0 0 3 1 0 0 0 0 1 0 0 0 0 0 1 0 0 0 0</td> <td>P U U H H H H H H H H H H H H H H H H H</td> <td>Paint 22 34 S. Lo CCS PF 5 4 3 3 4 2 1 0 1 2 3 4 2 1 0 1 2 3 2 2 5 5% .7% PF 4 2 5 5% .7%</td> <td>T/P 11 core ti ti sed ch TP 11 15 19 18 0 0 17 3 0 0 17 3 0 0 83 TP 4 16 14 11 266 0 5</td> <td>A A A 0 1 0 1 0 1 1 0 1 1 0 1 2 0 0</td> <td>TO 10 10 10 10 10 10 10 10 10 10</td> <td>Blk Blk 0 0 1 0 0 1 0 0 1 0 0 1 0 0 0 1 0 0 0 0 0 0 0 0 0 0 0 0 0</td> <td>Stl Min 0 20 10 10 3 11 3 31 3 31 0 20 0 21 0 32 8 200 Deadball Rebounds 4 34 1 27 1 34 0 34 0 34 0 34 0 34 0 34 0 34 0 34 0 34</td>	72 34 me Tota 3-Ptr FG-FGA 0-0 3-11 0-0 3-6 0-1 0-0 3-61 3-31 3-31 3-31 3-70 FG-FGA 0-1 0-1 0-20 55.11 2-20 55.11 2-20 55.11 2-20 55.11 3-20 55.11 2-20 55.11 2-20 55.11 3-31 8.3 3-31 3-4 3-4 3-4 3-4 3-4 3-1 3-1 1-3 0-1	FT-FTA 3-4 4-5 5-7 0-1 4-5 28-37 0-0 0-0 0-0 0-0 0-1 4-6 5-7 11-12 0-0 0-0 0-0 0-0 0-0 3-3 4-8 5-6 0-0 3-3	PEF BYI BYI Rebou Off Det 2 2 0 0 3 1 2 2 0 3 3 1 4 3 0 3 1 4 0 1 0 3 1 4 0 3 1 4 0 3 1 4 0 3 1 4 0 3 1 4 0 3 1 9 2 0 0 3 1 0 3 1 0 3 1 0 0 3 1 0 0 3 1 0 0 3 1 0 0 3 1 0 0 0 0 3 1 0 0 0 0 1 0 0 0 0 0 1 0 0 0 0	P U U H H H H H H H H H H H H H H H H H	Paint 22 34 S. Lo CCS PF 5 4 3 3 4 2 1 0 1 2 3 4 2 1 0 1 2 3 2 2 5 5% .7% PF 4 2 5 5% .7%	T/P 11 core ti ti sed ch TP 11 15 19 18 0 0 17 3 0 0 17 3 0 0 83 TP 4 16 14 11 266 0 5	A A A 0 1 0 1 0 1 1 0 1 1 0 1 2 0 0	TO 10 10 10 10 10 10 10 10 10 10	Blk Blk 0 0 1 0 0 1 0 0 1 0 0 1 0 0 0 1 0 0 0 0 0 0 0 0 0 0 0 0 0	Stl Min 0 20 10 10 3 11 3 31 3 31 0 20 0 21 0 32 8 200 Deadball Rebounds 4 34 1 27 1 34 0 34 0 34 0 34 0 34 0 34 0 34 0 34 0 34
Pepperdine BYU Last FG - PEP 2nd-00:24, BYU 2nd. Largest lead - PEP None, BYU by 12 Official Basketball Box BYU vs San Francisco 1/16/14 6:00 p.m. at S BYU 83 • 12-7 (4-2 WG ## Player 00 MIKA, Eric 00 MIKA, Eric 01 MIKA, Eric 02 HAWS, Tyler 03 HAUS, Tyler 04 CARLINO, Matt 12 SHARP, Josh 04 WINDER, Anson 24 BARTLEY IV, Frank Team Totals FG % 1st Half: 14-33 42.49 FG % 1st Half: 14-33 50.09 FT % 1st Half: 2-6 33.39 San Francisco 76 • 11- ## Player 05 GLOVER, Matt 12 HOLMES, Avry 15 PINKINS, Kruize 21 TOLLEFSEN, Mark 22 DERKSEN, Tim 32 DERKSEN, Tim 32 XU, Tao	30 33 -01:58. 4 2nd-0 Scorr San F CC) ** * * * * * * * * *	422 : 51 4 51 4 0:34. Factors Fac	72 34 me Tota 3-Ptr FG-FGA 0-0 1-1 0-0 0-1 1-1 0-0 0-1 3-8tr 76-FGA 3-3 33-7tr 76-FGA 0-1 3-Ptr 76-FGA 0-0 0-1 0-0 0-1 1-1 0-0 0-1 3-7tr 76-FGA 0-1 3-7tr 76-FGA 0-1 3-7tr 76-FGA 0-1 3-7tr 76-FGA 0-1 3-7tr 76-FGA 0-1 3-7tr 76-FGA 0-1 3-7tr 76-FGA 0-1 3-7tr 76-FGA 0-1 3-7tr 76-FGA 0-1 3-7tr 76-FGA 0-1 3-7tr 76-FGA 0-1 3-7tr 76-FGA 0-1 3-7tr 76-FGA 0-1 3-7tr 76-FGA 0-1 3-7tr 7-7tr 3-7tr 7-7tr 3-7tr 7-7tr 3-7tr 7-7tr 3-7tr 7-7tr 3-7tr 7-7tr 3-7tr 7-7tr 3-7tr 7-7tr 3-7tr 7-7tr 3-7tr 7-7tr 3-7tr 7-7tr 3-7tr 7-7tr 3-7tr 7-7tr 3-7tr 7-7tr 3-7tr 7-7tr 3-7tr 7-7tr 3-7tr 7-7tr 3-7tr 7-7tr 3-7tr 7-7tr 3-7tr 7-7tr 3-7tr 7-7tr 3-7tr 7-7tr 3-7tr 7-7tr 3-7tr 7-7tr 3-7tr 7-7tr 3-7tr 7-7tr 3-7tr 7-7tr 3-7tr 7-7tr 3-7tr 7-7tr 3-7tr 7-7tr 3-7tr 7-7tr 3-7tr 7-7tr 3-7tr 7-7tr 3-7tr 7-7tr 3-7tr 7-7tr 3-7tr 7-7tr 3-7tr 7-7tr 3-7tr 7-7tr 3-7tr 7-7tr 3-7tr 7-7tr 3-7tr 7-7tr 3-7tr 7-7tr 3-7tr 7-7tr 3-7tr 7-7tr 3-7tr 7-7tr 3-7tr 7-7tr 3-7tr 7-7tr 3-7tr 7-7tr 3-7tr 7-7tr 3-7tr 3-7tr 3-7tr 3-7tr 3-7tr 3-7tr 3-7tr 3-7tr 3-7tr 3-7tr 3-7tr 3-7tr 3-7tr 3-7tr 3-7tr 3-7tr 3-7tr 3-7tr 3-7tr 3-7tr 3-7tr 3-7tr 3-7tr 3-7tr 3-7tr 3-7tr 3-7tr 3-7tr 3-7tr 3-7tr 3-7tr 3-7tr 3-7tr 3-7tr 3-7tr 3-7tr 3-7tr 3-7tr 3-7tr 3-7tr 3-7tr 3-7tr 3-7tr 3-7tr 3-7tr 3-7tr 3-7tr 3-7tr 3-7tr 3-7tr 3-7tr 3-7tr 3-7tr 3-7tr 3-7tr 3-7tr 3-7tr 3-7tr 3-7tr 3-7tr 3-7tr 3-7tr 3-7tr 3-7tr 3-7tr 3-	FT-FTA 3-4 4-5 5-7 11-12 0-1 4-6 1-2 0-0 28-37 % Gan FT-FTA 0-0 3-3 4-4 5-6 0-0	Pere BYI al Gym Rebou Off Del 2 2 2 0 0 3 1 0 3 2 2 0 0 0 3 1 4 0 1 0 3 2 2 0 0 0 3 1 0 0 3 1 0 0 3 1 0 0 3 2 2 0 0 0 1 0 0 1 0 0 3 1 0 0 1 0 0 1 0 0 3 2 2 0 0 0 1 0 0 1 0 0 3 1 0 0 1 0 1 0 1 0 1 0 1 0 1 0 1	P U U U U U U U U U U U U U	Paintin 22 34 Star 234 Star 234 Star 23 23 23 23 23 23 23 23 23 23 23 23 23	TP 13 core ti bad ch 15 19 17 3 0 0 0 8 3 17 4 16 14 11 26 0 0	A A A 0 1 0 1 1 0 1 1 0 1 1 0 1 1 0 1 1 0 1 1 2 2	TO 12 15 2 time 1 - 0 1 1	Blk Blk 0 0 1 0 0 1 0 0 0 1 0 0 0 0 0 0 0 0 0 0 0 0 0	Stl Min 0 20 10 10 3 10 3 28 3 31 3 28 3 21 0 5 0 3 8 200 Deadball Rebounds 4 4 Stl Min 1 27 0 34 0 27 1 34 0 18
Pepperdine BYU Last FG - PEP 2nd-00:24, BYU 2nd Largest lead - PEP None, BYU by 1 Official Basketball Box BYU vs San Francisco 1/16/14 6:00 p.m. at S BYU 83 • 12-7 (4-2 WG ## Player 00 MIKA, Eric 03 HAWS, Tyler 05 COLLINSWORTH, Kyle 03 HALFORD, Skyler 03 HALFORD, Skyler 04 AUSTIN, Nate 02 CARLINO, Matt 12 SHARP, Josh 04 WINDER, Anson 28 ARTLEY IV, Frank Team Totals FG % 1st Half: 14-33 42.49 3FG % 1st Half: 2-6 33.39 San Francisco 76 • 11- ## Player 05 GLOVER, Matt 12 HOLMES, Avry 15 PINKINS, Kruize 20 TOLLEFSEN, Mark 29 DERKSEN, Tim 32 DERKSEN, Tim 32 KU, Tao Tou 34 AU, Tao	30 33 -01:58. 4 2nd-0 Scorr San F CC) ** * * * * * * * * *	42 51 4 51 4 6 6 rancisc rancisc 6 7 rancisc 7 7 7 7 9 5-10 7 7 9 7 10 3.9 0.0 3.9 0.0 1.3 0.0 1.4 1.4 1.4 1.4 1.4 1.4 1.4 1.4 1.4 1.4 1.4 0.2 1.0 1.6 0.1 1.4 0.2 1.4 0.2 1.4 0.2 1.4 0.2 1.4 0.2 1.4 0.2 1.4 0.2 1.4 0.2 1.4 0.2 1.4 0.2 1.4 0.2 1.4 0.2 1.4 0.2 1.4 0.2 1.4 1.4 0.2 1.4 1.4 1.4 1.4 1.4 1.4 1.4 1.4 1.4 1.4 1.4 1.4 1.4 1.4 1.4 1.4 1.4 1.4	72 34 ne Tot: o, CA (i 3-Ptr FG-FGA 0-0 1-1 0-0 1-3 0-0 5-511 -30 3-6 0-0 5-11 -20 5.5.1 -31 3.6 0-1 3-9Ftr -3-4 0-1 1-1 3-1 0-1 1-1 3-0	FT-FTA 3-4 4-5 5-7 11-12 0-1 4-6 12 0-0 28-37 % Gaar 4-6 5-7 5-7 11-12 0-0 28-37 % Gaar 4-4 5-6 0-0 3-3 0-0	PEF BYI al Gym Rebou 0ff Del 2 2 0 0 3 1 4 3 0 3 4 3 0 3 4 3 0 3 4 3 0 3 4 3 0 3 4 3 0 3 0 3 1 4 4 3 0 3 0 3 0 1 0 0 0 0 0 0 0 0 0 0 0 0 0 0	P U D D D D D D D D D D D D D	Paint 22 34 SL CS PF 5 4 4 3 3 4 2 2 3 4 2 1 0 1 2 3 4 2 2 3 4 2 2 2 2 2 2 2 2	TP 11 12 12 12 12 12 12 12 12 12	A 0 1 0 1 0 1 0 1 0 1 0 1 0 1 0 1 0 1 0 1 0 1 0 1 0 1 0 1 0 1 0 0 1 0 0 0 0 0 0 0 0 0 0 0 0 0	TO 1 1 1 1 1 1 1 2 1 2 2 1 2 2 1 2 2 1 2 2 1 2 2 1 2 2 1 2 2 1 2 2 1 2 2 2 3 3 1 5 2 2 1 2 2 2 2 2 2 2 2 2 2 2 2 2	Blk Blk 0 0 1 0 0 1 0 0 1 0 0 1 0 0 1 0 0 1 0 0 1 0 0 1 0 0 1 0 0 0 1 0 0 0 1 0 0 0 0 1 0 0 0 0 0 0 0 0 0 0 0 0 0	Stil Min 0 20 10 10 3 11 0 24 0 31 3 31 0 22 0 32 8 200 Deadball Rebounds 4 4 Stil Min 1 27 0 34 0 34 0 18 0 19 0 7
Pepperdine BYU Last FG - PEP 2nd-00:24, BYU 2nd. Largest lead - PEP None, BYU by 12 Official Basketball Box BYU vs San Francisco 1/16/14 6:00 p.m. at S BYU 83 • 12-7 (4-2 WG ## Player 00 MIKA, Eric 03 HAWS, Tyler 05 COLLINSWORTH, Kyl 13 HALFORD, Skyler 24 DARD, Skyler 25 ALSTIN, Nate 20 CARLINO, Matt 25 SART, Josh 20 WINDER, Anson 24 BARTLEY IV, Frank Team Totals FG % 1st Half: 14-3 50.00 FT % 1st Half: 2-6 33.39 San Francisco 76 • 11- ## Player 05 GLOVER, Matt 24 DOLRES, Avry 15 PINKINS, Kruize 23 TOLLEFSEN, Mark 24 DDERKSEN, Tim 25 DICKERSON, Cole 10 ADAMS, Chris 20 DERKSEN, Tim 35 XU, Tao	30 33 -01:58. 4 2nd-0 Scorr San F CC) ** * * * * * * * * *	422 51 4 51 1 1 1 51 1 1 1 1 rancisc rancisc rancisc 1 <td>72 34 ne Tot: o, CA (i 3-Ptr FG-FGA 0-0 1-1 0-0 1-3 0-0 5-511 -30 3-6 0-0 5-11 -20 5.5.1 -31 3.6 0-1 3-9Ftr -3-4 0-1 1-1 3-1 0-1 1-1 3-0</td> <td>FT-FTA 3-4 4-5 5-7 0-1 4-5 28-37 0-0 0-0 0-0 0-0 28-37 5-6 3-3 4-8 5-6 0-0 3-3</td> <td>PEF BYI al Gym Rebou Off Del 2 2 0 0 3 1 4 3 0 3 2 6 0 3 1 4 0 1 0 0 2 2 2 0 0 0 1 0 3 1 0 3 2 6 0 3 1 4 0 1 0 0 1 0 0 0 1 0 0 3 2 6 0 3 1 1 0 1 0 1 0 1 0 2 0 0 0 3 1 1 0 1 0 2 0 0 0 3 1 1 0 1 0 1 0 0 0 3 1 0 0 3 2 6 0 3 0 3 1 4 4 3 3 0 3 1 2 3 3 1 4 4 3 0 3 1 2 3 3 1 4 3 3 2 3 0 0 3 1 4 4 3 3 0 0 1 0 0 0 0 1 0 0 0 0 0 0 0 0 0 0 0 0 0 0 0</td> <td>P U D D D D D D D D D D D D D</td> <td>Paint 22 34 S. Lo CCS PF 5 4 3 3 4 2 1 0 1 2 3 4 2 1 0 1 2 3 2 2 5 5% .7% PF 4 2 5 5% .7%</td> <td>T/P 11 core ti ti sed ch TP 11 15 19 18 0 0 17 3 0 0 17 3 0 0 83 TP 4 16 14 11 12 6 0 5 5</td> <td>A A A 0 1 0 1 0 1 1 0 1 1 0 1 2 0 0</td> <td>TO 10 10 10 10 10 10 10 10 10 10</td> <td>Blk Blk 0 0 1 0 0 1 0 0 1 0 0 1 0 0 0 1 0 0 0 0 0 0 0 0 0 0 0 0 0</td> <td>Stl Min 0 20 10 10 3 11 3 31 3 31 0 20 0 21 0 32 8 200 Deadball Rebounds 4 34 1 27 1 34 0 34 0 34 0 34 0 34 0 34 0 34 0 34 0 34</td>	72 34 ne Tot: o, CA (i 3-Ptr FG-FGA 0-0 1-1 0-0 1-3 0-0 5-511 -30 3-6 0-0 5-11 -20 5.5.1 -31 3.6 0-1 3-9Ftr -3-4 0-1 1-1 3-1 0-1 1-1 3-0	FT-FTA 3-4 4-5 5-7 0-1 4-5 28-37 0-0 0-0 0-0 0-0 28-37 5-6 3-3 4-8 5-6 0-0 3-3	PEF BYI al Gym Rebou Off Del 2 2 0 0 3 1 4 3 0 3 2 6 0 3 1 4 0 1 0 0 2 2 2 0 0 0 1 0 3 1 0 3 2 6 0 3 1 4 0 1 0 0 1 0 0 0 1 0 0 3 2 6 0 3 1 1 0 1 0 1 0 1 0 2 0 0 0 3 1 1 0 1 0 2 0 0 0 3 1 1 0 1 0 1 0 0 0 3 1 0 0 3 2 6 0 3 0 3 1 4 4 3 3 0 3 1 2 3 3 1 4 4 3 0 3 1 2 3 3 1 4 3 3 2 3 0 0 3 1 4 4 3 3 0 0 1 0 0 0 0 1 0 0 0 0 0 0 0 0 0 0 0 0 0 0 0	P U D D D D D D D D D D D D D	Paint 22 34 S. Lo CCS PF 5 4 3 3 4 2 1 0 1 2 3 4 2 1 0 1 2 3 2 2 5 5% .7% PF 4 2 5 5% .7%	T/P 11 core ti ti sed ch TP 11 15 19 18 0 0 17 3 0 0 17 3 0 0 83 TP 4 16 14 11 12 6 0 5 5	A A A 0 1 0 1 0 1 1 0 1 1 0 1 2 0 0	TO 10 10 10 10 10 10 10 10 10 10	Blk Blk 0 0 1 0 0 1 0 0 1 0 0 1 0 0 0 1 0 0 0 0 0 0 0 0 0 0 0 0 0	Stl Min 0 20 10 10 3 11 3 31 3 31 0 20 0 21 0 32 8 200 Deadball Rebounds 4 34 1 27 1 34 0 34 0 34 0 34 0 34 0 34 0 34 0 34 0 34
Pepperdine BYU Last FG - PEP 2nd-00:24, BYU 2nd Last FG - PEP None, BYU by 1 Official Basketball Box BYU vs San Francisco J16/14 6:00 p.m. at S BYU 83 • 12-7 (4-2 WG ## Player 00 MIKA, Eric 03 HAWS, Tyler 05 COLLINSWORTH, Kyl 23 HALFORD, Skyler 23 AUSTIN, Nate 20 CARLINO, Matt 12 SHARP, Josh 20 WINDER, Anson 24 BARTLEY IV, Frank Team Totals FG % 1st Half: 14-33 42.49 3FG % 1st Half: 2-6 33.39 San Francisco 76 • 11- ## Player 05 GLOVER, Matt 12 HOLMES, Avry 15 PINKINS, Kruize 21 TOLLEFSEN, Mark 25 DICKERSON, Cole 0 ADAMS, Chris 20 DERKSEN, Tim 35 XU, Tao	30 33 -01:58. 4 2nd-0 Scorr San F CC) * * * * * * * * * * * * * * * * * *	42 51 4 51 4 6 6 rancisc rancisc 6 7 rancisc 7 7 7 7 9 5-10 7 7 9 7 10 3.9 0.0 3.9 0.0 1.3 0.0 1.4 1.4 1.4 1.4 1.4 1.4 1.4 1.4 1.4 1.4 1.4 0.2 1.0 1.6 0.1 1.4 0.2 1.4 0.2 1.4 0.2 1.4 0.2 1.4 0.2 1.4 0.2 1.4 0.2 1.4 0.2 1.4 0.2 1.4 0.2 1.4 0.2 1.4 0.2 1.4 0.2 1.4 0.2 1.4 1.4 0.2 1.4 1.4 1.4 1.4 1.4 1.4 1.4 1.4 1.4 1.4 1.4 1.4 1.4 1.4 1.4 1.4 1.4 1.4	72 34 ne Tot: o, CA (i 3-Ptr FG-FGA 0-0 1-3 0-0 1-3 0-0 5-511 -20 55.5 -31 83.0 3-Ptr FG-FGA 0-1 3-Ptr FG-FGA 0-1 3-4 0-0 0-1 1-3 3-Ptr FG-FGA 0-1 3-4 0-0 0-1 1-3 3-4 0-0 5-10	FT-FTA 3-4 3-4 4-5 5-7 11-12 0-1 4-6 12 0-0 28-37 28-37 % Gana FT-FTA 0-0 3-3 4-8 4-4 5-6 0-0 3-3 4-8 4-5 0-0 3-3 19-24 Gana	PEF BYI al Gym Rebou 0ff Del 2 2 0 0 3 1 4 3 0 3 4 3 0 3 4 3 0 3 4 3 0 3 4 3 0 3 4 3 0 3 0 3 1 4 4 3 0 3 0 3 0 1 0 0 0 0 0 0 0 0 0 0 0 0 0 0	P U antistic f Tot 2 4 2 4 2 4 0 1 4 3 3 3 4 3 3 3 1 1 3 7 4 4 <t< td=""><td>Paint 22 34 SL CS PF 5 4 4 3 3 4 2 2 3 4 2 1 0 1 2 3 4 2 2 3 4 2 2 2 2 2 2 2 2</td><td>TP 11 12 12 12 12 12 12 12 12 12</td><td>A 0 1 0 1 0 1 0 1 0 1 0 1 0 1 0 1 0 1 0 1 0 1 0 1 0 1 0 1 0 1 0 0 1 0 0 0 0 0 0 0 0 0 0 0 0 0</td><td>TO 1 1 1 1 1 1 1 2 1 2 2 1 2 2 1 2 2 1 2 2 1 2 2 1 2 2 1 2 2 1 2 2 1 2 2 2 3 3 1 5 2 2 1 2 2 2 2 2 2 2 2 2 2 2 2 2</td><td>Blk Blk 0 0 1 0 0 1 0 0 1 0 0 1 0 0 1 0 0 1 0 0 1 0 0 1 0 0 1 0 0 0 1 0 0 0 1 0 0 0 0 1 0 0 0 0 0 0 0 0 0 0 0 0 0</td><td>Stil Min 0 20 10 10 3 11 0 24 0 31 3 31 0 22 0 32 8 200 Deadball Rebounds 4 4 Stil Min 1 27 0 34 0 34 0 18 0 19 0 7</td></t<>	Paint 22 34 SL CS PF 5 4 4 3 3 4 2 2 3 4 2 1 0 1 2 3 4 2 2 3 4 2 2 2 2 2 2 2 2	TP 11 12 12 12 12 12 12 12 12 12	A 0 1 0 1 0 1 0 1 0 1 0 1 0 1 0 1 0 1 0 1 0 1 0 1 0 1 0 1 0 1 0 0 1 0 0 0 0 0 0 0 0 0 0 0 0 0	TO 1 1 1 1 1 1 1 2 1 2 2 1 2 2 1 2 2 1 2 2 1 2 2 1 2 2 1 2 2 1 2 2 1 2 2 2 3 3 1 5 2 2 1 2 2 2 2 2 2 2 2 2 2 2 2 2	Blk Blk 0 0 1 0 0 1 0 0 1 0 0 1 0 0 1 0 0 1 0 0 1 0 0 1 0 0 1 0 0 0 1 0 0 0 1 0 0 0 0 1 0 0 0 0 0 0 0 0 0 0 0 0 0	Stil Min 0 20 10 10 3 11 0 24 0 31 3 31 0 22 0 32 8 200 Deadball Rebounds 4 4 Stil Min 1 27 0 34 0 34 0 18 0 19 0 7

Officials: Greg Nixon, Kevin Brill, Tony Padilla Technical fouls: BYU-None. San Francisco-None. Attendance: 2137

by periods	1st	2nd	Total		In	Off	2nd	Fast
	34	49	83	Points	Paint	T/O	Chance	Break
I Francisco	37	39	76	BYU USF	24 38	19 4	11 16	2
ast FG - BYU 2nd-03:50, L argest lead - BYU by 10 2r					- 8 times aed - 11			

Official Basketball Box Score -- Game Totals -- Final Statistics Loyola Marymount vs BYU 01/11/14 7:05 pm at Provo, Utah, Marriott Center

Loyola Marymount 68 • 10-8, 2-4 WCC

	Total	3-Ptr	Rebounds	
Discourse				

$\begin{array}{c c c c c c c c c c c c c c c c c c c $,		Total	3-Ptr		Pot	noun	de							
$\begin{array}{c c c c c c c c c c c c c c c c c c c $		Blaver								DE	тр		то	ы.	CH	
03 IRELAND, Anthony * 7-13 1-2 2-3 1 1 2 4 17 6 5 0 2 36 11 STOVER, Nick * 1-6 0-3 0-0 0 0 0 2 2 1 0 0 0 1 1 18 12 LEVIN, Gabe * 1-2 0-0 2-4 0 2 2 3 4 0 1 1 0 0 0 0 1 0 1 0 1 0 1 0 1 0 1 0 1 0 1 0 1 0 1 0 1 0 1 0 1 0 1 0 1 0 1 0 0 0 1 0 1			<u>ب</u>													
$\begin{array}{c c c c c c c c c c c c c c c c c c c $																
$\begin{array}{c c c c c c c c c c c c c c c c c c c $																
$\begin{array}{c c c c c c c c c c c c c c c c c c c $																
00 ERONDU, Alozie 0-0 0-0 0-0 0 0 1 0 0 0 0 1 1 0 0 0 0 1 0 0 0 0 1 0 0 0 0 1 1 4 15 0 0 0 1 0 1 0 1 0 1 0 1 0 1 0 0 0 0 1 1 1 2 1 2 0 0 1 0 0 0 0 1 0 0 0 1																
02 BLACKWELL, C1 6-10 3-5 0-0 0 1 1 4 15 0 1 0 1 24 10 DICKINSON, Ben 3-5 0-0 0-0 0 1 1 3 6 2 1 0 1 2 1 0 0 0 1 0 0 0 1 0 0 0 1 1 0 0 0 0 1 1 0 0 0 1 1 0 0 0 1 1 0 0 0 1 <td>32</td> <td></td> <td>*</td> <td></td> <td></td> <td></td> <td>-</td> <td></td> <td></td> <td></td> <td></td> <td>-</td> <td>-</td> <td>-</td> <td></td> <td></td>	32		*				-					-	-	-		
10 DTCKINSON, Ben 3-5 0-0 0-0 0 1 1 3 6 2 1 0 0 16 21 HELLER, Max 0-1 0-0 0-0 0 0 1 1 0 0 0 5 23 FLIN, Chase 3-5 1-2 0-0 0 0 1 4 0 0 1 1 Team 1-2 1-2 1-2 0 0 0 1 4 0 0 1 1 Totals 27-56 6-16 8-14 9 19 28 28 68 13 16 3 8 200 FG % 1st Half: 1-2 50.0% 2nd half: 1-12 5.8% Game: 6-16 7.5% Deadball Rebounds Ff Nather <	00															
21 HELLER, Max 0-1 0-0 0-0 0 0 1 0 1 0 0 0 5 23 FLINT, Chase 3-5 1-2 0-0 0 4 4 3 7 2 2 0 2 2 24 MQRNAR, Marin 1-2 1-2 1-2 0 0 0 4 4 0 0 1 1 1 Team 27-56 6-16 8-14 9 9 28 28 68 13 16 3 8 200a FG % 1st Half: 16-30 53.3% 2nd half: 1-6 16.7% Game: 2-56 48.2% Beadual Beadual Rebounds 2 2 3 3 3 1 1 3 2 3 3 3 3 3 3 3 3 3 3 1 1 3 4 3 3 1 1 3 4 3 3 1 1 1 1 1 <	02															
23 FLINT, Chase 3-5 1-2 0-0 0 4 4 3 7 2 2 0 2 2 42 MORNAR, Marin 1-2 1-2 1-2 1-2 0 0 0 1 4 0 0 1<	10			3-5	0-0	0-0	0	1	1	3	6	2	1	0	0	
42 MORNAR, Marin 1-2 1-2 1-2 1-2 0 0 1 4 0 0 1 1 1 1 Totals 27-56 6-16 8-14 9 19 28 28 68 13 16 3 8 200 FG % 1st Half: 16-30 53.3% 2nd half: 11-26 42.3% Game: 27-56 48.2% Marking 75.3% 200 Deadball Rebounds 2 2 2 2 2 2 2 2 2 2 2 2 3 3 1 3 3 1 3 2 3 3 3 1 3 2 3 3 3 1 3 2 3 3 3 1 1 0 0 1 1 1 0 0 1 1 1 1 0 0 1 1 1 1 1 <td>21</td> <td>HELLER, Max</td> <td></td> <td>0-1</td> <td>0-0</td> <td>0-0</td> <td>0</td> <td>0</td> <td>0</td> <td>1</td> <td></td> <td>1</td> <td>0</td> <td>0</td> <td></td> <td></td>	21	HELLER, Max		0-1	0-0	0-0	0	0	0	1		1	0	0		
Team Image: Constraint of the second se	23	FLINT, Chase		3-5	1-2	0-0	0	4		3	7	2	2	0	2	25
$\begin{array}{ c c c c c c c c c c c c c c c c c c c$	42	MORNAR, Marin		1-2	1-2	1-2	0	0	0	1	4	0	0	1	1	11
$ \begin{array}{c} FG \ \ \ \ \ \ \ \ \ \ \ \ \ \ \ \ \ \ $		Team					5	3	8							
$ \begin{array}{c} FG \ \ \ \ \ \ \ \ \ \ \ \ \ \ \ \ \ \ $	-	Totals		27-56	6-16	8-14	9	19	28	28	68	13	16	3	8	200
3FG % 1st Half: 51-10 50.0% 2nd half: 1-6 16.7% Game: 6-16 37.5% 2 Rebounds 2 BYU 91 • 11-7, 3-2 WCC 8 FT % 1st Half: 1-2 50.0% 2nd half: 7-12 58.3% Game: 8-14 57.1% 2 PF TP A TO Bik Stl Min. 03 HAWS, Tyler FG-FGA [FG-FGA [FT-FTA] Off Def Tot PF TP A TO Bik Stl Min. 0 3 3 3 1 3 2 3 3 03 HAWS, Tyler * 9-19 0-1 13-14 1 3 4 3 2 3 3 1 3 2 3 3 1 0 0 1 0 0 2 3 3 1 1 3 4 2 10 0 0 1 2 3 3 1 1 0 0 2 3 3 1 1 0						-								-		
$\begin{array}{c c c c c c c c c c c c c c c c c c c $																
BYU 91 • 11-7, 3-2 WCC Total 3-Ptr Rebounds FG-FGA FG-FGA FT-FTA Off Def Tot PF TP A TO Bik Stl Min. 03 HAWS, Tyler * 9-19 0-1 13-14 1 3 4 3 31 1 3 2 3 33 05 COLLINSWORTH, Kyle * 7-9 0-0 6-8 6 3 9 4 20 5 4 3 2 1 0 0 1 27 23 HALFORD, Skyler * 7-9 0-0 6-8 6 3 9 4 20 5 4 3 2 1 1 0 0 1 27 23 HALFORD, Skyler * 1-3 0-0 0-1 5 4 9 1 2 1 0															к	
Total 3-Ptr Rebounds ## Player FG-FGA FG-FGA FF-FTA Off Def TO Blk Sti Min 33 HAWS, Tyler * 9-19 0-1 13-14 13 3 4 3 31 1 3 2 3 3 05 COLLINSWORTH, Kyle * 7-9 0-0 6-8 6 3 9 4 20 5 4 3 2 30 12 SHARP, Josh * 3-4 0-0 4-5 0 4 4 2 10 1 0 0 1 0 27 23 HALFORD, Skyler * 0-5 0-3 2-2 3 1 2 1 1 0		70 ISCHAIL 1-2 50.070	211	Jildii. 7	-12 50.5	J70 Gai	ie. i	5-14	57	.1.70						-
Total 3-Ptr Rebounds ## Player FG-FGA FG-FGA FF-FTA Off Def TO Blk Sti Min 33 HAWS, Tyler * 9-19 0-1 13-14 13 3 4 3 31 1 3 2 3 3 05 COLLINSWORTH, Kyle * 7-9 0-0 6-8 6 3 9 4 20 5 4 3 2 30 12 SHARP, Josh * 3-4 0-0 4-5 0 4 4 2 10 1 0 0 1 0 27 23 HALFORD, Skyler * 0-5 0-3 2-2 3 1 2 1 1 0	BY	U 91 • 11-7, 3-2 WC	с													
$\begin{array}{c c c c c c c c c c c c c c c c c c c $				Total	3-Ptr		Rot	noun	de							
$\begin{array}{c ccccccccccccccccccccccccccccccccccc$		Blaver								DE	то		то	рμ.	CH	
$\begin{array}{c c c c c c c c c c c c c c c c c c c $	-															
$\begin{array}{c ccccccccccccccccccccccccccccccccccc$																
$\begin{array}{c c c c c c c c c c c c c c c c c c c $																
$\begin{array}{c ccccccccccccccccccccccccccccccccccc$																
02 CARLINO, Matt 6-12 3-5 3-5 0 3 1 18 2 0 2 31 13 JOHNSTON, Andrew 0-0 0-0 0 <td>23</td> <td></td> <td>-</td> <td></td> <td></td> <td></td> <td></td>	23											-				
$\begin{array}{c c c c c c c c c c c c c c c c c c c $	33		*													
20 WINDER, Anson 3-5 0-1 0-1 1 2 3 6 1 1 0 1 20 24 BARTLEY IV, Frank 0-0 0-0 0-0 0 <td>02</td> <td></td> <td></td> <td>6-12</td> <td></td> <td>31</td>	02			6-12												31
24 BARTLEY IV, Frank 0-0 0-0 0-0 0-0 0 </td <td>13</td> <td>JOHNSTON, Andrew</td> <td></td> <td>0-0</td> <td>0-0</td> <td>0-0</td> <td>0</td> <td></td> <td></td> <td></td> <td></td> <td>0</td> <td>0</td> <td>0</td> <td></td> <td></td>	13	JOHNSTON, Andrew		0-0	0-0	0-0	0					0	0	0		
41 WORTHINGTON, Luke 0-0 0-0 2-2 0 1 1 2 0 0 0 7 45 PINGREE, Graham 0-0 0-0 0 <td>20</td> <td>WINDER, Anson</td> <td></td> <td>3-5</td> <td>0-1</td> <td>0-1</td> <td>1</td> <td>2</td> <td>3</td> <td>3</td> <td>6</td> <td>1</td> <td>1</td> <td>0</td> <td>1</td> <td>20</td>	20	WINDER, Anson		3-5	0-1	0-1	1	2	3	3	6	1	1	0	1	20
45 PINGREE, Graham 0-0 0-0 0-0 0	24	BARTLEY IV, Frank		0-0	0-0	0-0	0	0	0	0	0	0	0	0	0	1
45 PINGREE, Graham 0-0 0-0 0-0 0	41			0-0	0-0	2-2	0	1	1	1	2	0	0	0	0	7
Team 29-57 3-10 30-38 14 24 38 16 91 14 11 5 10 200 FG % 1st Half: 12-30 40.0% 2nd half: 17-27 63.0% Game: 29-57 50.9% Deadball FG % 1st Half: 11-13 84.6% 2nd half: 1-6 16.7% Game: 30-38 78.9% Deadball Rebounds FT % 1st Half: 11-13 84.6% 2nd half: 19-25 76.0% Game: 30-38 78.9% Teadball Rebounds 3 Officials: Gen Mayberry, Dennis Flannery, Jeff Ketchu Technical fouls: Loyola Marymount-None. BYU-None. Attendance: 15187 Score by periods 1st 2nd Total Points Paint 70 Chane Break Bench BYU 37 54 91 BYU 32 14 0 26 Last FG - LMU 2nd-00:11, BYU 2nd-00:21. Score tied - 7 times. Score tied - 7 times. Score tied - 7 tim								0	0	0		0	0	0	0	
Totals 29-57 3-10 30-38 14 24 38 16 91 14 11 5 10 200 FG % 1st Half: 12-30 40.0% 2nd half: 12-72 63.0% Game: 29-57 50.9% Deadball Deadball Rebounds Totals Deadball Rebounds 310 30.0% Same: 3-10 30.0% Same: 3-10 30.0% Rebounds 3 30 Game: 3-10 30.0% Same: 3-10 30.0% Rebounds 3	15									Ŭ	0	Ŭ		Ű	Ŭ	0.
FG % 1st Half: 12-30 40.0% 2nd half: 17-27 63.0% Game: 29-57 50.9% Deadball 3FG % 1st Half: 12-4 50.0% 2nd half: 17-6 16.7% Game: 3-10 30.0% Rebounds 3 Officials: Glenery, Jeanis Flannery, Jeff Ketchu Technical fouls: Loyola Marymount-None. BYU-None. Sore by periods 1st 2nd Total Loyola Marymount 38 30 68 Points Paint T/O Chance Break Bench BYU 37 54 91 BYU 36 23 14 0 26 Last FG - LMU 2nd-00:11, BYU 2nd-00:21. Score tied - 7 times. Score tied - 7 times. Score tied - 7 times.	_			29-57	3-10	30-38				16	91	14	11	5	10	200
Sige % 1st Half: 2:4 50.0% 2nd half: 1:6 16.7% Game: 3:10 30.0% Rebounds 3 Officials: Glame: 31-30 36 3 3 3 3 Officials: Glame: 31-30 36.3% 3 3 3 Score by periods Ist 2nd Total 1 10 6 8											1	11		5	10	200
FT % 1st Half: 11-13 84.6% 2nd half: 19-25 76.0% Game: 30-38 78.9% 3 Officials: Glen Mayberry, Dennis Flammery, Jeff Ketchu Technical foulis: Loyola Marymount-None. BYU-None. Attendance: 15187 Sore by periods 1st 2nd Total Points Paint T/O Chance Fast Evore by periods 1st 2nd Total Points Paint T/O Chance Break Bench ByU 37 54 91 ByU 36 23 14 10 26 Last FG - LMU 2nd-00:11, BYU 2nd-00:21. Score tied - 7 times.																
Score by periods 1st 2nd Total Byru 37 54 91 Last FG - LMU 2nd-00:11, BYU 2nd-00:21. Score tide - 7 times.															R	
In Off 2nd Fast Loyola Marymount 38 30 68 Points Paint T/O Chance Break Bench BYU 37 54 91 Bru 36 23 14 10 26 Last FG - LMU 2nd-00:11, BYU 2nd-00:21. Score tide - 7 times. Score tide - 7 times. Score tide - 7 times.	FI	% 1st Half: 11-13 84.6%	2 no	d half: 19	-25 /6.0	J% Gan	ne: 3	0-38	/8	.9%						3
In Off 2nd Fold Score by periods 1st 2nd Total Loyola Marymount 38 30 68 BYU 37 54 91 Last FG - LMU 2nd-00:11, BYU 2nd-00:21. Score tied - 7 times. Score tied - 7 times.	Offic	ials: Glen Mayberry, Dennis	Flanr	nerv. leff	Ketchu											
Score by periods 1st 2nd Total Loyola Marymount 38 30 68 BYU 37 54 91 Last FG - LMU 2nd-00:11, BYU 2nd-00:21. Score tied - 7 times. Score tied - 7 times.																
Loyola Marymount 38 30 68 Points Paint T/O Chance Break Bench BYU 37 54 91 BYU 36 23 14 10 26 Last FG - LMU 2nd-00:11, BYU 2nd-00:21. Score tied - 7 times. Score tied - 7 times. Score tied - 7 times.	Atte	ndance: 15187														
Loyola Marymount 38 30 68 Points Paint T/O Chance Break Bench BYU 37 54 91 BYU 36 23 14 10 26 Last FG - LMU 2nd-00:11, BYU 2nd-00:21. Score tied - 7 times. Score tied - 7 times. Score tied - 7 times.													-			
Layton meryindur. Jo								Doint								Ponch
BYU 3/ 54 91 BYU 36 23 14 10 26 Last FG - LMU 2nd-00:11, BYU 2nd-00:21. Score tied - 7 times. Score tied - 7 times. Score tied - 7 times.									s							
	BYU		37	54	91											
										_						
Largest load and by to the osted, pro by to the osted in the state of					00.21											
	Large	Loc lead - Enio by 10 1st-09.00,	, 515	o, 20 2110-						L	.au ci	ange	u - /	ands		

Official Basketball Box Score -- Game Totals -- Final Statistics BYU vs Santa Clara 01/18/14 7 pm at Santa Clara, Calif.

BYU 91 • 13-7, 5-2

Total 3-Ptr Rebounds															
			Total	3-Ptr		Reb	oun	ds							
#	## Player		FG-FGA	FG-FGA	FT-FTA	Off	Def	Tot	PF	TP	Α	то	Blk	Stl	Min
0	00 MIKA, Eric	f	5-11	0-0	0-0	0	6	6	2	10	2	4	0	0	25
3	33 AUSTIN, Nate	f	1-1	0-0	0-1	1	6	7	4	2	2	1	0	0	27
C	13 HAWS, Tyler	g	5-8	0-1	6-6	0	1	1	3	16	3	1	0	0	19
C	05 COLLINSWORTH, Kyle	g	5-9	0-0	8-12	3	4	7	2	18	4	4	0	3	37
2	23 HALFORD, Skyler	g	4-5	2-2	0-0	0	1	1	2	10	1	2	0	0	21
C	02 CARLINO, Matt		5-9	3-5	2-5	0	2	2	3	15	9	0	1	1	24
1	12 SHARP, Josh		2-2	0-0	0-1	0	6	6	4	4	0	0	1	0	25
2	20 WINDER, Anson		5-7	2-3	4-4	0	3	3	1	16	1	1	0	0	21
2	24 BARTLEY IV, Frank		0-0	0-0	0-0	0	0	0	0	0	0	0	0	0	1
	Team					1	2	3							
	Totals		32-52	7-11	20-29	5	31	36	21	91	22	13	2	4	200
	FG % 1st Half: 17-29 58.6% 3FG % 1st Half: 6-8 75.0% FT % 1st Half: 7-9 77.8%	2nd	i half: 15 i half: 1 i half: 1 i half: 13	-3 33.3	% Gan	ne: 3 ne: 3 ne: 2	7-11	63	.5% .6% .0%	,					Deadball ebounds 3

			Total	3-Ptr		Rel	ooun	ds							
##	Player		FG-FGA	FG-FGA	FT-FTA	Off	Def	Tot	PF	TP	Α	то	Blk	Stl	Min
00	BROWN, Jerry	f	2-3	0-0	4-5	0	4	4	3	8	2	1	2	0	24
44 ATANGA, Yannick d		с	0-1	0-0	0-0	2	4	6	4	0	0	0	0	0	14
03 CLARK, Brandon g		g	8-21	2-8	2-2	0	0	0	3	20	7	1	0	2	40-
5	RICHARD, Jalen	g	1-4	1-4	2-5	1	2	3	4	5	2	2	0	0	22
3	BROWNRIDGE, Jared	g	9-21	4-11	8-8	0	1	1	4	30	2	2	0	2	37
0	JOHNSON, Denzel		2-5	1-1	0-0	1	1	2	2	5	1	1	0	2	21
2	CLARKE, Julian		0-1	0-0	0-0	0	0	0	0	0	0	0	0	0	1
0	PAPENFUS, Andrew		0-0	0-0	0-0	1	1	2	2	0	0	2	0	0	12
85	GARRETT, Robert		3-3	0-0	0-0	1	4	5	3	6	0	0	2	0	12
3	KRATCH, Nate		2-2	1-1	2-2	0	4	4	1	7	0	0	1	0	17
	Team					0	0	0							
	Totals		27-61	9-25	18-22	6	21	27	26	81	14	9	5	6	200
Fig Ist Half: 2-31 32.3% 2nd half: 7-30 56.7% Game: 2-7-21 44.3% Deadball 3FG % 1st Half: 2-13 15.4% 2nd half: 7-22 58.1% Game: 2-72.2% 0 21 27/20 20 0 20 20 20 20 20 20 20 20															

Attendance: 2560

ore by periods	1st	2nd	Total		In	Off	2nd	Fast	
ΰ	47	44	91	Points	Paint	T/O	Chance	Break	В
Santa Clara	30	51	81	BYU SCU	34 26	8 18	4	4	

Last FG - BYU 2nd-01:06, SCU 2nd-00:37. Largest lead - BYU by 24 1st-02:27, SCU by 3 1st-17:50.

THE STAT CREW SYSTEM BYU Combined Team Statistics (as of Jan 18, 2014) All games

RECORD:	OVERALL	HOME	AWAY	NEUTRAL
ALL GAMES	13-7	8-1	3-5	2-1
CONFERENCE	5-2	3-0	2-2	0-0
NON-CONFERENCE	8-5	5-1	1-3	2-1

					Total		3-Poir	nt	F-Thro	w		Rebou	nds									
##	Player	gp-gs	min	avg	fg-fga	fg%	3fg-fga	3fg%	ft-fta	ft%	off	def	tot	avg	pf	dq	а	to	blk	stl	pts	avg
03	HAWS, Tyler	18-18	589	32.7	128-278	.460	22-52	.423	122-138	.884	16	59	75	4.2	40	0	23	33	4	16	400	22.2
02	CARLINO, Matt	20-15	557	27.9	101-261	.387	29-89	.326	61-89	.685	15	72	87	4.4	36	1	92	50	3	34	292	14.6
05	COLLINSWORTH, Kyl	20-20	682	34.1	99-195	.508	6-13	.462	76-124	.613	49	113	162	8.1	48	0	105	53	15	34	280	14.0
00	MIKA, Eric	18-18	457	25.4	93-171	.544	0-0	.000	57-95	.600	52	60	112	6.2	57	3	20	24	14	7	243	13.5
23	HALFORD, Skyler	20-5	324	16.2	63-118	.534	20-49	.408	34-40	.850	3	25	28	1.4	31	0	17	15	0	12	180	9.0
20	WINDER, Anson	20-2	292	14.6	43-85	.506	15-41	.366	17-26	.654	3	28	31	1.6	30	0	27	8	1	9	118	5.9
24	BARTLEY IV, Frank	20-0	273	13.7	35-90	.389	9-29	.310	26-46	.565	11	40	51	2.6	21	0	20	13	5	10	105	5.3
33	AUSTIN, Nate	20-20	528	26.4	30-55	.545	2-4	.500	13-24	.542	47	116	163	8.2	70	4	26	18	18	16	75	3.8
12	SHARP, Josh	17-2	194	11.4	12-20	.600	0-2	.000	10-16	.625	13	42	55	3.2	23	0	7	4	6	2	34	2.0
41	WORTHINGTON, Luke	16-0	109	6.8	6-16	.375	0-0	.000	2-8	.250	4	7	11	0.7	24	1	3	7	0	0	14	0.9
13	JOHNSTON, Andrew	6-0	13	2.2	1-3	.333	1-3	.333	1-2	.500	0	3	3	0.5	2	0	1	1	0	1	4	0.7
45	PINGREE, Graham	5-0	7	1.4	0-0	.000	0-0	.000	0-0	.000	0	1	1	0.2	2	0	0	0	0	0	0	0.0
	Team										39	31	70									
	Total	20	4025		611-1292	.473	104-282	.369	419-608	.689	252	597	849	42.5	384	9	341	226	66	141	1745	87.2
	Opponents	20	4025		540-1304	.414	151-472	.320	323-450	.718	219	515	734	36.7	459	8	288	257	95	124	1554	77.7

TEAM STATISTICS	BYU	OPP	Date	Opponent		Score	Att.
SCORING	1745	1554	11/08/1	3 WEBER STATE	W	81-72	15696
Points per game	87.2	77.7	11/11/1		W	112-103	5994
Scoring margin	+9.6	-	11/15/1	3 MOUNT ST. MARY'S	W	108-76	16481
FIELD GOALS-ATT	611-1292	540-1304	11/16/1		W	84-60	16018
Field goal pct	.473	.414	11/20/1	3 IOWA STATE	L	88-90	15808
3 POINT FG-ATT	104-282	151-472	11/25/1	3 vs Texas	W	86-82	7682
3-point FG pct	.369	.320	11/26/1	3 vs Wichita State	L	62-75	8324
3-pt FG made per game	5.2	7.6	11/30/1	3 vs Utah State	W	85-74	18235
FREE THROWS-ATT	419-608	323-450	12/03/1	3 NORTH TEXAS	W	97-67	13908
Free throw pct	.689	.718	12/07/1	3 at Massachusetts	L	96-105	7331
F-Throws made per game	21.0	16.2	12/11/1	3 PRAIRIE VIEW A&M	W	100-52	15194
REBOUNDS	849	734	12/14/1		L	64-81	13733
Rebounds per game	42.5	36.7	12/21/1	3 at Oregon	Lot	96-100	8035
Rebounding margin	+5.8	-	* 12/28/1		L	76-87	2908
ASSISTS	341	288	* 12/30/1		L	74-80	2317
Assists per game	17.1	14.4	* 01/04/1	4 SAN DIEGO	W	87-53	15760
TURNOVERS	226	257	* 01/09/1	4 PEPPERDINE	W	84-72	14012
Turnovers per game	11.3	12.9	* 01/11/1	4 LOYOLA MARYMOUNT	W	91-68	15187
Turnover margin	+1.6	-	* 1/16/14	at San Francisco	W	83-76	2137
Assist/turnover ratio	1.5	1.1	* 01/18/1	4 at Santa Clara	W	91-81	2560
STEALS	141	124					
Steals per game	7.1	6.2	* - Confere	ence game			
BLOCKS	66	95		0			
Blocks per game	3.3	4.8					
ATTENDANCE	138064	79256					
Hama wanaa Ayya/Cama	0 4 5 0 4 0	0 5007					

2200.00					
Blocks per game			3.	3	
ATTENDANCE			13806	4	7
Home games-Avg/Ga	me	ç	9-1534	3 0	3-
Neutral site-Avg/Game				- 3-	1
Score by Periods	1st	2nd	ОТ	Totals	
BYU	811	922	12	1745	
Opponents	747	791	16	1554	

79256 8-5627 3-11414

THE STAT CREW SYSTEM BYU Combined Team Statistics (as of Jan 18, 2014) Conference games

RECORD:	OVERALL	HOME	AWAY	NEUTRAL
ALL GAMES	5-2	3-0	2-2	0-0
CONFERENCE	5-2	3-0	2-2	0-0
NON-CONFERENCE	0-0	0-0	0-0	0-0

					Total		3-Poi	nt	F-Thro	w	I	Rebou	nds									
##	Player	gp-gs	min	avg	fg-fga	fg%	3fg-fga	3fg%	ft-fta	ft%	off	def	tot	avg	pf	dq	а	to	blk	stl	pts	avg
03	HAWS, Tyler	7-7	216	30.9	46-105	.438	7-15	.467	46-50	.920	5	16	21	3.0	15	0	9	15	2	5	145	20.7
05	COLLINSWORTH, Kyl	7-7	232	33.1	40-66	.606	1-1	1.000	32-48	.667	28	30	58	8.3	17	0	36	21	6	18	113	16.1
23	HALFORD, Skyler	7-5	163	23.3	31-61	.508	10-26	.385	20-22	.909	2	16	18	2.6	11	0	8	9	0	6	92	13.1
00	MIKA, Eric	5-5	119	23.8	23-42	.548	0-0	.000	15-22	.682	9	18	27	5.4	16	2	5	8	5	0	61	12.2
02	CARLINO, Matt	7-2	166	23.7	24-58	.414	11-25	.440	24-35	.686	2	14	16	2.3	15	1	27	9	1	7	83	11.9
20	WINDER, Anson	7-0	105	15.0	14-30	.467	5-15	.333	6-11	.545	1	9	10	1.4	12	0	6	4	0	3	39	5.6
12	SHARP, Josh	7-2	129	18.4	7-11	.636	0-1	.000	8-13	.615	6	23	29	4.1	17	0	6	1	3	2	22	3.1
33	AUSTIN, Nate	7-7	184	26.3	9-15	.600	0-0	.000	0-5	.000	16	34	50	7.1	26	2	7	5	4	1	18	2.6
24	BARTLEY IV, Frank	7-0	46	6.6	5-18	.278	0-4	.000	1-6	.167	1	10	11	1.6	1	0	6	2	0	1	11	1.6
41	WORTHINGTON, Luke	5-0	37	7.4	0-2	.000	0-0	.000	2-2	1.000	2	2	4	0.8	9	1	1	2	0	0	2	0.4
13	JOHNSTON, Andrew	2-0	3	1.5	0-0	.000	0-0	.000	0-0	.000	0	0	0	0.0	0	0	0	0	0	1	0	0.0
45	PINGREE, Graham	1-0	0	0.0	0-0	.000	0-0	.000	0-0	.000	0	0	0	0.0	0	0	0	0	0	0	0	0.0
	Team										15	13	28									
	Total	7	1400		199-408	.488	34-87	.391	154-214	.720	87	185	272	38.9	139	6	111	76	21	44	586	83.7
	Opponents	7	1400		176-414	.425	50-132	.379	115-158	.728	73	155	228	32.6	168	1	95	82	29	36	517	73.9

TEAM STATISTICS	BYU	OPP					
SCORING	586	517					
Points per game	83.7	73.9					
Scoring margin	+9.9	-					
FIELD GOALS-ATT	199-408	176-414					
Field goal pct	.488	.425					
3 POINT FG-ATT	34-87	50-132					
3-point FG pct	.391	.379					
3-pt FG made per game	4.9	7.1					
FREE THROWS-ATT	154-214	115-158					
Free throw pct	.720	.728					
F-Throws made per game	22.0	16.4					
REBOUNDS	272	228					
Rebounds per game	38.9	32.6					
Rebounding margin	+6.3	-					
ASSISTS	111	95					
Assists per game	15.9	13.6					
TURNOVERS	76	82					
Turnovers per game	10.9	11.7					
Turnover margin	+0.9	-					
Assist/turnover ratio	1.5	1.2					
STEALS	44	36					
Steals per game	6.3	5.1					
BLOCKS	21	29					
Blocks per game	3.0	4.1					
ATTENDANCE	44959	9922					
Home games-Avg/Game	3-14986	4-2480					
Neutral site-Avg/Game	-	0-0					
Score by Periods 1st	2nd Totals						
BYU 253	333 586						
Opponents 246	271 517						

_	Date	Opponent		Score	Att.
*	12/28/13	at Loyola Marymount	L	76-87	2908
*	12/30/13	at Pepperdine	L	74-80	2317
*	01/04/14	SAN DIEGO	W	87-53	15760
*	01/09/14	PEPPERDINE	W	84-72	14012
*	01/11/14	LOYOLA MARYMOUNT	W	91-68	15187
*	1/16/14	at San Francisco	W	83-76	2137
*	01/18/14	at Santa Clara	W	91-81	2560

* - Conference game

Individual Career History vs Portland

	AUSTIN, Nate																		
			Total		3-Point		F-Throw	s		Rebo	unds								Scoring
Season	gp-gs	min/avg	fg-fga	pct	fg-fga	pct	ft-fta	pct	off	def	tot	avg	pf	fo	ast	to	blk	stl	pts avg
2011-12	2-1 2-0	27/13.5	2-4	.500	0-0	.000	2-2 0-1	1.000	2	1	3	1.5	6	0	0	2	1	0	6 3.0
2012-13 TOTAL	2-0 4-1	23/11.5 50/12.5	2-2 4-6	1.000 .667	0-0 0-0	.000. .000.	2-3	.000 .667	2 4	2 3	4 7	2.0 1.8	6 12	1 1	0 0	0 2	2 3	0 0	4 2.0 10 2.5
	4-1	50/12.5	4-0	.007	0-0	1000	2-5	.007	4	5	I	1.0	12	I	0	2	5	Ч	10 2.5
							CARLINC), Matt											
			Total		3-Point		F-Throw	s		Rebo	unds	I						1	Scoring
Season	gp-gs	min/avg	fq-fqa	pct	fg-fga	pct	ft-fta	pct	off	def	tot	avg	pf	fo	ast	to	blk	stl	pts avg
2011-12	2-2	59/29.5	6-19	.316	0-6	.000	9-12	.750	1	6	7	3.5	3	0	12	4	1	1	21 10.5
2012-13	2-2	69/34.5	14-23	.609	3-3	1.000	3-4	.750	1	3	4	2.0	2	0	13	4	1	6	34 17.0
TOTAL	4-4	128/32.0	20-42	.476	3-9	.333	12-16	.750	2	9	11	2.8	5	0	25	8	2	7	55 13.8
HAWS, Tyler																			
			Total		3-Point		F-Throw	s		Rebo	unds								Scoring
Season	gp-gs	min/avg	fg-fga	pct	fg-fga	pct	ft-fta	pct	off	def	tot	avg	pf	fo	ast	to	blk	stl	pts avg
2012-13	2-2	70/35.0	18-33	.545	3-6	.500	8-12	.667	3	8	11	5.5	3	0	5	2	0	5	47 23.5
TOTAL	2-2	70/35.0	18-33	.545	3-6	.500	8-12	.667	3	8	11	5.5	3	0	5	2	0	5	47 23.5
SHARP, Josh																			
			Total	1	3-Point F-Throws Rebou		unds	- 1						1	Scoring				
Season	gp-gs	min/avg	fq-fqa	pct	fg-fga	pct	ft-fta	pct	off	def	tot	avg	pf	fo	ast	to	blk	stl	pts avg
2011-12	2-0	6/3.0	0-0	.000	0-0	.000	1-2	.500	0	0	0	0.0	0	0	0	0	0	0	1 0.5
2012-13	2-1	39/19.5	3-5	.600	0-0	.000	0-0	.000	5	1	6	3.0	5	0	3	1	0	0	6 3.0
TOTAL	4-1	45/11.3	3-5	.600	0-0	.000	1-2	.500	5	1	6	1.5	5	0	3	1	0	0	7 1.8
WINDER, Anson																			
			Total		3-Point		F-Throws		Rebounds		unds								Scoring
Season	gp-gs	min/avg	fg-fga	pct	fg-fga	pct	ft-fta	pct	off	def	tot	avg	pf	fo	ast	to	blk	stl	pts avg
2011-12	2-2	42/21.0	0-4	.000	0-3	.000		1.000	0	3	3	1.5	4	0	1	1	0	2	2 1.0
2012-13	2-0	25/12.5	3-5	.600	0-2	.000	2-3	.667	1	2	3	1.5	2	0	4	1	0	1	8 4.0
TOTAL	4-2	67/16.8	3-9	.333	0-5	.000	4-5	.800	1	5	6	1.5	6	0	5	2	0	3	10 2.5