# SOFTBALL 2014

|                          | MWC<br>Champions<br>2001 | MWC<br>Champions<br>2005 | MWC<br>Champions<br>2007 | MWC<br>Champions<br>2009 | MWC<br>Champions<br>2010 | MWC<br>Champions<br>2011 | WAC<br>Champions<br>2012 | PCSC<br>Champions<br>2013 | NCAA Regionals<br>10 appearances<br>including nine<br>straight from<br>2005-2013 |
|--------------------------|--------------------------|--------------------------|--------------------------|--------------------------|--------------------------|--------------------------|--------------------------|---------------------------|--|
|                          |                          | Spe                      | ncer Shamo, BY           | U Athletic Comr          | munications   O          | : (801) 422-4909         | 9   C: (801) 419-        | 5374   softball_          | sid@byu.edu  |
| 014 BYU COUGARS SCHEDULE |                          |                          |                          | Rainb                    | ow Wał                   | nine Cla                 | Issic                    |                           |  |

|  | c (St. George, Utah)          |                            |
|--|-------------------------------|----------------------------|
| Feb 6 (Thu)<br>Feb 6 (Thu)                   | Weber St.<br>Southern Utah    | Loss 3-4<br>Win 10-2 (5)   |
|  | Nevada                        | Loss 9-10                  |
| Feb 7 (Fri)<br>Feb 7 (Fri)                   | East Carolina                 | Win 13-5 (6)               |
| Feb 8 (Sat)                                  | Texas Arlington               | Loss 2-3                   |
|  |                               |                            |
|  | issic (Las Vegas, Neva        |                            |
| Feb 13 (Thu)                                 | Seattle                       | Win 14-8                   |
| Feb 14 (Fri)                                 | Portland St.                  | Win 5-4                    |
| Feb 14 (Fri)                                 | Chattanooga                   | Loss 0-8 (5)<br>Loss 10-20 |
| Feb 15 (Sat)<br>Feb 15 (Sat)                 | Nevada<br>No. 22/24 Minnesota |                            |
| 100 10 (Oat)                                 | 110. 22/24 Minine30ta         | 2033-0-10                  |
|  | ic (Palm Springs, Calif.      | )                          |
| Feb 20 (Thu)                                 | Virginia                      | Win 9-0 (5)                |
| Feb 20 (Thu)<br>Feb 20 (Thu)<br>Feb 21 (Fri) | No. 24 Notre Dame             | Loss 0-6                   |
| Feb 21 (Fri)<br>Feb 21 (Fri)                 | Oklahoma St.                  | Loss 5-6 (8)               |
| Feb 21 (Fri)<br>Feb 22 (Sat)                 | Fordham<br>No. 2/3 Washington | Won 5-2<br>Loss 0-8 (5)    |
| reb 22 (Sal)                                 | NO. 2/5 Washington            | LUSS 0-6 (3)               |
| San Diego Classic                            |                               |                            |
| Feb 27 (Thu)                                 | No. 2 Tennessee               | Win 6-3                    |
| Feb 27 (Thu)                                 | San Diego St                  | Loss 2-0                   |
| Feb 28 (Fri)                                 | Fresno Št.                    | Cancelled                  |
| Feb ∠8 (Ffi)                                 | Ole Miss                      | Cancelled                  |
| Mar 1 (Sat)                                  | Colorado St.                  | Cancelled                  |
| Stanford Louisville                          | Slugger Classic (Stan         | ford Calif)                |
| Mar 6 (Thu)                                  | No. 17/22 Stanford            | Loss 5-3                   |
| Mar 7 (Fri)                                  | Portland St.                  | Win 4-3 (8)                |
| Mar 7 (Fri)                                  | North Dakota St.              | Loss 4-0                   |
| Mar 8 (Sat)<br>Mar 8 (Sat)                   | North Dakota St.              | Win 6-3                    |
| Mar 8 (Sat)                                  | No. 17/22 Stanford            | Loss 7-5                   |
| Rainbow Wahine                               | Classic Tournament (H         | opolulu Hawai'i)           |
| Mar 12 (Wed)                                 | James Madison                 | 1:00 p.m.                  |
| Mar 12 (Wed)                                 | Oregon                        | 3:00 p.m.                  |
| Mar 13 (Thu)                                 | Hawai'i                       | 8:00 p.m.                  |
| Mar 14 (Fri)                                 | Valparaiso                    | 1:30 p.m.                  |
| Mar 14-15                                    | Bracket Play                  | TBD                        |
| Mar 20 (Thu)                                 | @ Utah                        | 6:00 p.m.                  |
| Wiai 20 (1110)                               | e otan                        | 0.00 p.m.                  |
| Mar 25 (Tue)                                 | Oregon                        | 6:00 p.m.                  |
| Mar 28 (Fri)                                 | Idaho State                   | 6:00 p.m.                  |
| Mar 29 (Sat)                                 | Idaho State (DH)              | 1 p.m. & 3 p.m.            |
| Apr 2 (Wed)                                  | Utah State*                   | 5:00 p.m.                  |
| Apr 4 (Fri)                                  | @ San Diego                   | 5:00 p.m.                  |
| Apr 5 (Sat)                                  | @ San Diego (DH)              |                            |
|  |                               |                            |
| Apr 8 (Tue)                                  | @Utah Valley                  | 3:00 p.m.                  |
| Apr 11 (Fri)                                 | Santa Clara*                  | 6:00 p.m.                  |
| Apr 12 (Sat)                                 | Santa Clara (DH)*             | 12 p.m. & 2 p.m.           |
| Apr 15 (Tue)                                 | Southern Utah                 | 6:00 p.m.                  |
| Apr 18 (Fri)                                 | Weber State*                  | 5:00 p.m.                  |
|  |                               |                            |
| Apr 25 (Fri)                                 | LMU*                          | 6:00 p.m.                  |
| Apr 26 (Sat)                                 | LMU (DH)*                     | 1 p.m. & 3 p.m.            |
| Apr 30 (Wed)                                 | @ Weber State                 | 2:00 p.m.                  |
| May 2 (Fri)                                  | @ Pacific (DH)                | 4 p.m. & 6 p.m.            |
| May 3 (Sat)                                  | @ Pacific                     | 12:00 p.m.                 |
|  |                               |                            |
| May 6 (Tue)                                  | Utah Valley                   | 5:00 p.m.                  |
| May 9 (Fri)                                  | Saint Mary's*                 | 5:00 p.m.                  |
| May 10 (Sat)                                 | Saint Mary's (DH)             | 12 p.m. & 2 p.m.           |
| May 15-17                                    | NCAA Regionals                |                            |
|  |                               |                            |

20

All times listed are local to site Bold signifies West Coast Conference opponent \*Televised game on BYUtv



#### BYU QUICK HITS

• BYU will face the No. 2 ranked team for a third time this season when they face Oregon on Wednesday.

- In the game against Portland State, Sydney Broderick became the third BYU player this season to go perfect from the plate with three official at bats. She also had the first walk-off hit of her career and caught two runners stealing.
- Tori Almond appeared in all five games of the Stanford Louisville Slugger Classic finishing 2-1 with 19 strikeouts.
- Lacey Millett Hofstedt broke the career steals record (48) at BYU against North Dakota State.

| 2014 NUMERICAL ROSTER |                         |        |      |     |     |                                   |  |
|-----------------------|-------------------------|--------|------|-----|-----|-----------------------------------|--|
| No.                   | Name                    | Pos    | HT   | YR  | B/T | Hometown (Previous School)        |  |
| 0                     | Mercedes O'Connor       | C, 3B  | 5-5  | Fr. | R/R | Huntington Beach, CA (Edison HS)  |  |
| 1                     | Lacey Millettt-Hofstedt | OF     | 5-6  | Jr. | L/R | Folsom, CA (Folsom HS)            |  |
| 2                     | Gordy Bravo             | OF, 2B | 5-2  | So. | L/R | Corona, CA (Eleanor Roosevelt HS) |  |
| 3                     | Carly Duckworth         | OF, P  | 5-7  | Sr. | R/R | Salt Lake City, UT (Olympus HS)   |  |
| 4                     | Ashlee Robinson         | INF    | 5-6  | Sr. | R/R | Vall, AZ (University of Arizona)  |  |
| 5                     | McKenna Bull            | Р      | 5-10 | Fr. | R/R | Ogden, UT (Weber HS)              |  |
| 8                     | Tori Almond             | Р      | 6-1  | Sr. | R/R | South Jordan, UT (Bingham HS)     |  |
| 9                     | Lauren Bell             | INF    | 5-9  | Fr. | L/R | Murray, UT (Murray HS)            |  |
| 10                    | Karli Lehr              | INF    | 5-5  | Fr. | L/R | Las Vegas, NV (Arbor View HS)     |  |
| 12                    | Megan Arnold            | C. 1B  | 5-8  | Jr. | R/R | Yorba Linda, CA (Esperanza HS)    |  |
| 13                    | McKenzie St. Clair      | OF     | 5-5  | Fr. | R/R | Peoria, AZ (Sunrisse Mountain HS) |  |
| <u>24</u>             | Jenna Goar              | 1B     | 5-9  | Sr. | L/R | Littleton, CO (Heritage HS)       |  |
| <u>25</u>             | Coco Tauali'i           | C, 2B  | 5-4  | So. | R/R | Torrance, CA (North HS)           |  |
| 27                    | Brittany Call           | OF     | 5-2  | Fr. | R/R | Mission Viejo, CA (HS)            |  |
| <u>31</u>             | Katie Manuma            | 1B, P  | 5-8  | Sr. | R/R | Ewa Beach, HI (James Campbell HS) |  |
| 33                    | Ashley Thompson         | P, INF | 6-2  | Fr. | R/R | Connell, WA (Connell HS)          |  |
| <u>34</u>             | Sydney Broderick        | C, OF  | 5-4  | Fr. | L/L | Ashburn, VA (Stone Bridge HS)     |  |
|                       |                         |        |      |     |     |                                   |  |

Head Coach: Gordon Eakin (12th year)

Assistant Coach: Pete Meredith (1st year)

Assistant Coach: Kristin "House" Morrison (1st year)

Athletic Trainer: Chris Linde (15th year)

Pronounciation Guide

Jenna Goar Katie Manuma Gore `Karli Lehr Mah-NEW-mah Coryn Tauali'i Leer Tau-wa-lee-ee



Twitter: @BYUsoftball

www.BYUcougars.com

#### MEDIA RELATIONS INFORMATION

Softball Media Relations Director: Spencer Shamo Office: (801) 422-8999 Cell: (801) 419-5374 Email: softball \_sid@byu.edu

Assistant Softball Media Relations: Ralph Zobell Office: (801) 422-9769; Cell: (801) 367:3554 Email: ralph\_zobell@byu.edu

Associate AD/Communications: Duff Tittle Office: (801) 422-8948; Cell: (801) 372-4401 Email: duff\_tittle@byu.edu

Athletic Communications Fax: (801) 422-0633 Mailing Address: 30 SFH, Provo, UT 84602-2239

#### BYU QUICK FACTS

#### **BRIGHAM YOUNG UNIVERSITY**

Location: Provo, Utah 84602 Elevation: 4,553 feet Enrollment: 32,955 (Daytime) Founded: October 15, 1875 Owned: The Church of Jesus Christ of Latter-day Saints Nickname: Cougars Mascot: Cosmo Colors: Blue and White Arena (capacity): Miller Park (2,100) Conference: Pacific Coast Softball Conference President: Cecil O. Samuelson (Utah, 1966) Athletic Director: Tom Holmoe (BYU, 1983) Athletic Website: byucougars.com Tickets: (801) 422-BYU1 or (800) 322-BYU1

#### **BYU COACHING STAFF**

Head Coach: Gordon Eakin Record at School (years): 449-200 (11th year) Career Div. I Record (years): Same Office phone for head coach: Call SID Best time/day to reach coach: Call SID Associate Head Coach: Assistant Coach:

#### **BYU TEAM INFO**

2013 Overall Record: 33-25 Conference Record/Finish: 19-5 / 1st 2012 Postseason: NCAA Oregon Regional, 0-2 record 2012 Final National Ranking: 106 Starters Returning/Lost: 7/4 Lettermen Returning/Lost: 12/6 Newcomers: 6

#### **BYU HISTORY**

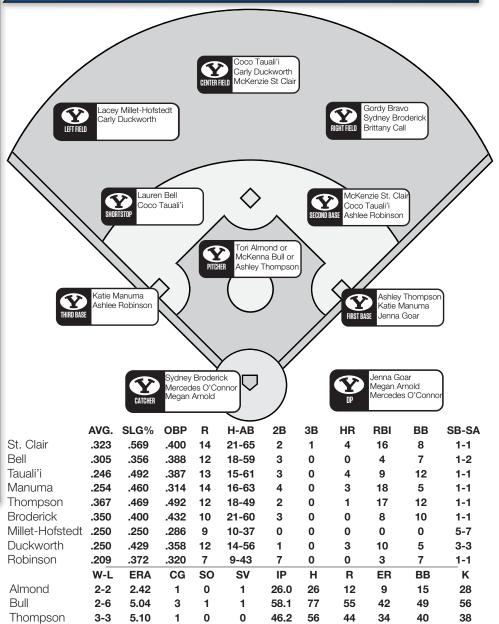
First Year of Softball: 2000 (13 seasons) Overall All-Time Record: 530-276 (.658) Gail Miller Field Record: 161-39 (.805) Winning Seasons: 13 (last 2013) Conference Championships: 7 (last 2013) Total NCAA Appearances (record): 10 (14-20) Last NCAA Appearance: 2013 Result: Lost to Oregon twice and Wisconsin In-State Opponent Record: 133-24 (.847) Record vs. WCC Opponents: 40-9 (.816)

#### BY THE NUMBERS

- BYU will face No. 2/4 Oregon in the Rainbow Wahine Classic. It will be the third time the Cougars
  face a team ranked second in at least one of the major polls. BYU lost to then No.2/3 Washington 8-0 in the Mary Nutter Classic and beat then No. 2 Tennessee 6-3 in the San Diego Classic.
- **3** BYU is ranked in the top 100 in three different categories. BYU is No. 71 with .82 home runs per game, No. 72 in scoring with 5.53 runs per game and No. 98 in slugging percentage at .422.
- **18** Megan Arnold and McKenzie St. Clair both hit home runs in a 6-3 win over NDSU. Those two home runs gave BYU 18 on the year tying their total of the 2013 season. At the current pace of .82 home runs per game, the Cougars are on pace for the team's 10th best home run total for a season.
- **48**<sup>J</sup><sub>p</sub>

Junior Lacey Millett-Hofstedt stole second against NDSU for the 48th steal of her career and pass JC Clayton for the all-time steals record at BYU. She now has five steals on the season to lead the Cougars.

#### PROBABLE STARTERS





Overall Series Record: First Meeting BYU Record in Provo: 0-0 BYU Record in Harrisonburg: 0-0 BYU Record at Neutral Sites: 0-0 BYU Record under Gordon Eakin: 0-0 Longest BYU Win Streak: none Longest JMU Win Streak: none Largest BYU Margin of Victory: none Largest JMU Margin of Victory: none Most Runs Scored by BYU: none Most Runs Scored by JMU: none

#### BYU SERIES RECORD VS. OREGON

Overall Series Record: 3-7 BYU Record in Provo: 0-0 BYU Record in Eugene: 0-6 BYU Record at Neutral Sites: 3-1 BYU Record under Gordon Eakin: 2-7 Longest BYU Win Streak: 1 ('02, '10, '12) Longest Oregon Win Streak: 3 ('05-'06, '12-'13)

Largest BYU Margin of Victory: 5 (2010) Largest Oregon Margin of Victory: 8 (2005) Most Runs Scored by BYU: 8 (2002) Most Runs Scored by Oregon: 8 (2005)

#### BYU SERIES RECORD VS. HAWAI'I

Overall Series Record: 8-2 BYU Record in Provo: 1-1 BYU Record in Honolulu: 3-1 BYU Record at Neutral Sites: 4-0 BYU Record under Gordon Eakin: 8-2 Longest BYU Win Streak: 5 (2004-11) Longest Hawai'i Win Streak: 1 (Twice 2004, 12) Largest BYU Margin of Victory: 7 (2005) Largest Hawai'i Margin of Victory: 4 (2004) Most Runs Scored by BYU: 10 (2005) Most Runs Scored by Hawai'i: 7 (2004)

#### **BYU SERIES RECORD VS. VALPARAISO**

Overall Series Record: First Meeting BYU Record in Provo: 0-0 BYU Record in Valparaiso: 0-0 BYU Record at Neutral Sites: 0-0 BYU Record under Gordon Eakin: 0-0 Longest BYU Win Streak: none Longest Valpo Win Streak: none Largest BYU Margin of Victory: none Largest Valpo Margin of Victory: none Most Runs Scored by BYU: none Most Runs Scored by Valpo: none

# OPPONENT NOTES

## JAMES MADISON

James Madison won four games last week in the Jack in the Box Spring Fling Tournament including two wins over Cal. They received votes in this weeks NFCA Coaches Poll for their performance. Sophomore infielder Hannah Hayes leads the Dukes from the plate batting .390 and scoring 11 runs. Sophomore catcher Erica Field leads the team with 15 RBIs. In the circle, sophomore Jailyn Ford and junior Heather Kiefer have split duties and have combined for 114 strikeouts.

#### OREGON

Oregon enjoyed a bye week last week, but still maintained their No. 2/4 ranking. They are 18-2 on the year and senior Courtney Ceo leads the team with a .500 batting average to go with 15 runs and 14 RBIs. Sophomore Cheridan Hawkins is the primary pitcher and holds a 10-2 record with 126 strikeouts and a 1.00 ERA. **HAWAI'I** 

Hawai'i finished last week 2-2 in the Jack in the Box Spring Fling Tournament. They are a power hitting team ranking 13th in the nation hitting 1.24 home runs per game. Junior first baseman Leisha Li'ili'i leads the Rainbow Wahine from the plate with a .378 average, seven home runs and 18 RBIs. Freshman Heather Morales is Hawai'i's primary pitcher. She has a 5.14 ERA over 61.1 innings pitched with 27 stikeouts.

#### VALPARAISO

Valparaiso has struggled in the early going most recently finishing 1-4 in the Springhill Suites Invitational. They are led from the plate by Amanda Wisniewski with a .327 average, four home runs and 10 RBIs. Sierra Pico leads the Crusaders in the circle with a 3.32 ERA and 28 strikeouts.

|  |  | Ο |  |  |
|--|--|---|--|--|
|--|--|---|--|--|

| COMPARING THE STATS (2013) |   |  |   |  |  |
|----------------------------|---|--|---|--|--|
| BYU                        | James Madison   | Oregon   | Hawai'i   | Valpo  |  |
| 9-13                       | 14-8  | 18-2   | 11-10   | 4-14   |  |
| 115                        | 80  | 125  | 106   | 69   |  |
| 166                        | 142   | 169  | 154   | 118  |  |
| 26                         | 27  | 24   | 24  | 19   |  |
| 18                         | 9   | 20   | 26  | 12   |  |
| 248                        | 204   | 271  | 258   | 175  |  |
| 15-20                      | 34-52   | 37-46  | 6-7   | 4-7  |  |
| .282                       | .254  | .327   | .288  | .249   |  |
| .422                       | .366  | .524   | .482  | .477   |  |
| .375                       | .316  | .420   | .376  | .406   |  |
|                            |   |  |   |  |  |
| 126                        | 52  | 34   | 125   | 90   |  |
| 176                        | 131   | 86   | 169   | 132  |  |
| ed 15                      | 11  | 9  | 28  | 19   |  |
| ed 254                     | 201   | 122  | 296   | 215  |  |
| 124                        | 115   | 163  | 53  | 70   |  |
| .299                       | .234  | .180   | .300  | .293   |  |
|                            | BYU<br>9-13<br>115<br>166<br>26<br>18<br>248<br>15-20<br>.282<br>.422<br>.375<br>126<br>176<br>ed 15<br>ed 254<br>124 | BYU         James Madison           9-13         14-8           115         80           166         142           26         27           18         9           248         204           15-20         34-52           .282         .254           .422         .366           .375         .316           126         52           176         131           ed         15         11           26         254         201           124         115         115 | BYU         James Madison         Oregon           9-13         14-8         18-2           115         80         125           166         142         169           26         27         24           18         9         20           248         204         271           15-20         34-52         37-46           .282         .254         .327           .422         .366         .524           .375         .316         .420           126         52         34           176         131         86           ed         15         11         9           ed         254         201         122           124         115         163 | BYUJames MadisonOregonHawai'i $9-13$ $14-8$ $18-2$ $11-10$ $115$ $80$ $125$ $106$ $166$ $142$ $169$ $154$ $26$ $27$ $24$ $24$ $18$ $9$ $20$ $26$ $248$ $204$ $271$ $258$ $15-20$ $34-52$ $37-46$ $6-7$ $.282$ $.254$ $.327$ $.288$ $.422$ $.366$ $.524$ $.482$ $.375$ $.316$ $.420$ $.376$ $126$ $52$ $34$ $125$ $176$ $131$ $86$ $169$ ed $15$ $11$ $9$ $28$ $242$ $201$ $122$ $296$ $124$ $115$ $163$ $53$ |  |



| BYU HITTING STREAKS   |        |         |        |  |  |
|-----------------------|--------|---------|--------|--|--|
| PLAYER                | SEASON | CURRENT | CAREER |  |  |
| Megan Arnold          | 3      |         | 3      |  |  |
| Lauren Bell           | 9      | _       | 9      |  |  |
| Gordy Bravo           | 2      | 1       | 9      |  |  |
| Sydney Broderick      | 4      | 2       | 4      |  |  |
| Carly Duckworth       | 4      | 1       | 5      |  |  |
| Jenna Goar            | 1      | -       | 4      |  |  |
| Katie Manuma          | 3      | -       | 11     |  |  |
| Lacey Millettt-Hofste | dt 3   | -       | 4      |  |  |
| Mercedes O'Connor     | 2      | 2       | 2      |  |  |
| Ashley Robinson       | 4      | -       | 5      |  |  |
| McKenzie St. Clair    | 6      | -       | 6      |  |  |
| Coco Tauali'i         | 3      | 2       | 8      |  |  |
| Ashley Themeson       |        |         |        |  |  |

#### **BYU ON BASE STREAKS**

| Katie Manuma         5         -         15           Lacey Millettt-Hofstedt         4         1         4           Mercedes O'Connor         2         2         2           Ashley Robinson         4         -         5           McKenzie St. Clair         10         -         10           Coco Tauall'i         7         2         23           Ashley Thompson         11         -         11           Brittany Call         1         1         1           HOW MANY GAMES WITH         2014         CAREER           PERFECT HITTING %         (MIN. 3 AB)         Coco Tauali'i         1         1           MCKenzie St. Clair         1         1         1         1           Sydney Broderick         1         1         1         1           Ashlee Robinson         1         3         1         3           Lauren Bell         2         2         2         2           McKenzie St. Clair         1         1         1           Ashley Thompson         2         2         2           Sydney Broderick         1         1         1           McKenzie St. Clair         2 </th <th>PLAYER</th> <th>SEASON</th> <th>CURRENT</th> <th>CAREER</th>   | PLAYER                | SEASON   | CURRENT  | CAREER |
|--|-----------------------|----------|----------|--------|
| Gordy Bravo         4         1         9           Sydney Broderick         7         2         7           Carly Duckworth         4         3         9           Jenna Goar         1         -         4           Katie Manuma         5         -         15           Lacey Millettt-Hofstedt         4         1         4           Mercedes O'Connor         2         2         2           Ashley Robinson         4         -         5           McKenzie St. Clair         10         -         10           Coco Tauali'i         7         2         23           Ashley Thompson         11         -         11           Brittany Call         1         1         -           HOW MANY GAMES WITH         2014         CAREER           PERFECT HITTING %         (MIN. 3 AB)         -         -           Coco Tauali'i         1         1         1           HTS         1         1         1           Katie Manuma         2         5         -           Ashlee Robinson         1         3         1           Lauren Bell         2         2 <td< td=""><td>Megan Arnold</td><td>3</td><td>3</td><td>3</td></td<>  | Megan Arnold          | 3        | 3        | 3      |
| Sydney Broderick         7         2         7           Carly Duckworth         4         3         9           Jenna Goar         1         -         4           Katie Manuma         5         -         15           Lacey Millettt-Hofstedt         4         1         4           Mercedes O'Connor         2         2         2           Ashley Robinson         4         -         5           McKenzie St. Clair         10         -         10           Coco Tauall'i         7         2         23           Ashley Thompson         11         -         11           Brittany Call         1         1         1           HOW MANY GAMES WITH         2014         CAREER           PERFECT HITTING %         (MIN. 3 AB)         Coco Tauali'i         1         1           Mockenzie St. Clair         1         1         1         1           Mockenzie St. Clair         1         1         3         1         3           Lauren Bell         2         2         2         3         Sydney Broderick         1         1           McKenzie St. Clair         2         2         3  | Lauren Bell           | 9        | 4        | 9      |
| Carly Duckworth         4         3         9           Jenna Goar         1         -         4           Katie Manuma         5         -         15           Lacey Millettt-Hofstedt         4         1         4           Mercedes O'Connor         2         2         2           Ashley Robinson         4         -         5           McKenzie St. Clair         10         -         10           Coco Tauall'i         7         2         23           Ashley Thompson         11         -         11           Brittany Call         1         1         -           HOW MANY GAMES WITH         2014         CAREER           PERFECT HITTING %         (MIN. 3 AB)         Coco Tauali'i         1         1           Motherate St. Clair         1         1         1         1           Motenzie St. Clair         1         1         1         1           Sydney Broderick         1         1         1         1           Ashlee Robinson         2         2         2         2           McKenzie St. Clair         1         1         1         1           Ashley Thompson <td>Gordy Bravo</td> <td>4</td> <td>1</td> <td>9</td>  | Gordy Bravo           | 4        | 1        | 9      |
| Jenna Goar         1         -         4           Katie Manuma         5         -         15           Lacey Millettt-Hofstedt         4         1         4           Mercedes O'Connor         2         2         2           Ashley Robinson         4         -         5           McKenzie St. Clair         10         -         10           Coco Tauall'i         7         2         23           Ashley Thompson         11         -         11           Brittany Call         1         1         1           HOW MANY GAMES WITH         2014         CAREER           PERFECT HITTING %         (MIN. 3 AB)         Coco Tauali'i         1         1           MCKenzie St. Clair         1         1         1         1           Sydney Broderick         1         1         1         1           Sydney Broderick         1         1         1         1           Ashley Thompson         2         2         2         1         1           McKenzie St. Clair         1         1         1         1         1           Ashley Thompson         2         2         2         3+  | Sydney Broderick      | 7        | 2        | 7      |
| Katie Manuma         5         -         15           Lacey Millettt-Hofstedt         4         1         4           Mercedes O'Connor         2         2         2           Ashley Robinson         4         -         5           McKenzie St. Clair         10         -         10           Coco Tauali'i         7         2         23           Ashley Thompson         11         -         11           Brittany Call         1         1         1           HOW MANY GAMES WITH         2014         CAREER           PERFECT HITTING %         (MIN. 3 AB)         Coco Tauali'i         1         1           Goco Tauali'i         1         1         1         1           McKenzie St. Clair         1         1         1           Sydney Broderick         1         1         3           Lauren Bell         2         2         2           McKenzie St. Clair         1         1         1           Ashley Thompson         2         2         2           Sydney Broderick         1         1         1           Ashley Thompson         2         2         2  | Carly Duckworth       | 4        | 3        | 9      |
| Lacey Millettt-Hofstedt         4         1         4           Mercedes O'Connor         2         2         2           Ashley Robinson         4         -         5           McKenzie St. Clair         10         -         10           Coco Tauali'i         7         2         23           Ashley Thompson         11         -         11           Brittany Call         1         1         1           HOW MANY GAMES WITH         2014         CAREER           PERFECT HITTING %         (MIN. 3 AB)         Coco Tauali'i         1         1           Coco Tauali'i         1         1         1         1         1           McKenzie St. Clair         1         1         1         1           Sydney Broderick         1         1         3         1         3           Lauren Bell         2         2         2         2         3           McKenzie St. Clair         1         1         1         1           Ashley Thompson         2         2         2         3           McKenzie St. Clair         1         1         1         1           Ashley Thompson <td< td=""><td></td><td></td><td></td><td></td></td<>  |                       |          |          |        |
| Mercedes O'Connor         2         2         2           Ashley Robinson         4         -         5           McKenzie St. Clair         10         -         10           Coco Tauall'i         7         2         23           Ashley Thompson         11         -         11           Brittany Call         1         1         1           HOW MANY GAMES WITH         2014         CAREER           PERFECT HITTING %         (MIN. 3 AB)         Coco Tauali'i         1         1           McKenzie St. Clair         1         1         1         1           Sydney Broderick         1         1         1         1           Sydney Broderick         1         1         3         1         3           Lauren Bell         2         2         2         2         3           McKenzie St. Clair         1         1         1         1           Sydney Broderick         1         1         3         3           Katie Manuma         2         9         9         Megan Arnold         1         4           Sydney Broderick         1         1         1         1         3  |                       |          |          |        |
| Ashley Robinson       4       -       5         McKenzie St. Clair       10       -       10         Coco Tauali'i       7       2       23         Ashley Thompson       11       -       11         Brittany Call       1       1       1         HOW MANY GAMES WITH       2014       CAREER         PERFECT HITTING %       (MIN. 3 AB)       Coco Tauali'i       1       1         Coco Tauali'i       1       1       1       1         McKenzie St. Clair       1       1       1         Sydney Broderick       1       1       3         Ashlee Robinson       1       3       3         Lauren Bell       2       2         McKenzie St. Clair       1       1         Ashley Thompson       2       2         Sydney Broderick       1       1         McKenzie St. Clair       2       2         Ashley Thompson       2       2   | Lacey Millettt-Hofste | edt 4    | 1        | 4      |
| McKenzie St. Clair         10         -         10           Coco Tauali'i         7         2         23           Ashley Thompson         11         -         11           Brittany Call         1         1         1           HOW MANY GAMES WITH         2014         CAREER           PERFECT HITTING %         (MIN. 3 AB)         Coco Tauali'i         1         1           McKenzie St. Clair         1         1         1         1           Sydney Broderick         1         1         1         1           Sydney Broderick         1         1         3         1         3           Ashlee Robinson         1         3         3         1         3           Lauren Bell         2         2         2         2         3         4         1         1         1         1         1         1         1         3         1   | Mercedes O'Conno      | r 2      | 2        | 2      |
| Coco Tauali'i         7         2         23           Ashley Thompson         11         -         11           Brittany Call         1         1         1           HOW MANY GAMES WITH         2014         CAREER           PERFECT HITTING %         (MIN. 3 AB)         Coco Tauali'i         1         1           MCKenzie St. Clair         1         1         1         1           McKenzie St. Clair         1         1         1         3           Sydney Broderick         1         1         3         3           Ashlee Robinson         1         3         3         2           McKenzie St. Clair         1         1         1         3           Ashley Thompson         2         2         2         2           McKenzie St. Clair         1         1         1         3           Ashley Thompson         2         2         2         3         4         3           Sydney Broderick         1         1         4         4         3         3           Sydney Broderick         1         1         3         4         3         3           Garly Duckworth <t< td=""><td></td><td></td><td></td><td></td></t<>  |                       |          |          |        |
| Ashley Thompson       11       -       11         Brittany Call       1       1       1         HOW MANY GAMES WITH       2014       CAREER         PERFECT HITTING %       (MIN. 3 AB)       Coco Tauali'i       1       1         MCKenzie St. Clair       1       1       1       1         McKenzie St. Clair       1       1       1       1         3+ HITS       Katie Manuma       2       5       Ashlee Robinson       1       3         Lauren Bell       2       2       2       McKenzie St. Clair       1       1         Ashley Thompson       2       2       2       Sydney Broderick       1       1         Sydney Broderick       1       1       1       4       3       3         Katie Manuma       2       9       Megan Arnold       1       4       4       Sydney Broderick       1       1       1         Sydney Broderick       1       1       4       2       2       3       4       3       3       1       1       1       1       1       1       1       1       1       1       1       1       1       1       1  |                       |          |          |        |
| Brittany Call         1         1         1           HOW MANY GAMES WITH         2014         CAREER           PERFECT HITTING %         (MIN. 3 AB)         Coco Tauali'i         1         1           Coco Tauali'i         1         1         1         1           McKenzie St. Clair         1         1         1         1           Sydney Broderick         1         1         1         1           3+ HITS         Katie Manuma         2         5         Ashlee Robinson         1         3           Lauren Bell         2         2         1         1         1           Ashlee Robinson         2         2         2         2         2         3         4         1<  |                       |          |          |        |
| HOW MANY GAMES WITH         2014         CAREER           PERFECT HITTING %<br>(MIN. 3 AB)         (MIN. 3 AB)         1         1           Coco Tauali'i         1         1         1         1           McKenzie St. Clair         1         1         1         1           Sydney Broderick         1         1         1         1           3+ HITS         Katie Manuma         2         5         Ashlee Robinson         1         3           Lauren Bell         2         2         2         McKenzie St. Clair         1         1           Ashley Roberick         1         1         1         3         4         3           Sydney Broderick         1         1         1         4         3         3           Katie Manuma         2         9         9         Megan Arnold         1         4         4         3         3         4         Sydney Broderick         1         1         4         3         3         4         Sydney Broderick         1         1         4         3         3         4         Sydney Broderick         1         1         1         1         1         1         1         1   | Ashley Thompson       | 11       |          | 11     |
| PERFECT HITTING %         (MIN. 3 AB)         Coco Tauali'i       1         McKenzie St. Clair       1         Sydney Broderick       1         Sydney Broderick       1         3+ HITS         Katie Manuma       2         Ashlee Robinson       1         Lauren Bell       2         McKenzie St. Clair       1         Ashley Thompson       2         Sydney Broderick       1         Ashley Thompson       2         Sydney Broderick       1         Ashley Thompson       2         Sydney Broderick       1         Megan Arnold       1         Sydney Broderick       1         McKenzie St. Clair       2         Sydney Broderick       1         McKenzie St. Clair       2         Ashley Thompson       2         St RUNS       Carly Duckworth         Carly Duckworth       1         Ashley Thompson       1         St WALKS       Coco Tauali'i         Coco Tauali'i       1       1         2+ STOLEN BASES       Lacey Millettt-Hofstedt       1       12         S+ STRIKEOUTS       Tori Almond <td></td> <td></td> <td></td> <td></td>   |                       |          |          |        |
| (MIN. 3 AB)           Coco Tauali'i         1         1           McKenzie St. Clair         1         1           Sydney Broderick         1         1           3+ HITS         1         3           Katie Manuma         2         5           Ashlee Robinson         1         3           Lauren Bell         2         2           McKenzie St. Clair         1         1           Ashley Thompson         2         2           Sydney Broderick         1         1           3+ RBI          1           Katie Manuma         2         9           Megan Arnold         1         4           Sydney Broderick         1         1           McKenzie St. Clair         2         2           Ashley Thompson         2         2           3+ RUNS          2           Carly Duckworth         1         3           McKenzie St. Clair         1         1           Ashley Thompson         1         1           3+ WALKS          1         1           Coco Tauali'i         1         1         1   | HOW MANY (            | GAMES W  | ITH 2014 | CAREER |
| Coco Tauali <sup>T</sup> i         1         1           McKenzie St. Clair         1         1           Sydney Broderick         1         1           Sydney Broderick         1         1           Statie Manuma         2         5           Ashlee Robinson         1         3           Lauren Bell         2         2           McKenzie St. Clair         1         1           Ashley Thompson         2         2           Sydney Broderick         1         1           Statie Manuma         2         9           Megan Arnold         1         4           Sydney Broderick         1         1           McKenzie St. Clair         2         2           Ashley Thompson         2         2           Sydney Broderick         1         1           McKenzie St. Clair         2         2           S+ RUNS         Carly Duckworth         1         3           McKenzie St. Clair         1         1         1           Ashley Thompson         1         1         1           St WALKS         Coco Tauali'i         1         1           Coco Tauali'i         1   | PERFECT HIT           | TING %   |          |        |
| McKenzie St. Clair       1       1         Sydney Broderick       1       1         Statie Manuma       2       5         Ashlee Robinson       1       3         Lauren Bell       2       2         McKenzie St. Clair       1       1         Ashley Thompson       2       2         Sydney Broderick       1       1         Stafte Manuma       2       9         Megan Arnold       1       4         Sydney Broderick       1       1         McKenzie St. Clair       2       2         Ashley Thompson       2       2         Megan Arnold       1       4         Sydney Broderick       1       1         McKenzie St. Clair       2       2         St HUNS       Carly Duckworth       1       3         Carly Duckworth       1       3       3         McKenzie St. Clair       1       1       1         St HUNS       1       1       1       1         Carly Duckworth       1       3       3       1       1         St HUNS       I       1       1       1       1       1 <td>(MIN. 3 AB)</td> <td></td> <td></td> <td></td>  | (MIN. 3 AB)           |          |          |        |
| Sydney Broderick       1       1         3+ HITS       Katie Manuma       2       5         Katie Manuma       2       5         Ashlee Robinson       1       3         Lauren Bell       2       2         McKenzie St. Clair       1       1         Ashley Thompson       2       2         Sydney Broderick       1       1         3+ RBI       Katie Manuma       2       9         Megan Arnold       1       4       3         Sydney Broderick       1       1       1         Megan Arnold       1       4       3         Sydney Broderick       1       1       4         Sydney Broderick       1       1       4         Megan Arnold       1       4       5         Sydney Broderick       1       1       1         McKenzie St. Clair       2       2       3         Ashley Thompson       2       2       3         Garly Duckworth       1       3       3         McKenzie St. Clair       1       1       1         Step Thompson       1       1       1         Step Thomps  |                       |          |          |        |
| 3+ HITS         Katie Manuma       2       5         Ashlee Robinson       1       3         Lauren Bell       2       2         McKenzie St. Clair       1       1         Ashley Thompson       2       2         Sydney Broderick       1       1         3+ RBI        1         Katie Manuma       2       9         Megan Arnold       1       4         Sydney Broderick       1       1         Megan Arnold       1       4         Sydney Broderick       1       1         McKenzie St. Clair       2       2         Ashley Thompson       2       2         3+ RUNS       Carly Duckworth       1       3         McKenzie St. Clair       1       1       1         Ashley Thompson       1       1       1         3+ WALKS       Coco Tauali'i       1       1       1         Coco Tauali'i       1       1       1       1         2+ STOLEN BASES       Lacey Millettt-Hofstedt       1       12       1         5+ STRIKEOUTS       Tori Almond       1       38       3 <td></td> <td></td> <td></td> <td></td>   |                       |          |          |        |
| Katie Manuma       2       5         Ashlee Robinson       1       3         Lauren Bell       2       2         McKenzie St. Clair       1       1         Ashley Thompson       2       2         Sydney Broderick       1       1 <b>3+ RBI</b> 5       5         Katie Manuma       2       9         Megan Arnold       1       4         Sydney Broderick       1       1         McKenzie St. Clair       2       2         Ashley Thompson       2       2 <b>3+ RUNS</b> 2       2         Carly Duckworth       1       3         McKenzie St. Clair       1       1         Ashley Thompson       1       1 <b>3+ RUNS</b> 2       2         Carly Duckworth       1       3         McKenzie St. Clair       1       1         Ashley Thompson       1       1 <b>3+ WALKS</b> 2       2         Coco Tauali'i       1       1 <b>2+ STOLEN BASES</b> 2       2         Lacey Millettt-Hofstedt       1       12 <b>5+ STRIKEOUT</b>   | Sydney Broder         | ick      | 1        | 1      |
| Ashlee Robinson       1       3         Lauren Bell       2       2         McKenzie St. Clair       1       1         Ashley Thompson       2       2         Sydney Broderick       1       1 <b>3+ RBI</b> 1         Katie Manuma       2       9         Megan Arnold       1       4         Sydney Broderick       1       1         McKenzie St. Clair       2       2         Ashley Thompson       2       2 <b>3+ RUNS</b> 2       2         Carly Duckworth       1       3         McKenzie St. Clair       1       1         Ashley Thompson       1       1 <b>3+ WALKS</b> Coco Tauali'i       1       1         Coco Tauali'i       1       1       1 <b>2+ STOLEN BASES</b> Lacey Millettt-Hofstedt       1       12 <b>5+ STRIKEOUTS</b> Tori Almond       1       38         McKenna Bull       3       3   | 3+ HITS               |          |          |        |
| Lauren Bell       2       2         McKenzie St. Clair       1       1         Ashley Thompson       2       2         Sydney Broderick       1       1 <b>3+ RBI</b> 1         Katie Manuma       2       9         Megan Arnold       1       4         Sydney Broderick       1       1         McKenzie St. Clair       2       2         Ashley Thompson       2       2 <b>3+ RUNS</b> 2       2         Carly Duckworth       1       3         McKenzie St. Clair       1       1         Ashley Thompson       1       1 <b>3+ RUNS</b> 2       2         Gocto Tauali'i       1       1 <b>3+ WALKS</b> 2       2         Coco Tauali'i       1       1 <b>2+ STOLEN BASES</b> 2       2         Lacey Millettt-Hofstedt       1       12 <b>5+ STRIKEOUTS</b> 2       3         Tori Almond       1       38         McKenna Bull       3       3   | Katie Manuma          |          | 2        | 5      |
| McKenzie St. Clair       1       1         Ashley Thompson       2       2         Sydney Broderick       1       1 <b>3+ RBI</b>  | Ashlee Robinso        | on       | 1        | 3      |
| Ashley Thompson       2       2         Sydney Broderick       1       1 <b>3+ RBI</b> Katie Manuma       2       9         Megan Arnold       1       4         Sydney Broderick       1       1         Megan Arnold       1       4         Sydney Broderick       1       1         McKenzie St. Clair       2       2         Ashley Thompson       2       2 <b>3+ RUNS</b> Carly Duckworth       1       3         Garly Duckworth       1       3       3         McKenzie St. Clair       1       1       1 <b>3+ WALKS</b> Coco Tauali'i       1       1       1 <b>2+ STOLEN BASES</b> Lacey Millettt-Hofstedt       1       12       1       1 <b>5+ STRIKEOUTS</b> Tori Almond       1       38       3       3   | Lauren Bell           |          |          |        |
| Sydney Broderick       1       1         3+ RBI       Image: Standard St |                       |          |          |        |
| 3+ RBI         Katie Manuma       2       9         Megan Arnold       1       4         Sydney Broderick       1       1         McKenzie St. Clair       2       2         Ashley Thompson       2       2         3+ RUNS       2       2         Carly Duckworth       1       3         McKenzie St. Clair       1       1         Ashley Thompson       1       1         3+ WALKS       Coco Tauali'i       1       1         Coco Tauali'i       1       1       1         2+ STOLEN BASES       Lacey Millettt-Hofstedt       1       12         5+ STRIKEOUTS       Tori Almond       1       38         McKenna Bull       3       3  |                       |          |          |        |
| Katie Manuma       2       9         Megan Arnold       1       4         Sydney Broderick       1       1         McKenzie St. Clair       2       2         Ashley Thompson       2       2 <b>3+ RUNS</b> 2       2         Carly Duckworth       1       3         McKenzie St. Clair       1       1         Ashley Thompson       1       1         Ashley Thompson       1       1 <b>3+ WALKS</b> Coco Tauali'i       1       1 <b>2+ STOLEN BASES</b> Lacey Millettt-Hofstedt       1       12 <b>5+ STRIKEOUTS</b> Tori Almond       1       38         McKenna Bull       3       3   | Sydney Broder         | ick      | 1        | 1      |
| Megan Arnold       1       4         Sydney Broderick       1       1         McKenzie St. Clair       2       2         Ashley Thompson       2       2 <b>3+ RUNS</b> 2       2         Carly Duckworth       1       3         McKenzie St. Clair       1       1         Ashley Thompson       1       1         Ashley Thompson       1       1         Ashley Thompson       1       1 <b>3+ WALKS</b> Coco Tauali'i       1       1 <b>2+ STOLEN BASES</b> Lacey Millettt-Hofstedt       1       12 <b>5+ STRIKEOUTS</b> Tori Almond       1       38         McKenna Bull       3       3  | 3+ RBI                |          |          |        |
| Sydney Broderick       1       1         McKenzie St. Clair       2       2         Ashley Thompson       2       2 <b>3+ RUNS</b> 2       2         Carly Duckworth       1       3         McKenzie St. Clair       1       1         Ashley Thompson       1       1         Ashley Thompson       1       1         Ashley Thompson       1       1 <b>3+ WALKS</b> Coco Tauali'i       1       1 <b>2+ STOLEN BASES</b> Lacey Millettt-Hofstedt       1       12 <b>5+ STRIKEOUTS</b> Tori Almond       1       38         McKenna Bull       3       3   | Katie Manuma          |          | 2        | 9      |
| Sydney Broderick       1       1         McKenzie St. Clair       2       2         Ashley Thompson       2       2 <b>3+ RUNS</b> 2       2         Carly Duckworth       1       3         McKenzie St. Clair       1       1         Ashley Thompson       1       1         Ashley Thompson       1       1         Ashley Thompson       1       1 <b>3+ WALKS</b> Coco Tauali'i       1       1 <b>2+ STOLEN BASES</b> Lacey Millettt-Hofstedt       1       12 <b>5+ STRIKEOUTS</b> Tori Almond       1       38         McKenna Bull       3       3   | Megan Arnold          |          | 1        | 4      |
| Ashley Thompson       2       2 <b>3+ RUNS</b> Carly Duckworth       1       3         McKenzie St. Clair       1       1       1         Ashley Thompson       1       1       1 <b>3+ WALKS</b> Coco Tauali'i       1       1 <b>2+ STOLEN BASES</b> Lacey Millettt-Hofstedt       1       12 <b>5+ STRIKEOUTS</b> Tori Almond       1       38         McKenna Bull       3       3   |                       | ick      | 1        | 1      |
| 3+ RUNS         Carly Duckworth       1       3         McKenzie St. Clair       1       1         Ashley Thompson       1       1         3+ WALKS       5       1       1         Coco Tauali'i       1       1       1         2+ STOLEN BASES       1       12       1         5+ STRIKEOUTS       5       5       3         Tori Almond       1       38       3  | McKenzie St. C        | Clair    | 2        | 2      |
| 3+ RUNS         Carly Duckworth       1       3         McKenzie St. Clair       1       1         Ashley Thompson       1       1         3+ WALKS       5       1       1         Coco Tauali'i       1       1       1         2+ STOLEN BASES       1       12       1         5+ STRIKEOUTS       5       5       3         Tori Almond       1       38       3  | Ashley Thomps         | son      | 2        | 2      |
| Carly Duckworth13McKenzie St. Clair11Ashley Thompson11 <b>3+ WALKS</b> 5Coco Tauali'i11 <b>2+ STOLEN BASES</b> 112Lacey Millettt-Hofstedt112 <b>5+ STRIKEOUTS</b> 5Tori Almond138McKenna Bull33  |                       |          |          |        |
| McKenzie St. Clair11Ashley Thompson11 <b>3+ WALKS</b> Coco Tauali'i11 <b>2+ STOLEN BASES</b> Lacey Millettt-Hofstedt112 <b>5+ STRIKEOUTS</b> Tori Almond138McKenna Bull333   |                       | th       | 1        | 3      |
| Ashley Thompson 1 1<br><b>3+ WALKS</b><br>Coco Tauali'i 1 1<br><b>2+ STOLEN BASES</b><br>Lacey Millettt-Hofstedt 1 12<br><b>5+ STRIKEOUTS</b><br>Tori Almond 1 38<br>McKenna Bull 3 3  |                       |          |          |        |
| Coco Tauali'i11 <b>2+ STOLEN BASES</b> Lacey Millettt-Hofstedt112 <b>5+ STRIKEOUTS</b> Tori Almond138McKenna Bull33  |                       |          | 1        | 1      |
| Coco Tauali'i11 <b>2+ STOLEN BASES</b> Lacey Millettt-Hofstedt112 <b>5+ STRIKEOUTS</b> Tori Almond138McKenna Bull33  | 3+ WALKS              |          |          |        |
| Lacey Millettt-Hofstedt 1 12<br><b>5+ STRIKEOUTS</b><br>Tori Almond 1 38<br>McKenna Bull 3 3   | Coco Tauali'i         |          | 1        | 1      |
| 5+ STRIKEOUTS<br>Tori Almond 1 38<br>McKenna Bull 3 3  | 2+ STOLEN B           | ASES     |          |        |
| Tori Almond 1 38<br>McKenna Bull 3 3   | Lacey Millettt-H      | lofstedt | 1        | 12     |
| McKenna Bull 3 3   | 5+ STRIKEOU           | ITS      |          |        |
|  | Tori Almond           |          | 1        | 38     |
| Ashley Thompson 2 2  |                       |          |          |        |
|  | Ashley Thomps         | son      | 2        | 2      |

#### LAST TIME OUT

STANFORD, Calif. – McKenzie St. Clair and Megan Arnold both homered to lead BYU softball to a 6-3 win over NDSU before falling 7-5 in a back-and-forth game against No. 17/22 Stanford on Saturday.

"Our schedule has been relentless this year playing one good team after another," BYU head coach Gordon Eakin said. "We played two great teams today, and we played two excellent games but just couldn't get over the hump. I think we are getting better and going in the right direction. If we keep fighting hard we will be able to get over the hump."

Sydney Broderick had another good day from the plate for BYU (9-13) going 4-for-6 with two runs. Mercedes O'Connor added a 2-for-5 performance with two RBIs. Tori Almond was credited with the win over NDSU (12-7), going 6.1 innings with seven strikeouts.

The home run by Arnold also gave BYU 18 on the season, equaling its home run total from the 2013 season.

BYU heads next to Honolulu to play in the Rainbow Wahine Classic with games beginning Wednesday against James Madison at 1 p.m. HST and No. 2/5 Oregon at 3 p.m. HST.

#### THE LAST TIME BYU ...

| THE LAST TIME BYU                    |  |
|--------------------------------------|--|
| Recorded 10-14 hits in a game        |  |
|                                      |  |
| Recorded 20+ hits in a game          |  |
|                                      | 10 vs. Nevada (02/15/14)                             |
| Scored 15+ runs                      | 15 vs. Utah State (04/13/12)                         |
| Scored 10+ runs in an inning         |  |
| Drew eight or more walks             |  |
| Stole five or more bases             |  |
| Hit five or more homeruns            |  |
|                                      |  |
| Had 3+ players with 3+ hits          | . 4 players with 3 hits vs. Southern Utah (04/24/12) |
| Struck out 15+ batters               |  |
| Defeated a team ranked 11-25         |  |
| Defeated a team ranked 6-10          |  |
|                                      | 6-3 vs. No. 2 Tennessee (02/27/14)                   |
| Lost to a top 5 team                 |  |
| Lost a non-cononference game at home |  |
| Lost a conference game at home       | 3-1 vs. CSU-Bakersfield (04/27/13)                   |
| Won a run-rule game                  |  |
| Lost a run-rule game                 |  |
|                                      |  |
| Lost an extra inning game            | 6-5 (8) vs. Oklahoma State (02/21/14)                |
| Played an error free game            | vs. Washington (02/22/14)                            |
|                                      | at Santa Clara (04/19/13)                            |
| Multiple Double Plays                | 2 vs. Oklahoma State (04/21/14)                      |
| Had back-to-back homeruns Coco       | Tauali'i and Carly Duckworth vs. Seattle (02/13/14)  |
|                                      | Fitu, Atagi, Hudson-Shamo vs. UNLV (05/05/11)        |
| Had 3+ players with 3+ RBIs          | Willard, Toney, Arnold vs. Utah State (04/13/12)     |
| THE LAST TIME A BYU PLAYER           |  |
| Deservelsed five an ensue laite      | E Jaco Etherina, Oal Otata Nauthuislana (00/10/11)   |

| THE EAST HIME A DIV FEATER  |  |
|-----------------------------|--|
| Recorded five or more hits  | 5 Jess Fitu vs. Cal State Northridge (02/19/11)  |
| Recorded 3 or more hits     | 3 Sydney Broderick vs. Portland State (03/07/14) |
| Hit 1.000 (min. 3 AB)       | McKenzie St. Clair vs. East Carolina (02/07/14)  |
| Scored four or more runs    | JC Clayton (02/17/12)                            |
| Batted in five or more runs | 7 Katie Manuma vs. Seattle (02/13/14)            |
| Had a multi-home run game   |  |
| Hit for the cycle           | Never Happened                                   |
| Hit a grand slam            | Katie Manuma vs UC Santa Barbara (02/23/13)      |
| Drew 4+ walks in a game     | 4 Jessica Dugas at Utah Valley (05/02/12)        |
| Stole 3+ bases in a game    | 4 JC Clayton at San Diego (03/23/13)             |
| Had a walk-off home run     | Stacie Toney vs. Utah State (04/14/12)           |
| Had a walk-off hit          | Sydney Broderick vs. Portland State (03/07/14)   |
| THE LAST TIME A BYU PITCHER |  |
|                             |  |

# Struck out 10+ batters Tori Almond at Santa Clara (04/19/13) No walks (min. 4 IP) McKenna Bull vs. Virginia (02/20/14) Threw a no-hitter Tori Almond vs. Saint Mary's (05/04/13) Threw a perfect game Hannah Howell vs. Loyola Marymount (04/13/13)

#### 2014 RECORD WHEN

| Overall  | .9-13  |
|--|--|
| Conference   |  |
| Non-Conference   |  |
| Home   |  |
| Away   | 0-3  |
| Nuetral  | .9-10  |
| Day games  | .8-12  |
| Night games  | 1-1  |
| One Run Games  | 2-4  |
| Two Run Games  | 0-3  |
| Firve or more run games  |  |
| Extra Inning games   |  |
| Shutouts   |  |
| Scoring 0-2 runs   |  |
| Scoring 3-5 runs   |  |
| Scoring 6-9 runs   |  |
| Scoring 10+ runs   |  |
| Opponent scores 0-2 runs   | 3-1  |
| Opponent scores 3-5 runs   |  |
| Opponent scores 6-9 runs   |  |
| Opponent scores 10+ runs   |  |
| BYU scores 1st inning  |  |
| Opponent scores 1st inning   |  |
| BYU scores first   |  |
| Opponent scores first  |  |
| BYU out-hits opponent.   |  |
| Opponent out-hits BYU  |  |
| Equal number of hits   |  |
| BYU hits zero home runs  |  |
|  |  |
|  | 0-2  |
| BYU hits 2+home runs   | 4-1  |
| BYU hits 2+home runs   | 4-1<br>5-8   |
| BYU hits 2+home runs<br>Opponent hits zero home runs<br>Opponent hits one home run   | 4-1<br>5-8<br>4-2  |
| BYU hits 2+home runs<br>Opponent hits zero home runs<br>Opponent hits one home run<br>Opponent hits 2+ home runs   | 4-1<br>5-8<br>4-2<br>0-3   |
| BYU hits 2+home runs.<br>Opponent hits zero home runs.<br>Opponent hits one home run .<br>Opponent hits 2+ home runs.<br>BYU has no errors.  | 4-1<br>5-8<br>4-2<br>0-3<br>4-4  |
| BYU hits 2+home runs.<br>Opponent hits zero home runs.<br>Opponent hits one home run .<br>Opponent hits 2+ home runs.<br>BYU has one error .<br>BYU has one error .  | 4-1<br>5-8<br>4-2<br>0-3<br>4-4<br>2-3   |
| BYU hits 2+home runs.<br>Opponent hits zero home runs.<br>Opponent hits one home run .<br>Opponent hits 2+ home runs .<br>BYU has one error.<br>BYU has one error.<br>BYU has 2+ errors .  | 4-1<br>5-8<br>4-2<br>0-3<br>4-4<br>2-3<br>3-6  |
| BYU hits 2+home runs.<br>Opponent hits zero home runs.<br>Opponent hits one home run .<br>Opponent hits 2+ home runs .<br>BYU has no errors .<br>BYU has one error .<br>BYU has 2+ errors .<br>Opponent has no errors .  | 4-1<br>5-8<br>4-2<br>0-3<br>4-4<br>2-3<br>3-6<br>3-4   |
| BYU hits 2+home runs.<br>Opponent hits zero home runs.<br>Opponent hits one home run<br>Opponent hits 2+ home runs.<br>BYU has no errors.<br>BYU has one error.<br>BYU has 2+ errors.<br>Opponent has no errors.<br>Opponent has one error.  | 4-1<br>5-8<br>4-2<br>0-3<br>4-4<br>2-3<br>3-6<br>3-4<br>3-3  |
| BYU hits 2+home runs.<br>Opponent hits zero home runs.<br>Opponent hits one home run .<br>Opponent hits 2+ home runs .<br>BYU has no errors .<br>BYU has one error .<br>BYU has 2+ errors .<br>Opponent has no errors .<br>Opponent has one error .<br>Opponent has 2+ errors .<br>Opponent has 2+ errors .  | 4-1<br>5-8<br>4-2<br>0-3<br>4-4<br>2-3<br>3-6<br>3-4<br>3-3<br>3-6   |
| BYU hits 2+home runs.         Opponent hits zero home runs.         Opponent hits one home run .         Opponent hits 2+ home runs.         BYU has no errors .         BYU has one error .         BYU has one error .         BYU has no errors .         Opponent has 1 errors .         Opponent has 2 errors .         Opponent has 1 errors .         Opponent has 2 errors .         Opponent has 1 errors .         Opponent has 2 errors .         Opponent has 1 errors .         Opponent has 2 errors .         BY errors .<  | 4-1<br>5-8<br>4-2<br>0-3<br>4-4<br>2-3<br>3-6<br>3-6<br>3-6<br>3-6<br>1-1  |
| BYU hits 2+home runs.         Opponent hits zero home runs.         Opponent hits one home run .         Opponent hits 2+ home runs.         BYU has one errors.         BYU has one error .         BYU has one error .         BYU has 2+ errors.         Opponent has no errors.         Opponent has one error .         Opponent has one error .         Opponent has 2+ errors.         Opponent has 2+ errors.         Opponent has 2+ errors.         BYU leads after fifth inning .         BYU leads after fifth inning .  | 4-1<br>5-8<br>4-2<br>0-3<br>4-4<br>2-3<br>3-6<br>3-6<br>3-3<br>3-6<br>1-1<br>6-3   |
| BYU hits 2+home runs.         Opponent hits zero home runs.         Opponent hits one home run .         Opponent hits 2+ home runs.         BYU has one errors.         BYU has one error .         BYU has 2+ errors.         Opponent has no errors.         Opponent has one error.         Opponent has one error.         Opponent has one error.         Opponent has one error.         Opponent has a errors.         Opponent has a errors.         BYU lacds after fifth inning .         BYU trails after fifth inning .   | 4-1<br>5-8<br>4-2<br>0-3<br>4-4<br>2-3<br>3-6<br>3-4<br>3-3<br>3-6<br>1-1<br>6-3<br>0-7  |
| BYU hits 2+home runs.         Opponent hits zero home runs.         Opponent hits one home run .         Opponent hits 2+ home runs.         BYU has one errors.         BYU has one error .         BYU has 2+ errors.         Opponent has no errors.         Opponent has one error.         Opponent has one error.         Opponent has one error.         Opponent has 2+ errors.         Game tied after fifth inning .         BYU leads after fifth inning .         BYU trails after fifth inning .         Game tied after sixth inning .   | 4-1<br>5-8<br>4-2<br>0-3<br>4-4<br>2-3<br>3-6<br>3-4<br>3-3<br>3-6<br>1-1<br>6-3<br>0-7<br>1-1   |
| BYU hits 2+home runs.         Opponent hits zero home runs.         Opponent hits one home runs.         Opponent hits 2+ home runs.         BYU has no errors.         BYU has one error.         BYU has one errors.         Opponent has no errors.         Opponent has no errors.         Opponent has one error.         Opponent has one error.         Opponent has 2+ errors.         Game tied after fifth inning .         BYU trails after fifth inning .         BYU trails after fifth inning .         BYU leads after sixth inning .         BYU leads after sixth inning .  | 4-1<br>5-8<br>4-2<br>0-3<br>4-4<br>2-3<br>3-6<br>3-4<br>3-3<br>3-6<br>1-1<br>6-3<br>0-7<br>1-1<br>4-1  |
| BYU hits 2+home runs.         Opponent hits zero home runs.         Opponent hits one home runs.         Opponent hits 2+ home runs.         BYU has no errors.         BYU has one error .         BYU has one errors.         Opponent has no errors.         Opponent has no errors.         Opponent has no errors.         Opponent has one error.         Opponent has 2+ errors.         Game tied after fifth inning .         BYU trails after fifth inning .         BYU trails after sixth inning .         BYU leads after sixth inning .         BYU leads after sixth inning .   | 4-1<br>5-8<br>4-2<br>0-3<br>4-4<br>2-3<br>3-6<br>3-4<br>3-3<br>3-6<br>1-1<br>6-3<br>0-7<br>1-1<br>4-1<br>4-1<br>1-9  |
| BYU hits 2+home runs.         Opponent hits zero home runs.         Opponent hits one home runs.         Opponent hits 2+ home runs.         BYU has no errors.         BYU has one error .         BYU has one errors.         Opponent has no errors.         Opponent has no errors.         Opponent has no errors.         Opponent has no errors.         Opponent has 2+ errors.         Game tied after fifth inning .         BYU trails after fifth inning .         BYU trails after sixth inning .         BYU trails after sixth inning .         BYU leads after sixth inning .         BYU trails after sixth inning .         BYU trails after sixth inning .  | $\begin{array}{c} 4 - 1 \\ 5 - 8 \\ 4 - 2 \\ 0 - 3 \\ 4 - 4 \\ 2 - 3 \\ 3 - 6 \\ 3 - 6 \\ 3 - 4 \\ 3 - 6 \\ 3 - 4 \\ 3 - 6 \\ 1 - 1 \\ 6 - 3 \\ 0 - 7 \\ 1 - 1 \\ 4 - 1 \\ 1 - 9 \\ 2 - 2 \end{array}$   |
| BYU hits 2+home runs.         Opponent hits zero home runs.         Opponent hits one home runs.         Opponent hits 2+ home runs.         BYU has no errors.         BYU has one error .         BYU has one errors.         Opponent has no errors.         Opponent has no errors.         Opponent has no errors.         Opponent has one error.         Opponent has 2+ errors.         Game tied after fifth inning .         BYU trails after fifth inning .         BYU trails after sixth inning .         BYU leads after sixth inning .         BYU leads after sixth inning .   | 4-1<br>5-8<br>4-2<br>.0-3<br>4-4<br>.2-3<br>3-6<br>3-4<br>3-3<br>3-3<br>1-1<br>6-3<br>0-7<br>1-1<br>4-1<br>4-1<br>4-1<br>2-2<br>.7-10  |
| BYU hits 2+home runs.         Opponent hits zero home runs.         Opponent hits one home run .         Opponent hits 2+ home runs.         BYU has one errors.         BYU has one error .         BYU has one error .         BYU has one error .         Opponent has no errors.         Opponent has one error .         Opponent has one error .         Opponent has 2+ errors .         Game tied after fifth inning .         BYU trails after fifth inning .         BYU leads after sixth inning .         BYU leads after sixth inning .         BYU leads in fifth inning .         In February .         In March .  | $\begin{array}{c}4-1\\5-8\\4-2\\0-3\\4-4\\2-3\\3-6\\3-4\\3-3\\3-6\\1-1\\6-3\\0-7\\1-1\\4-1\\4-1\\1-9\\2-2\\7-10\\2-3\end{array}$   |
| BYU hits 2+home runs.         Opponent hits zero home runs.         Opponent hits one home run .         Opponent hits 2+ home runs.         BYU has one errors.         BYU has one error .         BYU has one error .         BYU has one error .         Opponent has no errors.         Opponent has one error .         Opponent has one error .         Opponent has 2+ errors.         Opponent has 2+ errors.         Game tied after fifth inning .         BYU leads after fifth inning .         BYU leads after sixth inning .         BYU trails after sixth | 4-1<br>5-8<br>4-2<br>0-3<br>2-3<br>3-4<br>3-3<br>3-6<br>1-1<br>6-3<br>0-7<br>1-1<br>4-1<br>4-1<br>2-2<br>2-3<br>2-3<br>2-3   |
| BYU hits 2+home runs.         Opponent hits zero home runs.         Opponent hits one home run .         Opponent hits 2+ home runs.         BYU has one errors.         BYU has one error .         BYU has 2+ errors.         Opponent has no errors.         Opponent has one error.         Opponent has one error.         Opponent has one error.         Opponent has 2+ errors.         Game tied after fifth inning .         BYU trails after fifth inning .         BYU trails after sixth inning .         BYU leads atter sixth inning .         BYU leads after sixth inning .         In February .         In March.         In April .  | 4-1<br>5-8<br>4-2<br>3-6<br>3-4<br>3-3<br>3-6<br>3-4<br>3-3<br>3-6<br>1-1<br>6-3<br>0-7<br>1-1<br>4-1<br>4-1<br>4-1<br>4-1<br>4-1<br>4-1<br>4-1<br>4-1<br>4-1<br>4-1<br>4-1<br>4-1<br>4-1<br>4-1<br>4-2<br>4-2<br>4-2<br>4-2<br>4-2<br>4-2<br>4-2<br>4-4<br>4-4<br>4-4<br>4-4<br>4-4<br>4-4<br>4-4<br>4-4<br>4-4<br>4-4<br>4-4<br>4-4<br>4-4<br>4-4<br>4-4<br>4-4<br>4-4<br>4-4<br>4-4<br>4-4<br>4-4<br>4-4<br>4-4<br>4-4<br>4-4<br>4-4<br>4-4<br>4-4<br>4-4<br>4-4<br>4-4<br>4-4<br>4-4<br>4-4<br>4-4<br>4-4<br>4-4<br>4-4<br>4-4<br>4-4<br>4-4<br>4-4<br>4-4<br>4-4<br>4-4<br>4-4<br>4-1<br>4-1<br>4-1<br>4-1<br>4-1<br>4-1<br>4-1<br>4-1<br>4-1<br>4-1<br>4-1<br>4-1<br>4-1<br>4-1<br>4-1<br>4-1<br>4-1<br>4-1<br>4-1<br>4-1<br>4-1<br>4-1<br>4-1<br>4-1<br>4-1<br>4-1<br>4-1<br>4-1<br>4-1<br>4-1<br>4-1<br>4-1<br>4-1<br>4-1<br>4-1<br>4-1<br>4-1<br>4-1<br>4-1<br>4-1<br>4-1<br>4-1<br>4-1<br>4-1<br>4-1<br>4-1<br>4-1<br>4-1<br>4-1<br>4-1<br>4-1<br>4-1<br>4-1<br>4-1<br>4-1<br>4-1<br>4-1<br>4-1<br>4-1<br>4-1<br>4-1<br>4-1<br>4-1<br>4-1<br>4-1<br>4-1<br>4-1<br>4-1<br>4-1<br>4-1<br>4-1<br>4-1<br>4-1<br>4-1<br>4-1<br>4-1<br>4-1<br>4-1<br>4-1<br>4-1<br>4-1<br>4-1<br>4-1<br>4-1<br>4-1<br>4-1<br>4-1<br>4-1<br>4-1<br>4-1<br>4-1<br>4-1<br>4-1<br>4-1<br>4-1<br>4-1<br>4-1<br>4-1<br>4-1<br>4-1<br>4-1<br>4-1<br>4-1<br>4-1<br>4-1<br>4-1<br>4-1<br>4-1<br>4-1<br>4-1<br>4-1<br>4-1<br>4-1<br>4-1<br>4-1<br>4-1<br>4-1<br>4-1<br>4-1<br>4-1<br>4-1<br>4-1<br>4-1<br>4-1<br>4-1<br>4-1<br>4-1<br>4-1<br>4-1<br>4-1<br>4-1<br>4-1<br>4-1<br>4-1<br>4-1<br>4-1<br>4-1<br>4-1<br>4-1<br>4-1<br>4-1<br>4-1<br>4-1<br>4-1<br>4-1<br>4-1<br>4-1<br>4-1<br>4-1<br>4-1<br>4-1<br>4-1<br>4-1<br>4-1<br>4-1<br>4-1<br>4-1<br>4-1<br>4-1<br>4-1<br>4-1<br>4-1<br>4-1<br>4-1<br>4-1<br>4-1<br>4-1<br>4-1<br>4-1<br>4-1<br>4-1<br>4-1<br>4-1<br>4-1<br>4-1<br>4-1<br>4-1<br>4-1<br>4-1<br>4-1<br>4-1<br>4-1<br>4-1<br>4-1<br>4-1<br>4-1<br>4-1<br>4-1<br>4-1<br>4-1<br>4-1<br>4-1<br>4-1<br>4-1<br>4-1<br>4-1<br>4-1<br>4-1<br>4-1<br>4-1<br>4-1<br>4-1<br>4-1<br>4-1<br>4-1<br>4-1<br>4-1<br>4-1<br>4-1<br>4-1<br>4-1<br>   |
| BYU hits 2+home runs.         Opponent hits zero home runs.         Opponent hits zero home runs.         Opponent hits 2+ home runs.         BYU has no errors.         BYU has one error.         BYU has one errors.         Opponent has 2+ errors.         Opponent has one error.         Opponent has one error.         Opponent has one error.         Opponent has 2+ errors.         Game tied after fifth inning.         BYU trails after fifth inning.         BYU trails after sixth inning.         In April.         In May.  | $\begin{array}{c}4-1\\5-8\\4-2\\0-3\\4-4\\2-3\\3-6\\3-4\\3-6\\3-6\\3-6\\1-1\\6-3\\3-6\\1-1\\4-1\\$  |
| BYU hits 2+home runs.         Opponent hits zero home runs.         Opponent hits one home runs.         Opponent hits 2+ home runs.         BYU has no errors.         BYU has one error.         BYU has one errors.         BYU has one errors.         Opponent has no errors.         Opponent has no errors.         Opponent has one error.         Opponent has 2+ errors.         Game tied after fifth inning .         BYU trails after fifth inning .         BYU trails after fifth inning .         BYU trails after sixth inning .         In April .         In May .         On Tuesday .   | $\begin{array}{c} .4.1\\5-8\\ .4-2\\ .0-3\\4-4\\ .2-3\\ .3-6\\ .3-4\\ .3-3\\ .3-6\\ .3-4\\ .3-3\\ .3-6\\ .3-4\\ .3-3\\ .3-6\\ .3-4\\ .3-3\\ .3-6\\ .3-4\\ .3-4\\ .3-6\\ .3-$        |
| BYU hits 2+home runs.<br>Opponent hits zero home runs.<br>Opponent hits one home run .<br>Opponent hits 2+ home runs .<br>BYU has no errors .<br>BYU has one error .<br>BYU has one error .<br>Opponent has no errors .<br>Opponent has one error .<br>Opponent has one error .<br>Opponent has 2+ errors .<br>Game tied after fifth inning .<br>BYU trails after fifth inning .<br>BYU trails after sixth inning .<br>In February .<br>In March .<br>In April .<br>In May .<br>On Tuesday .<br>On Wednesday.  | $\begin{array}{c} .4.1\\5.8\\ .4.2\\ .0.3\\ .4.4\\ .2.3\\ .3.6\\ .3.4\\ .3.3\\ .3.6\\ .3.4\\ .3.3\\ .3.6\\ .3.4\\ .3.3\\ .3.6\\ .3.4\\ .3.3\\ .3.6\\ .3.4\\ .3.3\\ .3.6\\ .3.4$     |
| BYU hits 2+home runs.<br>Opponent hits zero home runs.<br>Opponent hits zero home run .<br>Opponent hits 2+ home runs .<br>BYU has no errors .<br>BYU has one error .<br>BYU has one error .<br>Opponent has no errors .<br>Opponent has one error .<br>Opponent has 2+ errors .<br>Game tied after fifth inning .<br>BYU leads after fifth inning .<br>BYU leads after fifth inning .<br>BYU leads after sixth inning .<br>In February .<br>In March.<br>In April .<br>In May .<br>On Tuesday .<br>On Thursday.   | $\begin{array}{c} .4.1\\ .5.8\\ .4.2\\ .0.3\\ .4.4\\ .2.3\\ .3.6\\ .3.4\\ .3.3\\ .3.6\\ .3.4\\ .3.3\\ .3.6\\ .3.4\\ .3.3\\ .3.6\\ .3.4\\ .3.3\\ .3.6\\ .3.4\\$ |
| BYU hits 2+home runs.         Opponent hits zero home runs.         Opponent hits one home runs.         Opponent hits 2+ home runs.         BYU has no errors.         BYU has one error.         BYU has one errors.         BYU has one errors.         Opponent has no errors.         Opponent has one error.         Opponent has one error.         Opponent has one error.         Opponent has 2+ errors.         Game tied after fifth inning.         BYU trails after fifth inning.         BYU trails after fifth inning.         BYU trails after sixth inning.         BYU trails after sixth inning.         Game ends in fifth inning.         Game ends in fifth inning.         In April.         In Mary.         On Tuesday.         On Friday.         On Saturday.         On Saturday.         No Saturday.         Steft-handed starter.  | $\begin{array}{c} .4.1\\5-8\\4-2\\4-4\\2-3\\3-6\\3-4\\3-6\\3-6\\3-3\\3-6\\3$   |
| BYU hits 2+home runs.         Opponent hits zero home runs.         Opponent hits zero home runs.         Opponent hits 2+ home runs.         BYU has no errors.         BYU has one error.         BYU has one errors.         Opponent has 2+ errors.         Opponent has one error.         Opponent has one error.         Opponent has one error.         Opponent has one error.         Opponent has 2+ errors.         Game tied after fifth inning.         BYU trails after fifth inning.         BYU trails after sixth inning.         In April.         In March.         In April.         In May.         On Tuesday.         On Thursday.         On Thursday.         On Saturday.  | $\begin{array}{c} .4.1\\5-8\\4-2\\4-4\\2-3\\3-6\\3-4\\3-6\\3-6\\3-3\\3-6\\3$   |

#### TEAM GAME HIGHS

| At Bats            |
|--------------------|
| Runs scored        |
| Hits               |
| RBIs               |
| Doubles            |
| Home runs          |
| Stolen bases       |
| Walks              |
| Total Bases        |
| DPs turned         |
| Innings pitched8.0 |
| Strikeouts         |
| Hits allowed       |
|                    |
|                    |

#### IN THE RECORD BOOKS

Lacey Millett-Hofsted is now the all-time steals leader at BYU with 48 for her career. She now has five steals on the year. Last year she amassed a single season school record 25 stolen bases in 26 attempts.

Pitcher Tori Almond is fourth in career wins (44), career strikeouts (406) and career shutouts (10). With 17 more strikeouts this tournament, she will pass up Christina Gwyn Trice for third all time. She is BYU's career leader in lowest opponent batting average allowed at .206 ahead of Paige Affleck (.211). Almond also pitched the first no-hitter of her career on May 4, 2013. This marked the 15th no-hitter in BYU history.



Millet-Hofstedt rounds second (Photo by BYU photo)

#### YOUTH MOVEMENT



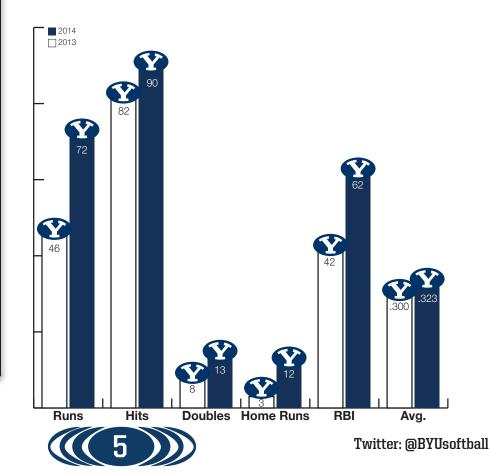
BYU's top five hitters are underclassmen. Redshirt freshman Ashley Thompson leads the team witha .367 average and 17 RBIs. Freshman Sydney Broderick is hitting .350 with eight RBIs. Freshman McKenzie St. Clair lis hitting .323 with team-high four home runs and 16 RBIs. Freshman Lauren Bell is fifth on the team with a .305 batting average.

Sophmore Gordy Bravo returned to action and is currently hitting .345 which is good for third on the team. She has been slowed by a pulled hamstring seeing action in half of BYU's 22 games.

The freshmen class of 2014 (Photo by Jaren Wilkey)

#### LAST YEAR VS. THIS YEAR

BYU's offense is off to a fast start this year with some added firepower. Through the first 10 games of the season the Cougars have produced 26 more runs on eight more hits. A big difference has come through the long ball with BYU hitting nine more home runs through the first 10 games and only six less than the entire 2013 season. While the offense has been potent, BYU has started with the same 4-6 record against similar competition.



#### TEAM NOTES



|                  |     | 0101011 | Outourt |
|------------------|-----|---------|---------|
| Loyola Marymount | 0-0 | 13-8    | W7      |
| Saint Mary's     | 0-0 | 11-12   | W4      |
| San Diego        | 0-0 | 8-10    | W4      |
| BYU              | 0-0 | 9-13    | L1      |
| Pacific          | 0-0 | 7-11    | W1      |
| Santa Clara      | 0-0 | 3-14    | L2      |

#### 2014 WCC PLAYERS OF THE WEEK

Week 1 McKenzie St. Clair, BYU Week 2 Katie Manuma, BYU Week 3 Taylor Petty, Pacific Week 4 Katie Manuma, BYU Week 5 Mary Grabowski, San Diego Week 6 Week 7 Week 8 Week 9 Week 10 Week 11 Week 12 Week 13 2014 WCC PITCHERS OF THE WEEK Week 1 Jenny Lahitte, San Diego Week 2 Sarah Lira, Saint Mary's Week 3 Sydney Gouveia, Loyola Marymount Week 4 Sydney Gouveia, Loyola Marymount Week 5 Sydney Gouveia, Loyola Marymount Week 6 Week 7 Week 8 Week 9 Week 10 Week 11 Week 12 Week 13

### STAT RANKINGS (as of 03/09/14)

| CATEGORY          | STAT  | RANK | PER GAME | NCAA RANK | CATEGORY          | TOP BYU PLAYER         | ACTUAL | WCC RANK |
|-------------------|-------|------|----------|-----------|-------------------|------------------------|--------|----------|
| Batting Avg.      | .282  | 2nd  | -        | 105th     | Batting Avg.      | McKenzie St. Clair     | .500   | 2nd      |
|                   |       |      |          |           |                   | Coco Tauali'i          | .345   | 4th      |
| Slugging Pct.     | .441  | 1st  | -        | 98th      | Slugging Pct.     | Coco Tauali'i          | .862   | 1st      |
| On Base Pct.      | .291  | 1st  | -        | -         | On Base Pct.      | McKenzie St. Clair     | .576   | 2nd      |
|                   |       |      |          |           |                   | Coco Tauali'i          | .500   | 3rd      |
| Runs Scored       | 91    | 1st  | 5.23     | 72nd      | Runs Scored       | (5 tied with 11)       | 11     | 1st      |
| Hits              | 118   | 1st  | -        | -         | Hits              | Ashley Thompson        | 17     | T-1st    |
| RBI               | 78    | 1st  | -        | -         | RBI               | Ashley Thompson        | 16     | 1st      |
| Doubles           | 18    | 3rd  | 1.18     | 120th     | Doubles           | (2 tied with 4)        | 4      | T-2nd    |
| Triples           | 1     | 6th  | 0.05     | 235th     | Triples           | McKenzie St. Clair     | 1      | T-1st    |
| Home Runs         | 13    | 1st  | 0.82     | 70th      | Home Runs         | Coco Tauali'i          | 4      | 1st      |
| Total Bases       | 177   | 1st  | -        | -         | Total Bases       | Coco Tauali'i          | 25     | 1st      |
| Stolen Bases      | 15-20 | 3rd  | 0.68     | 189th     | Stolen Bases      | Lacey Millett-Hofstedt | 2      | T-2nd    |
| ERA               | 4.88  | 4th  | -        | 214th     | ERA               | Ashley Thompson        | 4.88   | 5th      |
| Opp. Batting Avg. | .307  | 4th  | -        | -         | Opp. Batting Avg. | Ashley Thompson        | .248   | 3rd      |
| Innings Pltched   | 92.0  | 2nd  | -        | -         | Innings Pitched   | Ashley Thompson        | 28.2   | 3rd      |
| Strikeouts        | 74    | 1st  | -        | -         | Strikeouts        | McKenna Bull           | 27     | 1st      |
| Wins              | 6     | 1st  | -        | -         | Wins              | Thompson/Manuma        | 2      | T-2nd    |
| Saves             | -     | -    | -        | -         | Saves             | -                      | -      | -        |
| Hits Allowed      | 122   | 6th  | -        | -         | Hits Allowed      | Ashley Thompson        | 30     | 12th     |
| Runs Allowed      | 99    | 6th  | -        | -         |                   |                        |        |          |
| Earned Allowed    | 76    | 6th  | -        | -         | Earned Allowed    | Ashley Thompson        | 20     | 12th     |
| Walks Allowed     | 83    | 6th  | -        | -         |                   |                        |        |          |
| Fielding Pct.     | .952  | 5th  |          |           |                   |                        |        |          |
| Double Plays      | 4     | 3rd  | 0.23     | 158th     |                   |                        |        |          |

#### WCC PLAYER/PITCHER OF THE WEEK

SAN BRUNO, Calif. -- The West Coast Conference has named its Softball Pitcher and Player of the Week for March 10, 2014.

WEST COAST CONFERENCE PITCHER OF THE WEEK SYDNEY GOUVEIA, SO., RHP, LOYOLA MARYMOUNT Sophomore RHP Sydney Gouveia continued her hot streak in the pitching circle, going 4-0 with an 0.54

ERA and 50 strikeouts in 26 innings of work. She recorded double digit strikeouts in her three compete games, giving her nine such outings on the year.

WEST COAST CONFERENCE PLAYER OF THE WEEK

MARY GRABOWSKI, SO., C, SAN DIEGO

Sophomore catcher Mary Grabowski helped San Diego go 4-1 in Highlander Classic at UC Riverside. Grabowski went 4-7 with 4 RBI in doubleheader against Utah State and UC Riverside (March 8). She hit the game-winning RBI sacrifice fly in extra innings to lift the Toreros over Idaho State (March 9). Grabowski drove in at least one RBI in all of the Toreros four wins

#### PRESEASON POLLS

PROVO, Utah – West Coast Conference coaches selected BYU as the favorite to win the conference's first softball regular-season championship and selected three Cougars to the preseason all-conference team.

"As a program we feel honored to be selected as the preseason conference champions," BYU head coach Gordon Eakin said. "There are a number of excellent teams in the WCC that are worthy of that same selection, and we will do our best to live up to the high expectations this season."

Last year the Cougars won the Pacific Coast Softball Conference in a tight contest that went down to the last week of conference play. BYU has won five straight conference championships and has a 40-9 record against WCC opponents. This will be the fourth different conference the Cougars have played in over the last four years.



| BYU SOFTBALL              |        |     |      |     | ALPHABETICAL ROSTER AND ROSTER BREAKDOWNS |
|---------------------------|--------|-----|------|-----|---|
| No.Name                   | Pos.   | B/T | Ht.  | Yr. | Hometown (Previous School)                |
| 8 Tori Almond             | Р      |     | 6-1  | Sr. | South Jordan, Utah (Bingham HS)           |
| 12 Megan Arnold           | C, 1B  |     | 5-8  | Jr. | Yorba Linda, Calif. (Esperanza HS)        |
| 9 Lauren Bell             | INF    |     | 5-9  | Fr  | Murray, Utah (Murray HS)                  |
| 2 Gordy Bravo             | OF, 2B |     | 5-2  | So. | Corona, Calif. (Eleanor Roosevelt HS)     |
| 34 Sydney Broderick       | C, OF  |     | 5-4  | Fr. | Ashburn, Va. (Stone Bridge HS)            |
| 5 McKenna Bull            | Р      |     | 5-10 | Fr. | Ogden, Utah (Weber HS)                    |
| 27 Brittany Call          | OF     |     | 5-2  | Fr. | Mission Viejo, Calif. (HS)                |
| 3 Carly Duckworth         | OF, P  |     | 5-7  | Sr. | Highland, Utah (Olympus HS)               |
| 24 Jenna Goar             | 1B     |     | 5-9  | Sr. | Littleton, Colo. (Heritage HS)            |
| 10 Karli Lehr             | INF    |     | 5-5  | Fr. | Las Vegas, Nev. (Arbor View HS)           |
| <u>31 Katie Manuma</u>    | 1B, P  |     | 5-8  | Sr. | Ewa Beach, Hawai'i (James Campbell HS)    |
| 1 Lacey Millettt-Hofstedt | OF     |     | 5-6  | Jr. | Folsom, Calif. (Folsom HS)                |
| 0 Mercedes O'Connor       | С      |     | 5-5  | Fr. | Huntington Beach, Calif. (Edison HS)      |
| 4 Ashlee Robinson         | INF    |     | 5-6  | Sr. | Vail, Ariz. (University of Arizona)       |
| 13 McKenzie St. Clair     | OF     |     | 5-5  | Fr. | Peoria, Ariz. (Sunrise Mountain HS)       |
| 25 Coco Tauali'i          | C, 2B  |     | 5-4  | So. | Torrance, Calif. (Torrance HS)            |
| 33 Ashley Thompson        | P, INF |     | 6-2  | Fr. | Connell, Wash. (Connell HS)               |

Head Coach: Gordon Eakin (12th year) Assistant Coach: Pete Meredith (1st year) Assistant Coach: Kristin "House" Morrison (1st year) Volunteer Coach: Student Coach: JC Clayton (1st year)

Athletic Trainer: Chris Linde (15th year) Student Trainer: Student Trainer: Strength and Conditioning: Alexandra Stadnik (1st year)

#### SENIORS (5)

Tori Almond Ashlee Robinson Carly Duckworth Jenna Goar Katie Manuma

#### **JUNIORS (2)**

Megan Arnold Lacey Millettt-Hofstedt

#### SOPHMORES (2)

Gordy Bravo Coco Tauali'i

#### **FRESHMEN (8)**

Mercedes O'Connor McKenzie St. Clair Brittany Call Lauren Bell Sydney Broderick McKenna Bull Karli Lehr Ashley Thompson

#### MARRIED PLAYERS (3)

Ashlee Robinson Jenna Goar Lacey Millettt-Hofstedt

# PITCHERS (3)

Tori Almond McKenna Bull Ashley Thompson

#### CATCHERS (4)

Megan Arnold Jenna Goar Coco Tauali'i Sydney Broderick

#### **INFIELDERS (7)**

Ashlee Robinson Jenna Goar Katie Manuma Madisen Robb Coco Tauali'i Lauren Bell Ashley Thompson

#### **OUTFIELDERS (5)**

Gordy Bravo Carly Duckworth Lacey Millettt-Hofstedtt McKenzie St. Clair Sydney Broderick

#### ARIZONA (2)

Ashlee Robinson McKenzie St. Clair

#### CALIFORNIA (6)

Megan Arnold Gordy Bravo Lacey Millettt-Hofstedt Mercedes O'Connor Coco Tauali'i Brittany Call

### COLORADO (1)

Jenna Goar

HAWAI'I (1) Katie Manuma

NEVADA (1) Karli Lehr

#### UTAH (4)

Tori Almond Carly Duckworth McKenna Bull Lauren Bell

VIRGINIA (1) Sydney Broderick

WASHINTON (1) Ashley Thompson



|            | tting                   |  | ••••                             |                           |                            |
|------------|-------------------------|--|----------------------------------|---------------------------|----------------------------|
|            | Name                    | Runs   | Hits                             | RBI<br>1. NDOLL Observe   | Total Bases                |
| )          | Mercedes O'Connor       | Season: 1 vs. SUU                                  | 1, NDSU, Stanford                | 1, NDSU, Stanford         | 1, NDSU, Stanford          |
|            |                         | Career: 1 vs. SUU ('14)                            | 1, NDSU, Stanford                | 1, NDSU, Stanford         | 1, NDSU, Stanford          |
|            | Lacey Millettt-Hofstedt | Season: 2 vs. Stanford                             | 2 vs. Minnesota                  |                           | 2 vs. Minnesota            |
|            |                         | Career: 3 vs. Saint Mary's ('13)                   | 3 vs. Nevada, Hawai'i, SMC ('13) | 1 six times               | 3 vs. Nevada, Hawai'i,     |
|            |                         |  |                                  |                           | SMC ('13)                  |
|            | Gordy Bravo             | Season: 1, five times                              | 2, four times                    | 1 vs. Virginia            | 3 vs. Portland State       |
|            |                         | Career: 2, 11 times                                | 4 vs. Idaho State                | 3, four times             | 5 vs. LMU                  |
|            |                         |  |                                  |                           |                            |
| 5          | Carly Duckworth         | Season: 3 vs. ECU                                  | 2 vs. SUU, Seattle               | 2, 3 times                | 5 vs. SUU, Seattle         |
|            |                         | Career: 4 vs. Colorado St. ('11)                   | 3 vs. UC Davis ('12)             | 3, five times             | 6 vs. Colorado St. ('11)   |
|            | Ashlas Dahissas         |  | 0 - N                            | O a Na ada                | Que Ne este                |
|            | Ashlee Robinson         | Season: 2 vs. Nevada                               | 3 vs. Nevada                     | 2 vs. Nevada              | 6 vs. Nevada               |
|            |                         | Career: 2 vs. Charlotte, SUU ('12)<br>Nevada ('14) | 3 vs. Nevada ('12), vs. UVU      | 4 vs. UMKC ('12)<br>('13) | 7 vs. Nevada ('12)         |
|            | Lauren Bell             | Season: 2, 3 times                                 | 3 vs. Nevada                     | 2 vs. Viginia             | 3 vs. Nevada               |
|            |                         | Career: 2 vs. ECU, Nevada ('14)                    | 3 vs. Nevada ('14)               | 1 vs. SUU ('14)           | 1 vs. SUU, vs. ECU ('14)   |
|            |                         |  |                                  |                           | . 10. 000, 10. 200 ( 14    |
| 0          | Karli Lehr              | Season:  |                                  |                           |                            |
|            |                         | Career:  |                                  |                           |                            |
|            |                         |  |                                  |                           |                            |
| 2          | Megan Arnold            | Season: 1, five times                              | 2 vs. SUU                        | 3 vs. SUU                 | 5 vs. SUU                  |
|            |                         | Career: 2 vs. SUU ('13)                            | 2, four times                    | 4 vs. UMKC ('12)          | 5 vs. Utah State ('12),    |
|            |                         |  |                                  |                           | vs. SUU ('14)              |
| 3          | McKenzie St. Clair      | Season: 3 vs. ECU                                  | 3 vs. ECU                        | 3 vs. ECU, NDSU           | 5 vs. Nevada               |
|            |                         | Career: 3 vs. ECU ('14)                            | 3 vs. ECU ('14)                  | 3 vs. ECU, NDSU ('14)     | 5 vs. Nevada ('14)         |
| 4          | Jenna Goar              | Season:  | 2 vs. Minnesota                  |                           | 2 vs. Minnesota            |
|            |                         | Career: 2 vs. UMKC ('12), Maine                    | 2 vs. Seattle ('11), Memphis     | 3 vs. Memphis ('12)       | 4 vs. Oregon St. ('12),    |
|            |                         | (13)   | ('12), Minnesota ('14)           | 0 V0. Momphio ( 12)       | Maine, Saint Mary's ('13'  |
| 5          | Coco Tauali'i           | Season: 2, 3 times                                 | 2, 3 times                       | 2, 3 times                | 8 vs. Seattle              |
|            |                         | Career: 2, four times                              | 4 vs. SUU ('13)                  | 5 vs. LMU ('13)           | 8 vs. Seattle ('14)        |
|            |                         |  |                                  |                           |                            |
| 1          | Katie Manuma            | Season: 2 vs. ECU                                  | 4 vs. Seattle                    | 7 vs. Seattle             | 10 vs. Seattle             |
|            |                         | Career: 3 vs. Marist ('13)                         | 4 vs Saint Mary's ('13),         | 7 vs. Seattle             | 10 vs. Seattle ('14)       |
|            |                         |  | Seattle ('14)                    |                           |                            |
| 3          | Ashley Thompson         | Season: 3 vs.Seattle                               | 3 vs. Nevada                     | 4 vs. Nevada              | 3, 3 times                 |
|            |                         | Career: 3 vs.Seattle ('14)                         | 3 vs. Nevada ('14)               | 4 vs. Nevada ('14)        | 3, 3 times                 |
| 4          | Sydney Broderick        | Season: 2 vs. Virginia                             | 3 vs. Portland State             | 3 vs. ECU                 | 5 vs. Portland State       |
| - <b>T</b> | Cyancy Drodenok         | Career: 2 vs. Virginia                             | 3 vs. Portland State             | 3 vs. ECU ('14)           | 5 vs. Portland State ('14' |
|            |                         |  |                                  |                           |                            |
|            | itching                 |  |                                  |                           |                            |
|            | Name                    | Innings  | Strikeouts                       | No-Hitters                | Perfect Games              |
| э.         | Carly Duckworth         | Season:  |                                  |                           | i eneor dames              |
|            | - <u>,</u>              | Career: 7.0 vs. Providence ('13)                   | 7 vs. Providence ('13)           |                           |                            |
|            |                         | · · · /  | 、 /                              |                           |                            |
|            | McKenna Bull            | Season: 7.0 vs. Weber St.                          | 7 vs. Weber St.                  |                           |                            |
|            |                         | Career: 7.0 vs. Weber St. ('14)                    | 7 vs. Weber St. ('14)            |                           |                            |
|            | T 1 AL                  |  |                                  |                           |                            |
|            | Tori Almond             | Season: 7.0 vs. San Diego St.                      | 8 vs. San Diego St.              | - OL March ((10)          |                            |
|            |                         | Career: 8.0 vs. UVU ('12)                          | 13 vs. Seattle ('13)             | vs. St. Mary's ('13)      |                            |
| 1          | Katie Manuma            | Season: 2.0, twice                                 | 2 vs. Seattle                    |                           |                            |
| 1          |                         | Career: 5.1 vs. Maine ('13)                        | 5 vs. UVU ('13)                  |                           |                            |
|            |                         |  |                                  |                           |                            |
| 3          | Ashley Thompson         | Season: 6.0 vs. ECU                                | 7 vs. ECU, Portland St.          |                           |                            |
|            | - ,                     | Career: 6.0 vs. ECU ('14)                          | 7 vs. ECU, Portland St. ('14)    |                           |                            |



#### GORDON EAKIN

#### Eakin at a Glance

-Record of 449-200 (.691) in his 12th year as head coach

-Former USA National Team hitting coach

-Guided BYU to five Mountain West Conference championships (2005, 2007, 2009, 2010, 2011) while never finishing lower than third in the conference

-Led BYU to the WAC tournament championship in 2012 and the 2013 PCSC championship

-Three-time MWC Coach of the Year (2009, 2010, 2011) and PCSC Coach of the Year (2013)

-Led BYU to first-ever NCAA Super Regional appearance in 2010 and nine-straight NCAA tournament appearances overall

-Coached 12 All-Americans

-Coached 9 conference players of the year, 4 conference freshmen of the year and 2 MWC Pitchers of the Year

-Coached 21 All-Region performers, 31allconference performers

-Guided BYU to top-ten national finishes in slugging percentage six times, home runs per game six times, batting average four times and scoring four times

-Coached two players who would go on to play professionally, including MWC Player of the Year Angeline Quiocho who finished first in the nation in home runs per game and RBI per game in 2010





#### BYU head coach Gordon Eakin

Eakin is entering his 12th season as the Cougars' head coach and his 14th season at BYU overall.

Eakin was named head coach in July 2002 after working as an assistant coach since the softball program's inception in 2000. Since that time he has led the Cougars to five Mountain West Conference championships, one Western Athletic Conference tournament championship and eight NCAA tournament appearances.

As MWC Coach of the Year three-straight years (2009, 2010, 2011) he has coached eleven All-Americans, seven MWC Players of the Year, one WAC Player of the Year, three MWC Freshmen of the Year and two MWC Pitchers of the Year during his tenure.

In 2010, Eaking guided the Cougars to 46 wins, the most in school history, as BYU advanced to the NCAA Super Regionals for the first time ever with wins over East Carolina and host Texas before ending its season at national runner-up Arizona. The Cougars finished second in the country in batting average, seventh in scoring and ninth in slugging percentage as a team last season.

Known as one of the best hitting coaches in the country, Eakin has helped BYU finish in the top-ten nationally six times in slugging percentage, six times in home runs per game, four times in batting average and four times in scoring.

In addition to his duties at BYU, Eakin has also been an assistant coach and the hitting coach for the USA National Team since 2009. In the summer of 2010, Eakin helped guide the National Team to a 17-2 record as USA won the World Championship in Venezuela, the World Cup in Oklahoma and the Japan Cup championship in Sendai, Japan.

Before entering the coaching ranks, Eakin was a successful baseball and softball player. After playing collegiate baseball at the University of Utah, Eakin signed with the Oakland Athletics organization where he played for three years.

Eakin went on to join the United States All-Star team, playing in three U.S. Olympic sports festivals in 1986, 1993 and 1994, winning bronze, silver and gold, respectively. While on the team, Eakin was honored on the ISC All-World First Team and was an ASA All-American. He would later go on to play shortstop on the internationally ranked Larry H. Miller Toyota Fast Pitch team, eventually earning induction into the Utah Fast Pitch Hall of Fame in 1998.

Eakin is a native of Holladay, Utah, and graduated from Granite High. He currently resides in Sandy, Utah, and is married to Barbi. They are the parents of three children (Alicia, Ryan & Parker) and have five grandsons.

| Coaching           | g Statistics           |               |                   |              |
|--------------------|------------------------|---------------|-------------------|--------------|
| Year               | Overall                | Con. Record   | Conference Finish | NCAA Result  |
| 2003               | 36-17                  | 10-7          | 3rd/MWC           | -            |
| 2004               | 34-18                  | 11-8          | 3rd/MWC           | -            |
| 2005               | 45-14                  | 16-2          | 1st/MWC           | 1-2          |
| 2006               | 43-22                  | 15-5          | 2nd/MWC           | 1-2          |
| 2007               | 43-20                  | 16-4          | 1st /MWC          | 2-2          |
| 2008               | 44-20                  | 14-6          | 2nd/MWC           | 1-2          |
| 2009               | 40-18                  | 12-2          | 1st/MWC           | 2-2          |
| 2010               | 46-13                  | 12-3          | 1st/MWC           | 3-2          |
| 2011               | 40-18                  | 11-2          | 1st/MWC           | 2-2          |
| 2012               | 45-15                  | 15-4          | 1st/WAC           | 2-2          |
| 2013               | 33-25                  | 19-5          | 1st/PCSC          | 0-2          |
| TOTAL<br>(11 Seasc | 449-200 (.671)<br>ons) | 151-48 (.759) | -                 | 13-18 (.419) |





#### Tori Almond • 6-1 • Senior • Pitcher • South Jordan, UT

#### 2014 Highlights

- Struck out seven batters against North Dakota State. - Retired all three batters she faced to get the save against No. 2 Tennessee

Season Highs Innings: 7.0 vs. Seattle, Hawai'i Strikeouts: 13 vs. Seattle

Career Highs Innings: 8.0 @ Utah Valley (5/2/12) Strikeouts: 13 vs. Seattle (2/8/13)

| TORI    | ALN  | NON   | D-LA   | ST :  | 5 G/ | AME: | s   |     |    |     |    |    |    |    |    |        |    |     |     |       |   |       |    |      |
|---------|------|-------|--------|-------|------|------|-----|-----|----|-----|----|----|----|----|----|--------|----|-----|-----|-------|---|-------|----|------|
| Date    |      | Op    | oponer | nt    | GS   | IP   | Н   | R   | ER | BB  | SO | 2B | 3B | HR | W  | 'P   I | BK | HBP | IBB | Score | W | L     | SV | ERA  |
| Mar 06, | 2014 | ST    | ANFOF  | RD    | *    | 5.0  | 9   | 5   | 3  | 3   | 5  | 2  | 1  | 0  | 1  |        | 0  | 0   | 0   | 3-5   | 0 | 1     | 0  | 4.20 |
| Mar 07, | 2014 | PORTL | LAND S | STATE |      | 2.2  | 2   | 2   | 2  | 0   | 1  | 1  | 0  | 0  | 0  | )      | 0  | 0   | 0   | 4-3   | 1 | 1     | 0  | 4.57 |
| Mar 07, | 2014 |       | NDSU   |       |      | 3.2  | 1   | 0   | 0  | 2   | 5  | 1  | 0  | 0  | 1  |        | 0  | 0   | 0   | 0-4   | 1 | 1     | 0  | 3.09 |
| Mar 08, | 2014 |       | NDSU   |       | *    | 6.1  | 7   | 3   | 2  | 6   | 7  | 2  | 0  | 1  | 1  |        | 0  | 1   | 1   | 6-3   | 2 | 1     | 0  | 2.77 |
| Mar 08, | 2014 | ST    | ANFOF  | RD    |      | 0.1  | 0   | 0   | 0  | 1   | 1  | 0  | 0  | 0  | 1  |        | 0  | 0   | 0   | 5-7   | 2 | 1     | 0  | 2.72 |
| Totals  |      |       |        |       | 2    | 18.0 | 19  | 10  | 7  | 12  | 19 | 6  | 1  | 1  | 4  | 1      | 0  | 1   | 1   | 18-22 | 2 | 1     | 0  | 2.72 |
| ALM     | OND  | CAF   | REEF   | R ST  | ATS  | i.   |     |     |    |     |    |    |    |    |    |        |    |     |     |       |   |       |    |      |
| Year    | ERA  | W     | L      | App   | GS   | CG   | SHO | CBO | SV | IP  |    | H  | R  | ER | BB | SO     | 2B | 3B  | HF  | R BF  | E | 3/AVG |    |      |
| 2011    | 3.13 | 10    | 4      | 23    | 16   | 4    | 4   | 4   | 0  | 85. | 0  | 77 | 42 | 38 | 51 | 96     | 8  | 1   | 6   | 382   | 2 | .238  |    |      |
| 2012    | 2.00 | 20    | 4      | 36    | 23   | 11   | 4   | 1   | 0  | 139 | .2 | 98 | 54 | 40 | 85 | 154    | 16 | 0   | 9   | 597   | 7 | .195  |    |      |
| 2013    | 2.88 | 12    | 8      | 33    | 27   | 7    | 2   | 4   | 0  | 129 | .0 | 89 | 71 | 53 | 75 | 128    | 16 | 2   | 12  | 2 552 | 2 | .196  |    |      |





2.42 2 2 7 3

2 58

2014

TOTAL

#### Megan Arnold • 5-8 • Junior • Catcher, 3B • Yorba Linda, CA

121

.252

210

1

28 1652

#### 2014 Highlights

379.2 290 179

0 0

9 1

10

1

1

-Hit her first home run of the season against North Dakota State to help BYU to a 6-3 victory.

26.0 26 12 9 15 28 7 1

140 226 406

47

Season Highs Runs: 2 vs. SUU Hits: 2 vs. Colorado State, SUU Doubles: 1 vs. Boise St., SUU Triples: Home Runs: 1 vs. No. 11 LSU, vs. Utah RBI: 3 vs. SUU Walks: 2 vs. Nevada

#12

#### Career Highs

Runs: 2 vs. SUU Hits: 2, three times Doubles: 1, four times Triples: Home Runs: 1, three times RBI: 4 vs. UKMC (3/27/12) Walks: 2 vs. Utah St. ('12), Nevada ('13) Stolen Bases:



| MEGAN /      | ARNOLD-LAS     | T 5 | GA№ | IES |   |     |    |    |    |    |     |    |    |     |     |    |     |   |      |
|--------------|----------------|-----|-----|-----|---|-----|----|----|----|----|-----|----|----|-----|-----|----|-----|---|------|
| Date         | Opponent       | GS  | AB  | R   | Н | RBI | 2B | 3B | HR | BB | IBB | SB | CS | HBP | SAC | SF | GDP | Κ | Avg  |
| Feb 27, 2014 | TENNESSEE      | *   | 3   | 0   | 0 | 0   | 0  | 0  | 0  | 0  | 0   | 0  | 0  | 0   | 0   | 0  | 0   | 1 | .000 |
| Mar 07, 2014 | PORTLAND STATE |     | 0   | 0   | 0 | 1   | 0  | 0  | 0  | 0  | 0   | 0  | 0  | 0   | 0   | 1  | 0   | 0 | .000 |
| Mar 07, 2014 | NDSU           | *   | 3   | 0   | 2 | 0   | 0  | 0  | 0  | 0  | 0   | 0  | 0  | 0   | 0   | 0  | 0   | 0 | .667 |
| Mar 08, 2014 | NDSU           | *   | 3   | 1   | 1 | 1   | 0  | 0  | 1  | 0  | 0   | 0  | 0  | 0   | 0   | 0  | 0   | 1 | .333 |
| Mar 08, 2014 | STANFORD       | *   | 1   | 0   | 0 | 0   | 0  | 0  | 0  | 1  | 0   | 0  | 0  | 0   | 0   | 0  | 0   | 0 | .000 |
| Totals       |                | 4   | 10  | 1   | 3 | 2   | 0  | 0  | 1  | 1  | 0   | 0  | 0  | 0   | 0   | 1  | 0   | 2 | .300 |

|       |       |     |     |     | _   |    | _  | _  |    |     |    |      |    |     | _  |     |      | _  |    |    |     |
|-------|-------|-----|-----|-----|-----|----|----|----|----|-----|----|------|----|-----|----|-----|------|----|----|----|-----|
| ARN   | OLD ( | CAR | EER | ST  | ATS |    |    |    |    |     |    |      |    |     |    |     |      |    |    |    |     |
| Year  | Avg   | GP  | GS  | AB  | R   | Н  | 2B | 3B | HR | RBI | TB | SLG% | BB | HBP | SO | GDP | 0B%  | SF | SH | SB | ATT |
| 2012  | .196  | 30  | 8   | 46  | 3   | 9  | 2  | 0  | 2  | 10  | 17 | .370 | 4  | 0   | 15 | 0   | .260 | 0  | 0  | 0  | 0   |
| 2013  | .228  | 33  | 14  | 57  | 6   | 13 | 2  | 0  | 2  | 8   | 21 | .368 | 6  | 0   | 13 | 0   | .297 | 1  | 5  | 0  | 0   |
| 2014  | .294  | 14  | 11  | 34  | 5   | 10 | 0  | 0  | 3  | 8   | 19 | .559 | 1  | 0   | 8  | 0   | .306 | 1  | 0  | 0  | 1   |
|       |       |     |     |     |     |    |    |    |    |     |    |      |    |     |    |     |      |    |    |    |     |
| TOTAL | .234  | 77  | 33  | 137 | 14  | 32 | 4  | 0  | 7  | 26  | 57 | .416 | 11 | 0   | 36 | 0   | .287 | 2  | 5  | 0  | 1   |



Twitter: @BYUsoftball

# **#8**

Season Highs

Career Highs Runs: Hits: Doubles: Triples: Home Runs: RBI: Walks:

Triples: Home Runs: RBI: Walks:



#### Lauren Bell • 5-9 • Freshman • Infield • Murray, UT

#### 2014 Highlights

Runs: -Had a hit in every game of the Mary Nutter Classic and Hits: ended with a .556 batting average and three doubles. Doubles: #14



| LAUREN       | <b>BELL-LAST 5</b> | GA | MES | 5 |   |     |    |    |    |    |     |    |    |     |     |    |     |   |      |
|--------------|--------------------|----|-----|---|---|-----|----|----|----|----|-----|----|----|-----|-----|----|-----|---|------|
| Date         | Opponent           | GS | AB  | R | Н | RBI | 2B | 3B | HR | BB | IBB | SB | CS | HBP | SAC | SF | GDP | Κ | Avg  |
| Feb 27, 2014 | TENNESSEE          | *  | 4   | 1 | 0 | 0   | 0  | 0  | 0  | 0  | 0   | 0  | 0  | 0   | 0   | 0  | 0   | 0 | .000 |
| Feb 27, 2014 | SAN DIEGO STATE    | *  | 3   | 0 | 0 | 0   | 0  | 0  | 0  | 1  | 0   | 0  | 0  | 0   | 0   | 0  | 0   | 2 | .000 |
| Mar 06, 2014 | STANFORD           | *  | 2   | 1 | 0 | 0   | 0  | 0  | 0  | 2  | 0   | 0  | 0  | 0   | 0   | 0  | 0   | 1 | .000 |
| Mar 07, 2014 | PORTLAND STATE     | *  | 4   | 0 | 2 | 0   | 0  | 0  | 0  | 0  | 0   | 0  | 0  | 0   | 0   | 0  | 0   | 0 | .500 |
| Mar 07, 2014 | NDSU               | *  | 2   | 0 | 0 | 0   | 0  | 0  | 0  | 1  | 0   | 0  | 0  | 0   | 0   | 0  | 0   | 0 | .000 |
| Totals       |                    | 5  | 15  | 2 | 2 | 0   | 0  | 0  | 0  | 4  | 0   | 0  | 0  | 0   | 0   | 0  | 0   | 3 | .133 |

| BELI  | CAR  | EEF | R ST | ATS | ;  |    |    |    |    |     |    |      |    |     |    |     |      |    |    |    |     |
|-------|------|-----|------|-----|----|----|----|----|----|-----|----|------|----|-----|----|-----|------|----|----|----|-----|
| Year  | Avg  | GP  | GS   | AB  | R  | Н  | 2B | 3B | HR | RBI | TB | SLG% | BB | HBP | SO | GDP | 0B%  | SF | SH | SB | ATT |
| 2014  | .305 | 19  | 18   | 59  | 12 | 18 | 3  | 0  | 0  | 4   | 21 | .356 | 7  | 1   | 13 | 0   | .388 | 0  | 0  | 1  | 2   |
|       |      |     |      |     |    |    |    |    |    |     |    |      |    |     |    |     |      |    |    |    |     |
|       |      |     |      |     |    |    |    |    |    |     |    |      |    |     |    |     |      |    |    |    |     |
|       |      |     |      |     |    |    |    |    |    |     |    |      |    |     |    |     |      |    |    |    |     |
| TOTAL | .305 | 19  | 18   | 59  | 12 | 18 | 3  | 0  | 0  | 4   | 21 | .356 | 7  | 1   | 13 | 0   | .388 | 0  | 0  | 1  | 2   |





#### Gordy Bravo • 5-2 • Sophomore • Outfield, 2B • Corona, CA

CS HBP SAC SF GDP K Avg

0 0 0 0 0

0

0

0 .250

0

.000

333

#### 2014 Highlights

-Returned from a hamstring injury in the Stanford Louisville Slugger Classic and hit .312.

Season Highs Runs: 2 , 10 times Hits: 4 vs. Idaho State Doubles: 2 vs. Houston Triples: 1 vs. USD Home Runs: 1 vs. Utah Valley, LMU (gm. 4) RBI: 3 vs. Marist, LMU (gm. 4) Walks: 2 vs. LMU (gm. 3)

**#2** 

#### Career Highs

Runs: 2, 10 times Hits: 4 vs. Idaho State ('13) Doubles: 2 vs. Houston Triples: 1 vs. USD Home Runs: 1 vs. Utah Valley, LMU (gm. 4) RBI: 3 vs. Marist , 3 vs. LMU (gm. 4) ('13) Walks: 2 vs. LMU (gm. 3)



#### GORDY BRAVO-LAST 5 GAMES Date GS AB R H RBI 2B 3B HR BB IBB SB Opponent Mar 06, 2014 STANFORD 4 1 Mar 07, 2014 PORTLAND STATE 3 1 Mar 07, 2014 NDSU \* 2 0 Mar 08, 2014 NDSU 0 3

Stanford

Mar 08 2014

| Totals |       |     |       |     | 5  | 16 | 3  | 5  | 0  | 1   | 0   | 0 2  | 1  | 0   | 0  | 0   | 0    | 0  | 0 0 | ) .31 | 12  |
|--------|-------|-----|-------|-----|----|----|----|----|----|-----|-----|------|----|-----|----|-----|------|----|-----|-------|-----|
| BRA    | VO CA | ARE | ER \$ | STA | тs |    |    |    |    |     |     |      |    |     |    |     |      | •  |     |       |     |
| Year   | Avg   | GP  | GS    | AB  | R  | Н  | 2B | 3B | HR | RBI | TB  | SLG% | BB | HBP | SO | GDP | 0B%  | SF | SH  | SB    | ATT |
| 2013   | .389  | 56  | 56    | 180 | 35 | 70 | 10 | 2  | 2  | 43  | 90  | .500 | 14 | 3   | 18 | 0   | .435 | 3  | 12  | 9     | 11  |
| 2014   | .345  | 11  | 11    | 29  | 5  | 10 | 1  | 0  | 0  | 1   | 11  | .379 | 4  | 1   | 2  | 0   | .441 | 0  | 1   | 0     | 0   |
|        |       |     |       |     |    |    |    |    |    |     |     |      |    |     |    |     |      |    |     |       |     |
|        |       |     |       |     |    |    |    |    |    |     |     |      |    |     |    |     |      |    |     |       |     |
| TOTAL  | .383  | 67  | 67    | 209 | 40 | 80 | 11 | 2  | 2  | 44  | 101 | .483 | 18 | 4   | 20 | 0   | .436 | 3  | 13  | 9     | 11  |

0 0

0 0 0 0

0

0

0 1 0 0 0

2 0 0 0 0 0 0 0 0 0 0 0 0 1.000

2 0 1 0 0 1 1 0 0 0 0 0 0 0 .000

0 0

0 0 0 0 0 0 0 0

4

1 1



0

0

0 0 0

0 0



# Sydney Broderick • 5-4 • Freshman • Catcher, OF • Ashburn, VA #16

#### 2014 Highlights

-Went a perfect 3-for-3 against Portland State and had the game-winning sacrifice fly in the bottom of the eighth inning.

-Caught two runners stealing in the same Portland State game.

| Se  | ason Highs  |
|-----|-------------|
| Ru  | ns:         |
| Hit | s:          |
| Do  | ubles:      |
| Tri | ples:       |
| Ho  | me Runs:    |
| RB  | il:         |
| Wa  | ilks:       |
|     |             |
| Ca  | reer Highs  |
| Ru  | ns:         |
| Hit | s:          |
| Do  | ubles:      |
| Tri | ples:       |
| Ho  | me Runs:    |
| RB  | il:         |
| Wa  | ilks:       |
| Sto | olen Bases: |
|     |             |

|              | BRODERICK-     |    |    |   |   |     |    |    |    |    |     |    |    |     |     |    |     |   |       |
|--------------|----------------|----|----|---|---|-----|----|----|----|----|-----|----|----|-----|-----|----|-----|---|-------|
| Date         | Opponent       | GS | AB | R | Н | RBI | 2B | 3B | HR | BB | IBB | SB | CS | HBP | SAC | SF | GDP | Κ | Avg   |
| Mar 06, 2014 | STANFORD       | *  | 3  | 0 | 1 | 0   | 0  | 0  | 0  | 1  | 0   | 0  | 0  | 0   | 0   | 0  | 0   | 0 | .333  |
| Mar 07, 2014 | PORTLAND STATE | *  | 3  | 0 | 3 | 2   | 2  | 0  | 0  | 0  | 0   | 0  | 0  | 0   | 0   | 1  | 0   | 0 | 1.000 |
| Mar 07, 2014 | NDSU           | *  | 3  | 0 | 0 | 0   | 0  | 0  | 0  | 0  | 0   | 0  | 0  | 0   | 0   | 0  | 0   | 2 | .000  |
| Mar 08, 2014 | NDSU           | *  | 3  | 1 | 2 | 0   | 1  | 0  | 0  | 0  | 0   | 1  | 0  | 0   | 0   | 0  | 0   | 0 | .667  |
| Mar 08, 2014 | STANFORD       | *  | 3  | 1 | 2 | 0   | 0  | 0  | 0  | 0  | 0   | 0  | 0  | 0   | 0   | 0  | 0   | 0 | .667  |
| Totals       |                | 5  | 15 | 2 | 8 | 2   | 3  | 0  | 0  | 1  | 0   | 1  | 0  | 0   | 0   | 1  | 0   | 2 | .533  |

| BRO   | DERIO | CK ( | CAR | EER | ST. | ATS |    |    |    |     |    |      |    |     |    |     |      |    |    |    |     |
|-------|-------|------|-----|-----|-----|-----|----|----|----|-----|----|------|----|-----|----|-----|------|----|----|----|-----|
| Year  | Avg   | GP   | GS  | AB  | R   | Н   | 2B | 3B | HR | RBI | TB | SLG% | BB | HBP | SO | GDP | 0B%  | SF | SH | SB | ATT |
| 2014  | .350  | 22   | 22  | 60  | 10  | 21  | 3  | 0  | 0  | 8   | 24 | .400 | 10 | 1   | 5  | 0   | .432 | 3  | 0  | 1  | 1   |
|       |       |      |     |     |     |     |    |    |    |     |    |      |    |     |    |     |      |    |    |    |     |
|       |       |      |     |     |     |     |    |    |    |     |    |      |    |     |    |     |      |    |    |    |     |
|       |       |      |     |     |     |     |    |    |    |     |    |      |    |     |    |     |      |    |    |    |     |
| TOTAL | .350  | 22   | 22  | 60  | 10  | 21  | 3  | 0  | 0  | 8   | 24 | .400 | 10 | 1   | 5  | 0   | .432 | 3  | 0  | 1  | 1   |



**#9** 



#### McKenna Bull • 5-10 • Freshman • Pitcher • Ogden, UT

#### 2014 Highlights

-Pitched three scoreless innings against No. 2 Tennessee.

Season Highs Innings: Strikeouts:

Career Highs Innings: Strikeouts:

#### MCKENNA BULL-LAST 5 GAMES

| Date         | Opponent       | GS | IP   | Н  | R | ER | BB | SO | 2B | 3B | HR | WP | BK | HBP | IBB | Score | W | L | SV | ERA  |
|--------------|----------------|----|------|----|---|----|----|----|----|----|----|----|----|-----|-----|-------|---|---|----|------|
| Feb 27, 2014 | TENNESSEE      |    | 3.0  | 0  | 0 | 0  | 0  | 0  | 0  | 0  | 0  | 0  | 0  | 0   | 0   | 6-3   | 0 | 0 | 1  | 0.00 |
| Mar 06, 2014 | STANFORD       |    | 1.0  | 0  | 0 | 0  | 0  | 0  | 0  | 0  | 0  | 0  | 0  | 1   | 0   | 3-5   | 0 | 0 | 0  | 0.00 |
| Mar 07, 2014 | PORTLAND STATE | *  | 5.1  | 6  | 1 | 1  | 1  | 4  | 2  | 0  | 0  | 0  | 0  | 0   | 0   | 4-3   | 0 | 0 | 0  | 0.76 |
| Mar 08, 2014 | NDSU           |    | 0.2  | 0  | 0 | 0  | 0  | 2  | 0  | 0  | 0  | 0  | 0  | 0   | 0   | 6-3   | 0 | 0 | 1  | 0.70 |
| Mar 08, 2014 | STANFORD       | *  | 5.2  | 11 | 7 | 4  | 3  | 4  | 2  | 1  | 0  | 0  | 0  | 0   | 0   | 5-7   | 0 | 1 | 1  | 2.30 |
| Totals       |                | 2  | 15.2 | 17 | 8 | 5  | 4  | 10 | 4  | 1  | 0  | 0  | 0  | 1   | 0   | 18-18 | 0 | 1 | 1  | 2.30 |

| BULI  | CAR  | EEF | RST | ATS | ;  |    |     |     |    |      |    |    |    |    |    |    |    |    |     |       |
|-------|------|-----|-----|-----|----|----|-----|-----|----|------|----|----|----|----|----|----|----|----|-----|-------|
| Year  | ERA  | W   | L   | App | GS | CG | SHO | CBO | SV | IP   | Н  | R  | ER | BB | SO | 2B | 3B | HR | BF  | B/AVG |
| 2014  | 5.04 | 2   | 6   | 17  | 12 | 3  | 1   | 0   | 1  | 58.1 | 77 | 55 | 42 | 49 | 56 | 12 | 1  | 7  | 306 | .313  |
|       |      |     |     |     |    |    |     |     |    |      |    |    |    |    |    |    |    |    |     |       |
|       |      |     |     |     |    |    |     |     |    |      |    |    |    |    |    |    |    |    |     |       |
|       |      |     |     |     |    |    |     |     |    |      |    |    |    |    |    |    |    |    |     |       |
| TOTAL | 5.04 | 2   | 6   | 17  | 12 | 3  | 1   | 0   | 1  | 58.1 | 77 | 55 | 42 | 49 | 56 | 12 | 1  | 7  | 306 | .313  |





#27

| A |  |
|---|--|
|   |  |
|   |  |
|   |  |
|   |  |
|   |  |

# Brittany Call • 5-2 • Freshman • Outfield • Mission Viejo, CA

#### 2014 Highlights

-Has made appearances in four games this season. -Drew a walk in her first career plate appearance agaisnt North Dakota State.

| Season Highs |
|--------------|
| Runs:        |
| Hits:        |
| Doubles:     |
| Triples:     |
| Home Runs:   |
| RBI:         |
| Walks:       |
|              |
| Career Highs |
| Runs:        |
| Hits:        |
| Doubles:     |
| Triples:     |
| Home Runs:   |
| RBI:         |
| Walks:       |
|              |
|              |

| Date         | Opponent | GS | AB | R | Н | RBI | 2B | 3B | HR | BB | IBB | SB | CS | HBP | SAC | SF | GDP | Κ | Avg   |
|--------------|----------|----|----|---|---|-----|----|----|----|----|-----|----|----|-----|-----|----|-----|---|-------|
| Mar 07, 2014 | NDSU     |    | 0  | 0 | 0 | 0   | 0  | 0  | 0  | 1  | 0   | 0  | 0  | 0   | 0   | 0  | 0   | 0 | 1.000 |
|              |          |    |    |   |   |     |    |    |    |    |     |    |    |     |     |    |     |   |       |
|              |          |    |    |   |   |     |    |    |    |    |     |    |    |     |     |    |     |   |       |
|              |          |    |    |   |   |     |    |    |    |    |     |    |    |     |     |    |     |   |       |
|              |          |    |    |   |   |     |    |    |    |    |     |    |    |     |     |    |     |   |       |
| Totals       |          | 0  | 0  | 0 | 0 | 0   | 0  | 0  | 0  | 1  | 0   | 0  | 0  | 0   | 0   | 0  | 0   | 0 | .500  |

| CALI  |      | (EEF | 181 | AIS | 5 |   |    |    |    |     |    |      |    |     |    |     |       |    |    |    |     |
|-------|------|------|-----|-----|---|---|----|----|----|-----|----|------|----|-----|----|-----|-------|----|----|----|-----|
| Year  | Avg  | GP   | GS  | AB  | R | Н | 2B | 3B | HR | RBI | TB | SLG% | BB | HBP | SO | GDP | 0B%   | SF | SH | SB | ATT |
| 2014  | .000 | 4    | 0   | 0   | 0 | 0 | 0  | 0  | 0  | 0   | 0  | .000 | 1  | 0   | 0  | 0   | 1.000 | 0  | 0  | 0  | 0   |
|       |      |      |     |     |   |   |    |    |    |     |    |      |    |     |    |     |       |    |    |    |     |
|       |      |      |     |     |   |   |    |    |    |     |    |      |    |     |    |     |       |    |    |    |     |
|       |      |      |     |     |   |   |    |    |    |     |    |      |    |     |    |     |       |    |    |    |     |
| TOTAL | .000 | 4    | 0   | 0   | 0 | 0 | 0  | 0  | 0  | 0   | 0  | .000 | 1  | 0   | 0  | 0   | 1.000 | 0  | 0  | 0  | 0   |

2014 Highlights





#### Carly Duckworth • 5-7 • Senior • Outfield • Salt Lake City, UT

-Homered in three of the first six games of the season.

# #3

Season Highs Runs: 2, four times Hits: 2, five times Doubles: 1, four times Triples: 1 vs. Maine, Santa Clara Home Runs: RBI: 2 vs. Fresno State, USD, Santa Clara Walks: 2 vs. Nevada

#### Career Highs

Runs: 4 at Colorado St. (5/5/11) Hits: 3 vs. UC Davis (3/16/12) Doubles: 2 vs. LIU Brooklyn (2/25/12) Triples: 1 vs. Maine, Santa Clara ('13) Home Runs: 1, nine times RBI: 3, six times Walks: 2, four times



#### CARLY DUCKWORTH-LAST 5 GAMES Date Opponent GS AB R H RBI 2B 3B HR BB IBB SB Feb 27, 2014 SAN DIEGO STATE \* 3 0 Mar 06, 2014 STANFORD 3 0 0 Mar 07, 2014 NDSU 2 0 Mar 08, 2014 NDSU 2 0 Mar 08, 2014 STANFORD 3 0 Tota 13

### DUCKWORTH CAREER STATS

| Year  | Avg  | GP  | GS  | AB  | R  | Н  | 2B | 3B | HR | RBI | TB  | SLG% | BB | HBP | SO | GDP | 0B%  | SF | SH | SB | ATT |
|-------|------|-----|-----|-----|----|----|----|----|----|-----|-----|------|----|-----|----|-----|------|----|----|----|-----|
| 2011  | .281 | 45  | 36  | 96  | 26 | 27 | 6  | 0  | 7  | 22  | 54  | .563 | 12 | 5   | 22 | 0   | .389 | 0  | 2  | 3  | 5   |
| 2012  | .267 | 43  | 26  | 75  | 23 | 20 | 3  | 0  | 3  | 17  | 32  | .427 | 13 | 3   | 26 | 0   | .391 | 1  | 2  | 3  | 3   |
| 2013  | .259 | 55  | 49  | 143 | 33 | 37 | 4  | 2  | 0  | 18  | 45  | .315 | 17 | 7   | 23 | 0   | .365 | 0  | 12 | 12 | 13  |
| 2014  | .250 | 22  | 19  | 56  | 12 | 14 | 1  | 0  | 3  | 10  | 24  | .429 | 5  | 5   | 12 | 0   | .358 | 1  | 1  | 3  | 3   |
| TOTAL | .265 | 165 | 130 | 370 | 94 | 98 | 14 | 2  | 13 | 67  | 155 | .419 | 47 | 20  | 83 | 0   | .376 | 2  | 17 | 21 | 24  |

0 0 0 0

0

0

0 0

0

0

0

0 0

0 0

0 0

0

0 0 0 0 0 0 0 0 1 0 0 0 0 .500

1

1

0 0 0 0 0 0 0 1 0 1 0 0 0 0

1 0 0 0 0 0 0 0 0

0 3 0



CS | HBP | SAC

0

0 2 0 0 0

0 0 0 0

0 0 0

0 0 0 0

SF GDP Κ Avg

> 0 1 .000

> > 0 .333

0 0 0 .333

.000

.230

#### PLAYER PROFILES



JENNA GOAR-LAST 5 GAMES

Feb 7, 2014 EAST CAROLINA

**GOAR CAREER STATS** 

.375 .375 

.179 

.261

.143 

TOTAL .231

Opponent

MINNESOTA

FORDHAM

TENNESSEE

NDSU

48 15 69 10

Date

Totals

Year

Feb 15, 2014

Feb 21, 2014

Feb 27, 2014

Mar 07, 2014

GS

\*

Avg GP GS AB R H 2B 3B HR

93 28 130 17 30 5

AB R

.000

.000

.333 

Н RBI

#### Jenna Goar • 5-9 • Junior • 1B • Littleton, CO

#24

**#10** 

2014 Highlights

-Went 2-for-4 against No. 22 Minnesota.

Season Highs Runs: 2 vs. Maine Hits: 1, 17 times Doubles: 1 vs. Louisiana Monroe, CSUB Triples: Home Runs: 1 vs. Maine RBI: 2 vs. Idaho State, LIU Brooklyn Walks: 1, five times

Career Highs Runs: 2 vs. UMKC ('12), Maine ('13) Hits: 2, two times Doubles: 1, five times Triples: Home Runs: 1 vs. Oregon St. ('12), Maine ('13) RBI: 3 vs. Memphis (2/17/12) Walks: 1, seven times





#### Karli Lehr • 5-5 • Freshman • Infield • Las Vegas, NV

#### 2014 Highlights

2B 3B

0 0

RBI

.333 

> .315

HR BB IBB

SB

TB SLG% BB HBP SO GDP OB% SF

3 17 0

CS HBP SAC

0 0

.195

.366 

.143

.306 

0 0 0 0 0 0 0 0

.500 

7 0

SF GDP Κ Avg

0 0

.000

.000

.182

SH

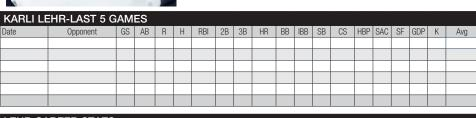
.500

SB ATT

-Injured her knee in the fall season and will redshirt after off-season surgery.

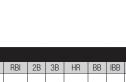
Hits: Doubles: Triples: Home Runs: RBI: Walks: Career Highs Runs: Hits: Doubles: Triples: Home Runs: RBI: Walks:

Season Highs Runs:



| LEH  | К САН | (EEI | RSI | AIS | 5 |   |    |    |    |     |    |      |    |     |    |     |     |    |    |    |     |
|------|-------|------|-----|-----|---|---|----|----|----|-----|----|------|----|-----|----|-----|-----|----|----|----|-----|
| Year | Avg   | GP   | GS  | AB  | R | Н | 2B | 3B | HR | RBI | TB | SLG% | BB | HBP | SO | GDP | 0B% | SF | SH | SB | ATT |
|      |       |      |     |     |   |   |    |    |    |     |    |      |    |     |    |     |     |    |    |    |     |
|      |       |      |     |     |   |   |    |    |    |     |    |      |    |     |    |     |     |    |    |    |     |
|      |       |      |     |     |   |   |    |    |    |     |    |      |    |     |    |     |     |    |    |    |     |
|      |       |      |     |     |   |   |    |    |    |     |    |      |    |     |    |     |     |    |    |    |     |
|      |       |      |     |     |   |   |    |    |    |     |    |      |    |     |    |     |     |    |    |    |     |









**KATIE MANUMA-LAST 5 GAMES** 

Opponent

STANFORD

NDSU

NDSU

STANFORD

58 53 158 24 50

MANUMA CAREER STATS

Mar 07, 2014 PORTLAND STATE

Date

Totals

Year

Date

Totals

Year

Feb 22, 2014

Feb 27, 2014

Feb 27, 2014

Mar 08, 2014

Avg

Mar 06, 2014

Mar 07, 2014

Mar 08, 2014

Mar 08, 2014

.240 

.316

#### Katie Manuma • 5-8 • Junior • 1B, 3B • Ewa Beach, HI

CS | HBP | SAC | SF | GDP |

.421 

.423 

.314 

.394 

0 0

0 0

0 0 0 0 0 0 0 0 0 0

67 8 63 1

.329 

0 0 

#### 2014 Highlights

RBI 2B 3B HR BB IBB SB

0 0

26 0

20 1

.360

-Named WCC Player of the Week twice in the first four weeks.

-Had a career high four hits and seven RBIs against Seattle in the Easton Desert Classic.

# #31

Season Highs Runs: 3 vs. Marist Hits: 2, six times Doubles: 1, eight times Triples: Home Runs: 1, five times RBI: 4 vs. UC Santa Barbara Walks: 3 vs. LIU Brooklyn

#### Career Highs

Runs: 3 vs. Marist ('13) Hits: 3, two times Doubles: 1, 16 times Triples: Home Runs: 2 at Nevada (5/4/12) RBI: 4 at Fresno State ('12), UC Santa Barbara ('13) Walks: 3 vs. LIU Brooklyn ('13)





LACEY MILLETT HOFSTEDT-LAST 5 GAMES

GS

Opponent

WASHINGTON

TENNESSEE

SAN DIEGO STATE

STANFORD

MILLETT HOFSTEDT CAREER STATS

Mar 07, 2014 PORTLAND STATE

AB R

 RBI

HR

2B

0 0

.000.

RBI | TB | SLG% |

3B HR BB

.000

IBB SB CS

15 0

.297 

9 0

44 0

H

#### #1 Lacey Millettt-Hofstedtt • 5-6 • Sophomore • Outfield • Folsom, CA

Avg K

.000

.000

SB ATT


.500

SH

Season Highs Runs: 2 vs. Nevada, CSUB Hits: 3 vs. Nevada, Hawai'i Doubles: Triples: Home Runs: RBI: 1 vs. Nevada, Tennessee, Houston Walks: 1 vs. Long Beach State Stolen Bases: 2 vs. Nevada, Hawai'i

#### Career Highs

Runs: 2, three times Hits: 3 vs. Nevada ('13) Doubles: Triples: Home Runs: RBI: 1. five times Walks: 1 vs. Long Beach State ('13)







HBP SAC

0 0

0 0

BB | HBP | SO | GDP | OB% | SF

SF GDP

.33

.286 

.290 

SH

.333

Avg Κ

.000

SB ATT

48 54

Twitter: @BYUsoftball

#### .333 58 58 177 35 59 13 .508 .254 .460 TOTAL .302 164 158 473 80 143 27 0 19 111 227 .480 2014 Highlights

GS AB R

.000.

.125

4 0

\*

H

.513

 Avg
 GP
 GS
 AB
 R
 H
 2B
 3B
 HR
 RBI
 TB
 SLG%
 BB
 HBP
 SO
 GDP
 OB%
 SF

3 0 0 0 0 0

-Broke the career steals record agaisnt Portland State.

www.BYUcougars.com



#### **#0** Mercedes O'Connor • 5-5 • Freshman • C • Huntington Beach, CA

.500

.364

0

0 1.000

0 .000

#### 2014 Highlights

-The first two hits of her career were RBI singles.



| MER     | CED  | ES O  | °CO       | NNC   | )R-l     | AST     | 5 0     | AM      | ES      |          |         |       |    |         |          |         |          |             |         |         |   |         |          |
|---------|------|-------|-----------|-------|----------|---------|---------|---------|---------|----------|---------|-------|----|---------|----------|---------|----------|-------------|---------|---------|---|---------|----------|
| Date    |      | 0     | pponer    | ıt    | GS       | AB      | R       | Н       | RBI     | 2B       | 3B      | HR    | BB | IBB     | SB       | CS      | HBP      | SAC         | SF      | GDP     | Κ | Avg     | ]        |
| Feb 21, | 2014 | OKLAH | IOMA S    | STATE |          | 1       | 1       | 0       | 0       | 0        | 0       | 0     | 2  | 0       | 0        | 0       | 0        | 0           | 0       | 0       | 0 | .00     | 0        |
| Feb 21, | 2014 | FC    | RDHAI     | M     | *        | 2       | 0       | 0       | 0       | 0        | 0       | 0     | 1  | 0       | 0        | 0       | 0        | 0           | 0       | 0       | 0 | .00     | 0        |
| Feb 22, | 2014 | WAS   | SHINGT    | ON    | *        | 2       | 0       | 0       | 0       | 0        | 0       | 0     | 0  | 0       | 0        | 0       | 0        | 0           | 0       | 0       | 1 | .00     | 0        |
| Mar 08  | 2014 |       | NDSU      |       | *        | 3       | 0       | 1       | 1       | 0        | 0       | 0     | 0  | 0       | 0        | 1       | 0        | 0           | 0       | 0       | 0 | .33     | 3        |
| Mar 08  | 2014 | ST    | ANFOF     | D     | *        | 2       | 0       | 1       | 1       | 0        | 0       | 0     | 0  | 0       | 0        | 0       | 0        | 1           | 0       | 0       | 0 | .50     | 0        |
| Totals  |      |       |           |       | 4        | 10      | 1       | 2       | 2       | 0        | 0       | 0     | 3  | 0       | 0        | 1       | 0        | 1           | 0       | 0       | 1 | .20     | 0        |
| 0100    |      |       |           |       |          |         |         |         |         |          |         |       |    |         |          |         |          |             |         |         |   |         |          |
| 0,00    | DNNC | DR C  | ARE       | ER    | STA      | TS      |         |         |         |          |         |       |    |         |          |         |          |             |         |         |   |         |          |
| Year    | Avg  | GP    | ARE<br>GS | AB    | STA<br>R | TS<br>H | 2B      | 3B      | HR      | RBI      | TE      | SL(   | G% | BB      | HBP      | SO      | GDP      | 0B%         | SF      | Sł      | 1 | SB      | ATT      |
|         |      |       |           |       | -        |         | 2B<br>0 | 3B<br>0 | HR<br>0 | RBI<br>2 | TE<br>2 | 8 SL( |    | BB<br>5 | HBP<br>0 | S0<br>3 | GDP<br>0 | 0B%<br>.350 | SF<br>0 | Sł<br>1 | - | SB<br>0 | ATT<br>1 |
| Year    | Avg  | GP    | GS        | AB    | R        | Н       |         |         |         |          |         |       |    |         |          |         | -        |             | SF<br>0 | SI<br>1 | 1 |         | ATT<br>1 |
| Year    | Avg  | GP    | GS        | AB    | R        | Н       |         |         |         |          |         |       |    |         |          |         | -        |             | SF<br>0 | SI<br>1 | 1 |         | ATT<br>1 |
| Year    | Avg  | GP    | GS        | AB    | R        | Н       |         |         |         |          |         |       |    |         |          |         | -        |             | SF<br>0 | Sł<br>1 | 1 |         | ATT<br>1 |





**ASHLEE ROBINSON-LAST 5 GAMES** 

\*

5

11 3 4

0

Opponent

STANFORD

NDSU

NDSU

Stanford

Mar 07, 2014 PORTLAND STATE

Date

Totals

Mar 06, 2014

Mar 07, 2014

Mar 08, 2014

Mar 08, 2014

#### Ashlee Robinson • 5-6 • Senior • Infield• Vail, AZ

2014 Highlights

-Leads the team with seven doubles.

Season Highs Runs: 1, five times Hits: 3 vs. Utah Valley Doubles: 1 vs. Idaho State, New Mexico Triples: 1 vs. Seattle Home Runs: RBI: 2 vs. Seattle, Maine Walks: 2 vs. Long Beach State

#4

#### Career Highs

Runs: 2, two times Hits: 3, three times Doubles: 1, five times Triples: 1 @ UVU ('12), vs. Seattle ('13) Home Runs: 1, two times RBI: 4 vs. UMKC (3/27/12) Walks: 2 vs. Baylor ('11), Long Beach State ('13)



#### GS AB R H RBI 2B 3B HR BB IBB SB CS HBP SAC SF GDP K Avg 2 0 0 0 0 0 1 1 0 1 1 3 1 0 0 0 0 0 0 0 0 1 1 0 1 0 1 0 0 1 0 0 0 0 0 2 1 1 0 1 0 0 1 0 0 0 0 0 0 0 0 0 0 0 3 0 0 0 0 0 0 0

0

3 0 0

| ROB   | INSO | N C | ARE | ER ( | STA | TS |    |    |    |     |    |      |    |     |    |     |      |    |    |    |     |
|-------|------|-----|-----|------|-----|----|----|----|----|-----|----|------|----|-----|----|-----|------|----|----|----|-----|
| Year  | Avg  | GP  | GS  | AB   | R   | Н  | 2B | 3B | HR | RBI | TB | SLG% | BB | HBP | SO | GDP | 0B%  | SF | SH | SB | ATT |
| 2012  | .263 | 47  | 43  | 114  | 18  | 30 | 4  | 1  | 2  | 18  | 42 | .368 | 13 | 1   | 23 | 0   | .341 | 1  | 3  | 2  | 4   |
| 2013  | .207 | 38  | 35  | 87   | 6   | 18 | 3  | 1  | 0  | 10  | 23 | .264 | 11 | 0   | 23 | 0   | .296 | 0  | 6  | 0  | 1   |
| 2014  | .209 | 18  | 15  | 43   | 7   | 9  | 7  | 0  | 0  | 3   | 16 | .372 | 7  | 0   | 7  | 0   | .320 | 0  | 0  | 1  | 1   |
|       |      |     |     |      |     |    |    |    |    |     |    |      |    |     |    |     |      |    |    |    |     |
| TOTAL | .234 | 103 | 93  | 244  | 31  | 57 | 14 | 2  | 2  | 31  | 81 | .332 | 31 | 1   | 53 | 0   | .321 | 1  | 9  | 3  | 6   |

3 0



0 0 0 0

0

0

0 0 0 1 .500

0 0 0 0 0 2

0

0 0

0 1 .333



# McKenzie St. Clair • 5-5 • Freshman • Outfield • Peoria, AZ #13

#### 2014 Highlights


-Named as the first-ever WCC Softball Player of the Week.

-Tied with Coco Tauali'i with a team-high four home runs.

-Playing second base this season for the first time in her softball career.

| Season Highs |  |
|--------------|--|
| Runs:        |  |
| Hits:        |  |
| Doubles:     |  |
| Triples:     |  |
| Home Runs:   |  |
| RBI:         |  |
| Walks:       |  |
|              |  |
| Career Highs |  |
| Runs:        |  |
| Hits:        |  |
| Doubles:     |  |
| Triples:     |  |
| Home Runs:   |  |
| RBI:         |  |
| Walks:       |  |

| MCK     | ENZ  | IE ST | r. Cl  | _AIR  | -LA | ST 5 | GA | MES | 3   |     |    |      |     |     |     |    |     |      |    |     |   |      |     |
|---------|------|-------|--------|-------|-----|------|----|-----|-----|-----|----|------|-----|-----|-----|----|-----|------|----|-----|---|------|-----|
| Date    |      | 0     | pponer | nt    | GS  | AB   | R  | Н   | RBI | 2B  | 3B | HR   | BB  | IBB | SB  | CS | HBP | SAC  | SF | GDP | Κ | Avg  | ]   |
| Mar 06, | 2014 | ST    | ANFOF  | RD    | *   | 4    | 0  | 1   | 0   | 0   | 0  | 0    | 0   | 0   | 0   | 0  | 0   | 0    | 0  | 0   | 0 | .250 | 0   |
| Mar 07, | 2014 | PORTI | LAND S | STATE | *   | 3    | 1  | 2   | 0   | 1   | 0  | 0    | 0   | 0   | 0   | 0  | 0   | 1    | 0  | 0   | 0 | .66  | 7   |
| Mar 07, | 2014 |       | NDSU   |       | *   | 4    | 0  | 0   | 0   | 0   | 0  | 0    | 0   | 0   | 0   | 0  | 0   | 0    | 0  | 0   | 0 | .00  | 0   |
| Mar 08, | 2014 |       | NDSU   |       | *   | 3    | 1  | 1   | 3   | 0   | 0  | 1    | 0   | 0   | 0   | 0  | 0   | 0    | 0  | 0   | 0 | .33  | 3   |
| Mar 08, | 2014 | ST    | ANFOR  | RD    | *   | 4    | 0  | 0   | 0   | 0   | 0  | 0    | 0   | 0   | 0   | 0  | 0   | 0    | 0  | 0   | 1 | .00  | 0   |
| Totals  |      |       |        |       | 5   | 18   | 2  | 4   | 3   | 1   | 0  | 1    | 0   | 0   | 0   | 0  | 0   | 1    | 0  | 0   | 1 | .22  | 2   |
| OT (    |      |       | DEE    |       | глт | 0    |    |     |     |     |    |      |     |     |     |    |     |      |    |     |   |      |     |
| ST. (   | LAI  |       |        |       |     | -    |    |     |     |     | _  |      |     |     |     |    |     |      |    |     |   |      |     |
| Year    | Avg  | GP    | GS     | AB    | R   | H    | 2B | 3B  | HR  | RBI | TE | 3 SL | .G% | BB  | HBP | SO | GDP | 0B%  | SF | SI  | + | SB   | ATT |
| 2014    | .323 | 22    | 21     | 65    | 14  | 21   | 2  | 1   | 4   | 16  | 37 | 7 .5 | 69  | 8   | 1   | 9  | 0   | .400 | 1  | 1   |   | 1    | 1   |
|         |      |       |        |       |     |      |    |     |     |     |    |      |     |     |     |    |     |      |    |     |   |      |     |
|         |      |       |        |       |     |      |    |     |     |     |    |      |     |     |     |    |     |      |    |     |   |      |     |
|         |      |       |        |       |     |      |    |     |     |     |    |      |     |     |     |    |     |      |    |     |   |      |     |
| TOTAL   | .323 | 22    | 21     | 65    | 14  | 21   | 2  | 1   | 4   | 16  | 37 | 7 .5 | 69  | 8   | 1   | 9  | 0   | .400 | 1  | 1   |   | 1    | 1   |





#### Coco Tauali'i • 5-4 • Freshman • Catcher, 2B • Torrance, CA

#### 2014 Highlights

-Leads the team in home runs (4) along with McKenzie St. Clair.

-Robbed a home run against No. 2 Tennessee to keep the game tied at three.

#### Season Highs Runs: 2 vs. UC Santa Barbara Hits: 4 vs. SUU Doubles: 1 vs. Boise State, Marist, SUU Triples: Home Runs: 1 vs. LMU (gm. 3) RBI: 5 vs. LMU (gm. 3) Walks: 2 vs. Boise State

#25

Career Highs

Runs: 2 vs. UC Santa Barbara Hits: 4 vs. SUU ('13) Doubles: 1 vs. Boise State, Marist, SUU Triples: Home Runs: 1 vs. LMU (gm. 3) ('13) RBI: 5 vs. LMU (gm. 3) ('13) Walks: 2 vs. Boise State



| осо т/ | AUALI'I-LAST | 5 G, | AME | S |   |     |    |    |    |    |     |    |    |     |     |    |     |   |     |
|--------|--------------|------|-----|---|---|-----|----|----|----|----|-----|----|----|-----|-----|----|-----|---|-----|
| e      | Opponent     | GS   | AB  | R | Н | RBI | 2B | 3B | HR | BB | IBB | SB | CS | HBP | SAC | SF | GDP | Κ | Avg |

| Duit         |              | 0     | phonei    | n.    | uu       | I ND | 1 11 |    |    | 20  | 00 | 101  |    | 100 | 00  | 00 | TIDI | 10A0 | 01 | UDI | 13 | 1 110 | ٤   |   |
|--------------|--------------|-------|-----------|-------|----------|------|------|----|----|-----|----|------|----|-----|-----|----|------|------|----|-----|----|-------|-----|---|
| Feb 27,      | 2014         | SAN D | IEGO S    | STATE | *        | 4    | 0    | 1  | 0  | 0   | 0  | 0    | 0  | 0   | 1   | 0  | 0    | 0    | 0  | 0   | 2  | .250  | D   |   |
| Mar 06,      | 2014         | ST    | ANFOF     | RD    | *        | 3    | 0    | 0  | 0  | 0   | 0  | 0    | 1  | 0   | 0   | 0  | 0    | 0    | 0  | 0   | 2  | .00   | D   |   |
| Mar 07,      | 2014         | PORTL | AND S     | STATE | *        | 3    | 0    | 0  | 0  | 0   | 0  | 0    | 0  | 0   | 0   | 0  | 0    | 0    | 0  | 0   | 0  | .00   | D   |   |
| Mar 08,      | 2014         |       | NDSU      |       | *        | 2    | 1    | 1  | 0  | 0   | 0  | 0    | 0  | 0   | 0   | 0  | 0    | 1    | 0  | 0   | 1  | .50   | 0   |   |
| Mar 08,      | 2014         | ST    | ANFOF     | RD    | *        | 4    | 1    | 2  | 0  | 0   | 0  | 0    | 0  | 0   | 0   | 0  | 0    | 0    | 0  | 0   | 1  | .50   | 0   |   |
| Totals       |              |       |           |       | 5        | 16   | 2    | 4  | 0  | 0   | 0  | 0    | 1  | 0   | 1   | 0  | 0    | 1    | 0  | 0   | 6  | .25   | 0   |   |
| TAU/<br>Year | ALI'I<br>Ava | GP    | EER<br>GS | ST/   | ATS<br>R | Н    | 2B   | 3B | HR | RBI | TF | 3 51 | G% | BB  | HBP | SO | GDP  | 0B%  | SF | SI  | -  | SB    | ATT |   |
|              |              |       | 0.0       |       |          |      |      |    |    |     |    |      |    |     |     |    | GDP  |      |    |     |    | SB    |     |   |
| 2013         | .311         | 48    | 47        | 122   | 21       | 38   | 3    | 0  | 3  | 29  | 50 | .4   | 10 | 20  | 6   | 24 | 1    | .427 | 2  | 2   |    | 1     | 2   |   |
| 2014         | .246         | 20    | 20        | 61    | 13       | 15   | 3    | 0  | 4  | 9   | 30 | ) .4 | 92 | 12  | 2   | 22 | 0    | .387 | 0  | 3   | 5  | 1     | 1   |   |
|              |              |       |           |       |          |      |      |    |    |     |    |      |    |     |     |    |      |      |    |     |    |       |     |   |
|              |              |       |           |       |          |      |      |    |    |     |    |      |    |     |     |    |      |      |    |     |    |       |     | 1 |
|              |              |       |           |       |          |      |      |    |    |     |    |      |    |     |     |    |      |      |    |     |    |       | 1   |   |





## Ashley Thompson • 6-2 • Freshman • Pitcher, Infield • Connell, WA #33

#### 2014 Highlights

-Hit her first home run to take a lead against Oklahoma State in the Mary Nutter Classic.

-Leads the team in batting average (.367).

Season Highs Innings: 6.0 vs. ECU Strikeouts: 7 vs. ECU

Career Highs Innings: 6.0 vs. ECU (2/7/14) Strikeouts: 7 vs. ECU (2/7/14)

| ASHLEY THOMPSON-LAST 5 GAMES |                 |    |    |   |   |     |    |    |    |    |     |    |    |     |     |    |     |   |      |
|------------------------------|-----------------|----|----|---|---|-----|----|----|----|----|-----|----|----|-----|-----|----|-----|---|------|
| Date                         | Opponent        | GS | AB | R | Н | RBI | 2B | 3B | HR | BB | IBB | SB | CS | HBP | SAC | SF | GDP | Κ | Avg  |
| Feb 27, 2014                 | TENNESSEE       | *  | 3  | 1 | 1 | 0   | 0  | 0  | 0  | 1  | 0   | 0  | 0  | 0   | 0   | 0  | 0   | 0 | .333 |
| Feb 27, 2014                 | SAN DIEGO STATE | *  | 3  | 0 | 0 | 0   | 0  | 0  | 0  | 0  | 0   | 0  | 0  | 0   | 0   | 0  | 0   | 1 | .000 |
| Mar 06, 2014                 | STANFORD        | *  | 3  | 0 | 0 | 1   | 0  | 0  | 0  | 1  | 0   | 0  | 0  | 0   | 0   | 0  | 0   | 2 | .000 |
| Mar 07, 2014                 | PORTLAND STATE  | *  | 3  | 0 | 0 | 0   | 0  | 0  | 0  | 0  | 0   | 0  | 0  | 0   | 0   | 0  | 0   | 0 | .250 |
| Mar 07, 2014                 | NDSU            | *  | 1  | 0 | 0 | 0   | 0  | 0  | 0  | 0  | 0   | 0  | 0  | 0   | 0   | 0  | 0   | 0 | .333 |
| Totals                       |                 | 5  | 16 | 4 | 8 | 3   | 3  | 0  | 0  | 1  | 0   | 1  | 0  | 1   | 0   | 0  | 0   | 3 | .500 |
|                              |                 |    |    |   |   |     |    |    |    |    |     |    |    |     |     |    |     |   |      |

| ТНО   | MPSC | DN C | ari | ER | ST | ATS |    |    |    |     |    |      |    |     |    |     |      |    |    |    |     |
|-------|------|------|-----|----|----|-----|----|----|----|-----|----|------|----|-----|----|-----|------|----|----|----|-----|
| Year  | Avg  | GP   | GS  | AB | R  | Н   | 2B | 3B | HR | RBI | TB | SLG% | BB | HBP | SO | GDP | 0B%  | SF | SH | SB | ATT |
| 2014  | .367 | 18   | 18  | 49 | 12 | 18  | 2  | 0  | 1  | 17  | 23 | .469 | 12 | 0   | 7  | 0   | .492 | 0  | 0  | 1  | 1   |
|       |      |      |     |    |    |     |    |    |    |     |    |      |    |     |    |     |      |    |    |    |     |
|       |      |      |     |    |    |     |    |    |    |     |    |      |    |     |    |     |      |    |    |    |     |
|       |      |      |     |    |    |     |    |    |    |     |    |      |    |     |    |     |      |    |    |    |     |
| TOTAL | .367 | 18   | 18  | 49 | 12 | 18  | 2  | 0  | 1  | 17  | 23 | .469 | 12 | 0   | 7  | 0   | .492 | 0  | 0  | 1  | 1   |





#### The Automated ScoreBook Overall Statistics for Brigham Young Univ. (as of Mar 10, 2014) (All games Sorted by Batting avg)

Record: 9-13 Home: 0-0 Away: 0-3 Neutral: 9-10 WCC: 0-0

| Player                 | avg  | gp-gs | ab  | r   | h   | 2b | 3b | hr | rbi | tb  | slg% | bb  | hp | so g | jdp | ob%   | sf | sh | sb-att | ро  | а   | е  | fld%  |
|------------------------|------|-------|-----|-----|-----|----|----|----|-----|-----|------|-----|----|------|-----|-------|----|----|--------|-----|-----|----|-------|
| 33 THOMPSON, Ashley    | .367 | 18-18 | 49  | 12  | 18  | 2  | 0  | 1  | 17  | 23  | .469 | 12  | 0  | 7    | 0   | .492  | 0  | 0  | 1-1    | 19  | 6   | 3  | .893  |
| 34 BRODERICK, Sydney   | .350 | 22-22 | 60  | 10  | 21  | 3  | 0  | 0  | 8   | 24  | .400 | 10  | 1  | 5    | 0   | .432  | 3  | 0  | 1-1    | 116 | 10  | 1  | .992  |
| 2 BRAVO, Gordy         | .345 | 11-11 | 29  | 5   | 10  | 1  | 0  | 0  | 1   | 11  | .379 | 4   | 1  | 2    | 0   | .441  | 0  | 1  | 0-0    | 5   | 1   | 0  | 1.000 |
| 13 ST. CLAIR, McKenzie | .323 | 22-21 | 65  | 14  | 21  | 2  | 1  | 4  | 16  | 37  | .569 | 8   | 1  | 9    | 0   | .400  | 1  | 1  | 1-1    | 31  | 41  | 5  | .935  |
| 9 BELL, Lauren         | .305 | 19-18 | 59  | 12  | 18  | 3  | 0  | 0  | 4   | 21  | .356 | 7   | 1  | 13   | 0   | .388  | 0  | 0  | 1-2    | 25  | 37  | 5  | .925  |
| 12 ARNOLD, Megan       | .294 | 14-11 | 34  | 5   | 10  | 0  | 0  | 3  | 8   | 19  | .559 | 1   | 0  | 8    | 0   | .306  | 1  | 0  | 0-1    | 26  | 0   | 0  | 1.000 |
| 31 MANUMA, Katie       | .254 | 21-21 | 63  | 14  | 16  | 4  | 0  | 3  | 18  | 29  | .460 | 5   | 1  | 4    | 0   | .314  | 1  | 0  | 1-1    | 70  | 15  | 1  | .988  |
| 3 DUCKWORTH, Carly     | .250 | 22-19 | 56  | 12  | 14  | 1  | 0  | 3  | 10  | 24  | .429 | 5   | 5  | 12   | 0   | .358  | 1  | 1  | 3-3    | 15  | 1   | 0  | 1.000 |
| 1 MILLET-HOFSTEDT, Lac | .250 | 20-13 | 40  | 9   | 10  | 0  | 0  | 0  | 0   | 10  | .250 | 0   | 2  | 9    | 0   | .286  | 0  | 3  | 5-7    | 11  | 0   | 0  | 1.000 |
| 25 TAUALI'I, Coco      | .246 | 20-20 | 61  | 13  | 15  | 3  | 0  | 4  | 9   | 30  | .492 | 12  | 2  | 22   | 0   | .387  | 0  | 3  | 1-1    | 22  | 13  | 4  | .897  |
| 4 ROBINSON, Ashlee     | .209 | 18-15 | 43  | 7   | 9   | 7  | 0  | 0  | 3   | 16  | .372 | 7   | 0  | 7    | 0   | .320  | 0  | 0  | 1-1    | 25  | 34  | 2  | .967  |
| 0 O'CONNOR, Mercedes   | .133 | 11-6  | 15  | 2   | 2   | 0  | 0  | 0  | 2   | 2   | .133 | 5   | 0  | 3    | 0   | .350  | 0  | 1  | 0-1    | 17  | 1   | 1  | .947  |
|                        |      |       |     |     |     |    |    |    |     |     |      |     |    |      |     |       |    |    |        |     |     |    |       |
| 24 GOAR, Jenna         | .143 | 11-3  | 14  | 0   | 2   | 0  | 0  | 0  | 0   | 2   | .143 | 0   | 0  | 2    | 0   | .143  | 0  | 1  | 0-0    | 33  | 2   | 2  | .946  |
| 27 CALL, Brittany      | .000 | 4-0   | 0   | 0   | 0   | 0  | 0  | 0  | 0   | 0   | .000 | 1   | 0  | 0    | 0   | 1.000 | 0  | 0  | 0-0    | 0   | 0   | 0  | .000  |
| 5 BULL, McKenna        | .000 | 7-7   | 0   | 0   | 0   | 0  | 0  | 0  | 0   | 0   | .000 | 0   | 0  | 0    | 0   | .000  | 0  | 0  | 0-0    | 1   | 8   | 2  | .818  |
| Totals                 | .282 | 22    | 588 | 115 | 166 | 26 | 1  | 18 | 96  | 248 | .422 | 77  | 14 | 103  | 0   | .375  | 7  | 11 | 15-20  | 417 | 169 | 26 | .958  |
| Opponents              | .299 | 22    | 588 | 126 | 176 | 29 | 2  | 15 | 111 | 254 | .432 | 109 | 9  | 124  | 1   | .414  | 4  | 11 | 18-21  | 428 | 150 | 31 | .949  |

LOB - Team (156), Opp (180). DPs turned - Team (5), Opp (7). TPs turned - Team (1).

#### (All games Sorted by Earned run avg)

| Player              | era   | w-l  | app gs | cg | sho | sv | ip    | h   | r   | er | bb  | so  | 2b | 3b | hr | b/avg | wp | hp | bk s | sfa s | sha |
|---------------------|-------|------|--------|----|-----|----|-------|-----|-----|----|-----|-----|----|----|----|-------|----|----|------|-------|-----|
| 8 ALMOND, Tori      | 2.42  | 2-2  | 73     | 1  | 0/0 | 1  | 26.0  | 26  | 12  | 9  | 15  | 28  | 7  | 1  | 1  | .252  | 6  | 1  | 0    | 0     | 2   |
| 5 BULL, McKenna     | 5.04  | 2-6  | 17 12  | 3  | 1/0 | 1  | 58.1  | 77  | 55  | 42 | 49  | 56  | 12 | 1  | 7  | .313  | 1  | 3  | 0    | 0     | 8   |
| 33 THOMPSON, Ashley | 5.10  | 3-3  | 12 7   | 1  | 0/0 | 0  | 46.2  | 56  | 44  | 34 | 40  | 38  | 8  | 0  | 5  | .284  | 0  | 4  | 0    | 3     | 1   |
|                     |       |      |        |    |     |    |       |     |     |    |     |     |    |    |    |       |    |    |      |       |     |
| 3 DUCKWORTH, Carly  | 4.20  | 0-0  | 2 0    | 0  | 0/0 | 0  | 1.2   | 3   | 1   | 1  | 2   | 0   | 1  | 0  | 0  | .375  | 1  | 1  | 0    | 0     | 0   |
| 31 MANUMA, Katie    | 12.16 | 2-2  | 4 0    | 0  | 0/0 | 0  | 6.1   | 14  | 14  | 11 | 3   | 2   | 1  | 0  | 2  | .412  | 0  | 0  | 0    | 1     | 0   |
| Totals              | 4.88  | 9-13 | 22 22  | 5  | 1/0 | 2  | 139.0 | 176 | 126 | 97 | 109 | 124 | 29 | 2  | 15 | .299  | 8  | 9  | 0    | 4     | 11  |
| Opponents           | 4.51  | 13-9 | 22 22  | 8  | 5/2 | 4  | 142.2 | 166 | 115 | 92 | 77  | 103 | 26 | 1  | 18 | .282  | 14 | 14 | 2    | 7     | 11  |

PB - Team (3), BRODERICK 3, Opp (7).