

SOFTBALL 2013

Jamie Morris, BYU Athletic Communications | O: (801) 422-4909 | C: (801) 822-4061 | softball_sid@byu.edu | facebook.com/byusoftball @byusoftball

2013 BYU COUGARS SCHEDULE

| Red Desert Classic (St. George, Utah) | | | | | | |
|---------------------------------------|-------------|-----------|--|--|--|--|
| Feb 7 (Thu) | 1:30 p.m. | | | | | |
| Feb 8 (Fri) | 11 a.m. | | | | | |
| Feb 8 (Fri) | Nevada | 1:30 p.m. | | | | |
| Feb 9 (Sat) | Tennessee | 1:30 p.m. | | | | |
| Feb 9 (Sat) | Idaho State | 4 p.m. | | | | |

| Εa | ast | on | De | sert C | lassic | (Las | Vegas) |
|----|-----|----|----|--------|--------|------|--------|
| _ | | | - | | | | |

| Feb 14 | (Thu) | Hawai'i | 4:30 p.m. |
|--------|-------|---------------------|------------|
| Feb 15 | (Fri) | Oregon State | 3:45 p.m. |
| Feb 15 | (Fri) | Louisiana Monroe | 6:00 p.m. |
| Feb 16 | (Sat) | Cal State Fullerton | 11:15 a.m. |
| Feb 16 | (Sat) | Portland State | 1:30 n m |

Mary Nutter Classic (Cathedral City, CA)

| Feb 21 (Thu) | LSU | 10 a.m. |
|--------------|------------------|-----------|
| Feb 21 (Thu) | Oklahoma State | 3:30 p.m. |
| Feb 22 (Fri) | UNLV | 1:00 p.m. |
| Feb 23 (Sat) | Northwestern | 12 p.m. |
| Feb 23 (Sat) | UC Santa Barbara | 2:30 p.m. |

San Diego Classic (San Diego, CA)

| Feb 28 (Thu) | San Diego State | 6 p.m. |
|--------------|------------------|------------|
| Mar 1 (Fri) | Boise State | 9 a.m. |
| Mar 1 (Fri) | Fresno State | 11:30 a.m. |
| Mar 2 (Sat) | New Mexico | 11:30 a.m. |
| Mar 2 (Sat) | Long Beach State | 2 p.m. |

USF Under Armour Showcase (Clearwater, FL) Mar 7 (Thu) Maine 1 p.m. Mar 7 (Thu) Maine 3 p.m. Mar 9 (Sat) LIU Brooklyn 11:45 a.m.

Mar 19 (Tue) Marist College 6 p.m.

Mar 9 (Sat)

| Mar 22 (Fri) | @San Diego (DH) | 4 p.m. & 6 p.m. |
|--------------|-----------------|-----------------|
| Mar 23 (Sat) | @San Diego (DH) | 12 p.m. & 2p.m. |

Providence College 2:30 p.m.

| Mar 29 (Fri) | Houston | 6 p.m. |
|--------------|--------------|-----------------|
| Mar 30 (Sat) | Houston (DH) | 1 p.m. & 3 p.m. |

Apr 5 (Fri) @Utah Valley (DH) 2 p.m. & 4 p.m. Apr 6 (Sat) @Utah Valley (DH) 1 p.m. & 3 p.m.

Apr 10 (Wed) @Utah State 4 p.m.

| Apr 12 (Fri) | LMU (DH) | 5 p.m. & 7 p.m. |
|--------------|----------|-----------------|
| Apr 13 (Sat) | LMU (DH) | 1 p.m. & 3 p.m. |

| Apr 26 (Fri) | CSUB (DH) | 5 p.m. & 7 p.m. |
|--------------|-----------|-----------------|
| Apr 27 (Sat) | CSUB (DH) | 1 p.m. & 3 p.m. |

Apr 30 (Tue) SUU (DH) 5 p.m. & 7 p.m.

May 3 (Fri) Saint Mary's (DH) 5 p.m. & 7 p.m. May 4 (Sat) Saint Mary's (DH) 11 a.m. & 1 p.m.

May 11 (Sat) Utah 1:30 p.m.

May 15-18 NCAA Regionals

All times listed are local to site Bold signifies Pacific Coast Softball Conference opponent

. *Televised game on BYUtv

SAN DIEGO CLASSIC

VS



2013 Record: 5-10 Last Time: Defeated by UC Santa Barbara 12-10 in the Mary Nutter Classic

Head Coach: Gordon Eakin Division I Career Record: 421-185 Record at BYU: Same



San Diego State 2013 Record: 8-7 Last Time: Defeated by No. 9/11 Oregon 3-1 in the Mary Nutter Classic



Boise State 2013 Record: 7-7 Last Time: Defeated by San Diego 8-6 in the UC Riverside Softball Invitational



Fresno State 2013 Record: 10-8 Last Time: Defeated by Idaho State 6-5 in the Santa Clara Tournament



New Mexico 2013 Record: 9-9 Last Time: Defeated Kansas 2-1 in the Best Western Marina Grand Islander Classic

Long Beach State 2013 Record: 7-6
Last Time: Defeated Syracuse 7-6 in the Mary
Nutter Classic

BYU QUICK HITS

- The Cougars played in their last San Diego Classic in 2012 and went 4-1, beating Cal State Northridge, Saint Joseph's, Long Beach State and Charlotte, while falling 1-0 to San Diego State.
- BYU hasn't had a 5-10 start to its season since 2001, when it went 5-10 in the first three tournaments of the season and finished with an overall record of 35-26.
- Junior Katie Manuma hit the first grand slam of her career in the last game of the Mary Nutter Classic against UC Santa Barbara. The team lost the game in extra innings, 12-10.
- JC Clayton is currently on a 14-game hitting streak and has gotten a hit in every game but the first of the season. She also earned PCSC Player of the Week.
- Head coach Gordon Eakin is in his 11th season with BYU and has a record of 421-185.

2013 NUMERICAL ROSTER

| No./Name | POS. | HT. | YR. | B/T | HOMETOWN (PREVIOUS SCHOOL) |
|---------------------------|--------|-----|-----|-----|--------------------------------------|
| 0 Mercedes O'Connor | C, 3B | 5-5 | Fr. | R/R | Huntington Beach, CA (Edison HS) |
| 1 Lacey Millett | OF | 5-6 | So. | L/R | Folsom, CA (Folsom HS) |
| 2 Marissa "Gordy" Bravo | OF, 2B | 5-2 | Fr. | L/R | Upland, CA (Eleanor Roosevelt HS) |
| 3 Carly Duckworth | OF | 5-7 | Jr. | R/R | Salt Lake City, UT (Olympus HS) |
| 4 Ashlee Brawley Robinson | 3B | 5-6 | Jr. | R/R | Vail, AZ (University of Arizona) |
| 5 Alexandra Hudson Shamo | OF | 5-2 | Sr. | L/R | Everett, WA (Everett HS) |
| 6 Bailie Hicken | OF | 5-6 | Sr. | L/R | Highland, UT (Dixie State) |
| 8 Tori Almond | Р | 6-1 | Jr. | R/R | South Jordan, UT (Bingham HS) |
| 9 Mylee Davis | С | 5-5 | So. | R/R | Syracuse, UT (Salt Lake CC) |
| 10 Caroline Umphlett | Р | 6-1 | So. | R/R | Elizabeth City, NC (Northeastern HS) |
| 11 Hannah Howell | Р | 5-3 | Sr. | R/R | Winnfield, LA (Calvin HS) |
| 12 Megan Arnold | C, 1B | 5-8 | So. | R/R | Yorba Linda, CA (Esperanza HS) |
| 13 McKenzie St. Clair | OF | 5-5 | Fr. | R/R | Peoria, AZ (Sunrise Mountain HS) |
| 14 Anna Hudson | С | 5-5 | So. | R/R | Everett, WA (Everett HS) |
| 16 JC Clayton | SS, 2B | 5-5 | Sr. | L/R | Hollister, CA (San Benito HS) |
| 24 Jenna Goar | C, 1B | 5-9 | Jr. | L/R | Littleton, CO (Heritage HS) |
| 25 Coryn "Coco" Tauali'i | C, 2B | 5-4 | Fr. | R/R | Torrance, CA (North HS) |
| 31 Katie Manuma | 1B, 3B | 5-8 | Jr. | R/R | Ewa Beach, HI (James Campbell HS) |
| 33 Madisen Robb | 2B, 3B | 5-3 | Jr. | R/R | Vernal, UT (Uintah HS) |
| | | | | | |

Head Coach: Gordon Eakin (11th year)

Associate Head Coach: Vaughn Alvey (11th year)

Assistant Coach: Neta Le'i (6th year) Athletic Trainer: Chris Linde (14th year) Pronounciation Guide Jenna Goar Gore Katie Manuma Mah-NEW-mah Coryn Tauali'i Tau-wa-lee-ee Alexandra Hudson Shamo Sha-moh **BYU SOFTBALL**

MEDIA RELATIONS INFORMATION

Softball Media Relations Director: Jamie Morris Office: (801) 422-8999; Cell: (801) 822-4061 Email: softball _sid@byu.edu

Assistant Softball Media Relations: Ralph Zobell Office: (801) 422-9769; Cell: (801) 367:3554

Email: ralph_zobell@bvu.edu

Associate AD/Communications: Duff Tittle Office: (801) 422-8948; Cell: (801) 372-4401

Email: duff_tittle@byu.edu

Athletic Communications Fax: (801) 422-0633 Mailing Address: 30 SFH, Provo, UT 84602-2239

BYU QUICK FACTS

BRIGHAM YOUNG UNIVERSITY

Location: Provo, Utah 84602 Elevation: 4,553 feet Enrollment: 32,955 (Daytime) Founded: October 15, 1875

Owned: The Church of Jesus Christ of Latter-day Saints

Nickname: Cougars Mascot: Cosmo Colors: Blue and White

Arena (capacity): Miller Park (2,100)

Conference: Pacific Coast Softball Conference President: Cecil O. Samuelson (Utah, 1966) Athletic Director: Tom Holmoe (BYU, 1983) Athletic Website: byucougars.com Tickets: (801) 422-BYU1 or (800) 322-BYU1

BYU COACHING STAFF

Head Coach: Gordon Eakin

Record at School (years): 416-175 (11th year)

Career Div. I Record (years): Same Office phone for head coach: Call SID Best time/day to reach coach: Call SID

Associate Head Coach: Vaughn Alvey (11th year)

Assistant Coach: Neta Le'i (6th year)

BYU TEAM INFO

2012 Overall Record:45-15

Conference Record/Finish: 15-4 / 1st

2012 Postseason: NCAA Oregon Regional, 2-2 record

2012 Final National Ranking: 32 Starters Returning/Lost: 6/4 Lettermen Returning/Lost: 14/5

Newcomers: 5

BYU HISTORY

First Year of Softball: 2000 (13 seasons) Overall All-Time Record: 498-251 (.664) Gail Miller Field Record: 148-33 (.818) Winning Seasons: 12 (last 2012) Conference Championships: 6 (last 2012) Total NCAA Appearances (record): 9 (14-18)

Last NCAA Appearance: 2012

Result: Defeated Mississippi State and Portland State, lost to Oregon twice in the Oregon Regional In-State Opponent Record: 128-23 (.848) Record vs. PCSC Opponents: 48-8 (.857)

BY THE NUMBERS

Gordon Eakin has led BYU to six conference championships. The team won it's first conference championship in 2005, by winnning both the regular season championship with a record of 16-2 and then winning three-straight games in the MWC Championship for the tournament title as well. Last year, BYU grabbed its sixth conference tournament championship in the Western Athletic Conference after beating out Fresno State in the final.

BYU has secured eight-straight 40-win seasons. Last year, the team ended it's season with a record of 45-15 to keep the run going. The team also has eight-straight postseason appearances. In 2012 the team went 2-2 in the Oregon Regional. BYU has only advanced to a Super Regional once in 2010 against the University of Arizona.

BYU currently has a total of 48 wins against PCSC opponents. They have the best record against Utah Valley at 25-1 and have yet to score a win against Cal State Bakersfield with a record of 0-1. The Cougars have been most competitive with San Diego, holding a record of 5-3 against the Toreros.

Gordon Eakin reached the 400-win mark last season with a 5-0 win against Louisiana Tech. He ended the season with a record of 416-175. In the MWC, Eakin held the highest winning percent-416 age in MWC history in MWC games (.750) and overall. He is also a three-time MWC Coach of the Year (2009, 2010, 2011)

ROSTER BREAKDOWN

SENIORS (4) JC Clayton Bailie Hicken Hannah Howell Alexandra Hudson Shamo

JUNIORS (6) Tori Almond

Ashlee Brawley Robinson

Carly Duckworth Jenna Goar Katie Manuma Madisen Robb

SOPHOMORES (5) Megan Arnold Mylee Davis Anna Hudson Lacey Millett

FRESHMEN (4) Marissa Bravo Mercedes O'Connor McKenzie St. Clair Coryn Tauali'i

PITCHERS (3) Tori Almond Hannah Howell Caroline Umphlett

CATCHERS (5) Megan Arnold Mylee Davis Jenna Goar Anna Hudseon Coryn Tauali'i INFIELDERS (6)

Ashlee Brawley Robinson JC Clayton

Jenna Goar Katie Manuma Madisen Robb Coryn Tauali'i

OUTFIELDERS (6) Marissa Bravo Carly Duckworth Bailie Hicken

Alexandra Hudson Shamo Lacev Millett McKenzie St. Clair

MARRIED PLAYERS (3) Ashlee Brawley Robinson Jenna Goar

Alexandra Hudson Shamo

ARIZONA (2)

Ashlee Brawley Robinson McKenzie St. Clair

CALIFORNIA (6) Megan Arnold Marissa Bravo JC Clayton Lacey Millett Mercedes O'Connor Coryn Tauali'i

COLORADO (1) Jenna Goar

HAWAII (1) Katie Manuma

LOUISIANA (1) Hannah Howell

NORTH CAROLINA (1) Caroline Umphlett

UTAH (5) Tori Almond Mylee Davis Carly Duckworth Bailie Hicken Madisen Robb

WASHINGTON (2) Alexandra Hudson Shamo Anna Hudson

BYU SOFTBALL OPPONENT NOTES

BYU SERIES RECORD VS. SAN DIEGO STATE

Overall Series Record: 26-21 BYU Record in Provo: 9-11 BYU Record in San Diego: 15-9 BYU Record at Neutral Sites: 2-1 BYU Record under Gordon Eakin: 23-12 Longest BYU Win Streak: 6 (2004-2005) Longest San Diego St. Win Streak: 5 (2000-2001) Largest BYU Margin of Victory: 6 (Apr. 22, 2005) Largest San Diego St. Margin of Victory: 10 (2006) Most Runs Scored by BYU: 9 (2005)

Most Runs Scored by San Diego St.: 11 (two times) Last Played: Feb. 28, 2012

Result (last played): Loss 0-1

BYU SERIES RECORD VS. BOISE STATE

Overall Series Record: 2-0 BYU Record in Provo: 1-0 BYU Record in Boise: NA BYU Record at Neutral Sites: 1-0
BYU Record under Gordon Eakin: 2-0 Longest BYU Win Streak: 2 (2009-2011) Longest Boise St. Win Streak: NA argest BYU Margin of Victory: 4 (2009) Largest Boise St. Margin of Victory: NA Most Runs Scored by BYU: 12 (2011) Most Runs Scored by Boise St.: 11 (2011) Last Played: Feb. 18, 2011 Result (last played): Win 12-11

BYU SERIES RECORD VS. FRESNO STATE

Overall Series Record: 3-8 BYU Record in Provo: NA BYU Record in Fresno: 2-7 BYU Record at Neutral Sites: 2-1 BYU Record under Gordon Eakin: 3-6 Longest BYU Win Streak: 1 (three times) Largest BYU Margin of Victory: 5 (2012) Largest Fresno St. Margin of Victory: 9 (2000) Most Runs Scored by BYU: 9 (2012) Most Runs Scored by Fresno St.: 12 (2000) Last Played: May 12, 2012 Result (last played): Win 8-3

BYU SERIES RECORD VS. NEW MEXICO

Overall Series Record: 36-13 BYU Record in Provo: 18-5 BYU Record in Albuquerque: 16-7 BYU Record at Neutral Sites: 2-1 BYU Record under Gordon Eakin: 30-5 Longest BYU Win Streak: 13 (2005-2007) Longest New Mexico Win Streak: 3 (2002) Largest BYU Margin of Victory: 15 (2006) Largest New Mexico Margin of Victory: 6 (2000) Most Runs Scored by BYU: 16 (2006) Most Runs Scored by New Mexico: 10 (2006) Last Played: May 7, 2011

Result (last played): Loss 2-3

Last Played: March 3, 2012 Result (last played): Win 2-1

BYU SERIES RECORD VS. LONG BEACH STATE

Overall Series Record: 2-2 BYU Record in Provo: NA BYU Record in Long Beach: NA BYU Record at Neutral Sites: 2-2 BYU Record under Gordon Eakin: 2-2 Longest BYU Win Streak: 2 (2011-2012) Longest Long Beach St. Win Streak: 2 (2009-2011) Largest BYU Margin of Victory: 2 (2011) Largest Long Beach St. Margin of Victory: 5 (2009) Most Runs Scored by BYU: 2 (2011, 2012) Most Runs Scored by Long Beach St.: 5 (2009)

RED DESERT CLASSIC OPPONENT NOTES

San Diego State

The Aztecs are just over .500 with a record of 8-7 this season. They have four players batting over .300 in Kamerin May, Patrice Jackson, Loena Bauer and Kayla Jordan. These four batters combine for 38 of the team's 44 RBI and have all 12 home runs for the Aztecs. Danielle O'Toole and Rebecca Arbino lead SDSU from the mound and are sporting a 1.35 and 1.56 ERA, respectively. The two have only given up 21 earned runs in their combined 20 appearances this season. Four of the team's seven losses have been by less than two runs and they have yet to beat a ranked team, losing to No. 13/14 Arizona, No. 24/22 Kentucky, No. 2/1 Oklahoma, No. 7 Missouri and No. 9/11 Oregon. This tournament will be the first of the season where the Aztecs will not be facing a ranked opponent.

Boise State

The Broncos sit at an even 7-7 on the season and will look to jump above .500 against BYU in their first game of the San Diego Classic. Boise State is 0-2 overall against BYU and hopes it's top three batters will step up to get past the Cougars. Holly Bourke leads the Broncos with a .385 average. Sarah Barnes and Devon Bridges aren't far behind, hitting .344 and .340, respectively. Barnes has eight RBI and two home runs while Bridges has a team-high 16 RBI and three home runs. Redshirt junior Rebecca Patton has five of the Bronco's seven wins and leads with a 3.53 ERA and 32 strikeouts this season. The Broncos were chosen to finish fourth in the Mountain West Conference this year behind San Diego State, Colorado State and Fresno State.

Fresno State

BYU ended the Bulldog's season last year, defeating them 8-3 in the championship game of the Western Athletic Conference tournament to advance to the NCAA regionals. That was only BYU's third win against Fresno State as the Bulldogs hold an 8-3 overall advantage over BYU. Fresno State is 10-8 this season. Brooke Ortiz leads with a .361 average and 22 hits, while Brenna Moss and Stesha Brazil provide power for the Bulldogs. Moss has five triples and 10 RBI, while Brazil leads with a team-high five home runs. Taylor Langdon, Jillian Compton and Hannah Harris each have part in each of the team's 10 wins. Compton is 5-5 with 26 strikeouts and 59.2 innings pitched, while Langdon leads with a 2.15 ERA.

New Mexico

BYU has an overall record of 36-13 against New Mexico and is 30-5 under Eakin. The Cougars had a 13-game win streak against the Lobos before New Mexico beat them in 2011 3-2. New Mexico is another .500 team at 9-9 on the season. The Lobos lost their first seven games before rebounding to win nine of their last 11 games. The team has five pitchers who have made an appearance this season, but are led by Lauren Soles who is 4-2 with 32 strikeouts and only 13 earned runs given up in her eight appearances. Offensively, freshman outfielder Mariah Rimmer is hitting .400 with a team-high 24 hits, alongside two home runs and eight RBI. Rimmer also leads the team with 14 stolen bases to add to the team's total of 30. Junior infielder Chelsea Anava isn't far behind, hitting .377 with two home runs and 14 RBI.

Long Beach State

The Cougars are 2-2 overall against Long Beach State and have won the last two meetings. The 49ers sit at 7-6 this season and are led by junior Hannah De Gaetano who is sporting a .356 batting average along with two home runs and 11 RBI on the season. Catcher Karli Sandoval and infielder Ashley Holmes also bring power to the lineup with five and three homeruns, respectively, on the season. These three batters have combined for 37 of the team's 56 RBI. Erin Jones-Wesley has the most time on the mound for the 49ers. With eight starts, she has a 4-4 record alongside 59 strikeouts and has held opponenets to an average of .294

| +. | | | | | |
|------|---|--|--|--|---|
| | | | | | |
| BYU | SDSU | BSU | FSU | NM | LBS |
| 5-10 | 8-7 | 7-7 | 10-8 | 9-9 | 7-6 |
| 70 | 50 | 60 | 72 | 54 | 61 |
| 119 | 110 | 98 | 128 | 115 | 97 |
| 10 | 16 | 13 | 17 | 12 | 14 |
| 5 | 12 | 8 | 7 | 8 | 11 |
| 146 | 168 | 139 | 184 | 155 | 150 |
| 20 | 16 | 12 | 27 | 30 | 10 |
| .289 | .272 | .267 | .268 | .248 | .276 |
| .354 | .416 | .379 | .385 | .335 | .426 |
| .368 | .330 | .337 | .338 | .304 | .345 |
| | | | | | |
| 83 | 34 | 70 | 63 | 78 | 73 |
| 112 | 97 | 113 | 125 | 115 | 91 |
| 15 | 5 | 16 | 13 | 5 | 12 |
| 187 | 123 | 180 | 186 | 153 | 144 |
| 93 | 99 | 69 | 46 | 81 | 96 |
| .274 | .239 | .296 | .270 | .255 | .270 |
| | 5-10 70 119 10 5 146 20 .289 .354 .368 83 112 15 187 | BYU SDSU 5-10 8-7 70 50 119 110 10 16 5 12 146 168 20 16 .289 .272 .354 .416 .368 .330 83 34 112 97 15 5 187 123 93 99 | BYU SDSU BSU 5-10 8-7 7-7 70 50 60 119 110 98 10 16 13 5 12 8 146 168 139 20 16 12 .289 .272 .267 .354 .416 .379 .368 .330 .337 83 34 70 112 97 113 15 5 16 187 123 180 93 99 69 | BYU SDSU BSU FSU 5-10 8-7 7-7 10-8 70 50 60 72 119 110 98 128 10 16 13 17 5 12 8 7 146 168 139 184 20 16 12 27 .289 .272 .267 .268 .354 .416 .379 .385 .368 .330 .337 .338 83 34 70 63 112 97 113 125 15 5 16 13 187 123 180 186 93 99 69 46 | BYU SDSU BSU FSU NM 5-10 8-7 7-7 10-8 9-9 70 50 60 72 54 119 110 98 128 115 10 16 13 17 12 5 12 8 7 8 146 168 139 184 155 20 16 12 27 30 .289 .272 .267 .268 .248 .354 .416 .379 .385 .335 .368 .330 .337 .338 .304 83 34 70 63 78 112 97 113 125 115 15 5 16 13 5 187 123 180 186 153 93 99 69 46 81 |

BYU SOFTBALL TEAM NOTES

| BYU HITTING STREAKS | | | | | | | | |
|-------------------------|--------|---------|--------|--|--|--|--|--|
| PLAYER | SEASON | CURRENT | CAREER | | | | | |
| Megan Arnold | 2 | | 3 | | | | | |
| Gordy Bravo | 7 | 7 | 7 | | | | | |
| Ashlee Brawley Robinson | 4 | | 5 | | | | | |
| JC Clayton | 14 | 14 | 15 | | | | | |
| Mylee Davis | 2 | | 2 | | | | | |
| Carly Duckworth | 3 | 1 | 3 | | | | | |
| Jenna Goar | 2 | 1 | 2 | | | | | |
| Bailie Hicken | 2 | | 2 | | | | | |
| Anna Hudson | 1 | 1 | 2 | | | | | |
| Alexandra Hudson Sham | 0 2 | 1 | 7 | | | | | |
| Katie Manuma | 7 | 1 | 7 | | | | | |
| Lacey Millett | 4 | | 4 | | | | | |
| Madisen Robb | 2 | | 2 | | | | | |
| Coco Tauali'i | 2 | 1 | 2 | | | | | |

| HOW MANY | GAMES WITH | 2013 | CARFER |
|----------|------------|------|--------|

| PERFECT HITTING % (MIN. 3 AB) JC Clayton Gordy Bravo Katie Manuma | 2 1 | 5 2 2 |
|---|----------------------------|---------------------------------------|
| 3+ HITS JC Clayton Alexandra Hudson Shamo Katie Manuma Lacey Millett Gordy Bravo Ashlee Brawley Robinson Carly Duckworth | 1 1 1 2 2 | 21 3 2 2 2 2 1 1 |
| 3+ RBI Carly Duckworth Katie Manuma JC Clayton Ashlee Brawley Robinson Megan Arnold Alexandra Hudson Shamo Jenna Goar Madisen Robb 3+ RUNS JC Clayton Carly Duckworth Alexandra Hudson Shamo | 1 1 1 2 1 | 6 5 4 3 2 2 1 1 |
| 2+ WALKS JC Clayton Katie Manuma Alexandra Hudson Shamo Carly Duckworth Bailie Hicken Ashlee Brawley Robinson Megan Arnold Mylee Davis 2+ STOLEN BASES Lacey Millett JC Clayton | 1 1 1 1 1 1 | 12 6 5 4 3 2 1 1 |
| 5+ STRIKEOUTS Tori Almond Hannah Howell | 5 4 | 32 19 |

LAST TIME OUT

CATHEDRAL CITY, Calif.--BYU lost four of its five games in the Mary Nutter Classic last weekend, beating only UNLV to fall to 5-10 on the season.

The BYU softball team lost both games in its opening day of the tournament after a grand slam in the top of the seventh lifted No. 11 LSU over BYU 10-6 and an error propelled Oklahoma State to the 3-2 victory against the Cougars on Thursday in Palm Springs. The Cougars had 11 hits to LSU's 12, but the Tigers hit three home runs to score eight of its 10 runs in defeat of BYU.

BYU and Oklahoma State each had five hits apiece in the game. JC Clayton and Coryn Tauali'i scored the two Cougar runs and each had a hit. Clayton also extended her season hitting streak to 11 games and still has a hit in every game of the season but one. Gordy Bravo was clutch again with a late-inning base hit to bring in the only Cougar RBI of the day. Tori Almond started the game and gave up only two earned runs on five hits in six innings of work.

BYU's only win of the tournament came against UNLV on Friday, beating the Runnin' Rebels 5-3. BYU had nine hits to UNLV's four on the day. The Cougars were down 3-1 heading into the top of the sixth, but scored four runs in the sixth and seventh innings to take home its first win of the tournament. Alexandra Hudson Shamo went 3 for 4 in the game with one RBI to lead BYU offensively. Clayton and Bravo also had two hits apiece and each scored a run for the Cougars.

"We didn't start as well as we should have, missing some opportunities offensively in the first inning, but we did finish better today," said BYU head coach Gordon Eakin. "We're fighting and I was happy with today's overall effort."

A three-run seventh inning led Northwestern to a 4-1 defeat of the BYU softball team in its first game on Saturday. BYU had only one hit leading up to the seventh inning and had bases loaded in the sixth and seventh, but weren't able to capitalize.

The Cougars faced a 10-3 deficit heading into the bottom of the seventh frame against UC Santa Barbara in its last game of the tournament, but a combined five hits, including Katie Manuma's grand slam, brought the game to a 10-10 tie. However, UCSB answered with two runs in the top of the eighth to improve to 9-3 on the season, while BYU falls to 5-10.

TRADING CONFERENCES

The BYU softball team will be joining its third conference in three years this season. From 2000-2011, the team was part of the Mountain West Conference. In 2012, the Cougars switched to the Western Athletic Conference for a season. This year, the team will spend the 2013 season in the Pacific Coast Softball Conference before making its final switch to the West Coast Conference in 2014. Softball will be the WCC's 14th sport.

| YEAR | CONFERENCE | SEASON RECORD | CONFERENCE RECORD/FINISH | POSTSEASON |
|------|------------|---------------|--------------------------|---------------------|
| 2000 | MWC | 16-27 | 7-13/ | - |
| 2001 | MWC | 35-26 | 11-6/ | 0-2 Regionals |
| 2002 | MWC | 30-23 | 6-10/ | - |
| 2003 | MWC | 36-17 | 10-7/3rd | - |
| 2004 | MWC | 34-18 | 11-8/3rd | - |
| 2005 | MWC | 45-14 | 16-2/1st | 1-2 Regionals |
| 2006 | MWC | 43-22 | 15-5/2nd | 1-2 Regionals |
| 2007 | MWC | 43-20 | 16-4/1st | 2-2 Regionals |
| 2008 | MWC | 44-20 | 14-6/2nd | 1-2 Regionals |
| 2009 | MWC | 40-18 | 12-2/1st | 1-2 Regionals |
| 2010 | MWC | 46-13 | 12-3/1st | 3-2 Super Regionals |
| 2011 | MWC | 40-18 | 11-2/1st | 2-2 Regionals |
| 2012 | WAC | 45-15 | 15-4/1st | 2-2 Regionals |
| 2013 | PCSC | - | - | - |
| 2014 | WCC | - | = | - |

HITTING STREAKS

1

Three players for BYU have season-hitting streaks of seven games or more including freshman out-fielder Gordy Bravo, junior infielder Katie Manuma and senior shortstop JC Clayton.

Bravo hales from Upland, Calif. and is currently hitting .476 for the Cougars with nine RBI, four doubles and seven runs scored. She is on a seven-game hitting streak and has had a hit in every game but two. She also hit a perfect 3 for 3 and 4 for 4 in the season's first tournament against Seattle and Idaho State

Manuma has had hits in all but four games this season. Her seven-game hitting streak, which is a career high, was from Feb. 9-Feb. 21. Manuma also has three home runs on the season.

Clayton leads the team with a 14-game hitting streak and is one game away from tying her career record. She is currently hitting .442 with a team-high 23 hits and 10 runs scored.

Caroline Umphlett

BYU SOFTBALL TEAM NOTES

BYU'S 2012 RECORD WHEN.....

| At home |
|--|
| On the road |
| On a neutral field 5-10 |
| On Television0-0 |
| On Monday 0-0 |
| On Tuesday 0-0 |
| On Wednesday 0-0 |
| On Thursday 1-3 |
| On Friday2-3 |
| On Saturday 2-4 |
| Coming off a win1-4 |
| Coming off a loss 5-5 |
| First game of doubleheader0-0 |
| Second game of doubleheader0-0 |
| BYU scores 15 or more runs ₀₋₀ |
| BYU scores 10 or more runs 1-1 |
| BYU scores 6-9 runs1-2 |
| BYU scores 3-5 runs3-4 |
| BYU scores 0-2 runs0-3 |
| Opponent scores 15 or more runs ₀₋₀ |
| Opponent scores 10 or more runs ₀₋₃ |
| Opponent scores 6-9 runs 0-3 |
| Opponent scores 3-5 runs 3-4 |
| Opponent scores 0-2 runs 2-0 |
| BYU leads after six innings 5-2 |
| Opponent leads after six innings0-6 |
| BYU leads after five innings 3-1 |
| Opponent leads after five innings2-7 |
| BYU leads after four innings 3-1 |
| Opponent leads after four innings2-8 |
| Opponent outhits BYU5-1 |
| Versus top-25 ranked opponent 1-2 |
| |

BYU MARGIN OF VICTORY/DEFEAT

| Margin | Wins | Losses |
|---------|--------------------|--------|
| 1 run | 1 | 2 |
| 2 runs | 2 | 2 |
| | ······ 1 ········· | |
| | ······· | |
| | | |
| 6 runs | | |
| 7 runs | | |
| 8 runs | | |
| | | |
| 10 runs | | |
| | 1 | |
| | | |

GRAND OLE' SLAM

Junior infielder Katie Manuma hit her first career grand slam against UC Santa Barbara at the Mary Nutter Classic. Down 10-3 in the bottom of the seventh inning, the Cougars rallied to score three runs and bring up Manuma with the bases loaded. Manuma took advantage with a bomb that tied up the game at 10-10 and sent the game into extra-innings. BYU wasn't able to keep the momentum in the eight and surrendered two runs to the Gauchos for the 12-10 loss. This was BYU's first grand slam of the season and Manuma's third home run.

Manuma is currently hitting .283 with seven runs scored, 15 RBI and 23 total bases. She also leads the team with 94 putouts at first base, where she has started in every game this season.

RANKED OPPONENTS

The BYU softball team faced a ranked opponent in each of the team's first three tournaments. This tournament will be its first without facing a ranked team.

The Cougars have an all-time record of 30-61 against ranked opponents under head coach Gordon Eakin. This year BYU won one and lost two against ranked opponents No. 6 Tennessee, No. 20 Hawai'i and No. 10/11 LSU.

In its first tournament of the season in St. George, Utah, the Cougars played No. 6 Tennessee and fell to the Lady Vols 6-3. A three-run rally in the seventh inning wasn't enough to give the Cougars the win.

At the Easton Desert Classic in Las Vegas last weekend the Cougars faced their second ranked opponent in as many weeks. BYU held on to upset No. 20 Hawai'i 4-2 behind the bats of Lacey Millett and Katie Manuma.

The Cougars faced No. 10/11 LSU in the Mary Nutter Classic. BYU was down 6-2 heading into the bottom of the sixth, but rallied to tie up the game. However, LSU dealt a blow to the Cougars in the top of the seventh with a grand slam to take the 10-6 lead. The Tigers held the lead through the bottom to take the victory.

| SEASON RESULTS | | | | | | | | | | |
|----------------|------------------|---|-------|---------|-------------------|------|--|--|--|--|
| DATE | OPPONENT | | SCORE | INNINGS | PITCHER OF RECORD | TIME | | | | |
| Feb. 7 | Colorado State | L | 1-4 | 7 | Howell (L 0-1) | 2:09 | | | | |
| Feb. 8 | Seattle | W | 10-0 | 7 | Almond (W 1-0) | 2:09 | | | | |
| Feb. 8 | Nevada | L | 6-14 | 7 | Howell (L 0-2) | 2:46 | | | | |
| Feb. 9 | No. 6 Tennessee | L | 3-6 | 7 | Almond (L 1-1) | 2:30 | | | | |
| Feb. 9 | Idaho State | W | 7-4 | 7 | Umphlett (W 1-0) | 2:20 | | | | |
| Feb. 14 | No. 20 Hawai'i | W | 4-2 | 7 | Almond (W 2-1) | 1:45 | | | | |
| Feb. 15 | Oregon State | L | 3-7 | 7 | Almond (L 2-2) | 1:37 | | | | |
| Feb. 15 | Louisiana Monroe | L | 5-6 | 7 | Howell (L 0-3) | 2:00 | | | | |
| Feb. 16 | CS Fullerton | W | 4-3 | 7 | Howell (W 1-3) | 2:03 | | | | |
| Feb. 16 | Portland State | L | 3-5 | 7 | Howell (L 1-4) | 1:50 | | | | |
| Feb. 21 | No. 11 LSU | L | 6-10 | 7 | Umphlett (L 1-1) | 2:24 | | | | |
| Feb. 21 | Oklahoma State | L | 2-3 | 7 | Almond (L 2-3) | 2:30 | | | | |
| Feb. 22 | UNLV | W | 5-3 | 7 | Howell (W 2-4) | 2:07 | | | | |
| Feb. 23 | Northwestern | L | 1-4 | 7 | Howell (L 2-5) | 2:06 | | | | |
| Feb. 23 | UC Santa Barbara | L | 10-12 | 8 | Howell (L 2-6) | 3:05 | | | | |

STARTING LINEUP BY LINEUP SPOT

| - 0 | - | | |
|---------------------|---|---|---|
| run 1 | | 2 | |
| runs 2 | | 2 | |
| runs 1 | | | |
| runs | | 2 | |
| runs | | – | ı |
| runs | | | |
| runs | | | |
| runs | | | 6 |
| runs | | 1 | |
| 0 runs | | | (|
| 1 runs ₁ | | | |
| 2+ runs | | | : |
| | | | |

5TH SPOT: 16 CLAYTON, JC 14 (4-10) 12 ARNOLD, Megan 5 (3-2) 1 MILLETT, Lacey 1 (1-0)

2ND SPOT:

1 MILLETT, Lacey 8 (2-6) 6 HICKEN, Bailie 6 (2-4) 16 CLAYTON, JC 1 (1-0)

3RD SPOT:

2 BRAVO, Gordy 12 (3-9) 31 MANUMA, Katie 2 (1-1) 6 HICKEN, Bailie 1 (1-0)

CLEANUP:

31 MANUMA, Katie 12 (3-9) 12 ARNOLD, Megan 2 (1-1) 2 BRAVO, Gordy 1 (1-0)

3 DUCKWORTH, Carl 7 (1-6)

5 SHAMO-HUDSON, 3 (1-2)

6TH SPOT:

3 DUCKWORTH, Carl 4 (2-2) 12 ARNOLD, Megan 4 (0-4) 5 SHAMO-HUDSON, 3 (1-2) 24 GOAR, Jenna 2 (1-1) 33 ROBB, MADISEN 1 (0-1) 31 MANUMA, Katie 1 (1-0)

7TH SPOT:

33 ROBB, MADISEN 6 (3-3) 5 SHAMO-HUDSON, 4 (0-4) 4 ROBINSON-BRAWL 1 (0-1) 3 DUCKWORTH, Carl 1 (0-1) 24 GOAR, Jenna 1 (1-0) 25 TAUALI'I, Coco 1 (0-1) 9 DAVIS, Mylee 1 (1-0)

8TH SPOT:

4 ROBINSON-BRAWL 6 (2-4) 25 TAUALI'I, Coco 3 (1-2) 33 ROBB, MADISEN 3 (0-3) 24 GOAR, Jenna 1 (1-0) 5 SHAMO-HUDSON, 1 (1-0) 14 HUDSON, Anna 1 (0-1)

9TH SPOT:

4 ROBINSON-BRAWL 5 (2-3) 25 TAUALI'I, Coco 3 (2-1) 14 HUDSON, Anna 2 (0-2) 6 HICKEN, Bailie 2 (1-1) 9 DAVIS, Mylee 2 (0-2) 1 MILLETT, Lacey 1 (0-1)

| В | YU SOFTBALL | | | | | ALPHABETICAL ROSTER AND | CAREER HIGHS |
|----|-------------------------|--------|-----|-----|--|--|------------------------------|
| No | . Name | Pos. | Ht. | Yr. | Hometown (Previous School) | | |
| 8 | Tori Almond | Р | 6-1 | Jr. | South Jordan, UT (Bingham HS) | _ | |
| 12 | Megan Arnold | C, 1B | 5-8 | So. | Yorba Linda, CA (Esperanza HS) | <u></u> | |
| 2 | Marissa "Gordy" Bravo | OF, 2B | 5-2 | Fr. | Upland, CA (Eleanor Roosevelt HS) | Pronounciation Guide | _ |
| 4 | Ashlee Brawley Robinson | 3B | 5-6 | Jr. | Vail, AZ (University of Arizona) | Jenna Goar | Gore |
| 16 | JC Clayton | SS | 5-5 | Sr. | Hollister, CA (San Benito HS) | Katie ManumaCoryn Tauali'i | Mah-NEW-mah Tau-wa-lee-ee |
| 9 | Mylee Davis | С | 5-5 | So. | Scottsdale, Ariz. (Bloomington South HS) | Alexandra Hudson Shamo | Sha-moh |
| 3 | Carly Duckworth | OF | 5-7 | Jr. | Highland, Utah (Utah) | | Ona mon |
| 24 | Jenna Goar | C, 1B | 5-9 | Jr. | La Verne, Calif. (Bonita HS) | _ | |
| 6 | Bailie Hicken | OF | 5-6 | Sr. | Las Vegas, Nev. (Bishop Gorman HS) | _ | |
| 11 | Hannah Howell | Р | 5-3 | Sr. | Parker, Colo. (Chaparral HS) | _ | |
| 14 | Anna Hudson | С | 5-5 | So. | Wellesley, Mass. (Wellesley HS) | <u></u> | |
| 5 | Alexandra Hudson Shamo | OF | 5-2 | Sr. | Alpine, Utah (Lone Peak HS | _ | |
| 31 | Katie Manuma | С | 5-8 | So. | Orem, Utah (Orem HS | Head Coach: Gordon Eakir | n (11th year) |
| 1 | Lacey Millett | OF | 5-6 | So. | Folsom, CA/Folsom HS) | Associate Head Coach: V | aughn Alvey (11th |
| 0 | Mercedes O'Connor | С | 5-5 | Fr. | Huntington Beach, CA (Edison HS) | year) | : (OH) |
| 33 | Madisen Robb | 2B, 3B | 5-3 | Jr. | Vernal, UT (Unitah HS) | Assistant Coach: Neta Le'Athletic Trainer: Chris Lind | , , , |
| 13 | McKenzie St. Clair | OF | 5-5 | Fr. | Peoria, AZ (Sunrise Mountain HS) | Atmetic Trainer: Chilis Line | ie (14tii year) |
| 25 | Coryn "Coco" Tauali'i | C, 2B | 5-4 | Fr. | Torrance, CA (Torrance HS) | | |
| 10 | Caroline Umphlett | Р | 6-1 | So. | Elizabeth City, NC (Northeastern HS) | | |

| | son & Career High Summ | | IPI- | 201 | Tabal Daniel |
|-----|---------------------------|---|--|---|--|
| No. | Name Mercedes O'Connor | Runs Season: Career: | Hits | RBI | Total Bases |
| 1 | Lacey Millett | Season: 2 vs. Nevada, Hawai'i Career: 2 vs. Nevada, Hawai'i ('13) | 3 vs. Nevada, Hawai'i 3 vs. Nevada, Hawai'i (13') | 1, three times 1, four times | 3 vs. Nevada, Hawai'i 3 vs. Nevada, Hawai'i ('13) |
| 2 | Marissa Bravo | Season: 2 vs. Seattle, ISU Career: 2 vs. CSU, ISU ('13) | 4 vs. Idaho State 4 vs. Idaho State ('13) | 2 vs. Idaho State, LSU 2 vs. Idaho State, LSU ('13 | 4, vs. Seattle, ISU) 4, vs. Seattle, ISU ('13) |
| 3 | Carly Duckworth | Season: 1, seven times Career: 4 at Colorado St. ('11) | 2 vs. LSU 3 vs. UC Davis ('12) | 1, four times 3, five times | 2 vs. Colorado St., Oregor St. 6 at Colorado St. ('11) |
| 4 | Ashlee Brawley Robinson | Season:1, three times Career: 2 vs. Charlotte ('12), SUU ('12) | 2 vs. CS Fullerton 3 at Nevada ('12) | 2 vs. Seattle 4 vs. UKMC ('12) | 3 vs. Seattle 7 at Nevada ('12) |
| 5 | Alexandra Hudson Shamo | Season: 1, three times Career: 3 vs. Ole Miss ('11) | 3 vs. UNLV 3, three times | 1 vs. UNLV 3 vs. SUU ('10), UCSB ('12 | 3 vs. Louisiana Monroe 2) 7 vs. Maine ('10) |
| 6 | Bailie Hicken | Season: 1, four times Career: 2, three times | 1, five times 2, three times | 1 vs. CS Fullerton 1 vs. CS Fullerton ('13) | 1, three times 2, three times |
| 9 | Mylee Davis | Season: 1, three times Career: 1 vs. Seattle, Nevada ('13) | 1 vs. Seattle, Nevada 1 vs. Seattle, Nevada ('13) | 2 vs. Seattle 2 vs. Seattle ('13) | 1 vs. Seattle, Nevada 1 vs. Settle, Nevada ('13) |
| 12 | Megan Arnold | Season: 1 vs. Hawai'i, LSU Career: 1, four times | 2 vs. Colorado State 2, vs. USU ('12), CSU ('13) | 2 vs. LSU 4 vs. UMKC ('12) | 4 vs. LSU 5 vs. Utah State ('12) |
| 13 | McKenzie St. Clair | Season: Career: | | | |
| 14 | Anna Hudson | Season: 2 vs. UC Santa Barbara Career: 2 vs. Purdue ('12) | 1 vs. UC Santa Barbara 1, six times | 2 vs. Purdue ('12) | 1 vs. UC Santa Barbara 4 vs. Purdue ('12) |
| 16 | JC Clayton | Season: 2 vs. Seattle, LSU Career: 4 at UNLV ('10), Memphis (12') | 3 vs. Idaho State 4, three times | 2 vs. Idado State 3, four times | 3 vs. Idaho State 6 vs. Utah ('10) |
| 24 | Jenna Goar | Season: 1, three times Career: 2 vs. UMKC (12') | 1, five times 2 vs. Seattle ('11), Memphis ('12) | 2 vs. Idaho State 3 vs. Memphis ('12) | 2 vs. Louisiana Monroe 4 vs. Oregon St. ('12) |
| 25 | Coryn Tauali'i | Season: 2 vs. Santa Barbara Career: 2 vs. UC Santa Barbara ('13) | 1 vs. five times 1 vs. five times ('13) | 1 vs. Portland State 1 vs. Portland State | 1, four times 1, four times ('13) |
| 31 | Katie Manuma | Season: 2 vs. Seattle Career: 2, eight times | 2 vs. Idaho St., Oregon St. 3 vs. Texas Tech ('11) | 4 vs. UC Santa Barbara 4 vs. UC Santa Barbara ('13) | 5 vs. Oregon State 8 at Nevada ('12) |
| 33 | Madisen Robb | Season: 1 four times Career: 2, three times | 1, five times 2, four times | 3 vs. Louisiana Monroe 3 vs. Louisiana Monroe ('13 | 4 vs. Louisiana Monroe 3)6 vs. Colorado St. ('11) |

BYU SOFTBALL GORDON EAKIN

Eakin at a Glance

-Record of 416-175 (.704) in his 11th year as head coach

-Former USA National Team hitting coach

-Highest winning percentage in MWC history in MWC games (.750) and overall

-Guided BYU to five Mountain West Conference championships in the last seven years (2005, 2007, 2009, 2010, 2011) while never finishing lower than third in the conference

-Also led BYU to the WAC tournament championship in 2012

-Three-time MWC Coach of the Year (2009, 2010, 2011)

-Led BYU to first-ever NCAA Super Regional appearance in 2010 and eight-straight NCAA tournament appearances overall

-Coached 11 All-Americans

-Coached 7 MWC Players of the Year, 1 WAC Player of the Year, 3 MWC Freshmen of the Year and 2 MWC Pitchers of the Year

-Coached 21 All-Region performers, 22 All-MWC performers and 3 All-WAC performers

-Guided BYU to top-ten national finishes in slugging percentage six times, home runs per game six times, batting average four times and scoring four times

-Coached two players who would go on to play professionally, including MWC Player of the Year Angeline Quiocho who finished first in the nation in home runs per game and RBI per game in 2010





BYU head coach Gordon Eakin

Eakin is entering his 11th season as the Cougars' head coach and his 14th season at BYU overall.

Eakin was named head coach in July 2002 after working as an assistant coach since the softball program's inception in 2000. Since that time he has led the Cougars to five Mountain West Conference championships, one Western Athletic Conference tournament championship and eight NCAA tournament appearances.

As MWC Coach of the Year three-straight years (2009, 2010, 2011) he has coached eleven All-Americans, seven MWC Players of the Year, one WAC Player of the Year, three MWC Freshmen of the Year and two MWC Pitchers of the Year during his tenure.

In 2010, Eaking guided the Cougars to 46 wins, the most in school history, as BYU advanced to the NCAA Super Regionals for the first time ever with wins over East Carolina and host Texas before ending its season at national runner-up Arizona. The Cougars finished second in the country in batting average, seventh in scoring and ninth in slugging percentage as a team last season.

Known as one of the best hitting coaches in the country, Eakin has helped BYU finish in the top-ten nationally six times in slugging percentage, six times in home runs per game, four times in batting average and four times in scoring.

In addition to his duties at BYU, Eakin has also been an assistant coach and the hitting coach for the USA National Team since 2009. In the summer of 2010, Eakin helped guide the National Team to a 17-2 record as USA won the World Championship in Venezuela, the World Cup in Oklahoma and the Japan Cup championship in Sendai, Japan.

Before entering the coaching ranks, Eakin was a successful baseball and softball player. After playing collegiate baseball at the University of Utah, Eakin signed with the Oakland Athletics organization where he played for three years.

Eakin went on to join the United States All-Star team, playing in three U.S. Olympic sports festivals in 1986, 1993 and 1994, winning bronze, silver and gold, respectively. While on the team, Eakin was honored on the ISC All-World First Team and was an ASA All-American. He would later go on to play shortstop on the internationally ranked Larry H. Miller Toyota Fast Pitch team, eventually earning induction into the Utah Fast Pitch Hall of Fame in 1998.

Eakin is a native of Holladay, Utah, and graduated from Granite High. He currently resides in Sandy, Utah, and is married to Barbi. They are the parents of three children (Alicia, Ryan & Parker) and have four grandsons.

| Coaching | g Statistics | | | |
|----------|----------------|---------------|-------------------|--------------|
| Year | Overall | Con. Record | Conference Finish | NCAA Result |
| 2003 | 36-17 | 10-7 | 3rd/MWC | - |
| 2004 | 34-18 | 11-8 | 3rd/MWC | - |
| 2005 | 45-14 | 16-2 | 1st/MWC | 1-2 |
| 2006 | 43-22 | 15-5 | 2nd/MWC | 1-2 |
| 2007 | 43-20 | 16-4 | 1st /MWC | 2-2 |
| 2008 | 44-20 | 14-6 | 2nd/MWC | 1-2 |
| 2009 | 40-18 | 12-2 | 1st/MWC | 2-2 |
| 2010 | 46-13 | 12-3 | 1st/MWC | 3-2 |
| 2011 | 40-18 | 11-2 | 1st/MWC | 2-2 |
| 2012 | 45-15 | 15-4 | 1st/WAC | 2-2 |
| TOTAL | 416-175 (.704) | 132-43 (.754) | - | 13-16 (.448) |
| (10 Seas | sons) | | | |
| | | | | |

Tori Almond 6-1 Junior Pitcher South Jordan, UT

2013 Highlights

-Struck out a career-high 13 batters in her first win against Seattle (10-0)

-Pitched a full game against Hawai'i en route to the 4-2 upset of the No. 20 Rainbow Wahine

Season Highs

Innings: 7.0 vs. Seattle, Hawai'i Strikeouts: 13 vs. Seattle

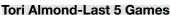
#8

Career Highs

Innings: 8.0 @ Utah Valley

(5/2/12)

Strikeouts: 13 vs. Seattle (2/8/13)



| Date | Opponent | ΙP | Н | R | ER | ВВ | so | 2B | 3B | HR | AB | HBP | W | L | AVG. | ERA |
|------|----------------|-----|---|---|----|----|----|----|----|----|----|-----|---|---|------|------|
| 2/21 | Oklahoma State | 6.0 | 5 | 3 | 2 | 2 | 5 | 1 | 0 | 1 | 21 | 0 | - | 1 | .238 | 2.33 |
| 2/22 | UNLV | 3.0 | 3 | 3 | 2 | 1 | 2 | 1 | 0 | 0 | 11 | 0 | - | - | .273 | 4.67 |
| 2/23 | Northwestern | 0.0 | 0 | 0 | 0 | 2 | 0 | 0 | 0 | 0 | 0 | 0 | - | - | N/A | - |

Almond Career State

| AIIIIOII | u Cai | CCI O | เลเจ | | | | | | | | | | | | | | |
|----------|-------|-------|------|----|----|-----|----|-------|-----|-----|----|-----|-----|----|----|----|--------|
| Year | ERA | W-L | APP | GS | CG | SHO | SV | ΙP | Н | R | ER | BB | SO | 2B | 3B | HR | B/AVG. |
| 2011 | 3.13 | 10-4 | 23 | 16 | 4 | 4 | 0 | 85.0 | 77 | 42 | 38 | 51 | 96 | 8 | 1 | 6 | .238 |
| 2012 | 2.00 | 20-4 | 36 | 23 | 11 | 4 | 0 | 139.2 | 98 | 54 | 40 | 85 | 154 | 16 | 0 | 9 | .195 |
| 2013 | 3.53 | 2-3 | 11 | 7 | 3 | 1 | 0 | 39.2 | 37 | 26 | 20 | 20 | 45 | 9 | 1 | 4 | .248 |
| TOTAL | 2.60 | 32-11 | 70 | 46 | 18 | 9 | 0 | 264.1 | 212 | 122 | 98 | 156 | 295 | 33 | 2 | 19 | .217 |



Megan Arnold 5-8 Sophomore Catcher, 3B Yorba Linda, CA

#12

2013 Highlights

-Hit her first home run of the season against No. 11 LSU



Home Runs: 1 vs. No. 11 LSU RBI: 2 vs. LSU Walks: 2 vs. Nevada

Career Highs Runs: 1, four times

Hits: 2 vs. Utah St. ('12), Colorado St. '(13)

Doubles: 1, two times

Triples:

Home Runs: 1, three times RBI: 4 vs. UKMC (3/27/12)

Walks: 2 vs. Utah St. ('12), Nevada ('13)

Stolen Bases:



| 9 | | | | | | | | | | | | | | | |
|------|------------------|-----|----|---|---|-----|----|----|----|----|-------|----|-----|---|------|
| Date | Opponent | GS | AB | R | Н | RBI | 2B | 3B | HR | BB | SLG | SB | SAC | K | AVG. |
| 2/21 | No. 11 LSU | Yes | 4 | 1 | 1 | 2 | 0 | 0 | 1 | 0 | 1.000 | 0 | 0 | 2 | .250 |
| 2/21 | Oklahoma State | Yes | 3 | 0 | 1 | 0 | 0 | 0 | 0 | 0 | .333 | 0 | 0 | 2 | .333 |
| 2/22 | UNLV | No | 0 | 0 | 0 | 1 | 0 | 0 | 0 | 0 | N/A | 0 | 1 | 0 | .000 |
| 2/23 | Northwestern | Yes | 2 | 0 | 0 | 0 | 0 | 0 | 0 | 0 | .000 | 0 | 0 | 1 | .000 |
| 2/23 | UC Santa Barbara | Yes | 4 | 0 | 0 | 0 | 0 | 0 | 0 | 0 | .000 | 0 | 0 | 1 | .000 |
| | | | | | | | | | | | | | | | |

| A rno | _ | COROOK | Ctata |
|-------|---|--------|-------|
| Arno | u | Career | อเลเร |

| | 30 | 8 | .196 | 46 | 3 | 9 | 2 | 0 | 2 | 10 | 19 | | 4 | SO 15 8 | 0 | 1 | |
|-------|----|----|------|----|---|----|---|---|---|----|----|------|---|---------------|---|----|--|
| Total | 43 | 19 | .182 | 77 | 5 | 14 | 2 | 0 | 3 | 13 | 27 | .325 | 8 | 23 | 0 | 59 | |





BYU SOFTBALL PLAYER PROFILES



Marissa "Gordy" Bravo 5-2 Freshman Outfield, 2B Upland, CA

2013 Highlights

-Hit a perfect 3 for 3 and 4 for 4 in two of the first five games of the season (vs. Seattle, Idaho St.)

Season Highs

Runs: 2 vs. Seattle, Idaho State

Hits: 4 vs. Idaho State Doubles: 1, four times

Triples: Home Runs:

RBI: 2 vs. Idaho State Walks: 1, three times

Career Highs

Runs: 2 vs. Seattle, Idaho State ('13) Hits: 4 vs. Idaho State ('13)

Doubles: 1, four times

Triples:

Home Runs:

RBI: 2 vs. Idaho State ('13) Walks: 1, three times

| | | | _ |
|-------|---------|---------|-------|
| Gordy | Rrav∩-l | l aet 5 | Games |

| Date | Opponent | GS | AB | R | Н | RBI | 2B | 3B | HR | BB | SLG | SB | SAC | Κ | AVG. |
|------|------------------|-----|----|---|---|-----|----|----|----|----|-------|----|-----|---|------|
| 2/21 | No. 11 LSU | Yes | 4 | 0 | 2 | 2 | 1 | 0 | 0 | 0 | .750 | 0 | 0 | 0 | .500 |
| 2/22 | Oklahoma State | Yes | 3 | 0 | 1 | 1 | 0 | 0 | 0 | 0 | .333 | 0 | 1 | 1 | .333 |
| 2/22 | UNLV | Yes | 3 | 1 | 2 | 1 | 1 | 0 | 0 | 1 | 1.000 | 0 | 0 | 0 | .667 |
| 2/23 | Northwestern | Yes | 3 | 0 | 1 | 0 | 0 | 0 | 0 | 0 | .333 | 0 | 0 | 1 | .333 |
| 2/23 | UC Santa Barbara | Yes | 3 | 1 | 2 | 1 | 0 | 0 | 0 | 1 | .667 | 0 | 0 | 1 | .667 |

Bravo Career Stats

GP GS AVG. AB ТВ SLG% SO SB PO Year R H 2B 3B HR RBI BB 2013 13 13 .476 42 6 20 0 0 9 .571 3 9 1

Total 13 13 .476 42 6 20 4 0 0 9 24 .571 3 9 1 5





Ashlee Brawley Robinson 5-6 Junior 3B Vail, AZ

2013 Highlights

Season Highs
Runs: 1, four times
Hits: 2 vs. CS Fullerton
Doubles: 1, vs. Idaho State
Triples: 1 vs. Seattle
Home Runs:

RBI: 2 vs. Seattle

Walks: 1 vs. Colorado St., Nevada, Tenn

Career Highs
Runs: 2, two times
Hits: 3, two times
Doubles: 1, four times

Triples: 1 @ UVU ('12), vs. Seattle ('13)

Home Runs: 1, two times RBI: 4 vs. UMKC (3/27/12) Walks: 2 vs. Baylor (3/12/11)

| A a b l a a | Drowley | Robinson- | 1 aat 5 6 | ' |
|-------------|---------|-----------|-----------|----------|
| | | | | |
| | | | | |

| Date | Opponent | GS | AB | R | Н | RBI | 2B | 3B | HR | BB | SLG | SB | SAC | K | AVG. |
|------|------------------|-----|----|---|---|-----|----|----|----|----|------|----|-----|---|------|
| 2/21 | No. 11 LSU | Yes | 1 | 0 | 0 | 0 | 0 | 0 | 0 | 0 | .000 | 0 | 2 | 1 | .000 |
| 2/21 | Oklahoma State | Yes | 3 | 0 | 0 | 0 | 0 | 0 | 0 | 0 | .000 | 0 | 0 | 1 | .000 |
| 2/22 | UNLV | Yes | 2 | 0 | 0 | 0 | 0 | 0 | 0 | 0 | .000 | 0 | 0 | 0 | .000 |
| 2/23 | Northwestern | Yes | 3 | 0 | 0 | 0 | 0 | 0 | 0 | 0 | .000 | 0 | 0 | 2 | .000 |
| 2/23 | UC Santa Barbara | Yes | 2 | 0 | 0 | 0 | 0 | 0 | 0 | 0 | .000 | 0 | 0 | 0 | .000 |

Robinson Career Stats

| Total | 60 | 55 | .250 | 144 | 22 | 36 | 5 | 2 | 2 | 21 | 51 | .354 | 16 | 33 | 2 | 52 |
|-------|----|----|------|-----|----|----|----|----|----|-----|----|------|----|----|----|----|
| | | | | | | | | | | | | | | | | |
| 2013 | 13 | 12 | .200 | 30 | 4 | 6 | 1 | 1 | 0 | 3 | 9 | .300 | 3 | 10 | 0 | 13 |
| 2012 | 47 | 43 | .263 | 114 | 18 | 30 | 4 | 1 | 2 | 18 | 42 | .368 | 13 | 23 | 2 | 39 |
| Year | GP | GS | AVG. | AB | R | Н | 2B | 3B | HR | RBI | TB | SLG% | BB | SO | SB | PO |





2013 Highlights

-Named to the Top 50 Watch List for the 2013 USA Softball Collegiate Player of the Year

-Has a hit in every game except for against Colorado State and is on a 14-game hitting streak

Season Highs Runs: 2 vs. Seattle, LSU Hits: 3 vs. Idaho State Doubles: Triples: Home Runs: RBI: 2 vs. Idaho State Walks: 1, four times

Career Highs Runs: 4, two times Hits: 4, three times Doubles: 3 vs. Utah (4/10/10) Triples: 1, eight times Home Runs: RBI: 3, four times Walks: 3, two times

| JC Cla | yton-Last 5 Ga | mes | | | | | | | | | | | | | |
|--------|------------------|-----|----|---|---|-----|----|----|----|----|-------|----|-----|---|-------|
| Date | Opponent | GS | AB | R | Н | RBI | 2B | 3B | HR | BB | SLG | SB | SAC | Κ | AVG. |
| 2/21 | No. 11 LSU | Yes | 4 | 2 | 2 | 0 | 0 | 0 | 0 | 0 | .500 | 0 | 0 | 1 | .500 |
| 2/21 | Oklahoma State | Yes | 1 | 1 | 1 | 0 | 0 | 0 | 0 | 1 | 1.000 | 0 | 1 | 0 | 1.000 |
| 2/22 | UNLV | Yes | 3 | 1 | 2 | 0 | 0 | 0 | 0 | 1 | .667 | 0 | 0 | 0 | .667 |
| 2/23 | Northwestern | Yes | 3 | 0 | 2 | 0 | 0 | 0 | 0 | 1 | .667 | 0 | 0 | 0 | .667 |
| 2/23 | UC Santa Barbara | Yes | 3 | 0 | 1 | 0 | 0 | 0 | 0 | 0 | .333 | 0 | 0 | 0 | .333 |
| | | | | | | | | | | | | | | | |

| Clayto | on Ca | reer | Stats | | | | | | | | | | | | | |
|--------|-------|------|-------|-----|-----|-----|----|----|----|-----|-----|------|----|----|----|-----|
| Year | GP | GS | AVG. | AB | R | Н | 2B | 3B | HR | RBI | TB | SLG% | BB | SO | SB | PO |
| 2010 | 56 | 54 | .430 | 186 | 56 | 80 | 9 | 2 | 0 | 17 | 93 | .500 | 18 | 25 | 10 | 55 |
| 2011 | 56 | 56 | .373 | 177 | 37 | 66 | 4 | 2 | 0 | 28 | 74 | .418 | 22 | 29 | 7 | 74 |
| 2012 | 59 | 59 | .405 | 195 | 53 | 79 | 3 | 3 | 0 | 20 | 90 | .462 | 24 | 28 | 13 | 86 |
| 2013 | 15 | 15 | .442 | 52 | 10 | 23 | 0 | 0 | 0 | 6 | 23 | .442 | 4 | 5 | 1 | 28 |
| Total | 186 | 184 | .407 | 610 | 156 | 248 | 16 | 8 | 0 | 71 | 280 | .459 | 68 | 87 | 31 | 243 |





Mylee Davis 5-5 Sophomore Catcher Syracuse, UT

2013 Highlights

Season Highs Runs: 1, three times Hits: 1 vs. Seattle, Nevada Doubles: Triples: Home Runs: RBI: 2 vs. Seattle Walks: 2 vs. Nevada

Career Highs Runs: 1, three times Hits: 1 vs. Seattle, Nevada ('13) Doubles: Triples:

Home Runs: RBI: 2 vs. Seattle ('13) Walks: 2 vs. Nevada ('13)

| wyiee i | Davis-Last 5 Ga | ames | 3 | | | | | | | | | | | | |
|---------|------------------|------|----|---|---|-----|----|----|----|----|------|----|-----|---|------|
| Date | Opponent | GS | AB | R | Н | RBI | 2B | 3B | HR | BB | SLG | SB | SAC | K | AVG. |
| 2/22 | UNLV | Yes | 4 | 0 | 0 | 0 | 0 | 0 | 0 | 0 | .000 | 0 | 0 | 0 | .000 |
| 2/23 | UC Santa Barbara | No | 1 | 1 | 0 | 0 | 0 | 0 | 0 | 0 | .000 | 0 | 0 | 0 | .000 |

| Davis Year 2013 | GP | GS | AVG. | | | | | | | | | SLG% .200 | BB 2 | | SB 0 | |
|-----------------------|----|----|------|----|---|---|---|---|---|---|---|--------------|---------|---|---------|----|
| Total | 6 | 3 | .200 | 10 | 3 | 2 | 0 | 0 | 0 | 2 | 2 | .200 | 2 | 0 | 0 | 22 |

Carly Duckworth 5-7 Junior Outfield Salt Lake City, UT

2013 Highlights

-Turned a 7-3 double play against No. 20 Hawai'i after making a catch in left field and then gunning the runner down at first base

Season Highs Runs: 1, seven times Hits: 2 vs. LSU

Doubles: 1 vs. Colorado St., Oregon St.

Triples: Home Runs: RBI: 1, four times Walks: 2 vs. Nevada

Career Highs Runs: 4 at Colorado St. (5/5/11) Hits: 3 vs. UC Davis (3/16/12) Doubles: 2 vs. LIU Brooklyn (2/25/12) Triples:

Home Runs: 1, nine times RBI: 3, six times Walks: 2, four times

| Carly Duckworth-Last 5 Games | | | | | | | | | | | | | | |
|------------------------------|--|---|---|---|---|---|--|---|--|--|---|--|---|--|
| Opponent | GS | AB | R | Н | RBI | 2B | 3B | HR | BB | SLG | SB | SAC | Κ | AVG. |
| No. 11 LSU | Yes | 3 | 1 | 2 | 0 | 0 | 0 | 0 | 0 | .667 | 1 | 0 | 1 | .667 |
| Oklahoma State | Yes | 3 | 0 | 0 | 0 | 0 | 0 | 0 | 0 | .000 | 0 | 0 | 2 | .000 |
| UNLV | No | 0 | 1 | 0 | 0 | 0 | 0 | 0 | 0 | N/A | 0 | 0 | 0 | N/A |
| Northwestern | Yes | 1 | 0 | 0 | 0 | 0 | 0 | 0 | 1 | .000 | 0 | 0 | 1 | .000 |
| UC Santa Barbara | No | 2 | 1 | 1 | 0 | 0 | 0 | 0 | 0 | .500 | 0 | 0 | 0 | .500 |
| | Opponent No. 11 LSU Oklahoma State UNLV Northwestern | OpponentGSNo. 11 LSUYesOklahoma StateYesUNLVNoNorthwesternYes | Opponent GS AB No. 11 LSU Yes 3 Oklahoma State Yes 3 UNLV No 0 Northwestern Yes 1 | Opponent GS AB R No. 11 LSU Yes 3 1 Oklahoma State Yes 3 0 UNLV No 0 1 Northwestern Yes 1 0 | Opponent GS AB R H No. 11 LSU Yes 3 1 2 Oklahoma State Yes 3 0 0 UNLV No 0 1 0 Northwestern Yes 1 0 0 | Opponent GS AB R H RBI No. 11 LSU Yes 3 1 2 0 Oklahoma State Yes 3 0 0 0 UNLV No 0 1 0 0 Northwestern Yes 1 0 0 0 | Opponent GS AB R H RBI 2B No. 11 LSU Yes 3 1 2 0 0 Oklahoma State Yes 3 0 0 0 0 UNLV No 0 1 0 0 0 Northwestern Yes 1 0 0 0 0 | Opponent GS AB R H RBI 2B 3B No. 11 LSU Yes 3 1 2 0 0 0 Oklahoma State Yes 3 0 0 0 0 0 UNLV No 0 1 0 0 0 0 Northwestern Yes 1 0 0 0 0 0 | Opponent GS AB R H RBI 2B 3B HR No. 11 LSU Yes 3 1 2 0 0 0 0 Oklahoma State Yes 3 0 0 0 0 0 0 UNLV No 0 1 0 0 0 0 0 Northwestern Yes 1 0 0 0 0 0 | Opponent GS AB R H RBI 2B 3B HR BB No. 11 LSU Yes 3 1 2 0 0 0 0 0 Oklahoma State Yes 3 0 1 0 | Opponent GS AB R H RBI 2B 3B HR BB SLG No. 11 LSU Yes 3 1 2 0 0 0 0 667 Oklahoma State Yes 3 0< | Opponent GS AB R H RBI 2B 3B HR BB SLG SB No. 11 LSU Yes 3 1 2 0 0 0 0 .067 1 Oklahoma State Yes 3 0 0 0 0 0 .00 .00 0 UNLV No 0 1 0 0 0 0 0 N/A 0 Northwestern Yes 1 0 0 0 0 0 1 .000 0 | Opponent GS AB R H RBI 2B HR BB SLG SB SAC No. 11 LSU Yes 3 1 2 0 0 0 0 .667 1 0 Oklahoma State Yes 3 0 0 0 0 0 .00 < | Opponent GS AB R H RBI 2B 3B HR BB SLG SB SAC K No. 11 LSU Yes 3 1 2 0 0 0 0 .667 1 0 1 Oklahoma State Yes 3 0 <t< td=""></t<> |

| Duckw | orth | Car | eer St | ats | | | | | | | | | | | | | |
|-------|------|-----|--------|-----|----|----|----|----|----|-----|----|------|----|----|----|----|---|
| Year | GP | GS | AVG. | AB | R | Н | 2B | 3B | HR | RBI | ТВ | SLG% | BB | SO | SB | PO | |
| 2011 | 46 | 36 | .281 | 96 | 26 | 27 | 6 | 0 | 7 | 22 | 54 | .563 | 12 | 22 | 3 | 19 | |
| 2012 | 42 | 26 | .267 | 75 | 23 | 20 | 3 | 0 | 3 | 17 | 32 | .427 | 13 | 26 | 3 | 26 | |
| 2013 | 15 | 12 | .212 | 33 | 7 | 7 | 2 | 0 | 0 | 4 | 9 | .273 | 4 | 10 | 4 | 19 | |
| | | | | | | | | | | | | | | | | | |
| Total | 98 | 71 | .265 | 204 | 56 | 54 | 11 | 0 | 10 | 43 | 95 | .466 | 29 | 58 | 10 | 64 | |
| | | | | | | | | | | | | | | | | | _ |



Jenna Goar 5-9 Junior Catcher, 1B Littleton, CO

2013 Highlights



Season Highs

Runs: 1 vs. Seattle, Louisiana Monroe

Hits: 1, four times

Doubles: 1 vs. Louisiana Monroe

Triples: Home Runs:

RBI: 2 vs. Idaho State Walks: 1 vs. CS Fullerton

Career Highs Runs: 2 vs. UMKC (3/27/12)

Hits: 2, two times Doubles: 1, four times

Triples:

Home Runs: 1 vs. Oregon State (2/9/12)

RBI: 3 vs. Memphis (2/17/12) Walks: 1, three times

| lanna | Coor | oct 5 | Games |
|-------|------|-------|-------|
| | | | |

| John Godi Edot J Gamos | | | | | | | | | | | | | | |
|------------------------|--|---|---|---|---|---|--|---|--|---|---|--|---|--|
| ite Oppo | nent GS | AB | R | Н | RBI | 2B | 3B | HR | BB | SLG | SB | SAC | Κ | AVG. |
| 21 No. 1 | 1 LSU No | 0 | 0 | 0 | 0 | 0 | 0 | 0 | 1 | N/A | 0 | 0 | 0 | N/A |
| 21 Oklah | oma State No | 1 | 0 | 0 | 0 | 0 | 0 | 0 | 0 | .000 | 0 | 0 | 1 | .000 |
| 22 UNLV | Yes | 4 | 0 | 1 | 0 | 0 | 0 | 0 | 0 | .250 | 0 | 0 | 1 | .250 |
| 23 UC Sa | anta Barbara No | 2 | 1 | 0 | 1 | 0 | 0 | 0 | 0 | .000 | 0 | 0 | 1 | .000 |
| | te Oppo 21 No. 1 21 Oklah 22 UNLV | te Opponent GS 21 No. 11 LSU No 21 Oklahoma State No 22 UNLV Yes | te Opponent GS AB 21 No. 11 LSU No 0 21 Oklahoma State No 1 22 UNLV Yes 4 | te Opponent GS AB R 21 No. 11 LSU No 0 0 21 Oklahoma State No 1 0 22 UNLV Yes 4 0 | te Opponent GS AB R H 21 No. 11 LSU No 0 0 0 21 Oklahoma State No 1 0 0 22 UNLV Yes 4 0 1 | te Opponent GS AB R H RBI 21 No. 11 LSU No 0 0 0 0 21 Oklahoma State No 1 0 0 0 22 UNLV Yes 4 0 1 0 | te Opponent GS AB R H RBI 2B 21 No. 11 LSU No 0 0 0 0 0 21 Oklahoma State No 1 0 0 0 0 22 UNLV Yes 4 0 1 0 0 | te Opponent GS AB R H RBI 2B 3B 21 No. 11 LSU No 0 </td <td>te Opponent GS AB R H RBI 2B 3B HR 21 No. 11 LSU No 0<</td> <td>te Opponent GS AB R H RBI 2B 3B HR BB 21 No. 11 LSU No 0 0 0 0 0 0 0 1 21 Oklahoma State No 1 0 0 0 0 0 0 0 22 UNLV Yes 4 0 1 0 0 0 0 0</td> <td>te Opponent GS AB R H RBI 2B 3B HR BB SLG 21 No. 11 LSU No 0 0 0 0 0 0 1 N/A 21 Oklahoma State No 1 0</td> <td>te Opponent GS AB R H RBI 2B 3B HR BB SLG SB 21 No. 11 LSU No 0 0 0 0 0 0 1 N/A 0 21 Oklahoma State No 1 0</td> <td>te Opponent GS AB R H RBI 2B 3B HR BB SLG SB SAC 21 No. 11 LSU No 0 0 0 0 0 0 1 N/A 0 0 21 Oklahoma State No 1 0 <t< td=""><td>te Opponent GS AB R H RBI 2B 3B HR BB SLG SB SAC K 21 No. 11 LSU No 0 0 0 0 0 0 1 N/A 0 0 0 21 Oklahoma State No 1 0 <t< td=""></t<></td></t<></td> | te Opponent GS AB R H RBI 2B 3B HR 21 No. 11 LSU No 0< | te Opponent GS AB R H RBI 2B 3B HR BB 21 No. 11 LSU No 0 0 0 0 0 0 0 1 21 Oklahoma State No 1 0 0 0 0 0 0 0 22 UNLV Yes 4 0 1 0 0 0 0 0 | te Opponent GS AB R H RBI 2B 3B HR BB SLG 21 No. 11 LSU No 0 0 0 0 0 0 1 N/A 21 Oklahoma State No 1 0 | te Opponent GS AB R H RBI 2B 3B HR BB SLG SB 21 No. 11 LSU No 0 0 0 0 0 0 1 N/A 0 21 Oklahoma State No 1 0 | te Opponent GS AB R H RBI 2B 3B HR BB SLG SB SAC 21 No. 11 LSU No 0 0 0 0 0 0 1 N/A 0 0 21 Oklahoma State No 1 0 <t< td=""><td>te Opponent GS AB R H RBI 2B 3B HR BB SLG SB SAC K 21 No. 11 LSU No 0 0 0 0 0 0 1 N/A 0 0 0 21 Oklahoma State No 1 0 <t< td=""></t<></td></t<> | te Opponent GS AB R H RBI 2B 3B HR BB SLG SB SAC K 21 No. 11 LSU No 0 0 0 0 0 0 1 N/A 0 0 0 21 Oklahoma State No 1 0 <t< td=""></t<> |

| Goar | Career | State |
|--------------|---------------|-------|
| u uai | Jaicei | Juais |

| | | | | | | | | | | | | | | | | | |
|---------|----|----|---------|----|----|----|----|----|----|-----|----|------|----|----|----|----|--|
| Year | GP | GS | AVG. | AB | R | Н | 2B | 3B | HR | RBI | TB | SLG% | BB | SO | SB | PO | |
| 2011 | 11 | 1 | .375 | 8 | 2 | 3 | 0 | 0 | 0 | 2 | 3 | .375 | 2 | 1 | 0 | 13 | |
| 2012 | 23 | 9 | .179 | 39 | 5 | 7 | 3 | 0 | 1 | 10 | 13 | .340 | 1 | 7 | 0 | 62 | |
| 2013 | 11 | 4 | .250 | 20 | 3 | 4 | 1 | 0 | 0 | 5 | 6 | .300 | 2 | 4 | 0 | 8 | |
| Total | 45 | 14 | .224 | 67 | 10 | 14 | 4 | 0 | 1 | 17 | 22 | .328 | 5 | 12 | 0 | 83 | |



Bailie Hicken 5-6 Senior Outfield Highland, UT 2013 Highlights

#6

Season Highs
Runs: 1, four times
Hits: 1, five times
Doubles:
Triples:
Home Runs:
RBI: 1 vs. CS Fullerton
Walks: 2 vs. Colorado State

Career Highs
Runs: 2, three times
Hits: 2, three times
Doubles:
Triples:
Home Runs:
RBI: 1 vs. CS Fullerton ('13)

RBI: 1 vs. CS Fullerton ('13) Walks: 2, three times

| Bailie | Hicken-Last 5 | Game | 29 |
|--------|---------------|------|----|
| Date | Opponent | GS | Α |
| | | | |

| Date | Opponent | GS | AB | К | н | KBI | 2B | 38 | HK | BB | SLG | SB | SAC | K | AVG. |
|------|------------------|-----|----|---|---|-----|----|----|----|----|------|----|-----|---|------|
| 2/21 | No. 11 LSU | No | 0 | 1 | 0 | 0 | 0 | 0 | 0 | 0 | N/A | 0 | 0 | 0 | N/A |
| 2/21 | Oklahoma State | Yes | 4 | 0 | 1 | 0 | 0 | 0 | 0 | 0 | .250 | 0 | 0 | 1 | .250 |
| 2/22 | UNLV | No | 0 | 1 | 0 | 0 | 0 | 0 | 0 | 0 | N/A | 0 | 0 | 0 | N/A |
| 2/23 | Northwestern | Yes | 4 | 0 | 1 | 0 | 0 | 0 | 0 | 0 | .250 | 0 | 0 | 2 | .250 |
| 2/23 | UC Santa Barbara | No | 1 | 0 | 0 | 0 | 0 | 0 | 0 | 0 | .000 | 0 | 1 | 1 | .000 |
| | | | | | | | | | | | | | | | |

Hicken Career Stats GP RBI SLG% Year GS AVG. AB R H 2B 3B HR TB 2012 36 .233 12 43 18 10 0 0 0 0 18 .233 2013 15 .161 31 .161 9 5 5

Total 51 21 .203 74 22 15 0 0 0 1 23 .203 13 18 6 2





Hannah Howell 5-3 Senior Pitcher Winnfield, LA

2013 Highlights

-Pitched a season and career-high 7.2 innings against UC Santa Barbara

Season Highs

Innings: 7.2 vs. UC Santa Bar-

bara

SB PO

1

5

BB

10

3 8

so

10

Strikeouts: 7 vs. Nevada

Career Highs

Innings: 7.2 vs. UC Santa Bar-

bara ('13)

Strikeouts: 9 vs. SIUE (2/17/11)

| Hannah | Howell- | Last 5 | Games |
|--------|---------|--------|-------|
|--------|---------|--------|-------|

| Hailian Howell-Last o Games | | | | | | | | | | | | | | | | |
|-----------------------------|---------------|-----|----|---|----|----|----|----|----|----|----|-----|---|---|------|------|
| Date | Opponent | ΙP | Н | R | ER | BB | SO | 2B | 3B | HR | AB | HBP | W | L | AVG. | ERA |
| 2/21 | No. 11 LSU | 6.0 | 8 | 5 | 5 | 2 | 7 | 1 | 0 | 2 | 21 | 0 | - | - | .381 | 8.08 |
| 2/22 | UNLV | 6.1 | 1 | 0 | 0 | 1 | 3 | 1 | 0 | 0 | 14 | 0 | 1 | - | .071 | .00 |
| 2/23 | Northwestern | 4.0 | 8 | 4 | 1 | 1 | 3 | 1 | 0 | 0 | 25 | 1 | - | 1 | .320 | 1.00 |
| 2/23 | Santa Barbara | 3.1 | 12 | 8 | 2 | 1 | 4 | 3 | 1 | 0 | 37 | 0 | - | 1 | .324 | 2.74 |
| | | | | | | | | | | | | | | | | |

Howell Career Stats

| Year | ERA | W-L | APP | GS | CG | SHO | SV | ΙP | Н | R | ER | BB | SO | 2B | 3B | HR | B/AVG. |
|-------|------|-------|-----|----|----|-----|----|-------|-----|-----|-----|-----|-----|----|----|----|--------|
| 2010 | 3.76 | 3-1 | 25 | 2 | 0 | 0 | 1 | 41 | 43 | 36 | 22 | 18 | 47 | 8 | 0 | 6 | .253 |
| 2011 | 2.69 | 4-2 | 26 | 2 | 0 | 0 | 4 | 52 | 45 | 26 | 20 | 22 | 55 | 6 | 1 | 1 | .226 |
| 2012 | 2.74 | 20-8 | 45 | 29 | 13 | 3 | 2 | 196.2 | 215 | 99 | 77 | 51 | 137 | 32 | 2 | 23 | .277 |
| 2013 | 3.42 | 2-6 | 11 | 8 | 1 | 0 | 0 | 57.1 | 69 | 48 | 28 | 18 | 46 | 17 | 1 | 10 | .290 |
| Total | 2.97 | 29-17 | 107 | 41 | 14 | 3 | 7 | 347 | 372 | 209 | 147 | 109 | 285 | 63 | 4 | 40 | .269 |



BYU SOFTBALL PLAYER PROFILES

Anna Hudson 5-5 Sophomore Catcher Everett, WA

#14

Season Highs

Runs: 2 vs. UC Santa Barbara Hits: 1 vs. UC Santa Barbara

Doubles: Triples: Home Runs:

Walks: 1 vs. UC santa Brbara

Career Highs

Runs: 2 vs. Purdue ('12), Santa Barbara

('13)

Hits: 1, six times Doubles: Triples:

Home Runs: 1 vs. Purdue (3/15/12) RBI: 2 vs. Purdue (3/15/12)

Walks: 1 vs. Arizona State (3/15/12)

Anna Hudson-Last 5 Games

Date Opponent H RBI 2B GS AB R 3B HR BB SLG SB SAC K AVG. 2/23 UC Santa Barbara Yes 3 2 0 0 0 0 .333 0 0 1 .333

2013 Highlights

| Huds | on Ca | reer | Stats | |
|------|-------|------|-------|----|
| Year | | | AVG. | AB |
| 2012 | 31 | 27 | .114 | 44 |

HR RBI ТВ SLG% BB SO SB PO R н 2R 3B 3 5 0 0 8 .182 5 15 1 134 1 2013 .125 1 .125 3 0 14

39 30 3 5 8 .173 148 Total .115 49 0 0 18 1



Alexandra Hudson Shamo 5-2 Senior Outfield Everett, WA



2013 Highlights

-Had three hits and an RBI against UNLV



Doubles: 1 vs. Louisiana Monroe Triples: Home Runs:

RBI: 1 vs. UNLV

Season Highs Runs: 1, six times

Hits: 3 vs. UNLV

Walks: 3 vs. Northwestern

Career Highs

Runs: 3 vs. Ole Miss (2/11/11)

Hits: 3, three times Doubles: 1, 10 times Triples:

Home Runs: 1, two times

RBI: 3 at Southern Utah (5/4/10)

Walks: 3, three times

| Δ | lexandra | Hudson | Shamo- | l ast 5 | Games |
|---|----------|--------|--------|---------|-------|
| | | | | | |

| Date | Opponent | GS | AB | R | Н | RBI | 2B | 3B | HR | BB | SLG | SB | SAC | Κ | AVG. | |
|------|------------------|-----|----|---|---|-----|----|----|----|----|------|----|-----|---|------|--|
| 2/21 | No. 11 LSU | Yes | 4 | 1 | 2 | 0 | 0 | 0 | 0 | 0 | .500 | 1 | 0 | 1 | .500 | |
| 2/21 | Oklahoma State | Yes | 2 | 0 | 0 | 0 | 0 | 0 | 0 | 1 | .000 | 0 | 0 | 1 | .000 | |
| 2/22 | UNLV | Yes | 4 | 0 | 3 | 1 | 0 | 0 | 0 | 0 | .750 | 0 | 0 | 0 | .750 | |
| 2/23 | Northwestern | Yes | 1 | 1 | 0 | 0 | 0 | 0 | 0 | 3 | .000 | 2 | 0 | 0 | .000 | |
| 2/23 | UC Santa Barbara | Yes | 4 | 1 | 1 | 0 | 0 | 0 | 0 | 0 | .250 | 0 | 0 | 2 | .250 | |

Shamo Career Stats

| Year | GP | GS | AVG. | AB | R | Н | 2B | 3B | HR | RBI | ТВ | SLG% | BB | SO | SB | PO | |
|-------|-----|----|------|-----|----|----|----|----|----|-----|----|------|----|----|----|----|--|
| 2010 | 37 | 27 | .319 | 72 | 11 | 23 | 8 | 0 | 1 | 12 | 34 | .472 | 15 | 22 | 1 | 14 | |
| 2011 | 40 | 13 | .204 | 49 | 8 | 10 | 2 | 0 | 1 | 4 | 15 | .306 | 7 | 13 | 1 | 23 | |
| 2012 | 54 | 27 | .213 | 80 | 9 | 17 | 4 | 0 | 0 | 9 | 21 | .263 | 12 | 21 | 0 | 37 | |
| 2013 | 14 | 11 | .364 | 33 | 6 | 12 | 1 | 0 | 0 | 1 | 13 | .394 | 4 | 4 | 3 | 11 | |
| Total | 145 | 78 | .265 | 234 | 34 | 62 | 15 | 0 | 2 | 26 | 83 | .355 | 38 | 60 | 5 | 85 | |



Katie Manuma 5-8 Junior 1B, 3B Ewa Beach, HI

#31



2013 Highlights

-Named PCSC College Madness Player of the Week for the week of Feb. 14-16

- -Had a seven-game hitting streak from Feb.9-21.
- -Hit her first career grand slam against UC Santa Bar-

Season Highs

Runs: 2 vs. Seattle

Hits: 2 vs. Idaho State, Oregon State

Doubles: 1 vs. Portland State

Triples:

Home Runs: 1, three times RBI: 4 vs. UC Santa Barbara

Walks: 2 vs. Seattle

Career Highs Runs: 2, eight times Hits: 3, two times Doubles: 1, 11 times

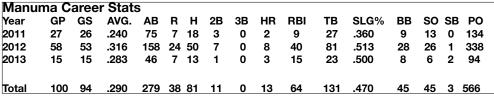
Triples:

Home Runs: 2 at Nevada (5/4/12) RBI: 4 at Fresno State ('12), UC Santa

Barbara ('13)

Walks: 2, five times

| Katie I | Manuma-Last 5 | Gan | nes | | | | | | | | | | | | |
|---------|------------------|-----|-----|---|---|-----|----|----|----|----|-------|----|-----|---|------|
| Date | Opponent | GS | AB | R | Н | RBI | 2B | 3B | HR | BB | SLG | SB | SAC | Κ | AVG. |
| 2/21 | No. 11 LSU | Yes | 4 | 0 | 1 | 1 | 0 | 0 | 0 | 0 | .250 | 0 | 0 | 0 | .250 |
| 2/21 | Oklahoma State | Yes | 4 | 0 | 0 | 0 | 0 | 0 | 0 | 0 | .000 | 0 | 0 | 0 | .000 |
| 2/22 | UNLV | Yes | 2 | 1 | 1 | 0 | 0 | 0 | 0 | 2 | .500 | 0 | 0 | 0 | .500 |
| 2/23 | Northwestern | Yes | 3 | 0 | 0 | 0 | 0 | 0 | 0 | 1 | .000 | 0 | 0 | 1 | .000 |
| 2/23 | UC Santa Barbara | Yes | 3 | 1 | 1 | 4 | 0 | 0 | 1 | 0 | 1.333 | 0 | 1 | 0 | .333 |
| | | | | | | | | | | | | | | | |





Lacey Millett 5-6 Sophomore Outfield Folsom, CA

2013 Highlights

-Went 3 for 4 with two runs and two stolen bases to help the team defeat No. 20 Hawai'i

Season Highs Runs: 2 vs. Nevada

Hits: 3 vs. Nevada, Hawai'i

Doubles: Triples:

Home Runs:

RBI: 1 vs. Nevada, Tennessee

Walks:

Stolen Bases: 2 vs. Nevada, Hawai'i

Career Highs

Runs: 2 vs. Weber State ('11), Nevada ('13) Hits: 3 vs. Nevada ('13)

Doubles: Triples:

Home Runs:

RBI: 1, four times


Walks:

Lacey Millett-Last 5 Games

| Lacey | Williett-East 5 G | anno | | | | | | | | | | | | | |
|-------|-------------------|------|----|---|---|-----|----|----|----|----|------|----|-----|---|------|
| Date | Opponent | GS | AB | R | Н | RBI | 2B | 3B | HR | BB | SLG | SB | SAC | Κ | AVG. |
| 2/21 | No. 11 LSU | Yes | 3 | 0 | 1 | 0 | 0 | 0 | 0 | 0 | .333 | 0 | 0 | 2 | .333 |
| 2/22 | UNLV | Yes | 3 | 0 | 0 | 0 | 0 | 0 | 0 | 0 | .000 | 1 | 1 | 0 | .000 |
| 2/23 | UC Santa Barbara | Yes | 3 | 0 | 0 | 0 | 0 | 0 | 0 | 0 | .000 | 0 | 0 | 1 | .000 |

| | | Career | <u> </u> |
|--------|-----|--------|----------|
| | | | |
| IVIIII | CLL | valeel | Stats |

| Year | GP | GS | AVG. | AB | R | Н | 2B | 3B | HR | RBI | TB | SLG% | BB | SO | SB | PO |
|-------|----|----|------|----|----|----|----|----|----|-----|----|------|----|----|----|----|
| 2011 | 39 | 5 | .222 | 18 | 16 | 4 | 0 | 0 | 0 | 2 | 4 | .222 | 0 | 8 | 14 | 2 |
| 2012 | 12 | 6 | .267 | 15 | 4 | 4 | 0 | 0 | 0 | 0 | 4 | .267 | 0 | 5 | 4 | 2 |
| 2013 | 10 | 10 | .294 | 34 | 6 | 10 | 0 | 0 | 0 | 3 | 10 | .294 | 0 | 8 | 8 | 4 |
| | | | | | | | | | | | | | | | | |
| Total | 63 | 21 | .269 | 67 | 26 | 18 | 0 | 0 | 0 | 5 | 18 | .269 | 0 | 21 | 24 | 8 |



BYU SOFTBALL PLAYER PROFILES



#0 Mercedes O'Connor 5-5 Freshman Catcher Huntington Beach, CA 2013 Highlights

Season Highs Runs: Hits: Doubles:

Triples: Home Runs: RBI:

Walks:

Career Highs

Runs: Hits: Doubles: Triples: Home Runs: RBI: Walks:

Mercedes O'Connor-Last 5 Games

Date Opponent GS AB R H RBI 2B 3B HR BB SLG SB SAC K AVG.

O'Connor Career Stats

Year GP GS AVG. AB R H 2B 3B HR RBI ТВ SLG% BB SO SB PO 2013

Total



Madisen Robb 5-3 Junior 2B, 3B Vernal, UT

2013 Highlights

-Hit her first home run of the season with a three-run shot against Louisiana Monroe

Season Highs

Runs: 1, four times Hits: 1, five times

Doubles: Triples:

Home Runs:1 vs. Louisiana Monroe RBI: 3 vs. Louisiana Monroe

Walks: 1, five times

Career Highs

Runs: 2, three times Hits: 2, four times

Doubles: 1 vs. Colorado State ('11)

Triples:

Home Runs: 1, four times

RBI: 3 vs. Louisiana Monroe ('13) Walks: 1, 11 times



| Date | Opponent | GS | AB | R | Н | RBI | 2B | 3B | HR | BB | SLG | SB | SAC | K | AVG. |
|------|--------------|-----|----|---|---|-----|----|----|----|----|------|----|-----|---|------|
| 2/21 | No. 11 LSU | Yes | 3 | 0 | 0 | 0 | 0 | 0 | 0 | 1 | .000 | 0 | 0 | 0 | .000 |
| 2/23 | Northwestern | Yes | 3 | 0 | 0 | 0 | 0 | 0 | 0 | 0 | .000 | 1 | 0 | 2 | .000 |

| R | O | b | b (| Cai | ree | r S | tats |
|---|---|---|-----|-----|-----|-----|------|
|---|---|---|-----|-----|-----|-----|------|

| Year | GP | GS | AVG. | AB | R | Н | 2B | 3B | HR | RBI | ТВ | SLG% | BB | SO | SB | PO |
|-------|----|----|------|----|----|----|----|----|----|-----|----|------|----|----|----|----|
| 2011 | 34 | 13 | .283 | 60 | 14 | 17 | 1 | 0 | 3 | 14 | 27 | .450 | 6 | 16 | 1 | 12 |
| 2012 | 11 | 2 | .214 | 14 | 0 | 3 | 0 | 0 | 0 | 1 | 3 | .214 | 1 | 2 | 0 | 2 |
| 2013 | 10 | 10 | .200 | 25 | 4 | 5 | 0 | 0 | 1 | 5 | 8 | .320 | 6 | 9 | 1 | 22 |
| | | | | | | | | | | | | | | | | |
| Total | 57 | 25 | .253 | 99 | 18 | 25 | 1 | 0 | 4 | 20 | 38 | .384 | 13 | 27 | 2 | 36 |



PLAYER PROFILES **BYU SOFTBALL**



McKenzie St. Clair 5-5 Freshman Outfield Peoria, AZ 2013 Highlights

Season Highs Runs: Hits: Doubles: Triples: Home Runs: RBI: Walks:

Career Highs Runs: Hits: Doubles: Triples: Home Runs: RBI: Walks:

McKenzie St. Clair-Last 5 Games GS AB R H RBI 2B 3B HR BB SLG SB SAC K AVG. Date Opponent

#13

#25

St. Clair Career Stats

GP GS AVG. AB R H 2B 3B HR RBI TB SLG% BB SO SB PO Year 2013

Total



Coryn "Coco" Tauali'i 5-4 Freshman Catcher, 2B Torrance, CA

2013 Highlights

Season Highs Runs: 2 vs. UC Santa Barbara Hits: 1, five times Doubles: Triples: Home Runs: RBI: 1 vs. Portland State Walks:

Career Highs Runs: 2 vs. UC Santa Barbara Hits: 1, five times Doubles: Triples: Home Runs: RBI: 1 vs. Portland State Walks: 1, three times

Coco Tauali'i-Last 5 Games

| Date | Opponent | GS | AB | R | Н | RBI | 2B | 3B | HR | ВВ | SLG | SB | SAC | Κ | AVG. |
|------|------------------|-----|----|---|---|-----|----|----|----|----|-------|----|-----|---|-------|
| 2/21 | Oklahoma State | Yes | 1 | 1 | 1 | 0 | 0 | 0 | 0 | 1 | 1.000 | 0 | 0 | 0 | 1.000 |
| 2/22 | UNLV | Yes | 2 | 0 | 0 | 0 | 0 | 0 | 0 | 1 | .000 | 0 | 0 | 0 | .000 |
| 2/23 | UC Santa Barbara | Yes | 3 | 2 | 1 | 0 | 0 | 0 | 0 | 1 | .333 | 0 | 0 | 0 | .333 |

| Tauali | 'i Cai | reer : | Stats | | | | | | | | | | | | | |
|--------------|---------|--------|-------|----------|---|---|---|---|---|----------|---------|--------------|---------|---------|---|----------|
| Year 2013 | GP 8 | | | AB 17 | | | | | | RBI 1 | TB 5 | SLG% .294 | BB 3 | SO 3 | | PO 12 |
| Total | 8 | 7 | .294 | 17 | 5 | 5 | 0 | 0 | 0 | 1 | 5 | .294 | 3 | 3 | 0 | 12 |



BYU SOFTBALL PLAYER PROFILES



Caroline Umphlett 6-1 Sophomore Pitcher Elizabeth City, NC 2013 Highlights

Season Highs

Innings: 3.0 vs. Idaho State Strikeouts: 1 vs. Idaho State

Career Highs

Innings: 5.0 vs. UC Santa Barbara (2/11/12) Cal State Northridge

#10

(2/17/12)

Strikeouts: 8 vs. UC Santa Bar-

bara (2/11/12)

Caroline Umphlett-Last 5 Games

Date Opponent ΙP H R ER BB SO 2B 3B HR AB HBP W L AVG. **ERA** 2/23 No. 11 LSU 2.2 5 5 .333 4 2 0 0 12 0 13.13 2/23 0 4 3 0 Santa Barbara 0.1 4 0 0 0 .000 84.00

Umphlett Career Stats

Year ERA W-L APP GS CG SHO SV IP R BB SO 2B 3B HR B/AVG. Н **ER** 2012 5-3 25 30 3.71 8 1 0 2 51 55 41 27 34 6 1 6 .267 2013 0 3.1 9.95 1-0 2 0 0 0 2 0 0 0 0 0 0 .200 1

1 6 .264 Total 4.40 6-3 27 8 1 0 2 54.1 57 41 27 34 31 6



BYU SOFTBALL

BYU Softball Overall Statistics for Brigham Young Univ. (as of Feb 23, 2013) (All games Sorted by Batting avg)

Record: 5-10 Home: 0-1 Away: 0-0 Neutral: 5-9 PCSC: 0-0

| Player | avg | gp-gs | ab | r | h | 2b | 3b | hr | rbi | tb | s Ig % | bb | hp | 50 | jdp | ob% | sf | sh | sb-att | ро | a | е | fld% |
|----------------------|------|-------|-----|----|-----|----|----|----|-----|-----|--------|----|----|----|-----|------|----|----|--------|-----|-----|----|-------|
| 2 BRAVO, Gordy | .476 | 13-13 | 42 | 7 | 20 | 4 | 0 | 0 | 9 | 24 | .571 | 3 | 1 | 9 | 0 | .522 | 0 | 3 | 1-1 | 5 | 1 | 0 | 1.000 |
| 16 CLAYTON, JC | .442 | 15-15 | 52 | 10 | 23 | 0 | 0 | 0 | 6 | 23 | .442 | 4 | 1 | 5 | 0 | .491 | 0 | 2 | 1-3 | 28 | 31 | 4 | .937 |
| 5 SHAMO-HUDSON,Alex | .364 | 14-11 | 33 | 6 | 12 | 1 | 0 | 0 | 1 | 13 | .394 | 4 | 0 | 4 | 0 | .432 | 0 | 1 | 3-3 | 11 | 2 | 0 | 1.000 |
| 25 TAUALI'I, Coco | .294 | 8-7 | 17 | 5 | 5 | 0 | 0 | 0 | 1 | 5 | .294 | 3 | 0 | 3 | 0 | .400 | 0 | 0 | 0-1 | 10 | 8 | 0 | 1.000 |
| 1 MILLETT, Lacey | .286 | 12-10 | 35 | 6 | 10 | 0 | 0 | 0 | 3 | 10 | .286 | 0 | 0 | 8 | 0 | .286 | 0 | 2 | 7-7 | 5 | 1 | 1 | .857 |
| 31 MANUMA, Katie | .283 | 15-15 | 46 | 7 | 13 | 1 | 0 | 3 | 15 | 23 | .500 | 8 | 0 | 6 | 1 | .382 | 1 | 1 | 2-2 | 94 | 12 | 6 | .946 |
| 24 GOAR, Jenna | .250 | 11-4 | 20 | 3 | 5 | 1 | 0 | 0 | 4 | 6 | .300 | 2 | 0 | 4 | 0 | .318 | 0 | 1 | 0-0 | 10 | 2 | 1 | .923 |
| 3 DUCKWORTH, Carly | .219 | 15-12 | 32 | 7 | 7 | 2 | 0 | 0 | 4 | 9 | .281 | 4 | 4 | 10 | 0 | .375 | 0 | 0 | 4-4 | 18 | 2 | 0 | 1.000 |
| 4 ROBINSON-BRAWLEY,A | .200 | 13-12 | 30 | 4 | 6 | 1 | 1 | 0 | 3 | 9 | .300 | 3 | 0 | 11 | 0 | .273 | 0 | 2 | 0-0 | 13 | 13 | 3 | .897 |
| 9 DAVIS,Mylee | .200 | 6-3 | 10 | 3 | 2 | 0 | 0 | 0 | 2 | 2 | .200 | 2 | 0 | 0 | 0 | .333 | 0 | 1 | 0-0 | 22 | 5 | 0 | 1.000 |
| 33 ROBB, MADISEN | .192 | 12-10 | 26 | 4 | 5 | 0 | 0 | 1 | 5 | 8 | .308 | 6 | 0 | 9 | 0 | .333 | 1 | 1 | 1-1 | 22 | 19 | 1 | .976 |
| 6 HICKEN, Bailie | .167 | 14-9 | 30 | 4 | 5 | 0 | 0 | 0 | 1 | 5 | .167 | 3 | 0 | 7 | 0 | .242 | 0 | 3 | 1-1 | 1 | 1 | 0 | 1.000 |
| 12 ARNOLD, Megan | .161 | 13-11 | 31 | 2 | 5 | 0 | 0 | 1 | 3 | 8 | .258 | 4 | 0 | 8 | 0 | .250 | 1 | 3 | 0-0 | 57 | 5 | 1 | .984 |
| | | | | | | | | | | | | | | | | | | | | | | | |
| 14 HUDSON, Anna | .125 | 6-3 | 8 | 2 | 1 | 0 | 0 | 0 | 0 | 1 | .125 | 1 | 0 | 3 | 0 | .222 | 0 | 0 | 0-0 | 14 | 5 | 0 | 1.000 |
| Totals | .289 | 15 | 412 | 70 | 119 | 10 | 1 | 5 | 57 | 146 | .354 | 47 | 6 | 87 | 1 | .368 | 3 | 20 | 20-23 | 310 | 122 | 17 | .962 |
| Opponents | .274 | 15 | 409 | 83 | 112 | 26 | 2 | 15 | 70 | 187 | .457 | 43 | 6 | 93 | 3 | .352 | 0 | 9 | 20-24 | 315 | 126 | 18 | .961 |

LOB - Team (104), Opp (76). DPs turned - Team (5), Opp (2). CI - Team (1), ARNOLD 1.

(All games Sorted by Earned run avg)

| Player | era | w-I | арр | gs | cg | sho | sv | ip | h | r | er | bb | 50 | 2b | 3b | hr | b/avg | wp | hp | bks | sfa_ | <u>sha</u> |
|---|------|------|-----|----|----|-----|----|-------|-----|----|----|----|----|----|----|----|-------|----|----|-----|------|------------|
| 11 HOWELL, Hannah | 3.42 | 2-6 | 11 | 8 | 1 | 0/0 | 0 | 57.1 | 69 | 48 | 28 | 18 | 46 | 17 | 1 | 10 | .290 | 8 | 2 | 1 | 0 | 5 |
| 8 ALMOND, Tori | 3.53 | 2-3 | 11 | 7 | 3 | 1/0 | 0 | 39.2 | 37 | 26 | 20 | 20 | 45 | 9 | 1 | 4 | .250 | 5 | 3 | 0 | 0 | 2 |
| * - 38 - 7 - 8 - 38 - 5 - 8 - 3 - 3 - 3 - 3 - 3 - 3 - 3 - 3 - 3 | | | | | | | | | | | | | | | | | | | | | | |
| 10 UMPHLETT, Caroline | 9.95 | 1-1 | 4 | 0 | 0 | 0/0 | 0 | 6.1 | 6 | 9 | 9 | 5 | 2 | 0 | 0 | 1 | .261 | 0 | 1 | 0 | 0 | 2 |
| Totals | 3.86 | 5-10 | 15 | 15 | 4 | 1/0 | 0 | 103.1 | 112 | 83 | 57 | 43 | 93 | 26 | 2 | 15 | .274 | 13 | 6 | 1 | 0 | 9 |
| Opponents | 3.67 | 10-5 | 15 | 15 | 7 | 0/0 | 1 | 105.0 | 119 | 70 | 55 | 47 | 87 | 10 | 1 | 5 | .289 | 7 | 6 | 2 | 3 | 20 |

PB - Team (4), ARNOLD 2, HUDSON 1, DAVIS 1, Opp (3). Pickoffs - Team (1), ARNOLD 1.