Royce Hinton, BYU Athletic Communications | O: (801) 422-8999 | mvolleyball\_sid@byu.edu | twitter: @byuvolleyball, @byucougars

		BYU 2017 SCI	HEDULE	
Date 1/6 1/7 1/12 1/13 1/14 1/19 1/20 1/27 1/28	Day Fri Sat Thu Fri Sat Thu Fri Fri Sat	Opponent No. 6 Lewis No. 11 Loyola-Chicago McKendree Concordia Irvine McKendree No. 14 CSUN* No. 14 CSUN* No. 7 UC Irvine* No. 7 UC Irvine	Time/Result W 3-0 L 1-3 W 3-0 W 3-0 W 3-0 W 3-1 W 3-1 L 2-3 W 3-0	ESPN3 TheW.tv TheW.tv BYUtv BYUtv TheW.tv
2/3 2/4 2/10 2/17 2/18 2/23 2/24	Fri Sat Fri Fri Sat Thu Fri	No. 2 UCLA* No. 2 UCLA* (RV) USC* (RV) UC San Diego* (RV) UC San Diego No. 8 Stanford* No. 8 Stanford*	W 3-2 W 3-0 W 3-0 W 3-0 W 3-0 W 3-0 W 3-1	BYUtv TheW.tv BYUtv BYUtv Pac-12
3/3 3/10 3/11 3/17 3/18 3/21 3/24 3/25	Fri Sat Fri Sat	Cal Baptist* No. 9 Pepperdine* No. 9 Pepperdine* Hawai'i* Hawai'i* SPrinceton Long Beach State* Long Beach State*	W 3-1 7 p.m. PST 7 p.m. PST 7 p.m. MDT 7 p.m. MDT 7 p.m. MDT 7 p.m. MDT 7 p.m. MDT 8 p.m. MDT	TheW.tv BYUtv BYUtv
4/6 4/7	Thu Fri	UC Santa Barbara* UC Santa Barbara*	7 p.m. PDT 7 p.m. PDT	

**Bold** - home matches MPSF matches



#### **TEAM COMPARISON**

BYU	CATEGORY	PEP
15-2, 9-1 MPSF	W-L	6-7, 4-6 MPSF
9-1	Last 10	4-6
5-0	Last 5	1-4
60	Sets	54
808	Kills	657
13.47	Kills Per Set	12.17
11.48	Opp. Kills Per Set	13.87
.313	Hitting %	.276
.229	Opp. Hitting %	.284
12.50	Assists Per Set	11.48
1.63	Aces Per Set	1.13
8.37	Digs Per Set	8.93
8.22	Opp. Digs Per Set	10.46
2.41	Blocks Per Set	2.32
15	Solo Blocks	12
259	Block Assists	227

## AWAY

#### No. 3 BYU COUGARS (15-2, 9-1 MPSF)

Head Coach	Shawn Olmstead
Alma Mater	
Career	,
Record at BYU	, ,
Year at BYU	
Record vs. PEP	

#### CAME INCODINATION

GAME INFO	UMALION
First serve	7:05 p.m. PST
TV	N/A
Talent	N/A
Radio	N/A
Video streaming	TheW.tv
Audio streaming	N/A
Live Stats	BYUcougars.com

#### **SERIES INFORMATION**

PEP leads BYU	32-27
Last Meeting	3-1 H
Series History H: 19-9/A: 8-23/I	<b>1</b> : 0-0

# HOME

#### No. 9 PEPPERDINE WAVES (6-7, 4-6 MPSF)

Head Coach	Marv Dunphy
Alma Mater	PEP, 1974
Career	608-272 (.691)
Record at PEP	same
Year at PEP	34th
Record vs. BYU	32-27

#### **BYU STORYLINES**

- Last meetings. Pepperdine leads the overall series history between the two schools 32-27. The two squads split the season series last year in Provo, with the Cougars winning in three sets the first night and the Waves winning in four the following night. BYU is just 8-23 all-time when playing in Malibu.
- New faces. BYU volleyball welcomes eight newcomers to the squad this season: seven freshmen and a sophomore. Additionally, the Cougars return two redshirt freshmen from last year.
- Home sweet home. BYU is 65-7 at home since the start of the 2013 season.
- Junior corps. The Cougars return six juniors to the team this year all of which started at least one match
- All-Americans. BYU returns four AVCA All-Americans from last season, including first-teamers Ben Patch and Brenden Sander, second-teamer Jake Langlois and Honorable Mention honoree Leo Durkin.
- National rankings. The Cougars are currently ranked fourth nationally in attacks per set (28.13), fourth in kills per set (13.47), fourth in assists per set (12.50), fourth in match W-L percentage (.882), fourth in aces per set (1.63), eighth in blocks per set (2.41), eighth in hitting percentage (.313) and 15th in opponenet hitting percentage (.229). Leo Durkin ranks sixth in assists per set (10.52). Jake Langlois ranks fifth in aces per set (0.58), 10th in points per set (4.57), 12th in kills per set (3.74) and 14th in attacks per set (7.80).

#### **BYU ROSTER**

No.	Name	Ht.	Pos.	Class	Hometown/Last school
1	Price Jarman	6-9	MB	Jr.	Las Vegas, Nev./Bonanza HS
2	Jacob Komenda	6-8	OPP	Fr.	Mesa, Ariz./Mesa HS
3	Wil Stanley	6-4	S	Fr.	Honolulu, Hawai'i/Punahou HS
4	Leo Durkin	6-4	S	Jr.	Las Vegas, Nev./Centennial HS
5	Kiril Meretev	6-8	OH	Sr.	Saedinenie, Bulgaria/Math HS
6	Zach Eschenberg	6-6	OH	Fr.	Newbury Park, Calif./Newbury Park HS
7	Taylor Richards	6-2	LIB	So.	Provo, Utah/Timpanogos HS
8	Erik Sikes	6-2	LIB	Jr.	Laguna Niguel, Calif./Santa Margarita Catholic
9	Andrew Lincoln	6-7	S	Fr.	Phoenix, Ariz./Brophy College Preporatory
10	Jake Langlois	6-10	OH	Sr.	San Jose, Calif./Santa Teresa HS
13	Ben Patch	6-9	OPP	Jr.	Provo, Utah/Provo HS
14	Storm Fa'agata-Tufuga	a 6-3	OH	Fr.	Long Beach, Calif./Lakewood HS
15	Brenden Sander	6-4	OH	Jr.	Huntington Beach, Calif./Huntington Beach Union HS
16	Tim Dobbert	6-10	OPP	Jr.	Aichelberg, Germany/Claude Dornier Schule
17	Joseph Grosh	6-7	MB	Sr.	Danville, Calif./San Ramon Valley HS
19	Miki Jauhiainen	6-8	MB	Fr.	Tampere, Finland/Kuortane HS
20	Sam Cagle	6-6	MB	Fr.	Escondido, Calif./San Pasqual HS
21	Christian Rupert	6-7	MB	So.	Chalfont, Pa./Central Bucks HS West
22	Mitchel Worthington	5-8	LIB	Fr.	Mesa, Ariz./Desert Ridge HS
24	Tanner Skabelund	6-11	OH	Fr.	Stevenson Ranch, Calif./West Ranch HS

Head coach: Shawn Olmstead Assistant coaches: Luka Slabe, Jaylen Reyes Statistical analyst: Chelsea Nitta Athletic trainer: Blain Empey

#### **Pronunciations**

Zach Eschenberg Miki Jauhiainen Tanner Skabelund Luka Slabe Jaylen Reyes

ES-ken-burg ME-key yhow-HE-eye-nen SCAB-uh-lund SLAH-bay RAY-uhs

Storm Fa'agata-Tufuga FAH-gah-tuh tah-FOO-guh Jake *Langlois* Lang-LOYS Kiril Meretev KIHŘ-ee-ahl Joseph Grosh **GRAWSH** Sam Cagle KAE-gul

BYU VOLLEYBALL TEAM NOTES

#### **2017 QUICK FACTS**

2017 QUICK FACTS						
Location Provo, Utah 84602						
Elevation						
Enrollment						
FoundedOctober 15, 1875						
OwnedLDS Church						
Nickname						
MascotCosmo the Cougar						
Colors Dark Blue and White						
Arena Smith Fieldhouse (5,000)						
Court						
BYU President Kevin J Worthen (BYU, 1979)						
Athletics Director Tom Holmoe (BYU, 1983)						
Head Coach Shawn Olmstead (BYU, 2005)						
SeasonsSecond year						
Career Record						
Record at BYU						
Assistant coaches Luka Slabe						
Jaylen Reyes						
Statistical analyst Chelsea Nitta						
2016 Overall Record						
2016 MPSF Record						
2015 Overall Record						
2015 MPSF Record						
Final 2016 National Ranking						
Starters Returning/Lost						
Letterwinners Returning/Lost						
Newcomers						
National Championships 3 (1999, 2001, 2004)						
Winning Seasons						
MPSF Championships						
AVCA All-America Citations						
First Year of Volleyball						
All-time Record						

#### **VOLLEYBALL CONTACT**

volleyball SID	
Office	801-422-8999
Cell	801-602-4155
Email	. mvolleyball_sid@byu.edu
Secondary contact	Brett Pyne
Office	801-422-4912
Email	brett_pyne@byu.edu
Media Relations Main Office	801-422-8948
Media Relations Fax	801-422-0633
Website	www.byucougars.com
Twitter	Ucougars, @BYUvolleyball
Facebook fa	cebook.com/byuvolleyball
Address 30 Smith Fie	ldhouse, Provo, UT 84602

#### WEEKLY RELEASE

#### No. 3 BYU travels to Malibu for pair with No. 9 Pepperdine

PROVO, Utah – No. 3 BYU men's volleyball travels to Malibu this week for a pair of matches against No. 9 Pepperdine.

#### **Last Time Out**

The Cougars (15-2, 9-1 Mountain Pacific Sports Federation) beat Cal Baptist at home in four sets to remain in contention for first place in conference play. Jake Langlois had 15 kills, five digs and five aces in the win.

#### No. 9 Pepperdine

- BYU faces off against Pepperdine (6-7, 4-6 MPSF) Friday, March 10, and Saturday, March 11, at 7 p.m. PST each night.
- The two teams split the season series last year in Provo with the Cougars picking up a sweep in the first match and the Waves winning in four the following night.
- Pepperdine leads the overall series history 32-27, and BYU is just 8-23 all-time when playing in Malibu.
- The Waves had a bye week last week and have lost four of their last five matches.

#### **Additional Match Info**

DETIIDMING CTARTEDS (E + I IDEDO)

Both matches this week can be streamed live on TheW.tv. Links to the video streams and live stats can be found on the BYU men's volleyball schedule page.

MEMICOMEDE (O)

RETURNING STAR	rers (5	+ LIB	ERO)	NEWCOMERS (8)			
Leo Durkin	Jr.	6-4	S	Sam Cagle	Fr.	6-6	MB
Price Jarman	Jr.	6-9	MB	Zach Eschenberg	Fr.	6-6	OH
Jake Langlois	Sr.	6-10	OH	Storm Fa'agata-Tufuga	Fr.	6-3	ОН
Ben Patch	Jr.	6-9	OPP	Miki Jauhiainen	Fr.	6-7	MB
Brenden Sander	Jr.	6-4	OH	Jacob Komenda	Fr.	6-8	OPP
Erik Sikes	Jr.	6-2	LIB	Taylor Richards	So.	6-2	LIB
STARTERS LOST (1	.)			Wil Stanley	Fr.	6-4	S
Michael Hatch	Sr.	6-8	MB	Mitchel Worthington	Fr.	5-8	LIB
RETURNING LETTE	RWINN	ERS (	10)	BREAKDOWN BY GE	OGRAF	'ΗΥ	
Tim Dobbert	Jr.	6-10	OPP	Bulgaria (1)	Finlar	1d (1)	
Leo Durkin	Jr.	6-4	S	Kiril Meretev	Miki J	auhiair	nen
Joseph Grosh	Sr.	6-7	MB	Arizona (3)	Germ	any (1	)
Price Jarman	Jr.	6-9	MB	Jacob Komenda	Tim D	obbert	
Jake Langlois	Sr.	6-10	ОН	Andrew Lincoln	Hawa	ıi'i (1)	
Kiril Meretev	Sr.	6-8	OH	Mitchel Worthington	Wil St	anley	
Ben Patch	Jr.	6-9	OPP	California (8)	Neva	da (2)	
Christian Rupert	So.	6-7	MB	Sam Cagle	Leo D	urkin	
Brenden Sander	Jr.	6-4	ОН	Zach Eschenberg	Price .	Jarmaı	า
Erik Sikes	Jr.	6-2	LIB	Storm Fa'agata-Tufuga	Penns	sylvan	ia (1)
LETTERWINNERS I	LOST (6)	)		Joseph Grosh	Christ	ian Ru	pert
Evan Chang	Sr.	6-0	LIB	Jake Langlois	Utah	(2)	
Michael Hatch	Sr.	6-8	MB	Brenden Sander	Ben P	'atch	
Carson Heninger	Sr.	6-5	OPP	Erik Sikes	Taylor	Richa	rds
Tyler Hutchins	Sr.	6-4	OH	Tanner Skabelund			
Robbie Sutton	Sr.	6-6	S	BREAKDOWN BY CL	ASS		
Matt Underwood	Sr.	6-6	OPP	Senior: 3			
OTHERS RETURNII				Junior: 6			
Andrew Lincoln	Fr.	6-7	S	Sophomore: 2			
Tanner Skabelund	Fr.	6-11	OH	Freshman: 9			

2017 BYU TEAM HIGHS			2017	BYU INDIVII	OUAL HI	GHS		
KILLS	ASSISTS		KILLS					
3 games46 vs. USSD (2/17)		43 vs. UCSD (2/17)	3 game	s				17, Patch vs. LU (1/6)
4 games		56 vs. LUC (1/7)	1 00000					iglois vs. UCSD (2/17) 5, Patch vs. LUC (1/7)
5 games63 vs. UCLA (2/3)	5 games	57 vs. UCLA (2/3)						Patch vs. UCLA (2/3)
ATTEMPTS	DIGS		o garrio	0				1 4(0)1 (0: 000 ((2/0)
3 games 93 vs. STAN (2/23)		36 vs. USC (2/10)	ATTEM					
4 games		43 vs. STAN (2/24)					,	iglois vs. UCSD (2/17)
5 games142 vs. UCLA (2/3)	5 games	47 vs. UCLA (2/3)						1, Patch vs. LUC (1/7) Patch vs. UCLA (2/3)
HIT PERCENTAGE	BLOCKS		o game	J				1 aton vs. 00D ((2/0)
3 games420 vs. UCLA (2/4)	3 games	9.0 vs. MCK (1/12)		RCENTAGE (min. 8 a				
4 games	4	9.0 vs. USC (2/10)						arman vs. UCLA (2/4)
5 games268 vs. UCLA (2/3)		18.5 vs. STAN (2/24) 14.5 vs. UCI (1/27)						Jarman vs. CBU (3/3) Patch vs. UCLA (2/3)
	o garnoo	1 1.0 10. 001 (1/21)	o garrio	0				1 4(0)1 (0. 000 (2/0)
			ASSIST					
								Durkin vs. UCLA (2/4) , Durkin vs. LUC (1/7)
2017 BYU Records When.								Durkin vs. UCLA (2/3)
Facing ranked opponents		8-2					-,	( ) ,
Facing unranked opponents			DIGS					011 1100 (0 (10)
3								, Sikes vs. USC (2/10) igton vs. CSUN (1/20)
In three sets		10-0						Sikes vs. STAN (2/24)
In four sets			J 50					, Sikes vs. UCLA (2/3)
In five sets		1-1	DI 001					
In first set of the secretar		140	BLOCK				E 1	arman vs. USC (2/10)
In first set of the match			3 gaine	5				arman vs. STAN (2/23)
In second set of the match			4 game	s			8, Ja	rman vs. STAN (2/24)
In fourth set of the match							8, Lar	nglois vs. STAN (2/24)
In fifth set of the match			5 game	S			6	, Grosh vs. UCI (1/27)
Winning first set		14-0		AVCA	Coach	es' Poll	(3/6/	17)
Opponent wins first set		1-2						
5			Rank	School (First-Place)	/otes)	Total Points		ecord Prev. Rank
Recording more kills			1	Ohio State (24)		360	18-0	1
Opponent records more kills  Opponent and BYU record equal number			2	Long Beach State		336	17-2	2
Opponent and BTO record equal numi	Dei Oi Kilis	0-0	3	BYU		311	15-2	3
Recording higher hitting percentage		14-1	4	Hawai'i		289	18-2	4
Opponent records higher hitting percei			5	Lewis		255	15-3	5
Opponent and BYU record equal hitting			6	UC Irvine		241	12-6	6
			7	UCLA		212	11-7	7
Hitting .300+			8	Stanford		199	11-7	8
Opponent hits .300+		3-1	9	Pepperdine		157	6-7	10
Thursday	_	0.4	10	Loyola-Chicago		135	10-6	9
Three or more Cougars record 10+ kills Three or more opponents record 10+ kills			11	CSUN		115	12-7	12
Three or more opponents record 10+ r	\III5		12	Ball State		103	14-5	11
Out-blocking opponent		7-1	13	Penn State		59	12-7	15
Opponent out-blocks BYU			14	Southern California		53	6-12	14
Opponent and BYU record equal number			15	UC Santa Barbara		46	8-10	13
			011					-
Recording 12.0+ blocks			Otners	receiving votes and	listed on tw	o or more ballo	its: Grand Ca	inyon /
Opponent records 12.0+ blocks		2-2						
Recording more digs		7 0		MEDON D		D. 1	1 (10/2	0/101
Opponent records more digs				MPSF P	resea	son Poi	T (TS/1	.5/TP)
Opponent and BYU record equal number			Rank	Team	Pts (1st)	Overall	Conf.	Finish
-  -  -  -  -  -  -  -  -  -  -  -  -  -			1	BYU	119 (9)	27-4	19-3	1 (NCAA F)
In January		7-2	2	UCLA	111 (3)	25-7	17-5	T-2 (NCAA SF)
In February			3	Long Beach State	103	25-8	17-5	T-2 (NCAA SF)
In March			4	UC Irvine	79	10-20	7-15	T-8 (MPSF QF)
In April			5	Pepperdine	73	13-11	12-10	6 (MPSF QF)
In May		0-0	6	Hawai'i	63	16-12	11-11	7 (MPSF QF)
Last 10 matches		0.4	7	Stanford	61	19-6	17-5	T-2 (MPSF QF)
Current Streak			8	UC Santa Barbara	58	20-10	14-8	5 (MPSF SF)
Longest win streak in 2016			9	CSUN	53	14-15	7-15	5 (IVIPSF SF) T-8
			10	USC	36	7-19	5-17	11
Playing on Tuesday		0-0	11	Cal Baptist	24	14-16	6-16	10
Playing on Thursday		3-0	12	UC San Diego	12	5-23	0-10	12
Playing on Friday		8-1	12	00 Out Diogo	12	0 20	0 22	12

Playing on Friday ......8-1 Playing on Saturday.....4-1 BYU VOLLEYBALL BYU STARTERS/LEADERS

#### MATCH-BY-MATCH

2017 Match-by-Match Starters									
MATCH	SETTER	LIBER0	OPPOSITE	OUT. HITTER	OUT. HITTER	MID. BLOCKER	MID. BLOCKER		
LU (1/6)	Durkin	Worthingtor	n Patch	Langlois	Sander	Jarman	Grosh		
LUC (1/7)	Durkin	Worthingtor	n Patch	Langlois	Sander	Jarman	Grosh		
MCK (1/12)	Durkin	Worthingtor	n Patch	Langlois	Fa'agata-Tufuga	Jarman	Grosh		
CUI (1/13)	Durkin	Worthingtor	n Patch	Langlois	Fa'agata-Tufuga	Jarman	Grosh		
MCK (1/14)	Durkin	Worthingtor	n Dobbert	Langlois	Fa'agata-Tufuga	Jarman	Grosh		
CSUN (1/19)	Durkin	Sikes	Patch	Fa'agata-Tufuga	Sander	Jarman	Grosh		
CSUN (1/20)	Durkin	Worthingtor	n Patch	Fa'agata-Tufuga	Sander	Jarman	Grosh		
UCI (1/27)	Durkin	Worthingtor	n Patch	Langlois	Sander	Jarman	Grosh		
UCI (1/28)	Durkin	Worthingtor	n Patch	Langlois	Sander	Jarman	Grosh		
UCLA (2/3)	Durkin	Sikes	Patch	Langlois	Sander	Jarman	Grosh		
UCLA (2/4)	Durkin	Sikes	Patch	Langlois	Sander	Jarman	Grosh		
USC (2/10)	Durkin	Sikes	Dobbert	Langlois	Sander	Jarman	Grosh		
UCSD (2/17)	Durkin	Worthingtor	n Dobbert	Langlois	Fa'agata-Tufuga	Jarman	Jauhiainen		
UCSD (2/18)	Stanley	Sikes	Dobbert	Langlois	Fa'agata-Tufuga	Grosh	Jauhiainen		
STAN (2/23)	Durkin	Sikes	Dobbert	Langlois	Sander	Jarman	Grosh		
STAN (2/24)	Durkin	Sikes	Dobbert	Langlois	Meretev	Jarman	Grosh		
CBU (3/3)	Durkin	Worthingtor	n Dobbert	Langlois	Sander	Jarman	Grosh		

Match-by-M	latch Stat Le	aders				
OPPONENT	KILLS	ATTEMPTS	ASSISTS	ACES	DIGS	BLOCKS
LU (1/6)	17 Patch	27 Patch	36 Durkin	3 Sander	6 Worthington	3 Jarman/Durkin
LUC (1/7)	25 Patch	51 Patch	51 Durkin	4 Langlois	8 two players	4 Jarman
MCK (1/12)	9 Patch/Langlois	18 Langlois	29 Durkin	2 Durkin	7 Worthington	3 Dobbert
CUI (1/13)	16 Patch	33 Patch	32 Durkin	2 Langlois/Patch	7 Fa'agata-Tufuga	a 3 Durkin/Grosh
MCK (1/14)	14 Dobbert	29 Dobbert	32 Durkin	2 Fa'agata-Tufuga	4 Fa'agata-Tufuga	a 4 Jarman
CSUN (1/19)	16 Patch	36 Patch	44 Durkin	2 three players	9 Sikes	5 three players
CSUN (1/20)	24 Patch	41 Patch	47 Durkin	1 five players	14 Worthington	3 Jarman/Grosh
UCI (1/27)	17 Langlois	39 Patch	47 Durkin	2 Langlois	7 Sikes/Langlois	6 Grosh
UCI (1/28)	12 Langlois/Patch		32 Durkin	3 Langlois	5 Durkin	4 Langlois
UCLA (2/3)	28 Patch	45 Patch	48 Durkin	2 Sander	11 two players	4 Jarman
UCLA (2/4)	13 Patch	24 Patch	28 Durkin	2 Langlois	5 Langlois	3 Jarman/Grosh
USC (2/10)	12 Langlois	27 Langlois	33 Durkin	2 Langlois	12 Sikes	5 Jarman
UCSD (2/17)	17 Langlois	34 Langlois	33 Durkin	2 two players	5 Fa'agata-Tufuga	
UCSD (2/18)	13 Langlois	27 Langlois	27 Stanley	1 four players	6 Fa'agata-Tufuga	3 three players
STAN (2/23)	14 Langlois	32 Langlois	32 Durkin	1 five players	8 Dobbert/Sikes	5 Jarman
STAN (2/24)	14 Langlois	38 Langlois	45 Durkin	2 Langlois/Stanley	15 Sikes	8 Jarman/Langlois
CBU (3/3)	15 Langlois	25 Langlois	32 Durkin	5 Langlois	7 two players	6 Grosh

BYU VOLLEYBALL BYU COACHES

#### **Head Coach Shawn Olmstead**



After becoming head coach of the men's team in 2015, Olmstead coached the squad to the national championship match of the 2016 NCAA Tournament. He helped coach his team to an outright Mountain Pacific Sports Federation regular-season and tournament title while being named the 2016 MPSF Coach of the Year. The Cougars finished with a 27-4 (19-3) record in 2016. Olmstead also coached four All-Americans in 2016; Brenden Sander, Ben Patch, Jake Langlois and Leo Durkin.

Olmstead saw his most successful season as head coach of the Cougars in 2014. He coached

BYU to the national championship match of the NCAA tournament for the first time in program history. The Cougars became the first unseeded team in tournament history to make it to the final match. To get there, BYU upset No. 11 Arizona, No. 6 Florida State, No. 14 Nebraska and No. 2 Texas. The Cougars also won an outright West Coast Conference title after Olmstead led his squad to a 16-2 league record. Olmstead coached three All-Americans in 2014, including Jennifer Hamson, Alexa Gray and Amy Boswell.

In 2013, Olmstead coached his team to the round of 16 in the NCAA tournament for a second-consecutive year. Olmstead and the Cougars defeated Arizona State and No. 11 seeded Hawai'i on its home court before losing to No. 6 seeded USC. The Cougars placed second in the West Coast Conference after narrowly losing a five-set battle at San Diego for the league title in the final regular-season match. 2013 saw Alexa Gray pick up All-American, All-Pacific South Region First Team and All-WCC honors with five additional Cougars receiving regional and conference accolades.

Named West Coast Conference and Pacific Region coach of the year for 2012, Olmstead led the Cougars to their first conference title since 2005 and best season record (28-4, 13-3 WCC) since 1998. Olmstead and the Cougars hosted the first two rounds of the 2012 NCAA tournament before losing in the round of 16 to No. 5 seeded Oregon. (Oregon went on to play for the championship againsts Texas.) All-American Jennifer Hamson raked in awards, including two All-America honors, All-Pacific Region First Team and WCC Player of the Year. Four of Olmstead's starters received All-America awards and All-Pacific Region awards, and five Cougars received postseason conference recognition.

In 2011, Olmstead coached the BYU women's volleyball team to a 21-9 season, its first season with 20 or more wins since 2007. The 2011 season marked BYU's first time playing as a member of the WCC. Though picked to finish sixth in the preseason coaches' poll, Olmstead helped the Cougars to a No. 3 ranking, tied with Saint Mary's, to end 2011. The team narrowly missed a spot in the NCAA Tournament, which BYU last attended in 2007.

Olmstead came to BYU with four years of coaching experience, most recently as an assistant coach for two years at Utah State under former BYU men's volley-ball assistant coach Grayson DuBose. While at Utah State, Olmstead served as the program's recruiting coordinator, putting together the second-best recruiting class in the Western Athletic Conference in 2007. He also was responsible for defensive game preparation, including breaking down opponent film and preparing scouting reports. His efforts helped the Aggies rank 25th nationally in blocks per game in 2007.

Prior to his stint at Utah State, Olmstead spent one year as an assistant coach at Cal Poly San Luis Obispo in San Luis Obispo, Calif., in 2005 where he also served as the recruiting coordinator as well as organizing team travel. He helped the Mustangs achieve a 19-6 overall record, improving from 5-24 the year prior to Olmstead's arrival.

#### **Assistant Coach Luka Slabe**



Slabe comes to Provo after serving as the head coach of the Slovenia men's national team as well as the head coach of Posojilnica Aich Dob. Additionally, Slabe was the head coach of several other European teams following a professional European playing career: Ach Volley Ljubljana, Team Calcit Kamnik and Uko Kropa.

During his time as the head coach of the Slovenia men's national team, Slabe increased the team's European rankings with successful runs in the European League (2014), European and World Championship Qualification Tournaments

(2014) and the European Championships (2013).

Slabe took on an additional head coaching job in 2014 as coach of Posojilnica Aich Dob – the Austrian professional team. The team competed in what is commonly known as the best professional league in the world – the Deniz Bank Championship League.

Beginning in 2012, Slabe coached Ach Volley Ljubljana, leading his team to two national titles and two MEVZA titles. As head coach, his team achieved a top-12 standing in the Deniz Bank Champions League.

In 2011, Slabe became the head coach of Team Calcit Kamnik. He led the club to an appearance in the finals of the National Division I Championships that year. He also led the team to the round of 16 in the CEV Cup and the quarterfinals of the Challenger Cup Tournament.

Following graduation, Slabe played volleyball professionally in Europe for several years before being named the head coach of Uko Kropa in 2008. He took the team from a Division II league to the Division I premier league after winning the Slovenian Division II Championship in his first year there. Additionally, he coached his team to the quarterfinals of the Division I Championships the following season and the Division I Finals in his third year.

Slabe was a 2003 graduate of Brigham Young, earning a bachelor's degree in athletic training. He competed as a member of BYU's men's volleyball team from 2000-2003. Slabe competed on the 2001 NCAA Championship team as well as the 2003 NCAA Runner-Up team.

#### **Assistant Coach Jaylen Reyes**



BYU men's volleyball head coach Shawn Olmstead named Jaylen Reyes as an assistant coach in 2015.

Reyes was the starting libero for the men's volleyball squad from 2012-15. During his time with the Cougars, he helped his team to back-to-back Mountain Pacific Sports Federation regular-season and tournament titles in addition to consecutive NCAA tournament appearances in 2013-14

Reyes finished his career as the all-time rally-scoring era leader in games played (431)

and second all-time in digs with 762. He also holds the fifth- and ninth-place spots for season digs (224 in 2015 and 199 in 2014). Additionally, Reyes sits at second-, third- and fourth-place for digs in an individual single match (18 vs. Stanford on April 7, 2015, 17 vs. USC on April 25, 2015, and 16 vs. Stanford on March 26, 2012).

Following the 2015 season, Reyes was named AVCA All-American Honorable Mention, the first such recognition of his career. He received additional accolades as an MPSF Scholar Athlete during his sophomore campaign.

#### Statistical Analyst Chelsea Nitta



Chelsea Nitta joined BYU men's volleyball as the technical assistant to start the 2016 season.

Nitta also coordinates statistics and video for the BYU women's volleyball team.

She previously served as a graduate assistant for the women's squad in 2012.

Following graduation, Nitta interned with the USA Women's National team and worked on the staff for a professional team in Vienna, Austria.

From 2007-10 she was a team manager for the women's team.

She hails from Las Vegas, Nev., and graduat-

ed from BYU with a bachelor's degree in exercise science in 2010.

Nitta played four years of volleyball at Centennial High School in Las Vegas. She was named team captain and defensive MVP her senior year. The valedictorian on her graduating class, Nitta also lettered in softball and track.



Double Figures

Stat Total High

Kills 1 10

Digs 0 0

Blocks 0 0

Double-doubles

Date K D

#### Price Jarman • 1

6-9 • Junior • MB • Las Vegas, Nev. • Bonanza HS

Career Stats

Year	S	K	Ε	TA	Pct	Ast	SA	SE	RE	Dig	BS	BA	BE	BHE	Pts
2014	0	0	0	0	N/A	0	0	0	0	0	0	0	0	0	0.0
2015	38	59	14	108	.417	2	4	16	0	16	3	46	1	0	89.0
2016	108	B 15	3 25	252	.508	7	4	32	2	32	7	134	8	2	231.0
2017	56	87	13	165	.448	7	5	12	0	26	3	50	5	0	120.0
Career	202	2 29	9 52	525	.470	16	13	60	2	74	13	230	14	2	440.0

#### Records

Season Highs
Kills 10 (vs. STAN, 2/24)
Attempts 17 (vs. STAN, 2/24)
Hitting % (min. 8 att.) .800 (vs. UCLA, 2/4)
Service aces 2 (vs. UCl, 1/28)
Assists 2 (vs. CSUN, 1/20)

Assists 2 (vs. CSUN, 1/20) Digs 5 (vs. STAN, 2/23) Block assists 8 (vs. STAN, 2/24) Solo blocks 1 (three times) Total blocks 8 (vs. STAN, 2/24) Career Highs
Kills 10 (vs. STAN, 2/24/17)
Attempts 17 (vs. STAN, 2/24/17)
Hitting % (min. 8 att.) .800 (vs. UCLA, 2/4/17)
Service aces 2 (vs. UCl, 1/28/17)
Assists 2 (vs. CSUN, 1/20/17)

Digs 5 (vs. STAN, 2/23/17) Block assists 9 (three times) Block solos 1 (13 times) Total blocks 9 (three times)

#### **Season Highlights**

- Had four blocks and five kills vs. LUC (1/7)
- Collected seven kills on a .667 clip and four blocks vs. MCK (1/14)
- Added five kills, five blocks and four digs vs. CSUN (1/19)
- Contributed five kills on a .625 clip & two aces vs. UCI (1/28)
- Had eight kills on a career-high .800 clip vs. UCLA (2/4)
- Collected six kills and five blocks vs. USC (2/10)
- Added five kills on a .556 clip vs. UCSD (2/17)
- Contributed a career-high five digs and five blocks vs. STAN (2/23)
- Had a season-high eight blocks and a career-high 10 kills and 17 attempts vs. STAN (2/24)



Double Figures

Stat Total High

Kills 0 0

Digs 0 0

Blocks 0 0

Double-doubles

Date K D

#### Jacob Komenda • 2

6-8 • Freshman • OPP • Mesa, Ariz. • Mesa HS

Career Stats

Year	S	K	Ε	TΑ	Pct	Ast	SA	SE	RE	Dig	BS	BA	BE	BHE	Pts
2017	0	0	0	0	N/A	0	0	0	0	0	0	0	0	0	0.0
Career	0	0	0	0	N/A	0	0	0	0	0	0	0	0	0	0.0

#### Records

Season Highs
Kills 0
Attempts 0
Hitting % (min. 8 att.) .000
Service aces 0
Assists 0
Digs 0
Block assists 0
Solo blocks 0
Total blocks 0

Career Highs
Kills 0
Attempts 0
Hitting % (min. 8 att.) .000
Service aces 0
Assists 0
Digs 0
Block assists 0
Block solos 0
Total blocks 0

#### **Season Highlights**



Double Figures Stat Total High Kills 0 Digs 0 0 Assists 2 27 Double-doubles D Date Κ

#### Wil Stanley • 3

6-4 • Freshman • S • Honolulu, Hawai'i • Punahou HS

Career Stats

Year	SK	Е	TA	Pct	Ast	SA	SE	RE	Dig	BS	ВА	BE	BHE	Pts
2017	19 3	1	6	.333	56	5	10	0	4	0	1	0	1	8.5
Career	19 3	1	6	.333	56	5	10	0	4	0	1	0	1	8.5

#### Records

Season Highs
Kills 2 (vs. STAN, 2/24)
Attempts 2 (vs. STAN, 2/24)
Hitting % (min. 8 att.).000
Service aces 2 (vs. STAN, 2/24)
Assists 27 (vs. UCSD, 2/18)
Digs 4 (vs. UCSD, 2/18)
Block assists 1 (vs. STAN, 2/24)
Solo blocks 0
Total blocks 1 (vs. STAN, 2/24)

Career Highs
Kills 2 (vs. STAN, 2/24/17)
Attempts 2 (vs. STAN, 2/24/17)
Hitting % (min. 8 att.). 000
Service aces 2 (vs. STAN, 2/24/17)
Assists 27 (vs. UCSD, 2/18/17)
Digs 4 (vs. UCSD, 2/18/17)
Block assists 1 (vs. STAN, 2/24/17)
Solo blocks 0
Total blocks 1 (vs. STAN, 2/24/17)

- Contributed 10 assists vs. UCLA (2/4)
- Added two assists and a kill vs. USC (2/10)
- Collected 27 assists and four digs in first career start vs. UCSD (2/18)
- Had two kills, two aces and a block vs. STAN (2/24)
- Contributed eight assists vs. CBU (3/3)



Double Figures Total High Stat Kills Dias 0 0 Blocks Assists 16 51 Double-doubles D Date Α

#### Leo Durkin • 4

6-4 • Junior • S • Las Vegas, Nev. • Centennial HS

Career :	Stats														
Year	S	K	Ε	TA	Pct	Ast	SA	SE	RE	Dig	BS	BA	BE	BHE	Pts
2012	0	0	0	0	N/A	0	0	0	0	0	0	0	0	0	0.0
2015	4	0	0	1	.000	30	0	3	0	10	0	2	0	0	1.0
2016	106	15	11	47	.085	111	7 13	45	2	142	2	71	7	7	65.5
2017	58	20	12	46	.174	609	9	23	3	69	5	30	1	1	49.0
Career	168	35	23	94	.128	175	6	22	71	5	221	7	103	8	8115.5

#### Records

Season Highs Kills 3 (three times) Attempts 7 (vs. UCI, 1/27) Hitting % (min. 8 att.) .000 Service aces 2 (two times) **Assists** 51 (vs. LUC, 1/7) Dias 7 (two times) Block assists 4 (two times) Solo blocks 2 (vs. CSUN, 1/19) Total blocks 4 (two times)

Career Highs Kills 3 (three times) Attempts 7 (vs. UCI, 1/28/17) Hitting % (min. 8 att.) .000 Service aces 3 (vs. UCLA, 4/1/16) Assists 62 (vs. UCSB, 4/21/16) Dias 12 (two times) Block assists 7 (vs. STAN, 1/16/16) Block solos 2 (vs. CSUN, 1/19/17) Total blocks 7 (vs. STAN, 1/16/16)

#### **Season Highlights**

- Added 51 assists, five digs and a career-high three kills vs. LUC (1/7)
- Had 44 assists, five digs and two solo blocks vs. CSUN (1/19)
- Collected 47 assists, five digs and four blocks vs. UCI (1/27)
- Contributed 48 asssits and seven digs vs. UCLA
- Added 33 assists and five digs vs. USC (2/10)
- Had 45 assists, five digs and four blocks vs. STAN (2/24)



Double Figures Stat Total High Kills Digs 0 Ω Blocks 0 0 Double-doubles Date Κ D

#### Kiril Meretev • 5

6-8 • Senior • OH • Saedinenie, Bulgaria • Math HS

Career	Stats														
Year	S	K	Ε	TA	Pct	Ast	SA	SE	RE	Dig	BS	ВА	BE	BHE	Pts
2014	15	24	15	69	.130	1	1	5	7	11	1	13	0	0	32.5
2015	53	88	44	199	.221	6	8	15	16	50	1	16	0	0	105.0
2016	69	24	14	69	.145	6	4	16	4	16	0	6	0	0	31.0
2017	21	35	14	71	.296	1	5	8	7	19	0	10	1	1	45.0
Career	158	171	87	408	.206	14	18	44	34	96	2	45	1	1	213.5

#### Records

Season Highs **Kills** 9 (vs. CSUN, 1/19) Attempts 17 (vs. CSUN, 1/20) Hitting % (min. 8 att.) .571 (vs. CSUN, 1/19) Service aces 2 (vs. CSUN, 1/19) Assists 1 (vs. CSUN, 1/19) Digs 5 (vs. CSUN, 1/19) Block assists 5 (vs. CSUN, 1/19) Solo blocks 0 Total blocks 5 (vs. CSUN, 1/19)

Career Highs Kills 13 (vs. UCSB 1/24/15) Attempts 27 (vs. UCSB 1/24/15) Hitting % (min. 8 att.) .615 (vs. UCLA 1/16/15)
Service aces 2 (four times)
Assists 2 (two times)
Digs 7 (vs. Lewis 1/10/15) Block assists 6 (vs. Loyola 1/3/14) Solo blocks 1 (two times) Total blocks 6 (vs. Loyola 1/3/14)

#### Season Highlights

- Collected six kills on a .500 clip, three blocks and three digs vs. MCK (1/14)
- Had nine kills on a .571 clip, two aces, five digs and five blocks vs. CSUN (1/19)
- Contributed four kills and four digs vs. USC (2/10)
- Added six kills vs. STAN (2/24)



Double Figures Stat Total High Kills Digs 0 0 0 Double-doubles

Κ

Date

D

Zach Eschenberg • 6

6-6 • Freshman • OH • Newbury Park, Calif. • Newbury Park HS

Career Stats

TA Pct Ast SA SE Year S RE Dig BS BA BE BHE Pts 3 .333 0 2017 4 9 0 0 4 0 0 0 4.5 1 1 Career 3 .333 0 0 0

#### Records Season Highs

Kills 2 (vs. UCSD, 2/18) Attempts 4 (two times)
Hitting % (min. 8 att.) .000 Service aces 0 Assists 0 Digs 2 (two times) Block assists 1 (vs. UCSD, 2/17)

Solo blocks 0

Total blocks 1 (vs. UCSD, 2/17)

Career Highs Kills 2 (vs. UCSD, 2/18/17) Attempts 4 (two times) Hitting % (min. 8 att.) .000 Service aces 0 Assists () Digs 2 (two times) Block assists 1 (vs. UCSD, 2/17/17) Solo blocks 0 Total blocks 1 (vs. UCSD, 2/17/17)

- Had a kill in his first match vs. MCK (1/14)
- Collected a kill, two digs and a block vs. UCSD
- Added two kills and two digs vs. UCSD (2/18)



Double Figures

Stat Total High

Kills 0 0

Digs 0 0

Blocks 0 0

Double-doubles

K D

Date

Taylor Richards • 7

6-2 • Sophomore • L • Provo, Utah • Timpanogos HS

Career Stats

RE Dig BS BA BE BHE Pts Year 2017 S 3 K F TA Pct Ast SA SE 0 0 N/A 0 0 0 0 0 0 0 0 0 0 0.0 N/A 0 0 0 Career 3 0 0 0 0 0 0 0.0

Records

Season Highs Kills 0 Attempts 0 Hitting % (min. 8 att.) .000 Service aces 0

Assists 0 Digs 0 Block assists 0 Solo blocks 0 Total blocks 0 Career Highs Kills 0 Attempts 0 Hitting % (min. 8 att.) .000 Service aces 0 Assists 0 Digs 0 Block assists 0

Solo blocks 0

Total blocks 0

#### **Season Highlights**



Double Figures

Stat Total High
Kills 0 0
Digs 3 15
Blocks 0 0

Double-doubles
Date K D

Erik Sikes • 8

6-2 • Junior • L • Laguna Niguel, Calif. • Santa Margarita Catholic

Career Stats

Year	S	K	Е	TΑ	Pct	Ast	SA	SE	RE	Dig	BS	BA	BE	BHE	Pts
2015	10	0	0	0	N/A	4	0	0	1	5	0	0	0	0	0.0
2016	97	0	0	0	N/A	42	0	0	37	195	0	0	0	0	0.0
2017	28	0	0	0	N/A	9	0	0	4	70	0	0	0	0	0.0
Career	135	0	0	0	N/A	55	0	0	42	270	0	0	0	0	0.0

Records

Season Highs
Kills 0
Attempts 0
Hitting % (min. 8 att.) .000
Service aces 0
Assists 3 (vs. STAN, 2/23)
Digs 15 (vs. STAN, 2/24)
Block assists 0
Solo blocks 0
Total blocks 0

Career Highs
Kills 0
Attempts 0
Hitting % (min. 8 att.) .000
Service aces 0
Assists 5 (vs. LBSU, 1/23/16)
Digs 15 (vs. STAN, 2/24/17)
Block assists 0
Block solos 0
Total blocks 0

#### **Season Highlights**

- Had nine digs in his first match of the season vs. CSUN (1/19)
- Contributed seven digs vs. UCI (1/27)
- Collected 11 digs and two assists vs. UCLA (2/3)
- Added 12 digs vs. USC (2/10)
- Had a career-high 15 digs vs. STAN (2/24)
- Contributed eight digs and three assists vs. STAN (2/23)



Double Figures

Stat Total High

Kills 0 0

Digs 0 0

Blocks 0 0

Double-doubles

Κ

Date

#### Andrew Lincoln • 9

6-7 • Freshman • S • Phoenix, Ariz. • Brophy College Preporatory

Career Stats

Dig Year S TΑ Pct Ast SA SE RE BS BA BE BHE Pts 2016 0 N/A 0 0 0 0 0 0 0 0 0 0 0 0.0 3 8 2 5 0 0 0 0 0 24 1 .000 4 3.0 Career 24 3 .000 8 3.0

#### Records

Total blocks 0

Season Highs
Kills 1 (vs. UCSD, 2/18)
Attempts 3 (vs. UCSD, 2/18)
Hitting % (min. 8 att.) .000
Service aces 1 (two times)
Assists 4 (vs. CUI, 1/13)
Digs 2 (vs. MCK, 1/12)
Block assists 0
Solo blocks 0

Career Highs
Kills 1 (vs. UCSD, 2/18/17)
Attempts 3 (vs. UCSD, 2/18/17)
Hitting % (min. 8 att.). 000
Service aces 1 (two times)
Assists 4 (vs. CUI, 1/13/17)
Digs 2 (vs. MCK, 1/12/17)
Block assists 0
Solo blocks 0
Total blocks 0

- Contributed his first career ace and assist vs. LU (1/6)
- Collected four assists vs. CUI (1/13)
- Had a kill vs. UCSD (2/18)



 Double Figures

 Stat
 Total
 High

 Kills
 13
 17

 Digs
 1
 12

 Blocks
 0
 0

 Double-doubles

 Date
 K
 D

#### Jake Langlois • 10

6-10 • Senor • MB • San Jose, Calif. • Santa Teresa HS

Career	Stats														
Year	S	K	Ε	TΑ	Pct	Ast	SA	SE	RE	Dig	BS	BA	BE	BHE	Pts
2014	10	10	9	34	.029	0	1	5	1	5	0	4	1	0	13.0
2015	77	246	91	625	.248	12	8	42	25	125	2	71	8	0	291.5
2016	98	293	85	668	.311	16	34	44	31	136	4	88	18	0	375.0
2017	50	186	62	389	.319	10	29	40	16	72	0	25	2	1	227.5
Career	235	735	247	1716	6 .284	38	72	131	73	338	6	188	29	1	907.0

#### Records

Season Highs Kills 17 (two times) Attempts 38 (vs. STAN, 2/24) Hitting % (min. 8 att.) .556 (vs. UCLA, 2/4) Service aces 5 (vs. CBU, 3/3)

Assists 2 (three times)
Digs 12 (vs. STAN, 2/24)
Block assists 8 (vs. STAN, 2/24)
Solo blocks 0

Total blocks 8 (vs. STAN, 2/24)

Career Highs

Kills 24 (vs. PEP 3/19/16)
Attempts 47 (vs. USC 2/12/15)
Hitting % (min. 8 att.) .556 (two times)

Service aces 5 (vs. CBU, 3/3/17) Assists 2 (six times) Digs 13 (vs. UCLA 1/17/15) Block assists 8 (two times) Block solos 1 (six times)

Total blocks 8 (two times)

#### **Season Highlights**

- Collected 14 kills, six digs and four aces vs. LUC (1/7)
- Had 13 kills and six digs vs. CUI (1/13)
- Added 17 kills and seven digs vs. UCI (1/27)
- Contributed 12 kills, four blocks and three aces vs. UCI (1/28)
- Collected 11 kills on a career-high tying .556 cllp and a match-high five digs vs. UCLA (2/4)
- Had 12 kills and four digs vs. USC (2/10)
- Added a match-high 17 kills vs. UCSD (2/17)
- Contributed 14 kills, 12 digs and eight blocks vs. STAN (2/24)
- Collected 15 kills and five aces vs. CBU (3/3)



 Double Figures

 Stat
 Total
 High

 Kills
 9
 25

 Digs
 1
 11

 Blocks
 0
 0

 Double-doubles

 Date
 K
 D

UCLA (2/3) 28

#### Ben Patch • 13

6-9 • Junior • OPP • Provo, Utah • Provo HS

Year Ε TA Pct Ast SA SE RE Dig BS BA BE BHE Pts 2013 116 418 149 866 .311 7 18 92 126 4 10 93 402 113 763 .379 9 15 85 108 0 66 11 450.0 174 55 330 .361 4 6 40 48 17 189.5 Career 245 994 317 1959 .346 20 39 217 282 5 180 22 1,128.0

#### Records

Season Highs
Kills 28 (vs. UCLA, 2/3)
Attempts 51 (vs. LUC, 1/7)
Hitting % (min. 8 att.) .667 (vs. MCK, 1/12)
Service aces 2 (two times)
Assists 2 (vs. LU, 1/6)
Digs 11 (vs. UCLA, 2/3)
Block assists 4 (vs. CSUN, 1/19)
Solo blocks 1 (vs. UCI, 1/27)
Total blocks 4 (two times)

Career Highs
Kills 35 (vs. UCI 3/1/13)
Attempts 64 (vs. UCI 3/1/13)
Hitting % (min. 8 att.) .800 (vs. Lewis 1/12/13)
Service aces 3 (vs. CBU, 2/20/16)
Assists 2 (vs. LU, 1/6/17)
Digs 11 (two times)
Block assists 6 (four times)
Block solos 1 (five times)
Total blocks 6 (five times)

#### **Season Highlights**

- Added 25 kills and eight digs vs. LUC (1/7)
- Had 16 kills, seven digs and four blocks vs. CSUN (1/19)
- Collected 24 kills and six digs vs. CSUN (1/20)
- Contributed a double-double of 28 kills and a career-high tying 11 digs vs. UCLA (2/3)



 Double Figures

 Stat
 Total
 High

 Kills
 1
 10

 Digs
 0
 0

 Blocks
 0
 0

 Double-doubles

 Date
 K
 D

#### Storm Fa'agata-Tufuga • 14

6-3 • Freshman • OH • Long Beach, Calif. • Lakewood HS

 Career Stats

 Year
 S
 K
 E
 TA
 Pct
 Ast
 SA
 SE
 Be
 Dig
 BS
 BA
 BE
 BHE
 Pts

 2017
 24
 43
 19
 105
 .229
 3
 7
 22
 7
 31
 0
 13
 3
 0
 56.5

 Career
 24
 43
 19
 105
 .229
 3
 7
 22
 7
 31
 0
 13
 3
 0
 56.5

#### Records Season Highs

Kills 10 (vs. UCSD, 2/17)
Attempts 18 (vs. UCSD, 2/18)
Hitting % (min. 8 att.) .471 (vs. UCSD, 2/17)
Service aces 2 (three times)
Assists 2 (vs. UCSD, 2/17)
Digs 7 (vs. CUI, 1/13)
Block assists 3 (vs. CSUN, 1/19)
Solo blocks 0
Total blocks 3 (vs. CSUN, 1/19)

Career Highs
Kills 10 (vs. UCSD, 2/17/17)
Attempts 18 (vs. UCSD, 2/18/17)
Hitting % (min. 8 att.) .471 (vs. UCSD, 2/17/17)
Service aces 2 (three times)
Assists 2 (vs. UCSD, 2/17/17)
Digs 7 (vs. CUI, 1/13/17)
Block assists 3 (vs. CSUN, 1/19/17)
Solo blocks 0
Total blocks 3 (vs. CSUN, 1/19/17)

- Had two kills in his first career match vs. LUC (1/7)
- Collected six kills and four digs vs. MCK (1/14)
- Added four kills, three blocks, three digs and two aces vs. CSUN (1/19)
- Contributed 10 kills, two aces, two blocks and five digs vs. UCSD (2/17)
- Had six kills and two blocks vs. STAN (2/24)



Double Figures

Stat Total High

Kills 5 15

Digs 0 0

Blocks 0 0

Double-doubles

Date K D

#### **Brenden Sander • 15**

6-4 • Junior • OH • Huntington Beach, Calif. • Huntington Beach Union HS

S K Ε TA Pct Ast SA SE RE Dig BS BA BE BHE Pts Year 72 163 64 381 .260 8 14 52 26 62 29 0 192.5 2015 0 2016 105 335 82 641 .395 9 31 105 38 110 1 77 2 405.5 40 106 49 238 .239 8 11 38 10 33 1 21 2 0 128.5 2017 Career 217 604 195 1260 .325 25 56 195 74 205 3 726.5

### **Records**Season Highs

Kills 15 (two times)
Attempts 35 (vs. UCLA, 2/3)
Hitting % (min. 8 att.) .522 (vs. CBU, 3/3)
Service aces 3 (vs. LU, 1/6)
Assists 3 (vs. STAN, 2/23)
Digs 5 (two times)
Block assists 5 (vs. UCl, 1/27)
Total blocks 5 (vs. UCl, 1/27)

Career Highs
Kills 19 (vs. UCSB, 4/21/16)
Attempts 47 (vs. USC, 4/25/15)
Hitting % (min. 8 att.) .667 (two times)
Service aces 4 (two times)
Assists 3 (two times)
Digs 10 (vs. UH, 4/18/15)
Block assists 7 (vs. UCLA, 4/1/16)
Block solos 1 (three times)
Total blocks 7 (vs. UCLA, 4/1/16)

#### Season Highlights

- Contributed nine kills and four digs vs. LUC (1/7)
- Added 15 kills and five digs vs. CSUN (1/20)
- Had 15 kills and five blocks vs. UCI (1/27)
- Collected 12 kills, two aces and four digs vs. UCLA (2/3)
- Contributed seven kills on a .600 clip in two sets vs. USC (2/10)
- Added 10 kills, four digs and three blocks vs. STAN (2/23)
- Had 14 kills, five digs and four block vs. CBU (3/3)



 Double Figures

 Stat
 Total
 High

 Kills
 4
 14

 Digs
 0
 0

 Blocks
 0
 0

 Double-doubles

 Date
 K
 D

#### Tim Dobbert • 16

6-10 • Junior • OPP • Aichelberg, Germany • Claude Dornier Schule

Career	Stats														
Year	S	K	Ε	TA	Pct	Ast	SA	SE	RE	Dig	BS	BA	BE	BHE	Pts
2014	47	115	41	266	.278	3	9	36	1	51	2	42	2	0	147.0
2015	20	53	16	132	.280	3	7	16	0	31	0	15	1	0	67.5
2016	85	66	24	150	.280	2	6	15	0	30	1	39	0	0	92.5
2017	47	76	30	172	.267	5	6	22	0	31	2	25	0	0	96.5
Career	199	310	111	720	.276	13	28	89	1	143	5	121	3	0	403.5

#### Records

Season Highs
Kills 14 (vs. MCK, 1/14)
Attempts 29 (vs. MCK, 1/14)
Hitting % (min. 8 att.) .500 (vs. USC, 2/10)
Service aces 2 (vs. CBU, 3/3)
Assists 2 (vs. CBU, 3/3)

Service aces 2 (vs. CBU, 3/3) Assists 2 (vs. CBU, 3/3) Digs 8 (vs. STAN, 2/23) Digs 8 (vs. STAN, 2/24) Solo blocks 2 (vs. MCK, 1/12) Total blocks 7 (vs. STAN, 2/24) Career Highs
Kills 15 (vs. CSUN, 3/8/14)
Attempts 32 (vs. Lewis, 1/10/15)
Hitting % (min. 8 att.) .750 (vs.
CSUN, 2/26/16)
Service aces 3 (two times)
Assists 2 (two times)
Digs 10 (two times)
Block assists 9 (vs. NJIT, 2/13/16)
Block solos 1 (two times)

Total blocks 9 (vs. NJIT, 2/13/16)

#### **Season Highlights**

- Had 14 kills and two blocks vs. MCK (1/14)
- Contributed 11 kills on a .500 clip, six digs and four blocks vs. USC (2/10)
- Collected 10 kills and three blocks vs. UCSD (2/18)
- Added nine kills and eight digs vs. STAN (2/23)
- Had eight kills, seven blocks and six digs vs. STAN (2/24)
- Contributed 12 kills and four digs vs. CBU (3/3)



Double Figures

Stat Total High

Kills 0 0
Digs 0 0
Blocks 0 0

Double-doubles

K D

Date

#### Joe Grosh • 17

6-7 • Senior • MB • Danville, Calif. • San Ramon Valley HS

Career Stats Year S K F TA Pct Ast SA SE RE Dig BS BA BE BHE Pts 2013 Ω Ω Ω N/A Ω 0.0  $\cap$ 0 0 Ω 0  $\cap$  $\cap$ 0 0 10 2014 29 34 10 66 .364 2 4 1 9 23 50.5 345 153.0 2015 84 95 25 203 8 17  $\cap$ 33 8 84  $\cap$ 10 200 0 2016 2 5 1 0 2 0 6 0 0 6.0 18 2017 55 60 124 .339 7 9 37 0 24 2 48 0 0 95.0 Career 178 191 54 16 22 65 398 .344 68 11 161 304.5

Career Highs

#### Records

Season Highs
Kills 7 (vs. CSUN, 1/19)
Attempts 12 (vs. MCK, 1/14)
Hitting % (min. 8 att.) .750 (vs. CSUN, 1/19)
Service aces 2 (two times)
Assists 2 (vs. USC, 2/10)
Digs 4 (two times)
Block assists 7 (vs. STAN, 2/24)
Solo blocks 1 (two times)

Total blocks 7 (vs. STAN, 2/24)

Kills 12 (vs. CBU 2/6/15)
Attempts 15 (two times)
Hitting % (min. 8 att.) .800 (vs. CBU 2/6/15)
Service aces 2 (three times)
Assists 2 (vs. USC, 2/10/17)
Digs 4 (three times)
Block assists 10 (vs. Lewis 1/10/15)
Block solos 3 (vs. STAN 3/7/15)
Total blocks 10 (vs. Lewis 1/10/15)

- Added a career-high tying four digs and two aces vs. LUC (1/7)
- Contributed four kills, three blocks and three digs vs. CUI (1/13)
- Collected seven kills on a .750 clip and had five blocks vs. CSUN (1/19)
- Had five kills, six blocks and three digs vs. UCI (1/27)
- Added five kills on a .571 clip and three blocks vs. UCLA (2/4)
- Contributed four blocks and two assists vs. USC (2/10)
- Collected six kills on a .500 clip and seven blocks vs. STAN (2/24)
- Had six blocks and two aces vs. CBU (3/3)



Double Figures

Stat Total High

Kills 0 0

Digs 0 0

Blocks 0 0

Double-doubles

K D

Date

#### Miki Jauhiainen • 19

6-8 • Freshman • MB • Tampere, Finland • Kuortane HS

Career Stats

Year S K E TA Pct Ast SA SE RE Dig BS BA BE BHE Pts 2017 32 10 2 22 .364 5 4 10 0 6 1 18 2 0 24.0 Career 32 10 2 22 .364 5 4 10 0 6 1 18 2 0 24.0

#### Records

Season Highs
Kills 4 (vs. UCSD, 2/18)
Attempts 7 (vs. UCSD, 2/18)
Hitting % (min. 8 att.) .000
Service aces 1 (four times)
Assists 2 (vs. CUI, 1/13)
Digs 1 (six times)
Block assists 4 (vs. UCSD, 2/17)
Solo blocks 1 (vs. CUI, 1/13)

Total blocks 4 (vs. UCSD, 2/17)

Career Highs
Kills 4 (vs. UCSD, 2/18/17)
Attempts 7 (vs. UCSD, 2/18/17)
Hitting % (min. 8 att.) .000
Service aces 1 (four times)
Assists 2 (vs. CUI, 1/13/17)
Digs 1 (six times)
Block assists 4 (vs. UCSD, 2/17/17)
Solo blocks 1 (vs. CUI, 1/13/17)
Total blocks 4 (vs. UCSD, 2/17/17)

#### **Season Highlights**

- Collected two kills and two blocks vs. CUI (1/13)
- Had an ace and a dig vs. CSUN (1/20)
- Contributed three blocks and a dig vs. UCI (1/27)
- Added a kill and three blocks vs. UCI (1/28)
- Collected a kill, block and dig vs. UCLA (2/3)
- Had two kills and four blocks vs. UCSD (2/17)
- Contributed four kills and three blocks vs. UCSD (2/18)



#### Sam Cagle • 20

6-6 • Freshman • MB • Escondido, Calif. • San Pasqual HS

Career Stats

K F TA Pct Ast SA SE RE Dig BS BA BE BHE Pts Year S 2017 0 N/A 0 0 0 0 Ω 0 0 0 0 0.0 0 0 0 N/A 0 Ο 0 0 0 Career 0 0

#### Records

Total blocks 0

Season Highs
Kills 0
Attempts 0
Hitting % (min. 8 att.) .000
Service aces 0
Assists 0
Digs 0
Block assists 0
Solo blocks 0

Career Highs
Kills 0
Attempts 0
Hitting % (min. 8 att.) .000
Service aces 0
Assists 0
Digs 0
Block assists 0
Solo blocks 0
Total blocks 0

#### **Season Highlights**



Double Figures

Stat Total High
Kills 0 0
Digs 0 0
Blocks 0 0

Double-doubles
Date K D

#### **Christian Rupert • 21**

6-7 • Sophomore • MB • Chalfont, Pa. • Central Bucks HS West

Career Stats

Year	S	K	Ε	TA	Pct	Ast	SA	SE	RE	Dig	BS	BA	BE	BHE	Pts
2015	0	0	0	0	N/A	0	0	0	0	0	0	0	0	0	0.0
2016	2	0	1	1	-1.00	0 0	0	0	0	0	0	0	0	0	0.0
2017	2	0	0	2	.000	0	0	0	0	1	0	0	0	0	0.0
Career	4	0	1	3	333	0	0	0	0	1	0	0	0	0	0.0

#### Records

Season Highs Kills 0 Attempts 2 (vs. MCK, 1/14) Hitting % (min. 8 att.) .000 Service aces 0 Assists 0 Digs 1 (vs. UCSD, 2/18) Block assists 0 Solo blocks 0 Total blocks 0 Career Highs
Kills 0
Attempts 2 (vs. MCK, 1/14/17)
Hitting % (min. 8 att.) .000
Service aces 0
Assists 0
Digs 1 (vs. UCSD, 2/18/17)
Block assists 0
Block solos 0
Total blocks 0

#### **Season Highlights**

Had his first career dig vs. UCSD (2/18)



Double Figures
Stat Total High
Kills 0 0
Digs 1 14
Blocks 0 0
Double-doubles

K D

Date

#### Mitchel Worthington • 22

5-8 • Freshman • L • Mesa, Ariz. • Desert Ridge HS

Career Stats

Year S K E TA Pct Ast SA SE RE Dig BS BA BE BHE Pts 2017 36 0 0 0 N/A 17 0 0 15 60 0 0 0 0 0.0 Career 36 0 0 0 N/A 17 0 0 15 60 0 0 0 0 0 0.0

#### Records

Total blocks 0

Season Highs Kills 0 Attempts 0 Hitting % (min. 8 att.) .000 Service aces 0 Assists 3 (three times) Digs 14 (vs. CSUN, 1/20) Block assists 0 Solo blocks 0 Career Highs
Kills 0
Attempts 0
Hitting % (min. 8 att.) .000
Service aces 0
Assists 3 (three times)
Digs 14 (vs. CSUN, 1/20/17)
Block assists 0
Solo blocks 0
Total blocks 0

#### **Season Highlights**

- Had eight digs vs. LUC (1/7)
- Collected seven digs vs. MCK (1/12)
- Added a career-high 14 digs vs. CSUN (1/20)
- Contributed three assists and four digs vs. UCSD (2/17)
- Had seven digs and three assists vs. CBU (3/3)



 Double Figures

 Stat
 Total
 High

 Kills
 0
 0

 Digs
 0
 0

 Blocks
 0
 0

 Double-doubles
 Blocks
 D

#### Tanner Skabelund • 24

6-11 • Freshman • OH • Stevenson Ranch, Calif. • West Ranch HS

Career Stats

S Ε TA Pct Ast SA SE RE Dig BS BA BE BHE Pts Year 0 2016 0 0 0 0 0 0.0 N/A 0 0 0 0 0 0 0 2017 2 4 .000 0 Ω Ω 0 0 2.0 Career 2 .000 0 0 4 0 Ω Ω 0 0 2.0

#### Records

Season Highs
Kills 1 (vs. UCSD, 2/18)
Attempts 2 (vs. UCSD, 2/18)
Hitting % (min. 8 att.) .000
Service aces 0
Assists 0
Digs 0
Block assists 0
Solo blocks 0
Total blocks 0

Career Highs
Kills 1 (vs. UCSD, 2/18/17)
Attempts 2 (vs. UCSD, 2/18/17)
Hitting % (min. 8 att.) .000
Service aces 0
Assists 0
Digs 0
Block assists 0
Solo blocks 0
Total blocks 0

#### **Season Highlights**

 Contributed a kill in his first match vs. UCSD (2/18)

BYU VOLLEYBALL				BYU INDIVIDUAL MATCH/SEASON R	RECORDS
Individual Single Match (Rally Scoring)		15 Futi Tavana vs. #10 UCSB	03/27/10		
Kills No. Name	Date	14 Futi Tavana vs. #11 Hawaii 13 Michael Hatch vs. #5 UC Santa Barbara	03/16/12 04/24/14	Service Aces	
35 Ben Patch vs. #1 UC Irvine	03/01/13	13 Futi Tavana vs. #5 LBS	03/21/09	No. Name	Year
33 Mike Wall vs. #4 Stanford	04/20/02	13 Scott Bunker vs. #1 Hawaii 12 Otavio Souza vs. USCB	04/14/01 01/08/11	55 Taylor Sander 51 Rafael Paal	2014 2003
32 Ben Patch vs. #6 UC Santa Barbara 32 Yosleyder Cala vs. #1 UC Irvine	<b>04/21/16</b> 03/10/06	12 Russell Holmes vs. #5 CSUN	01/13/06	51 Taylor Sander	2014
31 Mike Wall vs. #1 UCLA	02/23/02	11 Scott Bunker vs. #10 Penn State	05/03/01	44 Taylor Sander	2012
30 Ivan Perez vs. #9 Stanford 30 Mike Wall vs. #10 Lewis	02/23/08 01/27/01	11 Scott Bunker vs. #5 Stanford 11 Scott Bunker vs. #7 UC Irvine	04/03/01 04/21/01	42 Taylor Sander 41 Taylor Sander	2013 2011
30 Jonathan Alleman vs. #12 Stanford	01/17/03	11 Russell Holmes vs. #6 UC Irvine	02/16/08	39 Rafael Paal	2002
30 Mike Wall vs. #15 Pacific	01/19/02	11 Futi Tavana vs. #5 LBS 11 Russ Lavaja vs. #12 UCSB	03/20/09 02/24/12	38 Victor Batista 35 Casey Patterson	2005 2005
Kills in 3 Games		,	02/2 // 12	33 Carlos Moreno	2003
No. Name 24 Ivan Perez vs. #9 Stanford	Date 02/23/08	Assists No. Name	Date	33 Taylor Evans	2005
23 Victor Batista vs. #10 UCSB	02/23/06	84 Carlos Moreno vs. #6 Stanford	04/20/02	Total Blocks	
22 Ben Patch vs. #7 Hawaii	03/02/16	79 Carlos Moreno vs. #1 Pepperdine 77 Carlos Moreno vs. #5 Pepperdine	04/26/03 03/13/04	No. Name 178 Scott Bunker	Year 2000
<ul><li>lvan Perez vs. #7 Long Beach State</li><li>Joe Hillman vs. #5 CSUN</li></ul>	03/25/05 01/16/04	76 Carlos Moreno vs. #10 CSUN	04/19/03	172 Russell Holmes	2008
six players/instances with 20		75 Hector Lebron vs. #1 Hawaii 74 Carlos Moreno vs. #1 UCLA	04/14/01	169 Futi Tavana	2009
Kills in 4 Games		74 Carlos Moreno vs. #1 UCLA	02/23/02	168 Russ Lavaja   165 Russell Lavaja	2012 2010
No. Name	Date	Digs	5 .	155 Michael Burke	2003
30 Ivan Perez vs. #9 Stanford 27 Taylor Sander vs. #3 Stanford	02/23/08 04/26/12	No. Name 21 Joel Silva vs. #13 Hawaii	Date 04/03/08	155 Russell Holmes 149 Michael Hatch	2006 2016
26 Robb Stowell vs. #8 Long Beach State	04/02/10	18 Jaylen Reyes vs. Stanford	03/07/15	147 Chris Gorny	2002
26 Ivan Perez vs. #4 Long Beach State	03/21/08 03/13/04	<ul><li>17 Jaylen Reyes vs. #8 USC</li><li>16 Jaylen Reyes vs. #3 Stanford</li></ul>	04/25/15 04/26/12	145 Futi Tavana 144 Futi Tavana	2012 2011
<ul><li>Joe Hillman vs. #5 Pepperdine</li><li>Ben Patch vs. #11 Loyola-Chicago</li></ul>	03/13/04	16 Robb Stowell vs. #11 Hawaii	03/16/12	144 Tuli lavaila	2011
24 Ben Patch vs. #14 CSUN	01/20/17	16 Ivan Perez vs. #9 Stanford 16 Andrew Stewart vs. #5 Pepperdine	02/22/08 04/26/08	Block Solos	Voor
<b>24 Jake Langlois vs. #8 Pepperdine</b> five additional players/instances with 24	03/19/16	16 Andrew Stewart vs. #5 Pepperdine 16 Fernando Pessoa vs. #1 UCLA	04/20/06	No. Name 28 Russell Holmes	Year 2007
		16 Brian Rowley vs. #13 USC	02/11/06	20 Scott Bunker	2001
Total Attempts No. Name	Date	12 players/instances with 15		20 Michael Burke 19 Rob Neilson	2005 2005
64 Ben Patch vs. #1 UC Irvine	03/01/13			17 Futi Tavana	2010
58 Taylor Sander vs. #7 UC Irvine 58 Taylor Sander vs. #11 Hawaii	01/17/14 03/16/12	Individual Single Season (Rally Scoring)		16 Futi Tavana   16 Futi Tavana	2009 2011
58 Ivan Perez vs. #6 UC Irvine	02/15/08	Kills			
57 Mike Wall vs. #1 UCLA 56 Taylor Sander vs. #3 Stanford	02/23/02 05/01/14	No. Name	Year 2002	Block Assists No. Name	Year
54 Mike Wall vs. #2 Pepperdine	03/03/01	534 Mike Wall 506 Taylor Sander	2002	157 Russ Lavaja	2012
54 Yosleyder Cala vs. #1 UC Irvine	03/10/06	492 Fernando Pessoa	2004	157 Russell Holmes 153 Futi Tavana	2008 2009
<ul><li>Taylor Sander vs. #9 Long Beach State</li><li>Ben Patch vs. #11 Loyola-Chicago</li></ul>	03/24/12 <b>01/07/17</b>	463 Andrew Stewart 461 Taylor Sander	2010 2013	148 Russell Lavaja	2010
51 Robb Stowell vs. UC San Diego	02/11/12	458 Ivan Perez	2008	144 Michael Hatch	2016
Total Attempts in 3 Games		440 Jonathan Alleman 435 Taylor Sander	2003 2012	144 Futi Tavana 143 Michael Burke	2011 2003
No. Name	Date	427 Joaquin Acosta	2002	143 Russell Holmes	2006
<ul><li>41 Ivan Perez vs. #7 LBS</li><li>40 Yosleyder Cala vs. #1 Pepperdine</li></ul>	03/25/05 02/04/06	418 Ben Patch 418 Jonathan Alleman	<b>2013</b> 2004	142 Scott Bunker	2001
38 Ivan Perez vs. #9 Stanford	02/23/08	418 Joe Hillman	2004	Assists	
37 Mike Wall vs. #1 UCLA 37 Joe Hillman vs. #5 CSUN	02/23/02 01/16/04	Kills Per Game		No. Name 1.689 Carlos Moreno	Year 2004
or deer minimary vo. We deer v	01/10/01	No. Name	Year	1,567 Carlos Moreno	2003
Total Attempts in 4 Games No. Name	Date	4.90 Mike Wall 4.89 Taylor Sander	2002 2012	1,457 Rob Neilson 1,372 Carlos Moreno	2005 2002
55 Taylor Sander vs. #3 Long Beach State	03/07/14	4.83 Ben Patch	2012 2017	1,245 Rob Neilson	2006
55 Taylor Sander vs. #3 Stanford 54 Mike Wall vs. #15 Pacific	04/26/12	4.60 Taylor Sander	2014	1,235 Hector Lebron 1,203 Reed Chilton	2001 2010
54 Mike Wali vs. #15 Pacilic	01/19/02	4.41 Mike Wall 4.32 Ben Patch	2001 <b>2016</b>	1,200 Ficed Chillott	2010
Hitting Percentage (K-E-TA) *minimum 12 kills	D-1-	4.32 Ivan Perez	2008	Digs No. Name	Year
% Name .923 (12-0-13) Michael Burke vs. USC	Date 04/15/04	4.08 Robb Stowell 4.03 Joaquin Acosta	2011 2002	249 Joel Silva	2009
.857 (18-0-21) Jonathan Alleman vs. G. Mason	03/27/04	4.03 Fernando Pessoa	2004	249 Joel Silva 236 Ivan Perez	2008 2008
.857 (12-0-14) Yosleyder Cala vs. Stanford .800 (12-0-15) Joe Grosh vs. Cal Baptist	03/03/06 <b>02/06/15</b>	Total Attempts		230 Shawn Olmstead	2006
.800 (12-0-15) Ben Patch vs. #13 Lewis	01/12/13	No. Name	Year	224 Jaylen Reyes	2015
.765 (14-1-17) Joaquin Acosta vs. Concordia .765 (13-0-17) Taylor Evans vs. UC San Diego	03/08/02 02/16/06	1,021 Taylor Sander 1,020 Mike Wall	2014 2002	223 Andrew Stewart 223 Joel Silva	2010 2010
.762 (17-1-21) Taylor Sander vs. #5 Pepperdine	03/28/13	976 Andrew Stewart	2010	206 Brian Rowley	2005
.750 (16-1-20) Taylor Sander vs. #12 CSUN .750 (18-0-24) Luka Slabe vs. #9 Lewis	03/29/12 03/09/02	965 Taylor Sander 947 Taylor Sander	2014 2013	199 Jaylen Reyes 195 Erik Sikes	2014 <b>2016</b>
.750 (16-0-24) Luka Slabe vs. #9 Lewis .750 (16-1-20) Taylor Sander vs. #12 Cal Baptis		901 Ivan Perez	2013	185 Rafael Paal	2002
Service Aces		879 Robb Stowell	2012	184 Rafael Paal	2003
No. Name	Date	878 Fernando Pessoa 866 Ben Patch	2004 <b>2013</b>	Sets Played	
9 Taylor Sander vs. UC San Diego 8 Kevin Sagers vs. Loyola Marymount	01/18/14	854 Andrew Stewart	2009	No. Name 125 Jonathan Alleman	Year 2004
<ul><li>8 Kevin Sagers vs. Loyola Marymount</li><li>7 Taylor Evans vs. USC</li></ul>	02/11/11 03/04/05	835 Robb Stowell	2010	125 Shawn Olmstead	2004
6 Taylor Sander vs. #3 UCLA	04/06/12	Hitting Percentage (K-E-TA)		122 Fernando Pessoa	2004
<ul><li>6 Yosleyder Cala vs. #2 Hawaii</li><li>5 Jake Langlois vs. Cal Baptist</li></ul>	04/15/06 <b>03/03/17</b>	% Name .524 (163-22-269) Matt Olsen	Year 2001	121 Carlos Moreno   118 Russ Lavaja	2004 2012
5 Rafael Paal vs. Lewis	05/03/03	.508 (153-25-252) Price Jarman	2016	118 Josue Rivera	2012
21 players/instances with four		.506 (196-32-324) Michael Burke .450 (272-52-474) Michael Burke	2004 2005	118 Joe Hillman 118 Andrew Stewart	2004 2010
Total Blocks	_	.458 (251-53-432) Victor Batista	2004	117 Taylor Sander	2013
No. Name 15 Futi Tavana vs. #6 Long Beach State	Date 04/21/12	.458 (302-57-535) Michael Burke .456 (250-53-436) Russell Holmes	2003 2006		
	–	(2000) (300)	2000	I	

BYU	VOLLEYBALL				BYU INDIVIDUA	L CAREER/	TEAM MATC	H & SEAS	ON RECORDS
	ual Career Records (Rall	v Scorina)	1.60	Hector Lebron	1997-01	20.5	vs. #5 Long Be		Mar 20, 2009
Kills		,	1.55	Futi Tavana	2006-12	20.5	vs. #5 Long Be	each State	Mar 21, 2009
No.	Name	Years Played	1.49	Matt Olsen	1995, 00-01	20.5	at #5 Stanford		Apr 10, 2009
1,743	Taylor Sander	2011-14	1.38	Michael Hatch	2013-16	20.5	vs. #1 Hawaii		Apr 14, 2001
1,557 1,494	Robb Stowell Ivan Perez	2007-12 2005-08	1.37	Russ Lavaja	2009-2013	Assists			
1,433	Mike Wall	1999-02	Assists			No.	Game		Date
1,088	Joaquin Acosta	2000-02	No.	Name	Years Played	91 (5G)	vs. #6 Stanford	t	Apr 20, 2002
1,013	Jonathan Alleman	2001-04	4,284	Hector Lebron	1997-01	85 (5G)	at #1 UCLA		Feb 23, 2002
	_		3,161	Yamil Perez	2006-10	83 (5G)	at #1 Pepperd		Apr 26, 2003
Kills Per		Veene Dieveel	3,061 2,790	Carlos Moreno Rob Neilson	2002-04 2003-06	82 (5G) 82 (4G)	vs. #4 Stanford vs. #5 Pepper		Jan 12, 2002 Mar 13, 2004
No. 4.86	Name Mike Wall	Years Played 1999-02	2,198	Joe Kauliakamoa	2008-12	02 (40)	vs. #3 i eppeid	all IC	Iviai 13, 2004
4.26	Taylor Sander	2011-14	1,921	Brian Congelliere	2005-08	Digs			
4.06	Ben Patch	2013-present				No.	Game		Date
3.89	Joaquin Acosta	2000-01	Digs	News	Vers Blessel	69 (5G)	at #11 Hawaii		Mar 16, 2012
3.82	Ivan Perez	2005-08	No. 925	Name Joel Silva	Years Played 2007-10	68 (4G) 66 (5G)	at #13 Hawaii at #6 UC Irvine		Apr 3, 2008 Feb 15, 2008
3.70 3.35	Robb Stowell Russell Holmes	2007-12 2005-08	762	Jaylen Reyes	2012-15	60 (5G)	at #5 Stanford		Apr 10, 2009
0.00	1 luggett 1 lott 103	2000 00	672	Ivan Perez	2005-08	56 (5G)	vs. #5 Pepper	dine	Apr 26, 2008
Total Att	empts		629	Fernando Pessoa	2001-04	53 (4G)	vs. #3 Stanford	t	Apr 26. 2012
No.	Name	Years Played	616	Robb Stowell	2007-12	53 (3G)	at #13 Hawaii		Apr 4, 2008
3,464	Taylor Sander	2011-14	586 449	Taylor Sander Jonathan Alleman	2011-14 2001-04	four matches	s with 52		
3,409 2,888	Robb Stowell Ivan Perez	2007-12 2005-08	431	Mike Wall	1999-02				
2,802	Mike Wall	1999-02	1				gle Season (RS	S)	
2,162	Joaquin Acosta	2000-02	Games Pl	,		Kills	Vaar	Assists No.	Year
1,959	Ben Patch	2013-present	No.	Name	Years Played	No. 2,056	Year 2004	1,936	2004
1,952	Jonathan Alleman	2001-04	431 426	Jaylen Reyes Russ Lavaja	2012-15 2009-13	1,880	2010	1,782	2010
Hitting 5	Percentage		420	Russell Holmes	2009-13	1,866	2003	1,765 1,702	2003 2002
%	Name	Years Played	412	Robb Stowell	2007-12	1,807 1,765	2002 2009	1,646	2002
.494	Russell Holmes	2005-08	409	Taylor Sander	2011-14	1,752	2005	1,631	2008
.470	Price Jarman	2014-present	404	Futi Tavana	2006-12			1,623	2009
.470	Mike Burke	2003-05	391 376	Ivan Perez Fernando Pessoa	2005-08 2001-04	Total Attempt No.	s Year	1,547 1,544	2012 2006
.411 .401	Michael Hatch Futi Tavana	2013-16 2006, 09-12	362	Michael Hatch	2013-16	3,894	2010	1,0	2000
.378	Victor Batista	2004-06				3,859	2004	Digs	
.350	Taylor Sander	2011-14	Team S	ingle Match (Rally Scoring)		3,760	2009	No. 1,239	Year 2010
.348	Jonathan Alleman	2001-04	Kills			3,650 3,613	2008 2003	1,178	2008
.346	Ben Patch	2013-present	No.	Game	Date	3,546	2002	1,085	2009
Service .	Aces		91	vs. #4 Stanford	Apr 20, 2002			1,084 1,021	2012 2015
No.	Name	Years Played	89 87	at #1 UCLA vs. #4 Stanford	Feb 23, 2002 Jan 12, 2002	Hitting Percer %	Year	994	2003
182	Taylor Sander	2011-14	87	at #1 Pepperdine	Apr 26, 2003	.370	2001	955	2002
91 90	Ivan Perez Rafael Paal	2005-08				.361	2004	936	2014
80	Victor Batista	2002-08 2004-06	Total Atte		Date	.360 .343	2016 2007	Wins	
73	Carlos Moreno	2002-04	No. 185 (5G)	Game at #2 Long Beach State	Date Jan 30, 2004	.340	2003	No.	Year
72	Jake Langlois	2014-present	179 (5G)	at #1 UCLA	Feb 23, 2002	.340	2002	29 27	2004 2016
63	Robb Stowell	2007-12	175 (5G)	vs. Penn State	Jan 6, 2005	Block Solos		26	2013
58	Jonathan Alleman	2001-04	169 (5G)	at #1 Pepperdine	Apr 26, 2003	No.	Year	25	2008
Block As	ssists		169 (5G) 166 (4G)	at #5 Stanford at #10 CS Northridge	Apr 10, 2009 Mar 22, 2003	78 70	2004 2005	24 23	2012 2003
No.	Name	Years Played	164 (5G)	vs. #1 Hawaii	Apr 14, 2001	67	2009	23	2002
565	Futi Tavana	2006, 09-12			, , , , , , , , , , , , , , , , , , , ,	63	2010	23	2001
538 482	Russ Lavaja Michael Hatch	2009-13 2013-16	Hitting Pe			58 55	2003 2007	Consecutiv	∕e Wins
477	Russell Holmes	2005-08	% .655	Game at #6 USC	Date Jan 31, 2001	33	2001	No.	Year
357	Scott Bunker	1998-01	.573	at UC San Diego	Feb 16, 2006	Block Assists		21	2004
346	Michael Burke	2003-05	.556	vs. USC	Apr 8, 2016	No.	Year	13 12	2016 2008
317	Hector Lebron	1997-01	.545	vs. #5 Pepperdine	March 28, 2013	720 699	2010 2012	11	2013
Block So	olos		.537	vs. Stanford	Mar 3, 2006	675	2009	11	2010
No.	Name	Years Played	.537 .536	vs. Stanford vs. #12 CSUN	Mar 4, 2006 Feb 26, 2016	665	2001	10 10	2016 2002
61	Russell Holmes	2005-08	.000	VO. π 12 OOOIN	1 00 20, 2010	635 612	2016 2014	10	2002
60	Futi Tavana	2006-12	Service A	ces		611	2008		
46 42	Russ Lavaja Michael Burke	2009-13	No.	Game	Date	586	2004	Most 3-0 V	
42 31	Michael Burke Scott Bunker	2003-05 1998-01	16	vs. #10 Penn State	May 1, 2003	Total Blocks		No. 17	Year 2016
31	Victor Batista	2004-06	15	vs. UC San Diego	Jan 18, 2014	No.	Year	15	2001
31	Mac Wilson	1998-01	13 <b>12</b>	at #8 CS Northridge at #11 Loyola-Chicago	Apr 1, 2005 <b>Jan 7, 2017</b>	423	2010	14	2013
28	Rob Neilson	2003-06	11	vs. Cal Baptist	Mar 3, 2017	403.5	2009	12 11	2014 2011
25	Carlos Moreno	2002-04	11	at Loyola-Chicago	Feb 11, 2011	398.5 381.5	2012 2001	' '	2011
Total Blo	ncks		11	at USC	Mar 4, 2005	371.0	2004	Most 3-1 V	
No.	Name	Years Played	11 10	at #11 Pacific at #12 Stanford	Mar 12, 2005 Jan 17, 2003	342.5	2008	No. 12	Year 2010
625	Futi Tavana	2006-12	10	at #12 Starriord at #1 Pepperdine	Apr 11, 2003	340.5	2003	10	2004
584	Russ Lavaja	2009-13	10	vs. #1 Lewis	May 3, 2003	Service Aces		9	2006
538 500	Russell Holmes Michael Hatch	2005-08 2013-16	10	at #10 UC Santa Barbara	Jan 21, 2005	No.	Year	9	2008 2016
388	Michael Burke	2003-05	10 10	vs. #6 Penn State	Feb 5, 2005	174 152	2005 2003	8	2002
388	Scott Bunker	1998-01	10	at #14 Loyola Marymount	Jan 21, 2008	149	2014	8	2005
339	Victor Batista	2004-06	Total Bloc	ks		136	2011	Most 3-2 V	Vins
338	Hector Lebron	1997-01	No.	Game	Date	134 121	2002 2016	No.	Year
Blocks F	Per Game		24.5	vs. #10 UCSB	March 27, 2010	119	2009	8	2012
No.	Name	Years Played	22.5 21.5	at UC San Diego at #11 Hawaii	Feb 11, 2012 March 16, 2012	115	2006	6	2013 2004
1.76	Scott Bunker	1998-01	21.0	vs. #7 UC Irvine	Apr 21, 2001	115	2008	6	2003
1.75	Mac Wilson	1998-01	21.0	at #2 Long Beach State	Jan 30, 2004			5	2009

BYU VOLLEYBALL 2017 STATS

#### Volleyball Box Score The Automated ScoreBook #3 BYU vs #6 Lewis (Jan 06, 2017 at Romeoville, IL)

#### Volleyball Box Score The Automated ScoreBook #3 BYU vs #11 Loyola Chicago (Jan 07, 2017 at Chicago, Ill.)

# BYU	Attack Serve Block SKETA Pct Ast SA SERE Dig BS BA BE BI	Pts # BYU	Attack S K E TA Pct	Serve Block Ast SA SE RE Dig BS BA BE BH Pts
1 Price Jarman		- 1 Price Jarman	4 5 3 14 .143	1 1 0 0 1 1 3 0 0 -
4 Leo Durkin	3 1 1 2 .000 36 0 1 0 4 1 2 0	- 4 Leo Durkin	4 3 0 3 1.000	51 2 2 1 5 0 1 0 0 -
10 Jake Langlois	3 13 6 22 .318 0 2 1 1 4 0 0 0		4 14 6 33 .242	51 2 2 1 5 0 1 0 0 - 0 4 3 2 6 0 0 0 0 -
13 Ben Patch		- 13 Ben Patch	4 25 8 51 .333	0 2 3 0 8 0 2 0 0 -
15 Brenden Sander	3 6 3 20 .150 0 3 6 0 2 0 1 0		4 9 5 23 .174	1 1 3 3 4 1 0 0 0 -
17 Joseph Grosh		- 17 Joseph Grosh	4 1 1 5 .000	0 2 2 0 4 0 0 0 0 -
9 Andrew Lincoln	3 0 0 0 .000 1 1 1 0 0 0 0 0	- 9 Andrew Lincoln	4 0 0 0 .000	0 0 0 0 0 0 0 0 -
16 Tim Dobbert	3 0 0 0 .000 0 0 0 0 0 0 0	- 14 Storm Fa'agata	1 2 1 4 .250	0 0 0 1 0 0 0 0 0 -
19 Miki Jauhiainen	1 0 0 0 .000 0 0 1 0 0 0 0 0	- 16 Tim Dobbert	1 0 0 0 .000	0 0 0 0 0 0 0 0 -
22 Mitchel Worthington	3 0 0 0 .000 0 0 0 1 6 0 0 0	- 22 Mitchel Worthington	4 0 0 0 .000	3 0 0 3 8 0 0 0 0 -
Team	1	Team		1
Totals	3 43 12 81 .383 40 7 20 3 20 1 6 0	- Totals	4 59 24 133 .263	56 12 13 11 36 2 6 0 0 -
Team Attack By Set	TOTAL TEAM BLOCKS: 4.0			TOTAL TEAM BLOCKS: 5.0
Set K E TA Pct 1 12 4 27 .296	SET SCORES 1 2 3 Team Records:	Set K E TA Pct 1 9 7 24 .083	SET SCORES	1 2 3 4 Team Records:
2 15 4 29 .379	BYU (3) 27 27 25 1-0	2 13 7 37 .162	BYU (1)	20 22 25 31 1-1
3 16 4 25 .480	Lewis (0) 25 25 22 0-1	3 16 3 29 .448	Loyola Chicago (3)	
3 16 4 25 .480	Lewis (0) 23 23 22 0-1	4 21 7 43 .326	Loyola Cilicago (5)	) 23 23 22 33 2-1
# Lewis	Attack Serve Block SKETA Pct Ast SASERE Dig BS BABE BI			Serve Block Ast SA SE RE Dig BS BA BE BH Pts
3 Yoshimoto, Matt		- 5 Mahan, Collin	4 12 1 28 .393	0 3 2 1 7 0 3 1 0 -
9 Coenen, Ryan		- 14 Gevis, Ricky	1 1 0 1 1.000	0 1 1 0 0 0 0 0 0 -
10 Perinar, Mitch	3 9 3 21 .286 0 0 2 0 3 1 2 0 0 2 0 3 1 2 0 0 0 0 0 0 0 0 0 0 0 0 0 0 0 0 0 0		4 1 0 2 .500	50 0 1 0 11 0 1 0 0 -
21 Bugee, Kyle	2 4 3 9 .111 1 1 4 1 0 0 0 0 0	- 16 Tischler, Will	4 10 5 22 .227	0 3 1 7 4 0 2 0 0 -
22 Schmiegelt, Jacob	3 8 0 11 .727 0 1 4 0 0 0 1 0		4 8 2 16 .375	0 1 2 0 0 1 4 1 0 -
33 Hodul, John		- 23 Narup, Paul	4 12 2 21 .476	0 3 2 0 3 0 6 0 0 -
1 Walenga, Jake	3 0 0 0 .000 0 0 0 3 0 0 0		1 0 0 0 .000	0 0 0 0 1 0 0 0 0 -
2 Beckmann, Tom		- 6 Selsky, Jake	4 0 0 0 .000 4 12 7 27 .185	1 0 0 0 3 0 0 0 0 -
4 Weiskircher, Trevor		- 8 Plaisted, Ben - 11 Aylsworth, Avery	4 12 7 27 .185 4 0 0 0 .000	1 0 1 0 11 0 6 0 0 - 1 0 0 3 1 0 0 0 0 -
13 Van Loo, Ryan				
16 Simmons, Michael 18 Maurer, Danny		- 22 Murray, Cole Totals	1 0 0 0 .000 4 56 17 117 .333	
18 Maurer, Danny 20 Vander Zanden, Nick		- Iotais	4 56 17 117 .333	53 11 10 12 41 1 22 2 0 -
Team		Team Attack By Set		TOTAL TEAM BLOCKS: 12.0
Totals	3 37 12 76 .329 36 3 17 7 21 3 6 0			TOTAL TEAT BEOCKS: 12.0
Totals	3  3/ 12 /6 .329  36  3 1/  /  21  3 6 0	1 13 4 23 .391	Site: Chicago, Ill.	(Gentile Arena)
Team Attack By Set	TOTAL TEAM BLOCKS: 6.0			17 Attend: 604 Time: 2:15
Set K E TA Pct		3 14 3 31 .355		Hoskin, Krystian Krzyzak
1 13 3 21 .476	Site: Romeoville, IL (Neil Carey Arena)	4 20 5 36 .417		, , , ,
2 14 5 31 .290	Date: Jan 06, 2017 Attend: 981 Time: 1:49			
3 10 4 24 .250	Defended Die Gestelle Gleichte und Mateur (De	Latina .		
3 10 4 24 .230	Referees: Phillip Coughlin, Chris Haworth, McLarty/Rei	ium		

#### Volleyball Box Score The Automated ScoreBook McKendree vs #4 BYU (Jan 12, 2017 at Provo, Utah)

				Att	ack			Sei	rve			E	Block	(		
#	McKendree	s	K	E	TA	Pct	Ast	SA	SE	RE	Dig	BS	ВА	BE	вн	Pts
6	Patterson, Wyatt	3	3	2	10	.100	2	0	1	0	2	0	1	0	0	
11	Polizzi, Michael	1	2	0	3	.667	0	1	0	0	1	0	0	0	0	-
14	Rueter, Nolan	3	8	6	20	.100	0	1	2	1	1	1	0	0	0	-
15	Walker,Maalik	3	9	5	23	.174	0	0	5	0	3	1	1	0	0	-
18	Fiduccia,Pasquale	3	2	0	2	1.000	27	0	0	0	4	0	0	0	0	-
26	Frank,Will	3	7	5	21	.095	0	0	0	3	6	0	1	0	1	-
2	Borenstein, Dustin	1	0	0	0	.000	0	0	1	0	0	0	0	0	0	-
4	Schnittker, Zach	2	0	0	0	.000	0	0	0	0	0	0	0	0	0	-
9	Thompson,Zach	3	0	0	0	.000	1	0	0	0	5	0	0	0	0	-
12	Galifos,Lucas	2	1	1	5	.000	0	1	1	1	0	0	1	1	0	-
13	MacLean, Jackson	2	0	0	0	.000	0	0	1	0	0	0	0	0	0	
	Totals	3	32	19	84	.155	30	3	11	5	22	2	4	1	1	-

Tear	n At	tack	By Set			10	JIAL	TEAM BLOCKS: 4.
Set	K	E TA	A Pct					
1	7	4 23	3 .130	SET SCORES	1	2	3	Team Records:
2	14	5 24	1 .375	McKendree (0)	16	19	20	0-5
3	11	10 37	7 .027	BYU (3)	25	25	25	2-1

				Att	tack			Sei	rve			E	Block	۱		
#	BYU	s	K	Е	TA	Pct	Ast	SA	SE	RE	Dig	BS	BA	BE	ВН	Pts
1	Price Jarman	3	5	2	9	.333	0	1	1	0	0	0	2	0	0	-
4	Leo Durkin	3	2	0	3	.667	29	2	2	0	5	0	2	0	0	-
10	Jake Langlois	3	9	5	18	.222	2	1	2	1	6	0	1	0	0	-
13	Ben Patch	2	9	1	12	.667	0	0	2	0	0	0	2	0	0	-
14	Storm Fa'agata	3	6	0	13	.462	0	1	1	2	5	0	2	0	0	-
17	Joseph Grosh	2	4	0	7	.571	0	0	0	0	1	0	2	0	0	-
9	Andrew Lincoln	2	0	0	0	.000	2	0	1	0	2	0	0	0	0	-
16	Tim Dobbert	1	3	1	9	.222	1	0	2	0	1	2	1	0	0	-
19	Miki Jauhiainen	2	0	0	2	.000	2	0	0	0	1	0	2	0	0	-
22	Mitchel Worthington	3	0	0	0	.000	0	0	0	0	7	0	0	0	0	-
	Totals	3	38	9	73	.397	36	5	11	3	28	2	14	0	0	-

	Tear	n Atl	ack B	y Set
	Set	K	E TA	Pct
Ī	1	16	2 27	.519
	2	13	2 20	.550
	3	9	5 26	154

Site: Provo, Utah (Smith Fieldhouse) Date: Jan 12, 2017 Attend: 1830 Time: 1h 19m Referees: Maile Jewkes, Les Calles, Alyssa Kekauoha

TOTAL TEAM BLOCKS: 9.0

#### Volleyball Box Score The Automated ScoreBook Concordia Irvine vs #4 BYU (Jan 13, 2017 at Provo, Utah)

				At	tack			Sei	rve			E	Block	:		
#	Concordia Irvine	s	K	E	TA	Pct	Ast	SA	SE	RE	Dig	BS	ВА	BE	ВН	Pts
4	Anselmo, Ryan	1	1	3	6	333	0	0	2	0	1	1	0	0	0	-
5	Pillon, Jospeh	3	6	4	19	.105	1	0	1	0	1	0	2	0	0	-
6	Gibb, Chandler	3	1	1	2	.000	18	2	1	0	8	0	1	0	0	-
7	Howell, Hunter	3	5	1	11	.364	0	0	0	0	1	2	4	0	0	-
14	Predney, Jonathon	3	10	3	22	.318	1	0	2	1	4	0	2	0	0	-
18	Falduti, Taylor	3	1	0	7	.143	0	0	2	0	0	1	2	0	0	-
3	Murphy, Ryan	2	0	0	0	.000	0	0	0	0	0	0	0	0	0	-
9	Weiser, Jacob	3	0	0	0	.000	3	0	0	2	7	0	0	0	0	-
11	Krillis, Alec	1	0	1	1	-1.000	0	0	1	0	0	0	0	0	0	-
13	Kaaa, Isaiah Pono	2	0	0	0	.000	1	0	2	0	0	0	0	0	0	-
19	Bergt, Josiah	2	0	0	1	.000	0	0	1	0	0	0	0	0	0	-
20	Hammer, Andrew	3	1	1	7	.000	0	0	1	2	3	1	1	0	0	-
24	Rodriguez, Cristian	2	0	0	0	.000	0	0	0	0	0	0	0	0	0	-
	Totals	3	25	14	76	.145	24	2	13	5	25	5	12	0	0	-

		tack B				Т	OTAL	TEAM BLOCKS: 11.0
Set	K	E TA	Pct					
1	9	7 27	.074	SET SCORES	1	2	3	Team Records:
2	5	2 21	.143	Concordia Irvine (0)	23	17	24	5-5
3	11	5 28	.214	BYU (3)	25	25	26	3-1

				Att	tack	- 1		Ser	ve			В	lock			
#	BYU	s	K	E	TA	Pct	Ast	SA	SE	RE	Dig	BS	BA	BE	ВН	Pts
1	Price Jarman	2	3	1	6	.333	1	0	1	0	1	0	1	0	0	-
4	Leo Durkin	3	1	0	3	.333	32	0	0	0	5	0	3	0	0	-
10	Jake Langlois	3	13	6	27	.259	0	2	3	2	6	0	1	0	0	-
13	Ben Patch	3	16	6	33	.303	0	2	3	0	1	0	0	0	0	-
14	Storm Fa'agata	3	3	5	12	167	1	0	5	0	7	0	2	0	0	-
17	Joseph Grosh	3	4	2	9	.222	1	1	3	0	3	0	3	0	0	-
9	Andrew Lincoln	2	0	0	0	.000	4	0	0	0	0	0	0	0	0	-
16	Tim Dobbert	1	0	0	0	.000	0	0	0	0	0	0	0	0	0	-
19	Miki Jauhiainen	2	2	0	2	1.000	1	0	2	0	1	1	1	0	0	-
22	Mitchel Worthington	3	0	0	0	.000	1	0	0	0	6	0	0	0	0	-
	Totals	3	42	20	92	.239	41	5	17	2	30	1	11	0	0	-

Tear	m Att	ac	kΒ	y Set
Set	K	Е	TA	Pct
1	13	9	34	.118
2	15	2	25	.520
3	14	9	33	.152

Site: Provo, Utah (Smith Fieldhouse) Date: Jan 13, 2017 Attend: 2814 Time: 1h 37m Referees: Les Calles, Mike Farrish, Holly Taylor

TOTAL TEAM BLOCKS: 6.5

BYU VOLLEYBALL 2017 STATS

#### Volleyball Box Score The Automated ScoreBook McKendree vs #4 BYU (Jan 14, 2017 at Provo, Utah)

#### Volleyball Box Score The Automated ScoreBook #3 BYU vs #14 CSUN (Jan 19, 2017 at Northridge, CA)

	Attack	Serve Block	1	Attack	Serve	Block
# McKendree	S K E TA Po		# BYU s			Dig BS BA BE BH Pts
2 Borenstein, Dustin	3 3 2 6 .16°		1 Price Jarman 4	5 0 11 .455	0 0 1 0	
6 Patterson, Wyatt	3 7 0 10 .70		4 Leo Durkin 4	2 0 2 1.000	44 0 2 0	
11 Polizzi,Michael	3 1 0 4 .25			16 6 36 .278	1 0 5 0	7 0 4 0 0 18.0
14 Rueter,Nolan	3 11 8 28 .10		14 Storm Fa'agata 3	4 2 6 .333	0 2 3 0	3 0 3 1 0 7.5
15 Walker,Maalik	3 11 9 25 .08		15 Brenden Sander 3	7 4 17 .176	1 2 1 0	3 0 1 0 0 9.5
18 Fiduccia, Pasquale	3 0 0 1 .000		17 Joseph Grosh 4	7 1 8 .750	0 0 4 0	1 0 5 0 0 9.5
9 Thompson,Zach	3 1 0 1 1.000		5 Kiril Meretev 4	9 1 14 .571	1 2 3 1	5 0 5 0 0 13.5
10 Sweetin,Spencer	3 0 0 0 .000		8 Erik Sikes 4	0 0 0 .000	0 0 0 0	9 0 0 0 0 0.0
13 MacLean, Jackson	1 0 0 0 .00		9 Andrew Lincoln 1	0 0 0 .000	0 0 0 0	0 0 0 0 0 0.0
26 Frank, Will	1 0 0 0 .00		16 Tim Dobbert 3	0 0 0 .000	0 0 1 0	
Totals	3 34 19 75 .20		19 Miki Jauhiainen 2	0 0 0 .000	0 0 0 0	
			Team		2	
Team Attack By Set		TOTAL TEAM BLOCKS: 7.0	Totals 4	50 14 94 .383	47 6 20 3	37 2 24 1 0 70.0
Set K E TA Pct	CET COOPES	4 2 2 Torres Documents				. ==
1 16 4 24 .500	SET SCORES	1 2 3 Team Records: 23 22 17 1-6	Team Attack By Set		IOIA	L TEAM BLOCKS: 14.0
2 11 9 30 .067 3 7 6 21 .048	McKendree (0)	25 25 25 4-1	Set K E TA Pct Sideout Pct 1 15 5 27 .370 19-25 75%	SET SCORES	1 2 3	4 Team Records:
3 7 6 21 .048	BYU (3)	23 23 23 4-1	1 15 5 27 .370 19-25 75% 2 13 4 31 .290 14-20 69%	BYU (3)	23 25 25	
			3 14 3 22 .500 17-18 94%	CSUN (1)	25 20 17	
			4 8 2 14 .429 12-15 80%	C30N (1)	23 20 17	15 0-2, 1-2 141-31
	Attack	Serve Block	62-78 79%			
# BYU	S K E TA Po		02-76 79%			
1 Price Jarman	3 7 1 9 .66°					
4 Leo Durkin	3 0 0 1 .00			Attack	Serve	Block
10 Jake Langlois	1 0 0 0 .00		# CSUN s	K E TA Pct		Dig BS BA BE BH Pts
14 Storm Fa'agata	3 6 2 14 .28		3 Sam Porter 4	0 0 0 .000	36 1 0 0	5 0 1 0 1 1.5
16 Tim Dobbert	3 14 7 29 .24			13 4 25 .360	0 2 4 1	5 0 1 0 0 15.5
17 Joseph Grosh	3 4 1 12 .25			17 6 40 .275	0 0 5 1	2 0 1 0 0 17.5
5 Kiril Meretev	3 6 1 10 .50		14 Jakub Ciesla 4	7 4 24 .125	1 0 2 1	2 0 1 1 1 7.5
6 Zach Eschenberg	1 1 0 1 1.00	0 0 0 0 0 0 0 0 0 0 -	18 Josiah Byers 3	1 1 5 .000	0 0 4 0	3 0 1 0 0 1.5
7 Taylor Richards	1 0 0 0 .00	0 0 0 0 0 0 0 0 0 0 -	20 Justin Toth 4	0 1 3333	0 0 2 0	0 0 1 0 0 0.5
9 Andrew Lincoln	3 0 0 0 .000		1 CJ Suarez 4	0 0 0 .000	3 0 0 0	11 0 0 0 1 0.0
21 Christian Rupert	1 0 0 2 .00		10 Schylar Lillethorup 4	0 1 3333	0 0 1 1	0 0 0 0 0 0.0
22 Mitchel Worthington	3 0 0 0 .00		13 Parker Maki 3	1 1 2 .000	0 0 2 0	0 0 0 0 0 1.0
Totals	3 38 12 78 .33	3 35 5 12 4 16 0 12 1 0 -	15 Eric Chance 2	1 0 2 .500	0 0 1 0	0 0 0 0 0 1.0
Tarana Attarala Das Cat		TOTAL TEAM BLOCKS, C.O.	Team		2	
Team Attack By Set Set K E TA Pct		TOTAL TEAM BLOCKS: 6.0	Totals 4	40 18 104 .212	40 3 21 6	28 0 6 1 3 46.0
1 16 2 24 .583	Site: Provo Ilt:	ah (Smith Fieldhouse)	Team Attack By Set		TOTA	L TEAM BLOCKS: 3.0
2 10 7 29 .103		2017 Attend: 2665 Time: 1h 30m	Set K E TA Pct Sideout Pct		IOIA	IL TEAM BLOCKS. 3.0
3 12 3 25 .360		nne Nelson, Maile Jewkes, Amy Swenson	1 12 2 27 .370 19-23 82%	Site: Northridge,	CA (The Matado	me)
5 12 5 25 1500	nererees bupi	me reason, riane serikes, runy swenson	2 11 3 33 .242 14-25 56%	Date: Jan 19, 20		
			3 8 6 20 .100 16-24 66%	Referees: John M		
			4 9 7 24 .083 12-25 47%		, _ 2 50.	
			61-97 62%		1 2 3 4	<u>Total</u>
				Tie scores	4 14 2 4	24
				Lead change	1 4 0 1	6

	Volleyball Box Automated S SUN (Jan 20, 2	coreBook		ge, CA	<b>(</b> )		#7 U	T C Irvine v	he /	olleyba Automa BYU (	ited S	orel	Bool		ovo,	Uta	h)		
ĺ	Attack	Serv		Blo	ck	1		1		Attacl		1 1	Serv	ام		RI.	ock	ı	ı
# BYU s	K E TA Po			g BS B		BH Pts	# UC Irvine	s	к	E T/		Ast		E RE	Dia		BA BE	ВН	Pts
	6 2 9 .444			1 0 :	3 0	0 8.5	3 Tamir Hershko	5	19	9 38	.263	0		5 2	3	1	3 1	0	24.5
4 Leo Durkin 4	2 0 3 .667	47 1	2 0	3 1 :	1 1	1 4.5	5 Michael Saeta	5	5	2 12	.250	44	3	9 0		0	1 0	0	8.5
5 Kiril Meretev 4	5 4 17 .059	0 1	3 3	3 0 :	1 0	1 6.5	13 Scott Stadick	5	9	2 16	.438	0	0	3 0		0	8 0	0	13.0
13 Ben Patch 4 2	4 7 41 .415	1 0	3 0	6 0 3	2 0	0 25.0	15 Matthew Younggren	5	7	1 12	.500	0	1	1 0	1	1	4 0	0	11.0
15 Brenden Sander 4 1	5 8 31 .226	0 0	2 2	5 0 3	2 0	0 16.0	16 Karl Apfelbach	4	3	6 14	214	0	1	4 1	9	0	5 1	0	6.5
17 Joseph Grosh 4	4 1 9 .333	0 1	2 0	4 0 3	3 0	0 6.5	20 Thomas Hodges	5	13	8 32	.156	2	1	4 2	4	0	3 1	0	15.5
14 Storm Fa'agata 1	0 0 1 .000			0 0 0	0 0	0.0	2 Dante Chakravorti	4	0	0 (	.000	6		0 0		0	0 0	0	0.0
	0 0 0 .000			0 0 0		0.0	6 Tucker Pikula	4	0	1 :		0		1 0		0	0 0		0.0
	0 0 0 .000		0 0	1 0 (	0 0	0 1.0	10 Reid Dominguez	2	3	0 3		0		1 0		0	0 0	0	3.0
22 Mitchel Worthington 4	0 0 0 .000	2 0	0 1 1	4 0 (	0 0	0.0	11 David Parker	1	0	0 (		0		0 0		0	0 0	0	0.0
Team			2				12 Dillon Hoffman	5	0	0 (		4	0	0 0		0	0 0		
Totals 4 5	6 22 111 .306	52 5 1	5 8 3	7 1 1:	2 1	2 68.0	Totals	5	59	29 128	.234	56	9 :	28 5	34	2 :	24 3	0	82.0
Team Attack By Set           Set         K         E TA         Pct Sideout         Pct           1         18         6         29         4.14         14-25         56%           2         13         3         23         435         13-15         86%           3         12         5         6         26         17-25         68%           4         13         8         33         .152         14-24         58%           58-89         65%         65%         65%         65%	SET SCORES BYU (3) CSUN (1)	26	TOTAL TOTAL TO 2	<b>4 Tear</b> 5 6-1,	0CKS: n Reco 2-0 M 1-3 M	ords:	4 9 6 27 .111	20-23 86% 15-27 55% 22-33 66% 16-25 63%		SET SC UC Irvin BYU (2)			1 25 23	<b>2</b> 3	<b>4</b> 21	<b>5</b> 15	OCKS Team 7-2, 6-2,	<b>Rec</b> 4-2 M	ords: 1PSF
30.03 03.70							5 7 4 14 .214	10-12 83% 83-120 69%											
1	Attack	Serv		Blo				83-120 69%	b	Attacl			Serv				ock	l	l _
# CSUN s	K E TA Po	Ast SA S	E RE Di	g BS B	A BE	BH Pts	# BYU	83-120 69% <b>S</b>	ĸ	E T	Pct		SA S	E RE		BS E	BA BE		
# CSUN	K E TA PC	Ast SA S	<b>E RE Di</b>	g BS B/	<b>BE</b>	1 0.5	# BYU 1 Price Jarman	83-120 69% <b>s</b>	<u>к</u>	E T/	.429	0	<b>SA</b> 5	<b>SE RE</b> 0 0	0	<b>BS E</b>	2 0	0	5.0
# CSUN 5 3 Sam Porter 2 9 Dimitar Kalchev 4	K E TA PC 0 0 0 .000 9 4 20 .250	Ast SA S 0 17 0 0 0 3	<b>E RE Di</b> 1 0 5 1	g BS B/ 2 0 2 1	A BE L 0 2 0	1 0.5 0 14.0	# BYU 1 Price Jarman 4 Leo Durkin	83-120 699 <b>s</b> 5 5	<b>K</b> 4 3	E T/	.429 .143	0 47	<b>SA</b> 9	0 0 0 1	0	0 0	2 0 4 0	0	5.0 6.0
# CSUN S 3 Sam Porter 2 9 Dimitar Kalchev 4 12 Arvis Greene 4 1	K E TA PC 0 0 0 0 .000 9 4 20 .250 5 5 41 .244	Ast SA S 0 17 0 0 0 3 4 0 2	E RE Di 1 0 5 1 2 0	g BS B/ 2 0 2 1 2 3 0	A BE 1 0 2 0 5 1	1 0.5 0 14.0 0 19.5	# BYU 1 Price Jarman 4 Leo Durkin 10 Jake Langlois	83-120 69% <b>S</b> 5 5 5	<b>K</b> 4 3 17	1 1 2 1 5 34 5 34	.429 .143 .353	0 47 2	<b>SA</b> 9	0 0 0 1 3 4	0 5 7	0 0 0	2 0 4 0 3 0	0 0	5.0 6.0 20.5
# CSUN S 3 Sam Porter 2 9 Dimitar Kalchev 4 12 Arvis Greene 4 1 14 Jakub Ciesla 2	K E TA PC 0 0 0 0 .000 9 4 20 .250 5 5 41 .244 5 3 13 .154	Ast SA S 0 17 0 0 0 3 1 0 2 1 0 0	E RE Di 1 0 5 1 2 0 0 0	g BS BA 2 0 2 1 3 3 0 1	A BE 1 0 2 0 5 1 1 0	1 0.5 0 14.0 0 19.5 0 6.5	# BYU  1 Price Jarman  4 Leo Durkin  10 Jake Langlois  13 Ben Patch	83-120 69% <b>S</b> 5 5 5 5	4 3 17 14	1 2 2 5 34 11 39	.429 .143 .353 .077	0 47 2 0	5A 5 0 1 2	0 0 0 1 3 4 9 0	0 5 7 4	0 0 0 1	2 0 4 0 3 0 3 0	0 0 0	5.0 6.0 20.5 17.5
# CSUN S 3 Sam Porter 2 9 Dimitar Kalchev 4 12 Arvis Greene 4 1 14 Jakub Ciesla 2 15 Eric Chance 4	K E TA Pc 0 0 0 0 .000 9 4 20 .250 5 5 41 .244 5 3 13 .154 3 2 14 .073	t Ast SA S 0 17 0 0 0 3 4 0 2 4 0 0 1 0 1	RE RE Di 1 0 5 1 2 0 0 0 1 0	g BS BA 2 0 2 2 1 3 3 0 5 0 1 2 2 0 4	A BE 1 0 2 0 5 1 L 0	1 0.5 0 14.0 0 19.5 0 6.5 0 6.0	# BYU  1 Price Jarman  4 Leo Durkin  10 Jake Langlois  13 Ben Patch  15 Brenden Sander	83-120 69% <b>S</b> 5 5 5 5 5	4 3 17 14 15	1 1 2 5 34 11 39 6 26	. 429 .143 .353 .077 .346	0 47 2 0	5A 5 0 1 2 1	0 0 0 1 3 4 9 0 8 0	0 5 7 4	0 0 0 1	2 0 4 0 3 0 3 0 5 0	0 0 0 0 0	5.0 6.0 20.5 17.5 18.5
# CSUN S 3 Sam Porter 2 9 Dimitar Kalchev 4 12 Arvis Greene 4 1 1 Jakub Ciesla 2 15 Eric Chance 4 18 Josiah Byers 4	K E TA Pc 0 0 0 0 .000 9 4 20 .250 5 5 41 .244 5 3 13 .154 3 2 14 .073 5 2 11 .273	t Ast SA S 0 17 0 0 0 3 4 0 2 4 0 0 1 0 1 8 1 0	E RE Di 1 0 5 1 2 0 0 0 1 0 3 0	g BS B/ 2 0 2 1 3 3 0 1 0 1 2 0 1	A BE 1 0 2 0 5 1 L 0 4 0 5 0	1 0.5 0 14.0 0 19.5 0 6.5 0 6.0 0 8.5	# BYU 1 Price Jarman 4 Leo Durkin 10 Jake Langlois 13 Ben Patch 15 Brenden Sander 17 Joseph Grosh	83-120 69% <b>S</b> 5 5 5 5 5 5 5	4 3 17 14 15 5	1 2 5 34 11 39 6 26 2 12	.429 .143 .353 .077 .346 .250	0 47 2 0 0	0 1 2 1 1 0	0 0 0 0 1 3 4 9 0 8 0 3 0	0 5 7 4 1	0 0 0 1 0	2 0 4 0 3 0 3 0 5 0 6 0	0 0 0 0 0	5.0 6.0 20.5 17.5 18.5 8.0
# CSUN s 3 Sam Porter 2 9 Dimitar Kalchev 4 12 Arvis Greene 4 1 14 Jakub Ciesla 2 15 Eric Chance 4 18 Josiah Byers 4 1 CJ Suarez 4	K E TA Pc 0 0 0 0 .000 9 4 20 .250 5 5 41 .244 3 2 14 .073 5 2 11 .273 0 0 0 0 .000	t Ast SA S 0 17 0 0 0 3 1 0 2 1 0 0 1 0 1 3 1 0 0 1 0 1 3 1 0 0 2 0	E RE Di 1 0 5 1 2 0 0 0 1 0 3 0 0 2	g BS B/ 2 0 2 2 1 2 3 0 1 0 1 2 0 1 1 7 0 0	A BE 1 0 2 0 5 1 1 0 1 0 5 0	1 0.5 0 14.0 0 19.5 0 6.5 0 6.0 0 8.5 0 0.0	# BYU  1 Price Jarman  4 Leo Durkin  10 Jake Langlois  13 Ben Patch  15 Brenden Sander  17 Joseph Grosh  8 Erik Sikes	83-120 699 <b>S</b> 5 5 5 5 5 4	4 3 17 14 15 5	E T/ 1 : 2 : 5 34 11 39 6 26 2 12 0 (0	. 429 .143 .353 .077 .346 .250	0 47 2 0 0 1	0 1 2 1 1 0 0	0 0 0 1 3 4 9 0 8 0 3 0 0 1	0 5 7 4 1 3	0 0 0 1 0 0	2 0 4 0 3 0 3 0 5 0 6 0	0 0 0 0 0 0	5.0 6.0 20.5 17.5 18.5 8.0 0.0
# CSUN S 3 Sam Porter 2 9 Dimitar Kalchev 4 12 Arvis Greene 4 1 14 Jakub Ciesla 2 15 Eric Chance 4 18 Josiah Byers 4 1 CJ Suarez 4 7 Mitch Theisen 4	K E TA Pc 0 0 0 0 .000 9 4 20 .250 5 5 41 .244 5 3 13 .154 3 2 14 .073 5 2 11 .273	t Ast SA S 0 17 0 0 0 3 1 0 2 1 0 0 1 0 1 3 1 0 0 1 0 1 3 1 0 0 2 0 0 0 0	E RE Di 1 0 5 1 2 0 0 0 1 0 3 0 0 2 1 0	g BS B/ 2 0 2 1 3 3 0 1 0 1 2 0 1	A BE 1 0 2 0 5 1 1 0 4 0 5 0 0 0 0 0	1 0.5 0 14.0 0 19.5 0 6.5 0 6.0 0 8.5	# BYU 1 Price Jarman 4 Leo Durkin 10 Jake Langlois 13 Ben Patch 15 Brenden Sander 17 Joseph Grosh	83-120 69% <b>S</b> 5 5 5 5 5 5	4 3 17 14 15 5	E T/ 1 : 2 : 5 34 11 39 6 26 2 12 0 (0	. Pct .429 .143 .353 .077 .346 .250 .000	0 47 2 0 0	SA S 0 1 2 1 1 0 0	0 0 0 1 3 4 9 0 8 0 3 0 0 1	0 5 7 4 1 3 7	0 0 0 1 0	2 0 4 0 3 0 3 0 5 0 6 0	0 0 0 0 0 0 0	5.0 6.0 20.5 17.5 18.5 8.0 0.0
# CSUN S 3 Sam Porter 2 9 Dimitar Kalchev 4 12 Arvis Greene 4 1 4 Jakub Ciesla 2 15 Eric Chance 4 18 Josiah Byers 4 1 CJ Suarez 4 7 Mitch Theisen 4 10 Schylar Lillethorup 3	K E TA Pc 0 0 0 0 .000 9 4 20 .256 5 5 41 .244 5 3 2 14 .07: 5 2 11 .273 0 0 0 .000 0 0 0 .000	Ast SA	E RE Di 1 0 5 1 2 0 0 0 1 0 3 0 0 2 1 0 3 0	g BS B/ 2 0 2 1 3 3 0 1 0 1 2 0 1 2 0 1 2 0 1 2 0 0 0 0	A BE L 0 2 0 5 1 L 0 4 0 5 0 0 0 0 0 1 0	1 0.5 0 14.0 0 19.5 0 6.5 0 6.0 0 8.5 0 0.0	# BYU  1 Price Jarman  4 Leo Durkin  10 Jake Langlois  13 Ben Patch  15 Brenden Sander  17 Joseph Grosh  8 Erik Sikes  9 Andrew Lincoln	83-120 699 <b>S</b> 5 5 5 5 4 2	4 3 17 14 15 5 0	E T/ 1 : 2 : 5 34 11 39 6 20 2 12 0 (0	. Pct .429 .143 .353 .077 .346 .250 .000 .000	0 47 2 0 0 1 1	SA S 0 1 2 1 1 0 0 0 0 0	0 0 0 1 3 4 9 0 8 0 3 0 0 1 1 0	0 5 7 4 1 3 7	0 0 0 0 1 0 0 0 0 0 0 0 0 0 0 0 0 0 0 0	2 0 4 0 3 0 3 0 5 0 6 0 0 0	0 0 0 0 0 0	5.0 6.0 20.5 17.5 18.5 8.0 0.0 0.0
# CSUN S 3 Sam Porter 2 9 Dimitar Kalchev 4 12 Arvis Greene 4 1 1 Jakub Ciesla 2 15 Eric Chance 4 18 Josiah Byers 4 1 CI Suarez 4 7 Mitch Theisen 4 10 Schylar Lillethorup 3 13 Parker Maki 3 Team	K E TA Pc 0 0 0 0.00 0 9 4 20 .255 5 5 41 .244 5 3 33 .12 14 .07: 5 2 11 .27: 0 0 0 0 0.00 0 1 1 4 0.00 3 1 8 .256	x Ast SA S 0 17 0 0 0 3 4 0 2 4 0 0 1 0 1 8 1 0 0 2 0 0 0 0 2 0 0 0 0 2 0 0 0 0 2 0 0 0 0	E RE Di 1 0 5 1 2 0 0 0 0 1 0 3 0 2 0 2 1 0 3 0 2 1	g BS B/ 2 0 2 1 2 3 0 1 3 0 1 2 0 4 0 1 1 7 0 0 8 0 1 0	A BE L 0 2 0 5 1 L 0 4 0 5 0 0 0 0 0 1 0	1 0.5 0 14.0 0 19.5 0 6.5 0 6.0 0 8.5 0 0.0 0 0.0 0 1.5	# BYU  1 Price Jarman  4 Leo Durkin  10 Jake Langlois  13 Ben Patch  15 Brenden Sander  17 Joseph Grosh  8 Erik Sikes  9 Andrew Lincoln  16 Tim Dobbert	83-120 69% <b>S</b> 5 5 5 5 4 2 4 3	4 3 17 14 15 5 0 0 0	E T/ 1 2 5 5 34 11 39 6 20 2 12 0 0 0 0 0 0 0 0 0 0	. Pct .429 .143 .353 .077 .346 .250 .000 .000 .000	0 47 2 0 0 1 1 0 0 0 2	SA S 0 1 2 1 1 0 0 0 0 0 0 0	SE RE 0 0 0 1 3 4 9 0 8 0 3 0 1 1 0 0 0 1 0 0 3	0 5 7 4 1 3 7 1 0	BS E 0 0 0 1 0 0 0 0 0 0 0 0 0 0 0 0 0 0 0	3 0 0 0 0 0 0 0 0 0 0 0 0 0 0 0 0 0 0 0	0 0 0 0 0 0 0	5.0 6.0 20.5 17.5 18.5 8.0 0.0 0.0 0.5 1.5
# CSUN 5 3 Sam Porter 2 9 Dimitar Kalchev 4 12 Arvis Greene 4 1 14 Jakub Ciesla 2 15 Eric Chance 4 18 Josiah Byers 4 1 CJ Suarez 4 7 Mitch Theisen 4 10 Schylar Lillethorup 3 13 Parker Maki 3	K E TA Pc 0 0 0.00 9 4 20 .25( 5 5 41 .244 5 3 33 .12 .14 .07: 5 2 11 .27: 0 0 0 0 0.00( 1 1 4 0.00 3 1 8 .25(	x Ast SA S 0 17 0 0 0 3 4 0 2 4 0 0 1 0 1 8 1 0 0 2 0 0 0 0 2 0 0 0 0 2 0 0 0 0 2 0 0 0 0	E RE Di 1 0 5 1 2 0 0 0 0 1 0 3 0 2 0 2 1 0 3 0 2 1	g BS B/ 2 0 2 1 3 3 0 1 0 1 2 0 4 0 1 1 7 0 0 0 0 0 8 0	A BE L 0 2 0 5 1 L 0 4 0 5 0 0 0 0 0 L 0	1 0.5 0 14.0 0 19.5 0 6.5 0 6.0 0 8.5 0 0.0 0 0.0 0 1.5	# BYU  1 Price Jarman 4 Leo Durkin 10 Jake Langlois 13 Ben Patch 15 Brenden Sander 17 Joseph Grosh 8 Erik Sikes 9 Andrew Lincoln 16 Tim Dobbert 19 Miki Jauhiainen	83-120 69% <b>S</b> 5 5 5 5 4 2 4 3	4 3 17 14 15 5 0 0 0	E T/ 1 2 3 5 34 11 39 6 20 2 12 0 0 0 0 0 0	. Pct .429 .143 .353 .077 .346 .250 .000 .000 .000	0 47 2 0 0 1 1 0 0 0 2	SA S 0 1 2 1 1 0 0 0 0 0 0 0	SE RE 0 0 0 1 3 4 9 0 8 0 3 0 0 1 1 0 0 1 0	0 5 7 4 1 3 7 1 0	BS E 0 0 0 1 0 0 0 0 0 0 0 0 0 0 0 0 0 0 0	3 0 0 0 0 0 0 3 0 3 0 0 3 0 0 0 0 0 0 0	0 0 0 0 0 0 0 0 0	5.0 6.0 20.5 17.5 18.5 8.0 0.0 0.0 0.5 1.5
# CSUN S 3 Sam Porter 2 9 Dimitar Kalchev 4 12 Arvis Greene 4 1 1 Jakub Ciesla 2 15 Eric Chance 4 1 CJ Suarez 4 7 Mitch Theisen 4 10 Schylar Lillethorup 3 13 Parker Maki 3 Team	K E TA Pc 0 0 0 0.00 0 9 4 20 .255 5 5 41 .244 5 3 33 .12 14 .07: 5 2 11 .27: 0 0 0 0 0.00 0 1 1 4 0.00 3 1 8 .256	x Ast SA S 0 17 0 0 0 3 4 0 2 4 0 0 1 0 1 8 1 0 0 2 0 0 0 0 2 0 0 0 0 2 0 0 0 0 2 0 0 0 0	E RE Di 1 0 5 1 2 0 0 0 0 1 0 3 0 2 0 2 1 0 3 0 2 1	g BS B/ 2 0 2 1 2 3 0 1 2 0 1 2 0 1 5 7 0 0 0 0 0 0 8 0 2 5 3 20	A BE 1 0 2 0 5 1 1 0 4 0 5 0 0 0 0 0 1 0 1 0	1 0.5 0 14.0 0 19.5 0 6.5 0 6.0 0 8.5 0 0.0 0 0.0 0 1.5 0 5.5	# BYU  1 Price Jarman  4 Leo Durkin  10 Jake Langlois  13 Ben Patch  15 Brenden Sander  17 Joseph Grosh  8 Erik Sikes  9 Andrew Lincoln  16 Tim Dobbert  19 Miki Jauhlainen  2 Mitchel Worthington	83-120 69% 5 5 5 5 5 5 5 5 5 5 5 5 5 5 5 5 5 5 5	4 3 17 14 15 5 0 0 0	E T/ 1 2 5 5 34 11 39 6 20 2 12 0 0 0 0 0 0 0 0 0 0	. Pct .429 .143 .353 .077 .346 .250 .000 .000 .000	0 47 2 0 0 1 1 0 0 0 2	SA S 0 1 2 1 1 0 0 0 0 0 0 0	6E RE 0 0 0 0 1 3 4 9 0 8 0 3 0 0 1 1 0 0 0 1 0 0 3 25 9	0 5 7 4 1 3 7 1 0 1 3 3	BS E 0 0 0 0 0 0 0 0 0 0 0 0 1 1 1 1 1 1 1	3 0 0 0 0 0 0 0 0 0 0 0 0 0 0 0 0 0 0 0	0 0 0 0 0 0 0 0 0	5.0 6.0 20.5 17.5 18.5 8.0 0.0 0.5 1.5 0.0
# CSUN S 3 Sam Porter 2 9 Dimitar Kalchev 4 12 Arvis Greene 4 1 14 Jakub Ciesla 2 15 Eric Chance 4 18 Josiah Byers 4 1 CJ Suarez 4 10 Schylar Lillethorup 3 13 Parker Maki 3 Team Totals 4 4 4 Team Attack By Set Set K E TA Pct Sideout Pct	K E TA Pc 0 0 0 00 9 4 20 .25( 5 5 41 .24( 5 5 3 13 .15( 3 2 14 .07( 5 5 2 11 .27( 0 0 0 0 0 00( 1 1 4 .00( 3 1 8 .25( 1 18 111 .20(	t Ast SA S 0 17 0 17 0 0 3 4 0 2 4 0 0 0 1 0 1 6 1 0 0 0 2 0 0 0 0 18 0 0 0 2 7 38 8 1	E RE Di 1 0 1 5 1 2 0 0 0 1 1 0 0 3 0 0 2 1 1 0 0 3 0 0 2 1 1 0 0 3 0 0 2 2 1 1 0 0 3 0 0 0 0 0 0 0 0 0 0 0 0 0 0 0	g BS BJ 2 0 : 2 1 2 3 0 1 3 0 1 2 0 4 0 1 1 2 0 4 0 0 0 0 0 0 8 0 : 1 0 : 5 3 20	A BE 1 0 2 0 5 1 1 0 4 0 5 0 0 0 0 0 1 0 1 0	1 0.5 0 14.0 0 19.5 0 6.5 0 6.0 0 8.5 0 0.0 0 0.0 0 1.5 0 5.5	# BYU  1 Price Jarman  4 Leo Durkin  10 Jake Langlois  13 Ben Patch  15 Brenden Sander  17 Joseph Grosh  8 Erik Sikes  9 Andrew Lincoln  16 Tim Dobbert  19 Miki Jauhiainen  20 Mitchel Worthington  Totals  Team Attack By Set  Set K E TA Pct	83-120 699 <b>S</b> 5 5 5 5 5 4 2 4 3 2 5 Sideout Pc	4 3 17 14 15 5 0 0 0 0	E T/ 1 : 2 : 5 34 11 39 6 20 2 12 0 (0 0 (0 0 (0 27 12)	. Pct .429 .143 .353 .077 .346 .250 .000 .000 .000 .000 .000 .000 .248	0 47 2 0 0 1 1 0 0 0 2	SA S 0 1 2 1 1 0 0 0 0 0 5 5	SE RE 0 0 0 0 1 3 4 9 0 8 0 3 0 1 1 0 0 0 1 0 0 3	0 5 7 4 1 3 7 1 0 1 3 3 3 2	BS E 0 0 0 0 0 0 0 0 0 0 0 0 1 1 1 1 1 1 1	3 0 0 0 0 0 0 0 0 0 0 0 0 0 0 0 0 0 0 0	0 0 0 0 0 0 0 0 0	5.0 6.0 20.5 17.5 18.5 8.0 0.0 0.5 1.5 0.0
# CSUN	K E TA Pc 0 0 0 0.00 9 4 20 .256 5 5 41 .246 3 2 14 .077 5 2 11 .277 0 0 0 0 0.00 1 1 4 0.00 3 1 8 .250  Site: Northridge	t Ast SA S 17 0 0 17 0 0 0 3 1 0 2 1 0 0 1 3 1 0 2 0 0 0 1 18 0 0 0 1 18 0 0 0 1 38 8 1	E RE DI 1 0 0 0 0 0 0 0 0 0 0 0 0 0 0 0 0 0 0 0	g BS B/2 0 2 1 2 3 3 0 1 2 2 0 1 2 2 0 1 2 2 0 1 2 2 0 1 2 2 0 1 2 2 0 2 0	A BE 1 0 2 0 5 1 1 0 4 0 5 0 0 0 0 0 1 0 1 0 1 0 1 0 1 0 1 0 1 0 1	1 0.5 0 14.0 0 19.5 0 6.5 0 6.0 0 8.5 0 0.0 0 0.0 0 1.5 0 5.5	# BYU  1 Price Jarman 4 Leo Durkin 10 Jake Langlois 13 Ben Patch 15 Brenden Sander 17 Joseph Grosh 8 Erik Sikes 9 Andrew Lincoln 16 Tim Dubbert 19 Miki Jauhiainen 22 Mitchel Worthingtor Totals  Team Attack By Set Set K E TA Pct 1 1 1 7 28 .143	83-120 699  s 5 5 5 5 5 4 2 4 3 1 2 5 Sideout Pc 20-25 80%	<b>K</b> 4 3 17 14 15 5 0 0 0 0 0 58	E T/ 1 : 2 : 5 34 11 39 6 26 2 12 0 (	. Pct	0 47 2 0 0 1 1 0 0 0 2 53	SA S 0 1 2 1 1 0 0 0 0 0 5 ith Fi	5E RE 0 0 0 0 0 1 3 4 9 0 8 0 3 0 0 1 1 0 0 0 1 0 0 3 25 9  TOTA	0 5 7 4 1 3 7 1 0 1 3 32 SL TEA	BS E 0 0 0 1 0 0 0 0 0 0 1 0 0 0 0 0 0 0 0	3 0 0 0 0 0 0 0 0 0 0 0 0 0 0 0 0 0 0 0	000000000000000000000000000000000000000	5.0 6.0 20.5 17.5 18.5 8.0 0.0 0.5 1.5 0.0
# CSUN S 3 Sam Porter 2 9 Dimitar Kalchev 4 12 Arvis Greene 4 1 14 Jakub Ciesla 2 15 Eric Chance 4 18 Josiah Byers 4 1 CJ Suarez 4 10 Schylar Lillethorup 3 13 Parker Maki 3 Team Totals 4 4 4 Team Attack By Set Set K E TA Pct Sideout Pct 1 10 5 25 .200 13-25 51% 2 9 4 29 .172 13-25 51%	K E TA Pc 0 0 0 0.00 9 4 20 .05 5 5 41 .24 5 3 13 .15 6 3 13 .15 6 2 11 .27 6 0 0 0 0 .00 0 0 0 0.00 0 0 0 0.00 0 1 1 4 .00 1 1 8 .25  Site: Northridge Date: Jan 20, 2	t Ast SA S 17 0 17 0 0 3 10 0 3 10 0 2 10 0 1 11 0 12 0 0 18 1 0 10 0 0 18 0 10 0 0 18 0 10 0 0 18 0 10 0 0 18 0 10 0 0 18 0 10 0 0 10 18 0 10 0 0 11 0 0 11 0 0 11 0 0 11 0 0 11 0 0 11 0 0 11 0 0 0 0	E RE DI 1 0 5 1 2 0 0 0 0 0 0 0 0 0 0 0 0 0 0 0 0 0 0	g BS B/2 0 2 1 2 3 3 0 1 2 2 0 1 2 2 0 1 2 2 0 1 2 2 0 1 2 2 0 1 2 2 0 2 0	A BE 1 0 2 0 5 1 1 0 4 0 5 0 0 0 0 0 1 0 1 0 1 0 1 0 1 0 1 0 1 0 1	1 0.5 0 14.0 0 19.5 0 6.5 0 6.0 0 8.5 0 0.0 0 0.0 0 1.5 0 5.5	# BYU  1    Price Jarman  4    Leo Durkin  10    Jake Langlois  13    Ben Patch  15    Brenden Sander  17    Joseph Grosh  8    Erik Sikes  9    Andrew Lincoln  16    Tim Dobbert  19    Miki Jauhiainen  22    Mitchel Worthingtor  Totals  Team Attack By Set  Set    K    E TA    Pct  1    1    1    7    28    .143  2    11    9    24    .083	83-120 699  s 5 5 5 5 5 5 4 2 4 3 3 2 5 Sideout Pc 20-25 80% 14-27 51%	K 4 3 17 14 15 5 0 0 0 0 0 58	E T/ 1 : 2 : 3 : 4 : 5 : 3 : 4 : 1 : 1 : 1 : 1 : 1 : 1 : 1 : 1 : 1	. Pct	0 47 2 0 0 1 1 0 0 0 2 53	SA S 0 1 2 1 1 0 0 0 0 5 ith Fi	6E RE 0 0 0 0 1 3 4 9 0 8 0 3 0 0 1 1 0 0 0 0 3 25 9  TOTA	0 5 7 4 1 3 7 1 0 1 3 32 SL TEA	BS E 0 0 0 0 0 0 0 0 0 0 0 1 3 	BA BE 2 0 4 0 3 0 3 0 5 0 6 0 0 0 0 0 1 0 3 0 27 0 OCKS	000000000000000000000000000000000000000	5.0 6.0 20.5 17.5 18.5 8.0 0.0 0.5 1.5 0.0
# CSUN S 3 Sam Porter 2 9 Dimitar Kalchev 4 12 Arvis Greene 4 1 14 Jakub Ciesla 2 15 Eric Chance 4 18 Josiah Byers 4 1 CI Suarez 4 7 Mitch Theisen 4 10 Schylar Lillethorup 3 13 Parker Maki 3 Team Totals 4 4  Team Attack By Set Set K E TA Pct Sideout Pct 1 10 5 25 .200 13-25 51% 2 9 4 29 .172 13-25 51% 3 14 3 29 .379 17-22 77%	K E TA Pc 0 0 0 0.00 9 4 20 .256 5 5 41 .246 3 2 14 .077 5 2 11 .277 0 0 0 0 0.00 1 1 4 0.00 3 1 8 .250  Site: Northridge	t Ast SA S 17 0 17 0 0 3 10 0 3 10 0 2 10 0 1 11 0 12 0 0 18 1 0 10 0 0 18 0 10 0 0 18 0 10 0 0 18 0 10 0 0 18 0 10 0 0 18 0 10 0 0 10 18 0 10 0 0 11 0 0 11 0 0 11 0 0 11 0 0 11 0 0 11 0 0 11 0 0 0 0	E RE DI 1 0 5 1 2 0 0 0 0 0 0 0 0 0 0 0 0 0 0 0 0 0 0	g BS B/2 0 2 1 2 3 3 0 1 2 2 0 1 2 2 0 1 2 2 0 1 2 2 0 1 2 2 0 1 2 2 0 2 0	A BE 1 0 2 0 5 1 1 0 4 0 5 0 0 0 0 0 1 0 1 0 1 0 1 0 1 0 1 0 1 0 1	1 0.5 0 14.0 0 19.5 0 6.5 0 6.0 0 8.5 0 0.0 0 0.0 0 1.5 0 5.5	# BYU  1	83-120 699  s 5 5 5 5 5 5 4 4 2 4 3 2 5 Sideout Pc 20-25 80% 14-27 51%	K 4 3 17 14 15 5 0 0 0 0 0 58	E T/ 1 : 2 : 3 : 4 : 5 : 3 : 4 : 1 : 1 : 1 : 1 : 1 : 1 : 1 : 1 : 1	. Pct	0 47 2 0 0 1 1 0 0 0 2 53	SA S 0 1 2 1 1 0 0 0 0 5 ith Fi	6E RE 0 0 0 0 1 3 4 9 0 8 0 3 0 0 1 1 0 0 0 0 3 25 9  TOTA	0 5 7 4 1 3 7 1 0 1 3 32 SL TEA	BS E 0 0 0 0 0 0 0 0 0 0 0 1 3 	BA BE 2 0 4 0 3 0 3 0 5 0 6 0 0 0 0 0 1 0 3 0 27 0 OCKS	000000000000000000000000000000000000000	5.0 6.0 20.5 17.5 18.5 8.0 0.0 0.5 1.5 0.0
# CSUN S 3 Sam Porter 2 9 Dimitar Kalchev 4 12 Arvis Greene 4 1 14 Jakub Ciesla 2 15 Eric Chance 4 18 Josiah Byers 4 1 CJ Suarez 4 7 Mitch Theisen 4 10 Schylar Lillethorup 3 13 Parker Maki 3 15 Parker Maki 3 16 Team 7 Totals 4 4  Team Attack By Set Set K E TA Pct Sideout Pct 1 1 10 5 25 .200 13-25 51% 2 9 4 29 .172 13-25 51% 3 14 3 29 .379 17-22 77% 4 8 6 28 .071 14-26 53%	K E TA Pc 0 0 0 0.00 9 4 20 .05 5 5 41 .24 5 3 13 .15 6 3 13 .15 6 2 11 .27 6 0 0 0 0 .00 0 0 0 0.00 0 0 0 0.00 0 1 1 4 .00 1 1 8 .25  Site: Northridge Date: Jan 20, 2	t Ast SA S 17 0 17 0 0 0 3 0 0 3 0 0 2 0 0 1 1 0 0 1 0 0 0 0 0 0 0 0 0 18 0 0 0 2 7 38 8 1 2, CA (The Month of Country	E RE DI 1 0 1 0 2 0 0 0 0 0 1 0 0 0 2 1 0 0 0 2 1 1 1 1 8 5 2  TOTAL T: atadome: : 489 T	g BS B/2 0 2 1 2 3 3 0 1 2 1 2 2 0 4 0 1 1 2 2 0 4 0 1 1 2 2 0 4 0 1 1 2 2 0 1 2 2 0 1 2 2 0 1 2 2 2 0 1 2 2 2 2	A BE 1 0 2 0 5 1 1 0 4 0 5 0 0 0 0 0 1 0 1 0 1 0 1 0 1 0 1 0 1 0 1	1 0.5 0 14.0 0 19.5 0 6.5 0 6.0 0 8.5 0 0.0 0 0.0 0 1.5 0 5.5	# BYU  1    Price Jarman  4    Leo Durkin  10    Jake Langlois  13    Ben Patch  15    Brenden Sander  17    Joseph Grosh  8    Erik Sikes  9    Andrew Lincoln  16    Tim Dobbert  19    Miki Jauhiainen  22    Mitchel Worthington  Totals  Team Attack By Set  Set    K    E TA	83-120 699 <b>s</b> 5  5  5  5  5  4  2  4  3  2  1  20-25 80% 14-27 51% 23-33 699	K 4 3 17 14 15 5 0 0 0 0 0 58	E T/ 1 : 2 : 3 : 4 : 5 : 3 : 4 : 1 : 1 : 1 : 1 : 1 : 1 : 1 : 1 : 1	. Pct	0 47 2 0 0 1 1 0 0 2 53	0 1 2 1 1 1 0 0 0 0 0 0 0 5 :: ith Fi Attendar, , Les	6E RE 0 0 0 0 1 3 4 9 0 8 8 0 3 0 0 1 1 0 0 0 0 3 25 9  TOTA eldhoud: 3025 Calles	0 5 7 4 1 3 7 1 0 1 3 32 SL TEA	0 0 0 0 0 0 0 0 0 0 0 0 0 0 0 0 0 0 0	3 0 4 0 0 0 0 0 0 0 0 0 0 0 0 0 0 0 0 0	000000000000000000000000000000000000000	5.0 6.0 20.5 17.5 18.5 8.0 0.0 0.5 1.5 0.0
# CSUN S 3 Sam Porter 2 9 Dimitar Kalchev 4 12 Arvis Greene 4 1 14 Jakub Ciesla 2 15 Eric Chance 4 18 Josiah Byers 4 1 CI Suarez 4 7 Mitch Theisen 4 10 Schylar Lillethorup 3 13 Parker Maki 3 Team Totals 4 4  Team Attack By Set Set K E TA Pct Sideout Pct 1 10 5 25 .200 13-25 51% 2 9 4 29 .172 13-25 51% 3 14 3 29 .379 17-22 77%	K E TA Pc 0 0 0.00 9 4 20 .25( 5 5 41 .24) 3 3 2 14 .07; 5 5 2 11 .27; 0 0 0 0 0.00 1 1 4 .00( 1 1 4 .00( 1 1 8 .25( 1 18 111 .20;	t Ast SA S 17 0 17 0 0 0 3 0 0 3 0 0 2 0 0 1 1 0 0 1 0 0 0 0 0 0 0 0 0 18 0 0 0 2 7 38 8 1 2, CA (The Month of Country	E RE DI 1 0 0 1 1 2 1 2 1 1 2 2 0 0 0 0 0 0 1 1 0 0 0 0	g BS B/2 0 2 1 2 2 1 2 3 3 0 1 2 2 0 4 0 1 2 2 0 4 0 1 2 2 0 4 0 1 2 2 0 0 4 0 1 2 2 0 1 2 2 0 1 2 2 0 1 2 2 0 1 2 2 0 1 2 2 2 2	A BE 1 0 2 0 5 1 1 0 4 0 5 0 0 0 0 0 1 0 1 0 1 0 1 0 1 0 1 0 1 0 1	1 0.5 0 14.0 0 19.5 0 6.5 0 6.0 0 8.5 0 0.0 0 0.0 0 1.5 0 5.5	# BYU  1    Price Jarman  4    Leo Durkin  10    Jake Langlois  13    Ben Patch  15    Brenden Sander  17    Joseph Grosh  8    Erik Sikes  9    Andrew Lincoln  16    Tim Dobbert  19    Miki Jauhiainen  22    Mitchel Worthington  Totals  Team Attack By Set  Set    K    E TA	83-120 699  s  5  5  5  5  5  5  4  2  4  3  2  5  Sideout Pc  20-25 80% 14-27 51% 23-33 69% 16-21 76%	K 4 3 17 14 15 5 0 0 0 0 58	E T/ 1 : 2 : 3 : 5 : 3 : 6 : 2 : 1 : 2 : 1 : 2 : 1 : 2 : 2 : 1 : 2 : 2	. 429 . 449 . 143 . 353 . 077 . 346 . 250 . 000 . 000 . 000 . 000 . 248 . 248 . 250 . 250	0 47 2 0 0 1 1 0 0 2 53	0 1 2 1 1 1 0 0 0 0 0 0 0 5 :: ith Fi Attendar, , Les	6E RE 0 0 0 0 1 3 4 9 0 8 8 0 3 0 0 1 1 0 0 0 0 3 25 9  TOTA eldhoud: 3025 Calles	0 5 7 4 1 3 7 1 0 0 1 3 32 SL TEA	BS E 0 0 0 0 0 1 1 0 0 0 0 0 0 0 0 1 1 1 1	2 0 4 0 3 0 5 0 6 0 0 0 0 0 1 0 3 0 0 0 27 0 OCKS	000000000000000000000000000000000000000	5.0 6.0 20.5 17.5 18.5 8.0 0.0 0.5 1.5 0.0
# CSUN S 3 Sam Porter 2 9 Dimitar Kalchev 4 12 Arvis Greene 4 1 14 Jakub Ciesla 2 15 Eric Chance 4 18 Josiah Byers 4 1 CJ Suarez 4 7 Mitch Theisen 4 10 Schylar Lillethorup 3 13 Parker Maki 3 15 Parker Maki 3 16 Team 7 Totals 4 4  Team Attack By Set Set K E TA Pct Sideout Pct 1 1 10 5 25 .200 13-25 51% 2 9 4 29 .172 13-25 51% 3 14 3 29 .379 17-22 77% 4 8 6 28 .071 14-26 53%	K E TA Pc 0 0 0 0.00 9 4 20 .05 5 5 41 .24 5 3 13 .15 6 3 13 .15 6 2 11 .27 6 0 0 0 0 .00 0 0 0 0.00 0 0 0 0.00 0 1 1 4 .00 1 1 8 .25  Site: Northridge Date: Jan 20, 2	t Ast SA S 1 17 0 0 0 3 0 0 3 0 0 2 0 0 0 1 1 0 0 1 2 0 0 0 0 1 8 0 0 2 7 38 8 1	E RE DI 1 0 0 1 1 2 0 0 0 0 0 1 1 0 0 0 3 0 0 2 1 1 0 0 3 0 0 2 1 1 1 0 0 3 0 0 0 2 1 1 1 0 0 3 0 0 0 0 4 0 0 0 0 5 0 0 0 0 6 0 0 0 0 0 7 0 0 0 0 0 7 0 0 0 0 0 0 7 0 0 0 0	g BS B/2 0 2 1 2 3 3 0 1 2 1 2 2 0 4 0 1 1 2 2 0 4 0 1 1 2 2 0 4 0 1 1 2 2 0 1 2 2 0 1 2 2 0 1 2 2 2 0 1 2 2 2 2	A BE 1 0 2 0 5 1 1 0 4 0 5 0 0 0 0 0 1 0 1 0 1 0 1 0 1 0 1 0 1 0 1	1 0.5 0 14.0 0 19.5 0 6.5 0 6.0 0 8.5 0 0.0 0 0.0 0 1.5 0 5.5	# BYU  1    Price Jarman  4    Leo Durkin  10    Jake Langlois  13    Ben Patch  15    Brenden Sander  17    Joseph Grosh  8    Erik Sikes  9    Andrew Lincoln  16    Tim Dobbert  19    Miki Jauhiainen  22    Mitchel Worthington  Totals  Team Attack By Set  Set    K    E TA	83-120 699 <b>s</b> 5  5  5  5  5  4  2  4  3  2  1  20-25 80% 14-27 51% 23-33 699	K 4 3 17 14 15 5 0 0 0 0 58	E T/ 1 : 2 : 3 : 4 : 5 : 3 : 4 : 1 : 1 : 1 : 1 : 1 : 1 : 1 : 1 : 1	. 429 . 449 . 143 . 353 . 077 . 346 . 250 . 000 . 000 . 000 . 000 . 248 . 248 . 248 . 248 . 248 . 248 . 248 . 248	0 47 2 0 0 1 1 0 0 0 2 53	0 1 2 1 1 0 0 0 0 0 0 0 5 :: ith Fit Attender, Less 2 3 20 20 5 20	RE   RE   RE	0 5 7 4 1 3 7 1 0 1 3 32 SL TEA	0 0 0 0 0 0 0 0 0 0 0 0 0 0 0 0 0 0 0	2 0 4 0 3 0 3 0 5 0 0 0 0 0 0 0 0 0 0 0 0 0 0 0 0 0 0	000000000000000000000000000000000000000	5.0 6.0 20.5 17.5 18.5 8.0 0.0 0.5 1.5 0.0

**BYU VOLLEYBALL 2017 STATS** 

#### Volleyball Box Score The Automated ScoreBook #7 UC Irvine vs #3 BYU (Jan 28, 2017 at Provo, Utah)

#### Volleyball Box Score The Automated ScoreBook #2 UCLA vs #4 BYU (Feb 03, 2017 at Provo, Utah)

		-		Att	ack			Ser	ve			E	Block		- 1	
#	UC Irvine	s	K	E	TA	Pct	Ast	SA	SE	RE	Dig	BS	BA	BE	ВН	Pts
3	Tamir Hershko	3	7	3	18	.222	0	0	4	1	5	0	2	1	0	8.0
5	Michael Saeta	3	4	0	6	.667	26	1	4	0	2	0	1	0	0	5.5
13	Scott Stadick	3	2	1	4	.250	1	0	2	0	0	1	1	0	0	3.5
15	Matthew Younggren	3	4	2	7	.286	0	0	1	0	1	0	4	0	0	6.0
16	Karl Apfelbach	1	0	0	1	.000	0	0	1	2	1	0	0	0	0	0.0
20	Thomas Hodges	3	8	5	21	.143	0	0	3	0	1	0	0	0	0	8.0
1	Andrew Benz	1	1	0	1	1.000	0	0	0	0	0	0	0	0	0	1.0
2	Dante Chakravorti	2	0	0	0	.000	2	0	0	0	0	0	0	0	0	0.0
7	Aaron Koubi	3	5	6	13	077	0	0	2	1	0	0	2	0	0	6.0
10	Reid Dominguez	1	1	1	3	.000	0	0	0	0	0	0	0	0	0	1.0
11	David Parker	2	0	0	0	.000	0	0	0	0	0	0	0	0	0	0.0
12	Dillon Hoffman	3	0	0	0	.000	2	0	0	1	9	0	0	0	0	0.0
	Totals	3	32	18	74	.189	31	1	17	5	19	1	10	1	0	39.0

#	UC Ir	vine			S	K	E	TA	Pct	Ast	SA	SE	RE	Dig	BS	BA	BE	ВН	Pts
3	Tamir I	Hershk	0		3	7	3	18	.222	0	0	4	1	5	0	2	1	0	8.0
5	Michae				3	4	0	6	.667	26	1	4	0	2	0	1	0	0	5.5
13	Scott S	tadick			3	2	1	4	.250	1	0	2	0	0	1	1	0	0	3.5
15	Matthe				3	4	2	7	.286	0	0	1	0	1	0	4	0	0	6.0
16	Karl Ap	felbach	า		1	0	0	1	.000	0	0	1	2	1	0	0	0	0	0.0
20	Thoma	s Hodg	es		3	8	5	21	.143	0	0	3	0	1	0	0	0	0	8.0
1	Andrev	v Benz			1	1	0	1	1.000	0	0	0	0	0	0	0	0	0	1.0
2	Dante	Chakra	vorti		2	0	0	0	.000	2	0	0	0	0	0	0	0	0	0.0
7	Aaron l	Koubi			3	5	6	13	077	0	0	2	1	0	0	2	0	0	6.0
10	Reid D	omingu	ıez		1	1	1	3	.000	0	0	0	0	0	0	0	0	0	1.0
11	David I	Parker			2	0	0	0	.000	0	0	0	0	0	0	0	0	0	0.0
12	Dillon I	Hoffma	n		3	0	0	0	.000	2	0	0	1	9	0	0	0	0	0.0
	Totals				3	32	18	74	.189	31	1	17	5	19	1	10	1	0	39.0
т	eam At	tack B	y Set									Т	ОТА	L TEA	АМ В	SLOC	KS:	6.0	
S	et K	E TA	Pct	Sideout	Po	<u>:t</u>													
	19	4 16	.312	15-24	629	6	SET	SCO	RES		1	2				Rec			
	2 8	7 23	.043	15-25	60%	6	UC I	rvine	(0)		21	18				1-2 1			
	3 15	7 35	.229	19-27	70%	6	BYU	(3)			25	25	28	7-	-2, 2	2-1 [	4PSI	F	
				40.70	640														

		TC	DTAL	TEAM BLOCKS: 6.0
SET SCORES UC Irvine (0) BYU (3)	21	18 25		<b>Team Records:</b> 7-3, 4-2 MPSF 7-2, 2-1 MPSF

				Att	tack			Sei	ve			E	Block	۱ ۱		
#	BYU	s	K	Е	TA	Pct	Ast	SA	SE	RE	Dig	BS	BA	BE	ВН	Pts
1	Price Jarman	3	5	0	8	.625	0	2	3	0	1	0	2	0	0	8.0
4	Leo Durkin	3	0	1	2	500	32	0	2	0	5	0	2	0	0	1.0
10	Jake Langlois	3	12	2	20	.500	0	3	4	0	2	0	4	0	1	17.0
13	Ben Patch	3	12	3	22	.409	0	0	2	0	4	0	1	0	0	12.5
15	Brenden Sander	3	6	5	13	.077	1	0	2	0	1	0	2	0	0	7.0
17	Joseph Grosh	3	1	3	5	400	0	0	3	0	0	0	3	0	0	2.5
5	Kiril Meretev	1	0	0	0	.000	0	0	0	0	0	0	0	0	0	0.0
16	Tim Dobbert	3	1	0	1	1.000	0	0	0	0	0	0	0	0	0	1.0
19	Miki Jauhiainen	2	1	0	1	1.000	0	0	1	0	0	0	3	0	0	2.5
22	Mitchel Worthington	3	0	0	0	.000	1	0	0	1	2	0	0	0	0	0.0
	Totals	3	38	14	72	.333	34	5	17	1	15	0	17	0	1	51.5

	Team Attack By Set														
	Set	K	E TA	Pct	Sideout	Pct									
Ī	1	12	6 24	.250	16-22	72%									
	2	12	3 19	.474	15-18	83%									
	3	14	5 29	.310	20-27	74%									
		51-67	76%												

Site: Provo, Utah (Smith Fieldhouse)
Date: Jan 28, 2017 Attend: 2636 Time: 1h 31m
Referees: Maile Jewkes, Mike Farrish, Alvssa Kekauoha

TOTAL TEAM BLOCKS: 8.5

1 2 3 Total 3 2 20 25 1 1 6 8 Lead change

		- 1		At	tack	- 1		Sei	rve			E	Block			
#	UCLA	s	K	E	TA	Pct	Ast	SA	SE	RE	Dig	BS	BA	BE	ВН	Pts
4	Oliver Martin	5	12	3	21	.429	1	0	2	0	2	0	4	0	0	14.0
9	JT Hatch	5	12	2	25	.400	2	0	2	0	10	0	2	1	0	13.0
12	Dylan Missry	5	13	1	25	.480	0	0	6	0	10	0	3	0	0	14.5
13	Micah Ma'a	5	5	6	23	043	32	6	4	0	8	2	3	0	0	14.5
16	Daenan Gyimah	5	12	4	24	.333	0	0	3	0	1	0	6	0	0	15.0
22	Hagen Smith	5	12	4	23	.348	26	0	0	1	9	0	3	1	0	13.5
1	Jackson Bantle	5	0	0	0	.000	2	0	0	3	8	0	0	0	0	0.0
2	Davis Gillett	4	0	0	0	.000	0	0	0	0	0	0	0	0	0	0.0
3	Michael Fisher	3	0	0	0	.000	0	0	1	0	1	0	0	0	0	0.0
17	Christian Hessenauer	1	0	0	0	.000	0	0	0	0	0	0	0	0	0	0.0
	Totals	5	66	20	141	.326	63	6	18	4	49	2	21	2	0	84.5

Tear	n Ati	tack B	y Set					TC	DTAL	TE/	АМ В	LOCKS: 12.5
Set	K	E TA	Pct	Sideout	Pct							
1	13	7 31	.194	17-27	62%	SET SCORES	1	2	3	4	5	Team Records:
2	17	2 41	.366	17-25	68%	UCLA (2)						9-2, 6-1 MPSF
3	15	0 19	.789	13-13	100%	BYU (3)	28	25	13	22	18	8-2, 3-1 MPSF
4	11	6 28	.179	18-23	78%							
5	10	5 22	.227	12-17	70%							
				77-105	73%							

				At	tack			Sei	rve			E	Block	k		
#	BYU	s	K	E	TA	Pct	Ast	SA	SE	RE	Dig	BS	BA	BE	ВН	Pts
1	Price Jarman	5	4	0	12	.333	1	0	2	0	3	1	3	2	0	6.5
4	Leo Durkin	5	1	2	5	200	48	1	1	0	7	1	0	0	0	3.0
10	Jake Langlois	5	13	7	35	.171	1	1	4	0	6	0	1	0	0	14.5
13	Ben Patch	5	28	9	45	.422	0	0	3	1	11	0	3	0	0	29.5
15	Brenden Sander	5	12	6	35	.171	1	2	1	1	4	0	1	0	0	14.5
17	Joseph Grosh	4	2	1	5	.200	0	0	4	0	1	0	1	0	0	2.5
3	Wil Stanley	2	0	0	0	.000	4	0	1	0	0	0	0	0	0	0.0
5	Kiril Meretev	3	2	0	3	.667	0	0	0	1	3	0	0	0	0	2.0
8	Erik Sikes	5	0	0	0	.000	2	0	0	3	11	0	0	0	0	0.0
16	Tim Dobbert	3	0	0	0	.000	0	0	0	0	0	0	0	0	0	0.0
19	Miki Jauhiainen	4	1	0	2	.500	0	0	2	0	1	0	1	0	0	1.5
	Totals	5	63	25	142	.268	57	4	18	6	47	2	10	2	0	74.0

Team Attack By Set														
Set	K	E TA	Pct	Sideout	Pct									
1	13	7 32	.188	18-27	66%									
2	18	3 38	.395	17-23	73%									
3	9	4 22	.227	13-25	51%									
4	12	8 30	.133	17-24	70%									
5	11	3 20	.400	13-17	76%									
				78-116	67%									

Site: Provo, Utah (Smith Fieldhouse) Date: Feb 03, 2017 Attend: 4047 Time: 2h 32m Referees: Daphne Nelson, Mike Farrish, Holly Taylor

TOTAL TEAM BLOCKS: 7.0

11 10 3 3 Tie scores Lead change

#### Volleyball Box Score The Automated ScoreBook #2 UCLA vs #4 BYU (Feb 04, 2017 at Provo, Utah)

				Att	tack			Sei	rve			E	Block	k		
#	UCLA	s	K	E	TA	Pct	Ast	SA	SE	RE	Dig	BS	ВА	BE	ВН	Pts
4	Oliver Martin	1	0	0	2	.000	0	0	0	0	0	0	0	1	0	0.0
9	JT Hatch	3	8	3	18	.278	0	0	1	0	4	0	0	0	0	8.0
12	Dylan Missry	1	1	3	6	333	0	0	1	1	1	0	0	0	0	1.0
13	Micah Ma'a	3	2	5	11	273	19	2	3	0	5	0	0	0	0	4.0
16	Daenan Gyimah	3	5	3	12	.167	0	0	5	0	2	0	0	0	0	5.0
22	Hagen Smith	3	10	3	16	.438	15	0	1	0	3	0	1	0	0	10.5
1	Jackson Bantle	3	0	0	0	.000	2	0	0	1	5	0	0	0	0	0.0
2	Davis Gillett	2	0	0	0	.000	0	0	0	0	0	0	0	0	0	0.0
3	Michael Fisher	3	7	2	13	.385	1	0	3	1	3	0	0	1	0	7.0
17	Christian Hessenauer	2	0	0	0	.000	0	0	0	0	0	0	0	1	0	0.0
19	Eric Sprague	3	5	2	8	.375	0	0	1	0	1	0	1	0	0	5.5
	Totals	3	38	21	86	.198	37	2	15	3	24	0	2	3	0	41.0

Tear	n At	tack B	y Set					Т	OTAL	TEAM BLOCKS: 1.0
Set	K	E TA	Pct	Sideout	Pct					
1	5	9 25	160	12-25	47%	SET SCORES	1	2	3	Team Records:
2	16	5 30	.367	16-24	66%	UCLA (0)	13	23	29	9-3, 6-2 MPSF
3	17	7 31	.323	23-31	74%	BYU (3)	25	25	31	9-2, 4-1 MPSF
				51-80	63%					

		- 1		Att	tack			Sei	rve			E	Block	۱ ا	- 1	
#	BYU	s	K	E	TA	Pct	Ast	SA	SE	RE	Dig	BS	ВА	BE	вн	Pts
1	Price Jarman	3	8	0	10	.800	0	0	0	0	2	0	3	0	0	9.5
4	Leo Durkin	3	0	0	2	.000	28	0	2	0	0	0	2	0	0	1.0
10	Jake Langlois	3	11	1	18	.556	1	2	2	1	5	0	2	0	0	14.0
13	Ben Patch	3	13	2	24	.458	0	0	5	0	4	0	0	1	0	13.0
15	Brenden Sander	3	2	3	15	067	0	1	3	1	2	0	2	1	0	4.0
17	Joseph Grosh	3	5	1	7	.571	0	0	3	0	2	1	2	0	0	7.0
3	Wil Stanley	1	0	0	0	.000	10	0	1	0	0	0	0	0	0	0.0
5	Kiril Meretev	1	3	1	5	.400	0	0	1	0	0	0	0	0	0	3.0
8	Erik Sikes	3	0	0	0	.000	0	0	0	0	3	0	0	0	0	0.0
16	Tim Dobbert	3	0	0	0	.000	0	0	0	0	0	0	0	0	0	0.0
19	Miki Jauhiainen	2	0	0	0	.000	0	0	0	0	0	0	0	0	0	0.0
	Totals	3	42	8	81	.420	39	3	17	2	18	1	11	2	0	51.5

Set	K	E TA	Pct	Sideout	Pct	
1	11	2 20	.450	12-13	92%	
2	12	2 24	.417	17-24	70%	
3	19	4 37	.405	23-29	79%	
				52-66	78%	

Team Attack By Set

Site: Provo, Utah (Smith Fieldhouse) Date: Feb 04, 2017 Attend: 4582 Time: 1h 35m Referees: Les Calles, Maile Jewkes, Amy Swenson

TOTAL TEAM BLOCKS: 6.5

 1
 2
 3
 Total

 Tie scores
 0
 2
 7
 9

 Lead change
 0
 0
 3
 3

#### **Volleyball Box Score** The Automated ScoreBook #3 BYU vs USC (Feb 10, 2017 at USC)

				Att	tack		Serve				E	Bloc	k			
#	BYU	s	K	E	TA	Pct	Ast	SA	SE	RE	Dig	BS BA BE		вн	Pts	
1	Price Jarman	3	6	3	15	.200	1	0	1	0	2	0	5	1	0	8.5
4	Leo Durkin	3	1	1	2	.000	33	0	1	0	5	0	2	0	0	2.0
10	Jake Langlois	3	12	3	27	.333	1	2	1	0	4	0	2	0	0	15.0
15	Brenden Sander	2	7	1	10	.600	0	0	2	0	1	0	0	0	0	7.0
16	"im Dobbert 3 11 1 20 .500 1 0 0 0 oseph Grosh 3 3 2 7 .143 2 1 2 0		6	0	4	0	0	13.0								
17	Joseph Grosh		3	2	7	.143	2	1	2	0	2	0	4	0	0	6.0
3	Wil Stanley	2	1	0	1	1.000	2	0	1	0	0	0	0	0	0	1.0
5	Kiril Meretev	2	4	1	8	.375	0	1	0	1	4	0	1	1	0	5.5
8	Erik Sikes	3	0	0	0	.000	1	0	0	0	12	0	0	0	0	0.0
9	Andrew Lincoln	1	0	0	0	.000	1	0	0	0	0	0	0	0	0	0.0
14	Storm Fa'agata	1	0	0	0	.000	0	0	0	0	0	0	0	0	0	0.0
19	Miki Jauhiainen	2	0	1	1	-1.000	0	0	0	0	0	0	0	0	0	0.0
22	Mitchel Worthington	1	0	0	0	.000	0	0	0	0	0	0	0	0	0	0.0
	Totals	3	45	13	91	.352	42	4	8	1	36	0	18	2	0	58.0

Tean	n At	tacl	k B	y Set					TC	TAL	TEAM BLOCKS: 9.0
Set	K	Ε.	TA	Pct	Sideout	Pct					
1	19	3	38	.421	17-25	68%	SET SCORES	1	2	3	Team Records:
2	14	4	26	.385	15-18	83%	BYU (3)	27	25	25	10-2, 5-1 MPSF
3	12	6	27	.222	12-16	75%	USC (0)	25	17	16	3-9, 2-7 MPSF
					44-59	74%					

		- 1		Att	tack		Serve				Block		۱ ا	- 1		
#	USC	s	K	Е	TA	Pct	Ast	SA	SE	RE	Dig	BS	ВА	BE	ВН	Pts
7	Gert Lisha	3	0	0	0	.000	28	0	2	0	4	0	2	0	0	1.0
10	Woody Cook	3	6	6	18	.000	1	0	1	2	4	0	1	0	0	6.5
22	Lucas Lossone	3	4	4	13	.000	0	0	1	0	7	0	1	0	0	4.5
23	Andy Benesh	3	3	1	11	.182	0	0	2	0	0	0	3	1	1	4.5
24	Ryan Moss	3	7	2			0	0	0	1	1	0	7.5			
25	Lucas Yoder	3	15	5	34	.294	1	0	0	1	2	0	0	0	0	15.0
5	Matt Douglas	3	0	0	0	.000	0	0	0	0	10	0	0	0	0	0.0
6	Vinnie Rios	1	0	0	0	.000	0	0	0	0	0	0	0	0	0	0.0
11	Matt Faraimo	1	0	0	0	.000	4	0	0	0	0	0	0	1	0	0.0
14	Christopher Orenic	2	0	1	2	500	0	1	1	0	0	0	0	0	0	1.0
17	Aaron Strange	2	1	1	5	.000	0	0	0	0	0	0	0	0	0	1.0
	Team									1						
	Totals	3	36	20	95	.168	34	1	7	4	27	0	8	3	1	41.0

rear	n Att	аск в	y Set		
Set	K	E TA	Pct	Sideout	Pct
1	19	6 39	.333	17-27	62%
2	9	6 31	.097	14-24	58%
3	8	8 25	.000	12-25	47%
				43-76	56%

TOTAL TEAM BLOCKS: 4.0 Site: USC (Galen Center) Date: Feb 10, 2017 Attend: 700 Time: 1:30 Referees: Robert Okamura, Torand Cheltenham

<u>1</u> 5 5 **2** 7 2 Tie scores Lead change

BYU VOLLEYBALL

#### Volleyball Box Score The Automated ScoreBook UC San Diego vs #3 BYU (Feb 17, 2017 at Provo, Utah)

		- 1		Att	ack		Serve				Block			:		
#	UC San Diego	s	K	E	TA	Pct	Ast	SA	SE	RE	Dig	BS	BA	BE	ВН	Pts
2	Ian Colbert	3	8	2	18	.333	3	0	1	3	4	0	2	2	1	9.0
9	Devin Pontigon	3	6	4	15	.133	2	0	2	1	4	1	1	2	0	7.5
13	Bryan Zhu	3	3	0	5	.600	0	2	3	0	1	0	3	0	0	6.5
19	Shayne Beamer	3	4	2	7	.286	0	0	0	0	0	1	2	0	0	6.0
22	Tanner Syftestad	3	13	4	27	.333	1	2	1	0	4	0	2	0	0	16.0
25	Milosh Stojcic	3	1	0	1	1.000	29	0	0	0	4	0	0	0	0	1.0
1	Ryan Lew	3	0	0	0	.000	1	0	0	2	7	0	0	0	0	0.0
7	Calvin Manchenko	1	0	0	0	.000	0	0	1	0	0	0	0	0	0	0.0
8	Josh Schmidt	2	1	0	1	1.000	0	0	1	0	0	0	1	0	0	1.5
16	Luke McDonald	3	0	0	0	.000	0	0	1	0	0	0	0	0	0	0.0
18	Drew Sloane	1	0	0	0	.000	0	0	0	0	0	0	0	0	0	0.0
	Totals	3	36	12	74	.324	36	4	10	6	24	2	11	4	1	47.5

Team	At	tack	Ву	Set	

Set	K	E TA	Pct	Sideout	Pct					
1	13	3 29	.345	15-25	60%	SET SCORES	1	2	3	Team Records:
2	13	2 20	.550	18-25	72%	UC San Diego (0)	21	24	23	5-8, 2-7 MPSF
3	10	7 25	.120	15-25	60%	BYU (3)	25	26	25	11-2, 6-1 MPSI
				48-75	63%					

				Att	tack		Serve			Serve		E	Block	(		
#	BYU	s	K	E	TA	Pct	Ast	SA	SE	RE	Dig	BS	BA	BE	ВН	Pts
1	Price Jarman	3	5	0	9	.556	0	0	0	0	1	0	1	1	0	5.5
4	Leo Durkin	3	3	1	5	.400	33	0	1	0	2	0	2	0	0	4.0
10	Jake Langlois	3	17	5	34	.353	1	2	2	0	2	0	2	0	0	20.0
14	Storm Fa'agata	3	10	2	17	.471	2	2	3	2	5	0	2	0	0	13.0
16	Tim Dobbert	2	8	5	17	.176	0	0	4	0	3	0	0	0	0	8.0
19	Miki Jauhiainen	3	2	0	5	.400	1	1	1	0	1	0	4	2	0	5.0
3	Wil Stanley	3	0	0	1	.000	3	1	2	0	0	0	0	0	0	1.0
6	Zach Eschenberg	1	1	1	4	.000	0	0	1	0	2	0	1	0	0	1.5
9	Andrew Lincoln	1	0	0	0	.000	0	0	0	0	0	0	0	0	0	0.0
22	Mitchel Worthington	3	0	0	0	.000	3	0	0	2	4	0	0	0	0	0.0
	Totals	3	46	14	92	.348	43	6	14	4	20	0	12	3	0	58.0

#### Team Attack By Set

1	17	4 34	.382	15-21	71%	
2	17	4 29	.448	19-25	75%	
3	12	6 29	.207	15-23	65%	
				49-69	71%	

#### TOTAL TEAM BLOCKS: 6.0

TOTAL TEAM BLOCKS: 7.5

Site: Provo, Utah (Smith Fieldhouse) Date: Feb 17, 2017 Attend: 3878 Time: 1h 39m Referees: Mike Farrish, Daphne Nelson, Alyssa Kekauoha

 1
 2
 3
 Total

 Tie scores
 3
 16
 0
 19

 Lead change
 1
 6
 0
 7

#### Volleyball Box Score The Automated ScoreBook #3 BYU vs #8 Stanford (Feb 23, 2017 at Stanford, Calif.)

				Att	tack		Serve			erve		E	Block	k			
#	BYU	s	K	E	TA	Pct	Ast	SA	SE	RE	Dig	BS	ВА	BE	ВН	Pts	
1	Price Jarman	3	4	0	10	.400	0	0	0	0	5	0	5	1	0	6.5	
4	Leo Durkin	3	0	2	2	-1.000	32	1	1	0	3	0	2	0	0	2.0	
10	Jake Langlois	3	14	2	32	.375	0	1	3	1	5	0	0	0	0	15.0	
15	Brenden Sander	3	10	3	16	.438	3	0	4	2	4	0	3	0	0	11.5	
16	Tim Dobbert	3	9	2	23	.304	0	1	4	0	8	0	4	0	0	12.0	
17	Joseph Grosh	3	5	0	10	.500	1	1	4	0	0	0	3	0	0	7.5	
3	Wil Stanley	2	0	0	0	.000	1	1	0	0	0	0	0	0	0	1.0	
8	Erik Sikes	3	0	0	0	.000	3	0	0	0	8	0	0	0	0	0.0	
9	Andrew Lincoln	1	0	0	0	.000	0	0	1	0	0	0	0	0	0	0.0	
	Totals	3	42	9	93	355	40	5	17	3	33	0	17	1	0	55.5	

#### Team Attack By Set

Tear	n At	tack B	y Set					TC	DTAL	TEAM BLOCKS: 8.5
Set	K	E TA	Pct	Sideout	Pct					
1	12	3 33	.273	16-22	72%	SET SCORES	1	2	3	Team Records:
2	16	4 32	.375	14-20	69%	BYU (3)	25	25	25	13-2, 7-1 MPSF
3	14	2 28	.429	16-22	72%	Stanford (0)	21	20	21	9-6, 6-4 MPSF
				46-64	71%					

				Att	tack			Se	rve			E	Block	k		
#	Stanford	s	K	E	TA	Pct	Ast	SA	SE	RE	Dig	BS	BA	BE	ВН	Pts
3	Bischoff, Paul	3	2	0	4	.500	18	0	0	0	2	0	2	0	2	3.0
4	Beatty, Eric	3	8	3	23	.217	0	0	2	0	8	0	0	0	0	8.0
5	Vega, Gabriel	3	10	4	23	.261	1	0	2	3	7	0	2	0	0	11.0
9	Moye, Stephen	3	2	0	6	.333	0	1	1	0	0	0	0	1	0	3.0
12	Ewert, Jordan	3	6	8	28	071	1	1	2	1	3	0	1	0	0	7.5
13	Rakestraw, Kevin	3	5	1	8	.500	1	1	0	0	0	0	4	0	0	8.0
1	Dagostino, Kyle	3	0	1	1	-1.000	8	0	1	0	3	0	0	0	0	0.0
6	Dervay, Russell	2	0	0	0	.000	0	0	1	0	0	0	0	0	0	0.0
10	Enriques, Evan	3	0	0	0	.000	2	0	0	1	12	0	0	0	0	0.0
21	McCall, Colin	3	0	0	0	.000	0	0	0	0	1	0	0	0	0	0.0
	Totals	3	33	17	03	172	31	3	a	5	36	0	a	1	2	40.5

#### Team Attack By Set

Set	K	E TA	Pct	Sideout	Pct
1	9	9 33	.000	15-24	62%
2	11	3 29	.276	14-25	56%
3	13	5 31	.258	15-24	62%
				44-73	60%

TOTAL TEAM BLOCKS: 4.5

Site: Stanford, Calif. (Maples Pavilion) Date: Feb 23, 2017 Attend: 550 Time: 1:28 Referees: Brian Brink, Eric Asami

 1
 2
 3
 Total

 Tie scores
 4
 8
 9
 21

 Lead change
 2
 3
 2
 7

#### Volleyball Box Score The Automated ScoreBook UC San Diego vs #3 BYU (Feb 18, 2017 at Provo, Utah)

				Att	tack			Ser	ve			E	Block	k		
#	UC San Diego	s	K	E	TA	Pct	Ast	SA	SE	RE	Dig	BS	BA	BE	вн	Pts
2	Ian Colbert	З	8	3	20	.250	1	0	3	0	4	0	1	0	0	8.5
9	Devin Pontigon	3	3	2	6	.167	1	0	2	3	1	0	1	1	0	3.5
18	Drew Sloane	1	0	0	0	.000	0	0	0	0	0	0	0	0	0	0.0
19	Shayne Beamer	3	8	1	12	.583	0	0	2	0	2	1	6	1	0	12.0
22	Tanner Syftestad	3	13	6	32	.219	0	0	5	0	4	0	3	1	0	14.5
25	Milosh Stojcic	3	0	0	1	.000	29	0	1	0	2	0	0	0	1	0.0
1	Ryan Lew	3	0	0	0	.000	0	0	0	1	4	0	0	0	0	0.0
7	Calvin Manchenko	2	0	0	0	.000	0	0	1	0	0	0	0	0	0	0.0
8	Josh Schmidt	2	0	0	0	.000	0	0	0	0	0	0	0	0	0	0.0
13	Bryan Zhu	2	2	1	6	.167	0	0	0	0	1	0	0	1	0	2.0
15	Xander Jimenez	1	1	1	3	.000	0	0	2	0	0	0	1	1	0	1.5
16	Luke McDonald	3	0	0	0	.000	0	1	1	0	0	0	0	0	0	1.0
24	Connor Walbrecht	1	0	0	0	.000	3	0	1	0	0	1	0	0	0	1.0
	Totals	3	35	14	80	.262	34	1	18	4	18	2	12	5	1	44.0

#### Team Attack By Set

Set	K	E IA	Pct	Sideout	Pct	
1	10	5 24	.208	17-27	62%	SET SCORES
2	12	4 29	.276	15-24	62%	UC San Diego (0)
3	13	5 27	.296	16-25	63%	BYU (3)
				48-76	63%	

TOTAL TEAM BLOCKS: 8.0

**1 2 3 Team Records:** 25 21 22 5-9, 2-7 MPSF 27 25 25 12-2, 6-1 MPSF

		- 1		Att	tack			Sei	ve			E	Block	k		
#	BYU	s	K	E	TA	Pct	Ast	SA	SE	RE	Dig	BS	ВА	BE	вн	Pts
3	Wil Stanley	2	0	0	1	.000	27	1	3	0	4	0	0	0	0	1.0
10	Jake Langlois	3	13	4	27	.333	0	0	5	1	2	0	1	2	0	13.5
14	Storm Fa'agata	3	6	4	18	.111	0	0	3	0	6	0	2	1	0	7.0
16	Tim Dobbert	2	10	4	18	.333	0	1	2	0	1	0	3	0	0	12.5
17	Joseph Grosh	3	3	2	7	.143	0	1	0	0	0	0	3	0	0	5.5
19	Miki Jauhiainen	3	4	0	7	.571	1	1	0	0	0	0	3	0	0	6.5
4	Leo Durkin	1	0	0	0	.000	9	0	0	0	1	0	1	0	0	0.5
6	Zach Eschenberg	1	2	0	4	.500	0	0	0	0	2	0	0	0	0	2.0
8	Erik Sikes	2	0	0	0	.000	1	0	0	0	5	0	0	0	0	0.0
9	Andrew Lincoln	1	1	1	3	.000	0	0	0	0	0	0	0	0	0	1.0
21	Christian Rupert	1	0	0	0	.000	0	0	0	0	1	0	0	0	0	0.0
22	Mitchel Worthington	2	0	0	0	.000	1	0	0	0	1	0	0	0	0	0.0
24	Tanner Skabelund	1	1	1	2	.000	0	0	2	0	0	0	0	0	0	1.0
	Totals	3	40	16	87	.276	39	4	15	1	23	0	13	3	0	50.5

#### Team Attack By Set

Pct	Sideout	Pct	E TA	K	Set
68%	17-25	.200	8 35	15	1
72%	16-22	.407	3 27	14	2
72%	16-22	.240	5 25	11	3
710/	40.60				

TOTAL TEAM BLOCKS: 6.5

Site: Provo, Utah (Smith Fieldhouse)
Date: Feb 18, 2017 Attend: 3707 Time: 1h 41m
Referees: Maile Jewkes, Mike Farrish, Amy Swenson

 1
 2
 3
 Total

 Tie scores
 12
 8
 3
 23

 Lead change
 3
 2
 1
 6

#### **Volleyball Box Score** The Automated ScoreBook #3 BYU vs #8 Stanford (Feb 24, 2017 at Stanford, Calif.)

		Attack			Serve				E	Block	k					
#	BYU	s	K	E	TA	Pct	Ast	SA	SE	RE	Dig	BS	ВА	BE	ВН	Pts
1	Price Jarman	4	10	0	17	.588	0	0	0	0	2	0	8	0	0	14.0
4	Leo Durkin	4	0	1	2	500	45	0	2	0	5	0	4	0	0	2.0
5	Kiril Meretev	2	6	5	13	.077	0	0	1	0	1	0	0	0	0	6.0
10	Jake Langlois	4	14	5	38	.237	2	2	3	2	12	0	8	0	0	20.0
16	Tim Dobbert	4	8	5	31	.097	0	1	3	0	6	0	7	0	0	12.5
17	Joseph Grosh	4	6	1	10	.500	0	0	0	0	0	0	7	0	0	9.5
3	Wil Stanley	4	2	0	2	1.000	1	2	0	0	0	0	1	0	0	4.5
8	Erik Sikes	4	0	0	0	.000	1	0	0	0	15	0	0	0	0	0.0
9	Andrew Lincoln	1	0	0	0	.000	0	0	0	0	0	0	0	0	0	0.0
14	Storm Fa'agata	3	6	3	20	.150	0	0	3	1	1	0	2	0	0	7.0
15	Brenden Sander	1	3	3	10	.000	0	0	1	0	1	0	0	0	0	3.0
19	Miki Jauhiainen	3	0	0	0	.000	0	1	2	0	0	0	0	0	0	1.0
22	Mitchel Worthington	1	0	0	0	.000	0	0	0	0	0	0	0	0	0	0.0
	Totals	4	55	23	143	.224	49	6	15	3	43	0	37	0	0	79.5

#### TOTAL TEAM BLOCKS: 18.5 Team Attack By Set 1 2 3 4 Team Records: SET SCORES BYU (3) Stanford (1) 25 23 25 26 14-2, 8-1 MPSF 19 25 23 24 9-7, 6-5 MPSF

		- 1		At	tack			Sei	rve			E	Block	.		
#	Stanford	s	K	E	TA	Pct	Ast	SA	SE	RE	Dig	BS	ВА	BE	вн	Pts
3	Bischoff, Paul	4	4	0	7	.571	35	0	0	0	10	0	6	0	0	7.0
4	Beatty, Eric	2	4	4	9	.000	0	0	1	0	4	0	1	0	0	4.5
5	Vega, Gabriel	4	14	8	34	.176	0	0	2	1	7	0	1	0	0	14.5
9	Moye, Stephen	4	3	0	10	.300	1	0	0	0	1	0	6	0	0	6.0
12	Ewert, Jordan	4	10	9	34	.029	0	0	1	3	8	0	2	0	0	11.0
13	Rakestraw, Kevin	4	8	4	18	.222	1	2	0	0	4	0	5	1	0	12.5
1	Dagostino, Kyle	4	0	0	0	.000	7	0	0	0	3	0	0	0	0	0.0
6	Dervay, Russell	1	0	0	0	.000	0	1	1	0	0	0	0	0	0	1.0
10	Enriques, Evan	4	0	0	0	.000	2	0	0	2	13	0	0	0	0	0.0
18	Jones, Clay	3	7	3	21	.190	1	0	2	0	4	0	1	0	0	7.5
21	McCall, Colin	4	0	0	0	.000	0	0	1	0	0	0	0	0	0	0.0
	Totals	4	50	28	133	.165	47	3	8	6	54	0	22	1	0	64.0

#### Team Attack By Set

K	E TA	Pct	Sideout	Pct
10	6 27	.148	15-24	62%
15	8 32	.219	15-24	62%
14	7 34	.206	15-24	62%
11	7 40	.100	15-26	57%
			60-98	61%
	10 15 14	10 6 27 15 8 32 14 7 34	10 6 27 .148 15 8 32 .219 14 7 34 .206	K         E TA         Pct Sideout           10         6 27 .148         15-24           15         8 32 .219         15-24           14         7 34 .206         15-24           11         7 40 .100         15-26           60-98

TOTAL TEAM BLOCKS: 11.0

Site: Stanford, Calif. (Burnham Pavilion) Date: Feb 24, 2017 Attend: 1339 Time: 2:10 Referees: Ray Mink, Brian Brink

Tie scores 3 5 1 16 25 Lead change 0 2 0 6 8

BYU VOLLEYBALL 2017 STATS

## Volleyball Box Score The Automated ScoreBook Cal Baptist vs #3 BYU (Mar 03, 2017 at Provo, Utah)

				Att	tack			Sei	rve			E	Block	۱ ا		1
#	Cal Baptist	s	K	E	TA	Pct	Ast	SA	SE	RE	Dig	BS	BA	BE	ВН	Pts
3	Rohit Paul	4	4	3	13	.077	2	0	4	1	3	0	1	0	0	4.5
7	Cody Jackson	4	4	1	6	.500	32	0	7	0	5	0	4	0	0	6.0
В	Caleb Miller	4	3	2	8	.125	0	0	2	0	1	0	2	0	0	4.0
20	Enrique Garcia	4	15	6	32	.281	2	1	3	0	2	0	1	0	0	16.5
22	Philip Schick	4	5	0	8	.625	0	0	2	0	0	0	6	1	0	8.0
70	Kevin Vaz	4	8	6	27	.074	1	3	3	4	4	0	5	1	0	13.5
2	Robert Hadobas	1	0	0	0	.000	0	0	0	0	0	0	0	0	0	0.0
6	Emmett Enriques	2	0	0	0	.000	0	0	0	3	2	0	0	0	0	0.0
10	Luis Palos	2	0	0	0	.000	0	1	1	0	1	0	0	0	0	1.0
14	Jackson Burge	3	0	0	0	.000	1	0	0	3	5	0	0	0	0	0.0
15	Jacob Tarabetz	1	0	0	0	.000	0	0	0	0	0	0	0	0	0	0.0
	Totals	4	39	18	94	.223	38	5	22	11	23	0	19	2	0	53.5
Т	eam Attack By Set								Т	ОТА	L TEA	АМ В	LOC	KS:	9.5	
	et K E TA Pct Sideout	Pc	t													

Set	K	E TA	Pct	Sideout	Pct	
1	8	3 24	.208	13-25	51%	SET S
2	9	3 23	.261	11-24	45%	Cal Ba
3	17	3 26	.538	23-32	71%	BYU (
4	5	9 21	190	10-24	41%	
				57-105	54%	

SET SCORES	1	2	3	4	Team Records:
Cal Baptist (1)	16	17	30	15	3-14, 1-12 MPSF
BYU (3)	25	25	28	25	15-2, 9-1 MPSF

			Attack			Serve				E	Block	k				
#	BYU	1	K	Е	TA	Pct	Ast	SA	SE	RE	Dig	BS	ВА	BE	ВН	Pts
1	Price Jarman 4	ŀ	8	0	13	.615	0	0	0	0	2	1	0	0	0	9.0
4	Leo Durkin 4	ŀ	1	1	2	.000	32	1	0	1	7	0	0	0	0	2.0
10	Jake Langlois 4	ŀ	15	5	25	.400	0	5	4	1	5	0	0	0	0	20.0
15	Brenden Sander	ŀ	14	2	23	.522	1	1	5	1	5	0	4	1	0	17.0
16	Tim Dobbert 4	ŀ	12	5	24	.292	2	2	3	0	4	0	3	0	0	15.5
17	Joseph Grosh 4	ŀ	2	0	7	.286	1	2	2	0	1	1	5	0	0	7.5
3	Wil Stanley 3	3	0	1	1	-1.000	8	0	2	0	0	0	0	0	1	0.0
5	Kiril Meretev	.	0	1	1	-1.000	0	0	0	0	0	0	0	0	0	0.0
7	Taylor Richards 2	2	0	0	0	.000	0	0	0	0	0	0	0	0	0	0.0
9	Andrew Lincoln 2	2	0	0	0	.000	0	0	0	0	0	0	0	0	0	0.0
19	Miki Jauhiainen		0	1	2	500	0	0	0	0	0	0	0	0	0	0.0
22	Mitchel Worthington 4	ŀ	0	0	0	.000	3	0	0	2	7	0	0	0	0	0.0
24	Tanner Skabelund 1		1	1	2	.000	0	0	0	0	0	0	0	0	0	1.0
	Totals	ŀſ	53	17	100	.360	47	11	16	5	31	2	12	1	1	72.0

Team	At	ack By	Set	
Set	K	E TA	Pct Sideout	Pct

TOTAL TEAM BLOCKS: 8.0

1	14	2 24	.500	13-16	81%	
2	12	3 23	.391	12-18	66%	
3	16	6 28	.357	22-29	75%	
4	11	6 25	.200	11-16	68%	
				58-79	73%	

Site: Provo, Utah (Smith Fieldhouse) Date: Mar 03, 2017 Attend: 4142 Time: 2h 6m Referees: Daphne Nelson, Les Calles, Holly Taylor

	1	2	3	4	Total
Tie scores	0	4	12	2	18
Lead change	0	0	3	0	3

BYU VOLLEYBALL 2017 STATS

## The Automated ScoreBook BYU Combined Team Statistics (as of Mar 03, 2017) All matches

Overall record: 15-2 Conf: 9-1 Home: 9-1 Away: 6-1 Neutral: 0-0

				-	Attack			S	et ,		Serve			D	ig ,		В	locking				
##	Player	sp	k	k/s	е	ta	pct	а	a/s	sa	se	sa/s	re	dig	dig/s	bs	ba	total	blk/s	be	bhe	points
1	Price Jarman	56	87	1.55	13	165	.448	7	0.12	5	12	0.09	0	26	0.46	3	50	53	0.95	5	0	120.0
19	Miki Jauhiainen	32	10	0.31	2	22	.364	5	0.16	4	10	0.12	0	6	0.19	1	18	19	0.59	2	0	24.0
13	Ben Patch	36	174	4.83	55	330	.361	4	0.11	6	40	0.17	1	48	1.33	1	17	18	0.50	1	0	189.5
17	Joseph Grosh	55	60	1.09	18	124	.339	7	0.13	9	37	0.16	0	24	0.44	2	48	50	0.91	0	0	95.0
6	Zach Eschenberg	3	4	1.33	1	9	.333	0	0.00	0	1	0.00	0	4	1.33	0	1	1	0.33	0	0	4.5
3	Wil Stanley	19	3	0.16	1	6	.333	56	2.95	5	10	0.26	0	4	0.21	0	1	1	0.05	0	1	8.5
10	Jake Langlois	50	187	3.74	62	390	.321	10	0.20	29	40	0.58	16	72	1.44	0	25	25	0.50	2	1	228.5
5	Kiril Meretev	21	35	1.67	14	71	.296	1	0.05	5	8	0.24	7	19	0.90	0	10	10	0.48	1	1	45.0
16	Tim Dobbert	47	76	1.62	30	172	.267	5	0.11	6	22	0.13	0	31	0.66	2	25	27	0.57	0	0	96.5
15	Brenden Sander	40	106	2.65	49	239	.238	8	0.20	11	38	0.28	10	33	0.82	1	21	22	0.55	2	0	128.5
14	Storm Fa'agata	24	43	1.79	19	105	.229	3	0.12	7	22	0.29	7	31	1.29	0	13	13	0.54	3	0	56.5
4	Leo Durkin	58	20	0.34	12	46	.174	610	10.52	9	23	0.16	3	69	1.19	5	30	35	0.60	1	1	49.0
8	Erik Sikes	28	0	0.00	0	0	.000	9	0.32	0	0	0.00	4	70	2.50	0	0	0	0.00	0	0	0.0
21	Christian Rupert	2	0	0.00	0	2	.000	0	0.00	0	0	0.00	0	1	0.50	0	0	0	0.00	0	0	0.0
7	Taylor Richards	3	0	0.00	0	0	.000	0	0.00	0	0	0.00	0	0	0.00	0	0	0	0.00	0	0	0.0
24	Tanner Skabelund	2	2	1.00	2	4	.000	0	0.00	0	2	0.00	0	0	0.00	0	0	0	0.00	0	0	2.0
9	Andrew Lincoln	24	1	0.04	1	3	.000	8	0.33	2	5	0.08	0	4	0.17	0	0	0	0.00	0	0	3.0
22	Mitchel Worthington	36	0	0.00	0	0	.000	17	0.47	0	0	0.00	15	60	1.67	0	0	0	0.00	0	0	0.0
	BYU	60	808	13.47	279	1688	.313	750	12.50	98	270	1.63	69	502	8.37	15	259	144.5	2.41	17	4	1050.5
	Opponents	60	689	11.48	314	1641	.229	660	11.00	69	253	1.15	98	493	8.22	23	222	134.0	2.23	32	11	892.0

Team Statistics	BYU	OPP
ATTACK	2.0	<u> </u>
Kills	808	689
Errors	279	314
Total Attacks	1688	1641
Attack Pct	.313	.229
Kills/Set	13.5	11.5
SFT	10.0	11.0
Assists	750	660
Attempts	1638	1649
Assist Pct	.458	.400
Assists/Set	12.5	11.0
SERVE	12.0	11.0
Aces	98	69
Errors	270	253
Attempts	1479	1333
Serve Pct	.817	.810
Aces/Set	1.6	1.1
SERVE RECEPTIONS		
Errors	69	98
Errors/Set	1.1	1.6
Attempts	1078	1207
Reception Pct	.936	.919
DEFENSE		
Digs	502	493
Digs/Set	8.4	8.2
BLOCKING		
Block Solo	15	23
Block Assist	259	222
Total Blocks	144.5	134.0
Blocks/Set	2.4	2.2
Block Errors	17	32
Ball handling errors	4	11
ATTENDANCE		
Total	33330	5261
Dates/Avg Per Date	10/3333	7/752
Neutral site #/Avg	0/0	
Current win streak	9	-
Home win streak	6	-

Date	Opponent	Score	Score by set	Att.
Jan 06	at #6 Lewis w	3-0	27-25,27-25,25-22	981
Jan 07	at #11 Loyola Chicago	1-3	20-25,22-25,25-22,31-33	604
Jan 12	MCKENDREE w	3-0	25-16,25-19,25-20	1830
Jan 13	CONCORDIA IRVINE w	3-0	25-23,25-17,26-24	2814
Jan 14	MCKENDREE w	3-0	25-23,25-22,25-17	2665
∗Jan 19	at #14 CSUN w	3-1	23-25,25-20,25-17,25-15	598
*Jan 20	at #14 CSUN w	3-1	26-24,25-15,22-25,26-24	489
*Jan 27	#7 UC IRVINE	2-3	23-25,26-28,34-32,25-21,12-15	3029
Jan 28	#7 UC IRVINE w	3-0	25-21,25-18,28-26	2636
*Feb 03	#2 UCLA w	3-2	28-26,25-23,13-25,22-25,18-16	4047
*Feb 04	#2 UCLA w	3-0	25-13,25-23,31-29	4582
*Feb 10	at USC w	3-0	27-25,25-17,25-16	700
*Feb 17	UC SAN DIEGO w	3-0	25-21,26-24,25-23	3878
Feb 18	UC SAN DIEGO w	3-0	27-25,25-21,25-22	3707
*Feb 23	at #8 Stanford w	3-0	25-21,25-20,25-21	550
*Feb 24	at #8 Stanford w	3-1	25-19,23-25,25-23,26-24	1339
*Mar 03	CAL BAPTIST w	3-1	25-16,25-17,28-30,25-15	4142

Record in 3-set matches:10-0 • Record in 4-set matches:4-1 • Record in 5-set matches:1-1

**BYU VOLLEYBALL** 2017 TV ROSTER




Sam Cagle #20 Freshman, MB



Tim Dobbert #16 Junior, OPP



Leo Durkin #4 Junior, S



Freshman, OH



Zach Eschenberg #6 Storm Fa'agata #14 Freshman, OH



Joseph Grosh #17 Senior, MB



Price Jarman #1 Junior, MB




Miki Jauhiainen #19 Freshman, MB



Jacob Komenda #2 Freshman, OPP



Jake Langlois #10 Senior, OH



Andrew Lincoln #9 Freshman, S




Kiril Meretev #5 Senior, OH



Ben Patch #13 Junior, OPP



Taylor Richards #7 Sophomore, DS/L



Christian Rupert #21 Sophomore, MB




Brenden Sander #15 Erik Sikes #8 Junior, OH



Junior, DS/L



Tanner Skabelund #24 Freshman, OH



Wil Stanley #3 Freshman, S



Mitchel Worthington #22 Freshman, DS/L