

Royce Hinton, BYU Athletic Communications | O: (801) 422-8999 | mvolleyball_sid@byu.edu | twitter: @byuvolleyball, @byucougars

		BYU 2017 SCH	IEDULE	
Date	Day	Opponent	Time/Result	TV
1/6	Fri	No. 6 Lewis	W 3-0	
1/7	Sat			ESPN3
1/12	Thu		W 3-0	TheW.tv
1/13	Fri Sat	Concordia Irvine McKendree	W 3-0 W 3-0	TheW.tv BYUtv
1/19	Thu		W 3-0 W 3-1	DIUIV
1/20	Fri		W 3-1	
1/27	Fri		L 2-3	BYUtv
1/28	Sat	No. 7 UC Irvine	W 3-0	TheW.tv
2/3	Fri		W 3-2	BYUtv
2/4	Sat		W 3-0	TheW.tv
2/10 2/17	Fri Fri	(RV) USC* (RV) UC San Diego*	W 3-0 W 3-0	BYUtv
2/17	Sat		W 3-0 W 3-0	BYUtv
2/23	Thu	No. 8 Stanford*	W 3-0	Pac-12
2/24	Fri	No. 8 Stanford*	W 3-1	
3/3	Fri	Cal Baptist*	W 3-1	TheW.tv
3/10	Fri	No. 9 Pepperdine*	W 3-0	TheW.tv
3/11		No. 9 Pepperdine*	W 3-0	TheW.tv
3/17 3/18	Fri Sat		W 3-0 W 3-0	BYUtv BYUtv
3/21		Princeton	7 p.m. MDT	
3/24	Fri	No. 1 Long Beach State		
3/25	Sat	No. 1 Long Beach State		
		-	•	

Bold - home matches - MPSF matches

Fri

4/7

Thu UC Santa Barbara* Fri UC Santa Barbara*



7 p.m. PDT 7 p.m. PDT

TEAM COMPARISON

BYU	CATEGORY	PU/LBSU		
19-2, 13-1 MPSF	W-L	9-8/21-2		
10-0	Last 10	7-3/10-0		
5-0	Last 5	3-2/5-0		
72	Sets	65/77		
986	Kills	777/1,043		
13.69	Kills Per Set	11.95/13.55		
11.72	Opp. Kills Per Set	11.78/10.58		
.321	Hitting %	.280/.380		
.232	Opp. Hitting %	.303/.174		
12.81	Assists Per Set	11.06/12.70		
1.62	Aces Per Set	1.31/1.55		
8.61	Digs Per Set	6.42/8.87		
8.31	Opp. Digs Per Set	6.60/7.73		
2.62	Blocks Per Set	1.93/2.77		
22	Solo Blocks	29/24		
334	Block Assists	193/378		



No. 3 BYU COUGARS (19-2, 13-1 MPSF)

Head Coach	Shawn Olmstead
Alma Mater	BYU, 2005
Career	46-6 (.885)
Record at BYU	same
Year at BYU	2nd
Record vs. PU/LBSU	1-0/2-1

OPPONENTS



PRINCETON TIGERS (9-8, 6-3 EIVA)					
Head Coach Sam Shweisky	Career Record 84-98 (.462)				
Alma Mater Vassar, 2001	Record at PU Same				
Year at PU 8th	Record vs. BYU 0-1				



П	No. 1 LONG BEACH STATE 49ERS (21-2, 14-1 MPSF)				
	Head Coach Alan Knipe Career Record . 272-144 (.654)				
	Alma Mater LBSU, 1992 Record at LBSU Same				
	Alma Mater LBSU, 1992 Record at LBSU Same Year at LBSU				

GAME INFORMATION

OWINT IMI OIG	MULION
First serve	. 7:05 p.m. MDT
Video streaming	BYUtv.org
Live Stats	BYUcougars.com

SERIES INFORMATION
BYU leads PU
Last Meeting BYU, 3-0 A

BYU leads LBSU.....31-22 Last Meeting BYU, 3-1 N

BYU STORYLINES

- Last meetings. BYU leads the overall series history with Princeton 1-0, having picked up a sweep on the road last year in the first-ever meeting. The Cougars also lead the series history with Long Beach State, 31-22. BYU is 17-7 all-time against the 49ers at home and the Cougars won the last matchup in last year's NCAA tournament in four sets.
- New faces. BYU volleyball welcomes eight newcomers to the squad this season: seven freshmen and a sophomore. Additionally, the Cougars return two redshirt freshmen from last year.
- Home sweet home. BYU is 67-7 at home since the start of the 2013 season.
- Junior corps. The Cougars return six juniors to the team this year all of which started at least one match last season.
- · All-Americans. BYU returns four AVCA All-Americans from last season, including first-teamers Ben Patch and Brenden Sander, second-teamer Jake Langlois and Honorable Mention honoree Leo Durkin.
- National rankings. The Cougars are currently ranked first nationally in attacks per set (28.44), first in kills per set (13.69), first in assists per set (12.81), second in RPI, third in blocks per set (2.63), fourth in match W-L percentage (.905), sixth in aces per set (1.63), seventh in hitting percentage (.321) and 15th in opponenet hitting percentage (.232). Leo Durkin ranks second in assists per set (10.81) and Price Jarman ranks 17th in blocks per set (1.02). Jake Langlois ranks eighth in aces per set (0.53), sixth in points per set (4.83), eighth in kills per set (3.97), 12th in attacks per set (8.06) and 25th in hitting percentage (.338).

Class Hamataum/Last ashaal

BYU ROSTER

Na Nama

No.	Name	Ht.	Pos.	Class	Hometown/Last school
1	Price Jarman	6-9	MB	Jr.	Las Vegas, Nev./Bonanza HS
2	Jacob Komenda	6-8	OPP	Fr.	Mesa, Ariz./Mesa HS
3	Wil Stanley	6-4	S	Fr.	Honolulu, Hawai'i/Punahou HS
4	Leo Durkin	6-4	S	Jr.	Las Vegas, Nev./Centennial HS
5	Kiril Meretev	6-8	OH	Sr.	Saedinenie, Bulgaria/Math HS
6	Zach Eschenberg	6-6	OH	Fr.	Newbury Park, Calif./Newbury Park HS
7	Taylor Richards	6-2	LIB	So.	Provo, Utah/Timpanogos HS
8	Erik Sikes	6-2	LIB	Jr.	Laguna Niguel, Calif./Santa Margarita Catholic
9	Andrew Lincoln	6-7	S	Fr.	Phoenix, Ariz./Brophy College Preporatory
10	Jake Langlois	6-10	OH	Sr.	San Jose, Calif./Santa Teresa HS
13	Ben Patch	6-9	OPP	Jr.	Provo, Utah/Provo HS
14	Storm Fa'agata-Tufuga	a 6-3	OH	Fr.	Long Beach, Calif./Lakewood HS
15	Brenden Sander	6-4	OH	Jr.	Huntington Beach, Calif./Huntington Beach Union HS
16	Tim Dobbert	6-10	OPP	Jr.	Aichelberg, Germany/Claude Dornier Schule
17	Joseph Grosh	6-7	MB	Sr.	Danville, Calif./San Ramon Valley HS
19	Miki Jauhiainen	6-8	MB	Fr.	Tampere, Finland/Kuortane HS
20	Sam Cagle	6-6	MB	Fr.	Escondido, Calif./San Pasqual HS
21	Christian Rupert	6-7	MB	So.	Chalfont, Pa./Central Bucks HS West
22	Mitchel Worthington	5-8	LIB	Fr.	Mesa, Ariz./Desert Ridge HS
24	Tanner Skabelund	6-11	OH	Fr.	Stevenson Ranch, Calif./West Ranch HS

Head coach: Shawn Olmstead

Assistant coaches: Luka Slabe, Jaylen Reyes

Statistical analyst: Chelsea Nitta Athletic trainer: Blain Empey

Pronunciations

Zach Eschenberg Miki Jauhiainen Tanner Skabelund Luka Slabe Jaylen Reyes

ES-ken-burg ME-key yhow-HE-eye-nen SCAB-uh-lund SLAH-bay RAY-uhs

Storm Fa'agata-Tufuga FAH-gah-tuh tah-FOO-guh Jake *Langlois* Lang-LOYS Kiril Meretev KIHR-ee-ahl

Joseph Grosh **GRAWSH** Sam Cagle KAE-gul

BYU VOLLEYBALL TEAM NOTES

2017 QUICK FACTS

SOT! AOTO	N FACIS
Location	Provo, Utah 84602
Elevation	4,553 feet
Enrollment	
Founded	October 15, 1875
Owned	LDS Church
Nickname	Cougars
Mascot	Cosmo the Cougar
Colors	Dark Blue and White
Arena	Smith Fieldhouse (5,000)
Court	Elaine Michaelis Court
BYU President Kev	vin J Worthen (BYU, 1979)
Athletics Director	Tom Holmoe (BYU, 1983)
Head Coach Sha	wn Olmstead (BYU, 2005)
Seasons	
Career Record	46-6
Record at BYU	Same
Assistant coaches	Luka Slabe
	Jaylen Reyes
Statistical analyst	Chelsea Nitta
2016 Overall Record	
2016 MPSF Record	
2015 Overall Record	
2015 MPSF Record	
Final 2016 National Ranking.	
Starters Returning/Lost	
Letterwinners Returning/Lost	
Newcomers	
National Championships	
Winning Seasons	, , , , , ,
· ·	
MPSF Championships	
AVCA All-America Citations .	
First Year of Volleyball	
All-time Record	536-239 (.692)

VOLLEYBALL CONTACT

Volleyball SID	Royce Hinton
Office	801-422-8999
Cell	801-602-4155
Email	mvolleyball_sid@byu.edu
Secondary contact	Brett Pyne
Office	801-422-4912
Email	brett_pyne@byu.edu
Media Relations Main Office	801-422-8948
Media Relations Fax	801-422-0633
Website	www.byucougars.com
Twitter	Jcougars, @BYUvolleyball
Facebook fac	cebook.com/byuvolleyball
Address 30 Smith Field	dhouse, Provo, UT 84602

WEEKLY RELEASE

No. 3 BYU to host Princeton, No. 1 Long Beach State

PROVO, Utah – No. 3 BYU men's volleyball hosts Princeton Tuesday before facing off against No. 1 Long Beach State for a pair Friday and Saturday night.

The Tigers (9-8, 6-3 Eastern Intercollegiate Volleyball Association) are the last nonconference opponent on the Cougars' (19-2, 13-1 Mountain Pacific Sports Federation) schedule. The two-match series against the 49ers (21-2, 14-1 MPSF) will be the final regular-season home matches of the season. Additionally, Saturday's match will also be senior night. The seniors will be honored prior to the start of the match.

Princeton

- BYU will compete against Princeton Tuesday, March 21, at 7 p.m. MDT.
- The Cougars lead the overall series history 1-0, having picked up the sweep on the road last year in the first all-time meeting.
- The Tigers split their two matches last week, falling in three at NJIT before collecting a sweep at home against Coker.
- Princeton is currently tied with NJIT for third place in its league, just behind Penn State and Sacred Heart.

No. 1 Long Beach State

DETIIDMING CTARTEDS (E + I IDEDO)

- BYU faces Long Beach State Friday, March 24, at 7 p.m. MDT and Saturday, March 25, at 8 p.m. MDT.
- The Cougars lead the series history 31-22 all-time and are 17-7 when playing the 49ers at home.
- BYU won the last matchup in the 2016 NCAA Tournament in four sets, but split the regular-season series on the road.
- Long Beach State is on a 14-match win streak, compared to the Cougars' 13-match streak. The 49ers last lost on the road to the defending national champions Ohio State.

All three matches this week will be televised live on BYUtv and simulcast on BYU Radio – Sirius XM 143. Links to video/audio streams and live stats can be found on the BYU men's volleyball schedule page.

MEMICOMEDE (O)

RETURNING START	ERS (5	+ LIB	ERO)	NEWCOMERS (8)			
Leo Durkin	Jr.	6-4	S	Sam Cagle	Fr.	6-6	MB
Price Jarman	Jr.	6-9	MB	Zach Eschenberg	Fr.	6-6	OH
Jake Langlois	Sr.	6-10	OH	Storm Fa'agata-Tufuga	Fr.	6-3	OH
Ben Patch	Jr.	6-9	OPP	Miki Jauhiainen	Fr.	6-7	MB
Brenden Sander	Jr.	6-4	OH	Jacob Komenda	Fr.	6-8	OPP
Erik Sikes	Jr.	6-2	LIB	Taylor Richards	So.	6-2	LIB
STARTERS LOST (1)				Wil Stanley	Fr.	6-4	S
Michael Hatch	Sr.	6-8	MB	Mitchel Worthington	Fr.	5-8	LIB
RETURNING LETTER	RWINN	ERS (10)	BREAKDOWN BY GE	OGRAI	PHY	
Tim Dobbert	Jr.	6-10	OPP	Bulgaria (1)	Finla	nd (1)	
Leo Durkin	Jr.	6-4	S	Kiril Meretev	Miki J	auhiair	nen
Joseph Grosh	Sr.	6-7	MB	Arizona (3)	Germ	any (1)
Price Jarman	Jr.	6-9	MB	Jacob Komenda	Tim D	obbert	
Jake Langlois	Sr.	6-10	ОН	Andrew Lincoln	Hawa	ai'i (1)	
Kiril Meretev	Sr.	6-8	OH	Mitchel Worthington	Wil St	anley	
Ben Patch	Jr.	6-9	OPP	California (8)	Neva	da (2)	
Christian Rupert	So.	6-7	MB	Sam Cagle	Leo D	urkin	
Brenden Sander	Jr.	6-4	OH	Zach Eschenberg	Price	Jarmar	٦
Erik Sikes	Jr.	6-2	LIB	Storm Fa'agata-Tufuga	Penn	sylvan	ia (1)
LETTERWINNERS L	OST (6))		Joseph Grosh	Christ	ian Ru	pert
Evan Chang	Sr.	6-0	LIB	Jake Langlois	Utah	(2)	
Michael Hatch	Sr.	6-8	MB	Brenden Sander	Ben F	atch	
Carson Heninger	Sr.	6-5	OPP	Erik Sikes	Taylor	Richa	rds
Tyler Hutchins	Sr.	6-4	OH	Tanner Skabelund			
Robbie Sutton	Sr.	6-6	S	BREAKDOWN BY CL	ASS		
Matt Underwood	Sr.	6-6	OPP	Senior: 3			
OTHERS RETURNING	G (2)			Junior: 6			
Andrew Lincoln	Fr.	6-7	S	Sophomore: 2			
Tanner Skabelund	Fr.	6-11	OH	Freshman: 9			

2017 BYU TEAM HIGHS

KILLS 3 games	ASSISTS 3 games
ATTEMPTS 3 games	DIGS 3 games
HIT PERCENTAGE 3 games	BLOCKS 3 games

2017 BYU Records When
Facing ranked opponents12-2
Facing unranked opponents7-0
In three sets
In four sets
If live sets1-1
In first set of the match
In second set of the match
In third set of the match
In fourth set of the match5-2
In fifth set of the match1-1
Winning first set
Opponent wins first set
Opponone wino indeponential 2
Recording more kills
Opponent records more kills2-1
Opponent and BYU record equal number of kills0-0
December 18 has 18 miles and 18 miles
Recording higher hitting percentage
Opponent and BYU record equal hitting percentage0-0
opportone and DTO 1000rd oqual milling poroonlago
Hitting .300+
Opponent hits .300+4-1
T 0 140 171
Three or more Cougars record 10+ kills
Three or more opponents record 10+ kills1-1
Out-blocking opponent11-1
Opponent out-blocks BYU8-1
Opponent and BYU record equal number of blocks0-0
Recording 12.0+ blocks
Opponent records 12.0+ blocks
Recording more digs11-0
Opponent records more digs8-2
Opponent and BYU record equal number of digs0-0
In January
In February
In March
In May0-0
,
Last 10 matches
Current StreakW13
Longest win streak in 2016
Playing on Tuesday0-0
Playing on Thursday3-0
Playing on Friday
Playing on Saturday6-1

2017 BYU INDIVIDUAL HIGHS

KILLS 3 garnes 19, Langlois 4 garnes 25, Patc 5 garnes 28, Patch	ch vs. LUC (1/7)
ATTEMPTS 3 games	ch vs. LUC (1/7)
HIT PERCENTAGE (min. 8 attempts) 3 games	n vs. CBU (3/3)
ASSISTS 3 games	in vs. LUC (1/7)
DIGS 3 games 12, Sikes vs. USC & PE 4 games 14, Worthington v 5 games 15, Sikes v	rs. CSUN (1/20)
BLOCKS 3 games	vs. STAN (2/24) vs. STAN (2/24)

AVCA Coaches' Poll (3/20/17)

Rank	School (First-Place Votes)	Total Points	2017 Record	Prev. Rank
1	Long Beach State (13)	349	21-2	1
2	Ohio State (11)	345	21-1	2
3	BYU	312	19-2	3
4	Hawai'i	284	20-4	4
5	UC Irvine	269	15-6	5
6	UCLA	237	15-7	6
7	Lewis	211	17-6	7
8	Pepperdine	182	8-9	9
9	Stanford	165	11-10	8
10	Loyola-Chicago	149	12-8	10
11	Ball State	114	15-6	11
12	Southern California	98	10-12	12
13	Penn State	76	13-7	13
14	CSUN	53	12-12	14
15	UC Santa Barbara	22	10-12	15

Others receiving votes and listed on two or more ballots: Grand Canyon 11

MPSF Preseason Poll (12/12/16)

Rank	Team	Pts (1st)	Overall	Conf.	Finish
1	BYU	119 (9)	27-4	19-3	1 (NCAA F)
2	UCLA	111 (3)	25-7	17-5	T-2 (NCAA SF)
3	Long Beach State	103	25-8	17-5	T-2 (NCAA SF)
4	UC Irvine	79	10-20	7-15	T-8 (MPSF QF)
5	Pepperdine	73	13-11	12-10	6 (MPSF QF)
6	Hawai'i	63	16-12	11-11	7 (MPSF QF)
7	Stanford	61	19-6	17-5	T-2 (MPSF QF)
8	UC Santa Barbara	58	20-10	14-8	5 (MPSF SF)
9	CSUN	53	14-15	7-15	T-8
10	USC	36	7-19	5-17	11
11	Cal Baptist	24	14-16	6-16	10
12	UC San Diego	12	5-23	0-22	12

BYU VOLLEYBALL BYU STARTERS/LEADERS

MATCH-BY-MATCH

2017 Matc	:h-by-Ma	tch Start	ers				
MATCH	SETTER	LIBERO	OPPOSITE	OUT. HITTER	OUT. HITTER	MID. BLOCKER	MID. BLOCKER
LU (1/6)	Durkin	Worthingtor	n Patch	Langlois	Sander	Jarman	Grosh
LUC (1/7)	Durkin	Worthingtor	n Patch	Langlois	Sander	Jarman	Grosh
MCK (1/12)	Durkin	Worthingtor	n Patch	Langlois	Fa'agata-Tufuga	Jarman	Grosh
CUI (1/13)	Durkin	Worthingtor	n Patch	Langlois	Fa'agata-Tufuga	Jarman	Grosh
MCK (1/14)	Durkin	Worthingtor	n Dobbert	Langlois	Fa'agata-Tufuga	Jarman	Grosh
CSUN (1/19)	Durkin	Sikes	Patch	Fa'agata-Tufuga	Sander	Jarman	Grosh
CSUN (1/20)	Durkin	Worthingtor	n Patch	Fa'agata-Tufuga	Sander	Jarman	Grosh
UCI (1/27)	Durkin	Worthingtor	n Patch	Langlois	Sander	Jarman	Grosh
UCI (1/28)	Durkin	Worthingtor	n Patch	Langlois	Sander	Jarman	Grosh
UCLA (2/3)	Durkin	Sikes	Patch	Langlois	Sander	Jarman	Grosh
UCLA (2/4)	Durkin	Sikes	Patch	Langlois	Sander	Jarman	Grosh
USC (2/10)	Durkin	Sikes	Dobbert	Langlois	Sander	Jarman	Grosh
UCSD (2/17)	Durkin	Worthingtor	n Dobbert	Langlois	Fa'agata-Tufuga	Jarman	Jauhiainen
UCSD (2/18)	Stanley	Sikes	Dobbert	Langlois	Fa'agata-Tufuga	Grosh	Jauhiainen
STAN (2/23)	Durkin	Sikes	Dobbert	Langlois	Sander	Jarman	Grosh
STAN (2/24)	Durkin	Sikes	Dobbert	Langlois	Meretev	Jarman	Grosh
CBU (3/3)	Durkin	Worthingtor	n Dobbert	Langlois	Sander	Jarman	Grosh
PEP (3/10)	Durkin	Sikes	Dobbert	Langlois	Sander	Jarman	Grosh
PEP (3/11)	Durkin	Sikes	Dobbert	Langlois	Sander	Jarman	Grosh
UH (3/17)	Durkin	Sikes	Dobbert	Langlois	Sander	Jauhiainen	Grosh
UH (3/18)	Durkin	Sikes	Dobbert	Langlois	Sander	Jauhiainen	Grosh

Match-by-M	latch Stat Le	aders				
OPPONENT	KILLS	ATTEMPTS	ASSISTS	ACES	DIGS	BLOCKS
LU (1/6)	17 Patch	27 Patch	36 Durkin	3 Sander	6 Worthington	3 Jarman/Durkin
LUC (1/7)	25 Patch	51 Patch	51 Durkin	4 Langlois	8 two players	4 Jarman
MCK (1/12)	9 Patch/Langlois	18 Langlois	29 Durkin	2 Durkin	7 Worthington	3 Dobbert
CUI (1/13)	16 Patch	33 Patch	32 Durkin	2 Langlois/Patch	7 Fa'agata-Tufuga	a 3 Durkin/Grosh
MCK (1/14)	14 Dobbert	29 Dobbert	32 Durkin	2 Fa'agata-Tufuga	4 Fa'agata-Tufuga	a 4 Jarman
CSUN (1/19)	16 Patch	36 Patch	44 Durkin	2 three players	9 Sikes	5 three players
CSUN (1/20)	24 Patch	41 Patch	47 Durkin	1 five players	14 Worthington	3 Jarman/Grosh
UCI (1/27)	17 Langlois	39 Patch	47 Durkin	2 Langlois	7 Sikes/Langlois	6 Grosh
UCI (1/28)	12 Langlois/Patch	n 22 Patch	32 Durkin	3 Langlois	5 Durkin	4 Langlois
UCLA (2/3)	28 Patch	45 Patch	48 Durkin	2 Sander	11 two players	4 Jarman
UCLA (2/4)	13 Patch	24 Patch	28 Durkin	2 Langlois	5 Langlois	3 Jarman/Grosh
USC (2/10)	12 Langlois	27 Langlois	33 Durkin	2 Langlois	12 Sikes	5 Jarman
UCSD (2/17)	17 Langlois	34 Langlois	33 Durkin	2 two players	5 Fa'agata-Tufuga	a 4 Jauhiainen
UCSD (2/18)	13 Langlois	27 Langlois	27 Stanley	1 four players	6 Fa'agata-Tufuga	a 3 three players
STAN (2/23)	14 Langlois	32 Langlois	32 Durkin	1 five players	8 Dobbert/Sikes	5 Jarman
STAN (2/24)	14 Langlois	38 Langlois	45 Durkin	2 Langlois/Stanley	15 Sikes	8 Jarman/Langlois
CBU (3/3)	15 Langlois	25 Langlois	32 Durkin	5 Langlois	7 two players	6 Grosh
PEP (3/10)	15 Langlois	30 Sander	41 Durkin	4 Sander	9 Durkin/Sikes	5 Jarman
PEP (3/11)	19 Langlois	37 Langlois	42 Durkin	1 five players	12 Sikes	5 Jarman
UH (3/17)	14 Sander	25 Sander	36 Durkin	2 Langlois	6 Sikes	6 Grosh
UH (3/18)	12 two players	27 Dobbert	28 Durkin	1 four players	7 Durkin/Dobbert	8 Jauhiainen

BYU VOLLEYBALL BYU COACHES

Head Coach Shawn Olmstead



After becoming head coach of the men's team in 2015, Olmstead coached the squad to the national championship match of the 2016 NCAA Tournament. He helped coach his team to an outright Mountain Pacific Sports Federation regular-season and tournament title while being named the 2016 MPSF Coach of the Year. The Cougars finished with a 27-4 (19-3) record in 2016. Olmstead also coached four All-Americans in 2016; Brenden Sander, Ben Patch, Jake Langlois and Leo Durkin.

Olmstead saw his most successful season as head coach of the Cougars in 2014. He coached

BYU to the national championship match of the NCAA tournament for the first time in program history. The Cougars became the first unseeded team in tournament history to make it to the final match. To get there, BYU upset No. 11 Arizona, No. 6 Florida State, No. 14 Nebraska and No. 2 Texas. The Cougars also won an outright West Coast Conference title after Olmstead led his squad to a 16-2 league record. Olmstead coached three All-Americans in 2014, including Jennifer Hamson, Alexa Gray and Amy Boswell.

In 2013, Olmstead coached his team to the round of 16 in the NCAA tournament for a second-consecutive year. Olmstead and the Cougars defeated Arizona State and No. 11 seeded Hawai'i on its home court before losing to No. 6 seeded USC. The Cougars placed second in the West Coast Conference after narrowly losing a five-set battle at San Diego for the league title in the final regular-season match. 2013 saw Alexa Gray pick up All-American, All-Pacific South Region First Team and All-WCC honors with five additional Cougars receiving regional and conference accolades.

Named West Coast Conference and Pacific Region coach of the year for 2012, Olmstead led the Cougars to their first conference title since 2005 and best season record (28-4, 13-3 WCC) since 1998. Olmstead and the Cougars hosted the first two rounds of the 2012 NCAA tournament before losing in the round of 16 to No. 5 seeded Oregon. (Oregon went on to play for the championship againsts Texas.) All-American Jennifer Hamson raked in awards, including two All-America honors, All-Pacific Region First Team and WCC Player of the Year. Four of Olmstead's starters received All-America awards and All-Pacific Region awards, and five Cougars received postseason conference recognition.

In 2011, Olmstead coached the BYU women's volleyball team to a 21-9 season, its first season with 20 or more wins since 2007. The 2011 season marked BYU's first time playing as a member of the WCC. Though picked to finish sixth in the preseason coaches' poll, Olmstead helped the Cougars to a No. 3 ranking, tied with Saint Mary's, to end 2011. The team narrowly missed a spot in the NCAA Tournament, which BYU last attended in 2007.

Olmstead came to BYU with four years of coaching experience, most recently as an assistant coach for two years at Utah State under former BYU men's volley-ball assistant coach Grayson DuBose. While at Utah State, Olmstead served as the program's recruiting coordinator, putting together the second-best recruiting class in the Western Athletic Conference in 2007. He also was responsible for defensive game preparation, including breaking down opponent film and preparing scouting reports. His efforts helped the Aggies rank 25th nationally in blocks per game in 2007.

Prior to his stint at Utah State, Olmstead spent one year as an assistant coach at Cal Poly San Luis Obispo in San Luis Obispo, Calif., in 2005 where he also served as the recruiting coordinator as well as organizing team travel. He helped the Mustangs achieve a 19-6 overall record, improving from 5-24 the year prior to Olmstead's arrival.

Assistant Coach Luka Slabe



Slabe comes to Provo after serving as the head coach of the Slovenia men's national team as well as the head coach of Posojilnica Aich Dob. Additionally, Slabe was the head coach of several other European teams following a professional European playing career: Ach Volley Ljubljana, Team Calcit Kamnik and Uko Kropa.

During his time as the head coach of the Slovenia men's national team, Slabe increased the team's European rankings with successful runs in the European League (2014), European and World Championship Qualification Tournaments

(2014) and the European Championships (2013).

Slabe took on an additional head coaching job in 2014 as coach of Posojilnica Aich Dob – the Austrian professional team. The team competed in what is commonly known as the best professional league in the world – the Deniz Bank Championship League.

Beginning in 2012, Slabe coached Ach Volley Ljubljana, leading his team to two national titles and two MEVZA titles. As head coach, his team achieved a top-12 standing in the Deniz Bank Champions League.

In 2011, Slabe became the head coach of Team Calcit Kamnik. He led the club to an appearance in the finals of the National Division I Championships that year. He also led the team to the round of 16 in the CEV Cup and the quarterfinals of the Challenger Cup Tournament.

Following graduation, Slabe played volleyball professionally in Europe for several years before being named the head coach of Uko Kropa in 2008. He took the team from a Division II league to the Division I premier league after winning the Slovenian Division II Championship in his first year there. Additionally, he coached his team to the quarterfinals of the Division I Championships the following season and the Division I Finals in his third year.

Slabe was a 2003 graduate of Brigham Young, earning a bachelor's degree in athletic training. He competed as a member of BYU's men's volleyball team from 2000-2003. Slabe competed on the 2001 NCAA Championship team as well as the 2003 NCAA Runner-Up team.

Assistant Coach Jaylen Reyes



BYU men's volleyball head coach Shawn Olmstead named Jaylen Reyes as an assistant coach in 2015.

Reyes was the starting libero for the men's volleyball squad from 2012-15. During his time with the Cougars, he helped his team to back-to-back Mountain Pacific Sports Federation regular-season and tournament titles in addition to consecutive NCAA tournament appearances in 2013-14

Reyes finished his career as the all-time rally-scoring era leader in games played (431)

and second all-time in digs with 762. He also holds the fifth- and ninth-place spots for season digs (224 in 2015 and 199 in 2014). Additionally, Reyes sits at second-, third- and fourth-place for digs in an individual single match (18 vs. Stanford on April 7, 2015, 17 vs. USC on April 25, 2015, and 16 vs. Stanford on March 26, 2012).

Following the 2015 season, Reyes was named AVCA All-American Honorable Mention, the first such recognition of his career. He received additional accolades as an MPSF Scholar Athlete during his sophomore campaign.

Statistical Analyst Chelsea Nitta



Chelsea Nitta joined BYU men's volleyball as the technical assistant to start the 2016 season.

Nitta also coordinates statistics and video for the BYU women's volleyball team.

She previously served as a graduate assistant for the women's squad in 2012.

Following graduation, Nitta interned with the USA Women's National team and worked on the staff for a professional team in Vienna, Austria.

From 2007-10 she was a team manager for the women's team.

She hails from Las Vegas, Nev., and graduat-

ed from BYU with a bachelor's degree in exercise science in 2010.

Nitta played four years of volleyball at Centennial High School in Las Vegas. She was named team captain and defensive MVP her senior year. The valedictorian on her graduating class, Nitta also lettered in softball and track.



Price Jarman • 1

6-9 • Junior • MB • Las Vegas, Nev. • Bonanza HS

Career Stats

TA Pct Dig Year Κ E Ast SA SE RE BS BA BE BHE Pts 0 0 0 0 N/A 2014 Ω 0 0 \cap 0.0 Ω 0 0 \cap 0 38 59 14 108 .417 2 16 46 2015 16 3 0 890 4 0 1 108 153 25 252 .508 2 2016 4 32 2 32 134 8 231.0 0 62 96 18 187 .417 7 12 5 2017 31 58 6 137.0208 308 57 547 .459 16 15 2 15 2 Career 60 79 15 238 457.0

Records

Season Highs
Kills 10 (vs. STAN, 2/24)
Attempts 17 (vs. STAN, 2/24)
Hitting % (min. 8 att.) .800 (vs. UCLA, 2/4)
Service aces 2 (two times)

Service aces 2 (two times) Assists 2 (vs. CSUN, 1/20) Digs 5 (vs. STAN, 2/23) Block assists 8 (vs. STAN, 2/24) Solo blocks 2 (vs. PEP, 3/10) Total blocks 8 (vs. STAN, 2/24) Career Highs
Kills 10 (vs. STAN, 2/24/17)
Attempts 17 (vs. STAN, 2/24/17)
Hitting % (min. 8 att.) .800 (vs. UCLA,

2/4/17)
Service aces 2 (two times)
Assists 2 (vs. CSUN, 1/20/17)
Digs 5 (vs. STAN, 2/23/17)
Block assists 9 (three times)
Block solos 2 (vs. PEP, 3/10/17)
Total blocks 9 (three times)

Season Highlights

- Had four blocks and five kills vs. LUC (1/7)
- Collected seven kills on a .667 clip and four blocks vs. MCK (1/14)
- Added five kills, five blocks and four digs vs. CSUN (1/19)
- Contributed five kills on a .625 clip & two aces vs. UCI (1/28)
- Had eight kills on a career-high .800 clip vs. UCLA (2/4)
- Collected six kills and five blocks vs. USC (2/10)
- Added five kills on a .556 clip vs. UCSD (2/17)
- Contributed a career-high five digs and five blocks vs. STAN (2/23)
- Had a season-high eight blocks and a career-high 10 kills and 17 attempts vs. STAN (2/24)
- Collected four kills, two aces and five blocks vs. PEP (3/10)



 Double Figures

 Stat
 Total
 High

 Kills
 0
 0

 Digs
 0
 0

 Blocks
 0
 0

 Double-doubles

 Date
 K
 D

Jacob Komenda • 2

6-8 • Freshman • OPP • Mesa, Ariz. • Mesa HS

Career Stats

Year S K Ε TA Pct Ast SA SE RE Dig BS ВА BE BHE Pts 2017 0 0 0 0 N/A 0 0 0 0 0 0 0 0 0 0.0 Career 0 0 0 0 N/A 0 0 0 0 0 0 0 0

Records

Season Highs
Kills 0
Attempts 0
Hitting % (min. 8 att.) .000
Service aces 0
Assists 0
Digs 0
Block assists 0
Solo blocks 0
Total blocks 0

Career Highs
Kills 0
Attempts 0
Hitting % (min. 8 att.) .000
Service aces 0
Assists 0
Digs 0
Block assists 0
Block solos 0
Total blocks 0

Season Highlights



Double Figures Stat Total High Kills 0 Digs 0 0 Assists 2 27 Double-doubles D Date Κ

Wil Stanley • 3

6-4 • Freshman • S • Honolulu, Hawai'i • Punahou HS

Career Stats

S K Ε Dig BE BHE Pts Year TA Pct Ast SA SE RE BS BA 2017 31 3 1 6 .333 59 5 14 0 0 0 5 8.5 Career 31 3 1 6 .333 59 5 14 0

Records

Season Highs
Kills 2 (vs. STAN, 2/24)
Attempts 2 (vs. STAN, 2/24)
Hitting % (min. 8 att.). 000
Service aces 2 (vs. STAN, 2/24)
Assists 27 (vs. UCSD, 2/18)
Digs 4 (vs. UCSD, 2/18)
Block assists 1 (vs. STAN, 2/24)
Solo blocks 0
Total blocks 1 (vs. STAN, 2/24)

Career Highs
Kills 2 (vs. STAN, 2/24/17)
Attempts 2 (vs. STAN, 2/24/17)
Hitting % (min. 8 att.) .000
Service aces 2 (vs. STAN, 2/24/17)
Assists 27 (vs. UCSD, 2/18/17)
Digs 4 (vs. UCSD, 2/18/17)
Block assists 1 (vs. STAN, 2/24/17)
Solo blocks 0
Total blocks 1 (vs. STAN, 2/24/17)

- Contributed 10 assists vs. UCLA (2/4)
- Added two assists and a kill vs. USC (2/10)
- Collected 27 assists and four digs in first career start vs. UCSD (2/18)
- Had two kills, two aces and a block vs. STAN (2/24)
- Contributed eight assists vs. CBU (3/3)



Double Figures Total High Stat Kills Dias 0 0 Blocks 0 Assists 20 51 Double-doubles D Date Α

Leo Durkin • 4

6-4 • Junior • S • Las Vegas, Nev. • Centennial HS

Career Stats Year TΑ Pct Ast SA SE RE Dig BS BA BE BHE Pts 2012 Ω Ω N/A Ω 0 0 Ω Ω 0 Ω 0 0 0 0.0 0 .000 30 0 10 0 0 3 0 2 0 0 2015 4 \cap 10 106 15 47 1117 13 45 2 71 2016 11 .085 142 2 65.5 .176 756 10 25 3 2 2017 70 21 12 51 92 5 43 1 57.5 1903 23 73 5 Career 180 36 23 99 .131 244 116 8 9 124.0

Records

Season Highs Kills 3 (three times) Attempts 7 (vs. UCI, 1/27) Hitting % (min. 8 att.) .000 Service aces 2 (two times) Assists 51 (vs. LUC, 1/7) Digs 9 (vs. PEP, 3/10) Block assists 4 (four times) Solo blocks 2 (vs. CSUN, 1/19) Total blocks 4 (four times)

Career Highs Kills 3 (three times) Attempts 7 (vs. UCI, 1/28/17) Hitting % (min. 8 att.) .000 Service aces 3 (vs. UCLA, 4/1/16) Assists 62 (vs. UCSB, 4/21/16) Dias 12 (two times) **Block assists** 7 (vs. STAN, 1/16/16) **Block solos** 2 (vs. CSUN, 1/19/17) Total blocks 7 (vs. STAN, 1/16/16)

Season Highlights

- Added 51 assists, five digs and a career-high three kills vs. LUC (1/7)
- Had 44 assists, five digs and two solo blocks vs. CSUN (1/19)
- Collected 47 assists, five digs and four blocks vs. UCI (1/27)
- Contributed 48 asssits and seven digs vs. UCLA
- Added 33 assists and five digs vs. USC (2/10)
- Had 45 assists, five digs and four blocks vs. STAN (2/24)
- Collected 41 assists and nine digs vs. PEP (3/10)
- Contributed 28 assists, seven digs and four blocks vs. UH (3/18)



Double Figures Stat Total High Kills Digs 0 Ω Blocks 0 0 Double-doubles Date Κ D

Kiril Meretev • 5

6-8 • Senior • OH • Saedinenie, Bulgaria • Math HS

Career Stats

Year	S	K	Ε	TA	Pct	Ast	SA	SE	RE	Dig	BS	BA	BE	BHE	Pts
2014	15	24	15	69	.130	1	1	5	7	11	1	13	0	0	32.5
2015	53	88	44	199	.221	6	8	15	16	50	1	16	0	0	105.0
2016	69	24	14	69	.145	6	4	16	4	16	0	6	0	0	31.0
2017	24	35	14	71	.296	1	5	8	7	19	0	11	1	1	45.5
Career	161	171	87	408	.206	14	18	44	34	96	2	46	1	1	214.0

Records

Season Highs **Kills** 9 (vs. CSUN, 1/19) Attempts 17 (vs. CSUN, 1/20) Hitting % (min. 8 att.) .571 (vs. CSUN, 1/19) Service aces 2 (vs. CSUN, 1/19) Assists 1 (vs. CSUN, 1/19) Digs 5 (vs. CSUN, 1/19) Block assists 5 (vs. CSUN, 1/19) Solo blocks 0 Total blocks 5 (vs. CSUN, 1/19)

Career Highs Kills 13 (vs. UCSB 1/24/15) Attempts 27 (vs. UCSB 1/24/15) Hitting % (min. 8 att.) .615 (vs. UCLA 1/16/15)
Service aces 2 (four times)
Assists 2 (two times)
Digs 7 (vs. Lewis 1/10/15) Block assists 6 (vs. Loyola 1/3/14) Solo blocks 1 (two times) Total blocks 6 (vs. Loyola 1/3/14)

Season Highlights

- Collected six kills on a .500 clip, three blocks and three digs vs. MCK (1/14)
- Had nine kills on a .571 clip, two aces, five digs and five blocks vs. CSUN (1/19)
- Contributed four kills and four digs vs. USC (2/10)
- Added six kills vs. STAN (2/24)



Double Figures Stat Total High Kills 0 Digs 0 0

Κ

Date

Double-doubles

D

Zach Eschenberg • 6

6-6 • Freshman • OH • Newbury Park, Calif. • Newbury Park HS

Career Stats

TA Pct Ast SA SE Year S RE Dig BS BA BE BHE Pts 3 .333 0 2017 4 9 0 0 0 0 0 4.5 4 1 1 Career 3 .333 0 0 0

Records

Season Highs Kills 2 (vs. UCSD, 2/18) Attempts 4 (two times)
Hitting % (min. 8 att.) .000 Service aces 0 Assists 0 Digs 2 (two times) Block assists 1 (vs. UCSD, 2/17)

Solo blocks 0 Total blocks 1 (vs. UCSD, 2/17) Career Highs Kills 2 (vs. UCSD, 2/18/17) Attempts 4 (two times) Hitting % (min. 8 att.) .000 Service aces 0 Assists () Digs 2 (two times) Block assists 1 (vs. UCSD, 2/17/17) Solo blocks 0 Total blocks 1 (vs. UCSD, 2/17/17)

- Had a kill in his first match vs. MCK (1/14)
- Collected a kill, two digs and a block vs. UCSD
- Added two kills and two digs vs. UCSD (2/18)



Double Figures Stat Total High Kills Digs Ω \cap Blocks 0 Double-doubles

> Κ D

Date

Taylor Richards • 7

6-2 • Sophomore • L • Provo, Utah • Timpanogos HS

Career Stats

RE Dig BS BA BE BHE Pts Year 2017 S 3 K F TA Pct Ast SA SE 0 0 N/A 0 0 0 0 0 0 0 0 0 0 0.0 N/A 0 Career 3 0 0 0 0 0 0 0 0 0 0.0

Records

Assists 0

Season Highs Kills 0 Attempts 0 Hitting % (min. 8 att.) .000 Service aces 0

Dias 0 Block assists 0 Solo blocks 0 Total blocks 0

Career Highs Kills 0

Attempts 0 Hitting % (min. 8 att.) .000 Service aces 0

Assists 0 Digs 0 Block assists 0 Solo blocks 0 Total blocks 0

Season Highlights



Double Figures High Stat Kills 0 0 15 Digs Blocks 0 Double-doubles

Κ

Date

D

Erik Sikes • 8

6-2 • Junior • L • Laguna Niguel, Calif. • Santa Margarita Catholic

Career Stats

TA Pct Dig BS BA BE BHE Pts Year S SA SE RE Ast 10 N/A 2015 0 0 0 0 0 0 0 0.0 4 0 5 0 2016 97 0 0 0 N/A 42 0 0 37 195 0 0 0 0 0.0 40 2017 0 N/A 20 0 0 0 0 6 103 0 0 0 0 0.0 Career 147 0 N/A 66 Ω 44 303 0 0 0 Ω 0.0

Records

Season Highs Kills 0 Attempts 0 Hitting % (min. 8 att.) .000 Service aces 0 Assists 4 (vs. UH, 3/18) **Digs** 15 (vs. STAN, 2/24)

Block assists 0 Solo blocks 0 Total blocks 0

Career Highs

Kills 0

Attempts 0
Hitting % (min. 8 att.) .000
Service aces 0

Assists 5 (vs. LBSU, 1/23/16) Digs 15 (vs. STAN, 2/24/17) Block assists 0

Block solos 0 Total blocks 0

Season Highlights

- Had nine digs in his first match of the season vs. CSUN (1/19)
- Contributed seven digs vs. UCI (1/27)
- Collected 11 digs and two assists vs. UCLA (2/3)
- Added 12 digs vs. USC (2/10)
- Had a career-high 15 digs vs. STAN (2/24)
- Contributed eight digs and three assists vs. STAN (2/23)
- Collected 12 digs and two assists vs. PEP (3/11)
- Added six digs and four assists vs. UH (3/18)



Double Figures Stat Total High Kills 0 0 Digs Blocks 0 0 Double-doubles

Κ

Date

D

Andrew Lincoln • 9

6-7 • Freshman • S • Phoenix, Ariz. • Brophy College Preporatory

Career Stats

Year S TΑ Pct Ast SA SE RE Dig BS BA BE BHE Pts 2016 0 N/A 0 0 0 0 0 0 0 0 0 0 0 0.0 3 8 2 5 0 0 0 0 2017 25 1 .000 4 0 3.0 Career 25 3 .000 8 5 3.0

Records

Total blocks 0

Season Highs Kills 1 (vs. UCSD, 2/18) **Attempts** 3 (vs. UCSD, 2/18) Hitting % (min. 8 att.) .000 Service aces 1 (two times) Assists 4 (vs. CUI, 1/13) Digs 2 (vs. MCK, 1/12) Block assists 0 Solo blocks 0

Career Highs Kills 1 (vs. UCSD, 2/18/17) Attempts 3 (vs. UCSD, 2/18/17) Hitting % (min. 8 att.) .000 **Service aces** 1 (two times) **Assists** 4 (vs. CUI, 1/13/17) **Digs** 2 (vs. MCK, 1/12/17) Block assists 0 Solo blocks 0 Total blocks 0

- Contributed his first career ace and assist vs. LU (1/6)
- Collected four assists vs. CUI (1/13)
- Had a kill vs. UCSD (2/18)



Double Figures Stat Total High Kills Digs 12 0 0 Blocks Double-doubles Date Κ D

Jake Langlois • 10

6-10 • Senor • MB • San Jose, Calif. • Santa Teresa HS

Career Stats Year S K F TA Pct Ast SA SF RE Dig BS BA BE BHE Pts 10 10 9 34 .029 0 13.0 2014 1 5 5 0 4 0 246 91 625 .248 12 8 42 2015 77 25 125 2 71 8 291.5 2016 98 293 85 668 .311 16 34 44 31 136 4 88 18 0 375.0 2017 62 245 77 499 .337 11 33 48 26 86 1 39 3 298.5 Career 247 794 262 1826 .291 39 76 139 83 352 7 202 30 978.0

Records

Season Highs **Kills** 19 (vs. PEP, 3/11) Attempts 38 (vs. STAN, 2/24) Hitting % (min. 8 att.) .556 (vs. UCLA, 2/4) Service aces 5 (vs. CBU, 3/3)

Assists 2 (three times) **Digs** 12 (vs. STAN, 2/24) Block assists 8 (vs. STAN, 2/24) **Solo blocks** 1 (vs. UH, 3/17) Total blocks 8 (vs. STAN, 2/24)

Career Highs

Kills 24 (vs. PEP 3/19/16) **Attempts** 47 (vs. USC 2/12/15) Hitting % (min. 8 att.) .556 (two times) **Service aces** 5 (vs. CBU, 3/3/17) Assists 2 (six times)

Digs 13 (vs. UCLA 1/17/15) Block assists 8 (two times) Block solos 1 (seven times) Total blocks 8 (two times)

Season Highlights

- Collected 14 kills, six digs and four aces vs. LUC
- Had 13 kills and six digs vs. CUI (1/13)
- Added 17 kills and seven digs vs. UCI (1/27)
- Contributed 12 kills, four blocks and three aces vs. UCI (1/28)
- Collected 11 kills on a career-high tying .556 cllp and a match-high five digs vs. UCLA (2/4)
- Had 12 kills and four digs vs. USC (2/10)
- Added a match-high 17 kills vs. UCSD (2/17)
- Contributed 14 kills, 12 digs and eight blocks vs.
- Collected 15 kills and five aces vs. CBU (3/3)
- Had a season-high 19 kills and three blocks vs. PEP (3/11)
- Added 12 kills and six blocks vs. UH (3/18)



Double Figures Stat Total High Kills 9 25 Digs Blocks Ω Ω Double-doubles D

UCLA (2/3) 28

Ben Patch • 13

6-9 • Junior • OPP • Provo, Utah • Provo HS

Year Ε TA Pct Ast SA SE RE Dig BS BA BE BHE Pts 2013 116 418 149 866 .311 7 18 92 126 4 10 93 402 113 763 .379 9 15 85 108 0 66 11 450.0 174 55 330 .361 4 6 40 48 17 189.5 Career 245 994 317 1959 .346 20 39 217 282 5 180 22 1,128.0

Records

Season Highs Kills 28 (vs. UCLA, 2/3) Attempts 51 (vs. LUC, 1/7) Hitting % (min. 8 att.) .667 (vs. MCK, 1/12) Service aces 2 (two times) **Assists** 2 (vs. LÚ, 1/6) Digs 11 (vs. UCLA, 2/3) Block assists 4 (vs. CSUN, 1/19) Solo blocks 1 (vs. UCI, 1/27) Total blocks 4 (two times)

Career Highs Kills 35 (vs. UCI 3/1/13) Attempts 64 (vs. UCI 3/1/13) Hitting % (min. 8 att.) .800 (vs. Lewis 1/12/13) **Service aces** 3 (vs. CBU, 2/20/16) **Assists** 2 (vs. LU, 1/6/17) Digs 11 (two times) Block assists 6 (four times) Block solos 1 (five times) Total blocks 6 (five times)

Season Highlights

- Added 25 kills and eight digs vs. LUC (1/7)
- Had 16 kills, seven digs and four blocks vs. CSUN (1/19)
- Collected 24 kills and six digs vs. CSUN (1/20)
- Contributed a double-double of 28 kills and a career-high tying 11 digs vs. UCLA (2/3)



Double Figures Total High Stat Kills Digs Λ Blocks Double-doubles Date Κ D

Storm Fa'agata-Tufuga • 14

6-3 • Freshman • OH • Long Beach, Calif. • Lakewood HS

Career Stats S K Year

F TA Pct Ast SA SE RE Dig BS BA BE BHE Pts 2017 24 43 19 105 .229 3 Career 24 43 19 105 .229 3 22 22 7 7 7 7 31 0 13 3 0 56.5 31 0 13 3 56.5

Records Season Highs

Kills 10 (vs. UCSD, 2/17) Attempts 18 (vs. UCSD, 2/18) Hitting % (min. 8 att.) .471 (vs. UCSD, 2/17) Service aces 2 (three times) **Assists** 2 (vs. UCSD, 2/17) **Digs** 7 (vs. CUI, 1/13) Block assists 3 (vs. CSUN, 1/19) Solo blocks ()

Total blocks 3 (vs. CSUN, 1/19)

Career Highs Kills 10 (vs. UCSD, 2/17/17) Attempts 18 (vs. UCSD, 2/18/17) Hitting % (min. 8 att.) .471 (vs. UCSD, 2/17/17) Service aces 2 (three times)
Assists 2 (vs. UCSD, 2/17/17)
Digs 7 (vs. CUI, 1/13/17) **Block assists** 3 (vs. CSUN, 1/19/17) Solo blocks () Total blocks 3 (vs. CSUN, 1/19/17)

- Had two kills in his first career match vs. LUC
- Collected six kills and four digs vs. MCK (1/14)
- Added four kills, three blocks, three digs and two aces vs. CSUN (1/19)
- Contributed 10 kills, two aces, two blocks and five digs vs. UCSD (2/17)
- Had six kills and two blocks vs. STAN (2/24)



Double Figures

Stat Total High

Kills 9 15

Digs 0 0

Blocks 0 0

Double-doubles

Date K D

Brenden Sander • 15

6-4 • Junior • OH • Huntington Beach, Calif. • Huntington Beach Union HS

S K Ε TA Pct Ast SA SE RE Dig BS BA BE BHE Pts Year 72 163 64 381 .260 8 14 52 26 62 29 0 192.5 2015 0 2016 105 335 82 641 .395 9 31 105 38 110 1 77 2 405.5 52 156 61 340 .279 13 17 51 14 50 2 28 3 0 189.0 2017 Career 229 654 207 1362 .328 30 62 208 78 222 4 787.0

RecordsSeason Highs

Kills 15 (two times)
Attempts 35 (vs. UCLA, 2/3)
Hitting % (min. 8 att.) .522 (vs. CBU, 3/3)
Service aces 4 (vs. PEP, 3/10)
Assists 3 (vs. STAN, 2/23)
Digs 7 (vs. PEP, 3/11)
Block assists 5 (vs. UCl, 1/27)
Solo blocks 1 (two times)
Total blocks 5 (vs. UCl, 1/27)

Career Highs
Kills 19 (vs. UCSB, 4/21/16)
Attempts 47 (vs. USC, 4/25/15)
Hitting % (min. 8 att.) .667 (two times)
Service aces 4 (three times)
Assists 3 (two times)
Digs 10 (vs. UH, 4/18/15)
Block assists 7 (vs. UCLA, 4/1/16)
Block solos 1 (four times)
Total blocks 7 (vs. UCLA, 4/1/16)

Season Highlights

- Contributed nine kills and four digs vs. LUC (1/7)
- Added 15 kills and five digs vs. CSUN (1/20)
- Had 15 kills and five blocks vs. UCI (1/27)
- Collected 12 kills, two aces and four digs vs. UCLA (2/3)
- Contributed seven kills on a .600 clip in two sets vs. USC (2/10)
- Added 10 kills, four digs and three blocks vs. STAN (2/23)
- Had 14 kills, five digs and four block vs. CBU (3/3)
- Collected 14 kills and four aces vs. PEP (3/10)
- Contributed 14 kills and four blocks vs. UH (3/17)



 Double Figures

 Stat
 Total
 High

 Kills
 5
 14

 Digs
 0
 0

 Blocks
 0
 0

 Double-doubles

 Date
 K
 D

Tim Dobbert • 16

6-10 • Junior • OPP • Aichelberg, Germany • Claude Dornier Schule

Career	Stats														
Year	S	K	Ε	TA	Pct	Ast	SA	SE	RE	Dig	BS	BA	BE	BHE	Pts
2014	47	115	41	266	.278	3	9	36	1	51	2	42	2	0	147.0
2015	20	53	16	132	.280	3	7	16	0	31	0	15	1	0	67.5
2016	85	66	24	150	.280	2	6	15	0	30	1	39	0	0	92.5
2017	59	117	43	260	.285	9	8	31	0	52	4	34	4	0	146.0
Career	211	351	124	808	.281	17	30	98	1	164	7	130	7	0	453.0

Records Season Highs

Kills 14 (two times)
Attempts 31 (vs. STAN, 2/24)
Hitting % (min. 8 att.) .500 (vs. USC, 2/10)
Service aces 2 (vs. CBU, 3/3)
Assists 2 (vs. CBU, 3/3)
Digs 8 (two times)

Assists 2 (vs. CBU, 3/3) Digs 8 (two times) Block assists 7 (vs. STAN, 2/24) Solo blocks 2 (vs. MCK, 1/12) Total blocks 7 (vs. STAN, 2/24) Career Highs
Kills 15 (vs. CSUN, 3/8/14)
Attempts 32 (vs. Lewis, 1/10/15)
Hitting % (min. 8 att.) .750 (vs.
CSUN, 2/26/16)
Service aces 3 (two times)
Assists 2 (two times)
Digs 10 (two times)
Block assists 9 (vs. NJIT, 2/13/16)
Block solos 1 (two times)

Total blocks 9 (vs. NJIT, 2/13/16)

Season Highlights

- Had 14 kills and two blocks vs. MCK (1/14)
- Contributed 11 kills on a .500 clip, six digs and four blocks vs. USC (2/10)
- Collected 10 kills and three blocks vs. UCSD (2/18)
- Added nine kills and eight digs vs. STAN (2/23)
- Had eight kills, seven blocks and six digs vs. STAN (2/24)
- Contributed 12 kills and four digs vs. CBU (3/3)
- Collected 14 kills and eight digs vs. PEP (3/10)
- Added 11 kills and seven digs vs. UH (3/18)



Double Figures

Stat Total High

Kills 0 0
Digs 0 0
Blocks 0 0

Double-doubles

K D

Date

Joe Grosh • 17

6-7 • Senior • MB • Danville, Calif. • San Ramon Valley HS

Career Stats Year S K F TA Pct Ast SA SE RE Dig BS BA BF BHE Pts 2013 Ω Ω Ω N/A Ω 0.0 \cap 0 0 Ω 0 \cap 0 0 0 10 2014 29 34 10 66 .364 2 4 1 9 23 50.5 95 345 153.0 2015 84 25 203 8 17 \cap 33 8 84 \cap 10 200 0 2016 2 5 1 0 2 0 6 0 0 6.0 144 .333 2017 65 69 21 7 11 38 0 26 2 60 0 0 112.0 Career 188 200 57 418 .342 16 24 66 70 11 173 5 321.5

Records

Season Highs
Kills 7 (vs. CSUN, 1/19)
Attempts 12 (vs. MCK, 1/14)
Hitting % (min. 8 att.) .750 (vs. CSUN, 1/19)
Service aces 2 (two times)

Assists 2 (vs. USC, 2/10)
Digs 4 (two times)
Block assists 7 (vs. STAN, 2/24)

Solo blocks 1 (two times) Total blocks 7 (vs. STAN, 2/24) Career Highs
Kills 12 (vs. CBU 2/6/15)
Attempts 15 (two times)
Hitting % (min. 8 att.) .800 (vs. CBU

Service aces 2 (three times) Assists 2 (vs. USC, 2/10/17)

Dias 4 (three times)

Block assists 10 (vs. Lewis 1/10/15) Block solos 3 (vs. STAN 3/7/15) Total blocks 10 (vs. Lewis 1/10/15)

- Added a career-high tying four digs and two aces vs. LUC (1/7)
- Contributed four kills, three blocks and three digs vs. CUI (1/13)
- Collected seven kills on a .750 clip and had five blocks vs. CSUN (1/19)
- Had five kills, six blocks and three digs vs. UCI (1/27)
- Added five kills on a .571 clip and three blocks vs. UCLA (2/4)
- Contributed four blocks and two assists vs. USC (2/10)
- Collected six kills on a .500 clip and seven blocks vs. STAN (2/24)
- Had six blocks and two aces vs. CBU (3/3)
- Added six blocks and four kills vs. UH (3/17)



Double Figures

Stat Total High

Kills 0 0

Digs 0 0

Blocks 0 0

Double-doubles

K D

Date

Miki Jauhiainen • 19

6-8 • Freshman • MB • Tampere, Finland • Kuortane HS

Career Stats

Year S K E TA Pct Ast SA SE RE Dig BS BA BE BHE Pts 2017 42 19 3 35 .457 6 6 14 0 8 2 29 3 0 41.5 Career 42 19 3 35 .457 6 6 14 0 8 2 29 3 0 41.5

Records Season Highs

Kills 4 (two times)
Attempts 7 (vs. UCSD, 2/18)
Hitting % (min. 8 att.). 000
Service aces 1 (six times)
Assists 2 (vs. CUI, 1/13)
Digs 1 (eight times)
Block assists 8 (vs. UH, 3/18)
Solo blocks 1 (two times)

Total blocks 8 (vs. UH, 3/18)

Career Highs
Kills 4 (two times)
Attempts 7 (vs. UCSD, 2/18/17)
Hitting % (min. 8 att.) .000
Service aces 1 (six times)
Assists 2 (vs. CUI, 1/13/17)
Digs 1 (eight times)
Block assists 8 (vs. UH, 3/18/17)
Solo blocks 1 (two times)
Total blocks 8 (vs. UH, 3/18/17)

Season Highlights

- Collected two kills and two blocks vs. CUI (1/13)
- Had an ace and a dig vs. CSUN (1/20)
- Contributed three blocks and a dig vs. UCI (1/27)
- Added a kill and three blocks vs. UCI (1/28)
- Collected a kill, block and dig vs. UCLA (2/3)
- Had two kills and four blocks vs. UCSD (2/17)
- Contributed four kills and three blocks vs. UCSD (2/18)
- Added a career-high eight blocks vs. UH (3/18)



Double Figures

Stat Total High

Kills 0 0
Digs 0 0
Blocks 0 0

Double-doubles

Date K D

Sam Cagle • 20

6-6 • Freshman • MB • Escondido, Calif. • San Pasqual HS

Career Stats

S K TA Pct Ast SA SE RE Dig BS BA BE BHE Pts F Year 2017 N/A 0 0 Ω 0 0 Ω 0 0 0 0 0 0.0 0 0 N/A 0 0 0 0 Career 0 0

Records

Season Highs
Kills 0
Attempts 0
Hitting % (min. 8 att.) .000
Service aces 0
Assists 0
Digs 0
Block assists 0
Solo blocks 0
Total blocks 0

Career Highs
Kills 0
Attempts 0
Hitting % (min. 8 att.) .000
Service aces 0
Assists 0
Digs 0
Block assists 0
Solo blocks 0
Total blocks 0

Season Highlights



Double Figures

Stat Total High
Kills 0 0
Digs 0 0
Blocks 0 0

Double-doubles
Date K D

Christian Rupert • 21

6-7 • Sophomore • MB • Chalfont, Pa. • Central Bucks HS West

Career Stats

Year	S	K	E	TΑ	Pct	Ast	SA	SE	RE	Dig	BS	BA	BE	BHE	Pts
2015	0	0	0	0	N/A	0	0	0	0	0	0	0	0	0	0.0
2016	2	0	1	1	-1.00	0 0	0	0	0	0	0	0	0	0	0.0
2017	2	0	0	2	.000	0	0	0	0	1	0	0	0	0	0.0
Career	4	0	1	3	333	0	0	0	0	1	0	0	0	0	0.0

Records

Season Highs
Kills 0
Attempts 2 (vs. MCK, 1/14)
Hitting % (min. 8 att.) .000
Service aces 0
Assists 0
Digs 1 (vs. UCSD, 2/18)
Block assists 0
Solo blocks 0
Total blocks 0

Career Highs
Kills 0
Attempts 2 (vs. MCK, 1/14/17)
Hitting % (min. 8 att.) .000
Service aces 0
Assists 0
Digs 1 (vs. UCSD, 2/18/17)
Block assists 0
Block solos 0
Total blocks 0

Season Highlights

Had his first career dig vs. UCSD (2/18)



Double Figures
Stat Total High
Kills 0 0
Digs 1 14
Blocks 0 0
Double-doubles

K D

Date

Mitchel Worthington • 22

5-8 • Freshman • L • Mesa, Ariz. • Desert Ridge HS

Career Stats

Year S K E TA Pct Ast SA SE RE Dig BS BA BE BHE Pts 2017 36 0 0 0 N/A 17 0 0 15 60 0 0 0 0 0.0 Career 36 0 0 0 N/A 17 0 0 15 60 0 0 0 0 0 0.0

Records

Total blocks 0

Season Highs Kills 0 Attempts 0 Hitting % (min. 8 att.) .000 Service aces 0 Assists 3 (three times) Digs 14 (vs. CSUN, 1/20) Block assists 0 Solo blocks 0 Career Highs
Kills 0
Attempts 0
Hitting % (min. 8 att.) .000
Service aces 0
Assists 3 (three times)
Digs 14 (vs. CSUN, 1/20/17)
Block assists 0
Solo blocks 0
Total blocks 0

Season Highlights

- Had eight digs vs. LUC (1/7)
- Collected seven digs vs. MCK (1/12)
- Added a career-high 14 digs vs. CSUN (1/20)
- Contributed three assists and four digs vs. UCSD (2/17)
- Had seven digs and three assists vs. CBU (3/3)



 Double Figures

 Stat
 Total
 High

 Kills
 0
 0

 Digs
 0
 0

 Blocks
 0
 0

 Double-doubles
 Blocks
 D

Tanner Skabelund • 24

6-11 • Freshman • OH • Stevenson Ranch, Calif. • West Ranch HS

Career Stats

S Ε TA Pct Ast SA SE RE Dig BS BA BE BHE Pts Year 0 2016 0 0 0 0 0 0.0 N/A 0 0 0 0 0 0 0 2017 2 4 .000 0 Ω Ω 0 0 2.0 Career 2 .000 0 0 4 0 Ω Ω 0 0 2.0

Records

Season Highs
Kills 1 (vs. UCSD, 2/18)
Attempts 2 (vs. UCSD, 2/18)
Hitting % (min. 8 att.) .000
Service aces 0
Assists 0
Digs 0
Block assists 0
Solo blocks 0
Total blocks 0

Career Highs
Kills 1 (vs. UCSD, 2/18/17)
Attempts 2 (vs. UCSD, 2/18/17)
Hitting % (min. 8 att.) .000
Service aces 0
Assists 0
Digs 0
Block assists 0
Solo blocks 0
Total blocks 0

Season Highlights

 Contributed a kill in his first match vs. UCSD (2/18)

Tender Company Compa	BYU VOLLEYBALL				BYU INDIVIDUAL MATCH/SEASON	RECORDS
Description				Data		Voor
30 March Harts - 15 Carbot March September - 15 Carbot Mar		Date				
20	35 Ben Patch vs. #1 UC Irvine	03/01/13				
Method Nation Michael State Michael Stat						
20 March Wall vo. 41 Disprice Stanford 07/27/1 07/25/25			13 Futi Tavana vs. #5 LBS	03/21/09	42 Taylor Sander	2013
200						
200 April April						
Assess			6 players/instances with 11		1	
Mo. Name	30 Mike Wall vs. #15 Pacific	01/19/02	Assists			
24 Main Preserve # 89 Stanford 02/2016 79 Carlos Morerov # 81 Peppendine 04/26/03 12 12 12 12 13 14 14 14 14 14 14 14			No. Name			
28 Ben Patch w. #1 UCSB 012,005 77 Carbos Moreno vs. in September 021,005 78 Carbos Moreno vs. in Color 100 78 February 100 78 78 78 78 78 78 78						Year
2						
No. Name						
Name Comment Comment	six players/instances with 20		Digo		,	
Do. Name Dust Stanford C22306 18 Julyon Royan S, Barton C C22306 18 Julyon Royan	Kills in 4 Games			Date		
27 Taylor Sameler vs. 85 Standour d. 60,220/12 17 Joylor Reynes vs. 86 ISSC 04/28/15 145 Full Townon's 2012 20 John Pierse vs. 46 Long Basch State	No. Name					
20 More Peres v. et al. can geneach State 0400710 10 Joylen Reyneurs v. 83 Stanford 0476172 12 144 Full Tienens 2011 142 144 Full Tienens 2011 145 1						
28 Sea Patch vs. #14 LOSIAN 10 10 10 10 10 10 10 1	,		16 Jaylen Reyes vs. #3 Stanford	04/26/12		
28 Ben Patch vs. #14 Loyola-Chicago 01/07/17 24 Jake Langlois vs. #6 Pepperdine 03/19/16 16 Bran Powley vs. #13 USC 02/11/02 27 Scott Burker 2007 2017 24 Jake Langlois vs. #6 Pepperdine 03/19/16 16 Bran Powley vs. #13 USC 02/11/02 28 Scott Burker 2007 2017	ĕ				Block Solos	
24 Jake Langlois vs. 48 Pepperdine File Brian Rowley vs. #13 USC C2/11/06 20 Scott Burker 2001						Year
Total Attempts						
Total Attempts Date Page Page	•	03/19/16	,	02/11/00		
Name						
Ben Patch vs. #1 LO Invine		Date				
Bay Taylor Sander vs. #1 Hawai	64 Ben Patch vs. #1 UC Irvine	03/01/13			16 Futi Tavana	2011
Name Vear September Vear Vear September Vear Vear September Vear Ve			Individual Single Seesen (Pally Seering)		Block Assists	
56 Taylor Sander vs. #1 Startnord					No. Name	
Mike Wall vs. #2 Pepperdine					,	
Say Taylor Sander vs. #9 Long Beach State 03/24/12 461 Taylor Sander 2011 144 Michael Hatch 2016 51 Ber Path vs. #11 Loyda-Chicago 01/07/17 461 Taylor Sander 2013 144 Michael Hatch 2016 2017 201	,					
Sep Patch vs. #11 Loyola-Chicago					,	
Floring Flor	,					
Total Attempts in 3 Games		02/11/12	458 Ivan Perez	2008		
No. Name	Total Attempts in 3 Games					
Vosleyder Cala vs. #1 Pepperdine 02/04/06 418 Jonathan Alleman 2004 1,887 Carlos Moreno 2005 1,467 Rob Nelison 2005 1,467 Rob Nelison 2005 2,445 Rob Nelison 2005 2,445 Rob Nelison 2006 2,445 Rob Nelison 2006 2,445 Rob Nelison 2006 2,445 Rob Nelison 2006 4,89 Robert New Marker 2007 2,445 Rob Nelison 2006 4,89 Robert New Marker 2007 2,445 Rob Nelison 2006 4,89 Robert New Marker 2007 4,40 Robert New Marker 2007 4,40 Robert New Marker 2008 4,81 Robert New Marker 2008 4,81 Robert New Marker 2008 4,82 Robert New Marker 2008 4,82 Robert New Marker 2008 4,93 Robert New Mar	No. Name		427 Joaquin Acosta	2002	Accide	
1,689 Carlos Moreno 2004 1,689 Carlos Moreno 2004 1,689 Carlos Moreno 2004 1,689 Carlos Moreno 2003 1,457 Rob Nellson 2005 1,457 Rob Nellson 2006 1,457 Rob Nellson 2007 1,457 Rob Nellson 2006 1,457 Rob Nellson 2007 1,457 Rob Nellson 2006 1,457 Rob Nellson 2007 1,457 Rob N						Year
Mike Wall vs. #1 UCLA 02/23/02 07/16/04 07/16/0	38 Ivan Perez vs. #9 Stanford	02/23/08				
No. Name No. Name	3		Villa Par Gama		, , , , , , , , , , , , , , , , , , , ,	
Total Attempts in 4 Games				Year	1,372 Carlos Moreno	2002
No. Name	Total Attampta in 4 Compa					
55 Taylor Sander vs. #3 Starford 04/26/12 4.41 Mike Wall vs. #15 Pacific 01/19/02 4.32 Ben Patch 2016 No. Name 249 Joel Silva 2009 4.32 Van Perez 2008 249 Joel Silva 2009 4.32 Van Perez 2008 249 Joel Silva 2009 4.32 Van Perez 2008 249 Joel Silva 2009 4.03 Joaquin Acosta 2002 236 Van Perez 2008 249 Joel Silva 249 Joel Si	•	Date	,			
Mike Wall vs. #15 Pacific	,				Dige	
Hitting Percentage (K-E-TA) *minimum 12 kills % Name Date	,					Year
Name			4.32 Ivan Perez	2008		
1.923 (12-0-13) Michael Burke vs. USC	0 0 1	Date				
S87 (12-0-14) Yosleyder Cala vs. Stanford O3/03/06 S00 (12-0-15) Joe Grosh vs. Cal Baptist O2/06/15 S00 (12-0-15) Joe Grosh vs. Cal Baptist O2/06/15 S00 (12-0-15) Sonder vs. #13 Lewis O1/12/13 O1/13/14 O1/13/13 O1/13/14 O	.923 (12-0-13) Michael Burke vs. USC	04/15/04			230 Shawn Olmstead	2004
No. Name Date Service Aces Service Aces Service Aces No. Name Date Service Aces No. Name Care Aces No. Name Na	,		Total Attempts			
1,020 Mike Wall 2002 199 Jaylen Reyes 2014 197 2014 198 2016 2014 2016 2018 2016 2018 20	.800 (12-0-15) Joe Grosh vs. Cal Baptist	02/06/15	No. Name		223 Joel Silva	2010
1.765 (13-0-17) Taylor Evans vs. UC San Diego 02/16/06 762 (17-1-21) Taylor Sander vs. #5 Pepperdine 03/28/13 965 Taylor Sander 2014 185 Rafael Paal 2002 186 Rafael Paal 2003 184 Rafael Paal 2003 184						
184 Rafael Paal 2003 2004					195 Erik Sikes	2016
1.750 (18-0-24) Luka Slabe vs. #9 Lewis 03/08/02 901 Ivan Perez 2008 2012 201						
No. Name N	, ,					2000
Service Aces Mo. Name Date 866 Ben Patch 2013 125 Jonathan Alleman 2004 9 Taylor Sander vs. UC San Diego 01/18/14 854 Andrew Stewart 2009 125 Shawn Olmstead 2004 8 Kevin Sagers vs. Loyola Marymount 02/11/11 2010 122 Fernando Pessoa 2004 7 Taylor Evans vs. USC 03/04/05 Hitting Percentage (K-E-TA) 118 Russ Lavaja 2012 6 Taylor Sander vs. #3 UCLA 04/06/12 % Name Year 118 Josue Rivera 2012	.750 (16-1-20) Taylor Sander vs. #12 Cal Baptist	03/08/13		2012		Voor
No. Name Date 854 Andrew Stewart 2009 125 Shawn Olmstead 2004 9 Taylor Sander vs. UC San Diego 01/18/14 835 Robb Stowell 2010 122 Fernando Pessoa 2004 8 Kevin Sagers vs. Loyola Marymount 02/11/11 121 Carlos Moreno 2004 7 Taylor Evans vs. USC 03/04/05 Hitting Percentage (K-E-TA) 118 Russ Lavaja 2012 6 Taylor Sander vs. #3 UCLA 04/06/12 % Name Year 118 Josue Rivera 2012	Service Aces					
8 Kevin Sagers vs. Loyola Marymount 02/11/11 121 Carlos Moreno 2004 7 Taylor Evans vs. USC 03/04/05 Hitting Percentage (K-E-TA) 118 Russ Lavaja 2012 6 Taylor Sander vs. #3 UCLA 04/06/12 % Name Year 118 Josue Rivera 2012	No. Name		854 Andrew Stewart	2009		
7 Taylor Evans vs. USC 03/04/05 Hitting Percentage (K-E-TA) 118 Russ Lavaja 2012 6 Taylor Sander vs. #3 UCLA 04/06/12 % Name Year 118 Josue Rivera 2012	,		835 Robb Stowell	2010		
Taylor Gardon Vol. 10 GGZ 1	7 Taylor Evans vs. USC	03/04/05	Hitting Percentage (K-E-TA)		118 Russ Lavaja	2012
6 Yosleyder Calaivs #2 Hawaii 04/15/06 52// (163-22-260) Mott Olsop 2004 LIX JOE Hillman 2004	6 Taylor Sander vs. #3 UCLA 6 Yosleyder Cala vs. #2 Hawaii	04/06/12 04/15/06	% Name .524 (163-22-269) Matt Olsen	Year 2001	118 Josue Rivera 118 Joe Hillman	2012 2004
5 Jake Langlois vs. Cal Baptist 03/03/17 .508 (153-25-252) Price Jarman 2016 118 Andrew Stewart 2010					118 Andrew Stewart	2010
5 Rafael Paal vs. Lewis 05/03/03 .506 (196-32-324) Michael Burke 2004 117 Taylor Sander 2013		05/03/03	.506 (196-32-324) Michael Burke		11/ Taylor Sander	2013
22 players/instances with four	22 players/iristarices with rour		,			
.458 (302-57-535) Michael Burke 2003			.458 (302-57-535) Michael Burke	2003		
.456 (250-53-436) Russell Holmes 2006			.+งบ (250-55-450) กนรระแ Holities	2006	I	

No. Name Years Played 1.49 Matt Olsen 1995, 00-01 20.5 at #5.5 1.743 Taylor Sander 2011-14 1.38 Michael Hatch 2013-16 20.5 vs. #5.5 1.494 Inches In	Long Beach State Long Beach State Stanford Hawaii Stanford JCLA Pepperdine Stanford Pepperdine Hawaii Hawaii JC Irvine Stanford Pepperdine Stanford Pepperdine Stanford Hawaii Hawaii JC Irvine Stanford Hawaii	Mar 20, 2009 Mar 21, 2009 Apr 10, 2009 Apr 14, 2001 Date Apr 20, 2002 Apr 26, 2003 Jan 12, 2002 Mar 13, 2004 Date Mar 16, 2012 Apr 3, 2008 Feb 15, 2008 Apr 10, 2009
Kills No. Name Years Played 1.55 Futi Tavana 2006-12 20.5 vs. #5 No. Name Years Played 1.49 Matt Olsen 1995, 00-01 20.5 at #53 1,743 Taylor Sander 2011-14 1.38 Michael Hatch 2013-16 20.5 vs. #1 1,557 Robb Stowell 2007-12 1.37 Russ Lavaja 2009-2013 Assists No. Assists No. Michael Hatch 2009-2013 Assists No. No. Mike Wall 1999-02 Assists No. No. Massists No. No. Game 1,013 Jonathan Aleman 2001-04 4,284 Hector Lebron 1997-01 85 (5G) at #11 Kills Per Game 3,061 Carlos Moreno 2006-10 83 (5G) at #11 Kills Per Game Years Played 4,790 Rob Neilson 2002-04 82 (4G) vs. #5 4.26 Taylor Sander 2011-14 1,921 Brian Congelliere	Stanford Hawaii Stanford JCLA Pepperdine Stanford Pepperdine Hawaii Hawaii JC Irvine Stanford Pepperdine Stanford Pepperdine Stanford Hawaii	Apr 10, 2009 Apr 14, 2001 Date Apr 20, 2002 Feb 23, 2002 Apr 26, 2003 Jan 12, 2002 Mar 13, 2004 Date Mar 16, 2012 Apr 3, 2008 Feb 15, 2008 Apr 10, 2009
1,743 Taylor Sander 2011-14 1.38 Michael Hatch 2013-16 20.5 vs. #1 1,557 Robb Stowell 2007-12 1.37 Russ Lavaja 2009-2013 1,494 Ivan Perez 2005-08 1.37 Russ Lavaja 2009-2013 1,433 Mike Wall 1999-02 Assists No. Assists 1,013 Jonathan Alleman 2000-02 No. Name Years Played 91 (5G) vs. #6 1,013 Jonathan Alleman 2001-04 4,284 Hector Lebron 1997-01 85 (5G) at #11 Kills Per Game No. Name Years Played 3,061 Carlos Moreno 2002-04 82 (5G) vs. #4 No. Name Years Played 2,790 Rob Neilson 2003-06 82 (4G) vs. #5 4.26 Taylor Sander 2011-14 1,921 Brian Congelliere 2005-08 Digs 4.06 Ben Patch 2013-present 3.82 Ivan Perez 2005-08 No.	Hawaii Stanford JCLA Pepperdine Stanford Pepperdine Hawaii Hawaii JC Irvine Stanford Pepperdine Stanford Pepperdine Stanford Hawaii	Apr 14, 2001 Date Apr 20, 2002 Feb 23, 2002 Apr 26, 2003 Jan 12, 2002 Mar 13, 2004 Date Mar 16, 2012 Apr 3, 2008 Feb 15, 2008 Apr 10, 2009
1,557 Robb Stowell 2007-12 1,37 Russ Lavaja 2009-2013 Assists No. Game 1,494 Ivan Perez 2005-08 No. Name Years Played 91 (5G) vs. #6 1,013 Jonathan Alleman 2001-04 4,284 Hector Lebron 1997-01 85 (5G) at #11 3,161 Yamil Perez 2006-10 83 (5G) at #11 3,161 Yamil Perez 2006-10 82 (5G) vs. #4 1,013 Name Years Played 2,790 Rob Neilson 2002-04 82 (5G) vs. #4 1,014 1,015 Name 2011-14 1,991 Brian Congelliere 2005-08 2,198 Joaquin Acosta 2011-14 1,921 Brian Congelliere 2005-08 1,015 No. Name Years Played 2,198 Joaquin Acosta 2000-01 3,82 Ivan Perez 2005-08 No. Name Years Played 2,198 No. Name Years Played 2,198 No. Name Years Played 2,198 No. Name Years Played 3,35 Russell Holmes 2005-08 762 Jaylen Reyes 2012-15 60 (5G) at #15 No. Name Years Played 56 (5G) vs. #5 No. Name Years Played 56	Stanford JCLA Pepperdine Stanford Pepperdine Hawaii Hawaii JC Irvine Stanford Pepperdine Stanford Hawaii Hawaii	Date Apr 20, 2002 Feb 23, 2002 Apr 26, 2003 Jan 12, 2002 Mar 13, 2004 Date Mar 16, 2012 Apr 3, 2008 Feb 15, 2008 Apr 10, 2009
1,494 Ivan Perez 2005-08 1,433 Mike Wall 1999-02 Assists 1,088 Joaquin Acosta 2000-02 No. Name Years Played 91 (5G) vs. #6 1,013 Jonathan Alleman 2001-04 4,284 Hector Lebron 1997-01 85 (5G) at #11 Kills Per Game 3,161 Yamil Perez 2006-10 83 (5G) at #11 No. Name Years Played 2,790 Rob Neilson 2002-04 82 (5G) vs. #6 4.86 Mike Wall 1999-02 2,198 Joe Kauliakamoa 2008-12 </td <td>Stanford JCLA Pepperdine Stanford Pepperdine Hawaii Hawaii JC Irvine Stanford Pepperdine Stanford Hawaii Hawaii</td> <td>Apr 20, 2002 Feb 23, 2002 Apr 26, 2003 Jan 12, 2002 Mar 13, 2004 Date Mar 16, 2012 Apr 3, 2008 Feb 15, 2008 Apr 10, 2009</td>	Stanford JCLA Pepperdine Stanford Pepperdine Hawaii Hawaii JC Irvine Stanford Pepperdine Stanford Hawaii Hawaii	Apr 20, 2002 Feb 23, 2002 Apr 26, 2003 Jan 12, 2002 Mar 13, 2004 Date Mar 16, 2012 Apr 3, 2008 Feb 15, 2008 Apr 10, 2009
1,433 Mike Wall 1999-02 Log Assists No. Game 1,088 Joaquin Acosta 2000-02 No. No. Name Years Played 91 (5G) vs. #6 1,013 Jonathan Alleman 2001-04 4,284 Hector Lebron 1997-01 85 (5G) at #11 Kills Per Game 3,161 Yamil Perez 2006-10 83 (5G) at #11 No. Name Years Played 2,790 Rob Neilson 2002-04 82 (5G) vs. #4 No. Name Years Played 2,790 Rob Neilson 2003-06 2003-06 82 (4G) vs. #5 4.86 Mike Wall 1999-02 2,198 Joe Kauliakamoa 2008-12 2005-08 Digs No. 4.06 Ben Patch 2011-14 2007-12 Brian Congelliere 2005-08 Digs No. Name 4.06 Ben Patch 2013-present 3.89 Joaquin Acosta 2000-01 Digs No. Name Years Played 68 (4G) at #11 3.82 Ivan Perez 2005-08 No. No. Name Years Played 68 (4G) at #15 3.70 Robb Stowell 2007-12 Jaylen Reyes 2012-15 Go (5G) at #51 3.35	Stanford JCLA Pepperdine Stanford Pepperdine Hawaii Hawaii JC Irvine Stanford Pepperdine Stanford Hawaii Hawaii	Apr 20, 2002 Feb 23, 2002 Apr 26, 2003 Jan 12, 2002 Mar 13, 2004 Date Mar 16, 2012 Apr 3, 2008 Feb 15, 2008 Apr 10, 2009
1,013 Jonathan Alleman 2001-04 4,284 Hector Lebron 1997-01 85 (5G) at #11 3,161 Yamil Perez 2006-10 83 (5G) at #11 4,86 Mike Wall 1999-02 2,190 Rob Neilson 2003-06 82 (4G) vs. #4 4,26 Taylor Sander 2011-14 4,06 Ben Patch 2013-present 3.89 Joaquin Acosta 2000-01 Sage Ivan Perez 2005-08 No. Name Years Played 2005-08 No. Name Years Played 3.35 Russell Holmes 2005-08 Possible 1000-01 Sage Ivan Perez 2005-08 Possible 2005-08 Possibl	JCLA Pepperdine Stanford Pepperdine Hawaii Hawaii JC Irvine Stanford Pepperdine Stanford Hawaii	Feb 23, 2002 Apr 26, 2003 Jan 12, 2002 Mar 13, 2004 Date Mar 16, 2012 Apr 3, 2008 Feb 15, 2008 Apr 10, 2009
Sills Per Game Sill	Pepperdine Stanford Pepperdine Hawaii Hawaii JC Irvine Stanford Pepperdine Stanford Hawaii Hawaii	Apr 26, 2003 Jan 12, 2002 Mar 13, 2004 Date Mar 16, 2012 Apr 3, 2008 Feb 15, 2008 Apr 10, 2009
Kills Per Game 3,061 Carlos Moreno 2002-04 82 (5G) vs. #4 No. Name Years Played 2,790 Rob Neilson 2003-06 82 (4G) vs. #5 4.86 Mike Wall 1999-02 2,198 Joe Kauliakamoa 2008-12 4.26 Taylor Sander 2011-14 1,921 Brian Congelliere 2005-08 No. Game 3.89 Joaquin Acosta 2000-01 Digs No. Name Years Played 68 (4G) at #11 3.70 Robb Stowell 2007-12 925 Joel Silva 2007-10 66 (5G) at #61 3.35 Russell Holmes 2005-08 762 Jaylen Reyes 2012-15 60 (5G) at #51 Total Attempts 629 Fernando Pessoa 2001-04 53 (4G) vs. #3 No. Name Years Played 616 Robb Stowell 2007-12 53 (3G) at #13	Stanford Pepperdine Hawaii Hawaii JC Irvine Stanford Pepperdine Stanford Hawaii	Jan 12, 2002 Mar 13, 2004 Date Mar 16, 2012 Apr 3, 2008 Feb 15, 2008 Apr 10, 2009
No. Name Years Played 4.86 Alike Wall 1999-02 2,198 Joe Kauliakamoa 2003-06 2,198 82 (4G) vs. #5 4.26 Taylor Sander 2011-14 2,191 Joe Kauliakamoa 2008-12 2,198 Digs 4.06 Ben Patch 2013-present 3.89 Joaquin Acosta 2000-01 Digs No. Game 69 (5G) at #11 3.82 Ivan Perez 2005-08 No. Name Years Played 68 (4G) at #13 3.70 Robb Stowell 2007-12 925 Joel Silva 2007-10 66 (5G) at #61 3.35 Russell Holmes 2005-08 762 Jaylen Reyes 2012-15 60 (5G) at #51 Total Attempts 629 Fernando Pessoa 2001-04 53 (4G) vs. #3 No. Name Years Played 616 Robb Stowell 2007-12 53 (3G) at #13	Pepperdine Hawaii Hawaii JC Irvine Stanford Pepperdine Stanford Hawaii	Mar 13, 2004 Date Mar 16, 2012 Apr 3, 2008 Feb 15, 2008 Apr 10, 2009
4.26 Taylor Sander 2011-14 1,921 Brian Congelliere 2005-08 Digs No. Game 69 (5G) at #11 3.89 Joaquin Acosta 2000-01 Digs No. No. No. Geg (5G) at #11 3.70 Robb Stowell 2007-12 925 Joel Silva 2007-10 66 (5G) at #61 3.35 Russell Holmes 2005-08 762 Jaylen Reyes 2012-15 60 (5G) at #51 Total Attempts 672 Fernando Pessoa 2001-04 53 (4G) vs. #3 No. Name Years Played 616 Robb Stowell 2007-12 53 (3G) at #11	Hawaii Hawaii JC Irvine Stanford Pepperdine Stanford Hawaii	Mar 16, 2012 Apr 3, 2008 Feb 15, 2008 Apr 10, 2009
4.06 Ben Patch 2013-present No. Game 3.89 Joaquin Acosta 2000-01 Digs 69 (5G) at #11 3.82 Ivan Perez 2005-08 No. Name Years Played 68 (4G) at #13 3.70 Robb Stowell 2007-12 925 Joel Silva 2007-10 66 (5G) at #6 I 3.35 Russell Holmes 2005-08 762 Jaylen Reyes 2012-15 60 (5G) at #5 I 672 Ivan Perez 2005-08 56 (5G) vs. #5 I Total Attempts 629 Fernando Pessoa 2001-04 53 (4G) vs. #3 I No. Name Years Played 616 Robb Stowell 2007-12 53 (3G) at #13	Hawaii Hawaii JC Irvine Stanford Pepperdine Stanford Hawaii	Mar 16, 2012 Apr 3, 2008 Feb 15, 2008 Apr 10, 2009
3.89 Joaquin Acosta 2000-01 Digs 69 (5G) at #11 3.82 Ivan Perez 2005-08 No. Name Years Played 68 (4G) at #13 3.70 Robb Stowell 2007-12 925 Joel Silva 2007-10 66 (5G) at #61 3.35 Russell Holmes 2005-08 762 Jaylen Reyes 2012-15 60 (5G) at #51 672 Ivan Perez 2005-08 56 (5G) vs. #3 Total Attempts 629 Fernando Pessoa 2001-04 53 (4G) vs. #3 No. Name Years Played 616 Robb Stowell 2007-12 53 (3G) at #13	Hawaii Hawaii JC Irvine Stanford Pepperdine Stanford Hawaii	Mar 16, 2012 Apr 3, 2008 Feb 15, 2008 Apr 10, 2009
3.82 Ivan Perez 2005-08 No. Name Years Played 68 (4G) at #13 3.70 Robb Stowell 2007-12 925 Joel Silva 2007-10 66 (5G) at #6 (3G) at #6 (Hawaii JC Irvine Stanford Pepperdine Stanford Hawaii	Apr 3, 2008 Feb 15, 2008 Apr 10, 2009
3.70 Robb Stowell 2007-12 925 Joel Silva 2007-10 66 (5G) at #6 in	Stanford Pepperdine Stanford Hawaii	Apr 10, 2009
Total Attempts 672 Ivan Perez 2005-08 56 (5G) vs. #5 No. Name Years Played 616 Robb Stowell 2001-04 53 (4G) vs. #3 No. Name Years Played 616 Robb Stowell 2007-12 53 (3G) at #13	Pepperdine Stanford Hawaii	
Total Attempts 629 Fernando Pessoa 2001-04 53 (4G) vs. #3 No. Name Years Played 616 Robb Stowell 2007-12 53 (3G) at #13	Stanford Hawaii	
No. Name Years Played 616 Robb Stowell 2007-12 53 (3G) at #13	Hawaii	Apr 26, 2008 Apr 26. 2012
)	Apr 4, 2008
c) for fajlor cartaci		
3,409 Robb Stowell 2007-12 449 Jonathan Alleman 2001-04 2,888 Ivan Perez 2005-08 431 Mike Wall 1999-02		
2,888 Ivan Perez 2005-08 431 Mike Wall 1999-02 Team Single Sea	son (RS) Assists	
2.162 Joaquin Acosta 2000-02 Games Played Kills	` / No.	Year
1,959 Ben Patch 2013-present No. Name Years Played No. Year	1,936 1,782	2004 2010
1,952 Johannan Alleman 2001-04 451 Jaylen Neyes 2012-15 1,990 2010	1,765	2003
420 Nuss Laveja 2009-15 1,866 2003	1,702	2002
Hitting Percentage 414 Russell Holmes 2005-08 1,807 2002 % Name Years Played 412 Robb Stowell 2007-12 1,807 2009	1,646 1,631	2005 2008
.494 Russell Holmes 2005-08 409 Taylor Sander 2011-14 1.752 2005	1,623	2009
.470 Mike Burke 2003-05 404 Futi Tavana 2006-12	1,547	2012
.459 Price Jarman 2014-present 391 Ivan Perez 2005-08 Total Attempts .411 Michael Hatch 2013-16 376 Fernando Pessoa 2001-04 No. Year	1,544	2006
.411 Michael Hatch 2013-16 3/6 Fernando Pessoa 2001-04 No. Year .401 Futi Tavana 2006, 09-12 362 Michael Hatch 2013-16 3,894 2010	Digs	
.378 Victor Batista 2004-06 3,859 2004	No.	Year
.350 Taylor Sander 2011-14 Team Single Match (Rally Scoring) 3,760 2009 3,650 2008	1,239 1,178	2010 2008
.348 Jonathan Alleman 2001-04 Kills 3,613 2003	1,085	2009
.346 Ben Patch 2013-present No. Game Date 3,546 2002	1,084	2012
Service Aces 91 vs. #4 Stanford Apr 20, 2002 Hitting Percentage	1,021 994	2015 2003
No. Name Years Played 87 vs. #4 Stanford Jan 12, 2002 % Year	955	2002
182 Taylor Sander 2011-14 87 at #1 Pepperdine Apr 26, 2003 370 2001	936	2014
91 Ivan Perez 2005-08 361 2004 90 Rafael Paal 2002-08 Total Attempte 360 2016	Wins	
90 Haldel Paal 2002-08 Total Attempts	No.	Year
76 Jake Langlois 2014-present 185 (5G) at #2 Long Beach State Jan 30 2004 340 2003	29 27	2004 2016
73 Carlos Moreno 2002-04 179 (5G) at #1 UCLA Feb 23, 2002 340 2002	26	2013
63 Robb Stowell 2007-12 175 (5G) vs. Penn State Jan 6, 2005 Block Solos 58 Jonathan Alleman 2001-04 169 (5G) at #1 Penperding Apr 36, 2003	25	2008
109 (04) at #1 repperuite Apr 20, 2003 No. Year	24 23	2012 2003
Block Assists 166 (4G) at #10 CS Northridge Mar 22, 2003 70 2005	23	2003
No. Name Years Played 164 (5G) vs. #1 Hawaii Apr 14, 2001 67 2009	23	2001
565 Futi Tavana 2006, 09-12 63 2010 538 Russ Lavaja 2009-13 Hitting Percentage 58 2003	Consec	cutive Wins
538 Huss Lavaja 2009-13 Hitting Percentage 58 2003 482 Michael Hatch 2013-16 % Game Date 55 2007	No.	Year
477 Russell Holmes 2005-08 .655 at #6 USC Jan 31, 2001	21	2004
357 Scott Bunker 1998-01 573 at UC San Diego Feb 16, 2006 Block Assists	13 13	2017 2016
017 Apr 8, 2016 720 2010	12	2008
527 Vs. #01 epperune Maiot 29, 2010 699 2012	11	2013
Block Solos 537 vs. Stanford Mar 4, 2006 665 2004	11	2010 2016
No. Name Years Played 536 vs. #12 CSUN Feb 26, 2016 635 2016	10	2002
61 Russell Hollmes 2005-08 612 2014	10	2001
611 2008 46 Russ Lavaja 2009-13 No. Game Date 586 2004	Most 3	-0 Wins
42 Michael Burke 2003-05 16 vs. #10 Penn State May 1. 2003	No.	Year
31 Scott Bunker 1998-01 15 vs. UC San Diego Jan 18, 2014 Total Blocks	17 15	2016 2001
31 Victor Batista 2004-06 13 at #8 CS Northridge Apr 1, 2005 No. Year 31 Mac Wilson 1998-01 12 at #11 Lovels-Chicago Lan 7, 2017 423 2010	14	2017
Deb Meilers 2000 00	14	2013
25 Carlos Moreno 2002-04 11 st Lovel Chicago Feb 11 398.5 2012	12	2014
11 at USC Mar 4, 2005 381.5 2004	11	2011
11 at #11 Pacific Mar 12, 2005 342.5 2008		-1 Wins
No. Name Years Played 10 at #12 Stanford Jan 17, 2003 340.5 2003 625 Futi Tavana 2006-12 10 at #12 Poppording Apr 11, 2003	No.	Year 2010
584 Russ Lavaja 2009-13 10 at #11 eyperuire April 1, 2003 Service Aces	12 10	2004
538 Russell Holmes 2005-08 10 at #10 UC Santa Barbara Jan 21, 2005 No. Year	9	2006
500 Michael Hatch 2013-16 10 vs. #6 Penn State Feb 5, 2005 174 2005	9 8	2008 2016
388 Michael Burke 2003-05 10 at #14 Loyola Marymount Jan 21, 2008 152 2003 388 Scott Bunker 1998-01 10 at #14 Loyola Marymount Jan 21, 2008 149 2014	8	2002
339 Victor Batista 2004-06 Total Blocks 136 2011	8	2005
338 Hector Lebron 1997-01 No Game Date 134 2002	Most 9	-2 Wins
24.5 vs. #10 UCSB March 27, 2010 121 2016	No.	-2 wins Year
No Name Years Played 2.5 at UC San Diego Feb 11, 2012 117 2017	8	2012
No. Name Years Played 21.5 at #11 Hawaii March 16, 2012 115 2006 1.76 Scott Bunker 1998-01 21.0 vs. #7 UC Irvine Apr 21, 2001 115 2008	6	2013 2004
1.75 Mac Wilson 1998-01 21.0 at #2 Long Beach State Jan 30, 2004	6	2003
	15	2009

BYU VOLLEYBALL 2017 STATS

Volleyball Box Score The Automated ScoreBook #3 BYU vs #6 Lewis (Jan 06, 2017 at Romeoville, IL)

Volleyball Box Score The Automated ScoreBook #3 BYU vs #11 Loyola Chicago (Jan 07, 2017 at Chicago, Ill.)

# BYU	Attack Serve		# BYU	Attack S K E TA Pct A	Serve Block st SA SE RE Dig BS BA BE BH Pts
1 Price Jarman	3 2 0 6 .333 0 0 1		1 Price Jarman	4 5 3 14 .143	1 1 0 0 1 1 3 0 0 -
4 Leo Durkin	3 1 1 2 .000 36 0 1	0 4 1 2 0 0 -	4 Leo Durkin	4 3 0 3 1.000	51 2 2 1 5 0 1 0 0 -
10 Jake Langlois	3 13 6 22 .318 0 2 1		10 Jake Langlois	4 14 6 33 .242	51 2 2 1 5 0 1 0 0 - 0 4 3 2 6 0 0 0 0 -
13 Ben Patch	3 17 2 27 .556 2 1 5	0 3 0 0 0 0 -	13 Ben Patch	4 25 8 51 .333	0 2 3 0 8 0 2 0 0 -
15 Brenden Sander	3 6 3 20 .150 0 3 6		15 Brenden Sander	4 9 5 23 .174	1 1 3 3 4 1 0 0 0 -
17 Joseph Grosh	3 4 0 4 1.000 1 0 4	0 0 0 0 0 0 -	17 Joseph Grosh	4 1 1 5 .000	0 2 2 0 4 0 0 0 0 -
9 Andrew Lincoln	3 0 0 0 .000 1 1 1		9 Andrew Lincoln	4 0 0 0 .000	0 0 0 0 0 0 0 0 -
16 Tim Dobbert	3 0 0 0 .000 0 0	0 0 0 0 0 0 -	14 Storm Fa'agata	1 2 1 4 .250	0 0 0 1 0 0 0 0 0 -
19 Miki Jauhiainen	1 0 0 0 .000 0 0 1	0 0 0 0 0 0 -	16 Tim Dobbert	1 0 0 0 .000	0 0 0 0 0 0 0 0 -
22 Mitchel Worthington	3 0 0 0 .000 0 0	1 6 0 0 0 0 -	22 Mitchel Worthington	4 0 0 0 .000	3 0 0 3 8 0 0 0 0 -
Team		1	Team		1
Totals	3 43 12 81 .383 40 7 20	3 20 1 6 0 0 -	Totals	4 59 24 133 .263	56 12 13 11 36 2 6 0 0 -
Team Attack By Set	-	TOTAL TEAM BLOCKS: 4.0	Team Attack By Set		TOTAL TEAM BLOCKS: 5.0
Set K E TA Pct 1 12 4 27 .296	SET SCORES 1	2 3 Team Records:	Set K E TA Pct 1 9 7 24 .083	SET SCORES	1 2 3 4 Team Records:
2 15 4 29 .379	BYU (3) 27 2		2 13 7 37 .162	BYU (1)	20 22 25 31 1-1
3 16 4 25 .480	Lewis (0) 25 25		3 16 3 29 .448	Loyola Chicago (3)	25 25 22 33 2-1
3 10 4 23 .460	Ecwis (0) 25 2.	3 22 01	4 21 7 43 .326	Loyola Cilicago (5)	23 23 22 33 21
# Lewis		Block RE Dig BS BA BE BH Pts	# Loyola Chicago		Serve Block st SA SE RE Dig BS BA BE BH Pts
3 Yoshimoto, Matt	3 3 0 5 .600 31 0 1		5 Mahan, Collin	4 12 1 28 .393	0 3 2 1 7 0 3 1 0 -
9 Coenen, Ryan	3 10 3 20 .350 1 0 4		14 Gevis, Ricky	1 1 0 1 1.000	0 1 1 0 0 0 0 0 0 -
10 Perinar, Mitch	3 9 3 21 .286 0 0 2 2 4 3 9 .111 1 1 4		15 Cowen, Ian		50 0 1 0 11 0 1 0 0 -
21 Bugee, Kyle	2 4 3 9 .111 1 1 4		16 Tischler, Will	4 10 5 22 .227	0 3 1 7 4 0 2 0 0 -
22 Schmiegelt, Jacob	3 8 0 11 .727 0 1 4		21 Jendryk, Jeff	4 8 2 16 .375	0 1 2 0 0 1 4 1 0 -
33 Hodul, John	1 0 1 2500 0 0 0		23 Narup, Paul	4 12 2 21 .476	0 3 2 0 3 0 6 0 0 -
1 Walenga, Jake	3 0 0 0 .000 0 0		2 Freeman, Jake	1 0 0 0 .000	0 0 0 0 1 0 0 0 0 -
2 Beckmann, Tom	1 0 0 0 .000 0 0 1		6 Selsky, Jake	4 0 0 0 .000	1 0 0 0 3 0 0 0 0 -
4 Weiskircher, Trevor	1 3 2 7 .143 0 0 0 2 0 0 0 .000 0 1 0		8 Plaisted, Ben	4 12 7 27 .185	1 0 1 0 11 0 6 0 0 - 1 0 0 3 1 0 0 0 0 -
13 Van Loo, Ryan			11 Aylsworth, Avery	4 0 0 0 .000	
16 Simmons, Michael	3 0 0 0 .000 3 0 0 3 0 0 1 .000 0 0 1		22 Murray, Cole	1 0 0 0 .000 4 56 17 117 .333	0 0 0 1 0 0 0 0 0 - 53 11 10 12 41 1 22 2 0 -
18 Maurer, Danny 20 Vander Zanden, Nick	3 0 0 1 .000 0 0 1		Totals	4 56 1/ 11/ .333	53 11 10 12 41 1 22 2 0 -
	1 0 0 0 .000 0 0	0 0 0 0 0 0 -	Team Attack By Set		TOTAL TEAM BLOCKS: 12.0
Team Totals	3 37 12 76 .329 36 3 17	7 21 3 6 0 0 -	Set K E TA Pct		TOTAL TEAM BEOCKS: 12.0
lotais	3 3/ 12 /6 .329 36 3 1/	7 7 21 3 6 0 0 0 -	1 13 4 23 .391	Site: Chicago, Ill. (Gentile Arena)
Team Attack By Set	-	TOTAL TEAM BLOCKS: 6.0	2 9 5 27 .148		Attend: 604 Time: 2:15
Set K E TA Pct			3 14 3 31 .355		skin, Krystian Krzyzak
1 13 3 21 .476	Site: Romeoville, IL (Neil Car	rev Arena)	4 20 5 36 .417		,,,
2 14 5 31 .290			/		
	Date: Jan 06, 2017 Attend:	981 Time: 1:49			
3 10 4 24 .250		981 Time: 1:49 hris Haworth, McLarty/Reddin			

Volleyball Box Score The Automated ScoreBook McKendree vs #4 BYU (Jan 12, 2017 at Provo, Utah)

						Sei	rve			E	Block	(
#	McKendree	s	K	E	TA	Pct	Ast	SA	SE	RE	Dig	BS	ВА	BE	вн	Pts
6	Patterson, Wyatt	3	3	2	10	.100	2	0	1	0	2	0	1	0	0	
11	Polizzi, Michael	1	2	0	3	.667	0	1	0	0	1	0	0	0	0	-
14	Rueter, Nolan	3	8	6	20	.100	0	1	2	1	1	1	0	0	0	-
15	Walker,Maalik	3	9	5	23	.174	0	0	5	0	3	1	1	0	0	-
18	Fiduccia,Pasquale	3	2	0	2	1.000	27	0	0	0	4	0	0	0	0	-
26	Frank,Will	3	7	5	21	.095	0	0	0	3	6	0	1	0	1	-
2	Borenstein, Dustin	1	0	0	0	.000	0	0	1	0	0	0	0	0	0	-
4	Schnittker, Zach	2	0	0	0	.000	0	0	0	0	0	0	0	0	0	-
9	Thompson,Zach	3	0	0	0	.000	1	0	0	0	5	0	0	0	0	-
12	Galifos,Lucas	2	1	1	5	.000	0	1	1	1	0	0	1	1	0	-
13	MacLean, Jackson	2	0	0	0	.000	0	0	1	0	0	0	0	0	0	
	Totals	3	32	19	84	.155	30	3	11	5	22	2	4	1	1	-

Tear	n At	tack	By Set			10	JIAL	TEAM BLOCKS: 4.
Set	K	E TA	A Pct					
1	7	4 23	3 .130	SET SCORES	1	2	3	Team Records:
2	14	5 24	1 .375	McKendree (0)	16	19	20	0-5
3	11	10 37	7 .027	BYU (3)	25	25	25	2-1

				Attack K E TA Pct Ast								E	Block			
#	BYU	s	K	E	TA	Pct	Ast	SA	SE	RE	Dig	BS	BA	BE	ВН	Pts
1	Price Jarman	3	5	2	9	.333	0	1	1	0	0	0	2	0	0	-
4	Leo Durkin	3	2	0	3	.667	29	2	2	0	5	0	2	0	0	-
10	Jake Langlois	3	9	5	18	.222	2	1	2	1	6	0	1	0	0	-
13	Ben Patch	2	9	1	12	.667	0	0	2	0	0	0	2	0	0	-
14	Storm Fa'agata	3	6	0	13	.462	0	1	1	2	5	0	2	0	0	-
17	Joseph Grosh	2	4	0	7	.571	0	0	0	0	1	0	2	0	0	-
9	Andrew Lincoln	2	0	0	0	.000	2	0	1	0	2	0	0	0	0	-
16	Tim Dobbert	1	3	1	9	.222	1	0	2	0	1	2	1	0	0	-
19	Miki Jauhiainen	2	0	0	2	.000	2	0	0	0	1	0	2	0	0	-
22	Mitchel Worthington	3	0	0	0	.000	0	0	0	0	7	0	0	0	0	-
	Totals	3	38	9	73	.397	36	5	11	3	28	2	14	0	0	-

	Tear	n Atl	ack B	y Set
	Set	K	E TA	Pct
Ī	1	16	2 27	.519
	2	13	2 20	.550
	3	9	5 26	154

Site: Provo, Utah (Smith Fieldhouse) Date: Jan 12, 2017 Attend: 1830 Time: 1h 19m Referees: Maile Jewkes, Les Calles, Alyssa Kekauoha

TOTAL TEAM BLOCKS: 9.0

Volleyball Box Score The Automated ScoreBook Concordia Irvine vs #4 BYU (Jan 13, 2017 at Provo, Utah)

				At	tack			Sei	rve			E	Block	:		
#	Concordia Irvine	s	K	E	TA	Pct	Ast	SA	SE	RE	Dig	BS	ВА	BE	вн	Pts
4	Anselmo, Ryan	1	1	3	6	333	0	0	2	0	1	1	0	0	0	-
5	Pillon, Jospeh	3	6	4	19	.105	1	0	1	0	1	0	2	0	0	-
6	Gibb, Chandler	3	1	1	2	.000	18	2	1	0	8	0	1	0	0	-
7	Howell, Hunter	3	5	1	11	.364	0	0	0	0	1	2	4	0	0	-
14	Predney, Jonathon	3	10	3	22	.318	1	0	2	1	4	0	2	0	0	-
18	Falduti, Taylor	3	1	0	7	.143	0	0	2	0	0	1	2	0	0	-
3	Murphy, Ryan	2	0	0	0	.000	0	0	0	0	0	0	0	0	0	-
9	Weiser, Jacob	3	0	0	0	.000	3	0	0	2	7	0	0	0	0	-
11	Krillis, Alec	1	0	1	1	-1.000	0	0	1	0	0	0	0	0	0	-
13	Kaaa, Isaiah Pono	2	0	0	0	.000	1	0	2	0	0	0	0	0	0	-
19	Bergt, Josiah	2	0	0	1	.000	0	0	1	0	0	0	0	0	0	-
20	Hammer, Andrew	3	1	1	7	.000	0	0	1	2	3	1	1	0	0	-
24	Rodriguez, Cristian	2	0	0	0	.000	0	0	0	0	0	0	0	0	0	-
	Totals	3	25	14	76	.145	24	2	13	5	25	5	12	0	0	-

		tack B				Т	OTAL	TEAM BLOCKS: 11.0
Set	K	E TA	Pct					
1	9	7 27	.074	SET SCORES	1	2	3	Team Records:
2	5	2 21	.143	Concordia Irvine (0)	23	17	24	5-5
3	11	5 28	.214	BYU (3)	25	25	26	3-1

				Att	tack	- 1		Ser	ve			В	lock			
#	BYU	s	K	E	TA	Pct	Ast	SA	SE	RE	Dig	BS	BA	BE	ВН	Pts
1	Price Jarman	2	3	1	6	.333	1	0	1	0	1	0	1	0	0	-
4	Leo Durkin	3	1	0	3	.333	32	0	0	0	5	0	3	0	0	-
10	Jake Langlois	3	13	6	27	.259	0	2	3	2	6	0	1	0	0	-
13	Ben Patch	3	16	6	33	.303	0	2	3	0	1	0	0	0	0	-
14	Storm Fa'agata	3	3	5	12	167	1	0	5	0	7	0	2	0	0	-
17	Joseph Grosh	3	4	2	9	.222	1	1	3	0	3	0	3	0	0	-
9	Andrew Lincoln	2	0	0	0	.000	4	0	0	0	0	0	0	0	0	-
16	Tim Dobbert	1	0	0	0	.000	0	0	0	0	0	0	0	0	0	-
19	Miki Jauhiainen	2	2	0	2	1.000	1	0	2	0	1	1	1	0	0	-
22	Mitchel Worthington	3	0	0	0	.000	1	0	0	0	6	0	0	0	0	-
	Totals	3	42	20	92	.239	41	5	17	2	30	1	11	0	0	-

Tear	m Att	ac	kΒ	y Set
Set	K	Е	TA	Pct
1	13	9	34	.118
2	15	2	25	.520
3	14	9	33	.152

Site: Provo, Utah (Smith Fieldhouse) Date: Jan 13, 2017 Attend: 2814 Time: 1h 37m Referees: Les Calles, Mike Farrish, Holly Taylor

TOTAL TEAM BLOCKS: 6.5

BYU VOLLEYBALL 2017 STATS

Volleyball Box Score The Automated ScoreBook McKendree vs #4 BYU (Jan 14, 2017 at Provo, Utah)

Volleyball Box Score The Automated ScoreBook #3 BYU vs #14 CSUN (Jan 19, 2017 at Northridge, CA)

	Attack	Serve Block	1	Attack	Serve	Block
# McKendree	S K E TA Po		# BYU s	K E TA Pct		Dig BS BA BE BH Pts
2 Borenstein, Dustin	3 3 2 6 .16		1 Price Jarman 4	5 0 11 .455	0 0 1 0	
6 Patterson, Wyatt	3 7 0 10 .70		4 Leo Durkin 4	2 0 2 1.000	44 0 2 0	
11 Polizzi,Michael	3 1 0 4 .25			16 6 36 .278	1 0 5 0	
14 Rueter, Nolan	3 11 8 28 .10		14 Storm Fa'agata 3	4 2 6 .333	0 2 3 0	
15 Walker,Maalik	3 11 9 25 .08		15 Brenden Sander 3	7 4 17 .176	1 2 1 0	
18 Fiduccia, Pasquale	3 0 0 1 .00		17 Joseph Grosh 4	7 1 8 .750	0 0 4 0	
9 Thompson,Zach	3 1 0 1 1.00		5 Kiril Meretey 4	9 1 14 .571	1 2 3 1	5 0 5 0 0 13.5
10 Sweetin,Spencer	3 0 0 0 .00		8 Erik Sikes 4	0 0 0 .000	0 0 0 0	
13 MacLean, Jackson	1 0 0 0 .00		9 Andrew Lincoln 1	0 0 0 .000	0 0 0 0	
26 Frank, Will	1 0 0 0 .00		16 Tim Dobbert 3	0 0 0 .000	0 0 1 0	
Totals	3 34 19 75 .20		19 Miki Jauhiainen 2	0 0 0 .000	0 0 0 0	
			Team		2	
Team Attack By Set		TOTAL TEAM BLOCKS: 7.0	Totals 4	50 14 94 .383	47 6 20 3	37 2 24 1 0 70.0
Set K E TA Pct	SET SCORES	1 2 3 Team Records:	To the Attention of the Control		TOT 4	TEAM DI OCKO 110
1 16 4 24 .500 2 11 9 30 .067	McKendree (0)	1 2 3 Team Records: 23 22 17 1-6	Team Attack By Set Set K E TA Pct Sideout Pct		1012	L TEAM BLOCKS: 14.0
3 7 6 21 .048	BYU (3)	25 25 25 4-1		SET SCORES	1 2 3	4 Team Records:
3 / 6 21 .048	B10 (3)	25 25 25 4-1	1 15 5 27 .370 19-25 75% 2 13 4 31 .290 14-20 69%	BYU (3)	23 25 25	
			3 14 3 22 .500 17-18 94%	CSUN (1)	25 20 17	
			4 8 2 14 .429 12-15 80%	C5014 (1)	25 20 17	13 0 2, 1 2 111 31
	Attack	Serve Block	62-78 79%			
# BYU	S K E TA Po		02.70 73.0			
1 Price Jarman	3 7 1 9 .66					
4 Leo Durkin	3 0 0 1 .00			Attack	Serve	Block
10 Jake Langlois	1 0 0 0 .00		# CSUN s	K E TA Pct	Ast SA SE RE	Dig BS BA BE BH Pts
14 Storm Fa'agata	3 6 2 14 .28	6 0 2 3 1 4 0 0 1 0 -	3 Sam Porter 4	0 0 0 .000	36 1 0 0	
16 Tim Dobbert	3 14 7 29 .24		9 Dimitar Kalchev 4 1	13 4 25 .360	0 2 4 1	5 0 1 0 0 15.5
17 Joseph Grosh	3 4 1 12 .25	0 0 0 1 0 2 0 1 0 0 -	12 Arvis Greene 4	17 6 40 .275	0 0 5 1	2 0 1 0 0 17.5
5 Kiril Meretev	3 6 1 10 .50		14 Jakub Ciesla 4	7 4 24 .125	1 0 2 1	2 0 1 1 1 7.5
6 Zach Eschenberg	1 1 0 1 1.00		18 Josiah Byers 3	1 1 5 .000	0 0 4 0	
7 Taylor Richards	1 0 0 0 .00		20 Justin Toth 4	0 1 3333	0 0 2 0	
9 Andrew Lincoln	3 0 0 0 .00		1 CJ Suarez 4	0 0 0 .000	3 0 0 0	
21 Christian Rupert	1 0 0 2 .00		10 Schylar Lillethorup 4	0 1 3333	0 0 1 1	
22 Mitchel Worthington	3 0 0 0 .00		13 Parker Maki 3	1 1 2 .000	0 0 2 0	
Totals	3 38 12 78 .33	3 35 5 12 4 16 0 12 1 0 -	15 Eric Chance 2	1 0 2 .500	0 0 1 0	0 0 0 0 0 1.0
Team Attack By Set		TOTAL TEAM BLOCKS: 6.0	Team		2	
Set K E TA Pct		TOTAL TEAM BLOCKS, 6.0	Totals 4	40 18 104 .212	40 3 21 6	28 0 6 1 3 46.0
1 16 2 24 .583	Site: Provo III	ah (Smith Fieldhouse)	Team Attack By Set		TOTA	AL TEAM BLOCKS: 3.0
2 10 7 29 .103		2017 Attend: 2665 Time: 1h 30m	Set K E TA Pct Sideout Pct		1017	E TEAT BEOCKS. 5.0
3 12 3 25 .360		nne Nelson, Maile Jewkes, Amy Swenson	1 12 2 27 .370 19-23 82%	Site: Northridge,	CA (The Matado	me)
		, , , , , , , , , , , , , , , , , , , ,	2 11 3 33 .242 14-25 56%	Date: Jan 19, 20		
			3 8 6 20 .100 16-24 66%	Referees: John M		
			4 9 7 24 .083 12-25 47%			
			61-97 62%			<u>Total</u>
					4 14 2 4	24
				Lead change	1 4 0 1	6

	Volleyball Box e Automated S SUN (Jan 20, 2	coreBook	rthridge	e, CA)		#7 UC I	T Irvine vs	he A	olleybal automa BYU (3	ted So	oreE	Book		ovo,	Uta	h)		
1	Attack	Serve	1 1	Block	1 1		1		Attack			Serv	اء		RI	ock	1	1
# BYU s	K E TA Pct		RE Dia	BS BA B	E BH Pts	# UC Irvine	s	к	E TA	Pct			E RE	Dia		BA B	Е ВІ	1 Pts
	6 2 9 .444		0 1		0 0 8.5	3 Tamir Hershko	5	19	9 38	.263	0		5 2	3	1	3		24.5
4 Leo Durkin 4	2 0 3 .667	47 1 2	0 3	1 1	1 1 4.5	5 Michael Saeta	5	5	2 12	.250	44	3	9 0	6	0	1 (0 0	8.5
5 Kiril Meretev 4	5 4 17 .059	0 1 3	3 3	0 1	0 1 6.5	13 Scott Stadick	5	9	2 16	.438	0	0	3 0	0	0	8 (0 (13.0
13 Ben Patch 4 2	4 7 41 .415	1 0 3	0 6	0 2	0 0 25.0	15 Matthew Younggren	5	7	1 12	.500	0	1	1 0	1	1	4 (0 0	11.0
15 Brenden Sander 4 1	5 8 31 .226	0 0 2	2 5	0 2	0 0 16.0	16 Karl Apfelbach	4	3	6 14	214	0	1	4 1	9	0	5	1 (6.5
17 Joseph Grosh 4	4 1 9 .333	0 1 2	0 4	0 3	0 0 6.5	20 Thomas Hodges	5	13	8 32	.156	2	1	4 2	4	0	3	1 (15.5
14 Storm Fa'agata 1	0 0 1 .000		0 0	0 0	0 0 0.0	2 Dante Chakravorti	4	0	0 0	.000	6		0 0	0	0	0 (0 0	0.0
	000.000		0 0		0 0 0.0	6 Tucker Pikula	4	0	1 1	-1.000	0		1 0	0	0		ו (כ	
	0 0 0 .000		0 1	0 0	0 0 1.0	10 Reid Dominguez	2	3	0 3	1.000	0		1 0	0	0	0 (ו (כ	3.0
22 Mitchel Worthington 4	000.000	2 0 0	1 14	0 0	0 0 0.0	11 David Parker	1	0	0 0	.000	0		0 0	0	0	0 (ו (כ	0.0
Team			2			12 Dillon Hoffman	5	0	0 0	.000	4		0 0	11	0			0.0
Totals 4 5	6 22 111 .306	52 5 15	8 37	1 12	1 2 68.0	Totals	5	59	29 128	.234	56	9 2	28 5	34	2	24	3	0 82.0
Team Attack By Set Set K E TA Pct Sideout Pct 1 18 6 29 4.14 14-25 56% 2 13 3 23 435 13-15 86% 3 12 5 6 26 17-25 68% 4 13 8 33 .152 14-24 58% 65% 58-89 65% 65% 65% 65% 65% 65%	SET SCORES BYU (3) CSUN (1)	1 2 26 25	3 4 22 26 25 24	S: 7.0 ecords: D MPSF 3 MPSF	2 11 6 22 .227 1	0-23 86% 5-27 55% 2-33 66%	-	SET SCO UC Irvine BYU (2)			25	2 3	21	5 15	Tear 7-2,	n Red 4-2 l	ords: MPSF	
30.03 03.70						5 7 4 14 .214 10 8:	0-12 83% 3-120 69%											
1	Attack	Serve		Block	_	8:	3-120 69%		Attack		l l	Serv		l ₋ .		ock	.l	1 .
# CSUN s	K E TA Pct	Ast SA SE		BS BA B		# BYU	3-120 69% S	к	E TA	Pct		SA S	E RE		BS I	BA B		
# CSUN	K E TA Pct	Ast SA SE 17 0 1	0 2	BS BA B	0 1 0.5	BYU 1 Price Jarman	3-120 69% S	4	E TA	.429	0	SA 5	E RE 0 0	0	BS I	2 BA B	0 (5.0
# CSUN 5 3 Sam Porter 2 9 Dimitar Kalchev 4	K E TA Pct 0 0 0 .000 9 4 20 .250	Ast SA SE 17 0 1 0 3 5	0 2 1 2	0 1 1 2	0 1 0.5 0 0 14.0	# BYU 1 Price Jarman 4 Leo Durkin	3-120 69% S 5 5	4	E TA 1 7 2 7	.429 .143	0 47	SA S	0 0 0 1	0	0 0	2 4 (0 0	5.0
# CSUN S 3 Sam Porter 2 9 Dimitar Kalchev 4 12 Arvis Greene 4 1	K E TA Pct 0 0 0 0 .000 9 4 20 .250 5 5 41 .244	Ast SA SE 17 0 1 0 3 5 0 2 2	0 2 1 2 0 3	0 1 1 2 0 5	0 1 0.5 0 0 14.0 1 0 19.5	# BYU 1 Price Jarman 4 Lee Durkin 10 Jake Langlois	3-120 69% S 5 5 5	4 3 17	E TA 1 7 2 7 5 34	.429 .143 .353	0 47 2	0 1 2	0 0 0 1 3 4	0 5 7	0 0 0	2 4 4 4 3	0 (5.0 6.0 20.5
# CSUN S 3 Sam Porter 2 9 Dimitar Kalchev 4 12 Arvis Greene 4 1 4 Jakub Ciesla 2	K E TA Pct 0 0 0 0 .000 9 4 20 .250 5 5 41 .244 5 3 13 .154	Ast SA SE 17 0 1 0 3 5 0 2 2 0 0 0	0 2 1 2 0 3 0 0	BS BA B 0 1 1 2 0 5 1 1	0 1 0.5 0 0 14.0 1 0 19.5 0 0 6.5	# BYU 1 Price Jarman 4 Leo Durkin 10 Jake Langlois 13 Ben Patch	3-120 69% S 5 5 5 5	4 3 17 14	E TA 1 7 2 7 5 34 11 39	.429 .143 .353 .077	0 47 2 0	5A 5 0 1 2	0 0 0 1 3 4 9 0	0 5 7 4	0 0 0 1	2 (4 (3 (3 (0 (5.0 6.0 20.5 17.5
# CSUN S 3 Sam Porter 2 9 Dimitar Kalchev 4 12 Arvis Greene 4 1 14 Jakub Ciesla 2 15 Eric Chance 4	K E TA Pct 0 0 0 0.000 9 4 20 .250 5 5 41 .244 5 3 13 .154 3 2 14 .071	Ast SA SE 17 0 1 0 3 5 0 2 2 0 0 0 0 1 1	0 2 1 2 0 3 0 0 0 2	BS BA B 0 1 1 2 0 5 1 1 0 4	0 1 0.5 0 0 14.0 1 0 19.5 0 0 6.5 0 0 6.0	# BYU 1 Price Jarman 4 Leo Durkin 10 Jake Langlois 13 Ben Patch 15 Brenden Sander	3-120 69% s 5 5 5 5 5	4 3 17 14 15	E TA 1 7 2 7 5 34 11 39 6 26	.429 .143 .353 .077 .346	0 47 2 0	0 1 2 1	0 0 0 1 3 4 9 0 8 0	0 5 7 4	0 0 0 1 0	2 (4 (3 (5 (5.0 6.0 20.5 17.5 18.5
# CSUN S 3 Sam Porter 2 9 Dimitar Kalchev 4 12 Arvis Greene 4 1 1 Jakub Ciesla 2 15 Eric Chance 4 18 Josiah Byers 4	K E TA Pct 0 0 0 0.000 9 4 20 .250 5 5 41 .244 3 2 14 .071 5 2 11 .273	Ast SA SE 17 0 1 0 3 5 0 2 2 0 0 0 0 1 1 1 0 3	0 2 1 2 0 3 0 0 0 2 0 0	BS BA B 0 1 1 2 0 5 1 1 0 4 1 5	0 1 0.5 0 0 14.0 1 0 19.5 0 0 6.5 0 0 6.0 0 0 8.5	# BYU 1 Price Jarman 4 Leo Durkin 10 Jake Langlois 13 Ben Patch 15 Brenden Sander 17 Joseph Grosh	3-120 69% S 5 5 5 5 5 5	4 3 17 14 15 5	E TA 1 7 2 7 5 34 11 39 6 26 2 12	.429 .143 .353 .077 .346 .250	0 47 2 0 0	0 1 2 1 1 0	0 0 0 0 1 3 4 9 0 8 0 3 0	0 5 7 4 1	0 0 0 1 0 0 0 0 0 0 0 0 0 0 0 0 0 0 0 0	2 (4 (3 (5 (6 (6 (6 (6 (6 (6 (6 (6 (6 (6 (6 (6 (6		5.0 6.0 20.5 17.5 18.5 8.0
# CSUN s 3 Sam Porter 2 9 Dimitar Kalchev 4 12 Arvis Greene 4 1 14 Jakub Ciesla 2 15 Eric Chance 4 18 Josiah Byers 4 1 CJ Suarez 4	K E TA Pct 0 0 0 0 .000 9 4 20 .250 5 5 41 .244 3 2 14 .071 5 2 11 .273 0 0 0 0 .000	Ast SA SE 17 0 1 0 3 5 0 2 2 0 0 0 0 0 1 1 1 0 3 2 0 0	0 2 1 2 0 3 0 0 0 2 0 0 2 7	BS BA B 0 1 1 2 0 5 1 1 0 4 1 5 0 0	0 1 0.5 0 0 14.0 1 0 19.5 0 0 6.5 0 0 6.0 0 0 8.5 0 0 0.0	# BYU 1 Price Jarman 4 Leo Durkin 10 Jake Langlois 13 Ben Patch 15 Brenden Sander 17 Joseph Grosh 8 Erik Sikes	3-120 69% s 5 5 5 5 5 4	4 3 17 14 15 5	E TA 1 7 2 7 5 34 11 39 6 26 2 12 0 0	.429 .143 .353 .077 .346 .250	0 47 2 0 0 1	0 1 2 1 1 0 0	0 0 0 0 1 3 4 9 0 8 0 3 0 0 1	0 5 7 4 1 3	0 0 0 1 0 0	2 4 6 3 6 6 6 0 0		0 5.0 6.0 20.5 17.5 18.5 8.0 0 0.0
# CSUN S 3 Sam Porter 2 9 Dimitar Kalchev 4 12 Arvis Greene 4 1 14 Jakub Ciesla 2 15 Eric Chance 4 18 Josiah Byers 4 1 CJ Suarez 4 7 Mitch Theisen 4	K E TA Pct 0 0 0 0.000 9 4 20 .250 5 5 41 .244 3 2 14 .071 5 2 11 .273	Ast SA SE 17 0 1 0 3 5 0 2 2 0 0 0 0 1 1 1 0 3 2 0 0 0 0 1	0 2 1 2 0 3 0 0 0 2 0 0	BS BA B 0 1 1 2 0 5 1 1 0 4 1 5 0 0 0 0	0 1 0.5 0 0 14.0 1 0 19.5 0 0 6.5 0 0 6.0 0 0 8.5	# BYU 1 Price Jarman 4 Leo Durkin 10 Jake Langlois 13 Ben Patch 15 Brenden Sander 17 Joseph Grosh	3-120 69% S 5 5 5 5 5 5	4 3 17 14 15 5	E TA 1 7 2 7 5 34 11 39 6 26 2 12 0 0	.429 .143 .353 .077 .346 .250	0 47 2 0 0	SA S 0 1 2 1 1 0 0 0 0	0 0 0 0 1 3 4 9 0 8 0 3 0 0 1	0 5 7 4 1	0 0 0 1 0 0 0 0 0 0 0 0 0 0 0 0 0 0 0 0	2 4 1 3 1 3 1 5 1 6 1 0 1 0 1 0 1 0 1 0 1 0 1 0 1 0 1 0		5.0 6.0 20.5 17.5 18.5 8.0 0.0 0.0
# CSUN S 3 Sam Porter 2 9 Dimitar Kalchev 4 12 Arvis Greene 4 1 4 Jakub Ciesla 2 15 Eric Chance 4 18 Josiah Byers 4 1 CJ Suarez 4 7 Mitch Theisen 4 10 Schylar Lillethorup 3	K E TA Pct 0 0 0 .000 9 4 20 .250 5 5 41 .244 5 3 13 .154 3 2 14 .071 5 2 11 .273 0 0 0 .000 0 0 0 .000 0 0 0 .000	Ast SA SE 17 0 1 0 3 5 5 0 2 2 0 0 0 1 1 1 0 3 2 2 0 0 0 1 18 0 3 3	0 2 1 2 0 3 0 0 0 2 0 0 2 7 0 0	BS BA B 0 1 1 2 0 5 1 1 0 4 1 5 0 0 0 0 0 1	0 1 0.5 0 0 14.0 1 0 19.5 0 0 6.5 0 0 6.5 0 0 8.5 0 0 0.0 0 0 0.0	# BYU 1 Price Jarman 4 Leo Durkin 10 Jake Langlois 13 Ben Patch 15 Brenden Sander 17 Joseph Grosh 8 Erik Sikes 9 Andrew Lincoln	3-120 69% S 5 5 5 5 4 2	4 3 17 14 15 5 0	E TA 1 7 2 7 5 34 11 39 6 26 2 12 0 0 0 0	.429 .143 .353 .077 .346 .250 .000	0 47 2 0 0 1 1	SA S 0 1 2 1 1 0 0 0 0 0	0 0 0 1 3 4 9 0 8 0 3 0 0 1 1 0	0 5 7 4 1 3 7	0 0 0 1 0 0 0	2 (4 (3 (3 (4 (4 (4 (4 (4 (4 (4 (4 (4 (4 (4 (4 (4		5.0 6.0 20.5 17.5 18.5 8.0 0.0 0.0
# CSUN S 3 Sam Porter 2 9 Dimitar Kalchev 4 12 Arvis Greene 4 1 1 Jakub Ciesla 2 15 Eric Chance 4 18 Josiah Byers 4 1 CI Suarez 4 7 Mitch Theisen 4 10 Schylar Lillethorup 3 13 Parker Maki 3 Team	K E TA Pct 0 0 0.000 9 4 20 .250 5 5 41 .244 5 3 13 .154 5 2 11 .273 0 0 0 0.000 1 1 4 .000 3 1 8 .250	Ast SA SE 17 0 1 0 3 5 0 2 2 0 0 0 0 1 1 1 0 3 2 0 0 0 0 1 18 0 3 0 2 2 2	0 2 1 2 0 3 0 0 0 2 0 0 2 7 0 0 0 8 1 1	BS BA B 0 1 1 2 0 5 1 1 0 4 1 5 0 0 0 0 0 1 0 1	0 1 0.5 0 0 14.0 1 0 19.5 0 0 6.5 0 0 6.0 0 0 8.5 0 0 0.0 0 0 0.0 0 0 1.5	# BYU 1 Price Jarman 4 Leo Durkin 10 Jake Langlois 13 Ben Patch 15 Brenden Sander 17 Joseph Grosh 8 Erik Sikes 9 Andrew Lincoln 16 Tim Dobbert	3-120 69% S 5 5 5 5 4 2 4	4 3 17 14 15 5 0 0 0	E TA 1 7 2 7 5 34 11 39 6 26 2 12 0 0 0 0 0 0 0 0 0 0	.429 .143 .353 .077 .346 .250 .000 .000	0 47 2 0 0 1 1 0 0	SA S 0 1 2 1 1 0 0 0 0 0 0 0 0	0 0 0 1 3 4 9 0 8 0 3 0 0 1 1 0 0 0 1 0 0 3	0 5 7 4 1 3 7 1 0	BS I 0 0 0 0 1 0 0 0 0 0 0 0 0 0 0 0 0 0 0	2 (4 (3 3 (3 5 (6 (0 (0 (0 (0 (0 (0 (0 (0 (0 (0 (0 (0 (0		5.0 6.0 20.5 17.5 18.5 8.0 0.0 0.0 0.0
# CSUN 5 3 Sam Porter 2 9 Dimitar Kalchev 4 12 Arvis Greene 4 1 14 Jakub Ciesla 2 15 Eric Chance 4 18 Josiah Byers 4 1 CJ Suarez 4 7 Mitch Theisen 4 10 Schylar Lillethorup 3 13 Parker Maki 3	K E TA Pct 0 0 0.000 9 4 20 .250 5 5 41 .244 5 3 13 .154 5 2 11 .273 0 0 0 0 0.000 1 1 4 4 .000 3 1 8 .250	Ast SA SE 17 0 1 0 3 5 0 2 2 0 0 0 0 1 1 1 0 3 2 0 0 0 0 1 18 0 3 0 2 2 2	0 2 1 2 0 3 0 0 0 2 0 0 2 7 0 0 0 8 1 1	BS BA B 0 1 1 2 0 5 1 1 0 4 1 5 0 0 0 0 0 1 0 1	0 1 0.5 0 0 14.0 1 0 19.5 0 0 6.5 0 0 6.0 0 0 8.5 0 0 0.0 0 0 0.0 0 0 1.5	# BYU 1 Price Jarman 4 Leo Durkin 10 Jake Langlois 13 Ben Patch 15 Brenden Sander 17 Joseph Grosh 8 Erik Sikes 9 Andrew Lincoln 16 Tim Dobbert 19 Miki Jauhiainen	3-120 69% s 5 5 5 5 5 5 5 4 2 4 3	4 3 17 14 15 5 0 0 0	E TA 1 7 2 7 5 34 11 39 6 26 2 12 0 0 0 0 0 0 0 0 0 0	.429 .143 .353 .077 .346 .250 .000 .000	0 47 2 0 0 1 1 0 0	SA S 0 1 2 1 1 0 0 0 0 0 0 0 0	6E RE 0 0 0 0 1 3 4 9 0 8 0 3 0 0 1 1 0 0 0 1	0 5 7 4 1 3 7 1 0	BS I 0 0 0 0 1 0 0 0 0 0 0 0 0 0 0 0 0 0 0	2 (4 (3 3 (3 5 (6 (0 0 (0 (1 (1 (1 (1 (1 (1 (1 (1 (1 (1 (1 (1 (1		5.0 6.0 20.5 17.5 18.5 8.0 0.0 0.0 0.0 0.5 1.5
# CSUN S 3 Sam Porter 2 9 Dimitar Kalchev 4 12 Arvis Greene 4 1 14 Jakub Ciesla 2 15 Eric Chance 4 18 Josiah Byers 4 1 CJ Suarez 4 7 Mitch Theisen 4 10 Schylar Lillethorup 3 13 Parker Maki 3 Team Totals 4 Team Attack By Set	K E TA Pct 0 0 0.000 9 4 20 .250 5 5 41 .244 5 3 13 .154 5 2 11 .273 0 0 0 0.000 1 1 4 .000 3 1 8 .250	Ast SA SE 17	0 2 1 2 0 3 0 0 0 2 0 0 2 7 0 0 0 8 1 1 1	BS BA B 0 1 1 2 0 5 1 1 0 4 1 5 0 0 0 0 0 1 0 1	0 1 0.5 0 0 14.0 1 0 19.5 0 0 6.5 0 0 6.0 0 0 8.5 0 0 0.0 0 0 0.0 0 0 1.5 0 0 5.5	# BYU 1 Price Jarman 4 Leo Durkin 10 Jake Langlois 13 Ben Patch 15 Brenden Sander 17 Joseph Grosh 8 Erik Sikes 9 Andrew Lincoln 16 Tim Dobbert 19 Miki Jauhiainen 20 Mitchel Worthington Totals Team Attack By Set	5 5 5 5 5 5 5 5 5 5 5 5 5 5 5 5 5 5 5	4 3 17 14 15 5 0 0 0 0 0	E TA 1 7 2 7 5 34 11 39 6 26 2 12 0 0 0 0 0 0 0 0 0 0	.429 .143 .353 .077 .346 .250 .000 .000	0 47 2 0 0 1 1 0 0	SA S 0 1 2 1 1 0 0 0 0 0 0 0 0	GE RE 0 0 0 0 1 3 4 9 0 8 0 3 0 0 1 1 0 0 0 1 0 0 3 5 9	0 5 7 4 1 3 7 1 0	BS I 0 0 0 0 1 0 0 0 0 0 0 0 1 1	BA BI 2 4 6 3 6 5 6 0 0 1 1 3 0 27		5.0 6.0 20.5 17.5 18.5 8.0 0.0 0.0 0.0 0.5 1.5 0.0 0.7 0.5 0.7 0.5
# CSUN S 3 Sam Porter 2 9 Dimitar Kalchev 4 12 Arvis Greene 4 1 14 Jakub Ciesla 2 15 Eric Chance 4 18 Josiah Byers 4 1 CJ Suarez 4 10 Schylar Lillethorup 3 13 Parker Maki 3 Team Totals 4 4 4 Team Attack By Set Set K E TA Pct Sideout Pct	K E TA Pet 0 0 0.00 9 4 20 .250 5 5 41 .244 5 5 3 13 .154 3 2 14 .071 5 2 11 .273 0 0 0 0.00 0 0 0.00 1 1 4 .000 3 1 8 .250	Ast SA SE 17 0 1 0 3 5 0 0 0 0 1 1 1 0 3 2 0 0 0 1 18 0 3 0 2 2 2 3 8 18 3 0 2 2 3 3 8 18	0 2 1 2 0 3 0 0 0 2 0 0 2 7 0 0 0 8 1 1 1 5 25	BS BA B 0 1 1 2 0 5 1 1 0 4 1 5 0 0 0 0 0 1 0 1 3 20	0 1 0.5 0 0 14.0 1 0 19.5 0 0 6.5 0 0 6.0 0 0 8.5 0 0 0.0 0 0 0.0 0 0 1.5 0 0 5.5	# BYU 1 Price Jarman 4 Leo Durkin 10 Jake Langlois 13 Ben Patch 15 Brenden Sander 17 Joseph Grosh 8 Erik Sikes 9 Andrew Lincoln 16 Tim Dobbert 19 Miki Jauhiainen 2 Mitchel Worthington Totals Team Attack By Set Set K E TA Pct Sid	3-120 69% S 5 5 5 5 5 5 4 2 4 3 2 5 deout Pct	4 3 17 14 15 5 0 0 0 0 0 5 8	E TA 1 7 2 7 5 34 11 39 6 26 2 12 0 0 0 0 0 0 0 0 27 125	.429 .143 .353 .077 .346 .250 .000 .000 .000	0 47 2 0 0 1 1 0 0 0 2 53	SA S 0 1 2 1 1 0 0 0 0 0 5 2	SE RE 0 0 0 0 1 3 4 9 0 8 0 3 0 0 1 1 0 0 0 1 0 0 3 25 9	0 5 7 4 1 3 7 1 0 1 3 3 32	BS I 0 0 0 0 1 0 0 0 0 0 0 0 1 1	BA BI 2 4 6 3 6 5 6 0 0 1 1 3 0 27		5.0 6.0 20.5 17.5 18.5 8.0 0.0 0.0 0.0 0.5 1.5 0.0 0.7 0.5 0.7 0.5
# CSUN	K E TA Pct 0 0 0 0.00 9 4 20 .250 5 5 41 .244 3 2 14 .071 3 2 14 .071 5 0 0 0 0.00 0 0 0 0.00 1 1 4 .000 3 1 8 .250 1 18 111 .207	Ast SA SE 17	0 2 1 2 0 3 0 0 0 0 2 7 0 0 8 1 1 1 1 5 25 DTAL TEA	BS BA B 0 1 1 2 0 5 1 1 0 4 1 5 0 0 0 1 0 1 3 20 M BLOCK	0 1 0.5 0 0 14.0 1 0 19.5 0 0 6.5 0 0 6.0 0 0 8.5 0 0 0.0 0 0 0.0 0 0 1.5 0 0 5.5	# BYU 1	3-120 69% S 5 5 5 5 5 5 4 4 2 4 3 3 2 5 Ideout Pct	4 3 17 14 15 5 0 0 0 0 0 5 8	E TA 1 7 2 7 5 34 11 39 6 26 2 12 0 0 0 0 0 0 0 0 27 125 Site: Pro	.429 .143 .353 .077 .346 .250 .000 .000 .000 .000	0 47 2 0 0 1 1 0 0 0 2 53	SA S 0 1 2 1 1 0 0 0 0 5 2 ith Fie	BE RE 0 0 0 0 1 3 4 9 0 8 0 3 0 0 1 1 0 0 0 1 0 0 0 1 0 0 0 0 0 0	0 5 7 4 1 3 7 1 0 1 3 32	0 0 0 0 0 0 0 0 0 0 1 MM BL	3 () () () () () () () () () (0 0 0 0 0 0 0 0 0 0 0 0 0 0 0 0 0 0 0	5.0 6.0 20.5 17.5 18.5 8.0 0.0 0.0 0.0 0.5 1.5 0.0 0.7 0.5 0.7 0.5
# CSUN S 3 Sam Porter 2 9 Dimitar Kalchev 4 12 Arvis Greene 4 1 14 Jakub Ciesla 2 15 Eric Chance 4 18 Josiah Byers 4 1 CJ Suarez 4 10 Schylar Lillethorup 3 13 Parker Maki 3 Team Totals 4 4 4 Team Attack By Set Set K E TA Pct Sideout Pct 1 10 5 25 .200 13-25 51% 2 9 4 29 .172 13-25 51%	K E TA Pet 0 0 0.00 9 4 20 .250 5 5 41 .244 3 13 .154 3 2 14 .071 5 2 11 .273 0 0 0 0.00 0 0 0 0.00 0 1 4 .000 3 1 8 .250 Site: Northridge Date: Jan 20, 2	Ast SA SE 17 0 1 0 3 5 0 2 2 0 0 0 0 1 1 1 0 3 2 0 0 0 1 18 0 3 0 2 2 38 8 18 Tr CA (The Mat) 17 Attend:	0 2 1 2 0 3 0 0 0 0 2 0 0 0 2 7 0 0 0 8 1 1 1 5 25 DTAL TEA	BS BA B 0 1 1 2 0 5 1 1 0 4 1 5 0 0 0 1 0 1 3 20 M BLOCK	0 1 0.5 0 0 14.0 1 0 19.5 0 0 6.5 0 0 6.0 0 0 8.5 0 0 0.0 0 0 0.0 0 0 1.5 0 0 5.5	# BYU 1 Price Jarman 4 Leo Durkin 10 Jake Langlois 13 Ben Patch 15 Brenden Sander 17 Joseph Grosh 8 Erik Sikes 9 Andrew Lincoln 16 Tim Dobbert 19 Miki Jauhiainen 22 Mitchel Worthington Totals Team Attack By Set Set K E TA Pct Sid 1 11 7 28 143 20 2 11 9 24 083 14	3-120 69% S S 5 5 5 5 4 2 4 3 2 5 Ideout Pct 0-25 80%	4 3 17 14 15 5 0 0 0 0 0 5 8	E TA 1 7 2 7 5 34 11 39 6 26 2 12 0 0 0 0 0 0 0 0 0 0 0 0 27 125 Site: Pro Date: Jar	.429 .143 .353 .077 .346 .250 .000 .000 .000 .248	0 47 2 0 0 1 1 0 0 0 2 53	SA S 0 1 2 1 1 0 0 0 0 5 2 ith Fiettend	E RE 0 0 0 0 0 1 3 4 4 9 0 8 0 3 0 0 1 1 0 0 0 0 1 0 0 0 0 0 0 0 0 0	0 5 7 4 1 3 7 1 0 1 3 32 32 L TEA	BS I 0 0 0 0 0 0 0 0 1 M BL	3 () 3 () 3 () 3 () 5 () 6 () 6 () 6 () 7 ()	0 0 0 0 0 0 0 0 0 0 0 0 0 0 0 0 0 0 0	5.0 6.0 20.5 17.5 18.5 8.0 0.0 0.0 0.0 0.5 1.5 0.0 0.7 0.5 0.7 0.5
# CSUN S 3 Sam Porter 2 9 Dimitar Kalchev 4 12 Arvis Greene 4 1 14 Jakub Ciesla 2 15 Eric Chance 4 18 Josiah Byers 4 1 CI Suarez 4 7 Mitch Theisen 4 10 Schylar Lillethorup 3 13 Parker Maki 3 Team Totals 4 4 Team Attack By Set Set K E TA Pct Sideout Pct 1 10 5 25 .200 13-25 51% 2 9 4 29 .172 13-25 51% 3 14 3 29 .379 17-22 77%	K E TA Pct 0 0 0 0.00 9 4 20 .250 5 5 41 .244 3 2 14 .071 3 2 14 .071 5 0 0 0 0.00 0 0 0 0.00 1 1 4 .000 3 1 8 .250 1 18 111 .207	Ast SA SE 17 0 1 0 3 5 0 2 2 0 0 0 0 1 1 1 0 3 2 0 0 0 1 18 0 3 0 2 2 38 8 18 Tr CA (The Mat) 17 Attend:	0 2 1 2 0 3 0 0 0 0 2 0 0 0 2 7 0 0 0 8 1 1 1 5 25 DTAL TEA	BS BA B 0 1 1 2 0 5 1 1 0 4 1 5 0 0 0 1 0 1 3 20 M BLOCK	0 1 0.5 0 0 14.0 1 0 19.5 0 0 6.5 0 0 6.0 0 0 8.5 0 0 0.0 0 0 0.0 0 0 1.5 0 0 5.5	# BYU 1	3-120 69% S 5 5 5 5 5 5 4 2 4 3 2 5 6eout Pct 0-25 80% 4-27 51% 3-33 69%	4 3 17 14 15 5 0 0 0 0 0 5 8	E TA 1 7 2 7 5 34 11 39 6 26 2 12 0 0 0 0 0 0 0 0 27 125 Site: Pro	.429 .143 .353 .077 .346 .250 .000 .000 .000 .248	0 47 2 0 0 1 1 0 0 0 2 53	SA S 0 1 2 1 1 0 0 0 0 5 2 ith Fiettend	E RE 0 0 0 0 0 1 3 4 4 9 0 8 0 3 0 0 1 1 0 0 0 0 1 0 0 0 0 0 0 0 0 0	0 5 7 4 1 3 7 1 0 1 3 32 32 L TEA	BS I 0 0 0 0 0 0 0 0 1 M BL	3 () 3 () 3 () 3 () 5 () 6 () 6 () 6 () 7 ()	0 0 0 0 0 0 0 0 0 0 0 0 0 0 0 0 0 0 0	5.0 6.0 20.5 17.5 18.5 8.0 0.0 0.0 0.0 0.5 1.5 0.0 0.7 0.5 0.7 0.5
# CSUN S 3 Sam Porter 2 9 Dimitar Kalchev 4 12 Arvis Greene 4 1 14 Jakub Ciesla 2 15 Eric Chance 4 18 Josiah Byers 4 1 CJ Suarez 4 7 Mitch Theisen 4 10 Schylar Lillethorup 3 13 Parker Maki 3 15 Parker Maki 3 16 Team 7 Totals 4 4 4 Team Attack By Set Set K E TA Pct Sideout Pct 1 10 5 25 .200 13-25 51% 2 9 4 29 .172 13-25 51% 3 14 3 29 .379 17-22 77% 4 8 6 28 .071 14-26 53%	K E TA Pet 0 0 0.00 9 4 20 .250 5 5 41 .244 3 13 .154 3 2 14 .071 5 2 11 .273 0 0 0 0.00 0 0 0 0.00 0 1 4 .000 3 1 8 .250 Site: Northridge Date: Jan 20, 2	Ast SA SE 17 0 1 0 3 5 0 2 2 2 0 0 0 1 1 1 0 3 3 0 2 2 3 8 18 38 8 18 17 7 4 4 17 7 4 4 17 7 4 17 7 7 7 7 7 7 7 7	0 2 1 2 0 3 0 0 0 0 2 7 7 0 0 0 8 1 1 1 5 5 25 DTAL TEA	BS BA B 0 1 1 2 0 5 1 1 0 4 1 5 0 0 0 0 0 1 1 3 20 M BLOCK	0 1 0.5 0 0 14.0 1 0 19.5 0 0 6.5 0 0 6.0 0 0 8.5 0 0 0.0 0 0 0.0 0 0 1.5 0 0 5.5	# BYU 1 Price Jarman 4 Leo Durkin 10 Jake Langlois 13 Ben Patch 15 Brenden Sander 17 Joseph Grosh 8 Erik Sikes 9 Andrew Lincoln 16 Tim Dobbert 19 Miki Jauhiainen 22 Mitchel Worthington Totals Team Attack By Set Set K E TA Pct Sid 1 11 7 28 .143 20 2 11 9 24 .083 14 3 16 3 29 .448 2. 4 12 4 26 .308 14	3-120 69% S S S S S S S S S S S S S S S S S S	4 3 17 14 15 5 0 0 0 0 0 5 8	E TA 1 7 2 7 5 34 11 39 6 26 2 12 0 0 0 0 0 0 0 0 0 0 0 0 27 125 Site: Pro Date: Jar	.429 .143 .353 .077 .346 .250 .000 .000 .000 .248	0 47 2 0 0 1 1 0 0 0 2 53	0 1 2 1 1 1 0 0 0 0 0 0 0 0 0 5 2 2 1 1 1 1 1 1 1 1 1 1 1 1 1 1 1 1 1	0 0 0 1 3 4 9 0 8 0 3 0 0 1 1 0 0 0 3 25 9 TOTA	0 5 7 4 1 3 7 1 0 1 3 32 sL TEA	BS I 0 0 0 0 0 1 0 0 0 0 0 0 0 0 1 1 MM BL	88A BI 4 4 6 3 1 3 1 3 1 5 6 6 6 0 0 0 1 1 1 3 3 1 0 0 1 1 1 1 1 1 1 1 1	0 0 0 0 0 0 0 0 0 0 0 0 0 0 0 0 0 0 0	5.0 6.0 20.5 17.5 18.5 8.0 0.0 0.0 0.0 0.5 1.5 0.0 0.7 0.5 0.7 0.5
# CSUN S 3 Sam Porter 2 9 Dimitar Kalchev 4 12 Arvis Greene 4 1 14 Jakub Ciesla 2 15 Eric Chance 4 18 Josiah Byers 4 1 CI Suarez 4 7 Mitch Theisen 4 10 Schylar Lillethorup 3 13 Parker Maki 3 Team Totals 4 4 Team Attack By Set Set K E TA Pct Sideout Pct 1 10 5 25 .200 13-25 51% 2 9 4 29 .172 13-25 51% 3 14 3 29 .379 17-22 77%	K E TA Pet 0 0 0 0.00 9 4 20 .250 5 5 41 .244 3 2 14 .071 5 2 11 .273 0 0 0 0 0.00 1 1 4 .000 3 1 8 .250 1 18 111 .207 Site: Northridge Date: Jan 20, 2; Referees: Burt F	Ast SA SE 17 0 1 0 3 5 0 2 2 2 0 0 0 1 1 1 0 3 3 0 2 2 3 8 18 38 8 18 17 7 4 4 17 7 4 4 17 7 4 17 7 7 7 7 7 7 7 7	0 2 1 2 0 3 0 0 0 0 2 0 0 0 8 1 1 1 5 25 DTAL TEA adome) 489 Timris	BS BA B 0 1 1 2 0 5 1 1 1 0 2 0 5 1 1 5 0 0 0 0 0 1 0 1 3 20 M BLOCK	0 1 0.5 0 0 14.0 1 0 19.5 0 0 6.5 0 0 6.0 0 0 8.5 0 0 0.0 0 0 0.0 0 0 1.5 0 0 5.5	# BYU 1	3-120 69%	4 3 17 14 15 5 0 0 0 0 0 5 8	E TA 1 7 2 7 5 34 11 39 6 26 2 12 0 0 0 0 0 0 0 0 0 27 125 Site: Pro Date: Jar Referees	.429 .143 .353 .077 .346 .250 .000 .000 .000 .000 .248	0 47 2 0 0 1 1 0 0 0 2 53	0 1 2 1 1 1 0 0 0 0 0 0 0 0 0 5 2 2 1 1 1 1 1 1 1 1 1 1 1 1 1 1 1 1 1	0 0 0 1 3 4 9 0 8 0 3 0 0 1 1 0 0 0 3 25 9 TOTA	0 5 7 4 1 3 7 1 0 0 1 3 32 sL TEA	BS I 0 0 0 0 0 1 0 0 0 0 0 0 0 0 1 MM BL	3	0 0 0 0 0 0 0 0 0 0 0 0 0 0 0 0 0 0 0	5.0 6.0 20.5 17.5 18.5 8.0 0.0 0.0 0.0 0.5 1.5 0.0 0.7 0.5 0.7 0.5
# CSUN S 3 Sam Porter 2 9 Dimitar Kalchev 4 12 Arvis Greene 4 1 14 Jakub Ciesla 2 15 Eric Chance 4 18 Josiah Byers 4 1 CJ Suarez 4 7 Mitch Theisen 4 10 Schylar Lillethorup 3 13 Parker Maki 3 15 Parker Maki 3 16 Team 7 Totals 4 4 4 Team Attack By Set Set K E TA Pct Sideout Pct 1 10 5 25 .200 13-25 51% 2 9 4 29 .172 13-25 51% 3 14 3 29 .379 17-22 77% 4 8 6 28 .071 14-26 53%	K E TA Pet 0 0 0.00 9 4 20 .250 5 5 41 .244 3 13 .154 3 2 14 .071 5 2 11 .273 0 0 0 0.00 0 0 0 0.00 0 1 4 .000 3 1 8 .250 Site: Northridge Date: Jan 20, 2	Ast SA SE 17 0 1 0 3 5 0 2 2 0 0 0 0 0 1 1 1 0 3 2 2 0 0 0 0 0 1 1 1 8 0 3 0 2 2 38 8 18 Tr , CA (The Mate outlier, Don Oro	0 2 1 2 0 3 0 0 0 0 2 7 7 0 0 0 8 1 1 1 5 5 25 DTAL TEA	BS BA B 0 1 1 2 0 5 1 1 1 0 4 1 5 0 0 0 0 1 1 5 0 0 0 0 1 0 1 3 20 M BLOCK	0 1 0.5 0 0 14.0 1 0 19.5 0 0 6.5 0 0 6.0 0 0 8.5 0 0 0.0 0 0 0.0 0 0 1.5 0 0 5.5	# BYU 1	3-120 69% S S S S S S S S S S S S S S S S S S	4 3 17 14 15 5 0 0 0 0 0 5 8	E TA 1 7 2 7 5 34 11 39 6 26 2 12 0 0 0 0 0 0 0 0 0 0 0 0 27 125 Site: Pro Date: Jar	.429 .143 .353 .077 .346 .250 .000 .000 .000 .248 vo, Utah .27, 20	0 47 2 0 0 1 1 0 0 0 2 53	0 1 2 1 1 0 0 0 0 0 0 0 0 0 0 0 0 0 0 0	RE RE RE	0 5 7 4 1 3 7 1 0 1 3 32 sL TEA	BS I 0 0 0 0 0 1 0 0 0 0 0 0 0 0 1 1 MM BL	3 1 3 1 3 1 3 1 3 1 3 1 3 1 3 1 3 1 3 1	0 0 0 0 0 0 0 0 0 0 0 0 0 0 0 0 0 0 0	5.0 6.0 20.5 17.5 18.5 8.0 0.0 0.0 0.0 0.5 1.5 0.0 0.7 0.5 0.7 0.5

BYU VOLLEYBALL 2017 STATS

Volleyball Box Score The Automated ScoreBook #7 UC Irvine vs #3 BYU (Jan 28, 2017 at Provo, Utah)

Volleyball Box Score The Automated ScoreBook #2 UCLA vs #4 BYU (Feb 03, 2017 at Provo, Utah)

		-	Attack S K E TA Pct Ast					Ser	ve			E	Block		- 1	
#	UC Irvine	s	K	E	TA	Pct	Ast	SA	SE	RE	Dig	BS	BA	BE	ВН	Pts
3	Tamir Hershko	3	7	3	18	.222	0	0	4	1	5	0	2	1	0	8.0
5	Michael Saeta	3	4	0	6	.667	26	1	4	0	2	0	1	0	0	5.5
13	Scott Stadick	3	2	2 1 4 .25				0	2	0	0	1	1	0	0	3.5
15	Matthew Younggren	3	4	2	7	.286	0	0	1	0	1	0	4	0	0	6.0
16	Karl Apfelbach	1	0	0	1	.000	0	0	1	2	1	0	0	0	0	0.0
20	Thomas Hodges	3	8	5	21	.143	0	0	3	0	1	0	0	0	0	8.0
1	Andrew Benz	1	1	0	1	1.000	0	0	0	0	0	0	0	0	0	1.0
2	Dante Chakravorti	2	0	0	0	.000	2	0	0	0	0	0	0	0	0	0.0
7	Aaron Koubi	3	5	6	13	077	0	0	2	1	0	0	2	0	0	6.0
10	Reid Dominguez	1	1	1	3	.000	0	0	0	0	0	0	0	0	0	1.0
11	David Parker	2	0	0	0	.000	0	0	0	0	0	0	0	0	0	0.0
12	Dillon Hoffman	3	0	0	0	.000	2	0	0	1	9	0	0	0	0	0.0
	Totals	3	32	18	74	.189	31	1	17	5	19	1	10	1	0	39.0

#	UC Ir	vine			S	K	E	TA	Pct	Ast	SA	SE	RE	Dig	BS	BA	BE	ВН	Pts
3	Tamir I	Hershk	0		3	7	3	18	.222	0	0	4	1	5	0	2	1	0	8.0
5	Michae	I Saeta			3	4	0	6	.667	26	1	4	0	2	0	1	0	0	5.5
13	Scott S	tadick			3	2	1	4	.250	1	0	2	0	0	1	1	0	0	3.5
15	Matthe				3	4	2	7	.286	0	0	1	0	1	0	4	0	0	6.0
16	Karl Ap	felbach	า		1	0	0	1	.000	0	0	1	2	1	0	0	0	0	0.0
20	Thoma	s Hodg	es		3	8	5	21	.143	0	0	3	0	1	0	0	0	0	8.0
1	Andrev	v Benz			1	1	0	1	1.000	0	0	0	0	0	0	0	0	0	1.0
2	Dante	Chakra	vorti		2	0	0	0	.000	2	0	0	0	0	0	0	0	0	0.0
7	Aaron I	Koubi			5	6	13	077	0	0	2	1	0	0	2	0	0	6.0	
10	Reid D	omingu	ıez		1	1	1	3	.000	0	0	0	0	0	0	0	0	0	1.0
11	David I	Parker			2	0	0	0	.000	0	0	0	0	0	0	0	0	0	0.0
12	Dillon I	Hoffma	n		3	0	0	0	.000	2	0	0	1	9	0	0	0	0	0.0
	Totals				3	32	18	74	.189	31	1	17	5	19	1	10	1	0	39.0
т	eam At	tack B	y Set									Т	ОТА	L TEA	АМ В	SLOC	KS:	6.0	
S	et K	E TA	Pct	Sideout	Po	<u>:t</u>													
	19	4 16	.312	15-24	6	SET	SCO	RES		1	2				Rec				
	2 8	7 23	.043	15-25	60%	6	UC I	rvine	(0)		21	18				1-2 1			
	3 15	7 35	.229	19-27	70%	6	BYU	(3)			25	25	28	7	-2, 2	2-1 [4PSI	F	
				40.70	640														

		TC	DTAL	TEAM BLOCKS: 6.0
SET SCORES UC Irvine (0) BYU (3)	21	18 25		Team Records: 7-3, 4-2 MPSF 7-2, 2-1 MPSF

				Att	tack			Sei	ve			E	Block	۲		
#	BYU	S	K	Е	TA	Pct	Ast	SA	SE	RE	Dig	BS	BA	BE	ВН	Pts
1	Price Jarman	3	5	0	8	.625	0	2	3	0	1	0	2	0	0	8.0
4	Leo Durkin	3	0	1	2	500	32	0	2	0	5	0	2	0	0	1.0
10	Jake Langlois	3	12	2	20	.500	0	3	4	0	2	0	4	0	1	17.0
13	Ben Patch	3	12	3	22	.409	0	0	2	0	4	0	1	0	0	12.5
15	Brenden Sander	3	6	5	13	.077	1	0	2	0	1	0	2	0	0	7.0
17	Joseph Grosh	3	1	3	5	400	0	0	3	0	0	0	3	0	0	2.5
5	Kiril Meretev	1	0	0	0	.000	0	0	0	0	0	0	0	0	0	0.0
16	Tim Dobbert	3	1	0	1	1.000	0	0	0	0	0	0	0	0	0	1.0
19	Miki Jauhiainen	2	1	0	1	1.000	0	0	1	0	0	0	3	0	0	2.5
22	Mitchel Worthington	3	0	0	0	.000	1	0	0	1	2	0	0	0	0	0.0
	Totals	3	38	14	72	.333	34	5	17	1	15	0	17	0	1	51.5

	Tear	m Atl	tack B	y Set		
	Set	K	E TA	Pct	Sideout	Pct
Ī	1	12	6 24	.250	16-22	72%
	2	12	3 19	.474	15-18	83%
	3	14	5 29	.310	20-27	74%
					51-67	76%

Site: Provo, Utah (Smith Fieldhouse)
Date: Jan 28, 2017 Attend: 2636 Time: 1h 31m
Referees: Maile Jewkes, Mike Farrish, Alvssa Kekauoha

TOTAL TEAM BLOCKS: 8.5

1 2 3 Total 3 2 20 25 1 1 6 8 Lead change

		- 1		At	tack	- 1		Sei	rve			E	Block			
#	UCLA	s	K	E	TA	Pct	Ast	SA	SE	RE	Dig	BS	BA	BE	ВН	Pts
4	Oliver Martin	5	12	3	21	.429	1	0	2	0	2	0	4	0	0	14.0
9	JT Hatch	5	12	2	25	.400	2	0	2	0	10	0	2	1	0	13.0
12	Dylan Missry	5	13	1	25	.480	0	0	6	0	10	0	3	0	0	14.5
13	Micah Ma'a	5	5	6	23	043	32	6	4	0	8	2	3	0	0	14.5
16	Daenan Gyimah	5	12	4	24	.333	0	0	3	0	1	0	6	0	0	15.0
22	Hagen Smith	5	12	4	23	.348	26	0	0	1	9	0	3	1	0	13.5
1	Jackson Bantle	5	0	0	0	.000	2	0	0	3	8	0	0	0	0	0.0
2	Davis Gillett	4	0	0	0	.000	0	0	0	0	0	0	0	0	0	0.0
3	Michael Fisher	3	0	0	0	.000	0	0	1	0	1	0	0	0	0	0.0
17	Christian Hessenauer	1	0	0	0	.000	0	0	0	0	0	0	0	0	0	0.0
	Totals	5	66	20	141	.326	63	6	18	4	49	2	21	2	0	84.5

Tear	n Ati	tack B	y Set					TC	DTAL	TE/	АМ В	LOCKS: 12.5
Set	K	E TA	Pct	Sideout	Pct							
1	13	7 31	.194	17-27	62%	SET SCORES	1	2	3	4	5	Team Records:
2	17	2 41	.366	17-25	68%	UCLA (2)						9-2, 6-1 MPSF
3	15	0 19	.789	13-13	100%	BYU (3)	28	25	13	22	18	8-2, 3-1 MPSF
4	11	6 28	.179	18-23	78%							
5	10	5 22	.227	12-17	70%							
				77-105	73%							

				At	tack			Sei	rve			E	Block	k		
#	BYU	s	K	E	TA	Pct	Ast	SA	SE	RE	Dig	BS	BA	BE	ВН	Pts
1	Price Jarman	5	4	0	12	.333	1	0	2	0	3	1	3	2	0	6.5
4	Leo Durkin	5	1	2	5	200	48	1	1	0	7	1	0	0	0	3.0
10	Jake Langlois	5	13	7	35	.171	1	1	4	0	6	0	1	0	0	14.5
13	Ben Patch	5	28	9	45	.422	0	0	3	1	11	0	3	0	0	29.5
15	Brenden Sander	5	12	6	35	.171	1	2	1	1	4	0	1	0	0	14.5
17	Joseph Grosh	4	2	1	5	.200	0	0	4	0	1	0	1	0	0	2.5
3	Wil Stanley	2	0	0	0	.000	4	0	1	0	0	0	0	0	0	0.0
5	Kiril Meretev	3	2	0	3	.667	0	0	0	1	3	0	0	0	0	2.0
8	Erik Sikes	5	0	0	0	.000	2	0	0	3	11	0	0	0	0	0.0
16	Tim Dobbert	3	0	0	0	.000	0	0	0	0	0	0	0	0	0	0.0
19	Miki Jauhiainen	4	1	0	2	.500	0	0	2	0	1	0	1	0	0	1.5
	Totals	5	63	25	142	.268	57	4	18	6	47	2	10	2	0	74.0

Tear	m Att	ack B	y Set		
Set	K	E TA	Pct	Sideout	Pct
1	13	7 32	.188	18-27	66%
2	18	3 38	.395	17-23	73%
3	9	4 22	.227	13-25	51%
4	12	8 30	.133	17-24	70%
5	11	3 20	.400	13-17	76%
				78-116	67%

Site: Provo, Utah (Smith Fieldhouse) Date: Feb 03, 2017 Attend: 4047 Time: 2h 32m Referees: Daphne Nelson, Mike Farrish, Holly Taylor

TOTAL TEAM BLOCKS: 7.0

11 10 3 3 Tie scores Lead change

Volleyball Box Score The Automated ScoreBook #2 UCLA vs #4 BYU (Feb 04, 2017 at Provo, Utah)

			Attack			Serve			E	Block	k					
#	UCLA	s	K	E	TA	Pct	Ast	SA	SE	RE	Dig	BS	ВА	BE	ВН	Pts
4	Oliver Martin	1	0	0	2	.000	0	0	0	0	0	0	0	1	0	0.0
9	JT Hatch	3	8	3	18	.278	0	0	1	0	4	0	0	0	0	8.0
12	Dylan Missry	1	1	3	6	333	0	0	1	1	1	0	0	0	0	1.0
13	Micah Ma'a	3	2	5	11	273	19	2	3	0	5	0	0	0	0	4.0
16	Daenan Gyimah	3	5	3	12	.167	0	0	5	0	2	0	0	0	0	5.0
22	Hagen Smith	3	10	3	16	.438	15	0	1	0	3	0	1	0	0	10.5
1	Jackson Bantle	3	0	0	0	.000	2	0	0	1	5	0	0	0	0	0.0
2	Davis Gillett	2	0	0	0	.000	0	0	0	0	0	0	0	0	0	0.0
3	Michael Fisher	3	7	2	13	.385	1	0	3	1	3	0	0	1	0	7.0
17	Christian Hessenauer	2	0	0	0	.000	0	0	0	0	0	0	0	1	0	0.0
19	Eric Sprague	3	5	2	8	.375	0	0	1	0	1	0	1	0	0	5.5
	Totals	3	38	21	86	.198	37	2	15	3	24	0	2	3	0	41.0

Tear	n At	tack B	y Set					Т	OTAL	TEAM BLOCKS: 1.0
Set	K	E TA	Pct	Sideout	Pct					
1	5	9 25	160	12-25	47%	SET SCORES	1	2	3	Team Records:
2	16	5 30	.367	16-24	66%	UCLA (0)	13	23	29	9-3, 6-2 MPSF
3	17	7 31	.323	23-31	74%	BYU (3)	25	25	31	9-2, 4-1 MPSF
				51-80	63%					

		- 1		Att	tack			Sei	rve			E	Block	۱ ا	- 1	
#	BYU	s	K	E	TA	Pct	Ast	SA	SE	RE	Dig	BS	ВА	BE	вн	Pts
1	Price Jarman	3	8	0	10	.800	0	0	0	0	2	0	3	0	0	9.5
4	Leo Durkin	3	0	0	2	.000	28	0	2	0	0	0	2	0	0	1.0
10	Jake Langlois	3	11	1	18	.556	1	2	2	1	5	0	2	0	0	14.0
13	Ben Patch	3	13	2	24	.458	0	0	5	0	4	0	0	1	0	13.0
15	Brenden Sander	3	2	3	15	067	0	1	3	1	2	0	2	1	0	4.0
17	Joseph Grosh	3	5	1	7	.571	0	0	3	0	2	1	2	0	0	7.0
3	Wil Stanley	1	0	0	0	.000	10	0	1	0	0	0	0	0	0	0.0
5	Kiril Meretev	1	3	1	5	.400	0	0	1	0	0	0	0	0	0	3.0
8	Erik Sikes	3	0	0	0	.000	0	0	0	0	3	0	0	0	0	0.0
16	Tim Dobbert	3	0	0	0	.000	0	0	0	0	0	0	0	0	0	0.0
19	Miki Jauhiainen	2	0	0	0	.000	0	0	0	0	0	0	0	0	0	0.0
	Totals	3	42	8	81	.420	39	3	17	2	18	1	11	2	0	51.5

Set	K	E TA	Pct	Sideout	Pct	
1	11	2 20	.450	12-13	92%	
2	12	2 24	.417	17-24	70%	
3	19	4 37	.405	23-29	79%	
				52-66	78%	

Team Attack By Set

Site: Provo, Utah (Smith Fieldhouse) Date: Feb 04, 2017 Attend: 4582 Time: 1h 35m Referees: Les Calles, Maile Jewkes, Amy Swenson

TOTAL TEAM BLOCKS: 6.5

 1
 2
 3
 Total

 Tie scores
 0
 2
 7
 9

 Lead change
 0
 0
 3
 3

Volleyball Box Score The Automated ScoreBook #3 BYU vs USC (Feb 10, 2017 at USC)

				Att	tack		Pct Ast SA SE RI				E	Bloc	k			
#	BYU	s	K	E	TA	Pct	Ast	SA	SE	RE	Dig	BS	BA	BE	вн	Pts
1	Price Jarman	3	6	3	15	.200	1	0	1	0	2	0	5	1	0	8.5
4	Leo Durkin	3	1	1	2	.000	33	0	1	0	5	0	2	0	0	2.0
10	Jake Langlois	3	12	3	27	.333	1	2	1	0	4	0	2	0	0	15.0
15	Brenden Sander	2	7	1	10	.600	0	0	2	0	1	0	0	0	0	7.0
16	Tim Dobbert	3	11	1	20	.500	1	0	0	0	6	0	4	0	0	13.0
17	Joseph Grosh	3	3	2	7	.143	2	1	2	0	2	0	4	0	0	6.0
3	Wil Stanley	2	1	0	1	1.000	2	0	1	0	0	0	0	0	0	1.0
5	Kiril Meretev	2	4	1	8	.375	0	1	0	1	4	0	1	1	0	5.5
8	Erik Sikes	3	0	0	0	.000	1	0	0	0	12	0	0	0	0	0.0
9	Andrew Lincoln	1	0	0	0	.000	1	0	0	0	0	0	0	0	0	0.0
14	Storm Fa'agata	1	0	0	0	.000	0	0	0	0	0	0	0	0	0	0.0
19	Miki Jauhiainen	2	0	1	1	-1.000	0	0	0	0	0	0	0	0	0	0.0
22	Mitchel Worthington	1	0	0	0	.000	0	0	0	0	0	0	0	0	0	0.0
	Totals	3	45	13	91	.352	42	4	8	1	36	0	18	2	0	58.0

Tear	n At	tac	k B	y Set					TC	TAL	TEAM BLOCKS: 9.0
Set	K	Е	TA	Pct	Sideout	Pct					
1	19	3	38	.421	17-25	68%	SET SCORES	1	2	3	Team Records:
2	14	4	26	.385	15-18	83%	BYU (3)	27	25	25	10-2, 5-1 MPSF
3	12	6	27	.222	12-16	75%	USC (0)	25	17	16	3-9, 2-7 MPSF
					44-59	74%					

		- 1		Att	tack			Sei	ve			В	lock	۱ ا	- 1	
#	USC	s	K	Е	TA	Pct	Ast	SA	SE	RE	Dig	BS	ВА	BE	ВН	Pts
7	Gert Lisha	3	0	0	0	.000	28	0	2	0	4	0	2	0	0	1.0
10	Woody Cook	3	6	6	18	.000	1	0	1	2	4	0	1	0	0	6.5
22	Lucas Lossone	3	4	4	13	.000	0	0	1	0	7	0	1	0	0	4.5
23	Andy Benesh	3	3	1	11	.182	0	0	2	0	0	0	3	1	1	4.5
24	Ryan Moss	3	7	2	12	.417	0	0	0	0	0	0	1	1	0	7.5
25	Lucas Yoder	3	15	5	34	.294	1	0	0	1	2	0	0	0	0	15.0
5	Matt Douglas	3	0	0	0	.000	0	0	0	0	10	0	0	0	0	0.0
6	Vinnie Rios	1	0	0	0	.000	0	0	0	0	0	0	0	0	0	0.0
11	Matt Faraimo	1	0	0	0	.000	4	0	0	0	0	0	0	1	0	0.0
14	Christopher Orenic	2	0	1	2	500	0	1	1	0	0	0	0	0	0	1.0
17	Aaron Strange	2	1	1	5	.000	0	0	0	0	0	0	0	0	0	1.0
	Team									1						
	Totals	3	36	20	95	.168	34	1	7	4	27	0	8	3	1	41.0

rear	n Att	аск в	y Set		
Set	K	E TA	Pct	Sideout	Pct
1	19	6 39	.333	17-27	62%
2	9	6 31	.097	14-24	58%
3	8	8 25	.000	12-25	47%
				43-76	56%

TOTAL TEAM BLOCKS: 4.0 Site: USC (Galen Center) Date: Feb 10, 2017 Attend: 700 Time: 1:30 Referees: Robert Okamura, Torand Cheltenham

<u>1</u> 5 5 **2** 7 2 Tie scores Lead change

BYU VOLLEYBALL

Volleyball Box Score The Automated ScoreBook UC San Diego vs #3 BYU (Feb 17, 2017 at Provo, Utah)

		- 1		Att	ack			Sei	rve			В	Block	:		
#	UC San Diego	s	K	E	TA	Pct	Ast	SA	SE	RE	Dig	BS	BA	BE	ВН	Pts
2	Ian Colbert	3	8	2	18	.333	3	0	1	3	4	0	2	2	1	9.0
9	Devin Pontigon	3	6	4	15	.133	2	0	2	1	4	1	1	2	0	7.5
13	Bryan Zhu	3	3	0	5	.600	0	2	3	0	1	0	3	0	0	6.5
19	Shayne Beamer	3	4	2	7	.286	0	0	0	0	0	1	2	0	0	6.0
22	Tanner Syftestad	3	13	4	27	.333	1	2	1	0	4	0	2	0	0	16.0
25	Milosh Stojcic	3	1	0	1	1.000	29	0	0	0	4	0	0	0	0	1.0
1	Ryan Lew	3	0	0	0	.000	1	0	0	2	7	0	0	0	0	0.0
7	Calvin Manchenko	1	0	0	0	.000	0	0	1	0	0	0	0	0	0	0.0
8	Josh Schmidt	2	1	0	1	1.000	0	0	1	0	0	0	1	0	0	1.5
16	Luke McDonald	3	0	0	0	.000	0	0	1	0	0	0	0	0	0	0.0
18	Drew Sloane	1	0	0	0	.000	0	0	0	0	0	0	0	0	0	0.0
	Totals	3	36	12	74	.324	36	4	10	6	24	2	11	4	1	47.5

Team	At	tack	By	Set	

Set	K	E TA	Pct	Sideout	Pct					
1	13	3 29	.345	15-25	60%	SET SCORES	1	2	3	Team Records:
2	13	2 20	.550	18-25	72%	UC San Diego (0)	21	24	23	5-8, 2-7 MPSF
3	10	7 25	.120	15-25	60%	BYU (3)	25	26	25	11-2, 6-1 MPSI
				48-75	63%					

				Att	tack			Sei	rve			E	Block	(
#	BYU	s	K	E	TA	Pct	Ast	SA	SE	RE	Dig	BS	BA	BE	вн	Pts
1	Price Jarman	3	5	0	9	.556	0	0	0	0	1	0	1	1	0	5.5
4	Leo Durkin	3	3	1	5	.400	33	0	1	0	2	0	2	0	0	4.0
10	Jake Langlois	3	17	5	34	.353	1	2	2	0	2	0	2	0	0	20.0
14	Storm Fa'agata	3	10	2	17	.471	2	2	3	2	5	0	2	0	0	13.0
16	Tim Dobbert	2	8	5	17	.176	0	0	4	0	3	0	0	0	0	8.0
19	Miki Jauhiainen	3	2	0	5	.400	1	1	1	0	1	0	4	2	0	5.0
3	Wil Stanley	3	0	0	1	.000	3	1	2	0	0	0	0	0	0	1.0
6	Zach Eschenberg	1	1	1	4	.000	0	0	1	0	2	0	1	0	0	1.5
9	Andrew Lincoln	1	0	0	0	.000	0	0	0	0	0	0	0	0	0	0.0
22	Mitchel Worthington	3	0	0	0	.000	3	0	0	2	4	0	0	0	0	0.0
	Totals	3	46	14	92	.348	43	6	14	4	20	0	12	3	0	58.0

Team Attack By Set

1	17	4 34	.382	15-21	71%	
2	17	4 29	.448	19-25	75%	
3	12	6 29	.207	15-23	65%	
				49-69	71%	

TOTAL TEAM BLOCKS: 6.0

TOTAL TEAM BLOCKS: 7.5

Site: Provo, Utah (Smith Fieldhouse) Date: Feb 17, 2017 Attend: 3878 Time: 1h 39m Referees: Mike Farrish, Daphne Nelson, Alyssa Kekauoha

 1
 2
 3
 Total

 Tie scores
 3
 16
 0
 19

 Lead change
 1
 6
 0
 7

Volleyball Box Score The Automated ScoreBook #3 BYU vs #8 Stanford (Feb 23, 2017 at Stanford, Calif.)

				Att	tack			Sei	rve			E	Block	k			
#	BYU	s	K	E	TA	Pct	Ast	SA	SE	RE	Dig	BS	ВА	BE	ВН	Pts	
1	Price Jarman	3	4	0	10	.400	0	0	0	0	5	0	5	1	0	6.5	
4	Leo Durkin	3	0	2	2	-1.000	32	1	1	0	3	0	2	0	0	2.0	
10	Jake Langlois	3	14	2	32	.375	0	1	3	1	5	0	0	0	0	15.0	
15	Brenden Sander	3	10	3	16	.438	3	0	4	2	4	0	3	0	0	11.5	
16	Tim Dobbert	3	9	2	23	.304	0	1	4	0	8	0	4	0	0	12.0	
17	Joseph Grosh	3	5	0	10	.500	1	1	4	0	0	0	3	0	0	7.5	
3	Wil Stanley	2	0	0	0	.000	1	1	0	0	0	0	0	0	0	1.0	
8	Erik Sikes	3	0	0	0	.000	3	0	0	0	8	0	0	0	0	0.0	
9	Andrew Lincoln	1	0	0	0	.000	0	0	1	0	0	0	0	0	0	0.0	
	Totals	3	42	9	93	355	40	5	17	3	33	0	17	1	0	55.5	

Team Attack By Set

Tear	n At	tack B	y Set					TC	DTAL	TEAM BLOCKS: 8.5
Set	K	E TA	Pct	Sideout	Pct					
1	12	3 33	.273	16-22	72%	SET SCORES	1	2	3	Team Records:
2	16	4 32	.375	14-20	69%	BYU (3)	25	25	25	13-2, 7-1 MPSF
3	14	2 28	.429	16-22	72%	Stanford (0)	21	20	21	9-6, 6-4 MPSF
				46-64	71%					

				Att	tack			Se	rve			E	Block	k		
#	Stanford	s	K	E	TA	Pct	Ast	SA	SE	RE	Dig	BS	BA	BE	ВН	Pts
3	Bischoff, Paul	3	2	0	4	.500	18	0	0	0	2	0	2	0	2	3.0
4	Beatty, Eric	3	8	3	23	.217	0	0	2	0	8	0	0	0	0	8.0
5	Vega, Gabriel	3	10	4	23	.261	1	0	2	3	7	0	2	0	0	11.0
9	Moye, Stephen	3	2	0	6	.333	0	1	1	0	0	0	0	1	0	3.0
12	Ewert, Jordan	3	6	8	28	071	1	1	2	1	3	0	1	0	0	7.5
13	Rakestraw, Kevin	3	5	1	8	.500	1	1	0	0	0	0	4	0	0	8.0
1	Dagostino, Kyle	3	0	1	1	-1.000	8	0	1	0	3	0	0	0	0	0.0
6	Dervay, Russell	2	0	0	0	.000	0	0	1	0	0	0	0	0	0	0.0
10	Enriques, Evan	3	0	0	0	.000	2	0	0	1	12	0	0	0	0	0.0
21	McCall, Colin	3	0	0	0	.000	0	0	0	0	1	0	0	0	0	0.0
	Totals	3	33	17	03	172	31	3	a	5	36	0	a	1	2	40.5

Team Attack By Set

Set	K	E TA	Pct	Sideout	Pct
1	9	9 33	.000	15-24	62%
2	11	3 29	.276	14-25	56%
3	13	5 31	.258	15-24	62%
				44-73	60%

TOTAL TEAM BLOCKS: 4.5

Site: Stanford, Calif. (Maples Pavilion) Date: Feb 23, 2017 Attend: 550 Time: 1:28 Referees: Brian Brink, Eric Asami

 1
 2
 3
 Total

 Tie scores
 4
 8
 9
 21

 Lead change
 2
 3
 2
 7

Volleyball Box Score The Automated ScoreBook UC San Diego vs #3 BYU (Feb 18, 2017 at Provo, Utah)

			Attack					Ser	ve			E	Block	k		
#	UC San Diego	s	K	E	TA	Pct	Ast	SA	SE	RE	Dig	BS	BA	BE	вн	Pts
2	Ian Colbert	З	8	3	20	.250	1	0	3	0	4	0	1	0	0	8.5
9	Devin Pontigon	3	3	2	6	.167	1	0	2	3	1	0	1	1	0	3.5
18	Drew Sloane	1	0	0	0	.000	0	0	0	0	0	0	0	0	0	0.0
19	Shayne Beamer	3	8	1	12	.583	0	0	2	0	2	1	6	1	0	12.0
22	Tanner Syftestad	3	13	6	32	.219	0	0	5	0	4	0	3	1	0	14.5
25	Milosh Stojcic	3	0	0	1	.000	29	0	1	0	2	0	0	0	1	0.0
1	Ryan Lew	3	0	0	0	.000	0	0	0	1	4	0	0	0	0	0.0
7	Calvin Manchenko	2	0	0	0	.000	0	0	1	0	0	0	0	0	0	0.0
8	Josh Schmidt	2	0	0	0	.000	0	0	0	0	0	0	0	0	0	0.0
13	Bryan Zhu	2	2	1	6	.167	0	0	0	0	1	0	0	1	0	2.0
15	Xander Jimenez	1	1	1	3	.000	0	0	2	0	0	0	1	1	0	1.5
16	Luke McDonald	3	0	0	0	.000	0	1	1	0	0	0	0	0	0	1.0
24	Connor Walbrecht	1	0	0	0	.000	3	0	1	0	0	1	0	0	0	1.0
	Totals	3	35	14	80	.262	34	1	18	4	18	2	12	5	1	44.0

Team Attack By Set

Set	K	E IA	Pct	Sideout	Pct	
1	10	5 24	.208	17-27	62%	SET SCORES
2	12	4 29	.276	15-24	62%	UC San Diego (0)
3	13	5 27	.296	16-25	63%	BYU (3)
				48-76	63%	

TOTAL TEAM BLOCKS: 8.0

1 2 3 Team Records: 25 21 22 5-9, 2-7 MPSF 27 25 25 12-2, 6-1 MPSF

		- 1		Att	tack	- 1	Serve Ast SA SE R					E	Block	k		
#	BYU	s	K	E	TA	Pct	Ast	SA	SE	RE	Dig	BS	ВА	BE	вн	Pts
3	Wil Stanley	2	0	0	1	.000	27	1	3	0	4	0	0	0	0	1.0
10	Jake Langlois	3	13	4	27	.333	0	0	5	1	2	0	1	2	0	13.5
14	Storm Fa'agata	3	6	4	18	.111	0	0	3	0	6	0	2	1	0	7.0
16	Tim Dobbert	2	10	4	18	.333	0	1	2	0	1	0	3	0	0	12.5
17	Joseph Grosh	3	3	2	7	.143	0	1	0	0	0	0	3	0	0	5.5
19	Miki Jauhiainen	3	4	0	7	.571	1	1	0	0	0	0	3	0	0	6.5
4	Leo Durkin	1	0	0	0	.000	9	0	0	0	1	0	1	0	0	0.5
6	Zach Eschenberg	1	2	0	4	.500	0	0	0	0	2	0	0	0	0	2.0
8	Erik Sikes	2	0	0	0	.000	1	0	0	0	5	0	0	0	0	0.0
9	Andrew Lincoln	1	1	1	3	.000	0	0	0	0	0	0	0	0	0	1.0
21	Christian Rupert	1	0	0	0	.000	0	0	0	0	1	0	0	0	0	0.0
22	Mitchel Worthington	2	0	0	0	.000	1	0	0	0	1	0	0	0	0	0.0
24	Tanner Skabelund	1	1	1	2	.000	0	0	2	0	0	0	0	0	0	1.0
	Totals	3	40	16	87	.276	39	4	15	1	23	0	13	3	0	50.5

Team Attack By Set

Pct	Sideout	Pct	E TA	K	Set
68%	17-25	.200	8 35	15	1
72%	16-22	.407	3 27	14	2
72%	16-22	.240	5 25	11	3
710/	40.60				

TOTAL TEAM BLOCKS: 6.5

Site: Provo, Utah (Smith Fieldhouse)
Date: Feb 18, 2017 Attend: 3707 Time: 1h 41m
Referees: Maile Jewkes, Mike Farrish, Amy Swenson

 1
 2
 3
 Total

 Tie scores
 12
 8
 3
 23

 Lead change
 3
 2
 1
 6

Volleyball Box Score The Automated ScoreBook #3 BYU vs #8 Stanford (Feb 24, 2017 at Stanford, Calif.)

				At	tack		Serve					E	Block	k		
#	BYU	s	K	E	TA	Pct	Ast	SA	SE	RE	Dig	BS	ВА	BE	ВН	Pts
1	Price Jarman	4	10	0	17	.588	0	0	0	0	2	0	8	0	0	14.0
4	Leo Durkin	4	0	1	2	500	45	0	2	0	5	0	4	0	0	2.0
5	Kiril Meretev	2	6	5	13	.077	0	0	1	0	1	0	0	0	0	6.0
10	Jake Langlois	4	14	5	38	.237	2	2	3	2	12	0	8	0	0	20.0
16	Tim Dobbert	4	8	5	31	.097	0	1	3	0	6	0	7	0	0	12.5
17	Joseph Grosh	4	6	1	10	.500	0	0	0	0	0	0	7	0	0	9.5
3	Wil Stanley	4	2	0	2	1.000	1	2	0	0	0	0	1	0	0	4.5
8	Erik Sikes	4	0	0	0	.000	1	0	0	0	15	0	0	0	0	0.0
9	Andrew Lincoln	1	0	0	0	.000	0	0	0	0	0	0	0	0	0	0.0
14	Storm Fa'agata	3	6	3	20	.150	0	0	3	1	1	0	2	0	0	7.0
15	Brenden Sander	1	3	3	10	.000	0	0	1	0	1	0	0	0	0	3.0
19	Miki Jauhiainen	3	0	0	0	.000	0	1	2	0	0	0	0	0	0	1.0
22	Mitchel Worthington	1	0	0	0	.000	0	0	0	0	0	0	0	0	0	0.0
	Totals	4	55	23	143	.224	49	6	15	3	43	0	37	0	0	79.5

TOTAL TEAM BLOCKS: 18.5 Team Attack By Set 1 2 3 4 Team Records: SET SCORES BYU (3) Stanford (1) 25 23 25 26 14-2, 8-1 MPSF 19 25 23 24 9-7, 6-5 MPSF

		- 1		At	tack			Sei	rve			E	Block	.		
#	Stanford	s	K	E	TA	Pct	Ast	SA	SE	RE	Dig	BS	ВА	BE	вн	Pts
3	Bischoff, Paul	4	4	0	7	.571	35	0	0	0	10	0	6	0	0	7.0
4	Beatty, Eric	2	4	4	9	.000	0	0	1	0	4	0	1	0	0	4.5
5	Vega, Gabriel	4	14	8	34	.176	0	0	2	1	7	0	1	0	0	14.5
9	Moye, Stephen	4	3	0	10	.300	1	0	0	0	1	0	6	0	0	6.0
12	Ewert, Jordan	4	10	9	34	.029	0	0	1	3	8	0	2	0	0	11.0
13	Rakestraw, Kevin	4	8	4	18	.222	1	2	0	0	4	0	5	1	0	12.5
1	Dagostino, Kyle	4	0	0	0	.000	7	0	0	0	3	0	0	0	0	0.0
6	Dervay, Russell	1	0	0	0	.000	0	1	1	0	0	0	0	0	0	1.0
10	Enriques, Evan	4	0	0	0	.000	2	0	0	2	13	0	0	0	0	0.0
18	Jones, Clay	3	7	3	21	.190	1	0	2	0	4	0	1	0	0	7.5
21	McCall, Colin	4	0	0	0	.000	0	0	1	0	0	0	0	0	0	0.0
	Totals	4	50	28	133	.165	47	3	8	6	54	0	22	1	0	64.0

Team Attack By Set

K	E TA	Pct	Sideout	Pct
10	6 27	.148	15-24	62%
15	8 32	.219	15-24	62%
14	7 34	.206	15-24	62%
11	7 40	.100	15-26	57%
			60-98	61%
	10 15 14	10 6 27 15 8 32 14 7 34	10 6 27 .148 15 8 32 .219 14 7 34 .206	K E TA Pct Sideout 10 6 27 .148 15-24 15 8 32 .219 15-24 14 7 34 .206 15-24 11 7 40 .100 15-26 60-98

TOTAL TEAM BLOCKS: 11.0

Site: Stanford, Calif. (Burnham Pavilion) Date: Feb 24, 2017 Attend: 1339 Time: 2:10 Referees: Ray Mink, Brian Brink

Tie scores 3 5 1 16 25 Lead change 0 2 0 6 8

BYU VOLLEYBALL

Volleyball Box Score The Automated ScoreBook Cal Baptist vs #3 BYU (Mar 03, 2017 at Provo, Utah)

Volleyball Box Score The Automated ScoreBook #3 BYU vs #9 Pepperdine (Mar 10, 2017 at Malibu, Calif.)

				Att	ack			Serve st SA SE				В	loci			
#	Cal Baptist	s	K	E	TA	Pct	Ast	SA	SE	RE	Dig	BS	ВА	BE	вн	Pts
3	Rohit Paul	4	4	3	13	.077	2	0	4	1	3	0	1	0	0	4.5
7	Cody Jackson	4	4	1	6	.500	32	0	7	0	5	0	4	0	0	6.0
8	Caleb Miller	4	3	2	8	.125	0	0	2	0	1	0	2	0	0	4.0
20	Enrique Garcia	4	15	6	32	.281	2	1	3	0	2	0	1	0	0	16.5
22	Philip Schick	4	5	0	8	.625	0	0	2	0	0	0	6	1	0	8.0
70	Kevin Vaz	4	8	6	27	.074	1	3	3	4	4	0	5	1	0	13.5
2	Robert Hadobas	1	0	0	0	.000	0	0	0	0	0	0	0	0	0	0.0
6	Emmett Enriques	2	0	0	0	.000	0	0	0	3	2	0	0	0	0	0.0
10	Luis Palos	2	0	0	0	.000	0	1	1	0	1	0	0	0	0	1.0
14	Jackson Burge	3	0	0	0	.000	1	0	0	3	5	0	0	0	0	0.0
15	Jacob Tarabetz	1	0	0	0	.000	0	0	0	0	0	0	0	0	0	0.0
	Totals	4	39	18	94	.223	38	5	22	11	23	0	19	2	0	53.5

				At	tack			Sei	rve			E	Block	(
¥	BYU	s	K	E	TA	Pct	Ast	SA	SE	RE	Dig	BS	BA	BE	ВН	Pts
Į.	Price Jarman	3	4	2	10	.200	0	2	0	0	3	2	3	0	0	9.5
1	Leo Durkin	3	0	0	1	.000	41	0	0	0	9	0	2	0	0	1.0
.0	Jake Langlois	3	15	3	27	.444	0	0	2	2	5	0	3	0	0	16.5
15	Brenden Sander	3	14	3	30	.367	2	4	5	2	4	1	0	0	0	19.0
16	Tim Dobbert	3	14	3	28	.393	2	1	2	0	8	0	1	1	0	15.5
.7	Joseph Grosh	2	1	1	3	.000	0	0	0	0	0	0	1	0	0	1.5
3	Wil Stanley	3	0	0	0	.000	1	0	1	0	1	0	0	0	0	0.0
5	Kiril Meretev	1	0	0	0	.000	0	0	0	0	0	0	0	0	0	0.0
3	Erik Sikes	3	0	0	0	.000	2	0	0	1	9	0	0	0	0	0.0
•	Andrew Lincoln	1	0	0	0	.000	0	0	0	0	0	0	0	0	0	0.0
19	Miki Jauhiainen	2	1	0	4	.250	0	0	1	0	1	1	1	0	0	2.5
	Totals	3	49	12	103	.359	48	7	11	5	40	4	11	1	0	65.5

100	ais					41	39	10	94	.223	20	Э	22	111	23	U	19	2	١٠	Э.
Team	1 Atl	ac	k B	y Set									TC	DTAL	TEA	и ві	OCI	KS: 9	.5	
Set	K	Ε	TA	Pct	Sideout	Pct														
1	8	3	24	.208	13-25	51%	,	SET	SCOR	ES		1	2	3	4	Te	am I	Recor	ds:	
2	9	3	23	.261	11-24	45%)	Cal E	Baptist	(1)		16	17	30	15	3-	14, :	1-12	MPS	F
3	17	3	26	.538	23-32	71%	,	BYU	(3)			25	25	28	25	15	-2, 9	9-1 M	PSF	
4	5	9	21	190	10-24	41%	,													

57-105 54%

Tear	n At	tack	By S	et				10	JIAL	TEAM BLOCKS: 9.5
Set	K	ΕT	A P	ct Sideout	Pct					
1	16	5 3	2 .34	14 15-24	62%	SET SCORES	1	2	3	Team Records:
2	15	4 3	4 .32	24 14-23	60%	BYU (3)	25	25	25	16-2, 10-1 MPSF
3	18	3 3	7 .40	5 13-18	72%	Pepperdine (0)	23	23	17	6-8, 4-7 MPSF
				42-65	64%					

				At	tack			Sei	rve			E	Block	(- 1	
#	BYU	s	K	E	TA	Pct	Ast	SA	SE	RE	Dig	BS	ВА	BE	вн	Pts
1	Price Jarman	4	8	0	13	.615	0	0	0	0	2	1	0	0	0	9.0
4	Leo Durkin	4	1	1	2	.000	32	1	0	1	7	0	0	0	0	2.0
10	Jake Langlois	4	15	5	25	.400	0	5	4	1	5	0	0	0	0	20.0
15	Brenden Sander	4	14	2	23	.522	1	1	5	1	5	0	4	1	0	17.0
16	Tim Dobbert	4	12	5	24	.292	2	2	3	0	4	0	3	0	0	15.5
17	Joseph Grosh	4	2	0	7	.286	1	2	2	0	1	1	5	0	0	7.5
3	Wil Stanley	3	0	1	1	-1.000	8	0	2	0	0	0	0	0	1	0.0
5	Kiril Meretev	1	0	1	1	-1.000	0	0	0	0	0	0	0	0	0	0.0
7	Taylor Richards	2	0	0	0	.000	0	0	0	0	0	0	0	0	0	0.0
9	Andrew Lincoln	2	0	0	0	.000	0	0	0	0	0	0	0	0	0	0.0
19	Miki Jauhiainen	1	0	1	2	500	0	0	0	0	0	0	0	0	0	0.0
22	Mitchel Worthington	4	0	0	0	.000	3	0	0	2	7	0	0	0	0	0.0
24	Tanner Skabelund	1	1	1	2	.000	0	0	0	0	0	0	0	0	0	1.0
	Totals	4	53	17	100	.360	47	11	16	5	31	2	12	1	1	72.0

				Att	tack	1		Ser	ve			E	Block	(
#	Pepperdine	s	K	E	TA	Pct	Ast	SA	SE	RE	Dig	BS	BA	BE	вн	Pts
1	Michael Wexter	3	6	1	19	.263	1	0	2	0	7	1	2	0	0	8.0
2	Mitchell Penning	3	4	2	11	.182	0	3	1	0	2	0	3	0	0	8.5
5	Noah Dyer	3	11	4	24	.292	3	0	0	1	7	0	3	0	0	12.5
9	Clay Carr	3	2	2	4	.000	2	1	0	0	1	0	2	1	0	4.0
17	Joshua Stewart	3	3	1	9	.222	21	0	1	0	9	0	1	0	0	3.5
19	David Wieczorek	3	8	2	17	.353	1	1	1	0	4	0	0	0	0	9.0
6	Colby Harriman	2	1	2	7	143	0	0	0	0	0	0	0	0	0	1.0
10	Kaleb Denmark	1	0	0	0	.000	0	0	0	0	0	0	0	0	0	0.0
15	Weston Barnes	3	0	0	0	.000	4	0	0	5	5	0	0	0	0	0.0
21	Nolan Sharp	2	0	0	1	.000	0	0	0	1	1	0	0	0	0	0.0
	Totals	3	35	14	92	.228	32	5	5	7	36	1	11	1	0	46.5

40-73 54%

	rear	n Au	ack by	y set		
	Set	K	E TA	Pct	Sideout	Pct
Ī	1	14	2 24	.500	13-16	81%
	2	12	3 23	.391	12-18	66%
	3	16	6 28	.357	22-29	75%
	4	11	6 25	.200	11-16	68%
					E0 70	720/

TOTAL TEAM BLOCKS: 8.0

Site: Provo, Utah (Smith Fieldhouse) Date: Mar 03, 2017 Attend: 4142 Time: 2h 6m Referees: Daphne Nelson, Les Calles, Holly Taylor

Tie scores 0 4 12 2 18 Lead change 0 3 3 0 3

 Set at bull and the first and the fir Site: Malibu, Calif. (Firestone Fieldhouse) Date: Mar 10, 2017 Attend: 637 Time: 1:36 Referees: Verna Klubnicken, Ray Mink

> Tie scores Lead change

TOTAL TEAM BLOCKS: 6.5

Volleyball Box Score

The Automated ScoreBook #3 BYU vs #9 Pepperdine (Mar 11, 2017 at Malibu, Calif.) Serve | Block |

		- 1		AU	Lack			Sei	rve				SIOCI	ĸ		
#	BYU	s	K	E	TA	Pct	Ast	SA	SE	RE	Dig	BS	ВА	BE	ВН	Pts
1	Price Jarman	3	5	3	12	.167	0	0	0	0	2	0	5	1	0	7.5
4	Leo Durkin	3	0	0	0	.000	42	1	0	0	5	0	4	0	0	3.0
10	Jake Langlois	3	19	5	37	.378	0	1	0	2	2	0	3	1	1	21.5
15	Brenden Sander	3	10	4	22	.273	1	1	2	1	7	0	1	1	0	11.5
16	Tim Dobbert	3	9	3	18	.333	1	1	1	0	2	1	2	1	0	12.0
17	Joseph Grosh	2	2	0	5	.400	0	0	0	0	1	0	1	0	0	2.5
3	Wil Stanley	3	0	0	0	.000	0	0	1	0	0	0	0	0	0	0.0
8	Erik Sikes	3	0	0	0	.000	2	0	0	0	12	0	0	0	0	0.0
19	Miki Jauhiainen	2	2	1	3	.333	0	1	1	0	1	0	0	1	0	3.0
	Totals	3	47	16	97	.320	46	5	5	3	32	1	16	5	1	61.0

Volleyball Box Score The Automated ScoreBook #4 Hawai'i vs #3 BYU (Mar 17, 2017 at Provo, Utah)

				Att	tack			Sei	rve			E	Block	k			
#	Hawai'i	s	K	E	TA	Pct	Ast	SA	SE	RE	Dig	BS	ВА	BE	вн	Pts	
3	Brett Rosenmeier	3	1	5	10	400	1	0	2	1	4	0	1	0	0	1.5	
4	Stijn van Tilburg	3	16	5	32	.344	0	1	2	0	2	0	1	1	0	17.5	
8	Hendrik Mol	3	5	1	7	.571	0	0	1	0	1	0	4	1	0	7.0	
10	J. Franciskovic	3	1	1	6	.000	31	1	2	0	2	0	1	1	0	2.5	
15	Patrick Gasman	3	3	0	5	.600	0	0	2	0	2	0	0	1	0	3.0	
21	Kupono Fey	3	10	7	23	.130	0	0	0	1	2	0	1	0	0	10.5	
1	Joe Worsley	3	0	0	0	.000	0	1	0	0	1	0	0	0	0	1.0	
7	Austin Matautia	2	0	1	2	500	0	0	2	0	0	0	0	0	0	0.0	
14	Larry Tuileta	3	0	0	0	.000	1	0	0	1	2	0	0	0	0	0.0	
16	Rado Parapunov	1	0	0	0	.000	0	0	0	0	0	0	0	0	0	0.0	
	Totals	3	36	20	85	.188	33	3	11	3	16	0	8	4	0	43.0	

Tear	n At	tack B	y Set					TO	OTAL	TEAM BLOCKS: 9.0
Set	K	E TA	Pct	Sideout	Pct					
1	10	5 23	.217	14-22	63%	SET SCORES	1	2	3	Team Records:
2	17	4 30	.433	18-23	78%	BYU (3)	25	25	26	17-2, 11-1 MPSF
3	20	7 44	.295	17-24	70%	Pepperdine (0)	22	22	24	6-9, 4-8 MPSF
				49-69	71%					

Tear	n At	tack B	y Set					TC	TAL	TEAM BLOCKS: 4.0
Set	K	E TA	Pct	Sideout	Pct					
1	13	6 28	.250	21-28	75%	SET SCORES	1	2	3	Team Records:
2	8	6 24	.083	13-24	54%	Hawai'i (0)	26	18	20	20-3, 10-3 MPSF
3	15	8 33	.212	14-25	56%	BYU (3)	28	25	25	18-2, 12-1 MPSF
				40 77	620/					

				Att	tack			Sei	rve			E	Block	(
#	Pepperdine	s	K	E	TA	Pct	Ast	SA	SE	RE	Dig	BS	ВА	BE	ВН	Pts
1	Michael Wexter	3	15	1	25	.560	0	2	3	0	8	0	0	2	0	17.0
2	Mitchell Penning	3	7	2	13	.385	0	0	2	0	1	1	4	0	1	10.0
5	Noah Dyer	3	6	3	17	.176	0	1	0	0	3	0	2	1	0	8.0
9	Clay Carr	3	4	2	11	.182	2	0	0	0	2	0	0	0	1	4.0
17	Joshua Stewart	3	0	0	1	.000	36	0	0	0	6	0	1	0	1	0.5
19	David Wieczorek	3	11	6	29	.172	0	0	2	1	0	0	1	1	0	11.5
6	Colby Harriman	3	0	0	0	.000	0	0	0	0	0	0	1	0	0	0.5
15	Weston Barnes	3	0	0	0	.000	3	0	0	4	6	0	0	0	0	0.0
21	Nolan Sharp	3	0	0	0	.000	0	0	0	0	2	0	0	0	0	0.0
	Totals	3	43	14	96	.302	41	3	7	5	28	1	9	4	3	51.5

		- 1		Att	tack			Sei	ve			E	Block			
#	BYU	S	K	E	TA	Pct	Ast	SA	SE	RE	Dig	BS	BA	BE	ВН	Pts
4	Leo Durkin	3	1	0	4	.250	36	0	1	0	2	0	3	0	1	2.5
10	Jake Langlois	3	13	4	20	.450	1	2	3	3	5	1	2	0	0	17.0
15	Brenden Sander	3	14	3	25	.440	1	0	5	0	2	0	4	0	0	16.0
16	Tim Dobbert	3	7	2	15	.333	0	0	3	0	4	1	3	0	0	9.5
17	Joseph Grosh	3	4	1	7	.429	0	1	1	0	0	0	6	0	0	8.0
19	Miki Jauhiainen	3	4	0	4	1.000	0	0	0	0	0	0	2	0	0	5.0
3	Wil Stanley	3	0	0	0	.000	0	0	1	0	0	0	0	0	0	0.0
5	Kiril Meretev	1	0	0	0	.000	0	0	0	0	0	0	0	0	0	0.0
8	Erik Sikes	3	0	0	0	.000	3	0	0	0	6	0	0	0	0	0.0
	Totals	3	43	10	75	.440	41	3	14	3	19	2	20	0	1	58.0

i eai	II AU	ac	K D	у эег		
Set	K	Е	TA	Pct	Sideout	Pct
1	14	6	28	.286	14-25	56%
2	15	4	34	.324	17-24	70%
3	14	4	34	.294	17-26	65%
					48-75	63%

Site: Malibu, Calif. (Firestone Fieldhouse) Date: Mar 11, 2017 Attend: 942 Time: 1:36 Referees: Kim Pickering, Phillip Meyer

TOTAL TEAM BLOCKS: 5.5

 Tie scores
 1/9
 2/8
 3/11
 Total 28

 Lead change
 3
 2
 1
 6

 Team batsets by Set

 Set
 K
 E TA
 Pct Sideout
 Pct

 1
 16
 4 26
 .462
 21-26
 80%

 2
 14
 4 26
 .385
 14-19
 73%

 3
 13
 2 23
 .478
 14-20
 69%

TOTAL TEAM BLOCKS: 12.0 Site: Provo, Utah (Smith Fieldhouse)
Date: Mar 17, 2017 Attend: 4544 Time: 1h 41m
Referees: Les Calles, Daphne Nelson, Alyssa Kekauoha

 1
 2
 3
 Total

 Tie scores
 19
 0
 8
 27

 Lead change
 3
 0
 3
 6

BYU VOLLEYBALL 2017 STATS

Volleyball Box Score The Automated ScoreBook #4 Hawai'i vs #3 BYU (Mar 18, 2017 at Provo, Utah) Attack | Serve | | Block | |

				Att	tack			Sei	rve			E	Block	k		i
#	Hawai'i	s	K	E	TA	Pct	Ast	SA	SE	RE	Dig	BS	ВА	BE	вн	Pts
3	Brett Rosenmeier	3	7	2	13	.385	1	0	3	0	8	0	1	1	0	7.5
4	Stijn van Tilburg	3	17	8	37	.243	0	1	2	0	5	0	1	1	0	18.5
8	Hendrik Mol	3	4	2	8	.250	2	2	3	0	1	0	4	1	0	8.0
10	J. Franciskovic	3	0	0	3	.000	33	1	3	0	4	0	3	0	0	2.5
15	Patrick Gasman	2	2	1	5	.200	0	0	1	0	0	0	0	1	0	2.0
21	Kupono Fey	3	2	2	8	.000	0	0	1	1	0	0	0	0	0	2.0
1	Joe Worsley	3	0	0	0	.000	0	0	0	0	1	0	0	0	0	0.0
7	Austin Matautia	3	9	2	16	.438	1	1	3	3	0	0	0	0	0	10.0
11	Dalton Solbrig	1	0	0	1	.000	0	0	0	0	0	0	0	0	0	0.0
14	Larry Tuileta	3	0	0	0	.000	1	0	0	0	6	0	0	0	0	0.0
16	Rado Parapunov	3	0	0	0	.000	0	0	1	0	0	0	0	0	0	0.0
	Totals	3	41	17	91	.264	38	5	17	4	25	0	9	4	0	50.5
Т	eam Attack By Set	_							Т	ОТА	L TEA	м в	BLOC	KS:	4.5	

Set	K	E TA	Pct	Sideout	Pct					
1	11	5 29	.207	15-25	60%	SET SCORES	1	2	3	Team Records:
2	12	3 26	.346	14-24	58%	Hawai'i (0)	19	23	26	20-4, 10-4 MPSF
3	18	9 36	.250	18-28	64%	BYU (3)	25	25	28	19-2, 13-1 MPSF
				47-77	61%					

		Attack				Serve				Block		(
#	BYU s		(E	TA	Pct	Ast	SA	SE	RE	Dig	BS	ВА	BE	ВН	Pts
4	Leo Durkin 3	-) (0	.000	28	0	1	0	7	0	4	0	0	2.0
10	Jake Langlois 3	1.	2 3	26	.346	0	1	3	3	2	0	6	0	0	16.0
15	Brenden Sander 3	1.	2 2	25	.400	1	1	1	1	4	0	2	0	0	14.0
16	Tim Dobbert 3	1	1 5	27	.222	1	0	3	0	7	0	3	2	0	12.5
17	Joseph Grosh 3		2 1	- 5	.200	0	1	0	0	1	0	4	0	0	5.0
19	Miki Jauhiainen 3	:	2 0	2	1.000	1	1	2	0	0	0	8	0	0	7.0
3	Wil Stanley 3		0 0	0	.000	2	0	1	0	0	0	0	0	0	0.0
5	Kiril Meretev 1	(0 0	0	.000	0	0	0	0	0	0	1	0	0	0.5
8	Erik Sikes 3		0 0	0	.000	4	0	0	1	6	0	0	0	0	0.0
	Totals 3	3	9 11	85	.329	37	4	11	5	27	0	28	2	0	57.0

Tear Attack By Set
Set K E TA Pct Sideout Pct
1 12 6 32 188 15-19 78%
2 15 2 23 .565 15-24 62%
3 12 3 30 .300 18-26 69%
48-69 69%

TOTAL TEAM BLOCKS: 14.0

Site: Provo, Utah (Smith Fieldhouse) Date: Mar 18, 2017 Attend: 3555 Time: 1h 47m Referees: Daphne Nelson, Les Calles, Alyssa Kekauoka

 1
 2
 3
 Total

 Tie scores
 4
 3
 12
 19

 Lead change
 1
 2
 3
 6

BYU VOLLEYBALL 2017 STATS

The Automated ScoreBook BYU Combined Team Statistics (as of Mar 18, 2017) All matches

Overall record: 19-2 Conf: 13-1 Home: 11-1 Away: 8-1 Neutral: 0-0

				ļ	Attack			s	et .		Serve			D	iq .		В	locking				
##	Player	sp	k	k/s	е	ta	pct	а	a/s	sa	se	sa/s	re	dig	dig/s	bs	ba	total	blk/s	be	bhe	points
19	Miki Jauhiainen	42	19	0.45	3	35	.457	6	0.14	6	14	0.14	0	8	0.19	2	29	31	0.74	3	0	41.5
1	Price Jarman	62	96	1.55	18	187	.417	7	0.11	7	12	0.11	0	31	0.50	5	58	63	1.02	6	0	137.0
13	Ben Patch	36	174	4.83	55	330	.361	4	0.11	6	40	0.17	1	48	1.33	1	17	18	0.50	1	0	189.5
10	Jake Langlois	62	246	3.97	77	500	.338	11	0.18	33	48	0.53	26	86	1.39	1	39	40	0.65	3	2	299.5
3	Wil Stanley	31	3	0.10	1	6	.333	59	1.90	5	14	0.16	0	5	0.16	0	1	1	0.03	0	1	8.5
17	Joseph Grosh	65	69	1.06	21	144	.333	7	0.11	11	38	0.17	0	26	0.40	2	60	62	0.95	0	0	112.0
6	Zach Eschenberg	3	4	1.33	1	9	.333	0	0.00	0	1	0.00	0	4	1.33	0	1	1	0.33	0	0	4.5
5	Kiril Meretev	24	35	1.46	14	71	.296	1	0.04	5	8	0.21	7	19	0.79	0	11	11	0.46	1	1	45.5
16	Tim Dobbert	59	117	1.98	43	260	.285	9	0.15	8	31	0.14	0	52	0.88	4	34	38	0.64	4	0	146.0
15	Brenden Sander	52	156	3.00	61	341	.279	13	0.25	17	51	0.33	14	50	0.96	2	28	30	0.58	3	0	189.0
14	Storm Fa'agata	24	43	1.79	19	105	.229	3	0.12	7	22	0.29	7	31	1.29	0	13	13	0.54	3	0	56.5
4	Leo Durkin	70	21	0.30	12	51	.176	757	10.81	10	25	0.14	3	92	1.31	5	43	48	0.69	1	2	57.5
8	Erik Sikes	40	0	0.00	0	0	.000	20	0.50	0	0	0.00	6	103	2.58	0	0	0	0.00	0	0	0.0
21	Christian Rupert	2	0	0.00	0	2	.000	0	0.00	0	0	0.00	0	1	0.50	0	0	0	0.00	0	0	0.0
7	Taylor Richards	3	0	0.00	0	0	.000	0	0.00	0	0	0.00	0	0	0.00	0	0	0	0.00	0	0	0.0
24	Tanner Skabelund	2	2	1.00	2	4	.000	0	0.00	0	2	0.00	0	0	0.00	0	0	0	0.00	0	0	2.0
9	Andrew Lincoln	25	1	0.04	1	3	.000	8	0.32	2	5	0.08	0	4	0.16	0	0	0	0.00	0	0	3.0
22	Mitchel Worthington	36	0	0.00	0	0	.000	17	0.47	0	0	0.00	15	60	1.67	0	0	0	0.00	0	0	0.0
	BYU	72	986	13.69	328	2048	.321	922	12.81	117	311	1.62	85	620	8.61	22	334	189.0	2.62	25	6	1292.0
	Opponents	72	844	11.72	379	2005	.232	804	11.17	85	293	1.18	117	598	8.31	25	259	154.5	2.15	45	14	1083.5

Team Statistics	BYU	OPP
ATTACK		
Kills	986	844
Errors	328	379
Total Attacks	2048	2005
Attack Pct	.321	.232
Kills/Set	13.7	11.7
SET		
Assists	922	804
Attempts	1996	2014
Assist Pct	.462	.399
Assists/Set	12.8	11.2
SERVE		
Aces	117	85
Errors	311	293
Attempts	1781	1601
Serve Pct	.825	.817
Aces/Set	1.6	1.2
SERVE RECEPTIONS		
Errors	85	117
Errors/Set	1.2	1.6
Attempts	1306	1468
Reception Pct	.935	.920
DEFENSE		
Digs	620	598
Digs/Set	8.6	8.3
BLÖCKING		
Block Solo	22	25
Block Assist	334	259
Total Blocks	189.0	154.5
Blocks/Set	2.6	2.1
Block Errors	25	45
Ball handling errors	6	14
ATTENDANCE		
Total	41429	6840
Dates/Avg Per Date	12/3452	9/760
Neutral site #/Avg	0/0	22
Current win streak	13	-
Home win streak	8	_
mii oli oli	•	

	_	_		•
Date	Opponent	Score	Score by set	Att.
Jan 06	at #6 Lewis w	3-0	27-25,27-25,25-22	981
Jan 07	at #11 Loyola Chicago	1-3	20-25,22-25,25-22,31-33	604
Jan 12	MCKENDREE w	3-0	25-16,25-19,25-20	1830
Jan 13	CONCORDIA IRVINE w	3-0	25-23,25-17,26-24	2814
Jan 14	MCKENDREE w	3-0	25-23,25-22,25-17	2665
∗Jan 19	at #14 CSUN w	3-1	23-25,25-20,25-17,25-15	598
*Jan 20	at #14 CSUN w	3-1	26-24,25-15,22-25,26-24	489
*Jan 27	#7 UC IRVINE	2-3	23-25,26-28,34-32,25-21,12-15	3029
Jan 28	#7 UC IRVINE w	3-0	25-21,25-18,28-26	2636
*Feb 03	#2 UCLA w	3-2	28-26,25-23,13-25,22-25,18-16	4047
*Feb 04	#2 UCLA w	3-0	25-13,25-23,31-29	4582
*Feb 10	at USC w	3-0	27-25,25-17,25-16	700
*Feb 17	UC SAN DIEGO w	3-0	25-21,26-24,25-23	3878
Feb 18	UC SAN DIEGO w	3-0	27-25,25-21,25-22	3707
*Feb 23	at #8 Stanford w	3-0	25-21,25-20,25-21	550
*Feb 24	at #8 Stanford w	3-1	25-19,23-25,25-23,26-24	1339
*Mar 03	CAL BAPTIST w	3-1	25-16,25-17,28-30,25-15	4142
*Mar 10	at #9 Pepperdine w	3-0	25-23,25-23,25-17	637
*Mar 11	at #9 Pepperdine w	3-0	25-22,25-22,26-24	942
*Mar 17	#4 HAWAI'I w	3-0	28-26,25-18,25-20	4544
*Mar 18	#4 HAWAI'I w	3-0	25-19,25-23,28-26	3555

Record in 3-set matches:14-0 • Record in 4-set matches:4-1 • Record in 5-set matches:1-1

BYU VOLLEYBALL 2017 TV ROSTER




Sam Cagle #20 Freshman, MB



Tim Dobbert #16 Junior, OPP



Leo Durkin #4 Junior, S



Freshman, OH



Zach Eschenberg #6 Storm Fa'agata #14 Freshman, OH



Joseph Grosh #17 Senior, MB



Price Jarman #1 Junior, MB




Miki Jauhiainen #19 Freshman, MB



Jacob Komenda #2 Freshman, OPP



Jake Langlois #10 Senior, OH



Andrew Lincoln #9 Freshman, S



Kiril Meretev #5 Senior, OH



Ben Patch #13 Junior, OPP



Taylor Richards #7 Sophomore, DS/L



Christian Rupert #21 Sophomore, MB




Brenden Sander #15 Erik Sikes #8 Junior, OH



Junior, DS/L



Tanner Skabelund #24 Freshman, OH



Wil Stanley #3 Freshman, S



Mitchel Worthington #22 Freshman, DS/L