Royce Hinton, BYU Athletic Communications | O: (801) 422-8999 | mvolleyball\_sid@byu.edu | twitter: @byuvolleyball, @byucougars

		BYU 2017 SCH		
Date	Day		Time/Result	:TV
1/6	Fri		W 3-0	CODNIO
1/7 <b>1/12</b>	Sat <b>Thu</b>		W 3-0	ESPN3 TheW.tv
1/13	Fri	Concordia Irvine	W 3-0	TheW.tv
1/14	Sat	McKendree	W 3-0	BYUtv
1/19	Thu		W 3-1	
1/20	Fri	No. 14 CSUN*	W 3-1	
1/27	Fri		L 2-3	BYUtv
1/28	Sat	No. 7 UC Irvine	W 3-0	TheW.tv
2/3	Fri	No. 2 UCLA*	W 3-2	BYUtv
2/4	Sat	No. 2 UCLA*	W 3-0	TheW.tv
2/10	Fri	(RV) USC*	W 3-0	D)////
2/17 2/18	Fri Sat	(RV) UC San Diego*	W 3-0 W 3-0	BYUtv BYUtv
2/23	Thu	No. 8 Stanford*	W 3-0	Pac-12
2/24	Fri	No. 8 Stanford*	W 3-1	1 40 12
I				
3/3	Fri		W 3-1	TheW.tv
3/10 3/11	Fri Sat		W 3-0 W 3-0	TheW.tv TheW.tv
3/17	Fri	No. 4 Hawai'i*	W 3-0	BYUtv
3/18	Sat		W 3-0	BYUtv
3/21		Princeton	W 3-1	BYUtv
3/24	Fri	No. 1 Long Beach State*		BYUtv
3/25	Sat	No. 1 Long Beach State*	L 0-3	BYUtv
4/6	Thu	(RV) UC Santa Barbara*	W 3-1	
4/7	Fri	(RV) UC Santa Barbara*	W 3-0	D)/III

Thu TBA **Bold** – home matches \* – MPSF matches

Sat No. 9 Stanford

4/15



7 p.m. MDT BYUtv

7 p.m. PDT

#### **TEAM COMPARISON**

BYU	CATEGORY	STAN
23-3, 16-2 MPSF	W-L	13-12, 8-10 MPSF
9-1	Last 10	4-6
4-1	Last 5	2-3
91	Sets	88
1206	Kills	1097
13.25	Kills Per Set	12.19
11.65	Opp. Kills Per Set	12.72
.317	Hitting %	.249
.237	Opp. Hitting %	.268
12.45	Assists Per Set	11.52
1.64	Aces Per Set	1.23
8.54	Digs Per Set	8.77
8.26	Opp. Digs Per Set	8.03
2.55	Blocks Per Set	2.16
26	Solo Blocks	36
412	Block Assists	316

#### HOME



#### No. 3 BYU COUGARS (23-3, 16-2 MPSF)

Head Coach	 . Shawn Olmst	tead
Alma Mater	 BYU, 2	005
Career	 50-7 (.8	377)
Record at BYU	 Si	ame
Year at BYU	 	2nd
Record vs. STAN	 	3-1

#### **GAME INFORMATION**

First serve	7:05 p.m. MDT
TV	BYUtv
TalentJ	arom Jordan (play-by-play)
	Steve Vail (analyst)
	Lauren Francom (sideline)
Radio	BYU Radio
Video streaming.	BYUtv.org
Audio streaming.	BYURadio.org
Live Stats	BYUcougars.com

#### **SERIES INFORMATION**

BYU leads STAN	3-21
Last Meeting BYU, 3	-1 A
Series History H: 16-7/A: 16-11/N:	1-3

#### **AWAY**



#### No. 9 STANFORD CARDINAL (13-12, 8-10 MPSF)

Head Coach John Kost
Alma Mater UCSB, 198
Career
Record at STAN sam
Year at STAN
Record vs. BYU 13-1

#### **BYU STORYLINES**

- Last meetings. BYU leads the overall series history with Stanford 33-21. The Cougars won both regular-season matchups earlier this year at Stanford, first in three sets and then in four. BYU is 16-7 all-time when facing the Cardinal in Provo.
- New faces. BYU volleyball welcomes eight newcomers to the squad this season: seven freshmen and a sophomore. Additionally, the Cougars return two redshirt freshmen from last year.
- Home sweet home. BYU is 69-8 at home since the start of the 2013 season.
- Junior corps. The Cougars return six juniors to the team this year all of which started at least one match
- All-Americans. BYU returns four AVCA All-Americans from last season, including first-teamers Ben Patch and Brenden Sander, second-teamer Jake Langlois and Honorable Mention honoree Leo Durkin.
- National rankings. The Cougars are currently ranked first nationally RPI, fourth in blocks per set (2.55), fourth in kills per set (13.25), fourth in assists per set (12.45), fourth in match W-L percentage (.885), sixth in aces per set (1.64), seventh in hitting percentage (.317) and eighth in attacks per set (27.77). Leo Durkin ranks fourth in assists per set (10.51). Jake Langlois ranks seventh in aces per set (0.56), seventh in points per set (4.76), 10th in kills per set (3.86), 14th in attacks per set (7.84) and 14th in hitting percentage (.356).

#### **BYU ROSTER**

No	. Name	Ht.	Pos.	Class	Hometown/Last school
1	Price Jarman	6-9	MB	Jr.	Las Vegas, Nev./Bonanza HS
2	Jacob Komenda	6-8	OPP	Fr.	Mesa, Ariz./Mesa HS
3	Wil Stanley	6-4	S	Fr.	Honolulu, Hawai'i/Punahou HS
4	Leo Durkin	6-4	S	Jr.	Las Vegas, Nev./Centennial HS
5	Kiril Meretev	6-8	OH	Sr.	Saedinenie, Bulgaria/Math HS
6	Zach Eschenberg	6-6	OH	Fr.	Newbury Park, Calif./Newbury Park HS
7	Taylor Richards	6-2	LIB	So.	Provo, Utah/Timpanogos HS
8	Erik Sikes	6-2	LIB	Jr.	Laguna Niguel, Calif./Santa Margarita Catholic
9	Andrew Lincoln	6-7	S	Fr.	Phoenix, Ariz./Brophy College Preporatory
10	Jake Langlois	6-10	OH	Sr.	San Jose, Calif./Santa Teresa HS
13	Ben Patch	6-9	OPP	Jr.	Provo, Utah/Provo HS
14	Storm Fa'agata-Tufuga	a 6-3	OH	Fr.	Long Beach, Calif./Lakewood HS
15	Brenden Sander	6-4	OH	Jr.	Huntington Beach, Calif./Huntington Beach Union HS
16	Tim Dobbert	6-10	OPP	Jr.	Aichelberg, Germany/Claude Dornier Schule
17	Joseph Grosh	6-7	MB	Sr.	Danville, Calif./San Ramon Valley HS
19	Miki Jauhiainen	6-8	MB	Fr.	Tampere, Finland/Kuortane HS
20	Sam Cagle	6-6	MB	Fr.	Escondido, Calif./San Pasqual HS
21	Christian Rupert	6-7	MB	So.	Chalfont, Pa./Central Bucks HS West
22	Mitchel Worthington	า 5-8	LIB	Fr.	Mesa, Ariz./Desert Ridge HS
24	Tanner Skabelund	6-11	ОН	Fr.	Stevenson Ranch, Calif./West Ranch HS

Head coach: Shawn Olmstead Assistant coaches: Luka Slabe, Jaylen Reyes Statistical analyst: Chelsea Nitta

#### **Pronunciations**

Athletic trainer: Blain Empey

Zach Eschenberg Miki Jauhiainen Tanner Skabelund Luka Slabe Jaylen Reyes

ES-ken-burg ME-key yhow-HE-eye-nen SCAB-uh-lund SLAH-bay RAY-uhs

Storm Fa'agata-Tufuga FAH-gah-tuh tah-FOO-guh

Lang-LOYS KIHR-ee-ahl Jake *Langlois* Kiril Meretev Joseph *Grosh* **GRAWSH** Sam Cagle KAE-gul

BYU VOLLEYBALL TEAM NOTES

#### **2017 QUICK FACTS**

SOTA GOTCK	FACTS
Location	Provo, Utah 84602
Elevation	4,553 feet
Enrollment	
Founded	October 15, 1875
Owned	LDS Church
Nickname	Cougars
Mascot	Cosmo the Cougar
Colors	Dark Blue and White
Arena	Smith Fieldhouse (5,000)
Court	Elaine Michaelis Court
BYU President Kevir	
Athletics Director To	om Holmoe (BYU, 1983)
Head Coach Shaw	n Olmstead (BYU, 2005)
Seasons	Second year
Career Record	50-7
Record at BYU	Same
Assistant coaches	Luka Slabe
	Jaylen Reyes
Statistical analyst	Chelsea Nitta
2016 Overall Record	
2016 MPSF Record	
2015 Overall Record	
2015 MPSF Record	
Final 2016 National Ranking	
Starters Returning/Lost	
Letterwinners Returning/Lost.	
Newcomers	
National Championships	
Winning Seasons	22
MPSF Championships	
AVCA All-America Citations	
First Year of Volleyball	
All-time Record	
7.11 C.1.10 F 1000FG 7.7.7.7.7.7.7.7.	

#### **VOLLEYBALL CONTACT**

Volleyball SID	Royce Hinton
Office	801-422-8999
Cell	801-602-4155
Email	mvolleyball_sid@byu.edu
Secondary contact	Brett Pyne
Office	801-422-4912
Email	brett_pyne@byu.edu
Media Relations Main Office	801-422-8948
Media Relations Fax	801-422-0633
Website	www.byucougars.com
Twitter @BY	Ucougars, @BYUvolleyball
Facebook fa	cebook.com/byuvolleyball
Address 30 Smith Field	ldhouse, Provo, UT 84602

#### WEEKLY RELEASE

#### No. 3 BYU hosts No. 9 Stanford in MPSF Quarterfinals

PROVO, Utah – No. 3 BYU men's volleyball returns home this week to begin postseason play, hosting No. 9 Stanford in the quarterfinals of the Mountain Pacific Sports Federation Tournament.

The Cougars (23-3, 16-2 MPSF) split the MPSF regular-season title with Long Beach State but are the No. 2 seed in the tournament due to the tiebreaker scenario. The Cardinal (13-12, 8-10 MPSF) are the No. 7 seed. Should BYU advance, it would play either No. 3 Hawai'i or No. 6 Pepperdine next Thursday, April 20, in Long Beach. However, if the 49ers fail to win in the quarterfinals, the Cougars would host the remaining rounds.

#### No. 9 Stanford

• BYU will play Stanford Saturday, April 15, at 7 p.m. MDT.

RETURNING STARTERS (5 + LIBERO)

- The Cougars lead the overall series history 33-21 and are 16-7 against the Cardinal when playing in Provo.
- BYU won the two matchups earlier this year at Stanford, first in three sets and then in four.
- The Cardinal are just 2-3 in their last five matches, most recently falling at UC Irvine last week before picking up a road win at UC San Diego.

The match will be televised on BYUtv and simulcast on BYU Radio – Sirius XM 143. Live stats will also be available on the BYU men's volleyball schedule page.

NEWCOMERS (8)

VEI OVINING SIAVI	כן כתם	+ PID	CNUJ	INE M COIMEUS (O)			
Leo Durkin	Jr.	6-4	S	Sam Cagle	Fr.	6-6	MB
Price Jarman	Jr.	6-9	MB	Zach Eschenberg	Fr.	6-6	ОН
Jake Langlois	Sr.	6-10	ОН	Storm Fa'agata-Tufuga	Fr.	6-3	ОН
Ben Patch	Jr.	6-9	OPP	Miki Jauhiainen	Fr.	6-7	MB
Brenden Sander	Jr.	6-4	ОН	Jacob Komenda	Fr.	6-8	OPP
Erik Sikes	Jr.	6-2	LIB	Taylor Richards	So.	6-2	LIB
STARTERS LOST (1)				Wil Stanley	Fr.	6-4	S
Michael Hatch	Sr.	6-8	MB	Mitchel Worthington	Fr.	5-8	LIB
RETURNING LETTE	RWINN	ERS (	10)	BREAKDOWN BY GE	OGRAF	PHY	
Tim Dobbert	Jr.	6-10	OPP	Bulgaria (1)	Finla	nd (1)	
Leo Durkin	Jr.	6-4	S	Kiril Meretev	Miki Jauhiainen		
Joseph Grosh	Sr.	6-7	MB	Arizona (3)	Germany (1)		
Price Jarman	Jr.	6-9	MB	Jacob Komenda	Tim D	obbert	t
Jake Langlois	Sr.	6-10	ОН	Andrew Lincoln	Hawa	ai'i (1)	
Kiril Meretev	Sr.	6-8	ОН	Mitchel Worthington	Wil St	anley	
Ben Patch	Jr.	6-9	OPP	California (8)	Neva	da (2)	
Christian Rupert	So.	6-7	MB	Sam Cagle	Leo D	urkin	
Brenden Sander	Jr.	6-4	ОН	Zach Eschenberg	Price	Jarmaı	n
Erik Sikes	Jr.	6-2	LIB	Storm Fa'agata-Tufuga	Penn	sylvan	ia (1)
LETTERWINNERS L	OST (6)	)		Joseph Grosh	Christ	ian Ru	pert
Evan Chang	Sr.	6-0	LIB	Jake Langlois	Utah	(2)	
Michael Hatch	Sr.	6-8	MB	Brenden Sander	Ben F	atch	
Carson Heninger	Sr.	6-5	OPP	Erik Sikes	Taylor	Richa	rds
Tyler Hutchins	Sr.	6-4	ОН	Tanner Skabelund			
Robbie Sutton	Sr.	6-6	S	BREAKDOWN BY CL	ASS		
Matt Underwood	Sr.	6-6	OPP	Senior: 3			
OTHERS RETURNIN	G (2)			Junior: 6			
Andrew Lincoln	Fr.	6-7	S	Sophomore: 2			
Tanner Skabelund	Fr.	6-11	ОН	Freshman: 9			

#### **2017 BYU TEAM HIGHS** KILLS ASSISTS 3 games ...... 49 vs. PEP (3/10) 3 games ...... 48 vs. PEP (3/10) 4 games ...... 59 vs. LUC (1/7) 4 games ...... 56 vs. LUC (1/7) 5 games ......63 vs. UCLA (2/3) 5 games ...... 57 vs. UCLA (2/3) ATTEMPTS 3 games ...... 103 vs. PEP (3/10) 3 games ...... 40 vs. PEP (3/10) 4 games ...... 143 vs. STAN (2/24) 4 games ...... 43 vs. STAN (2/24) 5 games ...... 142 vs. UCLA (2/3) 5 games ...... 53 vs. LBSU (3/24) HIT PERCENTAGE 3 games ......440 vs. UH (3/17) 3 games ...... 14.0 vs. UH (3/18) 4 games ...... 18.5 vs. STAN (2/24) 5 games ......268 vs. UCLA (2/3) 5 games ...... 14.5 vs. UCI (1/27) 2017 BYU Records When... In four sets ......6-1 In five sets .....2-1 In third set of the match......21-5 In fifth set of the match ......2-1 Opponent wins first set......3-3 Recording more kills ......20-1 Opponent and BYU record equal number of kills ......0-0 Recording higher hitting percentage ......21-1 Opponent records higher hitting percentage......3-1 Opponent and BYU record equal hitting percentage......0-0 Opponent hits .300+ .......4-2 Three or more Cougars record 10+ kills......5-1 Three or more opponents record 10+ kills ......1-1 Opponent out-blocks BYU ......10-2 Opponent and BYU record equal number of blocks......0-0 Recording 12.0+ blocks ......5-1 Opponent records 12.0+ blocks ......3-2 Opponent records more digs......10-3 Opponent and BYU record equal number of digs ......0-0 In January .......7-2 In February .......7-0 In March ......7-1 In April 2-0 .....0-0 In May Last 10 matches.....9-1 Current Streak ......W2

		HIGHS

KILLS         3 garnes       19, Langlois vs. PEP (3/11)         4 garnes       25, Patch vs. LUC (1/7)         5 garnes       28, Patch vs. UCLA (2/3)	
ATTEMPTS 3 games	
HIT PERCENTAGE (min. 8 attempts) 3 games	
ASSISTS 3 games	
DIGS       3 games       15, Sikes vs. UCSB (4/7)         4 games       14, Worthington vs. CSUN (1/20)         5 games       16, Dobbert vs. LBSU (3/24)	
BLOCKS 3 games 8, Jauhiainen vs. UH (3/18) 4 games 8, Jarman vs. STAN (2/24) 8, Langlois vs. STAN (2/24) 5 games 6, Grosh vs. UCl (1/27) 6, Sander vs. LBSU (3/24)	

#### AVCA Coaches' Poll (4/10/17)

Rank	School (First-Place Votes)	Total Points	2017 Record	Prev. Rank
1	Long Beach State (21)	357	24-3	1
2	Ohio State (2)	331	27-2	2
3	BYU (1)	319	23-3	3
4	Hawai'i	284	24-4	4
5	UC Irvine	269	19-6	5
6	UCLA	230	17-9	6
7	Lewis	219	22-6	7
8	Pepperdine	189	10-11	8
9	Stanford	172	13-11	9
10	Southern California	136	14-13	11
11	Ball State	111	18-9	13
12	Loyola-Chicago	100	16-11	10
13	Penn State	69	17-10	12
14	Grand Canyon	50	17-10	15
15	CSUN	36	12-15	14

Others receiving votes and listed on two or more ballots: Saint Francis 3; Sacred Heart 2: UC Santa Barbara 2

#### MPSF Preseason Poll (12/12/16)

Rank	Team	Pts (1st)	Overall	Conf.	Finish
1	BYU	119 (9)	27-4	19-3	1 (NCAA F)
2	UCLA	111 (3)	25-7	17-5	T-2 (NCAA SF)
3	Long Beach State	103	25-8	17-5	T-2 (NCAA SF)
4	UC Irvine	79	10-20	7-15	T-8 (MPSF QF)
5	Pepperdine	73	13-11	12-10	6 (MPSF QF)
6	Hawai'i	63	16-12	11-11	7 (MPSF QF)
7	Stanford	61	19-6	17-5	T-2 (MPSF QF)
8	UC Santa Barbara	58	20-10	14-8	5 (MPSF SF)
9	CSUN	53	14-15	7-15	T-8
10	USC	36	7-19	5-17	11
11	Cal Baptist	24	14-16	6-16	10
12	UC San Diego	12	5-23	0-22	12

BYU VOLLEYBALL BYU STARTERS/LEADERS

### MATCH-BY-MATCH

2017 Matc	h-by-Mat	ch Start	ers				
MATCH	SETTER	LIBER0	OPPOSITE	OUT. HITTER	OUT. HITTER	MID. BLOCKER	MID. BLOCKER
LU (1/6)	Durkin	Worthingtor	n Patch	Langlois	Sander	Jarman	Grosh
LUC (1/7)	Durkin	Worthingtor	n Patch	Langlois	Sander	Jarman	Grosh
MCK (1/12)	Durkin	Worthingtor	n Patch	Langlois	Fa'agata-Tufuga	Jarman	Grosh
CUI (1/13)	Durkin	Worthingtor	n Patch	Langlois	Fa'agata-Tufuga	Jarman	Grosh
MCK (1/14)	Durkin	Worthingtor	n Dobbert	Langlois	Fa'agata-Tufuga	Jarman	Grosh
CSUN (1/19)	Durkin	Sikes	Patch	Fa'agata-Tufuga	Sander	Jarman	Grosh
CSUN (1/20)	Durkin	Worthingtor	n Patch	Fa'agata-Tufuga	Sander	Jarman	Grosh
UCI (1/27)	Durkin	Worthingtor	n Patch	Langlois	Sander	Jarman	Grosh
UCI (1/28)	Durkin	Worthingtor	n Patch	Langlois	Sander	Jarman	Grosh
UCLA (2/3)	Durkin	Sikes	Patch	Langlois	Sander	Jarman	Grosh
UCLA (2/4)	Durkin	Sikes	Patch	Langlois	Sander	Jarman	Grosh
USC (2/10)	Durkin	Sikes	Dobbert	Langlois	Sander	Jarman	Grosh
UCSD (2/17)	Durkin	Worthingtor	n Dobbert	Langlois	Fa'agata-Tufuga	Jarman	Jauhiainen
UCSD (2/18)	Stanley	Sikes	Dobbert	Langlois	Fa'agata-Tufuga	Grosh	Jauhiainen
STAN (2/23)	Durkin	Sikes	Dobbert	Langlois	Sander	Jarman	Grosh
STAN (2/24)	Durkin	Sikes	Dobbert	Langlois	Meretev	Jarman	Grosh
CBU (3/3)	Durkin	Worthingtor	n Dobbert	Langlois	Sander	Jarman	Grosh
PEP (3/10)	Durkin	Sikes	Dobbert	Langlois	Sander	Jarman	Grosh
PEP (3/11)	Durkin	Sikes	Dobbert	Langlois	Sander	Jarman	Grosh
UH (3/17)	Durkin	Sikes	Dobbert	Langlois	Sander	Jauhiainen	Grosh
UH (3/18)	Durkin	Sikes	Dobbert	Langlois	Sander	Jauhiainen	Grosh
PU (3/21)	Durkin	Worthingtor	n Dobbert	Langlois	Sander	Jauhiainen	Grosh
LBSU (3/24)	Durkin	Sikes	Dobbert	Langlois	Sander	Jarman	Grosh
LBSU (3/25)	Durkin	Sikes	Dobbert	Langlois	Sander	Jarman	Grosh
UCSB (4/6)	Durkin	Sikes	Dobbert	Langlois	Sander	Jarman	Grosh
UCSB (4/7)	Durkin	Sikes	Patch	Langlois	Sander	Jarman	Grosh

M	atc!	h-b	y-N	Iatcl	n Stat	Leaders
---	------	-----	-----	-------	--------	---------

7/ h h 7	C+-+ T -	- d				
OPPONENT	<b>Iatch Stat Le</b> KILLS	acers ATTEMPTS	ASSISTS	ACES	DIGS	BLOCKS
LU (1/6)	17 Patch	27 Patch	36 Durkin	3 Sander	6 Worthington	3 Jarman/Durkin
LUC (1/7)	25 Patch	51 Patch	51 Durkin	4 Langlois	8 two players	4 Jarman
MCK (1/12)			29 Durkin	2 Durkin	7 Worthington	3 Dobbert
\ /	9 Patch/Langlois 16 Patch	18 Langlois 33 Patch	32 Durkin		•	
CUI (1/13)				2 Langlois/Patch	7 Fa'agata-Tufuga	
MCK (1/14)	14 Dobbert	29 Dobbert	32 Durkin	2 Fa'agata-Tufuga		
CSUN (1/19)	16 Patch	36 Patch	44 Durkin	2 three players	9 Sikes	5 three players
CSUN (1/20)	24 Patch	41 Patch	47 Durkin	1 five players	14 Worthington	3 Jarman/Grosh
UCI (1/27)	17 Langlois	39 Patch	47 Durkin	2 Langlois	7 Sikes/Langlois	6 Grosh
UCI (1/28)	12 Langlois/Patch	n 22 Patch	32 Durkin	3 Langlois	5 Durkin	4 Langlois
UCLA (2/3)	28 Patch	45 Patch	48 Durkin	2 Sander	11 two players	4 Jarman
UCLA (2/4)	13 Patch	24 Patch	28 Durkin	2 Langlois	5 Langlois	3 Jarman/Grosh
USC (2/10)	12 Langlois	27 Langlois	33 Durkin	2 Langlois	12 Sikes	5 Jarman
UCSD (2/17)	17 Langlois	34 Langlois	33 Durkin	2 two players	5 Fa'agata-Tufuga	a 4 Jauhiainen
UCSD (2/18)	13 Langlois	27 Langlois	27 Stanley	1 four players	6 Fa'agata-Tufuga	a 3 three players
STAN (2/23)	14 Langlois	32 Langlois	32 Durkin	1 five players	8 Dobbert/Sikes	5 Jarman
STAN (2/24)	14 Langlois	38 Langlois	45 Durkin	2 Langlois/Stanley	15 Sikes	8 Jarman/Langlois
CBU (3/3)	15 Langlois	25 Langlois	32 Durkin	5 Langlois	7 two players	6 Grosh
PEP (3/10)	15 Langlois	30 Sander	41 Durkin	4 Sander	9 Durkin/Sikes	5 Jarman
PEP (3/11)	19 Langlois	37 Langlois	42 Durkin	1 five players	12 Sikes	5 Jarman
UH (3/17)	14 Sander	25 Sander	36 Durkin	2 Langlois	6 Sikes	6 Grosh
UH (3/18)	12 two players	27 Dobbert	28 Durkin	1 four players	7 Durkin/Dobbert	8 Jauhiainen
PU (3/21)	11 two players	17 Langlois	24 Stanley	4 Langlois	6 Sander	6 Jauhiainen
LBSU (3/24)	20 Langlois	44 Langlois	36 Stanley	3 Dobbert	16 Dobbert	6 Sander
LBSU (3/25)	10 Langlois	25 Langlois	30 Durkin	1 Jarman	6 Durkin	3 Jauhiainen
UCSB (4/6)	13 Langlois	22 Langlois	41 Durkin	4 Sander	5 Sikes	5 three players
UCSB (4/7)	14 Patch	28 Patch	36 Durkin	4 Langlois	15 Sikes	4 Jarman

BYU VOLLEYBALL BYU COACHES

#### **Head Coach Shawn Olmstead**



After becoming head coach of the men's team in 2015, Olmstead coached the squad to the national championship match of the 2016 NCAA Tournament. He helped coach his team to an outright Mountain Pacific Sports Federation regular-season and tournament title while being named the 2016 MPSF Coach of the Year. The Cougars finished with a 27-4 (19-3) record in 2016. Olmstead also coached four All-Americans in 2016; Brenden Sander, Ben Patch, Jake Langlois and Leo Durkin.

Olmstead saw his most successful season as head coach of the Cougars in 2014. He coached

BYU to the national championship match of the NCAA tournament for the first time in program history. The Cougars became the first unseeded team in tournament history to make it to the final match. To get there, BYU upset No. 11 Arizona, No. 6 Florida State, No. 14 Nebraska and No. 2 Texas. The Cougars also won an outright West Coast Conference title after Olmstead led his squad to a 16-2 league record. Olmstead coached three All-Americans in 2014, including Jennifer Hamson, Alexa Gray and Amy Boswell.

In 2013, Olmstead coached his team to the round of 16 in the NCAA tournament for a second-consecutive year. Olmstead and the Cougars defeated Arizona State and No. 11 seeded Hawai'i on its home court before losing to No. 6 seeded USC. The Cougars placed second in the West Coast Conference after narrowly losing a five-set battle at San Diego for the league title in the final regular-season match. 2013 saw Alexa Gray pick up All-American, All-Pacific South Region First Team and All-WCC honors with five additional Cougars receiving regional and conference accolades.

Named West Coast Conference and Pacific Region coach of the year for 2012, Olmstead led the Cougars to their first conference title since 2005 and best season record (28-4, 13-3 WCC) since 1998. Olmstead and the Cougars hosted the first two rounds of the 2012 NCAA tournament before losing in the round of 16 to No. 5 seeded Oregon. (Oregon went on to play for the championship againsts Texas.) All-American Jennifer Hamson raked in awards, including two All-America honors, All-Pacific Region First Team and WCC Player of the Year. Four of Olmstead's starters received All-America awards and All-Pacific Region awards, and five Cougars received postseason conference recognition.

In 2011, Olmstead coached the BYU women's volleyball team to a 21-9 season, its first season with 20 or more wins since 2007. The 2011 season marked BYU's first time playing as a member of the WCC. Though picked to finish sixth in the preseason coaches' poll, Olmstead helped the Cougars to a No. 3 ranking, tied with Saint Mary's, to end 2011. The team narrowly missed a spot in the NCAA Tournament, which BYU last attended in 2007.

Olmstead came to BYU with four years of coaching experience, most recently as an assistant coach for two years at Utah State under former BYU men's volley-ball assistant coach Grayson DuBose. While at Utah State, Olmstead served as the program's recruiting coordinator, putting together the second-best recruiting class in the Western Athletic Conference in 2007. He also was responsible for defensive game preparation, including breaking down opponent film and preparing scouting reports. His efforts helped the Aggies rank 25th nationally in blocks per game in 2007.

Prior to his stint at Utah State, Olmstead spent one year as an assistant coach at Cal Poly San Luis Obispo in San Luis Obispo, Calif., in 2005 where he also served as the recruiting coordinator as well as organizing team travel. He helped the Mustangs achieve a 19-6 overall record, improving from 5-24 the year prior to Olmstead's arrival.

#### **Assistant Coach Luka Slabe**



Slabe comes to Provo after serving as the head coach of the Slovenia men's national team as well as the head coach of Posojilnica Aich Dob. Additionally, Slabe was the head coach of several other European teams following a professional European playing career: Ach Volley Ljubljana, Team Calcit Kamnik and Uko Kropa.

During his time as the head coach of the Slovenia men's national team, Slabe increased the team's European rankings with successful runs in the European League (2014), European and World Championship Qualification Tournaments

(2014) and the European Championships (2013).

Slabe took on an additional head coaching job in 2014 as coach of Posojilnica Aich Dob – the Austrian professional team. The team competed in what is commonly known as the best professional league in the world – the Deniz Bank Championship League.

Beginning in 2012, Slabe coached Ach Volley Ljubljana, leading his team to two national titles and two MEVZA titles. As head coach, his team achieved a top-12 standing in the Deniz Bank Champions League.

In 2011, Slabe became the head coach of Team Calcit Kamnik. He led the club to an appearance in the finals of the National Division I Championships that year. He also led the team to the round of 16 in the CEV Cup and the quarterfinals of the Challenger Cup Tournament.

Following graduation, Slabe played volleyball professionally in Europe for several years before being named the head coach of Uko Kropa in 2008. He took the team from a Division II league to the Division I premier league after winning the Slovenian Division II Championship in his first year there. Additionally, he coached his team to the quarterfinals of the Division I Championships the following season and the Division I Finals in his third year.

Slabe was a 2003 graduate of Brigham Young, earning a bachelor's degree in athletic training. He competed as a member of BYU's men's volleyball team from 2000-2003. Slabe competed on the 2001 NCAA Championship team as well as the 2003 NCAA Runner-Up team.

#### **Assistant Coach Jaylen Reyes**



BYU men's volleyball head coach Shawn Olmstead named Jaylen Reyes as an assistant coach in 2015.

Reyes was the starting libero for the men's volleyball squad from 2012-15. During his time with the Cougars, he helped his team to back-to-back Mountain Pacific Sports Federation regular-season and tournament titles in addition to consecutive NCAA tournament appearances in 2013-14

Reyes finished his career as the all-time rally-scoring era leader in games played (431)

and second all-time in digs with 762. He also holds the fifth- and ninth-place spots for season digs (224 in 2015 and 199 in 2014). Additionally, Reyes sits at second-, third- and fourth-place for digs in an individual single match (18 vs. Stanford on April 7, 2015, 17 vs. USC on April 25, 2015, and 16 vs. Stanford on March 26, 2012).

Following the 2015 season, Reyes was named AVCA All-American Honorable Mention, the first such recognition of his career. He received additional accolades as an MPSF Scholar Athlete during his sophomore campaign.

#### Statistical Analyst Chelsea Nitta



Chelsea Nitta joined BYU men's volleyball as the technical assistant to start the 2016 season.

Nitta also coordinates statistics and video for the BYU women's volleyball team.

She previously served as a graduate assistant for the women's squad in 2012.

Following graduation, Nitta interned with the USA Women's National team and worked on the staff for a professional team in Vienna, Austria.

From 2007-10 she was a team manager for the women's team.

She hails from Las Vegas, Nev., and graduat-

ed from BYU with a bachelor's degree in exercise science in 2010.

Nitta played four years of volleyball at Centennial High School in Las Vegas. She was named team captain and defensive MVP her senior year. The valedictorian on her graduating class, Nitta also lettered in softball and track.



#### Price Jarman • 1

6-9 • Junior • MB • Las Vegas, Nev. • Bonanza HS

Career Stats

TA Pct Year Κ E Ast SA SE RE Dig BS BA BE BHE Pts 0 0 0 0 2014 N/A Ω 0 Ω 0  $\cap$ 0.0 Ω 0 0 0 38 59 14 108 .417 16 46 2015 16 3 0 2 4 0 1 890 108 153 25 252 .508 2 2016 4 32 2 32 134 8 231.0 77 12518 225 .476 8 10 14 0 6 176.0 2017 33 70 9 223 337 57 585 .479 17 2 18 2 Career 18 62 81 16 250 496.0

#### Records

Season Highs
Kills 10 (vs. STAN, 2/24)
Attempts 17 (vs. STAN, 2/24)
Hitting % (min. 8 att.) .800 (vs. UCLA, 2/4)
Service ares 2 (three times)

Service aces 2 (three times) Assists 2 (vs. CSUN, 1/20) Digs 5 (vs. STAN, 2/23) Block assists 8 (vs. STAN, 2/24) Solo blocks 2 (vs. PEP, 3/10) Total blocks 8 (vs. STAN, 2/24) Career Highs
Kills 10 (vs. STAN, 2/24/17)
Attempts 17 (vs. STAN, 2/24/17)
Hitting % (min. 8 att.) .800 (vs. UCLA, 2/4/17)

Service aces 2 (three times) Assists 2 (vs. CSUN, 1/20/17) Digs 5 (vs. STAN, 2/23/17) Block assists 9 (three times) Block solos 2 (vs. PEP, 3/10/17) Total blocks 9 (three times)

#### **Season Highlights**

- Had four blocks and five kills vs. LUC (1/7)
- Collected seven kills on a .667 clip and four blocks vs. MCK (1/14)
- Added five kills, five blocks and four digs vs. CSUN (1/19)
- Contributed five kills on a .625 clip & two aces vs. UCI (1/28)
- Had eight kills on a career-high .800 clip vs. UCLA (2/4)
- Collected six kills and five blocks vs. USC (2/10)
- Added five kills on a .556 clip vs. UCSD (2/17)
- Contributed a career-high five digs and five blocks vs. STAN (2/23)
- Had a season-high eight blocks and a career-high 10 kills and 17 attempts vs. STAN (2/24)
- Collected four kills, two aces and five blocks vs. PEP (3/10)
- Contributed 9 kills on a .750 clip vs. LBSU (3/24)



 Double Figures

 Stat
 Total
 High

 Kills
 0
 0

 Digs
 0
 0

 Blocks
 0
 0

 Double-doubles

 Date
 K
 D

#### Jacob Komenda • 2

6-8 • Freshman • OPP • Mesa, Ariz. • Mesa HS

areer Stats

Year S K Ε TA Pct Ast SA SE RE Dig BS ВА BE BHE Pts 2017 0 0 0 0 N/A 0 0 0 0 0 0 0 0 0 0.0 Career 0 0 0 0 N/A 0 0 0 0 0 0 0 0 0

#### Records

Season Highs
Kills 0
Attempts 0
Hitting % (min. 8 att.) .000
Service aces 0
Assists 0
Digs 0
Block assists 0
Solo blocks 0
Total blocks 0

Career Highs
Kills 0
Attempts 0
Hitting % (min. 8 att.) .000
Service aces 0
Assists 0
Digs 0
Block assists 0
Block solos 0
Total blocks 0

#### **Season Highlights**



Double Figures Stat Total High Kills 0 Digs 0 0 Assists 4 36 Double-doubles D Date Κ

#### Wil Stanley • 3

6-4 • Freshman • S • Honolulu, Hawai'i • Punahou HS

Career Stats

S K BHE Pts Year TA Ast SA SE Dig BS BA BE 2017 42 5 2 12 .250 121 6 21 0 0 2 0 12.0 11 Career 42 5 2 12 .250 121 6 21 0 11 12.0

#### Records

Season Highs
Kills 2 (vs. STAN, 2/24)
Attempts 2 (vs. STAN, 2/24)
Hitting % (min. 8 att.).000
Service aces 2 (vs. STAN, 2/24)
Assists 36 (vs. LBSU, 3/24)
Digs 5 (vs. LBSU, 3/24)
Block assists 1 (vs. STAN, 2/24)
Solo blocks 0
Total blocks 1 (vs. STAN, 2/24)

Career Highs
Kills 2 (vs. STAN, 2/24/17)
Attempts 2 (vs. STAN, 2/24/17)
Hitting % (min. 8 att.). 000
Service aces 2 (vs. STAN, 2/24/17)
Assists 36 (vs. LBSU, 3/24/17)
Digs 5 (vs. LBSU, 3/24/17)
Block assists 1 (vs. STAN, 2/24/17)
Solo blocks 0
Total blocks 1 (vs. STAN, 2/24/17)

- Contributed 10 assists vs. UCLA (2/4)
- Added two assists and a kill vs. USC (2/10)
- Collected 27 assists and four digs in first career start vs. UCSD (2/18)
- Had two kills, two aces and a block vs. STAN (2/24)
- Contributed eight assists vs. CBU (3/3)
- Added 24 assists and a block vs. PU (3/21)
- Collected 36 assists and five digs vs. LBSU (3/24)



Double Figures Total High Stat Kills Dias 0 0 Blocks Assists 24 51 Double-doubles D Date Α

#### Leo Durkin • 4

6-4 • Junior • S • Las Vegas, Nev. • Centennial HS

Career	Stats														
Year	S	K	Ε	TA	Pct	Ast	SA	SE	RE	Dig	BS	BA	BE	BHE	Pts
2012	0	0	0	0	N/A	0	0	0	0	0	0	0	0	0	0.0
2015	4	0	0	1	.000	30	0	3	0	10	0	2	0	0	1.0
2016	106	15	11	47	.085	111	7 13	45	2	142	2	71	7	7	65.5
2017	85	22	15	55	.127	892	12	33	3	102	5	50	1	3	64.0
Career	195	37	26	103	.107	203	9 25	81	5	254	7	123	8	10	130.5

#### Records

Season Highs Kills 3 (three times) Attempts 7 (vs. UCI, 1/27) Hitting % (min. 8 att.) .000 Service aces 2 (two times) Assists 51 (vs. LUC, 1/7) Digs 9 (vs. PEP, 3/10) Block assists 4 (four times) Solo blocks 2 (vs. CSUN, 1/19) Total blocks 4 (four times)

Career Highs Kills 3 (three times) Attempts 7 (vs. UCI, 1/28/17) Hitting % (min. 8 att.) .000 Service aces 3 (vs. UCLA, 4/1/16) Assists 62 (vs. UCSB, 4/21/16) Dias 12 (two times) **Block assists** 7 (vs. STAN, 1/16/16) **Block solos** 2 (vs. CSUN, 1/19/17) Total blocks 7 (vs. STAN, 1/16/16)

#### **Season Highlights**

- Added 51 assists, five digs and a career-high three kills vs. LUC (1/7)
- Had 44 assists, five digs and two solo blocks vs. CSUN (1/19)
- Collected 47 assists, five digs and four blocks vs. UCI (1/27)
- Contributed 48 asssits and seven digs vs. UCLA
- Added 33 assists and five digs vs. USC (2/10)
- Had 45 assists, five digs and four blocks vs. STAN (2/24)
- Collected 41 assists and nine digs vs. PEP (3/10)
- Contributed 28 assists, seven digs and four blocks vs. UH (3/18)
- Added 30 assists and six digs vs. LBSU (3/25)



Double Figures Stat Total High Kills Digs 0 Ω Blocks 0 0 Double-doubles Date Κ D

#### Kiril Meretev • 5

6-8 • Senior • OH • Saedinenie, Bulgaria • Math HS

Career	Stats														
Year	S	K	Ε	TA	Pct	Ast	SA	SE	RE	Dig	BS	BA	BE	BHE	Pts
2014	15	24	15	69	.130	1	1	5	7	11	1	13	0	0	32.5
2015	53	88	44	199	.221	6	8	15	16	50	1	16	0	0	105.0
2016	69	24	14	69	.145	6	4	16	4	16	0	6	0	0	31.0
2017	33	38	16	82	.268	1	5	9	7	20	0	12	2	1	49.0
Career	170	174	89	419	.203	14	18	45	34	97	2	47	2	1	217.5

#### Records

Season Highs **Kills** 9 (vs. CSUN, 1/19) Attempts 17 (vs. CSUN, 1/20) Hitting % (min. 8 att.) .571 (vs. CSUN, 1/19) Service aces 2 (vs. CSUN, 1/19) Assists 1 (vs. CSUN, 1/19) Digs 5 (vs. CSUN, 1/19) Block assists 5 (vs. CSUN, 1/19) Solo blocks 0 Total blocks 5 (vs. CSUN, 1/19)

Career Highs **Kills** 13 (vs. UCSB 1/24/15) Attempts 27 (vs. UCSB 1/24/15) Hitting % (min. 8 att.) .615 (vs. UCLA 1/16/15)
Service aces 2 (four times)
Assists 2 (two times)
Digs 7 (vs. Lewis 1/10/15) Block assists 6 (vs. Loyola 1/3/14) Solo blocks 1 (two times) Total blocks 6 (vs. Loyola 1/3/14)

#### Season Highlights

- Collected six kills on a .500 clip, three blocks and three digs vs. MCK (1/14)
- Had nine kills on a .571 clip, two aces, five digs and five blocks vs. CSUN (1/19)
- Contributed four kills and four digs vs. USC (2/10)
- Added six kills vs. STAN (2/24)



Double Figures Stat Total High Kills Digs 0 0 0 Double-doubles

Κ

Date

D

Zach Eschenberg • 6

6-6 • Freshman • OH • Newbury Park, Calif. • Newbury Park HS

Career Stats

TA Pct Ast SA SE Year S RE Dig BS BA BE BHE Pts 3 .333 0 2017 4 9 0 0 0 0 0 4.5 4 1 1 Career 3 .333 0 0 0

#### Records

Season Highs Kills 2 (vs. UCSD, 2/18) Attempts 4 (two times)
Hitting % (min. 8 att.) .000 Service aces 0 Assists 0 Digs 2 (two times)

Block assists 1 (vs. UCSD, 2/17) Solo blocks 0 Total blocks 1 (vs. UCSD, 2/17)

Career Highs Kills 2 (vs. UCSD, 2/18/17) Attempts 4 (two times) Hitting % (min. 8 att.) .000 Service aces 0 Assists () Digs 2 (two times)

Block assists 1 (vs. UCSD, 2/17/17) Solo blocks 0 Total blocks 1 (vs. UCSD, 2/17/17)

- Had a kill in his first match vs. MCK (1/14)
- Collected a kill, two digs and a block vs. UCSD
- Added two kills and two digs vs. UCSD (2/18)



Double Figures Stat Total High Kills Digs Ω  $\Omega$ Blocks 0 Double-doubles

> Κ D

Date

Taylor Richards • 7

6-2 • Sophomore • L • Provo, Utah • Timpanogos HS

Career Stats

RE Dig BS BA BE BHE Pts Year 2017 S 3 K F TA Pct Ast SA SE 0 0 N/A 0 0 0 0 0 0 0 0 0 0 0.0 N/A 0 Career 3 0 0 0 0 0 0 0 0 0.0

Records

Season Highs Kills 0 Attempts 0 Hitting % (min. 8 att.) .000

Service aces 0 Assists 0 Dias 0 Block assists 0 Solo blocks 0 Total blocks 0

Career Highs Kills 0 Attempts 0 Hitting % (min. 8 att.) .000 Service aces 0 Assists 0 Digs 0 Block assists 0 Solo blocks 0

Total blocks 0

#### **Season Highlights**



Double Figures High Stat Kills Ω  $\Omega$ 15 Digs 6 Blocks

Κ

Date

Double-doubles

D

Erik Sikes • 8

6-2 • Junior • L • Laguna Niguel, Calif. • Santa Margarita Catholic

Career Stats

TA Pct BA BE BHE Pts Year S SA SE RE Dig BS Ast 10 2015 0 0 0 N/A 0 0 0 0 0.0 4 0 5 0 2016 97 0 0 0 N/A 42 0 0 37 195 0 0 0 0 0.0 54 2017 0 N/A 24 0 0 0 0 11 139 0 0 0 0 0.0 Career 161 0 N/A 70 0 49 339 0 Ω 0.0

Records

Season Highs Kills 0 Attempts 0 Hitting % (min. 8 att.) .000 Service aces 0 Assists 4 (vs. UH, 3/18) Digs 15 (two times) Block assists 0 Solo blocks 0 Total blocks 0

Career Highs Kills 0 Attempts 0
Hitting % (min. 8 att.) .000
Service aces 0 Assists 5 (vs. LBSU, 1/23/16) Digs 15 (two times) Block assists 0 Block solos 0 Total blocks 0

#### **Season Highlights**

- Had nine digs in his first match of the season vs. CSUN (1/19)
- Contributed seven digs vs. UCI (1/27)
- Collected 11 digs and two assists vs. UCLA (2/3)
- Added 12 digs vs. USC (2/10)
- Had a career-high 15 digs vs. STAN (2/24)
- Contributed eight digs and three assists vs. STAN (2/23)
- Collected 12 digs and two assists vs. PEP (3/11)
- Added six digs and four assists vs. UH (3/18)
- Had 13 digs vs. LBSU (3/24)
- Contributed 15 digs vs. UCSB (3/7)



Double Figures Stat Total High Kills 0 0 Digs Blocks 0 0 Double-doubles

Κ

Date

Andrew Lincoln • 9

6-7 • Freshman • S • Phoenix, Ariz. • Brophy College Preporatory

Career Stats

Year S TΑ Pct Ast SA SE Dig BS BA BE BHE Pts RE 2016 0 N/A 0 0 0 0 0 0 0 0 0 0 0 0.0 3 8 2 6 0 0 0 0 27 1 .000 5 0 3.0 Career 27 3 .000 8 6 3.0

Records

Season Highs Kills 1 (vs. UCSD, 2/18) **Attempts** 3 (vs. UCSD, 2/18) Hitting % (min. 8 att.) .000 Service aces 1 (two times) Assists 4 (vs. CUI, 1/13) Digs 2 (vs. MCK, 1/12) Block assists 0 Solo blocks 0 Total blocks 0

Career Highs Kills 1 (vs. UCSD, 2/18/17) Attempts 3 (vs. UCSD, 2/18/17) Hitting % (min. 8 att.) .000 **Service aces** 1 (two times) **Assists** 4 (vs. CUI, 1/13/17) **Digs** 2 (vs. MCK, 1/12/17) Block assists 0 Solo blocks 0 Total blocks 0

- Contributed his first career ace and assist vs. LU (1/6)
- Collected four assists vs. CUI (1/13)
- Had a kill vs. UCSD (2/18)



Double Figures Stat Total High Kills Digs 12 0 Blocks Double-doubles Date D K 2/24 STAN 14 12

10

3/24 LBSU 20

#### Jake Langlois • 10

6-10 • Senor • MB • San Jose, Calif. • Santa Teresa HS

Career	Stats														
Year	S	K	Ε	TA	Pct	Ast	SA	SE	RE	Dig	BS	BA	BE	BHE	Pts
2014	10	10	9	34	.029	0	1	5	1	5	0	4	1	0	13.0
2015	77	246	91	625	.248	12	8	42	25	125	2	71	8	0	291.5
2016	98	293	85	668	.311	16	34	44	31	136	4	88	18	0	375.0
2017	80	308	86	626	.355	14	45	61	33	113	2	49	5	2	379.5
Career	265	857	271	1950	3 .300	42	88	152	90	379	8	212	32	2	1,059.0

#### Records

Season Highs Kills 20 (vs. LBSU, 3/24) Attempts 44 (vs. LBSU, 3/24) Hitting % (min. 8 att.) .647 (vs. LBSU, 3/24) Service aces 5 (vs. CBU, 3/3) Assists 2 (four times) **Digs** 12 (vs. STAN, 2/24) Block assists 8 (vs. STAN, 2/24) **Solo blocks** 1 (vs. UH, 3/17) Total blocks 8 (vs. STAN, 2/24)

Career Highs Kills 24 (vs. PEP 3/19/16) Attempts 47 (vs. USC 2/12/15) Hitting % (min. 8 att.) .647 (vs. LBSU, 3/24/17) **Service aces** 5 (vs. CBU, 3/3/17) Assists 2 (seven times) **Digs** 13 (vs. UCLA 1/17/15) Block assists 8 (two times) Block solos 1 (seven times) Total blocks 8 (two times)

#### Season Highlights

- Collected 14 kills, six digs and four aces vs. LUC
- Had 13 kills and six digs vs. CUI (1/13)
- Added 17 kills and seven digs vs. UCI (1/27)
- Contributed 12 kills, four blocks and three aces vs. UCI (1/28)
- Collected 11 kills on a career-high tying .556 cllp and a match-high five digs vs. UCLA (2/4)
- Had 12 kills and four digs vs. USC (2/10)
- Added a match-high 17 kills vs. UCSD (2/17)
- Contributed 14 kills, 12 digs and eight blocks vs.
- Collected 15 kills and five aces vs. CBU (3/3)
- Had a season-high 19 kills and three blocks vs. PEP (3/11)
- Added 12 kills and six blocks vs. UH (3/18)
- Collected 11 kills on a .647 clip vs. PU (3/21)
- Contributed 20 kills and 10 digs vs. LBSU (3/24)
- Collected nine kills and four aces vs. UCSB (4/7)



Stat Total High Kills 10 25 Digs Blocks Ω Ω Double-doubles

Double Figures

D 2/3 UCLA 28

#### Ben Patch • 13

6-9 • Junior • OPP • Provo, Utah • Provo HS

Year Ε TA Pct Ast SA SE RE Dig BS BA BE BHE Pts 2013 116 418 149 866 .311 7 18 92 126 4 10 93 402 113 763 .379 9 15 85 108 0 66 11 450.0 198 64 379 .354 4 8 49 65 22 218.0 1 0 Career 253 1018 326 2008 .345 20 41 226 4 299 5 1,156.5

#### Records

Season Highs Kills 28 (vs. UCLA, 2/3) **Attempts** 51 (vs. LUC, 1/7) **Hitting % (min. 8 att.)** .667 (vs. MCK, 1/12) Service aces 2 (three times) **Assists** 2 (vs. LÚ, 1/6) Digs 11 (vs. UCLA, 2/3) Block assists 4 (vs. CSUN, 1/19) Solo blocks 1 (vs. UCI, 1/27) Total blocks 4 (two times)

Career Highs Kills 35 (vs. UCI 3/1/13) Attempts 64 (vs. UCI 3/1/13) Hitting % (min. 8 att.) .800 (vs. Lewis 1/12/13) **Service aces** 3 (vs. CBU, 2/20/16) **Assists** 2 (vs. LU, 1/6/17) Digs 11 (two times) Block assists 6 (four times) Block solos 1 (five times) Total blocks 6 (five times)

#### **Season Highlights**

- Added 25 kills and eight digs vs. LUC (1/7)
- Had 16 kills, seven digs and four blocks vs. CSUN (1/19)
- Collected 24 kills and six digs vs. CSUN (1/20)
- Contributed a double-double of 28 kills and a career-high tying 11 digs vs. UCLA (2/3)
- Added seven kills on a .455 clip and four digs vs. LBSU (3/25)
- Had 14 kills and nine digs vs. UCSB (4/7)



Double Figures Total High Stat Kills Digs Ω Blocks Double-doubles

Κ D

Date

#### Storm Fa'agata-Tufuga • 14

6-3 • Freshman • OH • Long Beach, Calif. • Lakewood HS

Career Stats S K Year F TA Pct Ast SA SE RE Dig BS BA BE BHE Pts 2017 24 43 19 105 .229 3 Career 24 43 19 105 .229 3 22 22 7 7 7 7 31 0 13 3 0 56.5 31 0 13 3 56.5

#### Records

Season Highs Kills 10 (vs. UCSD, 2/17) Attempts 18 (vs. UCSD, 2/18) Hitting % (min. 8 att.) .471 (vs. UCSD, 2/17) Service aces 2 (three times) **Assists** 2 (vs. UCSD, 2/17) **Digs** 7 (vs. CUI, 1/13) Block assists 3 (vs. CSUN, 1/19) Solo blocks ()

Total blocks 3 (vs. CSUN, 1/19)

Career Highs Kills 10 (vs. UCSD, 2/17/17) Attempts 18 (vs. UCSD, 2/18/17) Hitting % (min. 8 att.) .471 (vs. UCSD, 2/17/17) Service aces 2 (three times)
Assists 2 (vs. UCSD, 2/17/17)
Digs 7 (vs. CUI, 1/13/17) **Block assists** 3 (vs. CSUN, 1/19/17) Solo blocks () Total blocks 3 (vs. CSUN, 1/19/17)

- Had two kills in his first career match vs. LUC
- Collected six kills and four digs vs. MCK (1/14)
- Added four kills, three blocks, three digs and two aces vs. CSUN (1/19)
- Contributed 10 kills, two aces, two blocks and five digs vs. UCSD (2/17)
- Had six kills and two blocks vs. STAN (2/24)



 Double Figures

 Stat
 Total
 High

 Kills
 11
 15

 Digs
 0
 0

 Blocks
 0
 0

 Double-doubles
 D
 0

#### **Brenden Sander • 15**

6-4 • Junior • OH • Huntington Beach, Calif. • Huntington Beach Union HS

S K Ε TA Pct Ast SA SE RE Dig BS BA BE BHE Pts Year 72 163 64 381 .260 8 14 52 26 62 29 0 192.5 2015 0 105 335 82 641 .395 9 31 105 38 110 77 2 405.5 71 203 81 451 .271 14 22 76 21 70 3 42 3 0 249.0 2017 Career 248 701 227 1473.322 31 67 233 85 242 5 148 5 847.0

### **Records**Season Highs

Kills 15 (two times)
Attempts 38 (vs. LBSU, 3/24)
Hitting % (min. 8 att.) .625 (vs. PU, 3/21)
Service aces 4 (two times)
Assists 3 (vs. STAN, 2/23)
Digs 7 (vs. PEP, 3/11)
Block assists 6 (vs. LBSU, 3/24)
Solo blocks 1 (two times)

Total blocks 6 (vs. LBSU, 3/24)

Career Highs
Kills 19 (vs. UCSB, 4/21/16)
Attempts 47 (vs. USC, 4/25/15)
Hitting % (min. 8 att.) .667 (two times)
Service aces 4 (four times)
Assists 3 (two times)
Digs 10 (vs. UH, 4/18/15)
Block assists 7 (vs. UCLA, 4/1/16)
Block solos 1 (four times)
Total blocks 7 (vs. UCLA, 4/1/16)

#### Season Highlights

- Contributed nine kills and four digs vs. LUC (1/7)
- Added 15 kills and five digs vs. CSUN (1/20)
- Had 15 kills and five blocks vs. UCI (1/27)
- Collected 12 kills, two aces and four digs vs. UCLA (2/3)
- Contributed seven kills on a .600 clip in two sets vs. USC (2/10)
- Added 10 kills, four digs and three blocks vs. STAN (2/23)
- Had 14 kills, five digs and four block vs. CBU (3/3)
- Collected 14 kills and four aces vs. PEP (3/10)
- Contributed 14 kills and four blocks vs. UH (3/17)
- Added 13 kills, five digs and six blocks vs. LBSU (3/24)
- Had 11 kills on a .625 clip and six digs vs. PU (3/21)
- Collected eight kills, four aces and five blocks vs. UCSB (4/6)

 Double Figures

 Stat
 Total
 High

 Kills
 6
 14

 Digs
 1
 16

 Blocks
 0
 0

 Double-doubles
 Date
 K
 D

 3/24 LBSU 12
 16
 16

#### Tim Dobbert • 16

6-10 • Junior • OPP • Aichelberg, Germany • Claude Dornier Schule

Career	Stats														
Year	S	K	Ε	TA	Pct	Ast	SA	SE	RE	Dig	BS	BA	BE	BHE	Pts
2014	47	115	41	266	.278	3	9	36	1	51	2	42	2	0	147.0
2015	20	53	16	132	.280	3	7	16	0	31	0	15	1	0	67.5
2016	85	66	24	150	.280	2	6	15	0	30	1	39	0	0	92.5
2017	71	148	62	338	.254	12	12	38	0	74	4	41	4	1	184.5
Career	223	382	143	886	.270	20	34	105	1	186	7	137	7	1	491.5

#### Records Season Highs

Kills 14 (two times)
Attempts 33 (vs. LBSU, 3/24)
Hitting % (min. 8 att.) .500 (vs. USC, 2/10)
Service aces 3 (vs. LBSU, 3/24)
Assists 3 (vs. LBSU, 3/24)
Digs 16 (vs. LBSU, 3/24)
Block assists 7 (vs. STAN, 2/24)
Solo blocks 2 (vs. MCK, 1/12)
Total blocks 7 (vs. STAN, 2/24)

Career Highs
Kills 15 (vs. CSUN, 3/8/14)
Attempts 33 (vs. LBSU, 3/24/17)
Hitting % (min. 8 att.) .750 (vs. CSUN, 2/26/16)
Service aces 3 (three times)
Assists 3 (vs. LBSU, 3/24/17)
Digs 16 (vs. LBSU, 3/24/17)
Block assists 9 (vs. NJIT, 2/13/16)
Block solos 1 (two times)
Total blocks 9 (vs. NJIT, 2/13/16)

#### **Season Highlights**

- Had 14 kills and two blocks vs. MCK (1/14)
- Contributed 11 kills on a .500 clip, six digs and four blocks vs. USC (2/10)
- Collected 10 kills and three blocks vs. UCSD (2/18)
- Added nine kills and eight digs vs. STAN (2/23)
- Had eight kills, seven blocks and six digs vs. STAN (2/24)
- Contributed 12 kills and four digs vs. CBU (3/3)
- Collected 14 kills and eight digs vs. PEP (3/10)
- Added 11 kills and seven digs vs. UH (3/18)
- Had 12 kills, 16 digs, five blocks and three aces vs. LBSU (3/24)



Double Figures

Stat Total High

Kills 0 0
Digs 0 0
Blocks 0 0

Double-doubles

K D

Date

#### Joe Grosh • 17

6-7 • Senior • MB • Danville, Calif. • San Ramon Valley HS

Year S K F TA Pct Ast SA SE RE Dig BS BA BE BHE Pts 2013 Ω Ω N/A 0.0  $\cap$ Ω 0 0 0 Ω 0  $\cap$  $\cap$ 0 0 10 2014 29 34 10 66 .364 2 4 1 9 23 50.5 95 345 33 153.0 2015 84 25 203 8 17  $\cap$ 8 84  $\cap$ 10 200 0 2016 2 5 1 0 2 0 6 0 0 6.0 170 .312 79 130.0 2017 83 26 7 13 51 0 30 2 72 3 0 Career 206 210 62 444 .333 16 26 79 74 11 185 8 339.5

Career Highs

#### Records

Career Stats

Season Highs
Kills 7 (vs. CSUN, 1/19)
Attempts 12 (vs. MCK, 1/14)
Hitting % (min. 8 att.) .750 (vs. CSUN, 1/19)
Service aces 2 (three times)
Assists 2 (vs. USC, 2/10)
Digs 4 (two times)
Block assists 7 (vs. STAN, 2/24)
Solo blocks 1 (two times)
Total blocks 7 (vs. STAN, 2/24)

Kills 12 (vs. CBU 2/6/15)
Attempts 15 (two times)
Hitting % (min. 8 att.) .800 (vs. CBU 2/6/15)
Service aces 2 (four times)
Assists 2 (vs. USC, 2/10/17)
Digs 4 (three times)
Block assists 10 (vs. Lewis 1/10/15)
Block solos 3 (vs. STAN 3/7/15)
Total blocks 10 (vs. Lewis 1/10/15)

- Added a career-high tying four digs and two aces vs. LUC (1/7)
- Contributed four kills, three blocks and three digs vs. CUI (1/13)
- Collected seven kills on a .750 clip and had five blocks vs. CSUN (1/19)
- Had five kills, six blocks and three digs vs. UCI (1/27)
- Added five kills on a .571 clip and three blocks vs. UCLA (2/4)
- Contributed four blocks and two assists vs. USC (2/10)
- Collected six kills on a .500 clip and seven blocks vs. STAN (2/24)
- Had six blocks and two aces vs. CBU (3/3)
- Added six blocks and four kills vs. UH (3/17)
- Contributed five blocks and two aces vs. UCSB (4/6)



K D

Date

#### Miki Jauhiainen • 19

6-8 • Freshman • MB • Tampere, Finland • Kuortane HS

Career Stats

 Year
 S
 K
 E
 TA
 Pct
 Ast
 SA
 SE
 RE
 Dig
 BS
 BA
 BE
 BHE
 Pts

 2017
 53
 21
 8
 45
 .289
 6
 7
 18
 0
 9
 3
 38
 4
 0
 50.0

 Career
 53
 21
 8
 45
 .289
 6
 7
 18
 0
 9
 3
 38
 4
 0
 50.0

#### Records

Season Highs
Kills 4 (two times)
Attempts 7 (vs. UCSD, 2/18)
Hitting % (min. 8 att.) .000
Service aces 1 (seven times)
Assists 2 (vs. CUI, 1/13)
Digs 1 (nine times)
Block assists 8 (vs. UH, 3/18)
Solo blocks 1 (three times)

Total blocks 8 (vs. UH, 3/18)

Career Highs
Kills 4 (two times)
Attempts 7 (vs. UCSD, 2/18/17)
Hitting % (min. 8 att.) .000
Service aces 1 (seven times)
Assists 2 (vs. CUI, 1/13/17)
Digs 1 (nine times)
Block assists 8 (vs. UH, 3/18/17)
Solo blocks 1 (three times)
Total blocks 8 (vs. UH, 3/18/17)

#### **Season Highlights**

- Collected two kills and two blocks vs. CUI (1/13)
- Had an ace and a dig vs. CSUN (1/20)
- Contributed three blocks and a dig vs. UCI (1/27)
- Added a kill and three blocks vs. UCI (1/28)
- Collected a kill, block and dig vs. UCLA (2/3)
- Had two kills and four blocks vs. UCSD (2/17)
- Contributed four kills and three blocks vs. UCSD (2/18)
- Added a career-high eight blocks vs. UH (3/18)
- Collected six blocks and an ace vs. PU (3/21)
- Had three blocks vs. LBSU (3/25)



#### Sam Cagle • 20

6-6 • Freshman • MB • Escondido, Calif. • San Pasqual HS

Career Stats

S K TA Pct Ast SA SE RE Dig BS BA BE BHE Pts F Year 2017 N/A 0 0 Ω 0 0 Ω 0 0 0.0 0 0 0 0 0 0 N/A 0 0 0 0 Ω Career 0 0

#### Records

Season Highs
Kills 0
Attempts 0
Hitting % (min. 8 att.) .000
Service aces 0
Assists 0
Digs 0
Block assists 0
Solo blocks 0
Total blocks 0

Career Highs
Kills 0
Attempts 0
Hitting % (min. 8 att.) .000
Service aces 0
Assists 0
Digs 0
Block assists 0
Solo blocks 0
Total blocks 0

#### **Season Highlights**



# Double Figures Stat Total High Kills 0 0 Digs 0 0 Blocks 0 0

Double-doubles
Date K D

#### **Christian Rupert • 21**

6-7 • Sophomore • MB • Chalfont, Pa. • Central Bucks HS West

Career Stats

Year	S	K	E	TΑ	Pct	Ast	SA	SE	RE	Dig	BS	BA	BE	BHE	Pts
2015	0	0	0	0	N/A	0	0	0	0	0	0	0	0	0	0.0
2016	2	0	1	1	-1.00	0 0	0	0	0	0	0	0	0	0	0.0
2017	3	1	0	5	.200	0	0	0	0	1	0	0	0	0	1.0
Career	5	1	1	6	.000	0	0	0	0	1	0	0	0	0	1.0

#### Records

Season Highs
Kills 1 (vs. PU, 3/21)
Attempts 3 (vs. PU, 3/21)
Hitting % (min. 8 att.) .000
Service aces 0
Assists 0
Digs 1 (vs. UCSD, 2/18)
Block assists 0
Solo blocks 0
Total blocks 0

Career Highs
Kills 1 (vs. PU, 3/21/17)
Attempts 3 (vs. PU, 3/21/17)
Hitting % (min. 8 att.) .000
Service aces 0
Assists 0
Digs 1 (vs. UCSD, 2/18/17)
Block assists 0
Block solos 0
Total blocks 0

- Had his first career dig vs. UCSD (2/18)
- Collected his first career kill vs. PU (3/21)



Double Figures

Stat Total High

Kills 0 0

Digs 1 14

Blocks 0 0

Double-doubles

K D

Date

#### Mitchel Worthington • 22

5-8 • Freshman • L • Mesa, Ariz. • Desert Ridge HS

Career Stats

 Year
 S
 K
 E
 TA
 Pct
 Ast
 SA
 SE
 RE
 Dig
 BS
 BA
 BE
 BHE
 Pts

 2017
 42
 0
 0
 0
 N/A
 17
 0
 0
 16
 68
 0
 0
 0
 0
 0.0

 Career
 42
 0
 0
 0
 N/A
 17
 0
 0
 16
 68
 0
 0
 0
 0
 0.0

#### Records

Total blocks 0

Season Highs Kills 0 Attempts 0 Hitting % (min. 8 att.) .000 Service aces 0 Assists 3 (three times) Digs 14 (vs. CSUN, 1/20) Block assists 0 Solo blocks 0 Career Highs
Kills 0
Attempts 0
Hitting % (min. 8 att.) .000
Service aces 0
Assists 3 (three times)
Digs 14 (vs. CSUN, 1/20/17)
Block assists 0
Solo blocks 0
Total blocks 0

#### **Season Highlights**

- Had eight digs vs. LUC (1/7)
- Collected seven digs vs. MCK (1/12)
- Added a career-high 14 digs vs. CSUN (1/20)
- Contributed three assists and four digs vs. UCSD (2/17)
- Had seven digs and three assists vs. CBU (3/3)



 Double Figures

 Stat
 Total
 High

 Kills
 0
 0

 Digs
 0
 0

 Blocks
 0
 0

 Double-doubles
 blate
 K

#### Tanner Skabelund • 24

6-11 • Freshman • OH • Stevenson Ranch, Calif. • West Ranch HS

Career Stats

Year	S	K	Ε	TA	Pct	Ast	SA	SE	RE	Dig	BS	BA	BE	BHE	Pts
2016	0	0	0	0	N/A	0	0	0	0	0	0	0	0	0	0.0
2017	4	8	5	16	.188	1	0	6	0	2	0	0	0	0	8.0
Career	4	8	5	16	.188	1	0	6	0	2	0	0	0	0	8.0

#### Records

Season Highs
Kills 6 (vs. PU, 3/21)
Attempts 12 (vs. PU, 3/21)
Hitting % (min. 8 att.) .250 (vs. PU, 3/21)
Service aces 0
Assists 1 (vs. PU, 3/21)
Digs 2 (vs. PU, 3/21)
Block assists 0
Solo blocks 0
Total blocks 0

Career Highs
Kills 6 (vs. PU, 3/21/17)
Attempts 12 (vs. PU, 3/21/17)
Hitting % (min. 8 att.) .250 (vs. PU, 3/21/17)
Service aces 0
Assists 1 (vs. PU, 3/21/17)
Digs 2 (vs. PU, 3/21/17)
Block assists 0
Solo blocks 0
Total blocks 0

- Contributed a kill in his first match vs. UCSD (2/18)
- Added six kills, two digs and an assist vs. PU (3/21)

BYU VOLLEYBALL				BYU INDIVIDUAL MATCH/SEAS	ON RECORDS
Individual Single Match (Rally Scoring)		Total Blocks		.456 (250-53-436) Russell Holmes	2006
Kills No. Name	Date	No. Name 15 Futi Tavana vs. #6 Long Beach State	Date 04/21/12	Service Aces No. Name	Year
35 Ben Patch vs. #1 UC Irvine	03/01/13	15 Futi Tavana vs. #10 UCSB	03/27/10	55 Taylor Sander	2014
33 Mike Wall vs. #4 Stanford 32 Ben Patch vs. #6 UC Santa Barbara	04/20/02 <b>04/21/16</b>	14 Futi Tavana vs. #11 Hawaii 13 Michael Hatch vs. #5 UC Santa Barbara	03/16/12 04/24/14	51 Rafael Paal 45 Jake Langlois	2003 <b>2017</b>
32 Yosleyder Cala vs. #1 UC Irvine	03/10/06	13 Futi Tavana vs. #5 LBS	03/21/09	44 Taylor Sander	2012
31 Mike Wall vs. #1 UCLA 30 Ivan Perez vs. #9 Stanford	02/23/02 02/23/08	13 Scott Bunker vs. #1 Hawaii 12 Otavio Souza vs. USCB	04/14/01 01/08/11	42 Taylor Sander 41 Taylor Sander	2013 2011
30 Nike Wall vs. #10 Lewis	02/23/08	12 Russell Holmes vs. #5 CSUN	01/13/06	39 Rafael Paal	2002
30 Jonathan Alleman vs. #12 Stanford	01/17/03	6 players/instances with 11		38 Victor Batista	2005
30 Mike Wall vs. #15 Pacific	01/19/02	Assists		35 Casey Patterson 34 Jake Langlois	2005 <b>2016</b>
Kills in 3 Games		No. Name	Date	33 Carlos Moreno	2003
No. Name 24 Ivan Perez vs. #9 Stanford	Date 02/23/08	84 Carlos Moreno vs. #6 Stanford 79 Carlos Moreno vs. #1 Pepperdine	04/20/02 04/26/03	33 Taylor Evans	2005
23 Victor Batista vs. #10 UCSB	01/21/05	77 Carlos Moreno vs. #5 Pepperdine	03/13/04	Total Blocks	
22 Ben Patch vs. #7 Hawaii	<b>03/02/16</b> 03/25/05	76 Carlos Moreno vs. #10 CSUN 75 Hector Lebron vs. #1 Hawaii	04/19/03 04/14/01	No. Name 178 Scott Bunker	Year 2000
22 Ivan Perez vs. #7 Long Beach State 21 Joe Hillman vs. #5 CSUN	03/25/05	74 Carlos Moreno vs. #1 UCLA	02/23/02	172 Russell Holmes	2008
six players/instances with 20		Direc		169 Futi Tavana	2009
Kills in 4 Games		Digs No. Name	Date	168 Russ Lavaja   165 Russell Lavaja	2012 2010
No. Name	Date	21 Joel Silva vs. #13 Hawaii	04/03/08	155 Michael Burke	2003
30 Ivan Perez vs. #9 Stanford 27 Taylor Sander vs. #3 Stanford	02/23/08 04/26/12	18 Jaylen Reyes vs. Stanford 17 Jaylen Reyes vs. #8 USC	03/07/15 04/25/15	155 Russell Holmes 149 Michael Hatch	2006 2016
26 Robb Stowell vs. #8 Long Beach State	04/20/12	16 Tim Dobbert vs. #1 Long Beach State	03/24/17	147 Chris Gorny	2002
26 Ivan Perez vs. #4 Long Beach State	03/21/08	16 Jaylen Reyes vs. #3 Stanford 16 Robb Stowell vs. #11 Hawaii	04/26/12 03/16/12	145 Futi Tavana 144 Futi Tavana	2012 2011
<ul><li>Joe Hillman vs. #5 Pepperdine</li><li>Ben Patch vs. #11 Loyola-Chicago</li></ul>	03/13/04 <b>01/07/17</b>	16 Ivan Perez vs. #9 Stanford	02/22/08	144 Fuli lavalla	2011
24 Ben Patch vs. #14 CSUN	01/20/17	16 Andrew Stewart vs. #5 Pepperdine	04/26/08	Block Solos	\/
24 Jake Langlois vs. #8 Pepperdine five additional players/instances with 24	03/19/16	16 Fernando Pessoa vs. #1 UCLA 16 Brian Rowley vs. #13 USC	02/23/02 02/11/06	No. Name 28 Russell Holmes	Year 2007
iivo additional playoro/inotanoco with 2 i		13 players/instances with 15		20 Scott Bunker	2001
Total Attempts No. Name	Date			20 Michael Burke 19 Rob Neilson	2005 2005
64 Ben Patch vs. #1 UC Irvine	03/01/13			17 Futi Tavana	2010
58 Taylor Sander vs. #7 UC Irvine	01/17/14	Lasticidad Circula Conserva (Della Consider)		16 Futi Tavana 16 Futi Tavana	2009 2011
58 Taylor Sander vs. #11 Hawaii 58 Ivan Perez vs. #6 UC Irvine	03/16/12 02/15/08	Individual Single Season (Rally Scoring) Kills		16 Full lavaria	2011
57 Mike Wall vs. #1 UCLA	02/23/02	No. Name	Year	Block Assists	V
<ul><li>56 Taylor Sander vs. #3 Stanford</li><li>54 Mike Wall vs. #2 Pepperdine</li></ul>	05/01/14 03/03/01	534 Mike Wall 506 Taylor Sander	2002 2014	No. Name 157 Russ Lavaja	Year 2012
54 Yosleyder Cala vs. #1 UC Irvine	03/10/06	492 Fernando Pessoa	2004	157 Russell Holmes	2008
<ul><li>53 Taylor Sander vs. #9 Long Beach State</li><li>51 Ben Patch vs. #11 Loyola-Chicago</li></ul>	03/24/12 <b>01/07/17</b>	463 Andrew Stewart 461 Taylor Sander	2010 2013	153 Futi Tavana   148 Russell Lavaja	2009 2010
51 Robb Stowell vs. UC San Diego	02/11/12	451 Taylor Sander 458 Ivan Perez	2013	144 Michael Hatch	2016
Tabal Allamata in O. Oanna		440 Jonathan Alleman	2003	144 Futi Tavana 143 Michael Burke	2011 2003
Total Attempts in 3 Games No. Name	Date	435 Taylor Sander 427 Joaquin Acosta	2012 2002	143 Russell Holmes	2006
41 Ivan Perez vs. #7 LBS	03/25/05	418 Ben Patch	2013	142 Scott Bunker	2001
40 Yosleyder Cala vs. #1 Pepperdine 38 Ivan Perez vs. #9 Stanford	02/04/06 02/23/08	418 Jonathan Alleman 418 Joe Hillman	2004 2004	Assists	
37 Jake Langlois vs. #9 Pepperdine	03/11/17		2001	No. Name	Year
37 Mike Wall vs. #1 UCLA 37 Joe Hillman vs. #5 CSUN	02/23/02 01/16/04	Kills Per Game No. Name	Year	1,689 Carlos Moreno 1,567 Carlos Moreno	2004 2003
000 1 min tan ve. ne eeerv	01/10/01	4.90 Mike Wall	2002	1,457 Rob Neilson	2005
Total Attempts in 4 Games No. Name	Doto	4.89 Taylor Sander	2012 2014	1,372 Carlos Moreno 1,245 Rob Neilson	2002 2006
55 Taylor Sander vs. #3 Long Beach State	Date 03/07/14	4.60 Taylor Sander 4.50 Ben Patch	2014 <b>2017</b>	1,235 Hector Lebron	2001
55 Taylor Sander vs. #3 Stanford	04/26/12	4.41 Mike Wall	2001	1,203 Reed Chilton	2010
54 Mike Wall vs. #15 Pacific	01/19/02	4.32 Ben Patch 4.32 Ivan Perez	<b>2016</b> 2008	Digs	
Hitting Percentage (K-E-TA) *minimum 12 kills	5.	4.08 Robb Stowell	2011	No. Name	Year
% Name .923 (12-0-13) Michael Burke vs. USC	Date 04/15/04	4.03 Joaquin Acosta 4.03 Fernando Pessoa	2002 2004	249 Joel Silva 249 Joel Silva	2009 2008
.857 (18-0-21) Jonathan Alleman vs. G. Mason	03/27/04		2001	236 Ivan Perez	2008
.857 (12-0-14) Yosleyder Cala vs. Stanford .800 (12-0-15) Joe Grosh vs. Cal Baptist	03/03/06 <b>02/06/15</b>	Total Attempts No. Name	Year	230 Shawn Olmstead 224 Jaylen Reyes	2004 2015
.800 (12-0-15) Ben Patch vs. #13 Lewis	01/12/13	1,021 Taylor Sander	2014	223 Andrew Stewart	2010
.765 (14-1-17) Joaquin Acosta vs. Concordia .765 (13-0-17) Taylor Evans vs. UC San Diego	03/08/02 02/16/06	1,020 Mike Wall 976 Andrew Stewart	2002 2010	223 Joel Silva 206 Brian Rowley	2010 2005
.762 (17-1-21) Taylor Sander vs. #5 Pepperdine		965 Taylor Sander	2010	199 Jaylen Reyes	2014
.750 (16-1-20) Taylor Sander vs. #12 CSUN	03/29/12 03/09/02	947 Taylor Sander	2013	195 Erik Sikes 185 Rafael Paal	<b>2016</b> 2002
.750 (18-0-24) Luka Slabe vs. #9 Lewis .750 (16-1-20) Taylor Sander vs. #12 Cal Baptis		901 Ivan Perez 879 Robb Stowell	2008 2012	184 Rafael Paal	2002
		878 Fernando Pessoa	2004	Sate Played	
Service Aces No. Name	Date	866 Ben Patch 854 Andrew Stewart	<b>2013</b> 2009	Sets Played No. Name	Year
9 Taylor Sander vs. UC San Diego	01/18/14	835 Robb Stowell	2010	125 Jonathan Alleman	2004
8 Kevin Sagers vs. Loyola Marymount 7 Taylor Evans vs. USC	02/11/11 03/04/05	Hitting Percentage (K-E-TA)		125 Shawn Olmstead 122 Fernando Pessoa	2004 2004
6 Taylor Sander vs. #3 UCLA	04/06/12	% Name	Year	121 Carlos Moreno	2004
<ul><li>6 Yosleyder Cala vs. #2 Hawaii</li><li>5 Jake Langlois vs. Cal Baptist</li></ul>	04/15/06 <b>03/03/17</b>	.524 (163-22-269) Matt Olsen	2001 <b>2016</b>	118 Russ Lavaja 118 Josue Rivera	2012 2012
5 Rafael Paal vs. Lewis	05/03/17	.508 (153-25-252) Price Jarman .506 (196-32-324) Michael Burke	2016 2004	118 Joe Hillman	2004
25 players/instances with four		.476 (125-18-225) Price Jarman	2017	118 Andrew Stewart 117 Taylor Sander	2010 2013
		.450 (272-52-474) Michael Burke .458 (251-53-432) Victor Batista	2005 2004	111 Taylor Sariue	2013
		.458 (302-57-535) Michael Burke	2003		
		•		•	

BYU	VOLLEYBALL				BYU INDIVIDUA	L CAREER/	ТЕАМ МАТСН	l & SEASO	N RECORDS
Individu	ual Career Records (Rall	v Scorina)	1.60	Hector Lebron	1997-01	I			
Kills	( )	5,	1.55	Futi Tavana	2006-12	Assists			
No.	Name	Years Played	1.49	Matt Olsen	1995, 00-01	No.	Game		Date
1,743	Taylor Sander	2011-14	1.38	Michael Hatch	2013-16	91 (5G)	vs. #6 Stanford		Apr 20, 2002
1,557	Robb Stowell	2007-12	1.37	Russ Lavaja	2009-2013	85 (5G)	at #1 UCLA	_	Feb 23, 2002
1,494	Ivan Perez	2005-08	Assists			83 (5G) 82 (5G)	at #1 Pepperdin vs. #4 Stanford	е	Apr 26, 2003
1,433	Mike Wall	1999-02 2000-02	No.	Name	Years Played	82 (4G)	vs. #4 Starilord vs. #5 Pepperdii	ne	Jan 12, 2002 Mar 13, 2004
1,088 1,013	Joaquin Acosta Jonathan Alleman	2000-02	4,284	Hector Lebron	1997-01	02 (40)	vs. #5 i eppeidii	iic	Iviai 10, 2004
1,013	Johan an Alleman	2001-04	3,161	Yamil Perez	2006-10	Digs			
Kills Per	Game		3,061	Carlos Moreno	2002-04	No.	Game		Date
No.	Name	Years Played	2,790	Rob Neilson	2003-06	69 (5G)	at #11 Hawaii		Mar 16, 2012
4.86	Mike Wall	1999-02	2,198	Joe Kauliakamoa	2008-12	68 (4G)	at #13 Hawaii		Apr 3, 2008
4.26	Taylor Sander	2011-14	1,921	Brian Congelliere	2005-08	66 (5G)	at #6 UC Irvine		Feb 15, 2008
4.02	Ben Patch	2013-present				60 (5G)	at #5 Stanford		Apr 10, 2009
3.89	Joaquin Acosta	2000-01	Digs	Maria	Varia Dia sal	56 (5G)	vs. #5 Pepperdii		Apr 26, 2008
3.82	Ivan Perez	2005-08	No. 925	Name Joel Silva	Years Played 2007-10	<b>53 (5G)</b> 53 (4G)	vs. #1 Long Be vs. #3 Stanford	acn State	<b>Mar 24, 2017</b> Apr 26. 2012
3.70	Robb Stowell	2007-12	762	Jaylen Reyes	2012-15	53 (4G) 53 (3G)	at #13 Hawaii		Apr 4, 2008
3.35	Russell Holmes	2005-08	672	Ivan Perez	2005-08	four matches			Apr 4, 2006
Total Atte	emnts		629	Fernando Pessoa	2001-04	loui materie.	3 WILLI OZ		
No.	Name	Years Played	616	Robb Stowell	2007-12				
3,464	Taylor Sander	2011-14	586	Taylor Sander	2011-14				
3,409	Robb Stowell	2007-12	449	Jonathan Alleman	2001-04				
2,888	Ivan Perez	2005-08	431	Mike Wall	1999-02				
2,802	Mike Wall	1999-02					le Season (RS)		V
2,162	Joaquin Acosta	2000-02	Games P			Kills		No. 1,936	Year 2004
2,008	Ben Patch	2013-present	No.	Name	Years Played	No.	Year 2004	1,782	2010
1,952	Jonathan Alleman	2001-04	431	Jaylen Reyes	2012-15	2,056 1,880	2010	1,765	2003
			426	Russ Lavaja	2009-13	1,866	2003	1,702	2002
	ercentage		414	Russell Holmes	2005-08	1,807	2002	1,646	2005
%	Name	Years Played	412	Robb Stowell	2007-12	1,765	2009	1,631	2008
.494	Russell Holmes	2005-08	409	Taylor Sander	2011-14	1,752	2005	1,623	2009
.479	Price Jarman	2014-present	404 391	Futi Tavana Ivan Perez	2006-12 2005-08			1,547 1,544	2012 2006
.470	Mike Burke	2003-05	376	Fernando Pessoa	2001-04	Total Attempt		1,544	2000
.411	Michael Hatch	2013-16 2006, 09-12	362	Michael Hatch	2013-16	No. 3,894	Year 2010	Digs	
.401 .378	Futi Tavana Victor Batista	2006, 09-12	002	Wichaerriaterr	2010 10	3,859	2004	No.	Year
.350	Taylor Sander	2011-14	T	in alla Matala (Dalli : Cassina)		3,760	2009	1,239	2010
.348	Jonathan Alleman	2001-04		ingle Match (Rally Scoring)		3,650	2008	1,178	2008
.345	Ben Patch	2013-present	Kills No.	Como	Data	3,613	2003	1,085 1,084	2009 2012
			91	Game vs. #4 Stanford	Date Apr 20, 2002	3,546	2002	1,084	2012
Service /	Aces		89	at #1 UCLA	Feb 23, 2002	Hitting Percer	ntana	994	2003
No.	Name	Years Played	87	vs. #4 Stanford	Jan 12, 2002	%	Year	955	2002
182	Taylor Sander	2011-14	87	at #1 Pepperdine	Apr 26, 2003	.370	2001	936	2014
91	Ivan Perez	2005-08	0.	ас и г г оррогано	7 p. 20, 2000	.361	2004	1	
90	Rafael Paal	2002-08	Total Atte	empts		.360	2016	Wins	V
88	Jake Langlois	2014-present	No.	Game	Date	.343	2007	No. 29	Year 2004
80	Victor Batista	2004-06	185 (5G)	at #2 Long Beach State	Jan 30, 2004	.340 .340	2003 2002	27	2016
73	Carlos Moreno	2002-04	179 (5G)	at #1 UCLA	Feb 23, 2002	.340	2002	26	2013
63	Robb Stowell	2007-12	175 (5G)	vs. Penn State	Jan 6, 2005	Block Solos		25	2008
58	Jonathan Alleman	2001-04	169 (5G)	at #1 Pepperdine	Apr 26, 2003	No.	Year	24	2012
Block As	peiete		169 (5G)	at #5 Stanford	Apr 10, 2009	78	2004	23	2017
No.	Name	Years Played	166 (4G)	at #10 CS Northridge	Mar 22, 2003	70	2005	Consecutive	Mino
565	Futi Tavana	2006, 09-12	164 (5G)	vs. #1 Hawaii	Apr 14, 2001	67	2009	No.	Year
538	Russ Lavaja	2009-13	Litting D	ercentage		63 58	2010 2003	21	2004
482	Michael Hatch	2013-16	%	Game	Date	55	2007	15	2017
477	Russell Holmes	2005-08	.655	at #6 USC	Jan 31, 2001			13	2016
357	Scott Bunker	1998-01	.573	at UC San Diego	Feb 16, 2006	Block Assists		12	2008
346	Michael Burke	2003-05	.556	vs. USC	Apr 8, 2016	No.	Year	11 11	2013 2010
317	Hector Lebron	1997-01	.545	vs. #5 Pepperdine	Mar 28, 2013	720 699	2010 2012	10	2016
D:	i.		.537	vs. Stanford	Mar 3, 2006	675	2009	10	2002
Block So		Vooro Diened	.537	vs. Stanford	Mar 4, 2006	665	2001	10	2001
No. 61	Name Russell Holmes	Years Played 2005-08	.536	vs. #12 CSUN	Feb 26, 2016	635	2016	M- 10	
60	Futi Tavana	2006-12				612	2014	Most 3-0 Wi	
46	Russ Lavaja	2009-13	Service A		D.1.	611	2008	No. 17	Year 2016
42	Michael Burke	2003-15	No.	Game	Date May 1, 2002	586	2004	15	<b>2010 2017</b>
31	Scott Bunker	1998-01	16 15	vs. #10 Penn State vs. UC San Diego	May 1, 2003	Total Blocks		15	2001
31	Victor Batista	2004-06	13	vs. UC San Diego at UC Santa Barbara	Jan 18, 2014 <b>Apr 6, 2017</b>	No.	Year	14	2013
31	Mac Wilson	1998-01	13	at #8 CS Northridge	Apr 1, 2005	423	2010	12	2014
28	Rob Neilson	2003-06	12	at #11 Loyola-Chicago	Jan 7, 2017	403.5	2009	11	2011
25	Carlos Moreno	2002-04	11	vs. Cal Baptist	Mar 3, 2017	398.5	2012	Most 3-1 Wi	ns
_			11	at Loyola-Chicago	Feb 11, 2011	381.5 371.0	2001 2004	No.	Year
Total Blo			11	at USC	Mar 4, 2005	342.5	2004	12	2010
No.	Name	Years Played	11	at #11 Pacific	Mar 12, 2005	340.5	2003	10	2004
625	Futi Tavana	2006-12	six match	nes with 10				9	2006
584 538	Russ Lavaja Russell Holmes	2009-13 2005-08				Service Aces		9	2008
500	Michael Hatch	2013-16	Total Bloo			No.	Year	8	2016 2002
388	Michael Burke	2003-05	No.	Game	Date Mar 27, 2010	174 152	2005 2003	8	2002
388	Scott Bunker	1998-01	24.5	vs. #10 UCSB	Mar 27, 2010	149	2003 <b>2017</b>		
339	Victor Batista	2004-06	22.5 21.5	at UC San Diego at #11 Hawaii	Feb 11, 2012	149	2014	Most 3-2 Wi	
338	Hector Lebron	1997-01	21.5	at #11 Hawaii vs. #7 UC Irvine	Mar 16, 2012 Apr 21, 2001	136	2011	No.	Year
			21.0	at #2 Long Beach State	Apr 21, 2001 Jan 30, 2004	134	2002	8	2012
Blocks F	Per Game		20.5	vs. #5 Long Beach State	Mar 20, 2009	121	2016	6	2013 2004
No.	Name	Years Played	20.5	vs. #5 Long Beach State	Mar 21, 2009	119 115	2009 2006	6	2004
1.76	Scott Bunker	1998-01	20.5	at #5 Stanford	Apr 10, 2009	115	2008	5	2009
1.75	Mac Wilson	1998-01	20.5	vs. #1 Hawaii	Apr 14, 2001	1			
			•			•		•	

BYU VOLLEYBALL 2017 STATS

#### Volleyball Box Score The Automated ScoreBook #3 BYU vs #6 Lewis (Jan 06, 2017 at Romeoville, IL)

#### Volleyball Box Score The Automated ScoreBook #3 BYU vs #11 Loyola Chicago (Jan 07, 2017 at Chicago, Ill.)

# BYU	Attack Serve Block SKETA Pct Ast SA SERE Dig BS BA BE BI	Pts # BYU	Attack S K E TA Pct	Serve Block Ast SA SE RE Dig BS BA BE BH Pts
1 Price Jarman		- 1 Price Jarman	4 5 3 14 .143	1 1 0 0 1 1 3 0 0 -
4 Leo Durkin	3 1 1 2 .000 36 0 1 0 4 1 2 0	- 4 Leo Durkin	4 3 0 3 1.000	51 2 2 1 5 0 1 0 0 -
10 Jake Langlois	3 13 6 22 .318 0 2 1 1 4 0 0 0		4 14 6 33 .242	51 2 2 1 5 0 1 0 0 - 0 4 3 2 6 0 0 0 0 -
13 Ben Patch		- 13 Ben Patch	4 25 8 51 .333	0 2 3 0 8 0 2 0 0 -
15 Brenden Sander	3 6 3 20 .150 0 3 6 0 2 0 1 0		4 9 5 23 .174	1 1 3 3 4 1 0 0 0 -
17 Joseph Grosh		- 17 Joseph Grosh	4 1 1 5 .000	0 2 2 0 4 0 0 0 0 -
9 Andrew Lincoln	3 0 0 0 .000 1 1 1 0 0 0 0 0	- 9 Andrew Lincoln	4 0 0 0 .000	0 0 0 0 0 0 0 0 -
16 Tim Dobbert	3 0 0 0 .000 0 0 0 0 0 0 0	- 14 Storm Fa'agata	1 2 1 4 .250	0 0 0 1 0 0 0 0 0 -
19 Miki Jauhiainen	1 0 0 0 .000 0 0 1 0 0 0 0 0	- 16 Tim Dobbert	1 0 0 0 .000	0 0 0 0 0 0 0 0 -
22 Mitchel Worthington	3 0 0 0 .000 0 0 0 1 6 0 0 0	- 22 Mitchel Worthington	4 0 0 0 .000	3 0 0 3 8 0 0 0 0 -
Team	1	Team		1
Totals	3 43 12 81 .383 40 7 20 3 20 1 6 0	- Totals	4 59 24 133 .263	56 12 13 11 36 2 6 0 0 -
Team Attack By Set	TOTAL TEAM BLOCKS: 4.0			TOTAL TEAM BLOCKS: 5.0
Set K E TA Pct 1 12 4 27 .296	SET SCORES 1 2 3 Team Records:	Set K E TA Pct 1 9 7 24 .083	SET SCORES	1 2 3 4 Team Records:
2 15 4 29 .379	BYU (3) 27 27 25 1-0	2 13 7 37 .162	BYU (1)	20 22 25 31 1-1
3 16 4 25 .480	Lewis (0) 25 25 22 0-1	3 16 3 29 .448	Loyola Chicago (3)	
3 16 4 25 .480	Lewis (0) 23 23 22 0-1	4 21 7 43 .326	Loyola Cilicago (5)	) 23 23 22 33 2-1
# Lewis	Attack Serve Block SKETA Pct Ast SASERE Dig BS BABE BI			Serve Block Ast SA SE RE Dig BS BA BE BH Pts
3 Yoshimoto, Matt		- 5 Mahan, Collin	4 12 1 28 .393	0 3 2 1 7 0 3 1 0 -
9 Coenen, Ryan		- 14 Gevis, Ricky	1 1 0 1 1.000	0 1 1 0 0 0 0 0 0 -
10 Perinar, Mitch	3 9 3 21 .286 0 0 2 0 3 1 2 0 0 2 0 3 1 2 0 0 0 0 0 0 0 0 0 0 0 0 0 0 0 0 0 0		4 1 0 2 .500	50 0 1 0 11 0 1 0 0 -
21 Bugee, Kyle	2 4 3 9 .111 1 1 4 1 0 0 0 0 0	- 16 Tischler, Will	4 10 5 22 .227	0 3 1 7 4 0 2 0 0 -
22 Schmiegelt, Jacob	3 8 0 11 .727 0 1 4 0 0 0 1 0		4 8 2 16 .375	0 1 2 0 0 1 4 1 0 -
33 Hodul, John		- 23 Narup, Paul	4 12 2 21 .476	0 3 2 0 3 0 6 0 0 -
1 Walenga, Jake	3 0 0 0 .000 0 0 0 3 0 0 0		1 0 0 0 .000	0 0 0 0 1 0 0 0 0 -
2 Beckmann, Tom		- 6 Selsky, Jake	4 0 0 0 .000 4 12 7 27 .185	1 0 0 0 3 0 0 0 0 -
4 Weiskircher, Trevor		- 8 Plaisted, Ben - 11 Aylsworth, Avery	4 12 7 27 .185 4 0 0 0 .000	1 0 1 0 11 0 6 0 0 - 1 0 0 3 1 0 0 0 0 -
13 Van Loo, Ryan				
16 Simmons, Michael 18 Maurer, Danny		- 22 Murray, Cole Totals	1 0 0 0 .000 4 56 17 117 .333	
18 Maurer, Danny 20 Vander Zanden, Nick		- Iotais	4 56 17 117 .333	53 11 10 12 41 1 22 2 0 -
Team		Team Attack By Set		TOTAL TEAM BLOCKS: 12.0
Totals	3 37 12 76 .329 36 3 17 7 21 3 6 0			TOTAL TEAT BEOCKS: 12.0
Totals	3  3/ 12 /6 .329  36  3 1/  /  21  3 6 0	1 13 4 23 .391	Site: Chicago, Ill.	(Gentile Arena)
Team Attack By Set	TOTAL TEAM BLOCKS: 6.0			17 Attend: 604 Time: 2:15
Set K E TA Pct		3 14 3 31 .355		Hoskin, Krystian Krzyzak
1 13 3 21 .476	Site: Romeoville, IL (Neil Carey Arena)	4 20 5 36 .417		, , , ,
2 14 5 31 .290	Date: Jan 06, 2017 Attend: 981 Time: 1:49			
3 10 4 24 .250	Defended District Control of the Life Andrew Con	Latina .		
3 10 4 24 .230	Referees: Phillip Coughlin, Chris Haworth, McLarty/Rei	ium		

#### Volleyball Box Score The Automated ScoreBook McKendree vs #4 BYU (Jan 12, 2017 at Provo, Utah)

				Att	ack			Sei	rve			E	Block	(		
#	McKendree	s	K	E	TA	Pct	Ast	SA	SE	RE	Dig	BS	ВА	BE	вн	Pts
6	Patterson, Wyatt	3	3	2	10	.100	2	0	1	0	2	0	1	0	0	
11	Polizzi, Michael	1	2	0	3	.667	0	1	0	0	1	0	0	0	0	-
14	Rueter, Nolan	3	8	6	20	.100	0	1	2	1	1	1	0	0	0	-
15	Walker,Maalik	3	9	5	23	.174	0	0	5	0	3	1	1	0	0	-
18	Fiduccia,Pasquale	3	2	0	2	1.000	27	0	0	0	4	0	0	0	0	-
26	Frank,Will	3	7	5	21	.095	0	0	0	3	6	0	1	0	1	-
2	Borenstein, Dustin	1	0	0	0	.000	0	0	1	0	0	0	0	0	0	-
4	Schnittker, Zach	2	0	0	0	.000	0	0	0	0	0	0	0	0	0	-
9	Thompson,Zach	3	0	0	0	.000	1	0	0	0	5	0	0	0	0	-
12	Galifos,Lucas	2	1	1	5	.000	0	1	1	1	0	0	1	1	0	-
13	MacLean, Jackson	2	0	0	0	.000	0	0	1	0	0	0	0	0	0	
	Totals	3	32	19	84	.155	30	3	11	5	22	2	4	1	1	-

Tear	n At	tack	By Set			10	JIAL	TEAM BLOCKS: 4.
Set	K	E TA	A Pct					
1	7	4 23	3 .130	SET SCORES	1	2	3	Team Records:
2	14	5 24	1 .375	McKendree (0)	16	19	20	0-5
3	11	10 37	7 .027	BYU (3)	25	25	25	2-1

				Att	tack			Sei	rve			E	Block	۱		
#	BYU	s	K	Е	TA	Pct	Ast	SA	SE	RE	Dig	BS	BA	BE	ВН	Pts
1	Price Jarman	3	5	2	9	.333	0	1	1	0	0	0	2	0	0	-
4	Leo Durkin	3	2	0	3	.667	29	2	2	0	5	0	2	0	0	-
10	Jake Langlois	3	9	5	18	.222	2	1	2	1	6	0	1	0	0	-
13	Ben Patch	2	9	1	12	.667	0	0	2	0	0	0	2	0	0	-
14	Storm Fa'agata	3	6	0	13	.462	0	1	1	2	5	0	2	0	0	-
17	Joseph Grosh	2	4	0	7	.571	0	0	0	0	1	0	2	0	0	-
9	Andrew Lincoln	2	0	0	0	.000	2	0	1	0	2	0	0	0	0	-
16	Tim Dobbert	1	3	1	9	.222	1	0	2	0	1	2	1	0	0	-
19	Miki Jauhiainen	2	0	0	2	.000	2	0	0	0	1	0	2	0	0	-
22	Mitchel Worthington	3	0	0	0	.000	0	0	0	0	7	0	0	0	0	-
	Totals	3	38	9	73	.397	36	5	11	3	28	2	14	0	0	-

	Tear	n Atl	ack B	y Set
	Set	K	E TA	Pct
Ī	1	16	2 27	.519
	2	13	2 20	.550
	3	9	5 26	154

Site: Provo, Utah (Smith Fieldhouse) Date: Jan 12, 2017 Attend: 1830 Time: 1h 19m Referees: Maile Jewkes, Les Calles, Alyssa Kekauoha

TOTAL TEAM BLOCKS: 9.0

#### Volleyball Box Score The Automated ScoreBook Concordia Irvine vs #4 BYU (Jan 13, 2017 at Provo, Utah)

				At	tack			Sei	rve			E	Block	:		
#	Concordia Irvine	s	K	E	TA	Pct	Ast	SA	SE	RE	Dig	BS	ВА	BE	ВН	Pts
4	Anselmo, Ryan	1	1	3	6	333	0	0	2	0	1	1	0	0	0	-
5	Pillon, Jospeh	3	6	4	19	.105	1	0	1	0	1	0	2	0	0	-
6	Gibb, Chandler	3	1	1	2	.000	18	2	1	0	8	0	1	0	0	-
7	Howell, Hunter	3	5	1	11	.364	0	0	0	0	1	2	4	0	0	-
14	Predney, Jonathon	3	10	3	22	.318	1	0	2	1	4	0	2	0	0	-
18	Falduti, Taylor	3	1	0	7	.143	0	0	2	0	0	1	2	0	0	-
3	Murphy, Ryan	2	0	0	0	.000	0	0	0	0	0	0	0	0	0	-
9	Weiser, Jacob	3	0	0	0	.000	3	0	0	2	7	0	0	0	0	-
11	Krillis, Alec	1	0	1	1	-1.000	0	0	1	0	0	0	0	0	0	-
13	Kaaa, Isaiah Pono	2	0	0	0	.000	1	0	2	0	0	0	0	0	0	-
19	Bergt, Josiah	2	0	0	1	.000	0	0	1	0	0	0	0	0	0	-
20	Hammer, Andrew	3	1	1	7	.000	0	0	1	2	3	1	1	0	0	-
24	Rodriguez, Cristian	2	0	0	0	.000	0	0	0	0	0	0	0	0	0	-
	Totals	3	25	14	76	.145	24	2	13	5	25	5	12	0	0	-

		tack B				Т	OTAL	TEAM BLOCKS: 11.0
Set	K	E TA	Pct					
1	9	7 27	.074	SET SCORES	1	2	3	Team Records:
2	5	2 21	.143	Concordia Irvine (0)	23	17	24	5-5
3	11	5 28	.214	BYU (3)	25	25	26	3-1

				Att	tack	- 1		Ser	ve			В	lock			
#	BYU	s	K	E	TA	Pct	Ast	SA	SE	RE	Dig	BS	BA	BE	ВН	Pts
1	Price Jarman	2	3	1	6	.333	1	0	1	0	1	0	1	0	0	-
4	Leo Durkin	3	1	0	3	.333	32	0	0	0	5	0	3	0	0	-
10	Jake Langlois	3	13	6	27	.259	0	2	3	2	6	0	1	0	0	-
13	Ben Patch	3	16	6	33	.303	0	2	3	0	1	0	0	0	0	-
14	Storm Fa'agata	3	3	5	12	167	1	0	5	0	7	0	2	0	0	-
17	Joseph Grosh	3	4	2	9	.222	1	1	3	0	3	0	3	0	0	-
9	Andrew Lincoln	2	0	0	0	.000	4	0	0	0	0	0	0	0	0	-
16	Tim Dobbert	1	0	0	0	.000	0	0	0	0	0	0	0	0	0	-
19	Miki Jauhiainen	2	2	0	2	1.000	1	0	2	0	1	1	1	0	0	-
22	Mitchel Worthington	3	0	0	0	.000	1	0	0	0	6	0	0	0	0	-
	Totals	3	42	20	92	.239	41	5	17	2	30	1	11	0	0	-

Tear	m Att	ac	kΒ	y Set
Set	K	Е	TA	Pct
1	13	9	34	.118
2	15	2	25	.520
3	14	9	33	.152

Site: Provo, Utah (Smith Fieldhouse) Date: Jan 13, 2017 Attend: 2814 Time: 1h 37m Referees: Les Calles, Mike Farrish, Holly Taylor

TOTAL TEAM BLOCKS: 6.5

BYU VOLLEYBALL 2017 STATS

#### Volleyball Box Score The Automated ScoreBook McKendree vs #4 BYU (Jan 14, 2017 at Provo, Utah)

#### Volleyball Box Score The Automated ScoreBook #3 BYU vs #14 CSUN (Jan 19, 2017 at Northridge, CA)

	Attack	Serve Block	1	Attack	Serve	Block
# McKendree	S K E TA Po		# BYU s			Dig BS BA BE BH Pts
2 Borenstein, Dustin	3 3 2 6 .16°		1 Price Jarman 4	5 0 11 .455	0 0 1 0	
6 Patterson, Wyatt	3 7 0 10 .70		4 Leo Durkin 4	2 0 2 1.000	44 0 2 0	
11 Polizzi,Michael	3 1 0 4 .25			16 6 36 .278	1 0 5 0	7 0 4 0 0 18.0
14 Rueter,Nolan	3 11 8 28 .10		14 Storm Fa'agata 3	4 2 6 .333	0 2 3 0	3 0 3 1 0 7.5
15 Walker,Maalik	3 11 9 25 .08		15 Brenden Sander 3	7 4 17 .176	1 2 1 0	3 0 1 0 0 9.5
18 Fiduccia, Pasquale	3 0 0 1 .000		17 Joseph Grosh 4	7 1 8 .750	0 0 4 0	1 0 5 0 0 9.5
9 Thompson,Zach	3 1 0 1 1.000		5 Kiril Meretev 4	9 1 14 .571	1 2 3 1	5 0 5 0 0 13.5
10 Sweetin,Spencer	3 0 0 0 .000		8 Erik Sikes 4	0 0 0 .000	0 0 0 0	9 0 0 0 0 0.0
13 MacLean, Jackson	1 0 0 0 .00		9 Andrew Lincoln 1	0 0 0 .000	0 0 0 0	0 0 0 0 0 0.0
26 Frank, Will	1 0 0 0 .00		16 Tim Dobbert 3	0 0 0 .000	0 0 1 0	
Totals	3 34 19 75 .20		19 Miki Jauhiainen 2	0 0 0 .000	0 0 0 0	
			Team		2	
Team Attack By Set		TOTAL TEAM BLOCKS: 7.0	Totals 4	50 14 94 .383	47 6 20 3	37 2 24 1 0 70.0
Set K E TA Pct	CET COOPES	4 2 2 Town Broader				. ==
1 16 4 24 .500	SET SCORES	1 2 3 Team Records: 23 22 17 1-6	Team Attack By Set		IOIA	L TEAM BLOCKS: 14.0
2 11 9 30 .067 3 7 6 21 .048	McKendree (0)	25 25 25 4-1	Set K E TA Pct Sideout Pct 1 15 5 27 .370 19-25 75%	SET SCORES	1 2 3	4 Team Records:
3 7 6 21 .048	BYU (3)	23 23 23 4-1	1 15 5 27 .370 19-25 75% 2 13 4 31 .290 14-20 69%	BYU (3)	23 25 25	
			3 14 3 22 .500 17-18 94%	CSUN (1)	25 20 17	
			4 8 2 14 .429 12-15 80%	C30N (1)	23 20 17	15 0-2, 1-2 141-31
	Attack	Serve Block	62-78 79%			
# BYU	S K E TA Po		02-76 7976			
1 Price Jarman	3 7 1 9 .66°					
4 Leo Durkin	3 0 0 1 .00			Attack	Serve	Block
10 Jake Langlois	1 0 0 0 .00		# CSUN s	K E TA Pct		Dig BS BA BE BH Pts
14 Storm Fa'agata	3 6 2 14 .28		3 Sam Porter 4	0 0 0 .000	36 1 0 0	5 0 1 0 1 1.5
16 Tim Dobbert	3 14 7 29 .24			13 4 25 .360	0 2 4 1	5 0 1 0 0 15.5
17 Joseph Grosh	3 4 1 12 .25			17 6 40 .275	0 0 5 1	2 0 1 0 0 17.5
5 Kiril Meretev	3 6 1 10 .50		14 Jakub Ciesla 4	7 4 24 .125	1 0 2 1	2 0 1 1 1 7.5
6 Zach Eschenberg	1 1 0 1 1.00	0 0 0 0 0 0 0 0 0 0 -	18 Josiah Byers 3	1 1 5 .000	0 0 4 0	3 0 1 0 0 1.5
7 Taylor Richards	1 0 0 0 .00	0 0 0 0 0 0 0 0 0 0 -	20 Justin Toth 4	0 1 3333	0 0 2 0	0 0 1 0 0 0.5
9 Andrew Lincoln	3 0 0 0 .000		1 CJ Suarez 4	0 0 0 .000	3 0 0 0	11 0 0 0 1 0.0
21 Christian Rupert	1 0 0 2 .00		10 Schylar Lillethorup 4	0 1 3333	0 0 1 1	0 0 0 0 0 0.0
22 Mitchel Worthington	3 0 0 0 .00		13 Parker Maki 3	1 1 2 .000	0 0 2 0	0 0 0 0 0 1.0
Totals	3 38 12 78 .33	3 35 5 12 4 16 0 12 1 0 -	15 Eric Chance 2	1 0 2 .500	0 0 1 0	0 0 0 0 0 1.0
Tarana Attarala Das Cat		TOTAL TEAM BLOCKS, C.O.	Team		2	
Team Attack By Set Set K E TA Pct		TOTAL TEAM BLOCKS: 6.0	Totals 4	40 18 104 .212	40 3 21 6	28 0 6 1 3 46.0
1 16 2 24 .583	Site: Provo Ilt:	ah (Smith Fieldhouse)	Team Attack By Set		TOTA	L TEAM BLOCKS: 3.0
2 10 7 29 .103		2017 Attend: 2665 Time: 1h 30m	Set K E TA Pct Sideout Pct		IOIA	IL TEAM BLOCKS. 3.0
3 12 3 25 .360		nne Nelson, Maile Jewkes, Amy Swenson	1 12 2 27 .370 19-23 82%	Site: Northridge,	CA (The Matado	me)
5 12 5 25 1500	nererees bupi	me reason, riane serikes, runy swenson	2 11 3 33 .242 14-25 56%	Date: Jan 19, 20		
			3 8 6 20 .100 16-24 66%	Referees: John M		
			4 9 7 24 .083 12-25 47%		, _ 2 50.	
			61-97 62%		1 2 3 4	<u>Total</u>
				Tie scores	4 14 2 4	24
				Lead change	1 4 0 1	6

	Volleyball Box Automated S SUN (Jan 20, 2	coreBook		ge, CA	<b>(</b> )		#7 U	T C Irvine v	he /	olleyba Automa BYU (	ited S	orel	Bool		ovo,	Uta	h)		
ĺ	Attack	Serv		Blo	ck	1		1		Attacl		1 1	Serv	ام		RI.	ock	ı	ı
# BYU s	K E TA Po			g BS B		BH Pts	# UC Irvine	s	к	E T/		Ast		E RE	Dia		BA BE	ВН	Pts
	6 2 9 .444			1 0 :	3 0	0 8.5	3 Tamir Hershko	5	19	9 38	.263	0		5 2	3	1	3 1	0	24.5
4 Leo Durkin 4	2 0 3 .667	47 1	2 0	3 1 :	1 1	1 4.5	5 Michael Saeta	5	5	2 12	.250	44	3	9 0		0	1 0	0	8.5
5 Kiril Meretev 4	5 4 17 .059	0 1	3 3	3 0 :	1 0	1 6.5	13 Scott Stadick	5	9	2 16	.438	0	0	3 0		0	8 0	0	13.0
13 Ben Patch 4 2	4 7 41 .415	1 0	3 0	6 0 3	2 0	0 25.0	15 Matthew Younggren	5	7	1 12	.500	0	1	1 0	1	1	4 0	0	11.0
15 Brenden Sander 4 1	5 8 31 .226	0 0	2 2	5 0 3	2 0	0 16.0	16 Karl Apfelbach	4	3	6 14	214	0	1	4 1	9	0	5 1	0	6.5
17 Joseph Grosh 4	4 1 9 .333	0 1	2 0	4 0 3	3 0	0 6.5	20 Thomas Hodges	5	13	8 32	.156	2	1	4 2	4	0	3 1	0	15.5
14 Storm Fa'agata 1	0 0 1 .000			0 0 0	0 0	0.0	2 Dante Chakravorti	4	0	0 (	.000	6		0 0		0	0 0	0	0.0
	0 0 0 .000			0 0 0		0.0	6 Tucker Pikula	4	0	1 :		0		1 0		0	0 0		0.0
	0 0 0 .000		0 0	1 0 (	0 0	0 1.0	10 Reid Dominguez	2	3	0 3		0		1 0		0	0 0	0	3.0
22 Mitchel Worthington 4	0 0 0 .000	2 0	0 1 1	4 0 (	0 0	0.0	11 David Parker	1	0	0 (		0		0 0		0	0 0	0	0.0
Team			2				12 Dillon Hoffman	5	0	0 (		4	0	0 0		0	0 0		
Totals 4 5	6 22 111 .306	52 5 1	5 8 3	7 1 1:	2 1	2 68.0	Totals	5	59	29 128	.234	56	9 :	28 5	34	2 :	24 3	0	82.0
Team Attack By Set           Set         K         E TA         Pct Sideout         Pct           1         18         6         29         4.14         14-25         56%           2         13         3         23         4.35         13-15         86%           3         12         5         6.26         17-25         68%           4         13         8         33         .152         14-24         58%           58-89         65%         65%         65%         65%	SET SCORES BYU (3) CSUN (1)	26	TOTAL TOTAL TO 2	<b>1 Tear</b> 5 6-1,	0CKS: n Reco 2-0 M 1-3 M	ords:	4 9 6 27 .111	20-23 86% 15-27 55% 22-33 66% 16-25 63%		SET SC UC Irvin BYU (2)			1 25 23	<b>2</b> 3	<b>4</b> 21	<b>5</b> 15	OCKS Team 7-2, 6-2,	<b>Rec</b> 4-2 M	ords: 1PSF
30.03 03.70							5 7 4 14 .214	10-12 83% 83-120 69%											
1	Attack	Serv		Blo				83-120 69%	b	Attacl			Serv				ock	l	l _
# CSUN s	K E TA Po	Ast SA S	E RE Di	g BS B	A BE	BH Pts	# BYU	83-120 69% <b>S</b>	ĸ	E T	Pct		SA S	E RE		BS E	BA BE		
# CSUN	K E TA PC	Ast SA S	<b>E RE Di</b>	g BS B/ 2 0	<b>BE</b>	1 0.5	# BYU 1 Price Jarman	83-120 69% <b>s</b>	<u>к</u>	E T/	.429	0	<b>SA</b> 5	<b>SE RE</b> 0 0	0	<b>BS E</b>	2 0	0	5.0
# CSUN 5 3 Sam Porter 2 9 Dimitar Kalchev 4	K E TA PC 0 0 0 .000 9 4 20 .250	Ast SA S 0 17 0 0 0 3	<b>E RE Di</b> 1 0 5 1	g BS B/ 2 0 2 1	A BE L 0 2 0	1 0.5 0 14.0	# BYU 1 Price Jarman 4 Leo Durkin	83-120 699 <b>s</b> 5 5	<b>K</b> 4 3	E T/	.429 .143	0 47	<b>SA</b> 9	0 0 0 1	0	0 0	2 0 4 0	0	5.0 6.0
# CSUN S 3 Sam Porter 2 9 Dimitar Kalchev 4 12 Arvis Greene 4 1	K E TA PC 0 0 0 0 .000 9 4 20 .250 5 5 41 .244	Ast SA S 0 17 0 0 0 3 4 0 2	E RE Di 1 0 5 1 2 0	g BS B/ 2 0 2 1 2 3 0	A BE 1 0 2 0 5 1	1 0.5 0 14.0 0 19.5	# BYU 1 Price Jarman 4 Leo Durkin 10 Jake Langlois	83-120 69% <b>S</b> 5 5 5	<b>K</b> 4 3 17	1 1 2 1 5 34 5 34	.429 .143 .353	0 47 2	<b>SA</b> 9	0 0 0 1 3 4	0 5 7	0 0 0	2 0 4 0 3 0	0 0	5.0 6.0 20.5
# CSUN S 3 Sam Porter 2 9 Dimitar Kalchev 4 12 Arvis Greene 4 1 14 Jakub Ciesla 2	K E TA PC 0 0 0 0 .000 9 4 20 .250 5 5 41 .244 5 3 13 .154	Ast SA S 0 17 0 0 0 3 1 0 2 1 0 0	E RE Di 1 0 5 1 2 0 0 0	g BS BA 2 0 2 1 3 3 0 1	A BE 1 0 2 0 5 1 1 0	1 0.5 0 14.0 0 19.5 0 6.5	# BYU  1 Price Jarman  4 Leo Durkin  10 Jake Langlois  13 Ben Patch	83-120 69% <b>S</b> 5 5 5 5	4 3 17 14	1 2 2 5 34 11 39	.429 .143 .353 .077	0 47 2 0	5A 5 0 1 2	0 0 0 1 3 4 9 0	0 5 7 4	0 0 0 1	2 0 4 0 3 0 3 0	0 0 0	5.0 6.0 20.5 17.5
# CSUN S 3 Sam Porter 2 9 Dimitar Kalchev 4 12 Arvis Greene 4 1 14 Jakub Ciesla 2 15 Eric Chance 4	K E TA Pc 0 0 0 0 .000 9 4 20 .250 5 5 41 .244 5 3 13 .154 3 2 14 .073	t Ast SA S 0 17 0 0 0 3 4 0 2 4 0 0 1 0 1	RE Di 1 0 5 1 2 0 0 0 1 0	g BS BA 2 0 2 2 1 3 3 0 5 0 1 2 2 0 4	A BE 1 0 2 0 5 1 L 0	1 0.5 0 14.0 0 19.5 0 6.5 0 6.0	# BYU  1 Price Jarman  4 Leo Durkin  10 Jake Langlois  13 Ben Patch  15 Brenden Sander	83-120 69% <b>S</b> 5 5 5 5 5	4 3 17 14 15	1 1 2 5 34 11 39 6 26	. 429 .143 .353 .077 .346	0 47 2 0	5A 5 0 1 2 1	0 0 0 1 3 4 9 0 8 0	0 5 7 4	0 0 0 1	2 0 4 0 3 0 3 0 5 0	0 0 0 0 0	5.0 6.0 20.5 17.5 18.5
# CSUN S 3 Sam Porter 2 9 Dimitar Kalchev 4 12 Arvis Greene 4 1 1 Jakub Ciesla 2 15 Eric Chance 4 18 Josiah Byers 4	K E TA Pc 0 0 0 0 .000 9 4 20 .250 5 5 41 .244 5 3 13 .154 3 2 14 .073 5 2 11 .273	t Ast SA S 0 17 0 0 0 3 4 0 2 4 0 0 1 0 1 8 1 0	E RE Di 1 0 5 1 2 0 0 0 1 0 3 0	g BS B/ 2 0 2 1 3 3 0 1 0 1 2 0 1	A BE 1 0 2 0 5 1 L 0 4 0	1 0.5 0 14.0 0 19.5 0 6.5 0 6.0 0 8.5	# BYU 1 Price Jarman 4 Leo Durkin 10 Jake Langlois 13 Ben Patch 15 Brenden Sander 17 Joseph Grosh	83-120 69% <b>S</b> 5 5 5 5 5 5 5	4 3 17 14 15 5	1 2 5 34 11 39 6 26 2 12	.429 .143 .353 .077 .346 .250	0 47 2 0 0	0 1 2 1 1 0	0 0 0 0 1 3 4 9 0 8 0 3 0	0 5 7 4 1	0 0 0 1 0	2 0 4 0 3 0 3 0 5 0 6 0	0 0 0 0 0	5.0 6.0 20.5 17.5 18.5 8.0
# CSUN s 3 Sam Porter 2 9 Dimitar Kalchev 4 12 Arvis Greene 4 1 14 Jakub Ciesla 2 15 Eric Chance 4 18 Josiah Byers 4 1 CJ Suarez 4	K E TA Pc 0 0 0 0 .000 9 4 20 .250 5 5 41 .244 3 2 14 .073 5 2 11 .273 0 0 0 0 .000	t Ast SA S 0 17 0 0 0 3 1 0 2 1 0 0 1 0 1 3 1 0 0 1 0 1 3 1 0 0 2 0	E RE Di 1 0 5 1 2 0 0 0 1 0 3 0 0 2	g BS B/ 2 0 2 2 1 2 3 0 1 0 1 2 0 1 1 7 0 0	A BE 1 0 2 0 5 1 1 0 1 0 5 0	1 0.5 0 14.0 0 19.5 0 6.5 0 6.0 0 8.5 0 0.0	# BYU  1 Price Jarman  4 Leo Durkin  10 Jake Langlois  13 Ben Patch  15 Brenden Sander  17 Joseph Grosh  8 Erik Sikes	83-120 699 <b>S</b> 5 5 5 5 5 4	4 3 17 14 15 5 0	E T/ 1 : 2 : 5 34 11 39 6 26 2 12 0 (0	. 429 .143 .353 .077 .346 .250	0 47 2 0 0 1	0 1 2 1 1 0 0	0 0 0 1 3 4 9 0 8 0 3 0 0 1	0 5 7 4 1 3	0 0 0 1 0 0	2 0 4 0 3 0 3 0 5 0 6 0	0 0 0 0 0 0	5.0 6.0 20.5 17.5 18.5 8.0 0.0
# CSUN S 3 Sam Porter 2 9 Dimitar Kalchev 4 12 Arvis Greene 4 1 14 Jakub Ciesla 2 15 Eric Chance 4 18 Josiah Byers 4 1 CJ Suarez 4 7 Mitch Theisen 4	K E TA Pc 0 0 0 0 .000 9 4 20 .250 5 5 41 .244 5 3 13 .154 3 2 14 .073 5 2 11 .273	t Ast SA S 0 17 0 0 0 3 1 0 2 1 0 0 1 0 1 3 1 0 0 1 0 1 3 1 0 0 2 0 0 0 0	E RE Di 1 0 5 1 2 0 0 0 1 0 3 0 0 2 1 0	g BS B/ 2 0 2 1 3 3 0 1 0 1 2 0 1	A BE 1 0 2 0 5 1 1 0 4 0 5 0 0 0 0 0	1 0.5 0 14.0 0 19.5 0 6.5 0 6.0 0 8.5	# BYU 1 Price Jarman 4 Leo Durkin 10 Jake Langlois 13 Ben Patch 15 Brenden Sander 17 Joseph Grosh	83-120 69% <b>S</b> 5 5 5 5 5 5 5	4 3 17 14 15 5	E T/ 1 : 2 : 5 34 11 39 6 26 2 12 0 (0	. Pct .429 .143 .353 .077 .346 .250 .000	0 47 2 0 0	SA S 0 1 2 1 1 0 0	0 0 0 1 3 4 9 0 8 0 3 0 0 1	0 5 7 4 1 3 7	0 0 0 1 0	2 0 4 0 3 0 3 0 5 0 6 0	0 0 0 0 0 0 0	5.0 6.0 20.5 17.5 18.5 8.0 0.0
# CSUN S 3 Sam Porter 2 9 Dimitar Kalchev 4 12 Arvis Greene 4 1 4 Jakub Ciesla 2 15 Eric Chance 4 18 Josiah Byers 4 1 CJ Suarez 4 7 Mitch Theisen 4 10 Schylar Lillethorup 3	K E TA Pc 0 0 0 0 .000 9 4 20 .256 5 5 41 .244 5 3 2 14 .07: 5 2 11 .273 0 0 0 .000 0 0 0 .000	Ast SA	E RE Di 1 0 5 1 2 0 0 0 1 0 3 0 0 2 1 0 3 0	g BS B/ 2 0 2 1 3 3 0 1 0 1 2 0 1 2 0 1 2 0 1 2 0 0 0 0	A BE L 0 2 0 5 1 L 0 4 0 5 0 0 0 0 0 1 0	1 0.5 0 14.0 0 19.5 0 6.5 0 6.0 0 8.5 0 0.0	# BYU  1 Price Jarman  4 Leo Durkin  10 Jake Langlois  13 Ben Patch  15 Brenden Sander  17 Joseph Grosh  8 Erik Sikes  9 Andrew Lincoln	83-120 699 <b>S</b> 5 5 5 5 4 2	4 3 17 14 15 5 0	E T/ 1 : 2 : 5 34 11 39 6 20 2 12 0 (0	. Pct .429 .143 .353 .077 .346 .250 .000 .000	0 47 2 0 0 1 1	SA S 0 1 2 1 1 0 0 0 0 0	0 0 0 1 3 4 9 0 8 0 3 0 0 1 1 0	0 5 7 4 1 3 7	0 0 0 0 1 0 0 0 0 0 0 0 0 0 0 0 0 0 0 0	2 0 4 0 3 0 3 0 5 0 6 0 0 0	0 0 0 0 0 0	5.0 6.0 20.5 17.5 18.5 8.0 0.0 0.0
# CSUN S 3 Sam Porter 2 9 Dimitar Kalchev 4 12 Arvis Greene 4 1 1 Jakub Ciesla 2 15 Eric Chance 4 18 Josiah Byers 4 1 CI Suarez 4 7 Mitch Theisen 4 10 Schylar Lillethorup 3 13 Parker Maki 3 Team	K E TA Pc 0 0 0 0.00 0 9 4 20 .255 5 5 41 .244 5 3 33 .12 14 .07: 5 2 11 .27: 0 0 0 0 0.00 0 1 1 4 0.00 3 1 8 .256	x Ast SA S 0 17 0 0 0 3 4 0 2 4 0 0 1 0 1 8 1 0 0 2 0 0 0 0 2 0 0 0 0 2 0 0 0 0 2 0 0 0 0	E RE Di 1 0 5 1 2 0 0 0 0 1 0 3 0 2 0 2 1 0 3 0 2 1	g BS B/ 2 0 2 1 2 3 0 1 3 0 1 2 0 4 0 1 1 7 0 0 8 0 1 0	A BE L 0 2 0 5 1 L 0 4 0 5 0 0 0 0 0 1 0	1 0.5 0 14.0 0 19.5 0 6.5 0 6.0 0 8.5 0 0.0 0 0.0 0 1.5	# BYU  1 Price Jarman  4 Leo Durkin  10 Jake Langlois  13 Ben Patch  15 Brenden Sander  17 Joseph Grosh  8 Erik Sikes  9 Andrew Lincoln  16 Tim Dobbert	83-120 69% <b>S</b> 5 5 5 5 4 2 4 3	4 3 17 14 15 5 0 0 0	E T/ 1 2 5 5 34 11 39 6 20 2 12 0 0 0 0 0 0 0 0 0 0	. Pct .429 .143 .353 .077 .346 .250 .000 .000 .000	0 47 2 0 0 1 1 0 0 0 2	SA S 0 1 2 1 1 0 0 0 0 0 0 0	SE RE 0 0 0 1 3 4 9 0 8 0 3 0 1 1 0 0 0 1 0 0 3	0 5 7 4 1 3 7 1 0	BS E 0 0 0 1 0 0 0 0 0 0 0 0 0 0 0 0 0 0 0	3 0 0 0 0 0 0 0 0 0 0 0 0 0 0 0 0 0 0 0	0 0 0 0 0 0 0	5.0 6.0 20.5 17.5 18.5 8.0 0.0 0.0 0.5 1.5
# CSUN 5 3 Sam Porter 2 9 Dimitar Kalchev 4 12 Arvis Greene 4 1 14 Jakub Ciesla 2 15 Eric Chance 4 18 Josiah Byers 4 1 CJ Suarez 4 7 Mitch Theisen 4 10 Schylar Lillethorup 3 13 Parker Maki 3	K E TA Pc 0 0 0.00 9 4 20 .25( 5 5 41 .244 5 3 33 .12 .14 .07: 5 2 11 .27: 0 0 0 0 0.00( 1 1 4 0.00 3 1 8 .25(	x Ast SA S 0 17 0 0 0 3 4 0 2 4 0 0 1 0 1 8 1 0 0 2 0 0 0 0 2 0 0 0 0 2 0 0 0 0 2 0 0 0 0	E RE Di 1 0 5 1 2 0 0 0 0 1 0 3 0 2 0 2 1 0 3 0 2 1	g BS B/ 2 0 2 1 3 3 0 1 0 1 2 0 4 0 1 1 7 0 0 0 0 0 8 0	A BE L 0 2 0 5 1 L 0 4 0 5 0 0 0 0 0 L 0	1 0.5 0 14.0 0 19.5 0 6.5 0 6.0 0 8.5 0 0.0 0 0.0 0 1.5	# BYU  1 Price Jarman 4 Leo Durkin 10 Jake Langlois 13 Ben Patch 15 Brenden Sander 17 Joseph Grosh 8 Erik Sikes 9 Andrew Lincoln 16 Tim Dobbert 19 Miki Jauhiainen	83-120 69% <b>S</b> 5 5 5 5 4 2 4 3	4 3 17 14 15 5 0 0 0	E T/ 1 2 3 5 34 11 39 6 20 2 12 0 0 0 0 0 0	. Pct .429 .143 .353 .077 .346 .250 .000 .000 .000	0 47 2 0 0 1 1 0 0 0 2	SA S 0 1 2 1 1 0 0 0 0 0 0 0	SE RE 0 0 0 1 3 4 9 0 8 0 3 0 0 1 1 0 0 1 0	0 5 7 4 1 3 7 1 0	BS E 0 0 0 1 0 0 0 0 0 0 0 0 0 0 0 0 0 0 0	3 0 0 0 0 0 0 3 0 3 0 0 3 0 0 0 0 0 0 0	0 0 0 0 0 0 0 0 0	5.0 6.0 20.5 17.5 18.5 8.0 0.0 0.0 0.5 1.5
# CSUN S 3 Sam Porter 2 9 Dimitar Kalchev 4 12 Arvis Greene 4 1 1 Jakub Ciesla 2 15 Eric Chance 4 1 CJ Suarez 4 7 Mitch Theisen 4 10 Schylar Lillethorup 3 13 Parker Maki 3 Team	K E TA Pc 0 0 0 0.00 0 9 4 20 .255 5 5 41 .244 5 3 33 .12 14 .07: 5 2 11 .27: 0 0 0 0 0.00 0 1 1 4 0.00 3 1 8 .256	x Ast SA S 0 17 0 0 0 3 4 0 2 4 0 0 1 0 1 8 1 0 0 2 0 0 0 0 2 0 0 0 0 2 0 0 0 0 2 0 0 0 0	E RE Di 1 0 5 1 2 0 0 0 0 1 0 3 0 2 0 2 1 0 3 0 2 1	g BS B/ 2 0 2 1 2 3 0 1 2 0 1 2 0 1 5 7 0 0 0 0 0 0 8 0 2 5 3 20	A BE 1 0 2 0 5 1 L 0 4 0 5 0 0 0 0 0 1 0 L 0	1 0.5 0 14.0 0 19.5 0 6.5 0 6.0 0 8.5 0 0.0 0 0.0 0 1.5 0 5.5	# BYU  1 Price Jarman  4 Leo Durkin  10 Jake Langlois  13 Ben Patch  15 Brenden Sander  17 Joseph Grosh  8 Erik Sikes  9 Andrew Lincoln  16 Tim Dobbert  19 Miki Jauhlainen  2 Mitchel Worthington	83-120 69% 5 5 5 5 5 5 5 5 5 5 5 5 5 5 5 5 5 5 5	4 3 17 14 15 5 0 0 0	E T/ 1 2 5 5 34 11 39 6 20 2 12 0 0 0 0 0 0 0 0 0 0	. Pct .429 .143 .353 .077 .346 .250 .000 .000 .000	0 47 2 0 0 1 1 0 0 0 2	SA S 0 1 2 1 1 0 0 0 0 0 0 0	6E RE 0 0 0 0 1 3 4 9 0 8 0 3 0 0 1 1 0 0 0 1 0 0 3 25 9	0 5 7 4 1 3 7 1 0 1 3 3	BS E 0 0 0 0 0 0 0 0 0 0 0 0 1 1 1 1 1 1 1	3 0 0 0 0 0 0 0 0 0 0 0 0 0 0 0 0 0 0 0	0 0 0 0 0 0 0 0 0	5.0 6.0 20.5 17.5 18.5 8.0 0.0 0.5 1.5 0.0
# CSUN S 3 Sam Porter 2 9 Dimitar Kalchev 4 12 Arvis Greene 4 1 14 Jakub Ciesla 2 15 Eric Chance 4 18 Josiah Byers 4 1 CJ Suarez 4 10 Schylar Lillethorup 3 13 Parker Maki 3 Team Totals 4 4 4 Team Attack By Set Set K E TA Pct Sideout Pct	K E TA Pc 0 0 0 00 9 4 20 .25( 5 5 41 .24( 5 5 3 13 .15( 3 2 14 .07( 5 5 2 11 .27( 0 0 0 0 0 00( 1 1 4 .00( 3 1 8 .25( 1 18 111 .20(	t Ast SA S 0 17 0 17 0 0 3 4 0 2 4 0 0 0 1 0 1 6 1 0 0 0 2 0 0 0 0 18 0 0 0 2 7 38 8 1	E RE Di 1 0 1 5 1 2 0 0 0 1 1 0 0 3 0 0 2 1 1 0 0 3 0 0 2 1 1 0 0 3 0 0 2 2 1 1 0 0 3 0 0 0 0 0 0 0 0 0 0 0 0 0 0 0	g BS BJ 2 0 : 2 1 2 3 0 1 3 0 1 2 0 4 0 1 1 2 0 4 0 0 0 0 0 0 8 0 : 1 0 : 5 3 20	A BE 1 0 2 0 5 1 L 0 4 0 5 0 0 0 0 0 1 0 L 0	1 0.5 0 14.0 0 19.5 0 6.5 0 6.0 0 8.5 0 0.0 0 0.0 0 1.5 0 5.5	# BYU  1 Price Jarman  4 Leo Durkin  10 Jake Langlois  13 Ben Patch  15 Brenden Sander  17 Joseph Grosh  8 Erik Sikes  9 Andrew Lincoln  16 Tim Dobbert  19 Miki Jauhiainen  20 Mitchel Worthington  Totals  Team Attack By Set  Set K E TA Pct	83-120 699 <b>S</b> 5 5 5 5 5 4 2 4 3 2 5 Sideout Pc	4 3 17 14 15 5 0 0 0 0	E T/ 1 : 2 : 5 34 11 39 6 20 2 12 0 (0 0 (0 0 (0 27 12)	. Pct .429 .143 .353 .077 .346 .250 .000 .000 .000 .000 .000 .000 .248	0 47 2 0 0 1 1 0 0 0 2	SA S 0 1 2 1 1 0 0 0 0 0 5 5	SE RE 0 0 0 0 1 3 4 9 0 8 0 3 0 1 1 0 0 0 1 0 0 3	0 5 7 4 1 3 7 1 0 1 3 3 3 2	BS E 0 0 0 0 0 0 0 0 0 0 0 0 1 1 1 1 1 1 1	3 0 0 0 0 0 0 0 0 0 0 0 0 0 0 0 0 0 0 0	0 0 0 0 0 0 0 0 0	5.0 6.0 20.5 17.5 18.5 8.0 0.0 0.5 1.5 0.0
# CSUN	K E TA Pc 0 0 0 0.00 9 4 20 .256 5 5 41 .246 3 2 14 .077 5 2 11 .277 0 0 0 0 0.00 1 1 4 0.00 3 1 8 .250 1 18 111 .207  Site: Northridge	t Ast SA S 17 0 0 17 0 0 0 3 1 0 2 1 0 0 1 3 1 0 2 0 0 0 1 18 0 0 0 1 18 0 0 0 1 38 8 1	E RE DI 1 0 0 0 0 0 0 0 0 0 0 0 0 0 0 0 0 0 0 0	g BS B/2 0 2 1 2 3 3 0 1 2 2 0 1 2 2 0 1 2 2 0 1 2 2 0 1 2 2 0 1 2 2 0 2 0	A BE 1 0 2 0 5 1 1 0 4 0 5 0 0 0 0 0 1 0 1 0 1 0 1 0 1 0 1 0 1 0 1	1 0.5 0 14.0 0 19.5 0 6.5 0 6.0 0 8.5 0 0.0 0 0.0 0 1.5 0 5.5	# BYU  1 Price Jarman 4 Leo Durkin 10 Jake Langlois 13 Ben Patch 15 Brenden Sander 17 Joseph Grosh 8 Erik Sikes 9 Andrew Lincoln 16 Tim Dubbert 19 Miki Jauhiainen 22 Mitchel Worthingtor Totals  Team Attack By Set Set K E TA Pct 1 1 1 7 28 .143	83-120 699  s 5 5 5 5 5 4 2 4 3 1 2 5 Sideout Pc 20-25 80%	<b>K</b> 4 3 17 14 15 5 0 0 0 0 0 58	E T/ 1 : 2 : 5 34 11 39 6 26 2 12 0 (	. Pct	0 47 2 0 0 1 1 0 0 0 2 53	SA S 0 1 2 1 1 0 0 0 0 0 5 ith Fi	5E RE 0 0 0 0 0 1 3 4 9 0 8 0 3 0 0 1 1 0 0 0 1 0 0 3 25 9  TOTA	0 5 7 4 1 3 7 1 0 1 3 32 SL TEA	BS E 0 0 0 1 0 0 0 0 0 0 1 0 0 0 0 0 0 0 0	3 0 0 0 0 0 0 0 0 0 0 0 0 0 0 0 0 0 0 0	000000000000000000000000000000000000000	5.0 6.0 20.5 17.5 18.5 8.0 0.0 0.5 1.5 0.0
# CSUN S 3 Sam Porter 2 9 Dimitar Kalchev 4 12 Arvis Greene 4 1 14 Jakub Ciesla 2 15 Eric Chance 4 18 Josiah Byers 4 1 CJ Suarez 4 10 Schylar Lillethorup 3 13 Parker Maki 3 Team Totals 4 4 4 Team Attack By Set Set K E TA Pct Sideout Pct 1 10 5 25 .200 13-25 51% 2 9 4 29 .172 13-25 51%	K E TA Pc 0 0 0 0.00 9 4 20 .05 5 5 41 .24 5 3 13 .15 6 3 13 .15 6 2 11 .27 6 0 0 0 0 .00 0 0 0 0.00 0 0 0 0.00 0 1 1 4 .00 1 1 8 .25  Site: Northridge Date: Jan 20, 2	t Ast SA S 17 0 17 0 0 3 10 0 3 10 0 2 10 0 1 11 0 12 0 0 18 1 0 10 0 0 18 0 10 0 2 17 38 8 1 2, CA (The M 017 Attence	E RE DI 1 0 5 1 2 0 0 0 0 0 0 0 0 0 0 0 0 0 0 0 0 0 0	g BS B/2 0 2 1 2 3 3 0 1 2 2 0 1 2 2 0 1 2 2 0 1 2 2 0 1 2 2 0 1 2 2 0 2 0	A BE 1 0 2 0 5 1 1 0 4 0 5 0 0 0 0 0 1 0 1 0 1 0 1 0 1 0 1 0 1 0 1	1 0.5 0 14.0 0 19.5 0 6.5 0 6.0 0 8.5 0 0.0 0 0.0 0 1.5 0 5.5	# BYU  1    Price Jarman  4    Leo Durkin  10    Jake Langlois  13    Ben Patch  15    Brenden Sander  17    Joseph Grosh  8    Erik Sikes  9    Andrew Lincoln  16    Tim Dobbert  19    Miki Jauhiainen  22    Mitchel Worthingtor  Totals  Team Attack By Set  Set    K    E TA    Pct  1    1    1    7    28    .143  2    11    9    24    .083	83-120 699  s 5 5 5 5 5 5 4 2 4 3 3 2 5 Sideout Pc 20-25 80% 14-27 51%	K 4 3 17 14 15 5 0 0 0 0 0 58	E T/ 1 : 2 : 3 : 4 : 5 : 3 : 4 : 1 : 1 : 1 : 1 : 1 : 1 : 1 : 1 : 1	. Pct	0 47 2 0 0 1 1 0 0 0 2 53	SA S 0 1 2 1 1 0 0 0 0 5 ith Fi	6E RE 0 0 0 0 1 3 4 9 0 8 0 3 0 0 1 1 0 0 0 0 3 25 9  TOTA	0 5 7 4 1 3 7 1 0 1 3 32 SL TEA	BS E 0 0 0 0 0 0 0 0 0 0 0 1 3 	BA BE 2 0 4 0 3 0 3 0 5 0 6 0 0 0 0 0 1 0 3 0 27 0 OCKS	000000000000000000000000000000000000000	5.0 6.0 20.5 17.5 18.5 8.0 0.0 0.5 1.5 0.0
# CSUN S 3 Sam Porter 2 9 Dimitar Kalchev 4 12 Arvis Greene 4 1 14 Jakub Ciesla 2 15 Eric Chance 4 18 Josiah Byers 4 1 CI Suarez 4 7 Mitch Theisen 4 10 Schylar Lillethorup 3 13 Parker Maki 3 Team Totals 4 4  Team Attack By Set Set K E TA Pct Sideout Pct 1 10 5 25 .200 13-25 51% 2 9 4 29 .172 13-25 51% 3 14 3 29 .379 17-22 77%	K E TA Pc 0 0 0 0.00 9 4 20 .256 5 5 41 .246 3 2 14 .077 5 2 11 .277 0 0 0 0 0.00 1 1 4 0.00 3 1 8 .250 1 18 111 .207  Site: Northridge	t Ast SA S 17 0 17 0 0 3 10 0 3 10 0 2 10 0 1 11 0 12 0 0 18 1 0 10 0 0 18 0 10 0 2 17 38 8 1 2, CA (The M 017 Attence	E RE DI 1 0 5 1 2 0 0 0 0 0 0 0 0 0 0 0 0 0 0 0 0 0 0	g BS B/2 0 2 1 2 3 3 0 1 2 2 0 1 2 2 0 1 2 2 0 1 2 2 0 1 2 2 0 1 2 2 0 2 0	A BE 1 0 2 0 5 1 1 0 4 0 5 0 0 0 0 0 1 0 1 0 1 0 1 0 1 0 1 0 1 0 1	1 0.5 0 14.0 0 19.5 0 6.5 0 6.0 0 8.5 0 0.0 0 0.0 0 1.5 0 5.5	# BYU  1	83-120 699  s 5 5 5 5 5 5 4 4 2 4 3 2 5 Sideout Pc 20-25 80% 14-27 51%	K 4 3 17 14 15 5 0 0 0 0 0 58	E T/ 1 : 2 : 3 : 4 : 5 : 3 : 4 : 1 : 1 : 1 : 1 : 1 : 1 : 1 : 1 : 1	. Pct	0 47 2 0 0 1 1 0 0 0 2 53	SA S 0 1 2 1 1 0 0 0 0 5 ith Fi	6E RE 0 0 0 0 1 3 4 9 0 8 0 3 0 0 1 1 0 0 0 0 3 25 9  TOTA	0 5 7 4 1 3 7 1 0 1 3 32 SL TEA	BS E 0 0 0 0 0 0 0 0 0 0 0 1 3 	BA BE 2 0 4 0 3 0 3 0 5 0 6 0 0 0 0 0 1 0 3 0 27 0 OCKS	000000000000000000000000000000000000000	5.0 6.0 20.5 17.5 18.5 8.0 0.0 0.5 1.5 0.0
# CSUN S 3 Sam Porter 2 9 Dimitar Kalchev 4 12 Arvis Greene 4 1 14 Jakub Ciesla 2 15 Eric Chance 4 18 Josiah Byers 4 1 CJ Suarez 4 7 Mitch Theisen 4 10 Schylar Lillethorup 3 13 Parker Maki 3 15 Parker Maki 3 16 Team 7 Totals 4 4  Team Attack By Set Set K E TA Pct Sideout Pct 1 10 5 25 .200 13-25 51% 2 9 4 29 .172 13-25 51% 3 14 3 29 .379 17-22 77% 4 8 6 28 .071 14-26 53%	K E TA Pc 0 0 0 0.00 9 4 20 .05 5 5 41 .24 5 3 13 .15 6 3 13 .15 6 2 11 .27 6 0 0 0 0 .00 0 0 0 0.00 0 0 0 0.00 0 1 1 4 .00 1 1 8 .25  Site: Northridge Date: Jan 20, 2	t Ast SA S 17 0 17 0 0 0 3 0 0 3 0 0 2 0 0 1 1 0 0 1 0 0 0 0 0 0 0 0 0 18 0 0 0 2 7 38 8 1 2, CA (The Month of Country	E RE DI 1 0 1 0 2 0 0 0 0 0 1 0 0 0 2 1 0 0 0 2 1 1 1 1 8 5 2  TOTAL T: atadome: : 489 T	g BS B/2 0 2 1 2 3 3 0 1 2 1 2 2 0 4 0 1 1 2 2 0 4 0 1 1 2 2 0 4 0 1 1 2 2 0 1 2 2 0 1 2 2 0 1 2 2 2 0 1 2 2 2 2	A BE 1 0 2 0 5 1 1 0 4 0 5 0 0 0 0 0 1 0 1 0 1 0 1 0 1 0 1 0 1 0 1	1 0.5 0 14.0 0 19.5 0 6.5 0 6.0 0 8.5 0 0.0 0 0.0 0 1.5 0 5.5	# BYU  1    Price Jarman  4    Leo Durkin  10    Jake Langlois  13    Ben Patch  15    Brenden Sander  17    Joseph Grosh  8    Erik Sikes  9    Andrew Lincoln  16    Tim Dobbert  19    Miki Jauhiainen  22    Mitchel Worthington  Totals  Team Attack By Set  Set    K    E TA	83-120 699 <b>s</b> 5  5  5  5  5  4  2  4  3  2  1  20-25 80% 14-27 51% 23-33 699	K 4 3 17 14 15 5 0 0 0 0 0 58	E T/ 1 : 2 : 3 : 4 : 5 : 3 : 4 : 1 : 1 : 1 : 1 : 1 : 1 : 1 : 1 : 1	. Pct	0 47 2 0 0 1 1 0 0 2 53	0 1 2 1 1 1 0 0 0 0 0 0 0 5 :: ith Fi Attendar, , Les	6E RE 0 0 0 0 1 3 4 9 0 8 8 0 3 0 0 1 1 0 0 0 0 3 25 9  TOTA eldhoud: 3025 Calles	0 5 7 4 1 3 7 1 0 1 3 32 SL TEA	0 0 0 0 0 0 0 0 0 0 0 0 0 0 0 0 0 0 0	3 0 4 0 0 0 0 0 0 0 0 0 0 0 0 0 0 0 0 0	000000000000000000000000000000000000000	5.0 6.0 20.5 17.5 18.5 8.0 0.0 0.5 1.5 0.0
# CSUN S 3 Sam Porter 2 9 Dimitar Kalchev 4 12 Arvis Greene 4 1 14 Jakub Ciesla 2 15 Eric Chance 4 18 Josiah Byers 4 1 CI Suarez 4 7 Mitch Theisen 4 10 Schylar Lillethorup 3 13 Parker Maki 3 Team Totals 4 4  Team Attack By Set Set K E TA Pct Sideout Pct 1 10 5 25 .200 13-25 51% 2 9 4 29 .172 13-25 51% 3 14 3 29 .379 17-22 77%	K E TA Pc 0 0 0.00 9 4 20 .25( 5 5 41 .24) 3 3 2 14 .07; 5 5 2 11 .27; 0 0 0 0 0.00 1 1 4 .00( 1 1 4 .00( 1 1 8 .25( 1 18 111 .20;  Site: Northridg Date: Jan 20, 2 Referees: Burt	t Ast SA S 17 0 17 0 0 0 3 0 0 3 0 0 2 0 0 1 1 0 0 1 0 0 0 0 0 0 0 0 0 18 0 0 0 2 7 38 8 1 2, CA (The Month of Country	E RE DI 1 0 0 1 1 0 0 2 0 0 0 0 1 0 0 0 2 1 0 0 0 2 1 1 0 0 3 0 0 0 2 1 1 0 0 3 1 0 0 5 1 0 0 7 1 0 0	g BS B/2 0 2 1 2 2 1 2 3 3 0 1 2 2 0 4 0 1 2 2 0 4 0 1 2 2 0 4 0 1 2 2 0 0 4 0 1 2 2 0 1 2 2 0 1 2 2 0 1 2 2 0 1 2 2 0 1 2 2 2 2	A BE 1 0 2 0 5 1 1 0 4 0 5 0 0 0 0 0 1 0 1 0 1 0 1 0 1 0 1 0 1 0 1	1 0.5 0 14.0 0 19.5 0 6.5 0 6.0 0 8.5 0 0.0 0 0.0 0 1.5 0 5.5	# BYU  1    Price Jarman  4    Leo Durkin  10    Jake Langlois  13    Ben Patch  15    Brenden Sander  17    Joseph Grosh  8    Erik Sikes  9    Andrew Lincoln  16    Tim Dobbert  19    Miki Jauhiainen  22    Mitchel Worthington  Totals  Team Attack By Set  Set    K    E TA	83-120 699  s  5  5  5  5  5  5  4  2  4  3  2  5  Sideout Pc  20-25 80% 14-27 51% 23-33 69% 16-21 76%	K 4 3 17 14 15 5 0 0 0 0 58	E T/ 1 : 2 : 3 : 5 : 3 : 6 : 2 : 1 : 2 : 1 : 2 : 1 : 2 : 2 : 1 : 2 : 2	. 429 . 449 . 143 . 353 . 077 . 346 . 250 . 000 . 000 . 000 . 000 . 248 . 248 . 250 . 250	0 47 2 0 0 1 1 0 0 2 53	0 1 2 1 1 1 0 0 0 0 0 0 0 5 :: ith Fi Attendar, , Les	6E RE 0 0 0 0 1 3 4 9 0 8 8 0 3 0 0 1 1 0 0 0 0 3 25 9  TOTA eldhoud: 3025 Calles	0 5 7 4 1 3 7 1 0 0 1 3 32 SL TEA	BS E 0 0 0 0 0 1 1 0 0 0 0 0 0 0 0 1 1 1 1	BA BE 2 0 4 0 3 0 3 0 5 0 6 0 0 0 0 1 0 3 0 27 0 OCKS	000000000000000000000000000000000000000	5.0 6.0 20.5 17.5 18.5 8.0 0.0 0.5 1.5 0.0
# CSUN S 3 Sam Porter 2 9 Dimitar Kalchev 4 12 Arvis Greene 4 1 14 Jakub Ciesla 2 15 Eric Chance 4 18 Josiah Byers 4 1 CJ Suarez 4 7 Mitch Theisen 4 10 Schylar Lillethorup 3 13 Parker Maki 3 15 Parker Maki 3 16 Team 7 Totals 4 4  Team Attack By Set Set K E TA Pct Sideout Pct 1 10 5 25 .200 13-25 51% 2 9 4 29 .172 13-25 51% 3 14 3 29 .379 17-22 77% 4 8 6 28 .071 14-26 53%	K E TA Pc 0 0 0 0.00 9 4 20 .25( 5 5 41 .244 3 13 .154 3 2 14 .07: 5 2 11 .27 5 2 11 .20: 0 0 0 0 .00 0 0 0 0.00 0 1 1 4 .00 1 1 8 .25( 1 18 111 .20:	t Ast SA S 1 17 0 0 0 3 0 0 3 0 0 2 0 0 0 1 1 0 0 2 0 0 0 0 0 1 8 0 0 2 7 38 8 1	E RE DI 1 0 0 1 1 2 0 0 0 0 0 1 1 0 0 0 3 0 0 2 1 1 0 0 3 0 0 2 1 1 1 0 0 3 0 0 0 2 1 1 1 0 0 3 0 0 0 0 4 0 0 0 0 5 0 0 0 0 6 0 0 0 0 0 7 0 0 0 0 0 7 0 0 0 0 0 0 7 0 0 0 0	g BS B/2 0 2 1 2 3 3 0 1 2 1 2 2 0 4 0 1 1 2 2 0 4 0 1 1 2 2 0 4 0 1 1 2 2 0 1 2 2 0 1 2 2 0 1 2 2 2 0 1 2 2 2 2	A BE 1 0 2 0 5 1 1 0 4 0 5 0 0 0 0 0 1 0 1 0 1 0 1 0 1 0 1 0 1 0 1	1 0.5 0 14.0 0 19.5 0 6.5 0 6.0 0 8.5 0 0.0 0 0.0 0 1.5 0 5.5	# BYU  1    Price Jarman  4    Leo Durkin  10    Jake Langlois  13    Ben Patch  15    Brenden Sander  17    Joseph Grosh  8    Erik Sikes  9    Andrew Lincoln  16    Tim Dobbert  19    Miki Jauhiainen  22    Mitchel Worthington  Totals  Team Attack By Set  Set    K    E TA	83-120 699  S  5  5  5  5  5  5  4  2  4  3  2  1  20-25 80% 14-27 51% 23-33 69%	K 4 3 17 14 15 5 0 0 0 0 58	E T/ 1 : 2 : 3 : 4 : 5 : 3 : 4 : 1 : 1 : 1 : 1 : 1 : 1 : 1 : 1 : 1	. 429 . 449 . 143 . 353 . 077 . 346 . 250 . 000 . 000 . 000 . 000 . 248 . 248 . 248 . 248 . 248 . 248 . 248 . 248	0 47 2 0 0 1 1 0 0 0 2 53	0 1 2 1 1 0 0 0 0 0 0 0 5 :: ith Fit Attender, Less 2 3 20 20 5 20	RE   RE   RE	0 5 7 4 1 3 7 1 0 1 3 32 SL TEA	0 0 0 0 0 0 0 0 0 0 0 0 0 0 0 0 0 0 0	2 0 4 0 3 0 3 0 5 0 0 0 0 0 0 0 0 0 0 0 0 0 0 0 0 0 0	000000000000000000000000000000000000000	5.0 6.0 20.5 17.5 18.5 8.0 0.0 0.5 1.5 0.0

**BYU VOLLEYBALL 2017 STATS** 

#### Volleyball Box Score The Automated ScoreBook #7 UC Irvine vs #3 BYU (Jan 28, 2017 at Provo, Utah)

#### Volleyball Box Score The Automated ScoreBook #2 UCLA vs #4 BYU (Feb 03, 2017 at Provo, Utah)

		-		Att	ack		Serve				E	Block		- 1		
#	UC Irvine	s	K	E	TA	Pct	Ast	SA	SE	RE	Dig	BS	BA	BE	ВН	Pts
3	Tamir Hershko	3	7	3	18	.222	0	0	4	1	5	0	2	1	0	8.0
5	Michael Saeta	3	4	0	6	.667	26	26 1 4		0	2	0	1	0	0	5.5
13	Scott Stadick	3	2	1	4	.250	1	0	2	0	0	1	1	0	0	3.5
15	Matthew Younggren	3	4	2	7	.286	0	0	1	0	1	0	4	0	0	6.0
16	Karl Apfelbach	1	0	0	1	.000	0	0	1	2	1	0	0	0	0	0.0
20	Thomas Hodges	3	8	5	21	.143	0	0	3	0	1	0	0	0	0	8.0
1	Andrew Benz	1	1	0	1	1.000	0	0	0	0	0	0	0	0	0	1.0
2	Dante Chakravorti	2	0	0	0	.000	2	0	0	0	0	0	0	0	0	0.0
7	Aaron Koubi	3	5	6	13	077	0	0	2	1	0	0	2	0	0	6.0
10	Reid Dominguez	1	1	1	3	.000	0	0	0	0	0	0	0	0	0	1.0
11	David Parker	2	0	0	0	.000	0	0	0	0	0	0	0	0	0	0.0
12	Dillon Hoffman	3	0	0	0	.000	2 0 0		1	9	0	0	0	0	0.0	
	Totals	3	32	18	74	.189	31	1	17	5	19	1	10	1	0	39.0

#	UC Ir	vine			S	K	E	TA	Pct	Ast	SA	SE	RE	Dig	BS	BA	BE	ВН	Pts
3	Tamir I	Hershk	0		3	7	3	18	.222	0	0	4	1	5	0	2	1	0	8.0
5	Michae				3	4	0	6	.667	26	1	4	0	2	0	1	0	0	5.5
13	Scott S	tadick			3	2	1	4	.250	1	0	2	0	0	1	1	0	0	3.5
15	Matthe				3	4	2	7	.286	0	0	1	0	1	0	4	0	0	6.0
16	Karl Ap	felbach	า		1	0	0	1	.000	0	0	1	2	1	0	0	0	0	0.0
20	20 Thomas Hodges 3 8 5 21 .143 0 0 3 0 1 0 0 0								0	0	8.0								
1	Andrev	v Benz			1	1	0	1	1.000	0	0	0	0	0	0	0	0	0	1.0
2	Dante	Chakra	vorti		2	0	0	0	.000	2	0	0	0	0	0	0	0	0	0.0
7	7 Aaron Koubi 3 5 6 13								077	0	0	2	1	0	0	2	0	0	6.0
10	Reid D	omingu	ıez		1	1	1	3	.000	0	0	0	0	0	0	0	0	0	1.0
11	David I	Parker			2	0	0	0	.000	0	0	0	0	0	0	0	0	0	0.0
12	Dillon I	Hoffma	n		3	0	0	0	.000	2	0	0	1	9	0	0	0	0	0.0
	Totals				3	32	18	74	.189	31	1	17	5	19	1	10	1	0	39.0
т	eam At	tack B	y Set									Т	ОТА	L TEA	АМ В	SLOC	KS:	6.0	
S	et K	E TA	Pct	Sideout	Po	<u>:t</u>													
	19	4 16	.312	15-24	629	6	SET SCORES 1 2 3 Team Record UC Irvine (0) 21 18 26 7-3, 4-2 MPS												
	2 8	7 23	.043	15-25	60%	6	UC Irvine (0)					18				1-2 1			
	3 15 7 35 .229 19-27 70					6	BYU	(3)			25	25	28	7-	-2, 2	2-1 [	4PSI	F	
				40.70	640														

	TOTAL TEAM BLOCKS: 6.										
SET SCORES UC Irvine (0) BYU (3)	21	18 25		<b>Team Records:</b> 7-3, 4-2 MPSF 7-2, 2-1 MPSF							

				Att	tack			Sei	ve			E	Block	۱ ۱		
#	BYU	s	K	Е	TA	Pct	Ast	st SA SE RI		RE	Dig	BS	BA	BE	ВН	Pts
1	Price Jarman	3	5	0	8	.625	0	2	3	0	1	0	2	0	0	8.0
4	Leo Durkin	3	0	1	2	500	32	0	2	0	5	0	2	0	0	1.0
10	Jake Langlois	3	12	2	20	.500	0	3	4	0	2	0	4	0	1	17.0
13	Ben Patch	3	12	3	22	.409	0	0	2	0	4	0	1	0	0	12.5
15	Brenden Sander	3	6	5	13	.077	1	0	2	0	1	0	2	0	0	7.0
17	Joseph Grosh	3	1	3	5	400	0	0	3	0	0	0	3	0	0	2.5
5	Kiril Meretev	1	0	0	0	.000	0	0	0	0	0	0	0	0	0	0.0
16	Tim Dobbert	3	1	0	1	1.000	0	0	0	0	0	0	0	0	0	1.0
19	Miki Jauhiainen	2	1	0	1	1.000	0	0	1	0	0	0	3	0	0	2.5
22	Mitchel Worthington	3	0	0	0	.000	1	0	0	1	2	0	0	0	0	0.0
	Totals	3	38	14	72	.333	34	5	17	1	15	0	17	0	1	51.5

	Team Attack By Set													
	Set	K	E TA	Pct	Sideout	Pct								
Ī	1	12	6 24	.250	16-22	72%								
	2	12	3 19	.474	15-18	83%								
	3	3 14 5 29 .310 20-27												
	76%													

Site: Provo, Utah (Smith Fieldhouse)
Date: Jan 28, 2017 Attend: 2636 Time: 1h 31m
Referees: Maile Jewkes, Mike Farrish, Alvssa Kekauoha

TOTAL TEAM BLOCKS: 8.5

1 2 3 Total 3 2 20 25 1 1 6 8 Lead change

		- 1	Attack				Sei	rve			E	Block				
#	UCLA	s			Ast	SA	SE	RE	Dig	BS	BA	BE	ВН	Pts		
4	Oliver Martin	5	12	3	21	.429	1	0	2	0	2	0	4	0	0	14.0
9	JT Hatch 5 12 2 25 .400 2 0 2 0					0	10	0	2	1	0	13.0				
12	Dylan Missry	5	13	1	25	.480	0	0	6	0	10	0	3	0	0	14.5
13	Micah Ma'a	5	5	6	23	043	32	6	4	0	8	2	3	0	0	14.5
16	Daenan Gyimah	5	12	4	24	.333	0	0	3	0	1	0	6	0	0	15.0
22	Hagen Smith	5	12	4	23	.348	26	0	0	1	9	0	3	1	0	13.5
1	Jackson Bantle	5	0	0	0	.000	2	0	0	3	8	0	0	0	0	0.0
2	Davis Gillett	4	0	0	0	.000	0	0	0	0	0	0	0	0	0	0.0
3	Michael Fisher	3	0	0	0	.000	0	0	1	0	1	0	0	0	0	0.0
17	Christian Hessenauer	1	0	0	0	.000	0	0	0	0	0	0	0	0	0	0.0
	Totals	5	66	20	141	.326	63	6	18	4	49	2	21	2	0	84.5

Tear	n Ati	tack B	y Set					TC	DTAL	TE/	АМ В	LOCKS: 12.5
Set	K	E TA	Pct	Sideout	Pct							
1	13	7 31	.194	17-27	62%	SET SCORES	1	2	3	4	5	Team Records:
2	17	2 41	.366	17-25	68%	UCLA (2)						9-2, 6-1 MPSF
3	15	0 19	.789	13-13	100%	BYU (3)	28	25	13	22	18	8-2, 3-1 MPSF
4	11	6 28	.179	18-23	78%							
5	10	5 22	.227	12-17	70%							
				77-105	73%							

			Attack				Sei	rve			E	Block	k			
#	BYU	s	K	E	TA	Pct	Ast	SA	SE	RE	Dig	BS	BA	BE	ВН	Pts
1	Price Jarman	5	4	0	12	.333	1	0	2	0	3	1	3	2	0	6.5
4	Leo Durkin	5	1	2	5	200	48	1	1	0	7	1	0	0	0	3.0
10	Jake Langlois	5	13	7	35	.171	1	1	4	0	6	0	1	0	0	14.5
13	Ben Patch	5	28	9	45	.422	0	0	3	1	11	0	3	0	0	29.5
15	Brenden Sander	5	12	6	35	.171	1	2	1	1	4	0	1	0	0	14.5
17	Joseph Grosh	4	2	1	5	.200	0	0	4	0	1	0	1	0	0	2.5
3	Wil Stanley	2	0	0	0	.000	4	0	1	0	0	0	0	0	0	0.0
5	Kiril Meretev	3	2	0	3	.667	0	0	0	1	3	0	0	0	0	2.0
8	Erik Sikes	5	0	0	0	.000	2	0	0	3	11	0	0	0	0	0.0
16	Tim Dobbert	3	0	0	0	.000	0	0	0	0	0	0	0	0	0	0.0
19	Miki Jauhiainen	4	1	0	2	.500	0	0	2	0	1	0	1	0	0	1.5
	Totals	5	63	25	142	.268	57	4	18	6	47	2	10	2	0	74.0

Team Attack By Set												
Set	K	E TA	Pct	Sideout	Pct							
1	13	7 32	.188	18-27	66%							
2	18	3 38	.395	17-23	73%							
3	9	4 22	.227	13-25	51%							
4	12	8 30	.133	17-24	70%							
5	11	3 20	.400	13-17	76%							
				78-116	67%							

Site: Provo, Utah (Smith Fieldhouse) Date: Feb 03, 2017 Attend: 4047 Time: 2h 32m Referees: Daphne Nelson, Mike Farrish, Holly Taylor

TOTAL TEAM BLOCKS: 7.0

11 10 3 3 Tie scores Lead change

#### Volleyball Box Score The Automated ScoreBook #2 UCLA vs #4 BYU (Feb 04, 2017 at Provo, Utah)

				Att	tack		Serve				E	Block	k			
#	UCLA	s	K	E	TA	Pct	Ast	SA	SE	RE	Dig	BS	ВА	BE	ВН	Pts
4	Oliver Martin	1	0	0	2	.000	0	0	0	0	0	0	0	1	0	0.0
9	JT Hatch	3	8	3	18	.278	0	0	1	0	4	0	0	0	0	8.0
12	Dylan Missry	1	1	3	6	333	0	0	1	1	1	0	0	0	0	1.0
13	Micah Ma'a	3	2	5	11	273	19	2	3	0	5	0	0	0	0	4.0
16	Daenan Gyimah	3	5	3	12	.167	0	0	5	0	2	0	0	0	0	5.0
22	Hagen Smith	3	10	3	16	.438	15	0	1	0	3	0	1	0	0	10.5
1	Jackson Bantle	3	0	0	0	.000	2	0	0	1	5	0	0	0	0	0.0
2	Davis Gillett	2	0	0	0	.000	0	0	0	0	0	0	0	0	0	0.0
3	Michael Fisher	3	7	2	13	.385	1	0	3	1	3	0	0	1	0	7.0
17	Christian Hessenauer	2	0	0	0	.000	0	0	0	0	0	0	0	1	0	0.0
19	Eric Sprague	3	5	2	8	.375	0	0	1	0	1	0	1	0	0	5.5
	Totals	3	38	21	86	.198	37	2	15	3	24	0	2	3	0	41.0

Tear	n At	tack B	y Set					Т	OTAL	TEAM BLOCKS: 1.0
Set	K	E TA	Pct	Sideout	Pct					
1	5	9 25	160	12-25	47%	SET SCORES	1	2	3	Team Records:
2	16	5 30	.367	16-24	66%	UCLA (0)	13	23	29	9-3, 6-2 MPSF
3	17	7 31	.323	23-31	74%	BYU (3)	25	25	31	9-2, 4-1 MPSF
				51-80	63%					

		- 1	Attack				Sei	rve			E	Block	۱ ا	- 1		
#	BYU	s	K	E	TA	Pct	Ast	SA	SE	RE	Dig	BS	ВА	BE	вн	Pts
1	Price Jarman	3	8	0	10	.800	0	0	0	0	2	0	3	0	0	9.5
4	Leo Durkin	3	0	0	2	.000	28	0	2	0	0	0	2	0	0	1.0
10	Jake Langlois	3	11	1	18	.556	1	2	2	1	5	0	2	0	0	14.0
13	Ben Patch	3	13	2	24	.458	0	0	5	0	4	0	0	1	0	13.0
15	Brenden Sander	3	2	3	15	067	0	1	3	1	2	0	2	1	0	4.0
17	Joseph Grosh	3	5	1	7	.571	0	0	3	0	2	1	2	0	0	7.0
3	Wil Stanley	1	0	0	0	.000	10	0	1	0	0	0	0	0	0	0.0
5	Kiril Meretev	1	3	1	5	.400	0	0	1	0	0	0	0	0	0	3.0
8	Erik Sikes	3	0	0	0	.000	0	0	0	0	3	0	0	0	0	0.0
16	Tim Dobbert	3	0	0	0	.000	0	0	0	0	0	0	0	0	0	0.0
19	Miki Jauhiainen	2 0 0 0 .000 0		0	0	0	0	0	0	0	0	0.0				
	Totals	3	42	8	81	.420	39	3	17	2	18	1	11	2	0	51.5

Set	K	E TA	Pct	Sideout	Pct	
1	11	2 20	.450	12-13	92%	
2	12	2 24	.417	17-24	70%	
3	19	4 37	.405	23-29	79%	
				52-66	78%	

Team Attack By Set

Site: Provo, Utah (Smith Fieldhouse) Date: Feb 04, 2017 Attend: 4582 Time: 1h 35m Referees: Les Calles, Maile Jewkes, Amy Swenson

TOTAL TEAM BLOCKS: 6.5

 1
 2
 3
 Total

 Tie scores
 0
 2
 7
 9

 Lead change
 0
 0
 3
 3

#### **Volleyball Box Score** The Automated ScoreBook #3 BYU vs USC (Feb 10, 2017 at USC)

			Attack				Sei	rve			E	Bloc	k			
#	BYU	s	K	E	TA	Pct	Ast	SA	SE	RE	Dig	BS	BA	BE	вн	Pts
1	Price Jarman	3	6	3	15	.200	1	0	1	0	2	0	5	1	0	8.5
4	Leo Durkin	3	1	1	2	.000	33	0	1	0	5	0	2	0	0	2.0
10	Jake Langlois	3	12	3	27	.333	1	2	1	0	4	0	2	0	0	15.0
15	Brenden Sander	2	7	1	10	.600	0	0	2	0	1	0	0	0	0	7.0
16	Tim Dobbert	3	11	1	20	.500	1	0	0	0	6	0	4	0	0	13.0
17	Joseph Grosh	3	3	2	7	.143	2	1	2	0	2	0	4	0	0	6.0
3	Wil Stanley	2	1	0	1	1.000	2	0	1	0	0	0	0	0	0	1.0
5	Kiril Meretev	2	4	1	8	.375	0	1	0	1	4	0	1	1	0	5.5
8	Erik Sikes	3	0	0	0	.000	1	0	0	0	12	0	0	0	0	0.0
9	Andrew Lincoln	1	0	0	0	.000	1	0	0	0	0	0	0	0	0	0.0
14	Storm Fa'agata	1	0	0	0	.000	0	0	0	0	0	0	0	0	0	0.0
19	Miki Jauhiainen	2	0	1	1	-1.000	0	0	0	0	0	0	0	0	0	0.0
22	Mitchel Worthington	1	1 0 0 0 .000 0		0	0	0	0	0	0	0	0	0.0			
	Totals	3	45	13	91	.352	42	4	8	1	36	0	18	2	0	58.0

Tean	n At	tacl	k B	y Set					TC	TAL	TEAM BLOCKS: 9.0
Set	K	Ε.	TA	Pct	Sideout	Pct					
1	19	3	38	.421	17-25	68%	SET SCORES	1	2	3	Team Records:
2	14	4	26	.385	15-18	83%	BYU (3)	27	25	25	10-2, 5-1 MPSF
3	12	6	27	.222	12-16	75%	USC (0)	25	17	16	3-9, 2-7 MPSF
					44-59	74%					

		- 1		Att	tack		Serve		ve			В	lock	۱ ا	- 1	
#	USC	s	K	Е	TA	Pct	Ast	SA	SE	RE	Dig	BS	ВА	BE	ВН	Pts
7	Gert Lisha	3	0	0	0	.000	28	0	2	0	4	0	2	0	0	1.0
10	Woody Cook	3	6	6	18	.000	1	0	1	2	4	0	1	0	0	6.5
22	Lucas Lossone	3	4	4	13	.000	0	0	1	0	7	0	1	0	0	4.5
23	Andy Benesh	3	3	1	11	.182	0	0	2	0	0	0	3	1	1	4.5
24	Ryan Moss	3	7	2	12	.417	0	0	0	0	0	0	1	1	0	7.5
25	Lucas Yoder	3	15	5	34	.294	1	0	0	1	2	0	0	0	0	15.0
5	Matt Douglas	3	0	0	0	.000	0	0	0	0	10	0	0	0	0	0.0
6	Vinnie Rios	1	0	0	0	.000	0	0	0	0	0	0	0	0	0	0.0
11	Matt Faraimo	1	0	0	0	.000	4	0	0	0	0	0	0	1	0	0.0
14	Christopher Orenic	2	0	1	2	500	0	1	1	0	0	0	0	0	0	1.0
17	Aaron Strange	2	1	1	5	.000	0	0	0	0	0	0	0	0	0	1.0
	Team									1						
	Totals	3	36	20	95	.168	34	1	7	4	27	0	8	3	1	41.0

rear	n Att	аск в	y Set		
Set	K	E TA	Pct	Sideout	Pct
1	19	6 39	.333	17-27	62%
2	9	6 31	.097	14-24	58%
3	8	8 25	.000	12-25	47%
				43-76	56%

TOTAL TEAM BLOCKS: 4.0 Site: USC (Galen Center) Date: Feb 10, 2017 Attend: 700 Time: 1:30 Referees: Robert Okamura, Torand Cheltenham

<u>1</u> 5 5 **2** 7 2 Tie scores Lead change

BYU VOLLEYBALL

#### Volleyball Box Score The Automated ScoreBook UC San Diego vs #3 BYU (Feb 17, 2017 at Provo, Utah)

		- 1	Attack				Sei	rve			В	Block	:			
#	UC San Diego	s	K	E	TA	Pct	Ast	SA	SE	RE	Dig	BS	BA	BE	ВН	Pts
2	Ian Colbert	3	8	2	18	.333	3	0	1	3	4	0	2	2	1	9.0
9	Devin Pontigon	3	6	4	15	.133	2	0	2	1	4	1	1	2	0	7.5
13	Bryan Zhu	3	3	0	5	.600	0	2	3	0	1	0	3	0	0	6.5
19	Shayne Beamer	3	4	2	7	.286	0	0	0	0	0	1	2	0	0	6.0
22	Tanner Syftestad	3	13	4	27	.333	1	2	1	0	4	0	2	0	0	16.0
25	Milosh Stojcic	3	1	0	1	1.000	29	0	0	0	4	0	0	0	0	1.0
1	Ryan Lew	3	0	0	0	.000	1	0	0	2	7	0	0	0	0	0.0
7	Calvin Manchenko	1	0	0	0	.000	0	0	1	0	0	0	0	0	0	0.0
8	Josh Schmidt	2	1	0	1	1.000	0	0	1	0	0	0	1	0	0	1.5
16	Luke McDonald	3	0	0	0	.000	0	0	1	0	0	0	0	0	0	0.0
18	Drew Sloane	1	0	0	0	.000	0	0	0	0	0	0	0	0	0	0.0
	Totals	3	36	12	74	.324	36	4	10	6	24	2	11	4	1	47.5

Team	At	tack	Ву	Set	

Set	K	E TA	Pct	Sideout	Pct					
1	13	3 29	.345	15-25	60%	SET SCORES	1	2	3	Team Records:
2	13	2 20	.550	18-25	72%	UC San Diego (0)	21	24	23	5-8, 2-7 MPSF
3	10	7 25	.120	15-25	60%	BYU (3)	25	26	25	11-2, 6-1 MPSI
				48-75	63%					

			Attack			Sei	rve			E	Block	(				
#	BYU	s	K	E	TA	Pct	Ast	SA	SE	RE	Dig	BS	BA	BE	ВН	Pts
1	Price Jarman	3	5	0	9	.556	0	0	0	0	1	0	1	1	0	5.5
4	Leo Durkin	3	3	1	5	.400	33	0	1	0	2	0	2	0	0	4.0
10	Jake Langlois	3	17	5	34	.353	1	2	2	0	2	0	2	0	0	20.0
14	Storm Fa'agata	3	10	2	17	.471	2	2	3	2	5	0	2	0	0	13.0
16	Tim Dobbert	2	8	5	17	.176	0	0	4	0	3	0	0	0	0	8.0
19	Miki Jauhiainen	3	2	0	5	.400	1	1	1	0	1	0	4	2	0	5.0
3	Wil Stanley	3	0	0	1	.000	3	1	2	0	0	0	0	0	0	1.0
6	Zach Eschenberg	1	1	1	4	.000	0	0	1	0	2	0	1	0	0	1.5
9	Andrew Lincoln	1	0	0	0	.000	0	0	0	0	0	0	0	0	0	0.0
22	Mitchel Worthington	3	0	0	0	.000	3	0	0	2	4	0	0	0	0	0.0
	Totals	3	46	14	92	.348	43	6	14	4	20	0	12	3	0	58.0

### Team Attack By Set

1	17	4 34	.382	15-21	71%	
2	17	4 29	.448	19-25	75%	
3	12	6 29	.207	15-23	65%	
				49-69	71%	

#### TOTAL TEAM BLOCKS: 6.0

TOTAL TEAM BLOCKS: 7.5

Site: Provo, Utah (Smith Fieldhouse) Date: Feb 17, 2017 Attend: 3878 Time: 1h 39m Referees: Mike Farrish, Daphne Nelson, Alyssa Kekauoha

 1
 2
 3
 Total

 Tie scores
 3
 16
 0
 19

 Lead change
 1
 6
 0
 7

#### Volleyball Box Score The Automated ScoreBook #3 BYU vs #8 Stanford (Feb 23, 2017 at Stanford, Calif.)

			Attack			Sei	rve			E	Block	k					
#	BYU	s	K	E	TA	Pct	Ast	SA	SE	RE	Dig	BS	ВА	BE	ВН	Pts	
1	Price Jarman	3	4	0	10	.400	0	0	0	0	5	0	5	1	0	6.5	
4	Leo Durkin	3	0	2	2	-1.000	32	1	1	0	3	0	2	0	0	2.0	
10	Jake Langlois	3	14	2	32	.375	0	1	3	1	5	0	0	0	0	15.0	
15	Brenden Sander	3	10	3	16	.438	3	0	4	2	4	0	3	0	0	11.5	
16	Tim Dobbert	3	9	2	23	.304	0	1	4	0	8	0	4	0	0	12.0	
17	Joseph Grosh	3	5	0	10	.500	1	1	4	0	0	0	3	0	0	7.5	
3	Wil Stanley	2	0	0	0	.000	1	1	0	0	0	0	0	0	0	1.0	
8	Erik Sikes	3	0	0	0	.000	3	0	0	0	8	0	0	0	0	0.0	
9	Andrew Lincoln	1 0 0 0 .000 0		0	1	0	0	0	0	0	0	0.0					
	Totals	3	42 9 93 .355 40		40	5	17	3	33	0	17	1	0	55.5			

#### Team Attack By Set

Tear	n At	tack B	y Set					TC	DTAL	TEAM BLOCKS: 8.5
Set	K	E TA	Pct	Sideout	Pct					
1	12	3 33	.273	16-22	72%	SET SCORES	1	2	3	Team Records:
2	16	4 32	.375	14-20	69%	BYU (3)	25	25	25	13-2, 7-1 MPSF
3	14	2 28	.429	16-22	72%	Stanford (0)	21	20	21	9-6, 6-4 MPSF
				46-64	71%					

				Att	tack			Se	rve			E	Block	k		
#	Stanford	s	K	E	TA	Pct	Ast	SA	SE	RE	Dig	BS	BA	BE	ВН	Pts
3	Bischoff, Paul	3	2	0	4	.500	18	0	0	0	2	0	2	0	2	3.0
4	Beatty, Eric	3	8	3	23	.217	0	0	2	0	8	0	0	0	0	8.0
5	Vega, Gabriel	3	10	4	23	.261	1	0	2	3	7	0	2	0	0	11.0
9	Moye, Stephen	3	2	0	6	.333	0	1	1	0	0	0	0	1	0	3.0
12	Ewert, Jordan	3	6	8	28	071	1	1	2	1	3	0	1	0	0	7.5
13	Rakestraw, Kevin	3	5	1	8	.500	1	1	0	0	0	0	4	0	0	8.0
1	Dagostino, Kyle	3	0	1	1	-1.000	8	0	1	0	3	0	0	0	0	0.0
6	Dervay, Russell	2	0	0	0	.000	0	0	1	0	0	0	0	0	0	0.0
10	Enriques, Evan	3	0	0	0	.000	2	0	0	1	12	0	0	0	0	0.0
21	McCall, Colin	3	0	0	0	.000	0	0	0	0	1	0	0	0	0	0.0
	Totals	3	33	17	03	172	31	3	a	5	36	0	a	1	2	40.5

#### Team Attack By Set

Set	K	E TA	Pct	Sideout	Pct
1	9	9 33	.000	15-24	62%
2	11	3 29	.276	14-25	56%
3	13	5 31	.258	15-24	62%
				44-73	60%

TOTAL TEAM BLOCKS: 4.5

Site: Stanford, Calif. (Maples Pavilion) Date: Feb 23, 2017 Attend: 550 Time: 1:28 Referees: Brian Brink, Eric Asami

 1
 2
 3
 Total

 Tie scores
 4
 8
 9
 21

 Lead change
 2
 3
 2
 7

#### Volleyball Box Score The Automated ScoreBook UC San Diego vs #3 BYU (Feb 18, 2017 at Provo, Utah)

				Att	tack			Ser	ve			E	Block	k		
#	UC San Diego	s	K	E	TA	Pct	Ast	SA	SE	RE	Dig	BS	BA	BE	вн	Pts
2	Ian Colbert	З	8	3	20	.250	1	0	3	0	4	0	1	0	0	8.5
9	Devin Pontigon	3	3	2	6	.167	1	0	2	3	1	0	1	1	0	3.5
18	Drew Sloane	1	0	0	0	.000	0	0	0	0	0	0	0	0	0	0.0
19	Shayne Beamer	3	8	1	12	.583	0	0	2	0	2	1	6	1	0	12.0
22	Tanner Syftestad	3	13	6	32	.219	0	0	5	0	4	0	3	1	0	14.5
25	Milosh Stojcic	3	0	0	1	.000	29	0	1	0	2	0	0	0	1	0.0
1	Ryan Lew	3	0	0	0	.000	0	0	0	1	4	0	0	0	0	0.0
7	Calvin Manchenko	2	0	0	0	.000	0	0	1	0	0	0	0	0	0	0.0
8	Josh Schmidt	2	0	0	0	.000	0	0	0	0	0	0	0	0	0	0.0
13	Bryan Zhu	2	2	1	6	.167	0	0	0	0	1	0	0	1	0	2.0
15	Xander Jimenez	1	1	1	3	.000	0	0	2	0	0	0	1	1	0	1.5
16	Luke McDonald	3	0	0	0	.000	0	1	1	0	0	0	0	0	0	1.0
24	Connor Walbrecht	1	0	0	0	.000	3	0	1	0	0	1	0	0	0	1.0
	Totals	3	35	14	80	.262	34	1	18	4	18	2	12	5	1	44.0

#### Team Attack By Set

Set	K	E IA	Pct	Sideout	Pct	
1	10	5 24	.208	17-27	62%	SET SCORES
2	12	4 29	.276	15-24	62%	UC San Diego (0)
3	13	5 27	.296	16-25	63%	BYU (3)
				48-76	63%	

TOTAL TEAM BLOCKS: 8.0

**1 2 3 Team Records:** 25 21 22 5-9, 2-7 MPSF 27 25 25 12-2, 6-1 MPSF

		- 1		Att	tack			Sei	ve			E	Block	k		
#	BYU	s	K	E	TA	Pct	Ast	SA	SE	RE	Dig	BS	ВА	BE	вн	Pts
3	Wil Stanley	2	0	0	1	.000	27	1	3	0	4	0	0	0	0	1.0
10	Jake Langlois	3	13	4	27	.333	0	0	5	1	2	0	1	2	0	13.5
14	Storm Fa'agata	3	6	4	18	.111	0	0	3	0	6	0	2	1	0	7.0
16	Tim Dobbert	2	10	4	18	.333	0	1	2	0	1	0	3	0	0	12.5
17	Joseph Grosh	3	3	2	7	.143	0	1	0	0	0	0	3	0	0	5.5
19	Miki Jauhiainen	3	4	0	7	.571	1	1	0	0	0	0	3	0	0	6.5
4	Leo Durkin	1	0	0	0	.000	9	0	0	0	1	0	1	0	0	0.5
6	Zach Eschenberg	1	2	0	4	.500	0	0	0	0	2	0	0	0	0	2.0
8	Erik Sikes	2	0	0	0	.000	1	0	0	0	5	0	0	0	0	0.0
9	Andrew Lincoln	1	1	1	3	.000	0	0	0	0	0	0	0	0	0	1.0
21	Christian Rupert	1	0	0	0	.000	0	0	0	0	1	0	0	0	0	0.0
22	Mitchel Worthington	2	0	0	0	.000	1	0	0	0	1	0	0	0	0	0.0
24	Tanner Skabelund	1	1	1	2	.000	0	0	2	0	0	0	0	0	0	1.0
	Totals	3	40	16	87	.276	39	4	15	1	23	0	13	3	0	50.5

#### Team Attack By Set

Pct	Sideout	Pct	E TA	K	Set
68%	17-25	.200	8 35	15	1
72%	16-22	.407	3 27	14	2
72%	16-22	.240	5 25	11	3
710/	40.60				

TOTAL TEAM BLOCKS: 6.5

Site: Provo, Utah (Smith Fieldhouse)
Date: Feb 18, 2017 Attend: 3707 Time: 1h 41m
Referees: Maile Jewkes, Mike Farrish, Amy Swenson

 1
 2
 3
 Total

 Tie scores
 12
 8
 3
 23

 Lead change
 3
 2
 1
 6

#### **Volleyball Box Score** The Automated ScoreBook #3 BYU vs #8 Stanford (Feb 24, 2017 at Stanford, Calif.)

				At	tack			Sei	rve			E	Block	k		
#	BYU	s	K	E	TA	Pct	Ast	SA	SE	RE	Dig	BS	ВА	BE	ВН	Pts
1	Price Jarman	4	10	0	17	.588	0	0	0	0	2	0	8	0	0	14.0
4	Leo Durkin	4	0	1	2	500	45	0	2	0	5	0	4	0	0	2.0
5	Kiril Meretev	2	6	5	13	.077	0	0	1	0	1	0	0	0	0	6.0
10	Jake Langlois	4	14	5	38	.237	2	2	3	2	12	0	8	0	0	20.0
16	Tim Dobbert	4	8	5	31	.097	0	1	3	0	6	0	7	0	0	12.5
17	Joseph Grosh	4	6	1	10	.500	0	0	0	0	0	0	7	0	0	9.5
3	Wil Stanley	4	2	0	2	1.000	1	2	0	0	0	0	1	0	0	4.5
8	Erik Sikes	4	0	0	0	.000	1	0	0	0	15	0	0	0	0	0.0
9	Andrew Lincoln	1	0	0	0	.000	0	0	0	0	0	0	0	0	0	0.0
14	Storm Fa'agata	3	6	3	20	.150	0	0	3	1	1	0	2	0	0	7.0
15	Brenden Sander	1	3	3	10	.000	0	0	1	0	1	0	0	0	0	3.0
19	Miki Jauhiainen	3	0	0	0	.000	0	1	2	0	0	0	0	0	0	1.0
22	Mitchel Worthington	1	0	0	0	.000	0	0	0	0	0	0	0	0	0	0.0
	Totals	4	55	23	143	.224	49	6	15	3	43	0	37	0	0	79.5

#### TOTAL TEAM BLOCKS: 18.5 Team Attack By Set SET SCORES 1 2 3 4 Team Records: BYU (3) Stanford (1) 25 23 25 26 14-2, 8-1 MPSF 19 25 23 24 9-7, 6-5 MPSF

		1		At	tack			Se	rve			E	Block	(		
#	Stanford 5	s	K	E	TA	Pct	Ast	SA	SE	RE	Dig	BS	ВА	BE	ВН	Pts
3	Bischoff, Paul	4	4	0	7	.571	35	0	0	0	10	0	6	0	0	7.0
4	Beatty, Eric	2	4	4	9	.000	0	0	1	0	4	0	1	0	0	4.5
5	Vega, Gabriel	4	14	8	34	.176	0	0	2	1	7	0	1	0	0	14.5
9	Moye, Stephen	4	3	0	10	.300	1	0	0	0	1	0	6	0	0	6.0
12	Ewert, Jordan	4	10	9	34	.029	0	0	1	3	8	0	2	0	0	11.0
13	Rakestraw, Kevin	4	8	4	18	.222	1	2	0	0	4	0	5	1	0	12.5
1	Dagostino, Kyle	4	0	0	0	.000	7	0	0	0	3	0	0	0	0	0.0
6	Dervay, Russell	1	0	0	0	.000	0	1	1	0	0	0	0	0	0	1.0
10	Enriques, Evan	4	0	0	0	.000	2	0	0	2	13	0	0	0	0	0.0
18	Jones, Clay	3	7	3	21	.190	1	0	2	0	4	0	1	0	0	7.5
21	McCall, Colin	4	0	0	0	.000	0	0	1	0	0	0	0	0	0	0.0
	Totals	4	50	28	133	.165	47	3	8	6	54	0	22	1	0	64.0

#### Team Attack By Set

K	E TA	Pct	Sideout	Pct
10	6 27	.148	15-24	62%
15	8 32	.219	15-24	62%
14	7 34	.206	15-24	62%
11	7 40	.100	15-26	57%
	10 15 14	10 6 27 15 8 32 14 7 34	10 6 27 .148 15 8 32 .219 14 7 34 .206	15 8 32 .219 15-24 14 7 34 .206 15-24

TOTAL TEAM BLOCKS: 11.0

Site: Stanford, Calif. (Burnham Pavilion) Date: Feb 24, 2017 Attend: 1339 Time: 2:10 Referees: Ray Mink, Brian Brink

Tie scores 3 5 1 16 25 Lead change 0 2 0 6 8

**BYU VOLLEYBALL** 

#### Volleyball Box Score The Automated ScoreBook Cal Baptist vs #3 BYU (Mar 03, 2017 at Provo, Utah)

#### Volleyball Box Score The Automated ScoreBook #3 BYU vs #9 Pepperdine (Mar 10, 2017 at Malibu, Calif.)

			Attack				Ser	rve			В	loci				
#	Cal Baptist	s	K	E	TA	Pct	Ast	SA	SE	RE	Dig	BS	ВА	BE	вн	Pts
3	Rohit Paul	4	4	3	13	.077	2	0	4	1	3	0	1	0	0	4.5
7	Cody Jackson	4	4	1	6	.500	32	0	7	0	5	0	4	0	0	6.0
8	Caleb Miller	4	3	2	8	.125	0	0	2	0	1	0	2	0	0	4.0
20	Enrique Garcia	4	15	6	32	.281	2	1	3	0	2	0	1	0	0	16.5
22	Philip Schick	4	5	0	8	.625	0	0	2	0	0	0	6	1	0	8.0
70	Kevin Vaz	4	8	6	27	.074	1	3	3	4	4	0	5	1	0	13.5
2	Robert Hadobas	1	0	0	0	.000	0	0	0	0	0	0	0	0	0	0.0
6	Emmett Enriques	2	0	0	0	.000	0	0	0	3	2	0	0	0	0	0.0
10	Luis Palos	2	0	0	0	.000	0	1	1	0	1	0	0	0	0	1.0
14	Jackson Burge	3	0	0	0	.000	1	0	0	3	5	0	0	0	0	0.0
15	Jacob Tarabetz	1	0	0	0	.000	0	0	0	0	0	0	0	0	0	0.0
	Totals	4	39	18	94	.223	38	5	22	11	23	0	19	2	0	53.5

		Attack					Ser	rve			E	Block	۱ ۱		
BYU	s	K	E	TA	Pct	Ast	SA	SE	RE	Dig	BS	BA	BE	ВН	Pts
rice Jarman	3	4	2	10	.200	0	2	0	0	3	2	3	0	0	9.5
eo Durkin	3	0	0	1	.000	41	0	0	0	9	0	2	0	0	1.0
ake Langlois	3	15	3	27	.444	0	0	2	2	5	0	3	0	0	16.5
Brenden Sander	3	14	3	30	.367	2	4	5		4	1	0	0	0	19.0
im Dobbert	3	14	3	28	.393		1	2		8	0	1	1	0	15.5
oseph Grosh	2	1	1	3	.000	0	0	0	0	0	0	1	0	0	1.5
Vil Stanley	3	0	0	0	.000	1	0	1	0	1	0	0	0	0	0.0
(iril Meretev	1	0	0	0	.000	0	0	0	0	0	0	0	0	0	0.0
rik Sikes	3	0	0	0	.000	2	0	0	1	9	0	0	0	0	0.0
Indrew Lincoln	1	0	0	0	.000	0	0	0	0	0	0	0	0	0	0.0
1iki Jauhiainen	2	1	0	4	.250	0	0	1	0	1	1	1	0	0	2.5
otals	3	49	12	103	.359	48	7	11	5	40	4	11	1	0	65.5
1	eo Durkin ske Langlois renden Sander im Dobbert soseph Grosh /il Stanley iril Meretev rik Sikes like Uncoln liki Jauhiainen	eo Durkin 3 3 kake Langlois 3 3 renden Sander 3 im Dobbert 3 sseph Grosh 2 /il Stanley 3 iril Meretev 1 rik Sikes 3 ndrew Lincoln 1 kiki Jauhiainen 2	eo Durkin 3 0 ske Langlois 3 15 renden Sander 3 14 seph Grosh 2 1 fil Stanley 3 0 rik Sikes 3 0 rik Sikes 3 0 ndrew Lincoln 1 0 kik Jauhainen 2 1	eo Durkin 3 0 0 0	eo Durkin 3 0 0 1 1	eo Durkin 3 0 0 1 1 .000 ske Langlois 3 15 3 27 .444 renden Sander 3 14 3 30 .367 im Dobbert 3 14 3 28 .393 sseph Grosh 2 1 1 3 .000 ifi Stanley 3 0 0 0 .000 iril Meretev 1 0 0 0 .000 rik Sikes 3 0 0 0 .000 ndrew Lincoln 1 0 0 0 .000 iki Jauhiainen 2 1 0 4 .250	eo Durkin 3 0 0 1 000 41	eo Durkin 3 0 0 1 000 41 0 0 41 0 41 0 0 41 0 0 0 41 0 0 0 41 0 0 0 0	eo Durkin 3 0 0 1 000 41 0 0 0 1 ske Langlois 3 15 3 27 .444 0 0 2 2 1 1 0 0 0 1 1 0 0 0 1 1 0 0 0 1 1 0 0 0 1 1 0 0 0 1 1 0 0 1 1 0 1 0 1 1 1 0 1 0 1	eo Durkin 3 0 0 1 000 41 0 0 0 2 0 1	Beo Durkin         3         0         0         1         .000         41         0         0         0         9           ske Langlois         3         15         3         27         .444         0         0         2         2         5           renden Sander         3         14         3         23         367         2         4         5         2         4         5         2         4         5         2         0         8         393         2         1         2         0         8         393         2         1         2         0 <t< td=""><td>eo Durkin 3 0 0 1 000 41 0 0 0 9 0 0 0 0 0 0 0 0 0 0 0 0 0 0 0</td><td>eo Durkin 3 0 0 1 0000 41 0 0 0 9 0 2 2 ske Langlois 3 15 3 27 .444 0 0 2 2 5 0 3 3 renden Sander 3 14 3 30 .367 2 4 5 2 4 1 0 m Dobbert 3 14 3 28 .393 2 1 2 0 8 0 1 1 seph Grosh 2 1 1 3 .000 0 0 0 0 0 0 0 1 1 3 1 4 1 0 1 1 1 1 1 1 1 1 1 1 1 1 1 1 1 1 1 1 1 1</td><td>eo Durkin 3 0 0 1 000 41 0 0 0 9 0 2 0 0 3 0 ske Langlois 3 15 3 27 .444 0 0 2 2 5 5 0 3 0 renden Sander 3 14 3 30 .367 2 4 5 2 4 1 0 0 0 10 0 0 0 1 1 0 0 0 0 0 0 0 0</td><td>eo Durkin 3 0 0 1 0.000 41 0 0 0 9 0 2 0 0 0 1 4 0 0 0 0 9 0 2 0 0 0 0 1 0 0 0 0 0 0 0 0 0 0 0 0 0</td></t<>	eo Durkin 3 0 0 1 000 41 0 0 0 9 0 0 0 0 0 0 0 0 0 0 0 0 0 0 0	eo Durkin 3 0 0 1 0000 41 0 0 0 9 0 2 2 ske Langlois 3 15 3 27 .444 0 0 2 2 5 0 3 3 renden Sander 3 14 3 30 .367 2 4 5 2 4 1 0 m Dobbert 3 14 3 28 .393 2 1 2 0 8 0 1 1 seph Grosh 2 1 1 3 .000 0 0 0 0 0 0 0 1 1 3 1 4 1 0 1 1 1 1 1 1 1 1 1 1 1 1 1 1 1 1 1 1 1 1	eo Durkin 3 0 0 1 000 41 0 0 0 9 0 2 0 0 3 0 ske Langlois 3 15 3 27 .444 0 0 2 2 5 5 0 3 0 renden Sander 3 14 3 30 .367 2 4 5 2 4 1 0 0 0 10 0 0 0 1 1 0 0 0 0 0 0 0 0	eo Durkin 3 0 0 1 0.000 41 0 0 0 9 0 2 0 0 0 1 4 0 0 0 0 9 0 2 0 0 0 0 1 0 0 0 0 0 0 0 0 0 0 0 0 0

100	.diS					41	39	10	94	.223	20	Э	22	111	23	U	19	2	υĮ	Э.
Tean	n Atl	tac	k B	y Set									TO	DTAL	TEA	ч в	LOC	KS: 9	.5	
Set	K	Е	TA	Pct	Sideout	Pct														
1	8	3	24	.208	13-25	51%	,	SET	SCOR	ES		1	2	3	4	Te	am	Recor	ds:	
2	9	3	23	.261	11-24	45%	)	Cal E	Baptist	(1)		16	17	30	15	3-	14,	1-12	MPS	F
3	17	3	26	.538	23-32	71%	,	BYU	(3)			25	25	28	25	15	-2,	9-1 M	IPSF	
4	5	9	21	190	10-24	41%	,													

57-105 54%

Tear	n At	tack	By S	et				10	JIAL	TEAM BLOCKS: 9.5
Set	K	ΕT	A P	ct Sideout	Pct					
1	16	5 3	2 .34	14 15-24	62%	SET SCORES	1	2	3	Team Records:
2	15	4 3	4 .32	24 14-23	60%	BYU (3)	25	25	25	16-2, 10-1 MPSF
3	18	3 3	7 .40	5 13-18	72%	Pepperdine (0)	23	23	17	6-8, 4-7 MPSF
				42-65	64%					

				At	tack			Sei	rve			E	Block	(	- 1	
#	BYU	s	K	E	TA	Pct	Ast	SA	SE	RE	Dig	BS	ВА	BE	вн	Pts
1	Price Jarman	4	8	0	13	.615	0	0	0	0	2	1	0	0	0	9.0
4	Leo Durkin	4	1	1	2	.000	32	1	0	1	7	0	0	0	0	2.0
10	Jake Langlois	4	15	5	25	.400	0	5	4	1	5	0	0	0	0	20.0
15	Brenden Sander	4	14	2	23	.522	1	1	5	1	5	0	4	1	0	17.0
16	Tim Dobbert	4	12	5	24	.292	2	2	3	0	4	0	3	0	0	15.5
17	Joseph Grosh	4	2	0	7	.286	1	2	2	0	1	1	5	0	0	7.5
3	Wil Stanley	3	0	1	1	-1.000	8	0	2	0	0	0	0	0	1	0.0
5	Kiril Meretev	1	0	1	1	-1.000	0	0	0	0	0	0	0	0	0	0.0
7	Taylor Richards	2	0	0	0	.000	0	0	0	0	0	0	0	0	0	0.0
9	Andrew Lincoln	2	0	0	0	.000	0	0	0	0	0	0	0	0	0	0.0
19	Miki Jauhiainen	1	0	1	2	500	0	0	0	0	0	0	0	0	0	0.0
22	Mitchel Worthington	4	0	0	0	.000	3	0	0	2	7	0	0	0	0	0.0
24	Tanner Skabelund	1	1	1	2	.000	0	0	0	0	0	0	0	0	0	1.0
	Totals	4	53	17	100	.360	47	11	16	5	31	2	12	1	1	72.0

				Att	tack	- 1		Ser	ve			E	Block	k		
#	Pepperdine	s	K	E	TA	Pct	Ast	SA	SE	RE	Dig	BS	BA	BE	ВН	Pts
1	Michael Wexter	3	6	1	19	.263	1	0	2	0	7	1	2	0	0	8.0
2	Mitchell Penning	3	4	2	11	.182	0	3	1	0	2	0	3	0	0	8.5
5	Noah Dyer	3	11	4	24	.292	3	0	0	1	7	0	3	0	0	12.5
9	Clay Carr	3	2	2	4	.000	2	1	0	0	1	0	2	1	0	4.0
17	Joshua Stewart	3	3	1	9	.222	21	0	1	0	9	0	1	0	0	3.5
19	David Wieczorek	3	8	2	17	.353	1	1	1	0	4	0	0	0	0	9.0
6	Colby Harriman	2	1	2	7	143	0	0	0	0	0	0	0	0	0	1.0
10	Kaleb Denmark	1	0	0	0	.000	0	0	0	0	0	0	0	0	0	0.0
15	Weston Barnes	3	0	0	0	.000	4	0	0	5	5	0	0	0	0	0.0
21	Nolan Sharp	2	0	0	1	.000	0	0	0	1	1	0	0	0	0	0.0
	Totals	3	35	14	92	.228	32	5	5	7	36	1	11	1	0	46.5

40-73 54%

	rear	пАц	ack by	y set		
	Set	K	E TA	Pct	Sideout	Pct
Ī	1	14	2 24	.500	13-16	81%
	2	12	3 23	.391	12-18	66%
	3	16	6 28	.357	22-29	75%
	4	11	6 25	.200	11-16	68%
					E0 70	720/

TOTAL TEAM BLOCKS: 8.0

Site: Provo, Utah (Smith Fieldhouse) Date: Mar 03, 2017 Attend: 4142 Time: 2h 6m Referees: Daphne Nelson, Les Calles, Holly Taylor

Tie scores 0 4 12 2 18 Lead change 0 3 3 0 3

 
 Set at bull and the first and the fir Site: Malibu, Calif. (Firestone Fieldhouse) Date: Mar 10, 2017 Attend: 637 Time: 1:36 Referees: Verna Klubnicken, Ray Mink

> Tie scores Lead change

TOTAL TEAM BLOCKS: 6.5

## **Volleyball Box Score**

### The Automated ScoreBook #3 BYU vs #9 Pepperdine (Mar 11, 2017 at Malibu, Calif.) Serve | Block |

		- 1		AU	Lack			Sei	rve				SIOCI	ĸ		
#	BYU	s	K	E	TA	Pct	Ast	SA	SE	RE	Dig	BS	ВА	BE	ВН	Pts
1	Price Jarman	3	5	3	12	.167	0	0	0	0	2	0	5	1	0	7.5
4	Leo Durkin	3	0	0	0	.000	42	1	0	0	5	0	4	0	0	3.0
10	Jake Langlois	3	19	5	37	.378	0	1	0	2	2	0	3	1	1	21.5
15	Brenden Sander	3	10	4	22	.273	1	1	2	1	7	0	1	1	0	11.5
16	Tim Dobbert	3	9	3	18	.333	1	1	1	0	2	1	2	1	0	12.0
17	Joseph Grosh	2	2	0	5	.400	0	0	0	0	1	0	1	0	0	2.5
3	Wil Stanley	3	0	0	0	.000	0	0	1	0	0	0	0	0	0	0.0
8	Erik Sikes	3	0	0	0	.000	2	0	0	0	12	0	0	0	0	0.0
19	Miki Jauhiainen	2	2	1	3	.333	0	1	1	0	1	0	0	1	0	3.0
	Totals	3	47	16	97	.320	46	5	5	3	32	1	16	5	1	61.0

#### **Volleyball Box Score** The Automated ScoreBook #4 Hawai'i vs #3 BYU (Mar 17, 2017 at Provo, Utah)

				Att	tack			Sei	rve			E	Block	k			
#	Hawai'i	s	K	E	TA	Pct	Ast	SA	SE	RE	Dig	BS	ВА	BE	ВН	Pts	
3	Brett Rosenmeier	3	1	5	10	400	1	0	2	1	4	0	1	0	0	1.5	
4	Stijn van Tilburg	3	16	5	32	.344	0	1	2	0	2	0	1	1	0	17.5	
8	Hendrik Mol	3	5	1	7	.571	0	0	1	0	1	0	4	1	0	7.0	
10	J. Franciskovic	3	1	1	6	.000	31	1	2	0	2	0	1	1	0	2.5	
15	Patrick Gasman	3	3	0	5	.600	0	0	2	0	2	0	0	1	0	3.0	
21	Kupono Fey	3	10	7	23	.130	0	0	0	1	2	0	1	0	0	10.5	
1	Joe Worsley	3	0	0	0	.000	0	1	0	0	1	0	0	0	0	1.0	
7	Austin Matautia	2	0	1	2	500	0	0	2	0	0	0	0	0	0	0.0	
14	Larry Tuileta	3	0	0	0	.000	1	0	0	1	2	0	0	0	0	0.0	
16	Rado Parapunov	1	0	0	0	.000	0	0	0	0	0	0	0	0	0	0.0	
	Totals	3	36	20	85	.188	33	3	11	3	16	0	8	4	0	43.0	

Tear	n At	tack B	y Set					TO	OTAL	TEAM BLOCKS: 9.0
Set	K	E TA	Pct	Sideout	Pct					
1	10	5 23	.217	14-22	63%	SET SCORES	1	2	3	Team Records:
2	17	4 30	.433	18-23	78%	BYU (3)	25	25	26	17-2, 11-1 MPSF
3	20	7 44	.295	17-24	70%	Pepperdine (0)	22	22	24	6-9, 4-8 MPSF
				49-69	71%					

Tear	n At	tack B	y Set					TC	TAL	TEAM BLOCKS: 4.0
Set	K	E TA	Pct	Sideout	Pct					
1	13	6 28	.250	21-28	75%	SET SCORES	1	2	3	Team Records:
2	8	6 24	.083	13-24	54%	Hawai'i (0)	26	18	20	20-3, 10-3 MPSF
3	15	8 33	.212	14-25	56%	BYU (3)	28	25	25	18-2, 12-1 MPSF
				40 77	620/					

				Att	tack			Sei	rve			E	Block	(		
#	Pepperdine	s	K	E	TA	Pct	Ast	SA	SE	RE	Dig	BS	ВА	BE	ВН	Pts
1	Michael Wexter	3	15	1	25	.560	0	2	3	0	8	0	0	2	0	17.0
2	Mitchell Penning	3	7	2	13	.385	0	0	2	0	1	1	4	0	1	10.0
5	Noah Dyer	3	6	3	17	.176	0	1	0	0	3	0	2	1	0	8.0
9	Clay Carr	3	4	2	11	.182	2	0	0	0	2	0	0	0	1	4.0
17	Joshua Stewart	3	0	0	1	.000	36	0	0	0	6	0	1	0	1	0.5
19	David Wieczorek	3	11	6	29	.172	0	0	2	1	0	0	1	1	0	11.5
6	Colby Harriman	3	0	0	0	.000	0	0	0	0	0	0	1	0	0	0.5
15	Weston Barnes	3	0	0	0	.000	3	0	0	4	6	0	0	0	0	0.0
21	Nolan Sharp	3	0	0	0	.000	0	0	0	0	2	0	0	0	0	0.0
	Totals	3	43	14	96	.302	41	3	7	5	28	1	9	4	3	51.5

				Att	tack			Sei	ve			E	Block			
#	BYU	s	K	E	TA	Pct	Ast	SA	SE	RE	Dig	BS	BA	BE	ВН	Pts
4	Leo Durkin	3	1	0	4	.250	36	0	1	0	2	0	3	0	1	2.5
10	Jake Langlois	3	13	4	20	.450	1	2	3	3	5	1	2	0	0	17.0
15	Brenden Sander	3	14	3	25	.440	1	0	5	0	2	0	4	0	0	16.0
16	Tim Dobbert	3	7	2	15	.333	0	0	3	0	4	1	3	0	0	9.5
17	Joseph Grosh	3	4	1	7	.429	0	1	1	0	0	0	6	0	0	8.0
19	Miki Jauhiainen	3	4	0	4	1.000	0	0	0	0	0	0	2	0	0	5.0
3	Wil Stanley	3	0	0	0	.000	0	0	1	0	0	0	0	0	0	0.0
5	Kiril Meretev	1	0	0	0	.000	0	0	0	0	0	0	0	0	0	0.0
8	Erik Sikes	3	0	0	0	.000	3	0	0	0	6	0	0	0	0	0.0
	Totals	3	43	10	75	.440	41	3	14	3	19	2	20	0	1	58.0

i eai	II AU	ac	K D	у эег		
Set	K	Е	TA	Pct	Sideout	Pct
1	14	6	28	.286	14-25	56%
2	15	4	34	.324	17-24	70%
3	14	4	34	.294	17-26	65%
					48-75	63%

Site: Malibu, Calif. (Firestone Fieldhouse) Date: Mar 11, 2017 Attend: 942 Time: 1:36 Referees: Kim Pickering, Phillip Meyer

TOTAL TEAM BLOCKS: 5.5

 Tie scores
 1/9
 2/8
 3/11
 Total 28

 Lead change
 3
 2
 1
 6

 Team batsets by Set

 Set
 K
 E TA
 Pct Sideout
 Pct

 1
 16
 4 26
 .462
 21-26
 80%

 2
 14
 26
 .385
 14-19
 73%

 3
 13
 2 23
 .478
 14-20
 69%

TOTAL TEAM BLOCKS: 12.0 Site: Provo, Utah (Smith Fieldhouse)
Date: Mar 17, 2017 Attend: 4544 Time: 1h 41m
Referees: Les Calles, Daphne Nelson, Alyssa Kekauoha

 1
 2
 3
 Total

 Tie scores
 19
 0
 8
 27

 Lead change
 3
 0
 3
 6

BYU VOLLEYBALL 2017 STATS

#### Volleyball Box Score The Automated ScoreBook #4 Hawai'i vs #3 BYU (Mar 18, 2017 at Provo, Utah)

## Volleyball Box Score The Automated ScoreBook Princeton vs #3 BYU (Mar 21, 2017 at Provo, Utah)

	Attack Serv				Attack		Serve		Block	
# Hawai'i s K		SE RE Dig BS BA BE BH Pts					SA SE F		BS BA BE	
3 Brett Rosenmeier 3 7		3 0 8 0 1 1 0 7.5		2	2 7 .00			0 2	0 0 0	0 2.0
4 Stijn van Tilburg 3 17		2 0 5 0 1 1 0 18.5			4 20 .20			3 4	0 4 0	
8 Hendrik Mol 3 4		3 0 1 0 4 1 0 8.0		7	6 17 .05			2 7	0 2 1	0 11.0
10 J. Franciskovic 3 0		3 0 4 0 3 0 0 2.5	21 May, Jonah 4	2	2 4 .00			0 4	0 4 1	0 4.0
15 Patrick Gasman 2 2 21 Kupono Fey 3 2	1 5 .200 0 0	1 0 0 0 0 1 0 2.0	) 22 Dixon, Parker 4	13	6 26 .26	9 1	1 5	0 3	0 0 0	0 14.0
21 Kupono Fey 3 2	2 8 .000 0 0	1 1 0 0 0 0 0 2.0	25 Oboh, Junior 4	9	1 14 .57	1 0	0 1	0 0	0 7 0	0 12.5
1 Joe Worslev 3 0	0 0 .000 0 0	0 0 1 0 0 0 0 0.0	1 Andrew, Billy 1	0	0 0 .00	0 0	0 1	0 0	0 0 0	0.0
7 Austin Matautia 3 9	2 16 .438 1 1	3 3 0 0 0 0 0 10.0		0	0 0 .00	0 0	0 0	0 0	0 0 0	0 0.0
11 Dalton Solbrig 1 0	0 1 .000 0 0	0 0 0 0 0 0 0 0.0	) 24 Short, Corry 4	0	0 0 .00	0 1	0 0	2 5	0 0 0	0 0.0
14 Larry Tuileta 3 0	0 0 .000 1 0	0 0 6 0 0 0 0 0.0		0	1 250	0 2	0 1	0 1	0 0 1	0 0.0
16 Rado Parapunov 3 0		1 0 0 0 0 0 0 0 0.0		41	22 90 .2:			7 26	0 17 3	
Totals 3 41	17 91 .264 38 5 1	7 4 25 0 9 4 0 50.5	<u> </u>							
			Team Attack By Set				TO:	TAL TEA	M BLOCKS:	8.5
Team Attack By Set		TOTAL TEAM BLOCKS: 4.5		<u>ct</u>						
Set K E TA Pct Sideout Pct			1 12 5 23 .304 16-24 66		SET SCORES		1 2	3 4	Team Red	
1 11 5 29 .207 15-25 60%		2 3 Team Records:	2 8 6 19 .105 16-25 63		Princeton (1)			25 18	9-9, 6-3	
2 12 3 26 .346 14-24 58%	Hawai'i (0) 19		3 13 4 24 .375 16-21 76		BYU (3)		25 25	21 25	20-2, 13-	1 MPSF
3 18 9 36 .250 18-28 64%	BYU (3) 25	25 28 19-2, 13-1 MPSF	4 8 7 24 .042 16-25 63	%						
47-77 61%			64-95 6	7%						
				ı	Attack	1	Serve	1 1	Block	l I
	Attack Serv	e Block	# BYU s	K	E TA P	t Ast	SA SE F	E Dia	BS BA BE	BH Pts
# BYU s k	E TA Pct Ast SA S	E RE Dig BS BA BE BH Pts			0 0 .00			0 1	0 0 0	0 1.0
4 Leo Durkin 3 0		1 0 7 0 4 0 0 2.0			0 17 .64			0 5	1 2 1	0 17.0
10 Jake Langlois 3 12		3 3 2 0 6 0 0 16.0			1 16 .62			3 6	1 2 0	
15 Brenden Sander 3 12		1 1 4 0 2 0 0 14.0			5 13 .07			0 1	0 2 0	0 7.0
16 Tim Dobbert 3 11		3 0 7 0 3 2 0 12.5			1 8 .50			0 2	0 2 0	0 6.0
17 Joseph Grosh 3 2		0 0 1 0 4 0 0 5.0			4 922			0 1	1 5 0	0 6.5
19 Miki Jauhiainen 3 2		2 0 0 0 8 0 0 7.0			0 1 1.00			0 1	0 1 0	0 1.5
3 Wil Stanley 3 0		1 0 0 0 0 0 0 0 0.0			2 11 .09			0 0	0 1 1	0 3.5
5 Kiril Meretev 1 0		0 0 0 0 1 0 0 0.5			1 33:			0 0	0 0 1	0 0.0
8 Erik Sikes 3 0		0 1 6 0 0 0 0 0 0.0		1	0 3 .33			0 0	0 0 0	0 1.0
Totals 3 39		1 5 27 0 28 2 0 57.0			0 0 .00			1 4	0 0 0	0 0.0
			24 Tanner Skabelund 2		3 12 .25			0 2	0 0 0	0 6.0
Team Attack By Set		TOTAL TEAM BLOCKS: 14.0	Totals 4	46	17 93 .3:			4 23	3 15 3	
Set K E TA Pct Sideout Pct										
1 12 6 32 .188 15-19 78%	Site: Provo, Utah (Smith Fi		Team Attack By Set				TO	TAL TEA	M BLOCKS:	: 10.5
2 15 2 23 .565 15-24 62%	Date: Mar 18, 2017 Atten-			<u>ct</u>						
3 12 3 30 .300 18-26 69%	Referees: Daphne Nelson, L	es Calles, Alyssa Kekauoka	1 9 4 18 .278 17-24 70		Site: Provo, Ut	ah (Sn	nith Fieldh	ouse)		
48-69 69%			2 12 6 27 .222 16-23 69		Date: Mar 21,					
		<u>Total</u>	3 13 6 26 .269 16-25 63		Referees: Mail	e Jewke	es, Daphn	e Nelson	, Holly Tay	lor
	Tie scores 4 3 12		4 12 1 22 .500 16-18 88							
	Lead change 1 2 3	6	65-90 7	2%		<u>1</u>		1 Total		
					Tie scores			2 20		
					Lead change	2	1 1	1 5		

#### Volleyball Box Score The Automated ScoreBook 1-1-4 vs #3 RYII (Mar 24, 2017 at Provo, Utah)

#### **Volleyball Box Score** The Automated ScoreBook 1-1-4 vs #3 RYII (Mar 25, 2017 at Provo, Utah)

#1 Long Beach State vs #3 BYU (Mar 24, 2017 at Provo, Utah)												#1 Long	Beach S	tat	e vs	#3	BYU	(Ma	ar 25	5, 20	)17 a	it Pr	ovo	, Uta	h)					
	Attack Long Beach State S K E TA Pct As						Serve	1	1	ВІ	ock	1	1							Att	ack		1	Ser	/e	1	В	lock		
# Long Beach State	s	K	E	TA	Pct	Ast	SA SE	RE	Dig	BS I	BA BE	ВН	Pts	#	Lo	ong Beach Stat	e	s	K	E	TA	Pct	Ast	SA	SE RE	Dig	BS	BA BE	ВН	Pts
5 Kyle Ensing	5	9	7	39	.051	1	1 4	1	10	0	6 (	0	13.0	5	Ky	/le Ensing		3	10	1	18	.500	0	1	6 0	7	0	1 (	0	11.5
10 Josh Tuaniga	5	3	0	5	.600	53	0 7	' 0	11	0	2 1	. 1	4.0	10	Jo	sh Tuaniga		3	1	0	3	.333	41	0	2 0	4	0	1 (	0 (0	1.5
11 TJ DeFalco	5 2	25	8	50	.340	0	1 2	1	14	0	3 1	.   C	27.5	11	TJ	DeFalco		3	13	4	27	.333	2	1	3 0	4	0	2 (	0 (0	15.0
17 Amir Lugo-Rodriguez	5	8	0	11	.727	0	1 5	6 0	0	0	6 1	.   C	12.0	17	Ar	nir Lugo-Rodrigue	z	3	7	1	9	.667	0	0	2 0	0	0	1 (	0	7.5
19 Bryce Yould	5	8	0	14	.571	0	0 4	0	0	0	5 1	. 0	10.5	19	Br	yce Yould		3	9	1	14	.571	0	0	2 0	2	0	3 (	0	10.5
20 Andrew Whitt	5	8	4	31	.129	2	0 3	3 2	7	2	2 (	) (	11.0	20	Ar	ndrew Whitt		3	8	0	15	.533	1	1	2 1	1	0	1 (	0	9.5
3 Matt Butler	5	0	0	0	.000	0	0 1	. 0	1	0	0 (	0	0.0	3	M	att Butler		3	0	0	0	.000	0	0	0 0	1	0	0 (	0	0.0
8 Curtis Stallings	1	0	0	0	.000	0	0 0	0 (0	0	0	0 (	) (	0.0	4	Bj	arne Huus		3	0	0	0	.000	0	0	1 0	0	0	0 0	0	0.0
13 Davis Cannon	1	0	0	0	.000	0	0 0	0 (0	0	0	0 (	) (	0.0	24	Er	ic Ensing		3	0	0	0	.000	0	0	3 0	0	0	0 0	0 (0	0.0
24 Eric Ensing	5	0	0	0	.000	0	2 2	2 0	0	0	0 (	) c	2.0	27	Ar	ndrew Sato		3	0	0	0	.000	1	0	0 0	6	0	0 0	0	0.0
27 Andrew Sato	5	1	0	1	1.000	2	0 0	1	11	0	0 (	) (	1.0		To	tals		3	48	7	86	.477	45	3	21 1	25	0	9 (	0	55.5
Totals	5	62	19	151	.285	58	5 28	5	54	2	24 4	1 1	81.0																	
																m Attack By Set									TOT	AL TE	AM BI	LOCKS	: 4.5	
Team Attack By Set								TOTA	L TEA	AM BL	OCKS	: 14.	0	_S	Set	K E TA Pct														
Set K E TA Pct Sideou															1	15 0 24 .625					SCORE			_1	2 :			Recor		
	75%			SCOR			1	2 :	3 4	5		n Rec			2	18 3 31 .484					Beach	State	(3)		25 2			15-2 N		
	5 76%				n State	(2)	25 2						2 MPSF		3	15 4 31 .355	16-22 7	'2%		BYU	(0)			21	22 2	12	1-3,	14-2 N	1PSF	
	4 58%		BYU	(3)			20 2	6 2	21	17	21-2	, 14-	1 MPSF				53-66	80%												
4 14 2 31 .387 19-22 86%																														
5 10 5 30 .167 11-17	7 64%																													
79-109	9 72%																													
	79-109 72%																					I		1	1	D	11-	1	1	

		75-105 7	2 /0																	1		Att	ack	1		Serv	ve		- 1	В	lock	I	I
					Att	ack	- 1		Ser	/e			E	Block			1	#	BYU s	s	ĸ	E	TA	Pct	Ast	SA	- 1	₹E	Dig		BA BE	ВН	Pts
#	BYU		s	K	Е	TA	Pct	Ast	SA	SE	RE	Dig	BS	BA	BE	ВН	Pts	1	Price Jarman 3	3	5	0	6	.833	0	1	0	0	0	0	0 0	0	6.0
1	Price Jarman		5	9	0	12	.750	0	0	0	0	0	0	4	2	0	11.0	4	Leo Durkin 3	3	0	1	1	-1.000	30	0	1	0	6	0	1 0	0	0.5
4	Leo Durkin		3	0	1	1	-1.000	13	0	1	0	1	0	1	0	0	0.5	10	Jake Langlois 3	3	10	1	25	.360	0	0	2	1	5	0	1 1	. 0	10.5
10	Jake Langlois		5	20	5	44	.341	2	1	4	1	10	0	2	0	0	22.0	15	Brenden Sander 3	3	8	4	17	.235	0	0	4	0	5	0	0 0	0	8.0
15	Brenden Sander		5	13	6	38	.184	0	0	4	2	5	0	6	0	0	16.0	16	Tim Dobbert 2	2	5	3	12	.167	0	0	2	0	1	0	0 0	0	5.0
16	Tim Dobbert		5	12	5	33	.212	3	3	3	0	16	0	5	0	1	17.5	17	Joseph Grosh 2	2	0	0	3	.000	0	0	0	0	0	0	0 0	0	0.0
17	Joseph Grosh		5	1	2	7	143	0	0	3	0	2	0	4	0	0	3.0	3	Wil Stanley 3	3	0	0	0	.000	2	0	0	0	0	0	0 0	0	0.0
3	Wil Stanley		5	1	1	5	.000	36	1	4	0	5	0	0	0	0	2.0	5	Kiril Meretev 1	1	0	0	0	.000	0	0	0	0	0	0	0 0	0	0.0
5	Kiril Meretev		5	0	0	0	.000	0	0	0	0	1	0	0	0	0	0.0	8	Erik Sikes 3	3	0	0	0	.000	2	0	0	2	3	0	0 0	0	0.0
8	Erik Sikes		5	0	0	0	.000	0	0	0	2	13	0	0	0	0	0.0	13	Ben Patch 2	2	7	2	11	.455	0	0	3	0	4	0	2 1	. 0	8.0
13	Ben Patch		1	0	0	1	.000	0	0	0	0	0	0	0	0	0	0.0	19	Miki Jauhiainen 1	1	0	1	1	-1.000	0	0	0	0	0	0	3 1	. 0	1.5
19	Miki Jauhiainen		5	0	0	0	.000	0	0	1	0	0	0	1	0	0	0.5		Totals 3	3	35	12	76	.303	34	1	12	3	24	0	7 3	0	39.5

TA DIL CITE	_								.,								4 44 4 20 250 47 24				-											
eam Attack By Set								TO	TAL	TΕΔΙ	и ві	OCI	ks.	11 5			et K E TA Pct Sideout	Pc	t													
																т	eam Attack By Set								TO	TAL	TEAL	M BL	OCK:	S: 3	.5	
Totals	5	56	20	141	.255	54	5 2	20	5	53	0 :	23	2	1	72.5																	
Miki Jauhiainen	5	0	0	0	.000	0	0	1	0	0	0	1	0	0	0.5		Totals	3	35	12	76	.303	34	1	12	3	24	0	7	3	0	39.5
Ben Patch	1	0	0	1	.000	0	0	0	0	0	0	0	0	0	0.0	19	Miki Jauhiainen	1	0	1	1	-1.000	0	0	0	0	0	0	3	1	0	1.5
Erik Sikes	5	0	0	0	.000	0	0	0	2	13	0	0	0	0	0.0	13	Ben Patch	2	7	2	11	.455	0	0	3	0	4	0	2	1	0	8.0
Kiril Meretev	5	0	0	0	.000	0	0	0	0	1	0	0	0	0	0.0	8	Erik Sikes	3	0	0	0	.000	2	0	0	2	3	0	0	0	0	0.0
Wil Stanley	5	1	1	5	.000	36	1	4	0	5	0	0	0	0	2.0	5	Kiril Meretev	1	0	0	0	.000	0	0	0	0	0	0	0	0	0	0.0
Joseph Grosh	5	1	2	7	143	0	0	3	0	2	0	4	0	0	3.0	3	Wil Stanley	3	0	0	0	.000	2	0	0	0	0	0	0	0	0	0.0
Tim Dobbert	5	12	5	33	.212	3	3	3	0	16	0	5	0	1	17.5	17	Joseph Grosh	2	0	0	3	.000	0	0	0	0	0	0	0	0	0	0.0
Brenden Sander	5	13	6	38	.184	0	0	4	2	5	0	6	0	0	16.0		Tim Dobbert	2	5	3	12	.167	0	0	2	0	1	0	0	0	0	5.0
Jake Langlois	5	20	5	44	.341	2	1	4	1	10	0	2	0	0	22.0	15	Brenden Sander	3	8	4	17	.235	0	0	4	0	5	0	0	0	0	8.0
Leo Durkin	3	0	1	1	-1.000	13	0	1	0	1	0	1	0	0	0.5	10	Jake Langlois	3	10	1	25	.360	0	0	2	1	5	0	1	1	0	10.5

		TOTAL TEAM BLOCKS: 3	
Team Attack By Set	TOTAL TEAM BLOCKS: 11.5	Set K E TA Pct Sideout Pct	
Set K E TA Pct Sideout Pct		1 11 4 20 .350 17-24 70%	Site: Provo, Utah (Smith Fieldhouse)
1 12 7 26 .192 15-25 60%	Site: Provo, Utah (Smith Fieldhouse)	2 12 3 28 .321 19-25 75%	Date: Mar 25, 2017 Attend: 5783 Time: 2h 39m
2 10 4 24 .250 20-24 83%	Date: Mar 24, 2017 Attend: 5213 Time: 2h 42m	3 12 5 28 .250 15-24 62%	Referees: Mike Farrish, Maile Jewkes, Holly Taylor
3 11 3 29 .276 15-21 71%	Referees: Les Calles, Mike Farrish, Alyssa Kekauoha	51-73 69%	
4 18 4 42 .333 18-24 75%			<u>1 2 3 Total</u>
5 5 2 20 .150 11-15 73%	<u>1 2 3 4 5 Total</u>		Tie scores 15 16 5 36
79-109 72%	Tie scores 1 14 7 16 9 47		Lead change 4 3 2 9
	Lead change 0 3 3 3 0 9		

**BYU VOLLEYBALL** 2017 STATS

#### **Volleyball Box Score** The Automated ScoreBook #3 BYU vs UCSB (Apr 06, 2017 at Santa Barbara, Calif)

#### Volleyball Box Score The Automated ScoreBook #3 BYU vs UCSB (Apr 07, 2017 at Santa Barbara, Calif)

		- 1		Att	tack			Sei	rve			E	Block	k		ı
#	BYU	s	K	E	TA	Pct	Ast	SA	SE	RE	Dig	BS	ВА	BE	ВН	Pts
1	Price Jarman	4	9	0	12	.750	1	2	1	0	2	1	4	1	0	14.0
4	Leo Durkin	4	1	1	2	.000	41	1	3	0	2	0	3	0	1	3.5
10	Jake Langlois	4	13	2	22	.500	0	3	3	4	4	0	3	0	0	17.5
15	Brenden Sander	4	8	3	17	.294	0	4	7	2	4	0	5	0	0	14.5
16	Tim Dobbert	3	8	6	20	.100	0	1	1	0	4	0	0	0	0	9.0
17	Joseph Grosh	4	1	0	2	.500	0	2	4	0	0	0	5	2	0	5.5
8	Erik Sikes	3	0	0	0	.000	0	0	0	0	5	0	0	0	0	0.0
9	Andrew Lincoln	2	0	0	0	.000	0	0	1	0	1	0	0	0	0	0.0
13	Ben Patch	2	3	1	9	.222	0	0	2	0	4	0	2	0	0	4.0
19	Miki Jauhiainen	1	0	0	0	.000	0	0	1	0	0	0	0	0	0	0.0
21	Christian Rupert	1	1	0	1	1.000	0	0	0	0	0	0	0	0	0	1.0
22	Mitchel Worthington	2	0	0	0	.000	0	0	0	0	4	0	0	0	0	0.0
	Totals	4	44	13	85	.365	42	13	23	6	30	1	22	3	1	69.0

					- 1		Att	tack	- 1		Sei	ve			E	Block	k		١
#	BYU				s	K	E	TA	Pct	Ast	SA	SE	RE	Dig	BS	BA	BE	ВН	ı
1	Price Ja	arman			3	6	0	8	.750	0	0	1	0	0	0	4	0	0	Γ
4	Leo Du	rkin			3	0	0	0	.000	36	0	1	0	0	0	2	0	0	ı
10	Jake La	nglois			3	9	1	19	.421	1	4	0	1	3	0	2	0	0	I
13	Ben Pa	tch			3	14	6	28	.286	0	2	4	0	9	0	1	0	0	ı
15	Brende	n Sand	ler		3	7	6	23	.043	0	0	3	0	0	0	1	0	0	I
17	Joseph	Grosh			3	3	2	6	.167	0	0	2	0	0	0	1	1	0	ı
5	Kiril Me	eretev			1	0	0	0	.000	0	0	1	0	0	0	0	0	0	I
8	Erik Sik	ces			3	0	0	0	.000	2	0	0	1	15	0	0	0	0	ı
	Totals				3	39	15	84	.286	39	6	12	2	27	0	11	1	0	Γ
Te Se	eam At	tack B		Sideout	Pc	t						Т	ОТА	L TEA	AM E	LOC	CKS:	5.5	
1	13	6 29	.241	17-22	77%	<del>-</del>	SET	SCOF	RES		1	2	. 3	: т	eam	Rec	ords	s:	
2	10	3 23	.304	11-15	73%	b	BYU	(3)			25	25	25				2 MI		
3	16	6 32	.312	16-21		-	UCS	B (0)			22	14	21	. 1	0-16	, 5-	13 N	4PSF	
				44-58	759	6													

ı ear	n Att	ack B	y Set			
Set	K	E TA	Pct	Sideout	Pct	
1	12	5 22	.318	16-25	63%	
2	14	2 25	.480	17-24	70%	
3	9	5 20	.200	11-16	68%	
4	9	1 18	.444	13-16	81%	
				57-81	70%	

		- 1	ואו		IN DEOCKS. 12.0
SET SCORES	1	2	3	4	Team Records:
BYU (3)	24	25	25	25	22-3, 15-2 MPSF
UCSB (1)	26	23	16	15	10-15, 5-12 MPSF

TOTAL TEAM BLOCKS: 2.5

		1		At	tack			Sei	ve			E	Block	•		
#	UCSB	s	K	E	TA	Pct	Ast	SA	SE	RE	Dig	BS	BA	BE	ВН	Pts
2	Casey McGarry	2	1	1	2	.000	13	0	3	0	3	0	0	0	0	1.0
5	Keenan Sanders	3	9	4	22	.227	0	0	1	0	3	0	4	2	0	11.0
10	Jacob Delson	3	6	8	21	095	1	0	2	0	6	0	3	0	0	7.5
12	Corey Chavers	3	6	2	20	.200	1	1	3	3	2	0	1	0	1	7.5
13	Connor Drake	3	3	0	8	.375	0	1	0	0	0	0	6	0	0	7.0
24	Henri Cherry	3	2	1	4	.250	0	0	2	0	0	1	0	1	0	3.0
6	Grady Zant	2	0	0	0	.000	0	0	0	0	0	0	0	0	0	0.0
8	Brandon Hopper	1	0	0	0	.000	0	0	1	0	0	0	0	0	0	0.0
11	Grady Yould	1	0	0	0	.000	0	0	0	0	0	0	0	0	0	0.0
16	Hayden Boehle	1	0	0	1	.000	0	0	0	0	0	0	0	0	0	0.0
18	Parker Boehle	3	0	0	0	.000	2	0	0	2	9	0	0	0	0	0.0
19	Randy Deweese	2	1	0	1	1.000	8	0	0	0	1	0	1	1	0	1.5
	Team									1						
	Totals	3	28	16	79	.152	25	2	12	6	24	1	15	4	1	38.5

			Attack			Sei	rve			E	Block	•				
#	UCSB	s	K	E	TA	Pct	Ast	SA	SE	RE	Dig	BS	BA	BE	ВН	Pts
2	Casey McGarry	4	2	0	2	1.000	28	4	7	0	7	0	0	0	0	6.0
5	Keenan Sanders	4	8	4	26	.154	0	0	1	0	3	0	1	1	1	8.5
10	Jacob Delson	4	9	10	27	037	1	1	6	2	5	0	0	0	0	10.0
12	Corey Chavers	4	7	5	21	.095	1	0	4	4	2	0	2	0	0	8.0
13	Connor Drake	4	7	0	11	.636	0	1	0	0	0	0	0	0	0	8.0
24	Henri Cherry	4	3	1	6	.333	0	0	0	0	1	0	2	0	0	4.0
11	Grady Yould	2	0	0	1	.000	0		1	0	1	0	0	0	0	0.0
18	Parker Boehle	4	0	0	0	.000	3	0	0	4	3	0	0	0	0	0.0
19	Randy Deweese	3	0	0	0	.000	1	0	0	0	0	0	0	0	0	0.0
22	Roy McFarland	1	1	2	4	250	1	0	0	1	3	0	0	0	0	1.0
	Team									2						
	Totals	4	37	22	98	.153	35	6	19	13	25	0	5	1	1	45.5

Tear	n Atl	tac	kΒ	y Set		
Set	K	Е	TA	Pct	Sideout	Pct
1	6	5	22	.045	17-25	68%
2	10	6	29	.138	10-24	41%
3	12	5	28	.250	16-25	63%

43-74 58%

Site: Santa Barbara,	Calif (Thunder	dome)	
Date: Apr 07, 2017	Attend: 1150	Time: 1:32	
oforosci Burt Fullor			

TOTAL TEAM BLOCKS: 8.5

BH Pts
0 8.0
0 1.0
0 14.0
0 16.5
0 7.5
0 3.5
0 0.0
0 0.0
50.5

Team Attack By Set												
Set	K	Е	TΑ	Pct	Sideout	Pct						
1	14	3	23	.478	17-25	68%						
2	11	3	22	.364	16-24	66%						
3	6	11	29	172	11-25	43%						
4	6	5	24	.042	12-24	50%						
					56-98	57%						

Site: Santa Barbara, Calif (Rob Gym)
Date: Apr 06, 2017 Attend: 500 Time: 1:47
Referees: Tony Chan, Burt Fuller

Tie scores 7 10 3 3 23 Lead change 1 5 1 0 7

Tie scores Lead change BYU VOLLEYBALL 2017 STATS

# The Automated ScoreBook BYU Combined Team Statistics (as of Apr 07, 2017) All matches

Overall record: 23-3 Conf: 16-2 Home: 13-2 Away: 10-1 Neutral: 0-0

				A	Attack			S	et .		Serve			D	iq .		В	locking				
##	Player	sp	k	k/s	е	ta	pct	а	a/s	sa	se	sa/s	re	dig	dig/s	bs	ba	total	blk/s	be	bhe	points
1	Price Jarman	77	125	1.62	18	225	.476	8	0.10	10	14	0.13	0	33	0.43	6	70	76	0.99	9	0	176.0
10	Jake Langlois	80	309	3.86	86	627	.356	14	0.17	45	61	0.56	33	113	1.41	2	49	51	0.64	5	2	380.5
13	Ben Patch	44	198	4.50	64	379	.354	4	0.09	8	49	0.18	1	65	1.48	1	22	23	0.52	2	0	218.0
6	Zach Eschenberg	3	4	1.33	1	9	.333	0	0.00	0	1	0.00	0	4	1.33	0	1	1	0.33	0	0	4.5
21	Christian Rupert	4	2	0.50	0	6	.333	0	0.00	0	0	0.00	0	1	0.25	0	0	0	0.00	0	0	2.0
17	Joseph Grosh	83	79	0.95	26	170	.312	7	0.08	13	51	0.16	0	30	0.36	2	72	74	0.89	3	0	130.0
19	Miki Jauhiainen	53	21	0.40	8	45	.289	6	0.11	7	18	0.13	0	9	0.17	3	38	41	0.77	4	0	50.0
15	Brenden Sander	71	203	2.86	81	452	.270	14	0.20	22	76	0.31	21	70	0.99	3	42	45	0.63	3	0	249.0
5	Kiril Meretev	33	38	1.15	16	82	.268	1	0.03	5	9	0.15	7	20	0.61	0	12	12	0.36	2	1	49.0
16	Tim Dobbert	71	148	2.08	62	338	.254	12	0.17	12	38	0.17	0	74	1.04	4	41	45	0.63	4	1	184.5
3	Wil Stanley	42	5	0.12	2	12	.250	121	2.88	6	21	0.14	0	11	0.26	0	2	2	0.05	0	1	12.0
14	Storm Fa'agata	25	43	1.72	20	108	.213	3	0.12	7	22	0.28	7	31	1.24	0	13	13	0.52	4	0	56.5
24	Tanner Skabelund	4	8	2.00	5	16	.188	1	0.25	0	6	0.00	0	2	0.50	0	0	0	0.00	0	0	8.0
4	Leo Durkin	85	22	0.26	15	55	.127	893	10.51	12	33	0.14	3	102	1.20	5	50	55	0.65	1	3	64.0
7	Taylor Richards	3	0	0.00	0	0	.000	0	0.00	0	0	0.00	0	0	0.00	0	0	0	0.00	0	0	0.0
9	Andrew Lincoln	27	1	0.04	1	3	.000	8	0.30	2	6	0.07	0	5	0.19	0	0	0	0.00	0	0	3.0
8	Erik Sikes	54	0	0.00	0	0	.000	24	0.44	0	0	0.00	11	139	2.57	0	0	0	0.00	0	0	0.0
22	Mitchel Worthington	42	0	0.00	0	0	.000	17	0.40	0	0	0.00	16	68	1.62	0	0	0	0.00	0	0	0.0
	BYU	91	1206	13.25	405	2527	.317	1133	12.45	149	405	1.64	105	777	8.54	26	412	232.0	2.55	37	8	1587.0
	Opponents	91	1060	11.65	465	2509	.237	1006	11.05	105	393	1.15	149	752	8.26	28	329	192.5	2.12	57	17	1357.5

Team Statistics	BYU	OPP
ATTACK		
Kills	1206	1060
Errors	405	465
Total Attacks	2527	2509
Attack Pct	.317	.237
Kills/Set	13.3	11.6
SET		
Assists	1133	1006
Attempts	2474	2511
Assist Pct	.458	.401
Assists/Set	12.5	11.1
SERVE		
Aces	149	105
Errors	405	393
Attempts	2223	2012
Serve Pct	.818	.805
Aces/Set	1.6	1.2
SERVE RECEPTIONS		
Errors	105	149
Errors/Set	1.2	1.6
Attempts	1617	1814
Reception Pct	.935	.918
DEFENSE		
Digs	777	752
Digs/Set	8.5	8.3
BLOCKING		
Block Solo	26	28
Block Assist	412	329
Total Blocks	232.0	192.5
Blocks/Set	2.5	2.1
Block Errors	37	57
Ball handling errors	8	17
ATTENDANCE		
Total	54585	8490
Dates/Avg Per Date	15/3639	11/772
Neutral site #/Avg	0/0	
Current win streak	2	-
Home win streak	0	-

Date	Opponent		Score	Score by set	Att.
Jan 06	at #6 Lewis	W	3-0	27-25,27-25,25-22	981
Jan 07	at #11 Loyola Chicago	L	1-3	20-25,22-25,25-22,31-33	604
Jan 12	MCKENDREE	W	3-0	25-16,25-19,25-20	1830
Jan 13	CONCORDIA IRVINE	W	3-0	25-23,25-17,26-24	2814
Jan 14	MCKENDREE	W	3-0	25-23,25-22,25-17	2665
∗Jan 19	at #14 CSUN	W	3-1	23-25,25-20,25-17,25-15	598
*Jan 20	at #14 CSUN	W	3-1	26-24,25-15,22-25,26-24	489
*Jan 27	#7 UC IRVINE	L	2-3	23-25,26-28,34-32,25-21,12-15	3029
Jan 28	#7 UC IRVINE	W	3-0	25-21,25-18,28-26	2636
*Feb 03	#2 UCLA	W	3-2	28-26,25-23,13-25,22-25,18-16	4047
*Feb 04	#2 UCLA	W	3-0	25-13,25-23,31-29	4582
*Feb 10	at USC	W	3-0	27-25,25-17,25-16	700
*Feb 17	UC SAN DIEGO	W	3-0	25-21,26-24,25-23	3878
Feb 18	UC SAN DIEGO	W	3-0	27-25,25-21,25-22	3707
*Feb 23	at #8 Stanford	W	3-0	25-21,25-20,25-21	550
*Feb 24	at #8 Stanford	W	3-1	25-19,23-25,25-23,26-24	1339
*Mar 03	CAL BAPTIST	W	3-1	25-16,25-17,28-30,25-15	4142
*Mar 10	at #9 Pepperdine	W	3-0	25-23,25-23,25-17	637
*Mar 11	at #9 Pepperdine	W	3-0	25-22,25-22,26-24	942
*Mar 17	#4 HAWAI'I	W	3-0	28-26,25-18,25-20	4544
*Mar 18	#4 HAWAI'I	W	3-0	25-19,25-23,28-26	3555
Mar 21	PRINCETON	W	3-1	25-23,25-23,21-25,25-18	2160
*Mar 24	#1 LONG BEACH STATE	W	3-2	20-25,26-24,25-20,21-25,17-15	5213
*Mar 25	#1 LONG BEACH STATE	L	0-3	21-25,22-25,21-25	5783
*Apr 06	at UCSB	W	3-1	24-26,25-23,25-16,25-15	500
*Apr 07	at UCSB	W	3-0	25-22,25-14,25-21	1150

Record in 3-set matches:15-1 • Record in 4-set matches:6-1 • Record in 5-set matches:2-1

**BYU VOLLEYBALL** 2017 TV ROSTER




Sam Cagle #20 Freshman, MB



Tim Dobbert #16 Junior, OPP



Leo Durkin #4 Junior, S



Freshman, OH



Zach Eschenberg #6 Storm Fa'agata #14 Freshman, OH



Joseph Grosh #17 Senior, MB



Price Jarman #1 Junior, MB




Miki Jauhiainen #19 Freshman, MB



Jacob Komenda #2 Freshman, OPP



Jake Langlois #10 Senior, OH



Andrew Lincoln #9 Freshman, S



Kiril Meretev #5 Senior, OH



Ben Patch #13 Junior, OPP



Taylor Richards #7 Sophomore, DS/L



Christian Rupert #21 Sophomore, MB




Brenden Sander #15 Erik Sikes #8 Junior, OH



Junior, DS/L



Tanner Skabelund #24 Freshman, OH



Wil Stanley #3 Freshman, S



Mitchel Worthington #22 Freshman, DS/L