Week 16 | NCAA Tournament | May 5, 6 p.m. EDT & May 7, 8 p.m. EDT | University Park, Pa. | Rec Hall | www.BYUcougars.com


EVH

Royce Hinton, BYU Athletic Communications | O: (801) 422-8999 | mvolleyball_sid@byu.edu | twitter: @byuvolleyball, facebook.com/byuvolleyball

RVII 2016 CCUEDIILE

	BIO SOLO SCHEDOLE						
Date 1/8 1/9 1/15 1/16 1/22 1/23 1/29 1/30	Fri Sat Fri Sat Fri	Opponent No. 3 Loyola No. 14 George Mason No. 11 Stanford* No. 11 Stanford* No. 11 Stanford* No. 2 LBSU* No. 2 LBSU* No. 9 UC Irvine* No. 9 UC Irvine*	Time/Result W 3-1 W 3-1 L 3-2 W 3-2 W 3-1 L 3-0 W 3-0 W 3-0 W 3-0	TV BYUtv BYUtv BYUtv			
2/5 2/6 2/12 2/13 2/19 2/20 2/20 2/26 2/27	Fri	No. 10 UCSB* Princeton NJIT No. 15 Cal Baptist* No. 15 Cal Baptist* No. 12 CSUN*	W 3-0 W 3-0 W 3-0 W 3-0 W 3-0 W 3-0 W 3-0 W 3-0 W 3-0	BYUtv BYUtv BYUtv BYUtv			
3/2 3/4 3/18 3/19 3/25 3/26	Fri		W 3-0 W 3-1 W 3-0 L 3-1 W 3-0 W 3-0 W 3-0	BYUtv BYUtv			
4/1 4/2 4/8 4/9 4/16 4/21 4/23 5/5 5/7	Sat	No. 1 UCLA* No. 1 UCLA* USC* USC* No. 14 UC Irvine No. 3 UCLA No. 3 UCLA No. 4 LBSU/No. 5 Erskine NCAA Finals	W 3-1 W 3-1 W 3-0 W 3-0 W 3-0 W 3-0 W 3-2 W 3-1 86 p.m. EDT 8 p.m. EDT	Pac-12N BYUtv BYUtv BYUtv BYUtv BYUtv ESPN2			

Bold – home matches * – MPSF matches



TEAM COMPARISON	I
-----------------	---

BYU	CATEGORY	LBSU/EC
26-3, 19-3 MPSF	W-L	24-7/21-6
9-1	Last 10	6-4/9-1
5-0	Last 5	3-2/4-1
101	Sets	115/91
1298	Kills	1561/1252
12.85	Kills Per Set	13.57/13.76
12.15	Opp. Kills Per Set	11.54/10.53
.363	Hitting %	.327/.284
.231	Opp. Hitting %	.227/.231
12.05	Assists Per Set	12.86/12.87
1.12	Aces Per Set	1.42/1.35
8.08	Digs Per Set	9.63/9.78
8.22	Opp. Digs Per Set	8.80/7.37
3.13	Blocks Per Set	2.43/1.75
19	Solo Blocks	27/57
594	Block Assists	506/204



BYU STORYLINES

- Last meetings. The Cougars and 49ers met twice earlier this year in Long Beach during the regular season. BYU won the first match in four sets before Long Beach State won in a sweep the following night. BYU has never faced Erskine in school history.
- Preseason polls. BYU was picked No. 1 in both the MPSF and AVCA preseason polls.
- New faces. BYU volleyball welcomes just two newcomers to the team this season: Tanner Skabelund, a 6-11 outside hitter from Stevenson Ranch, Calif., and Andrew Lincoln, a 6-7 setter from Phoenix, Arizona. Christian Rupert is a redshirt freshman this season after sitting out last year. Sophomore opposite Ben Patch also returns after a two-year absence for an LDS mission. Additionally, Tim Dobbert was granted a medical redshirt and will remain a sophomore in 2016.
- Home sweet home. BYU is 56-6 at home since the start of the 2013 season.
- Senior corps. The Cougars return six seniors who saw action in 2015, including four who started at some point during the season. The roster also includes three juniors, six sophomores and four freshmen.
- National teams. Three Cougars participated on national teams over the summer Ben Patch, Brenden Sander and Jake Langlois.
- National rankings. BYU currently ranks first nationally in blocks per set, first in RPI, first in hitting percentage, second in match W-L percentage, 10th in kills per set and 11th in assists per set. Michael Hatch ranks third nationally in blocks per set. Ben Patch ranks third in kills per set, seventh in points per set and 12th in hitting percentage, Price Jarman ranks fourth in blocks per set, Brenden Sander ranks 14th in hitting percentage and Leo Durkin ranks ninth in assists per set.

BYU ROSTER

No. 1 2 3 4 5 8 10 11 13 14 15 16 17 18 20 21	Name Price Jarman Carson Heninger Evan Chang Leo Durkin Kiril Meretev Erik Sikes Jake Langlois Matt Underwood Ben Patch Tyler Hutchins Brenden Sander Tim Dobbert Joseph Grosh Robbie Sutton Tanner Skabelund Christian Rupert	Ht. 6-9 6-5 6-0 6-4 6-8 6-2 6-2 6-2 6-2 6-9 6-5 6-4 6-7 6-6 6-7 6-7 6-7	Pos. MB OPP LIB S OH LIB OPP OPP OH OPP OH OPP MB S OH MB	Class So. Sr. Sr. So. Jr. So. Jr. So. So. Jr. Sr. So. Fr. Fr.	Hometown/Last school Las Vegas, Nev./Bonanza HS Magrath, AB, Canada/Mount Royal University San Francisco, Calif./Urban School of San Francisco Las Vegas, Nev./Centennial HS Saedinenie, Bulgaria/Math HS Laguna Niguel, Calif./Santa Margarita Catholic San Jose, Calif./Santa Teresa HS San Diego, Calif./Rancho Bernardo HS Provo, Utah/Provo HS Gilbert, Ariz./Orange Coast College Huntington Beach, Calif./Huntington Beach Union HS Aichelberg, Germany/Claude Dornier Schule Danville, Calif./San Ramon Valley HS San Diego, Calif./Rancho Bernardo HS Stevenson Ranch, Calif./West Ranch HS Chalfont, Pa./Central Bucks HS West
20	Tanner Skabelund	6-11	OH	Fr.	Stevenson Ranch, Calif./West Ranch HS
21	Christian Rupert	6-7	MB	Fr.	
23	Michael Hatch	6-8	MB	Sr.	Agoura Hills, Calif./Agoura HS
24	Andrew Lincoln	6-7	S	Fr.	Phoenix, Ariz./Brophy College Preporatory

Head coach: Shawn Olmstead Assistant coach: Luka Slabe Assistant coach: Jaylen Reves Statistical analyst: Chelsea Nitta Trainer: Blain Empev

Pronunciations

Tanner Skabelund Carson Heninger Jake Lanalois

SCAB-uh-lund HEHN-in-ger (g sound as in go) Lang-LOYS

Kiril Meretev Luka Slabe Javlen Reves

KIHR-ee-ahl SLAH-bay RAY-uhs

2016 QUICK FACTS

2016 QUICK FACTS				
Location Provo, Utah 84602				
Elevation				
Enrollment				
Founded October 15, 1875				
Owned LDS Church				
Nickname Cougars				
MascotCosmo the Cougar				
Colors Dark Blue and White				
Arena Smith Fieldhouse (5,000)				
CourtElaine Michaelis Court				
BYU President Kevin J Worthen (BYU, 1979)				
Athletics Director				
Head Coach Shawn Olmstead (BYU, 2005)				
SeasonsFirst year				
Career Record				
Record at BYU Same				
Assistant coaches Luka Slabe				
Jaylen Reyes				
Statistical analyst Chelsea Nitta				
2015 Overall Record 17-10				
2015 MPSF Record				
2014 Overall Record				
2014 MPSF Record				
Final 2015 National RankingNo. 8				
Starters Returning/Lost				
Letterwinners Returning/Lost				
Newcomers				
National Championships 3 (1999, 2001, 2004)				
Winning Seasons				
MPSF Championships4				
AVCA All-America Citations				
First Year of Volleyball				
All-time Record				

VOLLEYBALL CONTACT

Volleyball SID	Royce Hinton
Office	
Cell	
Email	mvolleyball_sid@byu.edu
Secondary contact	Brett Pyne
Office	
Email	brett_pyne@byu.edu
Media Relations Main Office	
Media Relations Fax	
Website	www.byucougars.com
Twitter @BYL	Jcougars, @BYUvolleyball
Facebook fa	cebook.com/byuvolleyball
Address 30 Smith Field	dhouse, Provo, UT 84602

WEEKLY RELEASE

Cougars secure No. 1 overall seed for NCAA Tournament

PROVO, Utah—BYU men's volleyball secured the No. 1 overall seed in the 2016 NCAA Men's Volleyball Championships, receiving a bye into the semifinals.

BYU (26-3) will play the winner of fourth seed Long Beach State (24-7) and fifth seed Erskine (21-6) Thursday, May 5, at 6 p.m. EDT. The Cougars split the regular-season series with the 49ers. BYU has never before faced Erskine.

UCLA was given the No. 2 overall seed after going 25-6 and advancing to the Mountain Pacific Sports Federation title match. The Bruins will face the winner of No. 3 seed Ohio State (28-2) and No. 6 seed George Mason (18-11) on Thursday, May 5, at 8 p.m. EDT. The Cougars have defeated UCLA three times this season, including in the MPSF Championship. BYU also beat George Mason earlier this year but has yet to play Ohio State.

The play-in matches will be held Tuesday, May 3, at 6 and 8 p.m. EDT. The semifinal matches will be streamed live on NCAA.com, with ESPN2 broadcasting the final match Saturday, May 7, at 8 p.m. EDT. All matches will be played on Penn State's campus.

BYU (MPSF), Ohio State (MIVA), George Mason (EIVA) and Erskine (CC) all received automatic bids for winning their respective conference championships. UCLA and Long Beach State received the two at-large bids.

For more information, visit NCAA.com.

RETURNING STARTERS (5)						
Michael Hatch	Sr.	6-8	MB			
Price Jarman	So.	6-9	MB			
Brenden Sander	So.	6-4	OH			
Robbie Sutton	Sr.	6-6	S			
Matt Underwood	Sr.	6-6	OPP			
STARTERS LOST (2)						
Phil Fuchs	Sr.	6-4	OH			
Jaylen Reyes	Sr.	6-1	LIB			
RETURNING LETTERW	/INN	ERS (14)			
Evan Chang	Sr.	6-0	LIB			
Tim Dobbert	So.	6-10	OPP			
Leo Durkin	So.	6-4	S			
Joseph Grosh	Jr.	6-7	MB			
Michael Hatch	Sr.	6-8	MB			
Carson Heninger	Sr.	6-5	OPP			
Tyler Hutchins	Sr.	6-4	OH			
Price Jarman	So.	6-9	MB			
Jake Langlois	Jr.	6-10	MB			
Kiril Meretev	Jr.	6-8	OH			
Brenden Sander	So.	6-4	OH			
Erik Sikes	So.	6-2	LIB			
Robbie Sutton	Sr.	6-6	S			
Matt Underwood	Sr.	6-6	OPP			
LETTERWINNERS LOST (4)						
Phil Fuchs	Sr.	6-4	OH			
Tyler Heap	Jr.	6-6	S			
Jaylen Reyes	Sr.	6-1	LIB			
Josue Rivera	Sr.	6-3	OH			

OTHERS RETURNING (2)

	·		
Ben Patch	So.	6-8	OPP
Christian Rupert	Fr.	6-7	MB
OTHERS LOST (1)			
Chandler Gibb	Fr.	6-1	LIB
BREAKDOWN BY GEO	GRAE	РНҮ	
Alberta, Canada (1)	Erik S	ikes	
Carson Heninger	Tanne	er Skab	elund
Bulgaria (1)	Robb	e Sutto	n
Kiril Meretev	Matt I	Jnderw	ood
Arizona (2)	Germ	any (1))
Tyler Hutchins	Tim D	obbert	
Andrew Lincoln	Neva	da (2)	
California (9)	Leo D	urkin	
Evan Chang	Price Jarman		
Joseph Grosh	Penn	sylvani	ia (1)
Michael Hatch	Christ	ian Rup	bert
Jake Langlois	Utah	(1)	
Brenden Sander	Ben F	atch	
NEWCOMERS (2)			
Andrew Lincoln	Fr.	6-7	S
Tanner Skabelund	Fr.	6-11	OH
BREAKDOWN BY CLA	SS		
Senior: 6			
Junior: 3			
Sophomore: 6			
Freshman: 3			

2016 BYU TEAM HIGHS

KILLS	ASSISTS
3 games	3 games
ATTEMPTS	DIGS
3 games	3 games
5 games 139 vs. UCSB (4/21)	BLOCKS
HIT PERCENTAGE 3 games	3 games

2016 BYU Records When...

Facing ranked opponents
In three sets
In first set of the match
Winning first set
Recording more kills
Recording higher hitting percentage 24-2 Opponent records higher hitting percentage 2-1 Opponent and BYU record equal hitting percentage 0-0
Hitting .300+
Three or more Cougars record 10+ kills 8-2 Three or more opponents record 10+ kills 5-1
Out-blocking opponent
Recording 12.0+ blocks
Recording more digs
In January
Last 10 matches
Playing on Wednesday 1-0 Playing on Thursday 1-0 Playing on Friday 12-1 Playing on Saturday 12-2

2016 BYU INDIVIDUAL HIGHS

4 gam	22, Patch vs. UH (3/2) s
4 gam	PTS
3 gan 4 gan	RCENTAGE (min. 8 attempts) ss
4 gam	S
4 gam	28
4 gam	 S 9, Jarman vs. PU & UH (2/12 & 3/2) 9, Hatch & Dobbert vs. NJIT (2/13) 12, Hatch vs. UCLA (4/1) s

AVCA Coaches' Poll (4/25/16)

Rank	School (First-Place Votes)	Total Points	2016 Record	Prev. Rank
1	BYU (18)	298	26-3	1
2	Ohio State (2)	278	28-3	2
3	UCLA	264	25-6	3
4	Long Beach State	238	24-7	4
5	UC Santa Barbara	215	20-10	6
6	Stanford	206	19-6	5
7	Pepperdine	170	13-11	7
8	Hawai'i	148	16-12	8
9	Lewis	141	19-13	12
10	Loyola-Chicago	106	20-8	10
11	George Mason	90	18-11	NR
12	Penn State	66	19-10	9
13	Ball State	54	20-9	11
14	CSUN	42	14-15	13
15	Saint Francis	38	19-10	15

Others receiving votes and listed on two or more ballots: UC Irvine 27; Erskine 11; California Baptist 7 $\,$

MPSF Preseason Poll (12/10/15)

Rank	Team	Pts (1st)	Overall	Conf.	Finish
1	BYU	112 (8)	17-10	14-8	5 (MPSF QF)
2	UC Irvine	106 (2)	28-5	19-3	1 (MPSF Ch)
3	UCLA	95 (1)	13-14	9-13	8 (MPSF QF)
4	Long Beach State	89	15-13	11-11	7 (MPSF QF)
5	UC Santa Barbara	86 (1)	17-10	13-9	6 (MPSF QF)
6	Hawai'i	75	24-7	18-4	2 (MPSF SF)
7	Pepperdine	63	24-6	17-5	3 (MPSF F)
8	Stanford	53	10-18	7-15	T-9
9	USC	50	19-9	15-7	4 (MPSF SF)
10	CSUN	30	10-18	7-16	T-9
11	Cal Baptist	21	6-22	2-20	11
12	UC San Diego	12	2-26	0-22	12

MATCH-BY-MATCH

2016 Match-by-Match Starters											
MATCH	SETTER	LIBERO	OPPOSITE	OUT. HITTER	OUT. HITTER	MID. BLOCKER	AID. BLOCKER				
LUC (1/8)	Durkin	Sikes	Patch	Sander	Langlois	Jarman H	latch				
GMU (1/9)	Durkin	Sikes	Dobbert	Sander	Langlois	Jarman H	latch				
STAN (1/15)	Durkin	Sikes	Patch	Sander	Langlois		latch				
STAN (1/16)	Durkin	Sikes	Patch	Sander	Langlois		latch				
LBSU (1/22)	Durkin	Sikes	Patch	Sander	Langlois		latch				
LBSU (1/23)	Durkin	Sikes	Patch	Sander	Langlois		latch				
UCI (1/29)	Durkin	Sikes	Patch	Sander	Langlois		latch				
UCI (1/30)	Durkin	Sikes	Patch	Sander	Langlois		latch				
UCSB (2/5) UCSB (2/6)	Durkin Durkin	Sikes Sikes	Patch Patch	Sander Sander	Langlois Langlois		latch latch				
PU (2/12)	Durkin	Sikes	Dobbert	Sander	Meretev		latch				
NJIT (2/13)	Durkin	Sikes	Dobbert	Meretev	Langlois		latch				
CBU (2/19)	Durkin	Sikes	Patch	Sander	Langlois		latch				
CBU (2/20)	Durkin	Sikes	Patch	Sander	Langlois		latch				
CSUN (2/26)	Durkin	Sikes	Patch	Sander	Langlois		latch				
CSUN (2/27)	Durkin	Sikes	Dobbert	Sander	Langlois	Jarman H	latch				
UH (3/2)	Durkin	Sikes	Patch	Sander	Langlois	Jarman H	latch				
UH (3/4)	Durkin	Sikes	Patch	Sander	Langlois		latch				
PEP (3/18)	Durkin	Sikes	Patch	Sander	Langlois		latch				
PEP (3/19)	Durkin	Sikes	Patch	Sander	Langlois		latch				
UCSD (3/25)	Durkin	Sikes	Patch	Sander	Langlois		latch				
UCSD (3/26)	Durkin Durkin	Sikes Sikes	Patch	Sander Sander	Langlois		latch				
UCLA (4/1) UCLA (4/2)	Durkin Durkin	Sikes	Patch Patch	Sander	Langlois Langlois		latch latch				
USC (4/8)	Durkin	Sikes	Patch	Sander	Langlois		latch				
USC (4/9)	Durkin	Chang	Patch	Sander	Langlois		latch				
UCI (4/16)	Durkin	Sikes	Patch	Sander	Langlois		latch				
UCSB (4/21)	Durkin	Sikes	Patch	Sander	Langlois		latch				
UCLA (4/23)	Durkin	Sikes	Patch	Sander	Langlois	Jarman H	latch				
Match-by-	Match S	tat Lead	ers								
Match-by- OPPONENT	Match S KILLS		ers TEMPTS	ASSISTS	ACES	DIGS	BLOCKS				
OPPONENT LUC (1/8)	KILLS Patch 21	AT I Pa	TEMPTS atch 39	Durkin 44	Langlois 3	Langlois 10	Hatch 5				
OPPONENT LUC (1/8) GMU (1/9)	KILLS Patch 21 Dobbert	AT I Pa 13 La	TEMPTS atch 39 Inglois 30	Durkin 44 Durkin 32	Langlois 3 3 players with	Langlois 10 1 Dobbert 8	Hatch 5 Hatch 9				
OPPONENT LUC (1/8) GMU (1/9) STAN (1/15)	KILLS Patch 2 ⁻¹ Dobbert Patch 20	AT Pa 13 La D Pa	TEMPTS atch 39 anglois 30 atch 44	Durkin 44 Durkin 32 Durkin 47	Langlois 3 3 players with Langlois/Dobb	Langlois 10 1 Dobbert 8 pert 1 Sikes 8	Hatch 5 Hatch 9 Hatch 7				
OPPONENT LUC (1/8) GMU (1/9) STAN (1/15) STAN (1/16)	KILLS Patch 2 ⁻¹ Dobbert Patch 20 Patch 25	AT I Pa 13 La D Pa 5 Pa	TEMPTS atch 39 anglois 30 atch 44 atch 44	Durkin 44 Durkin 32 Durkin 47 Durkin 47	Langlois 3 3 players with Langlois/Dobb Patch 2	Langlois 10 1 Dobbert 8 pert 1 Sikes 8 Durkin/Chang 7	Hatch 5 Hatch 9 Hatch 7 Hatch/Durkin 7				
OPPONENT LUC (1/8) GMU (1/9) STAN (1/15) STAN (1/16) LBSU (1/22)	KILLS Patch 2 ⁻¹ Dobbert Patch 20 Patch 25 Langlois	AT Pa 13 La D Pa 5 Pa 16 La	TEMPTS atch 39 inglois 30 atch 44 atch 44 inglois 42	Durkin 44 Durkin 32 Durkin 47 Durkin 47 Durkin 34	Langlois 3 3 players with Langlois/Dobb Patch 2 Patch 1	Langlois 10 1 Dobbert 8 Dert 1 Sikes 8 Durkin/Chang 7 Sikes 13	Hatch 5 Hatch 9 Hatch 7 Hatch/Durkin 7 Jarman 8				
OPPONENT LUC (1/8) GMU (1/9) STAN (1/15) STAN (1/16) LBSU (1/22) LBSU (1/23)	KILLS Patch 2 ⁻⁷ Dobbert Patch 20 Patch 25 Langlois Sander 9	AT Pa 13 La D Pa 5 Pa 16 La D Sa	TEMPTS atch 39 inglois 30 atch 44 atch 44 inglois 42 ander 23	Durkin 44 Durkin 32 Durkin 47 Durkin 47 Durkin 34 Durkin 20	Langlois 3 3 players with Langlois/Dobb Patch 2 Patch 1 Patch/Meretev	Langlois 10 1 Dobbert 8 Dert 1 Sikes 8 Durkin/Chang 7 Sikes 13 1 Sikes 10	Hatch 5 Hatch 9 Hatch 7 Hatch/Durkin 7 Jarman 8 4 players with 3				
OPPONENT LUC (1/8) GMU (1/9) STAN (1/15) STAN (1/16) LBSU (1/22) LBSU (1/23) UCI (1/29)	KILLS Patch 2 ⁻⁷ Dobbert Patch 20 Patch 25 Langlois Sander 9 Patch 16	AT 1 Pa 13 La 0 Pa 5 Pa 16 La 0 Sa 0 Pa	TEMPTS atch 39 inglois 30 atch 44 atch 44 inglois 42 ander 23 atch 24	Durkin 44 Durkin 32 Durkin 47 Durkin 47 Durkin 34 Durkin 20 Durkin 31	Langlois 3 3 players with Langlois/Dobb Patch 2 Patch 1 Patch/Meretev 3 players with	Langlois 10 1 Dobbert 8 bert 1 Sikes 8 Durkin/Chang 7 Sikes 13 (1 Sikes 10 1 Sikes 9	Hatch 5 Hatch 9 Hatch 7 Hatch/Durkin 7 Jarman 8 4 players with 3 Patch 4				
OPPONENT LUC (1/8) GMU (1/9) STAN (1/15) STAN (1/16) LBSU (1/22) LBSU (1/23) UCI (1/29) UCI (1/30)	KILLS Patch 2 ⁻⁷ Dobbert Patch 20 Patch 25 Langlois Sander 9 Patch 16 Patch 17	AT I Pa 13 La 0 Pa 5 Pa 16 La 0 Sa 0 Pa 16 La 0 Sa 0 Pa 0 Sa 0 Pa	TEMPTS atch 39 inglois 30 atch 44 atch 44 inglois 42 ander 23 atch 24 atch 30	Durkin 44 Durkin 32 Durkin 47 Durkin 34 Durkin 34 Durkin 20 Durkin 31 Durkin 32	Langlois 3 3 players with Langlois/Dobb Patch 2 Patch 1 Patch/Meretev 3 players with Sander 2	Langlois 10 1 Dobbert 8 bert 1 Sikes 8 Durkin/Chang 7 Sikes 13 (1 Sikes 10 1 Sikes 9 Sikes 8	Hatch 5 Hatch 9 Hatch 7 Hatch/Durkin 7 Jarman 8 4 players with 3 Patch 4 Langlois 6				
OPPONENT LUC (1/8) GMU (1/9) STAN (1/15) STAN (1/16) LBSU (1/22) LBSU (1/23) UCI (1/29) UCI (1/30) UCSB (2/5)	KILLS Patch 2 ⁻⁷ Dobbert Patch 20 Patch 25 Langlois Sander 9 Patch 16	AT 1 Pa 13 La 0 Pa 5 Pa 16 La 0 Sa 0 Pa 5 Pa 6 Pa 6 Pa 6 Pa	TEMPTS atch 39 inglois 30 atch 44 atch 44 inglois 42 ander 23 atch 24	Durkin 44 Durkin 32 Durkin 47 Durkin 47 Durkin 34 Durkin 20 Durkin 31	Langlois 3 3 players with Langlois/Dobb Patch 2 Patch 1 Patch/Meretev 3 players with	Langlois 10 1 Dobbert 8 bert 1 Sikes 8 Durkin/Chang 7 Sikes 13 1 Sikes 10 1 Sikes 9 Sikes 8 Patch 9	Hatch 5 Hatch 9 Hatch 7 Hatch/Durkin 7 Jarman 8 4 players with 3 Patch 4				
OPPONENT LUC (1/8) GMU (1/9) STAN (1/15) STAN (1/16) LBSU (1/22) LBSU (1/23) UCI (1/29) UCI (1/30)	KILLS Patch 2 ⁻⁷ Dobbert Patch 26 Patch 26 Langlois Sander 9 Patch 16 Patch 17 Patch 16	AT 1 Pa 13 La 0 Pa 5 Pa 16 La 0 Sa 0 Pa 16 La 0 Sa 0 Pa 0 Sa 16 Pa 16 Sa 17 Pa 18 Pa 19 Sa 10 Sa 11 Sa 12 Sa 13 Sa 14 Sa 15 Sa	TEMPTS atch 39 inglois 30 atch 44 atch 44 inglois 42 ander 23 atch 24 atch 24 atch 30 atch 33	Durkin 44 Durkin 32 Durkin 47 Durkin 34 Durkin 30 Durkin 31 Durkin 32 Durkin 38	Langlois 3 3 players with Langlois/Dobb Patch 2 Patch 1 Patch/Meretev 3 players with Sander 2 Sander 1	Langlois 10 1 Dobbert 8 bert 1 Sikes 8 Durkin/Chang 7 Sikes 13 1 Sikes 10 1 Sikes 9 Sikes 8 Patch 9	Hatch 5 Hatch 9 Hatch 7 Hatch/Durkin 7 Jarman 8 4 players with 3 Patch 4 Langlois 6 Jarman 6				
OPPONENT LUC (1/8) GMU (1/9) STAN (1/15) STAN (1/16) LBSU (1/22) LBSU (1/23) UCI (1/29) UCI (1/30) UCSB (2/5) UCSB (2/6)	KILLS Patch 2 Dobbert Patch 2 Patch 2 Langlois Sander 9 Patch 1 Patch 1 Patch 1 Sander 1	AT 1 Pa 13 La 0 Pa 5 Pa 16 La 0 Sa 0 Pa 16 La 0 Sa 0 Pa 16 La 0 Sa 15 Sa 15 Sa 14 Do	TEMPTS atch 39 inglois 30 atch 44 atch 44 inglois 42 ander 23 atch 24 atch 30 atch 33 ander 22	Durkin 44 Durkin 32 Durkin 47 Durkin 34 Durkin 30 Durkin 31 Durkin 32 Durkin 38 Durkin 38	Langlois 3 3 players with Langlois/Dobb Patch 2 Patch 1 Patch/Meretev 3 players with Sander 2 Sander 1 Sander/Suttor	Langlois 10 1 Dobbert 8 bert 1 Sikes 8 Durkin/Chang 7 Sikes 13 1 Sikes 10 1 Sikes 9 Sikes 8 Patch 9 1 Sikes 6 Sikes 6	Hatch 5 Hatch 9 Hatch 7 Hatch/Durkin 7 Jarman 8 4 players with 3 Patch 4 Langlois 6 Jarman 6 Jarman 7				
OPPONENT LUC (1/8) GMU (1/9) STAN (1/15) STAN (1/16) LBSU (1/22) LBSU (1/23) UCI (1/29) UCI (1/30) UCSB (2/5) UCSB (2/6) PU (2/12) NJIT (2/13) CBU (2/19)	KILLS Patch 2 Dobbert Patch 2 Patch 2 Langlois Sander 9 Patch 1 Patch 1 Sander 7 Dobbert Dobbert Patch 17	AT I Pa 13 La 0 Pa 5 Pa 16 La 0 Sa 5 Pa 6 Pa 5 Pa 6 Pa 5 Pa 6 Pa 6 Pa 7 Pa 6 Pa 7 Pa 15 Sa 14 Do 12 La 7 Pa	TEMPTS atch 39 inglois 30 atch 44 atch 44 inglois 42 ander 23 atch 24 atch 30 atch 33 ander 22 obbert 24	Durkin 44 Durkin 32 Durkin 47 Durkin 34 Durkin 20 Durkin 31 Durkin 32 Durkin 38 Durkin 38 Durkin 38 Durkin 20	Langlois 3 3 players with Langlois/Dobb Patch 2 Patch 1 Patch/Meretev 3 players with Sander 2 Sander 1 Sander/Suttor Dobbert 1 3 players with Sander 4	Langlois 10 1 Dobbert 8 bert 1 Sikes 8 Durkin/Chang 7 Sikes 13 1 Sikes 9 Sikes 9 Sikes 8 Patch 9 1 Sikes 6 Sikes 6 1 Sikes 8 Langlois 9	Hatch 5 Hatch 9 Hatch 7 Hatch/Durkin 7 Jarman 8 4 players with 3 Patch 4 Langlois 6 Jarman 6 Jarman 7 Jarman 9 Hatch/Dobbert 9 Hatch 4				
OPPONENT LUC (1/8) GMU (1/9) STAN (1/15) STAN (1/16) LBSU (1/22) LBSU (1/23) UCI (1/29) UCI (1/30) UCSB (2/5) UCSB (2/6) PU (2/12) NJIT (2/13) CBU (2/19) CBU (2/20)	KILLS Patch 2 Dobbert Patch 2 Patch 2 Langlois Sander 9 Patch 1 Patch 1 Sander 7 Dobbert Dobbert Patch 17 Langlois	AT 1 Pa 13 La 0 Pa 5 Pa 16 La 0 Sa 5 Pa 6 Pa 5 Pa 6 Pa 15 Sa 14 Do 12 La 7 Pa 11 La	TEMPTS atch 39 atch 39 atch 44 atch 44 ander 23 atch 24 atch 30 atch 33 ander 22 obbert 24 ander 22 obbert 24 anglois 25 atch 29 anglois 19	Durkin 44 Durkin 32 Durkin 47 Durkin 34 Durkin 30 Durkin 31 Durkin 32 Durkin 38 Durkin 38 Durkin 38 Durkin 20 Durkin 21 Durkin 45 Durkin 27	Langlois 3 3 players with Langlois/Dobb Patch 2 Patch 1 Patch/Meretev 3 players with Sander 2 Sander 1 Sander/Suttor Dobbert 1 3 players with Sander 4 Patch 3	Langlois 10 1 Dobbert 8 bert 1 Sikes 8 Durkin/Chang 7 Sikes 13 1 Sikes 10 1 Sikes 9 Sikes 8 Patch 9 1 Sikes 6 Sikes 6 1 Sikes 8 Langlois 9 Langlois/Hatch 3	Hatch 5 Hatch 9 Hatch 7 Hatch/Durkin 7 Jarman 8 4 players with 3 Patch 4 Langlois 6 Jarman 6 Jarman 7 Jarman 9 Hatch/Dobbert 9 Hatch 4 Langlois/Hatch 4				
OPPONENT LUC (1/8) GMU (1/9) STAN (1/15) STAN (1/16) LBSU (1/22) LBSU (1/23) UCI (1/29) UCI (1/30) UCSB (2/5) UCSB (2/6) PU (2/12) NJIT (2/13) CBU (2/19) CBU (2/20) CSUN (2/26)	KILLS Patch 2 Dobbert Patch 2 Patch 2 Langlois Sander 9 Patch 1 Patch 1 Dobbert Dobbert Dobbert Patch 1 Langlois Sander 9	AT 1 Pa 13 La 0 Pa 5 Pa 16 La 0 Sa 5 Pa 6 Pa 5 Pa 6 Pa 15 Sa 15 Sa 12 La 7 Pa 11 La 11 Sa	TEMPTS atch 39 anglois 30 atch 44 atch 44 anglois 42 ander 23 atch 24 atch 30 atch 33 ander 22 obbert 24 anglois 25 atch 29 anglois 19 ander 17	Durkin 44 Durkin 32 Durkin 47 Durkin 34 Durkin 20 Durkin 31 Durkin 32 Durkin 38 Durkin 38 Durkin 38 Durkin 20 Durkin 21 Durkin 45 Durkin 27 Durkin 37	Langlois 3 3 players with Langlois/Dobb Patch 2 Patch 1 Patch/Meretev 3 players with Sander 2 Sander 1 Sander/Suttor Dobbert 1 3 players with Sander 4 Patch 3 Durkin 2	Langlois 10 1 Dobbert 8 pert 1 Sikes 8 Durkin/Chang 7 Sikes 13 1 Sikes 10 1 Sikes 9 Sikes 8 Patch 9 1 Sikes 6 Sikes 6 1 Sikes 8 Langlois 9 Langlois 9 Langlois/Hatch 3 Sander 6	Hatch 5 Hatch 9 Hatch 7 Hatch/Durkin 7 Jarman 8 4 players with 3 Patch 4 Langlois 6 Jarman 6 Jarman 7 Jarman 9 Hatch/Dobbert 9 Hatch 4 Langlois/Hatch 4 Jarman 6				
OPPONENT LUC (1/8) GMU (1/9) STAN (1/15) STAN (1/16) LBSU (1/22) LBSU (1/23) UCI (1/29) UCI (1/30) UCSB (2/5) UCSB (2/6) PU (2/12) NJIT (2/13) CBU (2/19) CBU (2/20) CSUN (2/26) CSUN (2/27)	KILLS Patch 2 Dobbert Patch 2 Patch 2 Langlois Sander 9 Patch 1 Patch 1 Patch 1 Dobbert Dobbert Patch 1 Langlois Sander 9 Sander 9	AT 1 Pa 13 La 5 Pa 16 La 6 Pa 7 Pa 6 Pa 7 Pa 15 Sa 14 Do 12 La 7 Pa 11 La 15 La	TEMPTS atch 39 inglois 30 atch 44 atch 44 inglois 42 ander 23 atch 24 atch 30 atch 33 ander 22 obbert 24 inglois 25 atch 29 inglois 19 ander 17 inglois 22	Durkin 44 Durkin 32 Durkin 47 Durkin 34 Durkin 20 Durkin 31 Durkin 32 Durkin 38 Durkin 38 Durkin 20 Durkin 21 Durkin 45 Durkin 27 Durkin 37 Durkin 27	Langlois 3 3 players with Langlois/Dobb Patch 2 Patch 1 Patch/Meretev 3 players with Sander 2 Sander 1 Sander/Suttor Dobbert 1 3 players with Sander 4 Patch 3 Durkin 2 Meretev 2	Langlois 10 1 Dobbert 8 pert 1 Sikes 8 Durkin/Chang 7 Sikes 13 1 Sikes 10 1 Sikes 9 Sikes 8 Patch 9 1 Sikes 6 3 Sikes 6 1 Sikes 8 Langlois 9 Langlois 9 Langlois/Dobber	Hatch 5 Hatch 9 Hatch 7 Hatch/Durkin 7 Jarman 8 4 players with 3 Patch 4 Langlois 6 Jarman 6 Jarman 7 Jarman 9 Hatch/Dobbert 9 Hatch 4 Langlois/Hatch 4 Jarman 6 t 8 Hatch 8				
OPPONENT LUC (1/8) GMU (1/9) STAN (1/15) STAN (1/16) LBSU (1/22) LBSU (1/23) UCI (1/29) UCI (1/29) UCI (1/30) UCSB (2/5) UCSB (2/6) PU (2/12) NJIT (2/13) CBU (2/19) CBU (2/20) CSUN (2/26) CSUN (2/27) UH (3/2)	KILLS Patch 2 Dobbert Patch 20 Patch 20 Patch 20 Patch 20 Patch 10 Patch 10 Sander Dobbert Dobbert Patch 17 Langlois Sander Sander Patch 22	AT 1 Pa 13 La 5 Pa 16 La 6 Pa 7 Pa 6 Pa 7 Pa 15 Sa 14 Do 12 La 11 La 15 La 15 La 2 Pa	TEMPTS atch 39 inglois 30 atch 44 atch 44 inglois 42 ander 23 atch 24 atch 30 atch 33 ander 22 obbert 24 inglois 25 atch 29 inglois 19 ander 17 inglois 22 atch 30	Durkin 44 Durkin 32 Durkin 47 Durkin 34 Durkin 20 Durkin 31 Durkin 32 Durkin 38 Durkin 38 Durkin 38 Durkin 20 Durkin 21 Durkin 45 Durkin 27 Durkin 37 Durkin 27 Durkin 44	Langlois 3 3 players with Langlois/Dobb Patch 2 Patch 1 Patch/Meretev 3 players with Sander 2 Sander 1 Sander/Suttor Dobbert 1 3 players with Sander 4 Patch 3 Durkin 2 Meretev 2 Sander 1	Langlois 10 1 Dobbert 8 bert 1 Sikes 8 Durkin/Chang 7 Sikes 13 1 Sikes 9 Sikes 9 Sikes 8 Patch 9 1 Sikes 6 1 Sikes 6 1 Sikes 8 Langlois 9 Langlois 9 Langlois/Dobber Sikes 7	Hatch 5 Hatch 9 Hatch 7 Hatch/Durkin 7 Jarman 8 4 players with 3 Patch 4 Langlois 6 Jarman 6 Jarman 7 Jarman 9 Hatch/Dobbert 9 Hatch 4 Langlois/Hatch 4 Jarman 6 t 8 Hatch 8 Jarman 9				
OPPONENT LUC (1/8) GMU (1/9) STAN (1/15) STAN (1/16) LBSU (1/22) LBSU (1/23) UCI (1/29) UCI (1/29) UCI (1/30) UCSB (2/5) UCSB (2/6) PU (2/12) NJIT (2/13) CBU (2/19) CBU (2/20) CSUN (2/26) CSUN (2/27) UH (3/2) UH (3/4)	KILLS Patch 2 Dobbert Patch 20 Patch 20 Patch 20 Patch 10 Patch 10 Patch 10 Sander Dobbert Dobbert Patch 17 Langlois Sander Sander Patch 22 Patch 22 Patch 17	AT 1 Pa 13 La 5 Pa 16 La 6 Pa 7 Pa 6 Pa 7 Pa 15 Sa 14 Do 12 La 11 La 15 La 15 La 7 Pa 15 La 7 Pa 15 La 16 La 7 Pa 15 La 15 La 15 La 15 La 15 La 15 Pa 15 La 15 Pa	TEMPTS atch 39 inglois 30 atch 44 atch 44 inglois 42 ander 23 atch 24 atch 30 atch 33 ander 22 obbert 24 inglois 25 atch 29 inglois 19 ander 17 inglois 22 atch 30 atch 38	Durkin 44 Durkin 32 Durkin 47 Durkin 34 Durkin 20 Durkin 31 Durkin 32 Durkin 38 Durkin 38 Durkin 38 Durkin 20 Durkin 21 Durkin 45 Durkin 37 Durkin 37 Durkin 27 Durkin 44 Durkin 44	Langlois 3 3 players with Langlois/Dobb Patch 2 Patch 1 Patch/Meretev 3 players with Sander 2 Sander 1 Sander/Suttor Dobbert 1 3 players with Sander 4 Patch 3 Durkin 2 Meretev 2 Sander 1 Sander 4	Langlois 10 1 Dobbert 8 pert 1 Sikes 8 Durkin/Chang 7 Sikes 13 1 Sikes 10 1 Sikes 9 Sikes 8 Patch 9 1 Sikes 6 3 Sikes 6 1 Sikes 8 Langlois 9 Langlois/Hatch 3 Sander 6 Langlois/Dobber Sikes 7 Sikes 7	Hatch 5 Hatch 9 Hatch 7 Hatch/Durkin 7 Jarman 8 4 players with 3 Patch 4 Langlois 6 Jarman 6 Jarman 7 Jarman 9 Hatch/Dobbert 9 Hatch 4 Langlois/Hatch 4 Jarman 6 t 8 Hatch 8 Jarman 9 Langlois/Hatch 7				
OPPONENT LUC (1/8) GMU (1/9) STAN (1/15) STAN (1/16) LBSU (1/22) LBSU (1/23) UCI (1/29) UCI (1/29) UCI (1/30) UCSB (2/5) UCSB (2/6) PU (2/12) NJIT (2/13) CBU (2/19) CBU (2/20) CSUN (2/26) CSUN (2/27) UH (3/2) UH (3/4) PEP (3/18)	KILLS Patch 2 Dobbert Patch 20 Patch 20 Patch 20 Patch 20 Patch 10 Patch 10 Sander Dobbert Dobbert Patch 17 Langlois Sander Sander Patch 22 Patch 22 Patch 17 Patch 22 Patch 23	AT 1 Pa 13 La 5 Pa 16 La 6 Pa 7 Pa 15 Sa 14 Do 12 La 11 La 15 La 2 Pa 3 Pa	TEMPTS atch 39 inglois 30 atch 44 atch 44 inglois 42 ander 23 atch 24 atch 30 atch 33 ander 22 obbert 24 inglois 25 atch 29 inglois 19 ander 17 inglois 22 atch 30 atch 38 atch 31	Durkin 44 Durkin 32 Durkin 47 Durkin 34 Durkin 34 Durkin 31 Durkin 32 Durkin 38 Durkin 38 Durkin 20 Durkin 21 Durkin 45 Durkin 27 Durkin 37 Durkin 37 Durkin 44 Durkin 44 Durkin 42	Langlois 3 3 players with Langlois/Dobb Patch 2 Patch 1 Patch/Meretev 3 players with Sander 2 Sander 1 Sander/Suttor Dobbert 1 3 players with Sander 4 Patch 3 Durkin 2 Meretev 2 Sander 1 Sander 4 Sander 4 Sander 4 Sander 1	Langlois 10 1 Dobbert 8 pert 1 Sikes 8 Durkin/Chang 7 Sikes 13 1 Sikes 10 1 Sikes 9 Sikes 8 Patch 9 1 Sikes 6 1 Sikes 6 1 Sikes 8 Langlois 9 Langlois/Hatch 3 Sander 6 Langlois/Dobber Sikes 7 Sikes 7 Durkin 12	Hatch 5 Hatch 9 Hatch 7 Hatch/Durkin 7 Jarman 8 4 players with 3 Patch 4 Langlois 6 Jarman 6 Jarman 7 Jarman 9 Hatch/Dobbert 9 Hatch 4 Langlois/Hatch 4 Jarman 6 t 8 Hatch 8 Jarman 9 Langlois/Hatch 7 Jarman 7				
OPPONENT LUC (1/8) GMU (1/9) STAN (1/15) STAN (1/16) LBSU (1/22) LBSU (1/23) UCI (1/29) UCI (1/29) UCI (1/30) UCSB (2/6) PU (2/12) NJIT (2/13) CBU (2/19) CBU (2/20) CSUN (2/26) CSUN (2/27) UH (3/2) UH (3/4) PEP (3/18) PEP (3/19)	KILLS Patch 2 Dobbert Patch 2 Patch 2 Patch 2 Patch 1 Patch 1 Patch 1 Dobbert Dobbert Dobbert Patch 1 Langlois Sander Sander Patch 2 Patch 2 Sander Sander Sander Patch 2 Langlois	AT 1 Pa 13 La 5 Pa 16 La 6 Pa 16 Sa 6 Pa 16 Sa 6 Pa 16 La 17 Pa 15 Sa 14 Do 15 La 11 La 15 La 15 La 2 Pa 3 Pa 4 Do 15 La 2 Pa 3 Pa 4 La 5 Pa 6 Pa 7 Pa 8 Pa 24 La	TEMPTS atch 39 inglois 30 atch 44 atch 44 inglois 42 ander 23 atch 24 atch 30 atch 33 ander 22 obbert 24 inglois 25 atch 29 inglois 19 ander 17 inglois 22 atch 30 atch 38 atch 31 inglois 45	Durkin 44 Durkin 32 Durkin 47 Durkin 34 Durkin 20 Durkin 31 Durkin 32 Durkin 38 Durkin 38 Durkin 38 Durkin 20 Durkin 21 Durkin 45 Durkin 27 Durkin 37 Durkin 37 Durkin 44 Durkin 44 Durkin 42 Durkin 60	Langlois 3 3 players with Langlois/Dobb Patch 2 Patch 1 Patch/Meretev 3 players with Sander 2 Sander 1 Sander/Suttor Dobbert 1 3 players with Sander 4 Patch 3 Durkin 2 Meretev 2 Sander 1 Sander 1 Langlois 1	Langlois 10 1 Dobbert 8 pert 1 Sikes 8 Durkin/Chang 7 Sikes 13 1 Sikes 10 1 Sikes 9 Sikes 8 Patch 9 1 Sikes 6 1 Sikes 6 1 Sikes 8 Langlois 9 Langlois/Hatch 3 Sander 6 Langlois/Dobber Sikes 7 Sikes 7 Durkin 12 Sander/Chang 8	Hatch 5 Hatch 9 Hatch 7 Hatch/Durkin 7 Jarman 8 4 players with 3 Patch 4 Langlois 6 Jarman 6 Jarman 7 Jarman 9 Hatch/Dobbert 9 Hatch 4 Langlois/Hatch 4 Jarman 6 t 8 Hatch 8 Jarman 9 Langlois/Hatch 7 Jarman 7 Hatch 8				
OPPONENT LUC (1/8) GMU (1/9) STAN (1/15) STAN (1/16) LBSU (1/22) LBSU (1/23) UCI (1/29) UCI (1/30) UCSB (2/6) PU (2/12) NJIT (2/13) CBU (2/19) CBU (2/20) CSUN (2/26) CSUN (2/27) UH (3/2) UH (3/4) PEP (3/18) PEP (3/19) UCSD (3/25)	KILLS Patch 2 Dobbert Patch 2 Langlois Sander 9 Patch 1 Patch 1 Patch 1 Dobbert Dobbert Dobbert Patch 1 Langlois Sander 9 Sander 9 Patch 1 Langlois Sander 9 Patch 1 Langlois Sander 9 Patch 1 Langlois Sander 9 Patch 1 Langlois Sander 9 Patch 1 Sander 9 Sander 9 Patch 1 Langlois Sander 9 Patch 1 Sander 9 Sander 9 Patch 1 Sander 9 Sander 9 Sander 9 Patch 1 Sander 9 Sander 9 Patch 1 Sander 9 Sander 9	AT 1 Pa 13 La 5 Pa 16 La 6 Pa 16 La 6 Pa 16 La 6 Pa 16 La 6 Pa 15 Sa 14 Do 15 La 11 La 15 La 15 La 2 Pa 3 Pa 41 Do 5 Pa 6 Pa 7 Pa 11 La 2 Pa 3 Pa 24 La 16 Sa	TEMPTS atch 39 inglois 30 atch 44 atch 44 inglois 42 ander 23 atch 24 atch 30 atch 33 ander 22 obbert 24 inglois 25 atch 29 inglois 19 ander 17 inglois 22 atch 30 atch 38 atch 31 inglois 45 ander 33	Durkin 44 Durkin 32 Durkin 47 Durkin 34 Durkin 34 Durkin 31 Durkin 32 Durkin 38 Durkin 38 Durkin 20 Durkin 21 Durkin 45 Durkin 27 Durkin 37 Durkin 37 Durkin 44 Durkin 44 Durkin 42 Durkin 60 Durkin 37	Langlois 3 3 players with Langlois/Dobb Patch 2 Patch 1 Patch/Meretev 3 players with Sander 2 Sander 1 Sander/Suttor Dobbert 1 3 players with Sander 4 Patch 3 Durkin 2 Meretev 2 Sander 1 Sander 1 Sander 1 Langlois 1 Sander 2	Langlois 10 1 Dobbert 8 pert 1 Sikes 8 Durkin/Chang 7 Sikes 13 1 Sikes 10 1 Sikes 9 Sikes 8 Patch 9 1 Sikes 6 1 Sikes 6 1 Sikes 8 Langlois 9 Langlois/Hatch 3 Sander 6 Langlois/Dobber Sikes 7 Sikes 7 Durkin 12 Sander/Chang 8 Sikes 9	Hatch 5 Hatch 9 Hatch 7 Hatch/Durkin 7 Jarman 8 4 players with 3 Patch 4 Langlois 6 Jarman 6 Jarman 7 Jarman 9 Hatch/Dobbert 9 Hatch 4 Langlois/Hatch 4 Jarman 6 t 8 Hatch 8 Jarman 9 Langlois/Hatch 7 Jarman 7 Hatch 8 Hatch 8 Hatch 8 Hatch 8 Hatch 8 Hatch 7				
OPPONENT LUC (1/8) GMU (1/9) STAN (1/15) STAN (1/16) LBSU (1/22) LBSU (1/23) UCI (1/29) UCI (1/30) UCSB (2/5) UCSB (2/6) PU (2/12) NJIT (2/13) CBU (2/19) CBU (2/20) CSUN (2/26) CSUN (2/27) UH (3/2) UH (3/4) PEP (3/18) PEP (3/19) UCSD (3/25) UCSD (3/26)	KILLS Patch 2 Dobbert Patch 2 Langlois Sander 9 Patch 1 Patch 1 Dobbert Dobbert Dobbert Dobbert Patch 1 Langlois Sander 9 Sander 9 Patch 1 Langlois Sander 9 Patch 1 Patch 1 Langlois Sander 9 Patch 1 Patch 1	AT 1 Pa 13 La 0 Pa 16 La 16 Pa 16 Pa 16 Pa 16 Pa 16 Pa 17 Pa 15 Sa 14 Do 15 La 11 La 15 La 2 Pa 3 Pa 4 Sa	TEMPTS atch 39 inglois 30 atch 44 atch 44 inglois 42 ander 23 atch 24 atch 30 atch 33 ander 22 obbert 24 inglois 25 atch 29 inglois 19 ander 17 inglois 22 atch 30 atch 38 atch 31 inglois 45	Durkin 44 Durkin 32 Durkin 47 Durkin 34 Durkin 34 Durkin 20 Durkin 31 Durkin 32 Durkin 38 Durkin 38 Durkin 20 Durkin 21 Durkin 45 Durkin 27 Durkin 37 Durkin 44 Durkin 44 Durkin 42 Durkin 37 Durkin 37 Durkin 37 Durkin 31	Langlois 3 3 players with Langlois/Dobb Patch 2 Patch 1 Patch/Meretev 3 players with Sander 2 Sander 1 Sander/Suttor Dobbert 1 3 players with Sander 4 Patch 3 Durkin 2 Meretev 2 Sander 1 Sander 1 Langlois 1	Langlois 10 1 Dobbert 8 pert 1 Sikes 8 Durkin/Chang 7 Sikes 13 1 Sikes 10 1 Sikes 9 Sikes 8 Patch 9 1 Sikes 6 1 Sikes 6 1 Sikes 8 Langlois 9 Langlois/Hatch 3 Sander 6 Langlois/Dobber Sikes 7 Sikes 7 Durkin 12 Sander/Chang 8 Sikes 9 2 Sikes 9	Hatch 5 Hatch 9 Hatch 7 Hatch/Durkin 7 Jarman 8 4 players with 3 Patch 4 Langlois 6 Jarman 6 Jarman 7 Jarman 9 Hatch/Dobbert 9 Hatch 4 Langlois/Hatch 4 Jarman 6 t 8 Hatch 8 Jarman 9 Langlois/Hatch 7 Jarman 7 Hatch 8				
OPPONENT LUC (1/8) GMU (1/9) STAN (1/15) STAN (1/16) LBSU (1/22) LBSU (1/23) UCI (1/29) UCI (1/30) UCSB (2/6) PU (2/12) NJIT (2/13) CBU (2/19) CBU (2/20) CSUN (2/26) CSUN (2/27) UH (3/2) UH (3/4) PEP (3/18) PEP (3/19) UCSD (3/25)	KILLS Patch 2 Dobbert Patch 2 Langlois Sander 9 Patch 1 Patch 1 Patch 1 Dobbert Dobbert Dobbert Patch 1 Langlois Sander 9 Sander 9 Patch 1 Langlois Sander 9 Patch 1 Langlois Sander 9 Patch 1 Langlois Sander 9 Patch 1 Langlois Sander 9 Patch 1 Sander 9 Sander 9 Patch 1 Langlois Sander 9 Patch 1 Sander 9 Sander 9 Patch 1 Sander 9 Sander 9 Sander 9 Patch 1 Sander 9 Sander 9 Patch 1 Sander 9 Sander 9	AT 1 Pa 13 La 5 Pa 16 La 5 Pa 16 La 6 Pa 16 La 6 Pa 16 La 6 Pa 16 La 6 Pa 17 Pa 15 Sa 14 Do 15 La 11 La 15 La 16 Sa 2 Pa 3 Pa 4 Sa 24 La 16 Sa 24 La 16 Sa 24 Sa 25 Pa 35 Pa 36 Pa 37 Pa 38 Pa 39 Pa 1	TEMPTS atch 39 inglois 30 atch 44 atch 44 inglois 42 ander 23 atch 24 atch 30 atch 33 ander 22 obbert 24 inglois 25 atch 29 inglois 19 ander 17 inglois 22 atch 30 atch 38 atch 31 inglois 45 ander 33 ander 21	Durkin 44 Durkin 32 Durkin 47 Durkin 34 Durkin 34 Durkin 31 Durkin 32 Durkin 38 Durkin 38 Durkin 20 Durkin 21 Durkin 45 Durkin 27 Durkin 37 Durkin 37 Durkin 44 Durkin 44 Durkin 42 Durkin 60 Durkin 37	Langlois 3 3 players with Langlois/Dobb Patch 2 Patch 1 Patch/Meretev 3 players with Sander 2 Sander 1 Sander/Suttor Dobbert 1 3 players with Sander 4 Patch 3 Durkin 2 Meretev 2 Sander 1 Sander 1 Sander 1 Langlois 1 Sander 2 3 players with	Langlois 10 1 Dobbert 8 pert 1 Sikes 8 Durkin/Chang 7 Sikes 13 1 Sikes 10 1 Sikes 9 Sikes 8 Patch 9 1 Sikes 6 1 Sikes 6 1 Sikes 8 Langlois 9 Langlois/Hatch 3 Sander 6 Langlois/Dobber Sikes 7 Sikes 7 Durkin 12 Sander/Chang 8 Sikes 9	Hatch 5 Hatch 9 Hatch 7 Hatch/Durkin 7 Jarman 8 4 players with 3 Patch 4 Langlois 6 Jarman 6 Jarman 9 Hatch/Dobbert 9 Hatch 4 Langlois/Hatch 4 Jarman 6 t 8 Hatch 8 Jarman 9 Langlois/Hatch 7 Jarman 7 Hatch 8 Hatch 8 Hatch 8 Hatch 8 Hatch 8 Hatch 14 Hatch 8 Hatch 7 Jarman 7 Hatch 8 Hatch 7 Hatch 8 Hatch 7 Hatch 8 Hatch 7 Hatch 8 Hatch 7 Jarman 7 Jarman 7 Jarman 9 Langlois/Hatch 7 Jarman 7 Jarman 9 Langlois/Hatch 7 Jarman 4 Langlois/Hatch 7 Jarman 7 Jarman 6 Langlois/Hatch 7 Jarman 9 Langlois/Hatch 4 Jarman 4 Jarman 9 Langlois/Hatch 7 Jarman 7 Jarman 9 Langlois/Hatch 7 Jarman 9 Langlois/Hatch 7 Jarman 9 Langlois/Hatch 7 Jarman 9 Langlois/Hatch 7 Jarman 9 Langlois/Hatch 4 Jarman 9 Langlois/Hatch 4 Jarman 9 Langlois/Hatch 4 Jarman 9 Langlois/Hatch 7 Jarman 9 Langlois/Hatch 7 Jarman 9 Langlois/Hatch 7 Jarman 7 Jarman 9 Langlois/Hatch 7 Jarman 7 Jarman 7 Jarman 7 Jarman 7 Jarman 7 Jarman 7 Jarman 7 Jarman 7 Jarman 7 Hatch 8 Hatch 8 Hatch 8 Hatch 8 Hatch 7 Jarman 7 Hatch 7 Jarman 7 Hatch 7 Hatch 7 Jarman 7 Jarman 7 Hatch 7 Jarman 7 Hatch 7 Hatch 7 Jarman 7 Hatch 7 Jarman 7 Jar				
OPPONENT LUC (1/8) GMU (1/9) STAN (1/15) STAN (1/16) LBSU (1/22) LBSU (1/23) UCI (1/29) UCI (1/30) UCSB (2/6) PU (2/12) NJIT (2/13) CBU (2/19) CBU (2/20) CSUN (2/26) CSUN (2/27) UH (3/2) UH (3/4) PEP (3/18) PEP (3/19) UCSD (3/25) UCSD (3/26) UCLA (4/1)	KILLS Patch 2 Dobbert Patch 2 Patch 2 Langlois Sander 9 Patch 1 Patch 1 Dobbert Dobbert Dobbert Dobbert Patch 1 Langlois Sander 9 Patch 1 Patch 1 Patc	AT 1 Pa 13 La 5 Pa 16 La 5 Pa 16 La 6 Pa 16 La 6 Pa 16 La 6 Pa 6 Pa 7 Pa 15 Sa 14 Do 12 La 11 La 15 La 16 La 17 Pa 18 Do 19 La 20 Pa 21 La 22 Pa 24 La 25 Pa 26 Pa 27 Pa 28 Pa 29 Pa 20 Pa 21 Pa 22 Pa <td>TEMPTS atch 39 inglois 30 atch 44 atch 44 anglois 42 ander 23 atch 24 atch 24 atch 30 atch 33 ander 22 obbert 24 anglois 25 atch 29 inglois 19 ander 17 inglois 22 atch 30 atch 38 atch 31 inglois 45 ander 33 ander 21 atch 32</td> <td>Durkin 44 Durkin 32 Durkin 47 Durkin 34 Durkin 20 Durkin 31 Durkin 32 Durkin 38 Durkin 20 Durkin 20 Durkin 21 Durkin 45 Durkin 27 Durkin 37 Durkin 44 Durkin 44 Durkin 42 Durkin 60 Durkin 37 Durkin 31 Durkin 39</td> <td>Langlois 3 3 players with Langlois/Dobb Patch 2 Patch 1 Patch/Meretev 3 players with Sander 2 Sander 1 Sander/Suttor Dobbert 1 3 players with Sander 4 Patch 3 Durkin 2 Meretev 2 Sander 1 Sander 1 Sander 1 Sander 1 Langlois 1 Sander 2 3 players with Durkin 3</td> <td>Langlois 10 1 Dobbert 8 pert 1 Sikes 8 Durkin/Chang 7 Sikes 13 1 Sikes 10 1 Sikes 9 Sikes 8 Patch 9 1 Sikes 6 1 Sikes 6 1 Sikes 8 Langlois 9 Langlois/Hatch 3 Sander 6 Langlois/Dobber Sikes 7 Sikes 7 Durkin 12 Sander/Chang 8 Sikes 9 2 Sikes 9 2 Sikes 7</td> <td>Hatch 5 Hatch 9 Hatch 7 Hatch/Durkin 7 Jarman 8 4 players with 3 Patch 4 Langlois 6 Jarman 6 Jarman 9 Hatch/Dobbert 9 Hatch 4 Langlois/Hatch 4 Jarman 6 t 8 Hatch 8 Jarman 9 Langlois/Hatch 7 Jarman 7 Hatch 8 Hatch 8 Hatch 8 Hatch 8 Hatch 12</td>	TEMPTS atch 39 inglois 30 atch 44 atch 44 anglois 42 ander 23 atch 24 atch 24 atch 30 atch 33 ander 22 obbert 24 anglois 25 atch 29 inglois 19 ander 17 inglois 22 atch 30 atch 38 atch 31 inglois 45 ander 33 ander 21 atch 32	Durkin 44 Durkin 32 Durkin 47 Durkin 34 Durkin 20 Durkin 31 Durkin 32 Durkin 38 Durkin 20 Durkin 20 Durkin 21 Durkin 45 Durkin 27 Durkin 37 Durkin 44 Durkin 44 Durkin 42 Durkin 60 Durkin 37 Durkin 31 Durkin 39	Langlois 3 3 players with Langlois/Dobb Patch 2 Patch 1 Patch/Meretev 3 players with Sander 2 Sander 1 Sander/Suttor Dobbert 1 3 players with Sander 4 Patch 3 Durkin 2 Meretev 2 Sander 1 Sander 1 Sander 1 Sander 1 Langlois 1 Sander 2 3 players with Durkin 3	Langlois 10 1 Dobbert 8 pert 1 Sikes 8 Durkin/Chang 7 Sikes 13 1 Sikes 10 1 Sikes 9 Sikes 8 Patch 9 1 Sikes 6 1 Sikes 6 1 Sikes 8 Langlois 9 Langlois/Hatch 3 Sander 6 Langlois/Dobber Sikes 7 Sikes 7 Durkin 12 Sander/Chang 8 Sikes 9 2 Sikes 9 2 Sikes 7	Hatch 5 Hatch 9 Hatch 7 Hatch/Durkin 7 Jarman 8 4 players with 3 Patch 4 Langlois 6 Jarman 6 Jarman 9 Hatch/Dobbert 9 Hatch 4 Langlois/Hatch 4 Jarman 6 t 8 Hatch 8 Jarman 9 Langlois/Hatch 7 Jarman 7 Hatch 8 Hatch 8 Hatch 8 Hatch 8 Hatch 12				
OPPONENT LUC (1/8) GMU (1/9) STAN (1/15) STAN (1/16) LBSU (1/22) LBSU (1/23) UCI (1/29) UCI (1/29) UCI (1/29) UCI (1/30) UCSB (2/5) UCSB (2/6) PU (2/12) NJIT (2/13) CBU (2/19) CBU (2/19) CBU (2/20) CSUN (2/20) CSUN (2/20) CSUN (2/27) UH (3/4) PEP (3/18) PEP (3/19) UCSD (3/25) UCSD (3/26) UCLA (4/1) UCLA (4/2)	KILLS Patch 2 Dobbert Patch 2 Patch 2 Langlois Sander 9 Patch 1 Patch 1 Dobbert Dobbert Dobbert Patch 1 Langlois Sander 9 Patch 2 Patch 2 Patch 1 Patch 1 Patc	AT 1 Pa 13 La 5 Pa 16 La 5 Pa 16 La 5 Pa 16 La 5 Pa 16 La 6 Pa 5 Pa 6 Pa 6 Pa 7 Pa 11 La 12 La 14 Do 15 La 12 La 13 La 14 Do 15 La 2 Pa	TEMPTS atch 39 inglois 30 atch 44 atch 44 inglois 42 ander 23 atch 24 atch 24 atch 30 atch 33 ander 22 obbert 24 inglois 25 atch 29 inglois 19 ander 17 inglois 22 atch 30 atch 38 atch 31 inglois 45 ander 33 ander 21 atch 32 atch 38	Durkin 44 Durkin 32 Durkin 47 Durkin 34 Durkin 30 Durkin 31 Durkin 32 Durkin 38 Durkin 20 Durkin 20 Durkin 21 Durkin 45 Durkin 45 Durkin 37 Durkin 44 Durkin 44 Durkin 44 Durkin 42 Durkin 37 Durkin 31 Durkin 30	Langlois 3 3 players with Langlois/Dobb Patch 2 Patch 1 Patch/Meretev 3 players with Sander 2 Sander 1 Sander/Suttor Dobbert 1 3 players with Sander 4 Patch 3 Durkin 2 Meretev 2 Sander 1 Sander 1 Sander 4 Sander 1 Langlois 1 Sander 2 3 players with Durkin 3 Langlois 4	Langlois 10 1 Dobbert 8 pert 1 Sikes 8 Durkin/Chang 7 Sikes 13 1 Sikes 10 1 Sikes 9 Sikes 8 Patch 9 1 Sikes 6 1 Sikes 6 1 Sikes 8 Langlois/Hatch 3 Sander 6 Langlois/Dobber Sikes 7 Sikes 7 Durkin 12 Sander/Chang 8 Sikes 9 2 Sikes 9 2 Sikes 11 Sikes 6	Hatch 5 Hatch 9 Hatch 7 Hatch/Durkin 7 Jarman 8 4 players with 3 Patch 4 Langlois 6 Jarman 6 Jarman 7 Jarman 9 Hatch/Dobbert 9 Hatch 4 3 Langlois/Hatch 4 Jarman 6 t 8 Hatch 8 Jarman 9 Langlois/Hatch 7 Jarman 7 Hatch 8 Hatch 8 Hatch 8 Hatch 8 Hatch 12 Hatch 12 Hatch 6				
OPPONENT LUC (1/8) GMU (1/9) STAN (1/15) STAN (1/16) LBSU (1/22) LBSU (1/23) UCI (1/29) UCI (1/30) UCSB (2/5) UCSB (2/6) PU (2/12) NJIT (2/13) CBU (2/19) CBU (2/19) CBU (2/20) CSUN (2/20) CSUN (2/20) CSUN (2/27) UH (3/2) UH (3/4) PEP (3/18) PEP (3/18) PEP (3/18) PEP (3/18) PEP (3/18) PEP (3/19) UCSD (3/25) UCSD (3/26) UCLA (4/1) UCLA (4/2) USC (4/8) USC (4/9) UCI (4/16)	KILLS Patch 2 Dobbert Patch 2 Patch 2 Patch 2 Patch 1 Patch 1 Patch 1 Dobbert Dobbert Dobbert Dobbert Patch 1 Sander Patch 1 Patch 1 P	AT 1 Pa 13 La 5 Pa 16 La 5 Pa 16 La 6 Pa 16 La 6 Pa 6 Pa 6 Pa 6 Pa 6 Pa 15 Sa 14 Do 12 La 11 La 15 La 16 Sa 2 Pa 11 La 15 La 16 Sa 24 La 5 Pa 6 Pa 24 La 5 Pa 6 Pa 5 Pa 6 Pa 6 Pa 7 Pa 6 Pa 7 Pa 6 Pa 7 Pa	TEMPTS atch 39 inglois 30 atch 44 atch 44 inglois 42 ander 23 atch 24 atch 24 atch 30 atch 33 ander 22 obbert 24 inglois 25 atch 29 inglois 19 ander 17 inglois 22 atch 30 atch 38 atch 31 inglois 45 ander 33 ander 21 atch 32 atch 38 atch 31 ander 13 atch 16 ander 13 atch 27	Durkin 44 Durkin 32 Durkin 47 Durkin 34 Durkin 20 Durkin 31 Durkin 32 Durkin 38 Durkin 38 Durkin 38 Durkin 20 Durkin 20 Durkin 21 Durkin 45 Durkin 27 Durkin 45 Durkin 37 Durkin 44 Durkin 44 Durkin 42 Durkin 42 Durkin 37 Durkin 31 Durkin 30 Durkin 30 Durkin 22 Durkin 22 Durkin 38	Langlois 3 3 players with Langlois/Dobb Patch 2 Patch 1 Patch/Meretev 3 players with Sander 2 Sander 1 Sander/Suttor Dobbert 1 3 players with Sander 4 Patch 3 Durkin 2 Meretev 2 Sander 1 Sander 4 Sander 1 Langlois 1 Sander 2 3 players with Durkin 3 Langlois 4 Langlois 4 3 players with Patch/Sander	Langlois 10 1 Dobbert 8 pert 1 Sikes 8 Durkin/Chang 7 Sikes 13 1 Sikes 10 1 Sikes 9 Sikes 8 Patch 9 1 Sikes 6 1 Sikes 8 Langlois 9 Langlois/Hatch 3 Sander 6 Langlois/Dobber Sikes 7 Sikes 7 Durkin 12 Sander/Chang 8 Sikes 9 2 Sikes 9 2 Sikes 9 3 Sikes 11 Sikes 6 1 Durkin 5 2 Sikes/Langlois 8	Hatch 5 Hatch 9 Hatch 7 Hatch/Durkin 7 Jarman 8 4 players with 3 Patch 4 Langlois 6 Jarman 6 Jarman 7 Jarman 9 Hatch/Dobbert 9 Hatch 4 8 Langlois/Hatch 4 Jarman 6 t 8 Hatch 8 Jarman 9 Langlois/Hatch 7 Jarman 7 Hatch 8 Hatch/Durkin 4 Hatch 12 Hatch 6 Jarman 6 Jarman/Hatch 4 Jarman 6 Jarman/Hatch 4 Jarman 6 Jarman/Hatch 4 Jarman 6 Jarman/Hatch 4 Jarman 6 Jarman 6 Jarman 4				
OPPONENT LUC (1/8) GMU (1/9) STAN (1/15) STAN (1/16) LBSU (1/22) LBSU (1/23) UCI (1/29) UCI (1/29) UCI (1/30) UCSB (2/5) UCSB (2/6) PU (2/12) NJIT (2/13) CBU (2/19) CBU (2/19) CBU (2/20) CSUN (2/20) CSUN (2/27) UH (3/4) PEP (3/18) PEP (3/18) PEP (3/18) PEP (3/18) PEP (3/19) UCSD (3/25) UCSD (3/26) UCLA (4/1) UCLA (4/2) USC (4/8) USC (4/9)	KILLS Patch 2 Dobbert Patch 2 Patch 2 Patch 2 Patch 1 Patch 1 Patch 1 Dobbert Dobbert Dobbert Patch 1 Langlois Sander Patch 2 Patch 1 Patch 1	AT 1 Pa 13 La 5 Pa 16 La 5 Pa 16 La 6 Pa 16 La 6 Pa 16 La 6 Pa 16 La 17 Pa 15 Sa 14 Do 15 La 11 La 15 La 16 Sa 2 Pa 31 Sa 4 Sa 5 Pa 6 Pa 7 Pa 8 Pa 9 Pa 24 La 5 Pa 5 Pa 5 Pa 5 Pa 5 Pa 5 Pa <	TEMPTS atch 39 inglois 30 atch 44 atch 44 inglois 42 ander 23 atch 24 atch 24 atch 30 atch 33 ander 22 obbert 24 inglois 25 atch 29 ander 17 inglois 22 atch 30 atch 38 atch 31 inglois 45 ander 33 ander 21 atch 32 atch 38 atch 38 atch 31 inglois 45 ander 33 ander 21 atch 38 atch 38 atch 31 ander 13	Durkin 44 Durkin 32 Durkin 47 Durkin 34 Durkin 20 Durkin 31 Durkin 32 Durkin 32 Durkin 38 Durkin 38 Durkin 38 Durkin 20 Durkin 21 Durkin 45 Durkin 45 Durkin 45 Durkin 37 Durkin 44 Durkin 44 Durkin 42 Durkin 42 Durkin 37 Durkin 31 Durkin 30 Durkin 30 Durkin 22	Langlois 3 3 players with Langlois/Dobb Patch 2 Patch 1 Patch/Meretev 3 players with Sander 2 Sander 1 Sander/Suttor Dobbert 1 3 players with Sander 4 Patch 3 Durkin 2 Meretev 2 Sander 1 Sander 1 Langlois 1 Sander 2 3 players with Durkin 3 Langlois 4 Langlois 4 3 players with	Langlois 10 1 Dobbert 8 Durkin/Chang 7 Sikes 13 1 Sikes 10 1 Sikes 9 Sikes 8 Patch 9 1 Sikes 6 1 Sikes 6 1 Sikes 8 Langlois/Hatch 3 Sander 6 Langlois/Dobber Sikes 7 Sikes 7 Durkin 12 Sander/Chang 8 Sikes 9 2 Sikes 9 2 Sikes 11 Sikes 6 1 Durkin 5 2 Sikes/Langlois 8 1 Durkin 12	Hatch 5 Hatch 9 Hatch 7 Hatch/Durkin 7 Jarman 8 4 players with 3 Patch 4 Langlois 6 Jarman 6 Jarman 7 Jarman 9 Hatch/Dobbert 9 Hatch 4 Langlois/Hatch 4 Jarman 6 t 8 Hatch 8 Jarman 7 Langlois/Hatch 7 Jarman 7 Hatch 8 Hatch/Durkin 4 Hatch 12 Hatch 6 Jarman 6				

Head Coach Shawn Olmstead



Shawn Olmstead was named head coach of the men's volleyball team in 2015. He entered his first season as an assistant coach for BYU women's volleyball in 2008, serving as the recruiting, video and defensive coordinator. In 2011, Olmstead was named the BYU women's volleyball head coach.

Olmstead saw his most successful season as head coach of the Cougars in 2014. He coached BYU to the national championship match of the NCAA tournament for the first time in program history. The Cougars became the first unseeded team in tournament history to make it to the final match.

To get there, BYU upset No. 11 Arizona, No. 6 Florida State, No. 14 Nebraska and No. 2 Texas. The Cougars also won an outright West Coast Conference title after Olmstead led his squad to a 16-2 league record. Olmstead coached three All-Americans in 2014, including Jennifer Hamson, Alexa Gray and Amy Boswell.

In 2013, Olmstead coached his team to the round of 16 in the NCAA tournament for a second-consecutive year. Olmstead and the Cougars defeated Arizona State and No. 11 seeded Hawai'i on its home court before losing to No. 6 seeded USC. The Cougars placed second in the West Coast Conference after narrowly losing a five-set battle at San Diego for the league title in the final regular-season match. 2013 saw Alexa Gray pick up All-American, All-Pacific South Region First Team and All-WCC honors with five additional Cougars receiving regional and conference accolades.

Named West Coast Conference and Pacific Region coach of the year for 2012, Olmstead led the Cougars to their first conference title since 2005 and best season record (28-4, 13-3 WCC) since 1998. Olmstead and the Cougars hosted the first two rounds of the 2012 NCAA tournament before losing in the round of 16 to No. 5 seeded Oregon. (Oregon went on to play for the championship againsts Texas.) All-American Jennifer Hamson raked in awards, including two All-America honors, All-Pacific Region First Team and WCC Player of the Year. Four of Olmstead's starters received All-America awards and All-Pacific Region awards, and five Cougars received postseason conference recognition.

In 2011, Olmstead coached the BYU women's volleyball team to a 21-9 season, its first season with 20 or more wins since 2007. The 2011 season marked BYU's first time playing as a member of the WCC. Though picked to finish sixth in the preseason coaches' poll, Olmstead helped the Cougars to a No. 3 ranking, tied with Saint Mary's, to end 2011. The team narrowly missed a spot in the NCAA Tournament, which BYU last attended in 2007.

Olmstead came to BYU with four years of coaching experience, most recently as an assistant coach for two years at Utah State under former BYU men's volleyball assistant coach Grayson DuBose. While at Utah State, Olmstead served as the program's recruiting coordinator, putting together the second-best recruiting class in the Western Athletic Conference in 2007. He also was responsible for defensive game preparation, including breaking down opponent film and preparing scouting reports. His efforts helped the Aggies rank 25th nationally in blocks per game in 2007.

Prior to his stint at Utah State, Olmstead spent one year as an assistant coach at Cal Poly San Luis Obispo in San Luis Obispo, Calif., in 2005 where he also served as the recruiting coordinator as well as organizing team travel. He helped the Mustangs achieve a 19-6 overall record, improving from 5-24 the year prior to Olmstead's arrival.

Before coaching at Cal Poly, Olmstead spent one year as a volunteer assistant coach for the women's program at Utah Valley State College. He has also coached with IVA High Performance and at various volleyball camps.

Assistant Coach Luka Slabe



Slabe comes to Provo after serving as the head coach of the Slovenia men's national team as well as the head coach of Posojilnica Aich Dob. Additionally, Slabe was the head coach of several other European teams following a professional European playing career: Ach Volley Ljubljana, Team Calcit Kamnik and Uko Kropa.

During his time as the head coach of the Slovenia men's national team, Slabe increased the team's European rankings with successful runs in the European League (2014), European and World Championship Qualification Tournaments

(2014) and the European Championships (2013).

Slabe took on an additional head coaching job in 2014 as coach of Posojilnica Aich Dob – the Austrian professional team. The team competed in what is commonly known as the best professional league in the world – the Deniz Bank Championship League.

Beginning in 2012, Slabe coached Ach Volley Ljubljana, leading his team to two national titles and two MEVZA titles. As head coach, his team achieved a top-12 standing in the Deniz Bank Champions League.

In 2011, Slabe became the head coach of Team Calcit Kamnik. He led the club to an appearance in the finals of the National Division I Championships that year. He also led the team to the round of 16 in the CEV Cup and the quarterfinals of the Challenger Cup Tournament.

Following graduation, Slabe played volleyball professionally in Europe for several years before being named the head coach of Uko Kropa in 2008. He took the team from a Division II league to the Division I premier league after winning the Slovenian Division II Championship in his first year there. Additionally, he coached his team to the quarterfinals of the Division I Championships the following season and the Division I Finals in his third year.

Slabe was a 2003 graduate of Brigham Young, earning a bachelor's degree in athletic training. He competed as a member of BYU's men's volleyball team from 2000-2003. Slabe competed on the 2001 NCAA Championship team as well as the 2003 NCAA Runner-Up team.

Slabe is married to Tina and has a daughter, Trine (9), and a son Ozbej (6).

Assistant Coach Jaylen Reyes



BYU men's volleyball head coach Shawn Olmstead named Jaylen Reyes as an assistant coach in 2015.

Reyes was the starting libero for the men's volleyball squad from 2012-15. During his time with the Cougars, he helped his team to back-to-back Mountain Pacific Sports Federation regular-season and tournament titles in addition to consecutive NCAA tournament appearances in 2013-14.

Reyes finished his career as the all-time rally-scoring era leader in games played (431)

and second all-time in digs with 762. He also holds the fifth- and ninth-place spots for season digs (224 in 2015 and 199 in 2014). Additionally, Reyes sits at second-, third- and fourth-place for digs in an individual single match (18 vs. Stanford on April 7, 2015, 17 vs. USC on April 25, 2015, and 16 vs. Stanford on March 26, 2012).

Following the 2015 season, Reyes was named AVCA All-American Honorable Mention, the first such recognition of his career. He received additional accolades as an MPSF Scholar Athlete during his sophomore campaign.

Statistical Analyst Chelsea Nitta



Chelsea Nitta joined BYU men's volleyball as the technical assistant to start the 2016 season.

Nitta also coordinates statistics and video for the BYU women's volleyball team.

She previously served as a graduate assistant for the women's squad in 2012.

Following graduation, Nitta interned with the USA Women's National team and worked on the staff for a professional team in Vienna, Austria.

From 2007-10 she was a team manager for the women's team.

She hails from Las Vegas, Nev., and graduated from BYU with a bachelor's degree in exercise science in 2010.

Nitta played four years of volleyball at Centennial High School in Las Vegas. She was named team captain and defensive MVP her senior year. The valedictorian on her graduating class, Nitta also lettered in softball and track.

Double Figures												
Stat	Total	High										
Kills	0	0										
Digs	0	0										
Blocks	0	0										
Double-do	oubles											
Date	К	D										

139 203 35 343 .490 9 Career Records Season Highs Kills 8 (vs. UCLA, 4/2) Attempts 16 (vs. UCSB, 4/21) Hitting % (min. 8 att.) .700 (vs. NJIT. 2/13) Service aces 1 (four times) Assists 1 (seven times) Digs 3 (two times) Block assists 9 (two times) Solo blocks 1 (seven times) Total blocks 9 (two times)

Price Jarman • 1

SK E

Career Stats

Year

2014

2015

2016

6-9 • Sophomore • MB • Las Vegas, Nev./Bonanza HS

Ast SA SE RE Dig BS BA BF BHE Pts

> 16 0

4

4 31 2

8 47

0 0 0 0

7

TA Pct

0 0 0 0 N/A

101 144 21 235 .523

38 59 14 108 .417 2

Career Highs Kills 9 (two times) Attempts 16 (vs. UCSB, 4/21/16) Hitting % (min. 8 att.) .700 (vs. NJIT, 2/13/16) Service aces 1 (eight times) Assists 1 (nine times) Digs 3 (three times) Block assists 9 (three times) Block solos 1 (10 times) Total blocks 9 (three times)

0 0

З

10

0 0

1

7

0

1

1

46

126

172 8

0

16

28 7

44

Season Highlights

0.0

89.0

218.0

307.0

- Collected four blocks and six kills on a team-best .625 clip vs. GMU (1/9)
- Added seven kills with a career-high .636 clip and four blocks vs. STAN (1/15)
- Contributed a season-high eight blocks and five kills vs. LBSU (1/22)
- Collected seven blocks and six kills vs. UCSB (2/6)
- Added a season-high tying seven kills on a career-high .700 clip vs. NJIT (2/13)
- Contributed a career-high tying nine blocks and six kills vs. PU (2/12)
- Collected nine blocks and five kills vs. UH (3/2)
- Added seven blocks and five kills vs. PEP (3/18) Contributed eight kills on a .667 clip and five
- blocks vs. UCLA (4/2) Had seven kills and six blocks vs. USC (4/9)
- Collected seven kills and eight blocks vs. UCSB
- (4/21)



0

0

0

Κ D 0

0

Kills

Digs

Date

Blocks

Double-doubles

Carson Heninger • 2

6-5 • Senior • OPP • Magrath, Alberta, Canada • Mount Royal University

Career S	tats														
Year	S	Κ	Е	ΤA	Pct	Ast	SA	SE	RE	Dig	BS	BA	BE	BHE	Pts
2013	0	0	0	0	N/A	0	0	0	0	0	0	0	0	0	0.0
2014	33	74	30	162	.272	2	6	15	0	30	2	31	3	1	97.5
2015	21	48	19	112	.259	2	1	18	0	30	1	15	2	0	57.5
2016	3	1	1	4	.000	0	0	1	0	0	0	0	0	0	1.0
Career	57	123	350	278	.263	4	7	34	0	60	3	46	5	1	156.0

Records

High Season Highs Kills 1 (vs. USC, 4/9) Attempts 3 (vs. USC, 4/9) Hitting % (min. 8 att.) .000 Service aces 0 Assists 0 Dias () Block assists 0 Solo blocks 0 Total blocks 0

Career Highs Kills 17 (two times) Attempts 31 (vs. ÚCI 1/17/14) Hitting % (min. 8 att.) .419 (vs. UCI 1/17/14) Service aces 2 (two times) Assists 1 (three times) Digs 9 (vs. PEP 3/21/15) Block assists 7 (vs. PAC 2/14/14) Block solos 2 (vs. USC 2/1/14) Total blocks 7 (vs. PAC 2/14/14)

Evan Chang • 3 6-0 • Senior • L • San Francisco • The Urban School of San Francisco

Career S	Stats													
Year	SΚ	Е	ΤA	Pct	Ast	SA	SE	RE	Dig	BS	BA	BE	BHE	Pts
2013	16 0	0	0	N/A	5	0	0	2	13	0	0	0	0	0.0
2014	11 1	0	1	1.000	1	0	0	2	9	0	0	0	0	1.0
2015	3 0	0	0	N/A	3	0	0	2	0	0	0	0	0	0.0
2016	23 0	1	1	-1.000	10	0	0	4	24	0	0	0	0	0.0
Career	54 1	1	2	1.000	19	0	0	10	46	0	0	0	0	1.0

Double Figures Stat Total High Kills 0 0 Digs 0 0 0 0 Blocks Double-doubles

D Date Κ

Records

Season Highs Kills 0 Attempts 1 (vs. UCSB, 4/21) Hitting % (min. 8 att.) .000 Service aces 0 Assists 3 (two times) Digs 8 (vs. PEP, 3/19) Block assists 0 Solo blocks 0 Total blocks 0

Career Highs Kills 1 (vs. UoP, 2/14/14) Attempts 1 (two times) Hitting % (min. 8 att.) .000 Service aces 0 Assists 3 (four times) Digs 8 (vs. PEP, 3/19/16) Block assists 0 Block solos 0 Total blocks 0

Season Highlights

Contributed the match-winning kill vs. USC (4/9)

- Contributed seven digs to go with three assists vs. STAN (1/16)
- Added a career-high eight digs and two assists vs. PEP (3/19)
- Collected three assists and four digs vs. USC (4/9)
- Had five kills and an assist vs. UCSB (4/21)



Total

3

0

А

29

Stat

Kills

Dias

Blocks

Assists

Date

Double-doubles

LBSU, 1/22 34

PEP. 3/19 42

UCSB, 4/21 62

Leo	Dur	kin	• 4
-----	-----	-----	-----

6-4 • Sophomore • S • Las Vegas, Nev. • Centennial HS

Career	Stats															
Year	S	Κ	Е	ΤA	Pct	Ast	SA	SE	RE	Dig	BS	ΒA	ΒE	BHE	Pts	
2012	0	0	0	0	N/A	0	0	0	0	0	0	0	0	0	0.0	
2015	4	0	0	1	.000	30	0	3	0	10	0	2	0	0	1.0	
2016	99	13	9	40	.100	104	3 13	41	2	134	2	63	6	7	59.5	
Career	103	13	9	41	.098	107	3 13	44	2	144	2	65	6	7	60.5	

Records

High

0

0

62

D

10

12

12

12

Season Highs
Kills 2 (vs. USC, 4/8)
Attempts 5 (vs. PEP, 3/19)
Hitting % (min. 8 att.) .000
Service aces 3 (vs. UCLA, 4/1)
Assists 62 (vs. UCSB, 4/21)
Digs 12 (two times)
Block assists 7 (vs. STAN, 1/16)
Solo blocks 1 (two times)
Total blocks 7 (vs. STAN, 1/16)

Career Highs Kills 2 (vs. USC, 4/8/16) Attempts 5 (vs. PEP, 3/19/16) Hitting % (min. 8 att.) .000 Service aces 3 (vs. UCLA, 4/1/16) Assists 62 (vs. UCSB, 4/21/16) Digs 12 (two times) Block assists 7 (vs. STAN, 1/16/16) Block solos 1 (two times) Total blocks 7 (vs. STAN, 1/16/16)

Season Highlights

- Added 44 assists and three blocks in first career start vs. LUC (1/8)
- Collected 47 assists and seven blocks to go with seven digs vs. STAN (1/16)
- Contributed a double-double of 34 assists and 10 digs vs. LBSU (1/22)
- Added 20 assists and five blocks vs. PU (2/12)
- Collected 45 assists and four digs vs. CBU (2/19)
- Contributed 37 assists and two aces vs. CSUN (2/26)
- Had 44 assists and four blocks vs. UH (3/2)
- Added a double-double of 42 assists and career-high 12 digs vs. PEP (3/18)
- Collected 60 assists vs. PEP (3/19)

Season Highlights

(1/16)

PU (2/12)

vs. UCSD (2/26)

(2/27)

- Contributed 39 assists, a career-high three aces and six digs vs. UCLA (4/1)
- Had a career-high 62 assists and 12 digs vs. UCSB (4/21)

Contributed three kills and three digs vs. STAN

Collected a season-high two aces vs. CSUN

Added four kills and three blocks vs. LBSU (1/23) Had a season-high seven kiills and three digs vs.

Contributed three kills, three digs and two assists

Added four kills on five attempts vs. USC (4/9)

Named to the All-MPSF Tournament team

Collected an ace vs. GMU (1/9)

Double Figures

Stat Total High Kills Digs Ο 0 Blocks 0 0 Double-doubles

Date Κ D

Kiril Meretev • 5

6-6 • Junior • OH • Saedinenie, Bulgaria • Math HS

Career	Stats														
Year	S	Κ	Е	ΤA	Pct	Ast	SA	SE	RE	Dig	BS	ΒA	ΒE	BHE	Pts
2014	15	24	15	69	.130	1	1	5	7	11	1	13	0	0	32.5
2015	53	88	44	199	.221	6	8	15	16	50	1	16	0	0	105.0
2016	66	24	14	69	.145	6	4	15	4	16	0	6	0	0	31.0
Career	134	136	73	337	.187	13	13	35	27	77	2	35	0	0	168.5

Records

Season Highs **Kills** 7 (vs. PU, 2/12) Attempts 15 (vs. PÚ, 2/12) Hitting % (min. 8 att.) .400 (vs. PU. 2/12) Service aces 2 (vs. CSUN, 2/27) Assists 2 (vs. UCSD, 3/26) Digs 4 (vs. NJIT, 2/13) Block assists 3 (vs. LBSU, 1/23) Solo blocks 0 Total blocks 3 (vs. LBSU, 1/23)

Career Highs **Kills** 13 (vs. UCSB 1/24/15) Attempts 27 (vs. UCSB 1/24/15) Hitting % (min. 8 att.) .615 (vs. UCLA 1/16/15) Service aces 2 (three times) Assists 2 (two times) Digs 7 (vs. Lewis 1/10/15) Block assists 6 (vs. Loyola 1/3/14) Solo blocks 1 (two times) Total blocks 6 (vs. Loyola 1/3/14)

1000		
Double Fi	gures	
Stat	Total	Higl
Kills	0	0
Digs	3	13
Blocks	0	0
Double-d	oubles	
Data	K I	C

Erik Sikes • 8

6-2 • Sophomore • L • Laguna Niguel, Calif. • Santa Margarita Catholic Career Stats S Κ Е TA Pct Ast SA SE RE Dig BS BA BE BHE Pts Year 10 0 2015 0 0 N/A 4 0 0 1 5 0 0 0 0 42 186 0

0 0 33

Career 100 0 Records

2016 90 0 0 0 N/A

Season Highs Kills 0 Attempts 0 Hitting % (min. 8 att.) .000 Service aces 0 Assists 5 (vs. LBSU, 1/23) Digs 13 (vs. LBSU, 1/22) Block assists 0 Solo blocks 0 Total blocks 0

0 0 N/A 46 0 0 34

> Career Highs Kills 0 Attempts 0 Hitting % (min. 8 att.) .000 Service aces 0 Assists 5 (vs. LBSU, 1/23/16) Digs 13 (vs. LBSU, 1/22/16) Block assists 0 Block solos 0 Total blocks 0

Season Highlights

0.0

0.0

0.0

0 0 0

0 0 0

191 0

- Added six digs in his first career start vs. LUC (1/8)
- Contributed eight digs and three assists vs. STAN (1/15)
- Collected a career-high 13 digs vs. LBSU (1/22)
- Added 10 digs and a career-high five assists vs. LBSU (1/23)
- Had nine digs and an assist vs. UCI (1/29)
- Added eight digs vs. NJIT (2/13)
- Contributed nine digs and three assists vs. UCSD (3/25)
- Collected 11 digs and three assists vs. UCLA (4/2)
- Had nine digs and an assist vs. UCSB (4/21)



Double Fig	gures	
Stat	Total	High
Kills	18	24
Digs	1	10
Blocks	0	0
Double-do	oubles	
Date	К	D

Jake Langlois • 10

6-10 • Junior • MB • San Jose, Calif. • Santa Teresa HS

Galeel	olais															
Year	S	Κ	Е	ΤA	Pct	Ast	SA	SE	RE	Dig	BS	BA	ΒE	BHE	Pts	
2014	10	10	9	34	.029	0	1	5	1	5	0	4	1	0	13.0	
2015	77	246	91	625	.248	12	8	42	25	125	2	71	8	0	291.5	
2016	91	279	79	631	.317	15	30	42	28	128	4	80	18	0	353.0	
Career	178	535	179	1290	.276	27	39	89	54	258	6	155	27	0	657.5	

Records

Career Stats

Year S K

2010 0

2013

2014

2015

2016

Matt Underwood • 11

Ε

0

0 10 .300 1 0 4

Career 136 321 108 750 .284 18

0

15 5 3

6 3

ΤA

0

41 101 36 225 .289 6

74 212 69 500 .286 11

6-6 • Senior • OPP • San Diego, Calif. • Rancho Bernardo HS

N/A 0

15 .133 0

Pct Ast SA

0 0

4 13 0

5 36 1 75 2 52 9 0

0 2 0 0 0 0 0 0

9 55

SE RE

0 0

1

2

Career Highs Kills 24 (vs. PEP 3/19/16) Attempts 47 (vs. USC 2/12/15) Hitting % (min. 8 att.) .556 (vs. UCSB 2/6/16) Service aces 4 (two times) Assists 2 (three times) Digs 13 (vs. UCLA 1/17/15) Block assists 8 (vs. USC 2/12/15) Block solos 1 (six times) Total blocks 8 (vs. USC 2/12/15)

Added eight kills, 10 digs and three aces vs.

Season Highlights

- LUC (1/8)
- Collected 11 kills, four digs and two blocks vs. STAN (1/15)
- Contributed 16 kills, six blocks and nine digs vs. LBSU (1/22)
- Added 11 kills on a career-high .556 clip vs. UCSB (2/6)
 - Contributed 12 kills, nine digs and three aces on a .611 clip vs. CBU (2/19)
- Had 10 kills, eight digs and six blocks vs. CSUN (2/27)
- Added 12 kills and seven blocks vs. UH (3/4)
- Collected a career-high 24 kills to go with five digs and four blocks vs. PEP (3/19)
- Contributed 11 kills, nine digs and a career-high four aces vs. UCLA (4/2)
- Had four kills and four aces vs. USC (4/8)
- Added 13 kills and eight digs vs. UCI (4/16)

Season Highlights

Added three kills on three attempts vs. CSUN (2/27)

Double Figures

K D

Date

Records Season Highs Kills 3 (vs. CSUN, 2/27) Attempts 5 (vs. USC, 4/8) Hitting % (min. 8 att.) .000 Service aces 0 Assists 0 Digs 0 Block assists 0 Solo blocks 0 Total blocks 0

Career Highs Kills 18 (two times) Attempts 42 (vs. USC 4/25/15) Hitting % (min. 8 att.) .625 (vs. UCSB 3/28/14) Service aces 2 (two times) Assists 3 (vs. LBSU 2/21/15) Digs 8 (vs. UCSD 1/18/14) Block assists 7 (vs. CBU 2/7/15) Block solos 2 (vs. USC 2/13/15) Total blocks 7 (vs. CBU 2/7/15)

BS BA BE BHE Pts

0 0

80 12 0

0.0

6.0

116.0

245.0

372.0

5.0

0 0

Dig

7 0 6 0 0

47 0 22 3 0

129 2

2

Double Figures												
Stat	Total	High										
Kills	21	25										
Digs	0	0										
Blocks	0	0										
Double-do	ubles											
Date	K	D										

Ben Patch • 13

6-9 • Sophomore • OPP • Provo, Utah • Provo HS

Career Stats															
Year	S	Κ	Е	ΤA	Pct	Ast	SA	SE	RE	Dig	BS	BA	ΒE	BHE	Pts
2013	116	418	149	866	.311	7	18	92	2	126	4	97	10	2	488.5
2016	86	379	101	714	.389	8	15	81	1	98	0	61	11	0	424.5
Career	202	797	250	158	0.346	15	33	173	3	224	4	158	21	2	913.0

Records

Season Highs Kills 32 (vs. UCSB, 4/21) Attempts 50 (vs. UCSB, 4/21) Hitting % (min. 8 att.) .700 (vs. UH, 3/2) Service aces 3 (vs. CBU, 2/20) Assists 1 (eight times) Digs 9 (vs. UCSB, 2/5) Block assists 5 (vs. LBSU, 1/22) Solo blocks 0 Total blocks 5 (vs. LBSU, 1/22) Career Highs Kills 35 (vs. UCI 3/1/13) Attempts 64 (vs. UCI 3/1/13) Hitting % (min. 8 att.) .800 (vs. Lewis 1/12/13) Service aces 3 (vs. CBU, 2/20/16) Assists 1 (15 times) Digs 11 (vs. LBSU 4/27/13) Block assists 6 (four times) Block solos 1 (four times) Total blocks 6 (five times)

- Contributed a team-high 21 kills on a .462 clip vs. LUC (1/8)
- Added 25 kills, five digs and two aces vs. STAN (1/16)
- Went 16-0-24 for a .667 clip vs. UCI (1/29)
- Had a match-high 17 kills and four digs vs. UCI (1/30)
- Contributed a match-high 16 kills and a season-high nine digs vs. UCSB (2/6)
- Added 17 kills and three digs vs. CBU (2/19)
 Had 22 kills on a season-high .700 clip vs. UH
- (3/2) Named MPSE and AVCA Player of the Model
- Named MPSF and AVCA Player of the Week (3/7)
- Contributed a team-high 18 kills vs. PEP (3/18)
- Went 14-0-21 for a .667 clip and five digs vs. UCSD (3/25)
- Added 32 kills vs. UCSB (4/21)
- Named All-MPSF Tournament MVP



Double Figures											
Stat	Total	High									
Kills	0	0									
Digs	0	0									
Blocks	0	0									
Double-d	oubles										
Date	K	D									

 2016
 5
 4
 1
 8
 .375
 0

 Career
 10
 11
 5
 28
 .214
 0

 Records

 Season Highs
 Kills 2 (vs. USC, 4/8)
 1

 Kills 2 (vs. USC, 4/8)
 1
 1
 1

 Attempts 4 (vs. USC, 4/8)
 1
 1
 1

 Hitting % (min. 8 att). 000
 5
 1
 1

 Service aces 0
 4
 1
 1
 1

 Assists 0
 1
 1
 1
 1
 1

 Block assists 0
 1
 1
 1
 1
 1

 Solo blocks 0
 1
 1
 1
 1
 1

Ty Hutchins • 14

K E

Career Stats

S

Total blocks ()

Year

2015 5 7 4

6-5 • Senior • OH • Gilbert, Ariz. • Orange Coast College

TA Pct Ast SA

20 .150 0

SE

0 2 1 6 0 3 0 0

0 1 0 2 0 0 0

0 3

Career Highs Kills 4 (vs. LUC, 1/9/15) Attempts 12 (vs. LUC, 1/9/15) Hitting % (min. 8 att.) .167 (vs. LUC, 1/9/15) Service aces 0 Assists 0 Digs 3 (vs. UCSD, 1/31/15) Block assists 2 (vs. LUC, 1/9/15) Block solos 0 Total blocks 2 (vs. LUC, 1/9/15)

8 0 3

1

RE Dig BS BA BE BHE Pts

0

Season Highlights

- Collected a kill and two digs vs. NJIT (2/13)
- Added two kills vs. USC (4/8)
- Contributed a kill vs. USC (4/9)



18

0

0

Κ

16

0

0

D

Kills

Digs

Date

Blocks

Double-doubles

Brenden Sander • 15

6-4 • Sophomore • OH • Huntington Beach, Calif. • Huntington Beach Union HS Career Stats

Year	S	Κ	Е	ΤA	Pct	Ast	SA	SE	RE	Dig	BS	ΒA	ΒE	BHE	Pts
2015	72	163	64	381	.260	8	14	52	26	62	1	29	0	0	192.5
2016	98	307	80	593	.383	9	28	98	35	105	1	73	2	2	372.5
Career	170	470	144	974	.335	17	42	150	61	167	2	102	2	2	565.0

Records

Season Highs Kills 19 (vs. UCSB, 4/21) Attempts 38 (vs. UCSB, 4/21) Hitting % (min. 8 att.).667 (two times) Service aces 4 (two times) Assists 2 (vs. UCSB, 2/5) Digs 8 (vs. PEP, 3/19) Block assists 7 (vs. UCLA, 4/1) Solo blocks 1 (vs. UCLA, 4/1) Career Highs Kills 19 (vs. UCSB, 4/21/16) Attempts 47 (vs. USC, 4/25/15) Hitting % (min. 8 att.) .667 (two times)

Service aces 4 (two times) Assists 3 (vs. STAN, 3/7/15) Digs 10 (vs. UH, 4/18/15) Block assists 7 (vs. UCLA, 4/1/16) Block solos 1 (two times) Total blocks 7 (vs. UCLA, 4/1/16)

0 4.0 0 12.5

8.5

Season Highlights

- Collected 14 kills, four blocks and three digs vs. STAN (1/16)
- Contributed 14 kills and three digs vs. LBSU (1/22)
- Added a .545 clip, six blocks and 15 kills vs. UCSB (2/6)
- Collected six kills on a career-high .667 clip and five blocks vs. PU (2/12)
- Contibuted 10 kills, three blocks and a career-high four aces vs. CBU (2/19)
- Had 15 kills and four blocks vs. CSUN (2/27)
- Collected 14 kills and a season-high eight digs vs. PEP (3/19)
- Had 16 kills and seven digs vs. UCSD (3/25)
- Added 10 kills and seven blocks vs. UCLA (4/1)
 Contributed a career-high 19 kills vs. UCSB (4/21)
- Named to the All-MPSF Tournament team



3

0

0

K D

Total High

14

0

0

Double Figures

Double-doubles

Stat

Kills

Dias

Date

Blocks

Tim Dobbert • 16

6-10 • Sophomore • OPP • Aichelberg, Germany • Claude Dornier Schule Career Stats Year S K E TA Pct Ast SA SE RE Dig BS BA BE BHE Pt

Year	S	ĸ	E	IA	PCt	Ast	SA	SE	КE	Dig	BS	BА	BE	BHF	Pts
2014	47	115	41	266	.278	3	9	36	1	51	2	42	2	0	147.0
2015	20	53	16	132	.280	3	7	16	0	31	0	15	1	0	67.5
2016	78	66	24	149	.282	2	6	15	0	29	1	39	0	0	92.5
Career	145	234	81	547	.280	8	22	67	1	111	3	96	3	0	307.0

Records

	Season Highs
ı	Kills 14 (vs. PU, 2/12)
	Attempts 28 (vs. GMU, 1/9)
	Hitting % (min. 8 att.) .750 (vs.
	CSUN, 2/26)
	Service aces 1 (six times)
	Assists 1 (two times)
	Digs 8 (two times)
	Block assists 9 (vs. NJIT, 2/13)
	Solo blocks 1 (vs. NJIT, 2/13)
	Total blocks 9 (vs. NJIT, 2/13)

Career Highs Kills 15 (vs. CSUN, 3/8/14) Attempts 32 (vs. Lewis, 1/10/15) Hitting % (min. 8 att.) .750 (vs. CSUN, 2/26/16) Service aces 3 (two times) Assists 2 (vs. UCLA, 1/16/15) Digs 10 (two times) Block assists 9 (vs. NJIT, 2/13/16) Block solos 1 (two times) Total blocks 9 (vs. NJIT, 2/13/16)

- Collected 13 kills, eight digs and eight blocks vs. GMU (1/9)
- Contributed a season-high 14 kills and .500 clip vs. PU (2/12)
- Added 12 kills, seven digs and a career-high nine blocks vs. NJIT (2/13)
- Had six kills and a career-high .750 hitting percentage vs. CSUN (2/26)
- Collected eight digs and six blocks vs. CSUN (2/27)
- Contributed five kills on seven attempts for a .571 clip vs. UCSD (3/26)



	1	
Double Fig	gures	
Stat	Total	High
Kills	0	0
Digs	0	0
Blocks	0	0
Double-do	oubles	
Date	K [)

Records Season Highs Kills 1 (two times) Attempts 3 (vs. CSUN, 2/26) Hitting % (min. 8 att.) .000 Service aces 1 (vs. CSUN, 2/26) Assists 0 Digs 1 (two times) Block assists 2 (two times) Solo blocks 0 Total blocks 2 (two times)

Joe Grosh • 17

29 34

10 2

Career 123 131 36

84 95

Career Stats

Year S Κ E

2013 0 0 0

2014

2015

2016

274 .347 9 13 28 Career Highs Kills 12 (vs. CBU 2/6/15) Attempts 15 (two times) Hitting % (min. 8 att.) .800 (vs. CBU 2/6/15) Service aces 2 (vs. UCSD 3/15/14) Assists 1 (six times) Digs 4 (vs. STAN 3/7/15) Block assists 10 (vs. Lewis 1/10/15) Block solos 3 (vs. STAN 3/7/15) Total blocks 10 (vs. Lewis 1/10/15)

9

44

1

9



0

Ō

0

0

A D

0

0

0

0

Kills

Digs

Date

Blocks

Assists

Double-doubles

Robbie Sutton • 18

Season Highs Kills 1 (vs. UCSD, 3/26)

Assists 8 (three times)

Digs 2 (five times)

Solo blocks 0

6-6 • Senior • S • San Diego, Calif. • Rancho Bernardo HS

6-7 • Junior • MB • Danville, Calif. • San Ramon Valley HS

0

10 66

25

1 5

TA Pct Ast SA

N/A 0

364 2

.200 0

203 .345 7

SE RE Dig

10

1

1

0 0 0 0 0 0 0

4

8 17 0 33 8 84 4

1 1 0 2 0 6

Career	Stats														
Year	S	Κ	Е	ΤA	Pct	Ast	SA	SE	RE	Dig	BS	ΒA	BE	BHE	Pts
2013	0	0	0	0	N/A	0	0	0	0	0	0	0	0	0	0.0
2014	33	9	5	26	.154	260	2	6	0	33	1	15	3	0	19.5
2015	67	18	13	52	.096	610	5	11	2	122	4	40	6	5	47.0
2016	59	1	0	1	1.000	66 (5	5	1	17	0	4	0	0	8.0
Career	159	28	18	79	.127	936	12	22	3	172	5	59	9	5	74.5
Records															

Career Highs Kills 3 (two times) Attempts 7 (vs. ÚSC 2/13/15) Attempts 1 (vs. UCSD, 3/26) Hitting % (min. 8 att.) .000 Service aces 2 (vs. CSUN 4/10/15) Assists 52 (two times) Digs 13 (vs. USC 2/13/15) Hitting % (min. 8 att.) .000 Service aces 1 (four times) Block assists 2 (vs. PU, 2/12) Block assists 6 (vs. UH 4/17/15) Block solos 1 (four times) Total blocks 6 (vs. UH 4/17/15) Total blocks 2 (vs. PU, 2/12)

Season Highlights

BHE Pts

0

0

0

1

0.0

6.0

50.5

153.0

209.5

.

BS BA BE

23

1 1

0

113 5

- Added two blocks vs. GMU (1/9)
- Contributed a block vs. LBSU (1/22)
- Collected a kill, a dig and a block vs. NJIT (2/13) •
- Had a kill, an ace and two blocks vs. CSUN (2/26)

Season Highlights

- Collected four assists and two digs vs. STAN (1/16)
- Added five assists vs. LBSU (1/23)
- Contributed an ace, dig and assist vs. UCSB (2/6)
- Had six assists, two blocks and a dig vs. PU (2/12)
- Tied a season-high eight assists vs. CSUN (2/27) Collected eight assists, a block and a kill vs.
- UCSD (3/26) Added four assists, an ace and two digs vs. UCLA (4/2)
- Contributed six assists, two digs and a block vs. USC (4/9)

Dias ()

Block assists 0

Solo blocks 0

Total blocks 0

Tanner Skabelund • 20

6-11 •	6-11 • Freshman • OH • Stevenson Ranch, Calif. • West Ranch HS														
Career Stats															
Year	S	Κ	Е	TA	Pct	Ast	SA	SE	RE	Dig	BS	ΒA	ΒE	BHE	Pts
2016	0	0	0	0	N/A	0	0	0	0	0	0	0	0	0	0.0
Career	0	0	0	0	N/A	0	0	0	0	0	0	0	0	0	0.0
Reco	Records														
Season Highs Career Highs Kills 0 Kills 0															

7	1	-
Double Fig	gures	
Stat	Total	High
Kills	0	0
Digs	0	0
Blocks	0	0
Double-do	oubles	
Date	K I)

Kills 0 Attempts 0 Attempts 0 Hitting % (min. 8 att.) .000 Service aces 0 Assists 0

Hitting % (min. 8 att.) .000 Service aces 0 Assists 0 Dias () Block assists 0 Solo blocks 0 Total blocks 0



Total

0

0

0

Κ

High

0

0

0

D

Stat

Kills

Dias

Date

Stat

Kills

Digs

Date

Stat

Kills

Digs

Date

Blocks

Double-doubles

Blocks

Double-doubles

Blocks

Double-doubles

Career 2 **Records**

Career Stats

Year S K F

2015 0 0

2016 2 0 1 1

Season Highs Kills 0 Attempts 1 (vs. NJIT, 2/13) Hitting % (min. 8 att.) .000 Service aces 0 Assists 0 Digs 0 Block assists 0 Block assists 0 Block solos 0 Total blocks 0

0

Christian Rupert • 21

0 0

1

1

6-7 • Freshman • MB • Chalfont, Pa. • Central Bucks HS West

TA Pct Ast SA SE

N/A 0 0

0 0 0 0 0 0 0 0

-1.000 0 0

-1.000 0

Career Highs Kills 0 Attempts 1 (vs. NJIT, 2/13/16) Hitting % (min. 8 att.) .000 Service aces 0 Assists 0 Digs 0 Block assists 0 Block assists 0 Block solos 0 Total blocks 0

0 0

0

0 0 0 0 0 0 0

RE Dig BS BA BE BHE Pts

0 0

0.0

0.0

0.0

0 0

Season Highlights

Collected an attempt while playing in his first career match vs. NJIT (2/13)

Double Figures

Total

0

0

1

K D

Michael Hatch • 23

6-8 • Senior • MB • Agoura Hills, Calif. • Agoura HS

Career	Stats														
Year	S	Κ	Е	ΤA	Pct	Ast	SA	SE	RE	Dig	BS	BA	ΒE	BHE	Pts
2013	63	55	12	114	.377	2	5	12	0	27	1	87	9	0	104.5
2014	96	109	15	228	.412	7	7	29	1	34	6	132	6	1	188.0
2015	96	109	19	211	.427	9	5	18	1	57	6	119	7	0	179.5
2016	100	73	9	155	.413	9	7	20	0	47	4	136	11	0	152.0
Career	355	346	55	708	.411	27	24	79	2	165	17	474	33	1	624.0

Records

High

0

0

12

Season Highs Kills 5 (vs. PEP, 3/18) Attempts 10 (vs. UCSD, 3/26) Hitting % (min. 8 att.). 625 (vs. PEP, 3/18) Service aces 2 (vs. UCSD, 3/26) Assists 2 (two times) Digs 7 (vs. UCSB, 4/21) Block assists 11 (vs. UCLA, 4/1) Solo blocks 1 (tour times) Total blocks 12 (vs. UCLA, 4/1) Career Highs Kills 9 (vs. PEP 3/20/15) Attempts 17 (vs. PEP 3/20/15) Hitting % (min. 8 att.) .750 (vs. CSUN 3/8/14) Service aces 2 (two times) Assists 3 (vs. PAC 2/14/14) Digs 7 (vs. UCSB, 4/21/16) Block asolss 13 (vs. UCSB 4/24/14) Block solos 2 (two times) Total blocks 13 (vs. UCSB 4/24/14)

Season Highlights

- Added nine blocks and three kills vs. GMU (1/9)
 Contributed seven blocks, two digs and three kills vs. STAN (1/16)
- Collected two kills, two assists, three blocks and an ace vs. UCI (1/30)
- Added nine blocks, five digs and two kills vs. NJIT (2/13)
- Contributed four kills, four blocks and three digs vs. CBU (2/20)
- Collected three kills and eight blocks vs. CSUN (2/27)
- Had eight blocks and four kills vs. PEP (3/19)
- Contributed a season-high 12 blocks vs. UCLA (4/1)
- Had four blocks and a career-high seven digs vs. UCSB (4/21)

Andrew Lincoln • 24

6-7 ● F	reshn	nan •	S • P	hoen	ix, Ariz	. • B	rophy	/ Colle	ege F	Prepo	rator	у			
Career	Stats														
Year	S	Κ	Е	ΤA	Pct	Ast	SA	SE	RE	Dig	BS	ΒA	ΒE	BHE	Pts
2016	0	0	0	0	N/A	0	0	0	0	0	0	0	0	0	0.0
Career	0	0	0	0	N/A	0	0	0	0	0	0	0	0	0	0.0
Reco	rds														



Total

D

0

0

0

Κ

100	Season Highs
	Kills 0
	Attempts 0
High	Hitting % (min. 8 att.) .000
0	Service aces 0
0	Assists 0
0	Digs 0
	Block assists 0
	Solo blocks 0
	Total blocks 0

Career Highs Kills 0 Attempts 0 Hitting % (min. 8 att.) .000 Service aces 0 Assists 0 Digs 0 Block assists 0 Solo blocks 0

Total blocks 0

BYU VOLLEYBALL BYU INDIVIDUAL MATCH/SEASON RECORDS Futi Tavana vs. #10 UCSB Individual Single Match (Rally Scoring) 15 03/27/10 14 Futi Tavana vs. #11 Hawaii 03/16/12 Service Aces Kills 13 Michael Hatch vs. #5 UC Santa Barbara 04/24/14 Name Year Nο Name Date No. 13 Futi Tavana vs. #5 LBS 03/21/09 Taylor Sander 2014 Ben Patch vs. #1 UC Irvine 03/01/13 55 35 13 Scott Bunker vs. #1 Hawaii 04/14/01 51 Rafael Paal 2003 33 Mike Wall vs. #4 Stanford 04/20/02 Otavio Souza vs. USCB 01/08/11 Taylor Sander 32 Ben Patch vs. #6 UC Santa Barbara 04/21/16 12 51 2014 Yosleyder Cala vs. #1 UC Irvine 12 Russell Holmes vs. #5 CSUN 01/13/06 44 Taylor Sander 2012 32 03/10/06 31 Mike Wall vs. #1 UCLA 02/23/02 11 Scott Bunker vs. #10 Penn State 05/03/01 42 Taylor Sander 2013 Scott Bunker vs. #5 Stanford 04/03/01 Taylor Sander 2011 Ivan Perez vs. #9 Stanford 02/23/08 11 41 30 Scott Bunker vs. #7 UC Irvine 04/21/01 39 Rafael Paal 2002 30 Mike Wall vs. #10 Lewis 01/27/01 11 11 Russell Holmes vs. #6 UC Irvine 02/16/08 38 Victor Batista 2005 30 Jonathan Alleman vs. #12 Stanford 01/17/03 11 Futi Tavana vs. #5 LBS 03/20/09 35 Casey Patterson 2005 30 Mike Wall vs. #15 Pacific 01/19/02 11 Russ Lavaia vs. #12 UCSB 02/24/12 33 Carlos Moreno 2003 33 Taylor Evans 2005 Kills in 3 Games Assists No Name Date Name Date Total Blocks 24 Ivan Perez vs. #9 Stanford 02/23/08 No 04/20/02 23 Victor Batista vs. #10 UCSB 01/21/05 84 Carlos Moreno vs. #6 Stanford No. Name Year 79 Carlos Moreno vs. #1 Pepperdine Scott Bunker 22 Ben Patch vs. #7 Hawaii 03/02/16 04/26/03 178 2000 Carlos Moreno vs. #5 Pepperdine 77 03/13/04 172 Russell Holmes 2008 22 Ivan Perez vs. #7 Long Beach State 03/25/05 76 Carlos Moreno vs. #10 CSUN 04/19/03 169 Futi Tavana 2009 21 Joe Hillman vs. #5 CSUN 01/16/04 75 Hector Lebron vs. #1 Hawaii 04/14/01 168 Russ Lavaia 2012 six players/instances with 20 74 Carlos Moreno vs. #1 UCLA 02/23/02 Russell Lavaja 2010 165 155 Michael Burke 2003 Kills in 4 Games 155 Russell Holmes 2006 Digs No Name Date Name Date 147 Chris Gorny 2002 Ivan Perez vs #9 Stanford No. 02/23/08 30 Joel Silva vs. #13 Hawaii 04/03/08 21 145 Futi Tavana 2012 Taylor Sander vs. #3 Stanford 04/26/12 Robb Stowell vs. #8 Long Beach State 18 Jaylen Reyes vs. Stanford 03/07/15 144 Futi Tavana 2011 26 04/02/10 Jaylen Reyes vs. #8 USC Ivan Perez vs. #4 Long Beach State 17 04/25/15 26 03/21/08 Jaylen Reyes vs. #3 Stanford 04/26/12 Solos 26 Joe Hillman vs. #5 Pepperdine 03/13/04 16 Block Robb Stowell vs. #11 Hawaii 03/16/12 24 Jake Langlois vs. #8 Pepperdine 03/19/16 16 No. Name Year Russell Holmes 24 Taylor Sander vs. #3 Long Beach State 03/07/14 16 Ivan Perez vs. #9 Stanford 02/22/08 28 2007 24 Taylor Sander vs. #1 Long Beach State 01/11/14 16 Andrew Stewart vs. #5 Pepperdine 04/26/08 20 Scott Bunker 2001 16 Fernando Pessoa vs. #1 UCLA 02/23/02 20 Michael Burke 2005 24 Joaquin Acosta vs. #15 Pacific 01/18/02 24 Fernando Pessoa vs. #5 Pepperdine 03/13/04 16 Brian Rowley vs. #13 USC 02/11/06 19 Rob Neilson 2005 24 Ivan Perez vs. #11 Pacific 11 players/instances with 15 17 Futi Tavana 2010 03/12/05 16 Futi Tavana 2009 16 Futi Tavana 2011 Total Attempts No. Name Date Ben Patch vs. #1 UC Irvine 03/01/13 Individual Single Season (Rally Scoring) Block Assists 64 58 Taylor Sander vs. #7 UC Irvine 01/17/14 Kills No Name Year 2012 58 Taylor Sander vs. #11 Hawaii 03/16/12 No. Name Year Russ Lavaia 157 Russell Holmes 2008 58 Ivan Perez vs. #6 UC Irvine 02/15/08 Mike Wall 534 2002 2009 153 Futi Tavana 57 Mike Wall vs. #1 UCLA 02/23/02 Taylor Sander 506 2014 148 Russell Lavaja 2010 56 Taylor Sander vs. #3 Stanford 05/01/14 Fernando Pessoa 2004 492 144 Futi Tavana 2011 54 Mike Wall vs. #2 Pepperdine 03/03/01 Andrew Stewart 2010 463 143 Michael Burke 2003 54 Yosleyder Cala vs. #1 UC Irvine 03/10/06 461 Taylor Sander 2013 143 Russell Holmes 2006 Taylor Sander vs. #9 Long Beach State 53 03/24/12 458 Ivan Perez 2008 142 Scott Bunker 2001 51 Robb Stowell vs. UC San Diego 02/11/12 440 Jonathan Alleman 2003 435 Taylor Sander 2012 Assists Total Attempts in 3 Games 427 Joaquin Acosta 2002 No Name Year Name Date No. 418 **Ben Patch** 2013 1,689 Carlos Moreno 2004 Ivan Perez vs. #7 LBS 03/25/05 41 418 Jonathan Alleman 2004 1,567 Carlos Moreno 2003 40 Yosleyder Cala vs. #1 Pepperdine 02/04/06 Joe Hillman 418 2004 1.457 Rob Neilson 2005 38 Ivan Perez vs. #9 Stanford 02/23/08 37 Mike Wall vs. #1 UCLA 02/23/02 1,372 Carlos Moreno 2002 Kills Per Game 37 Joe Hillman vs. #5 CSUN 01/16/04 1 245 Rob Neilson 2006 Year Name No. 1.235 Hector Lebron 2001 4.90 Mike Wall 2002 Total Attempts in 4 Games Taylor Sander 2012 1.203 Reed Chilton 2010 4 89 No. Name Date 4.60 Taylor Sander 2014 Taylor Sander vs. #3 Long Beach State 03/07/14 Digs 55 4.41 Ben Patch 2016 Name 55 Taylor Sander vs. #3 Stanford 04/26/12 No Year 4.41 Mike Wall 2001 Joel Silva 249 2009 Mike Wall vs. #15 Pacific 01/19/02 54 4.32 Ivan Perez 2008 249 Joel Silva 2008 4.08 Robb Stowell 2011 2008 236 Ivan Perez Hitting Percentage (K-E-TA) *minimum 12 kills 4.03 Joaquin Acosta 2002 Shawn Olmstead 2004 Name Date 4 03 . Fernando Pessoa 2004 230 Jaylen Reyes 2015 224 .923 (12-0-13) Michael Burke vs. USC 04/15/04 223 Andrew Stewart 2010 Jonathan Alleman vs. G. Mason .857 (18-0-21) 03/27/04 Total Attempts 223 Joel Silva 2010 Yoslevder Cala vs. Stanford .857 (12-0-14) 03/03/06 Name Year No. 206 Brian Rowley 2005 .800 (12-0-15) Joe Grosh vs. Cal Baptist 02/06/15 1,021 Taylor Sander 2014 Ben Patch vs. #13 Lewis 199 Jaylen Reyes 2014 .800 (12-0-15) 01/12/13 1.020 Mike Wall 2002 186 Erik Sikes 2016 .765 (14-1-17) Joaquin Acosta vs. Concordia 03/08/02 976 Andrew Stewart 2010 185 Rafael Paal 2002 .765 (13-0-17) Taylor Evans vs. UC San Diego 02/16/06 965 Taylor Sander 2014 Rafael Paal Taylor Sander vs. #5 Pepperdine 184 2003 .762 (17-1-21) 03/28/13 947 Tavlor Sander 2013 Taylor Sander vs. #12 CSUN .750 (16-1-20) 03/29/12 901 Ivan Perez 2008 .750 (18-0-24) Luka Slabe vs. #9 Lewis 03/09/02 Sets Played 879 Robb Stowell 2012 Year .750 (16-1-20) Taylor Sander vs. #12 Cal Baptist 03/08/13 No. Name Fernando Pessoa 2004 878 Jonathan Alleman 2004 866 Ben Patch 2013 125 125 Shawn Olmstead 2004 Service Aces Andrew Stewart 854 2009 No. Date 835 Robb Stowell 122 Fernando Pessoa 2004 Name 2010

Hitting Percentage (K-E-TA)

.524 (163-22-269)

.523 (144-21-235)

.506 (196-32-324)

.450 (272-52-474)

.458 (251-53-432)

.458 (302-57-535)

.456 (250-53-436)

%

Name

Matt Olsen

Price Jarman

Michael Burke

Michael Burke

Victor Batista

Michael Burke

Russell Holmes

121

118

118

118

118

117

Year

2001

2016

2004

2005

2004

2003

2006

Carlos Moreno

Russ Lavaia

Josue Rivera

Joe Hillman

Andrew Stewart

Taylor Sander

2004

2012

2012

2004

2010

2013

9 Taylor Sander vs. UC San Diego 01/18/14 8 Kevin Sagers vs. Loyola Marymount 02/11/11 Taylor Evans vs. USC 03/04/05 Taylor Sander vs. #3 UCLA 6 04/06/12 6 Yosleyder Cala vs. #2 Hawaii 04/15/06 Rafael Paal vs. Lewis 05/03/03 5 20 players/instances with 4 Total Blocks

No.	Name	Date
15	Futi Tavana vs. #6 Long Beach State	04/21/12

EVU VOLLEVALL EVU NUM/ULL AL CATER/TEXT MARC & SECON IECONORS Instruit Care Part Second & Fails Society 1.5 Full sever 2000 600 8.4 An 10.200 Inter Second & Fails Society 1.5 Full sever 2000 600 8.4 An 10.200 Inter Second & Fails Society 1.5 Full sever 2000 1000 Gar et al.200 600 8.4 Marce 1 Have And 2000 600 8.4 600 8.4 600 600 8.4 600 600 8.4 600 600 8.4	BVIL	/OLLEYBALL						ТЕАМ МАТСН	8. SEASON	
Het North Neurol			ooring)	1 1 55						
Inc. Name Name Name Display Display <thdisplay< td="" th<=""><td></td><td>al Career Records (Rally S</td><td>coring)</td><td></td><td></td><td></td><td></td><td></td><td></td><td>P</td></thdisplay<>		al Career Records (Rally S	coring)							P
Trans. Trans. Trans. Disk. Darage Darage Disk. Darage Disk. Disk. <thdisk.< th=""> Disk. Disk.</thdisk.<>		Name	Voars Plavod			,		v3. #111avvaii		Api 14, 2001
1.527 Prioriz								Game		Date
Construction New Name Name Name Name Name Name Name Name										
1.638 Juncamin Account Account International Mathematic Account Internatinternational Mathematinternational Mathematic Accoun					Name					
1.2.13 Address 2.2.00 Address 2.2.00 Address Mark 1.2.000 No. Name Na									Э	
Non-structure Number of the Section Space Number of the Section Space Number of the Section Space Number of the Section Number of th									1e	
No. Name Years Flags J. 188 Open Nutleember Sole - State Sole - Gene LAME Mart A (27) 3.64 Mare State Dig- Hain C (27)	1,010	JUII AII AII AII AII AII AII AII AII AII	2001-04				02(10)	tor no r opporan		11101 2001
Line Main Tage 2 Line Mare Cognition State Mare IS 2012	Kills Per	Game		2,790			Digs			
Lab Example frame 2011 Example frame Bit Gal Example frame April 1 Score Size Aborthing frame Score Bit Gal et al Score April 1 Score April 1 Score April 1		Name								
3.95 Ber Point Bits Market Name Bits Name Bits Name Bits Name Bits Name And 1.0.000 0.00 Bacht Sonort 0.00 Bacht Sonort 0.00 Bacht Sonort 0.00 Bacht Sonort 0.00 0.00 Bacht Sonort 0.00 0.00 Bacht Sonort 0.00 0.00 Bacht Sonort 0.00				1,921	Brian Congelliere	2005-08				
Stage Decomine Control Nume Water Water Brugerd Off SG at at Stagerdmin April 10, 2000 20.33 Interlines 20000 40 Control April 10, 2000 April 10, 2000<				Dias						
Size Non-Perce South / South					Name	Years Played				
3.3.5 Musail Horina 200.00 62 601 Protein P				925	Joel Silva			vs. #5 Pepperdir	ne	
Name Control Control Second Second<	3.70	Robb Stowell	2007-12							
Dial Alerrands 0.16 Pode Slowell 2007 Pode Slowell Pode Sl	3.35	Russell Holmes	2005-08							
No Name Year Project Sold Sold Sold Sold Sold Act 2, 200	Tatal 644									
3.343 Thiple Standar Table Standar 2001-04 D2 (DS) of the CL cong Stand State Jun 30, 2001 2.866 Main Pieze 2001-14 Came Piezel 196-0 of the CL cong Stand State Jun 17, 2011 2.868 Main Pieze 2000-16 Came Piezel 2001-16 Name Jun 17, 2011 2.868 Jung Piezel 2000-16 All Piezel Long Piezel 2000-16 Name Value Piezel Name Name Value Piezel Name Name Name Name			Voars Played							
jdag Private Stocked Private Stocked <td></td> <td></td> <td></td> <td></td> <td></td> <td></td> <td></td> <td></td> <td>h State</td> <td></td>									h State	
2.88 Mon Pierz 200:00 Man Pierz 51 (80) Mar Pierz Mar Pierz Mar Pierz Na. Vac 2.102 Jassain Faccia 2000:10 AS Mayine Preva 2000:10 Na. Na.<							51 (4G)	at #3 UCLA		Apr 8, 2004
2.162 Joansen Accessen Years Played Test Played Plant Played Plant Played Pl	2,888		2005-08				51 (5G)	at #7 UC Irvine		Jan 17, 2014
1.002 Ormitran Alamman 2017-01 41.1 Junge Regist 2012-15 His No No No 418 Russel Longa 2000-01 1.00 Voto 1.00 Voto 1.00 Voto 1.00 Voto 2000-01 1.00 Voto 2000-01 1.00 Voto 2000-01 1.00 Voto 2000-01 1.00 2000-01 1.00 2000-01 1.00 2000-01 1.00 2000-01 1.00 2000-01 1.00 2000-01 1.00 2000-01 1.00 2000-01 1.00 2000-01 1.00 2000-01 1.00 2000-01 1.00 2000-01 1.00 2000-01 1.00 2000-01 1.00 2000-01 1.00 2000-01 1.00 2000-01 1.00 2.00 1.00 2.00 1.00 2.00 1.00 2.00 1.00 2.00 1.00 2.00 1.00 2.00 1.00 2.00 1.00 2.00 1.00 2.00 1.00 2.00 <						Vooro Dieveel	Team Sing	le Season (De)	Assists	
1,265 abstitution functional 1,266 2000 100 1,268 2000 100 1,270 2000 56 Name Yess Inframe 2000 120 1,807 2000 1,709 2000 480 Pussel Inframe 2000-100 1,709 2000 1,709 2000 480 Pussel Inframe 2000-100 1,709 2000 1,709 2000 480 Pussel Inframe 2000-100 1,709 2000 1,70		•						no ocasori (no)		Year
Hinting Percentage H.1.4 Russell Holmes 2005-06 2.0.8 2004 H.1.4 Russell Holmes 2002-01 1.7.8 2002-01 4.84 Russell Holmes 2011-96 1.7.8 2002 1.6.86 2003 4.90 Price Journam 2011-97 1.7.98 2003 1.6.98 2003 4.90 Price Journam 2015-97 1.7.98 2003 1.6.98 2003 4.90 Michael Hatch 2015-97 1.9.97 Prior Mode 1.9.97 2003 1.9.97 2003 1.9.97 2003 1.9.97 2003 1.9.97 2003 1.9.97 2003 1.9.97 2003 1.9.97 2003 1.9.97 2003 1.9.97 2003 1.9.97 2.9.97 1.9.97 2.9.97	1,902	Jonaman Alleman	2001-04				No.		1,936	2004
9. Name Years Bobs Stowell 2007-17 1.897 2002 1.692 2002 4300 Price Jarman 2014-present 440 Tork Stander 2001-18 1.897 2002 1.68 2005 440 Mail Surve hn 2014 present 440 Fait Baran 2001-16 1.897 2002 1.681 2008 470 Mail Surve hn 2013 present 2011-14 77.6 2008 1.841 2008 1.841 2002 1.644 2008 330 Main Surve ham 2011-14 Torke Surve ham 2011 1.841 2012 1.841 2002 1.842 2002 1.842 2002 1.842 2002 1.842 2002 1.842 2002 1.842 2002 1.842 2002 1.842 2002 1.842 2002 1.842 2002 1.842 2002 1.842 2002 1.842 2002 1.842 2002 1.842 2002 1.842 2002 1.842	Hittina Pe	ercentage								
data Plausel Holmes 200-00 Hold Prior 2014 protein <	%	Name		412	Robb Stowell	2007-12				
ABO Price Jarman 2014 present 41.4 Unit Bolin 20.00 hight 1.7.86 20.00 hight 1.8.81 20.01 hight 1.8.81 </td <td></td> <td></td> <td>2005-08</td> <td></td> <td>3</td> <td></td> <td></td> <td></td> <td>1,646</td> <td>2005</td>			2005-08		3				1,646	2005
i.edo Michael Hatch 2013 apresent 207 Furnando Passoa 2001 op 1000 1000 1000 1000 378 Victor Fastes 2000, opi 354 Johnshell Hatch 2001 opi 384 2001 opi 386 2001 opi 386 2001 opi 386 2003 opi 1.68 2001 opi 1.68 2001 opi 1.68 2001 opi 1.68 2001 opi 1.68 <t< td=""><td></td><td></td><td></td><td></td><td></td><td></td><td>1,765</td><td>2009</td><td></td><td></td></t<>							1,765	2009		
choi Full Terrorit Topol Autom 2013-present 1.844 2008 3.361 Trayler Sander 2011-41 No. No. <td></td> <td></td> <td></td> <td></td> <td></td> <td></td> <td>1,752</td> <td>2005</td> <td></td> <td></td>							1,752	2005		
3/9 Victor Bandar 2001-06 244 Jonathan 2001-04 Name Market 336 Juonstron Aleman 2011-44 Team Single Match (Rally Scoring) 38.8 2010 Name Name </td <td></td> <td></td> <td></td> <td></td> <td></td> <td></td> <td>Total Attempts</td> <td>3</td> <td></td> <td></td>							Total Attempts	3		
Biologian Alaman 201-30 Team Single Match (Paily Scoring) 38:89 2003 No. No. No. No. 339 Mie Wal 1999-02 Gario Data 39.00 1.178 2009 Serice Acas 90 at #1 UCA Feb 23.2002 1.074 2003 Serice Acas 91 or. 4.4 Strinford Apr 22.2002 Hitting Pleomitage 964 2003 122 Indyor Sandur 2011-14 7 at #1 Reparation Apr 28.2003 964 2003 132 Taylor Sandur 2004-00 Tot at #1 Reparation Apr 28.2003 964 2004 300 2001 300 2001 300 2001 300 2001 300 2001 300 2001 300 2001 300 2001 300 2001 300 2001 300 2001 300 2001 300 2001 300 2001 300 2001 300 2001 300 2001 300 2001 3										
Sam Sam <td>.350</td> <td>Taylor Sander</td> <td>2011-14</td> <td></td> <td></td> <td></td> <td></td> <td></td> <td></td> <td></td>	.350	Taylor Sander	2011-14							
Jobs Bain Fatton July 1-present Kills July 1-present July 1-present <thjuly 1-present<="" th=""> <t< td=""><td></td><td></td><td></td><td>Team Si</td><td>ngle Match (Rally Scoring)</td><td></td><td></td><td></td><td></td><td></td></t<></thjuly>				Team Si	ngle Match (Rally Scoring)					
No. No. Game Date April 1.088 2008 Sovico Acce 91 vs. I4 Statistical April 2003 1.084 2003 No. Name Yeans Payed 20 s.113 1.024 1.044 2013 No. Name 2005-06 97 at It Departmente April 2003 370 2001 395 2002 80 Victor Batista 2004-06 77 at It Statistical 300 2004 536 2016 300 2004 300 2004 300 2004 300 2004 300 2004 340 2007 No. No. Soviet Note 300 2004 340 2004 340 2004 340 2004 340 2004 340 2004 340 2004 340 2004 340 2004 340 2004 340 2004 340 2004 340 2004 340 2004 340 2004					0 () 0,					
Service Acces B8 at #1 UCLA Feb2 3.02 Teach Lot 1 2015 182 Taylor Sander 2011-14 B7 at #1 Pepperdine Apr 28, 2003 % <	.339	Mike Wall	1999-02							
No. Nume Years Played ard Standard Jan 12, 2002 Hetting Percentage 984 2003 121 Taylor Scholer 2005-06 57 Apr 26, 2003 370 2001 666 2014 91 Man Perze 2005-06 57 667 600 2005 660 2014 80 Retal Plad 2004-06 No. Game 0ad 333 2006 906 2005 80 Victor Baitsta 2004-06 No. Game Datal Attempts 343 2007 116 1176 (60) at #1 UCLa Feld 32, 2002 200 116	Service A	Ces		-			3,546	2002		
112 Taylor Sandar 2011 1-14 67 at #1 Papperdine Apr 26, 2001 56 50 2002 56 2001 G6 G7 G7 G6 2001 G7 G7 <thg7< th=""> <thg7< th=""> G7</thg7<></thg7<>			Years Played				Litting Porcor	tago		
91 Name 2005-80 No. Game January 363 2016 936 2015 80 Victor Battsa 2004-06 No. Game Date 361 2004 908 2015 80 Victor Battsa 2004-04 185 (5G) at #1 UCLA Feb 23,002 340 2007 2016 340 2007 2016 340 2007 2016 340 2007 2016 340 2007 2016 340 2007 2017 2017 179 (5G) at #1 UCLA Feb 2,002 340 2005 2017 2017 2017 2016 2016 2016 2017 2017 2017 2016 2017 <td></td>										
no. Victor Faithell 2004-06 No. Game Data 301 2004 906 2013 63 Robb Stovel 2007-04 186 (60) at #2 Long Baach State Jan 00, 2004 34.0 2003 34.0 2003 34.0 2003 34.0 2003 34.0 2003 34.0 2004 28 2014 28 2014 28 2014 28 2014 28 2014 28 2014 28 2014 28 2014 28 2014 28 2014 28 2014 28 2014 28 2014 28 2014 28 2014 28 2013 2014 28 2013 2014 28 2013 2014 28 2013 2014 28 2014 28 2013 2014 2014 2014 2014 2014 2014 2014 2014 2014 2014 2014 2014 2014 2014 2014 2014 2014				0/		7101 20, 2000				
Total Strong No. Later Jan 30, 2001 Jan 30, 2003 Jan 30, 2004 Jan 30, 2004 <td></td> <td></td> <td></td> <td>Total Atte</td> <td>mpts</td> <td></td> <td></td> <td></td> <td></td> <td></td>				Total Atte	mpts					
e3 Robb Strovel 2007-10 105 000 all 2 L001 Deal of ball Feb 23, 2002 340 2003 Wine 58 Jonathan Alleman 2001-04 176 (GG) us, Parn, Stata Jan 6, 2005 340 2002 340									900	2013
58 Jonathan Alleman 2001-04 1/9 (Eg) at #1 OLAA PB A3, 2002 No. No. Near 280 2004 2002 No. Near 280 2004 220 2004 220 2004 220 2004 220 2004 220 2004 220 2006 90 2006 90 2006 90 2006 90 2006 90 2006 90 2006 90 2006 90 2006 90 2006 90 2006 90 2006 90 2006 90 2006 90 2006 90 2006 90 2006 90 2007 78 2004 23 2007 23 2007 23 2007 23 2007 23 2007 23 2007 23 2007 23 2007 23 2007 23 2007 23 2007 23 2007 23 2007 23 2007 23 2007 20007									Wins	
$ \begin{array}{ c c c c c c c c c c c c c c c c c c c$.340	2002		
$ \begin{array}{ $							Dis di Oslas			
No. Name Prease Payed (206, 09-12) 166 (4G) (4G) at #10 CS Northridge (206, 09-12) Mar 22, 2003 (206, 09-12) 78 2004 (70 225 2008 (206, 20-12) 538 Russ Lavaja (77 Russel Holmes 2005-06 Hitting Percentage (65 67 2009 23 2002 474 Michael Burke 2013-present (865 % Game Date (85 58 2003 23 2001 376 Scott Burker 1998-01 665 at f6 USC Jan 31, 2001 55 2007 Consecutiver 346 Michael Burke 2003-05 573 at UC San Disgo Apr 4, 2006 699 2012 12 2004 10 No. Name Years Played .537 vs. #15 Repperdine March 28, 2013 665 2014 10 2002 60 Fuit Tavana 2006-06 .536 vs. #12 CSUN Feb 28, 2016 665 2014 10 2002 11 Total Burker 1998-01 16 vs. #17 OPenn State								Year		
638 Russ Lavaja 2009 Rummer Rpt P (1, 00) Constant Rpt P (1, 00) Constant Constant <thconstant< th=""></thconstant<>					at #10 CS Northridge					
477 Russell Holmes 2005-08 Hitting Percentage 63 2010 23 2001 367 Scott Bunker 1998-01 .65 at til C San Diego Feb 16, 2006 55 2007 Consecutive Wins 317 Hector Labron 1997-01 .573 at UC San Diego Feb 16, 2006 No.< Year				164 (5G)	vs. #1 Hawaii	Apr 14, 2001			24	
474 Michael Hatch 2013 present %6 Game Date 56 2003 23 2011 367 Soft Bunker 1998-00 55 at UC San Diego Feb 16, 2006 55 2007 Consecutive Wins No. No. No. No. Year 12 2004 317 Hector Lebron 1997-01 566 vs. USC Apr 8, 2016 No. No. Year 21 2004 Block Notes 2005-08 537 vs. Stanford Mar 4, 2006 675 2009 11 2016 61 Russell Holmes 2006-08 536 vs. #12 CSUN Feb 26, 2016 667 2009 11 2013 64 Russ Lavaja 2009-13 Service Aces Service Aces 611 2008 675 2009 11 2017 7 2016 Total Block Service Aces Mar, 1, 2005 586 2014 10 2007 7 2016 Total Block 1998-01 <td></td> <td></td> <td></td> <td>Hitting Pe</td> <td>rcontago</td> <td></td> <td></td> <td></td> <td>23</td> <td></td>				Hitting Pe	rcontago				23	
357 Scott Bunker 1998-01 g55 at #6 USC Jan 31, 2001 55 2007 Consecutive Wins 317 Hector Lebron 1997-01 JSG vs. USC Ap 8, 2016 No. Year 21 2004 Block Assists No. Year 21 2004 32 2016 Block Assists Staft Vs. USC Ap 8, 2016 No. Year 32 2006 Block Assists Staft Vs. USC Ap 8, 2016 March 28, 2013 720 2010 13 2016 No. Years Played .537 vs. Stanford Mar 4, 2006 695 2001 10 2001 60 Fuit Tavana 2006-12 Service Aces park 12 CSUN Feb 26, 2016 611 2008 10 2001 21 Michael Burke 2003-05 No. Game Date 568 2004 Met 3-0 Wins 31 Witch Burke 2003-06 11 at BCS Northridge Ap1, 2005 Total Blocks <t< td=""><td></td><td></td><td>2013-present</td><td></td><td></td><td>Date</td><td></td><td></td><td></td><td></td></t<>			2013-present			Date				
317 Hector Labron 1997-01 5/3 at 0.0 San Diego Feb 16, 2006 Block Assists No. Year 21 2004 Block Solos 545 vs. #5 Peppertine March 28, 2013 720 2010 13 2016 No.<			1998-01							
Biock Solos Isolo of Lise Vis. USC Apr 8, 2013 No. Year 1 2006 Block Solos .537 vs. Stanford Mark 3, 2006 720 2010 13 2008 61 Russell Holmes 2005-08 .536 vs. stanford Mark 3, 2006 675 2009 11 2010 61 Russell Holmes 2005-08 .536 vs. stanford Mark 4, 2006 675 2009 11 2010 64 Russel Lavaja 2009-13 Service Aces 611 2008 10 2001 42 Michael Burker 1998-01 16 vs. #10 Penn State Mark 1, 2003 566 2004 Most 3-0 Wins 31 Victor Batista 2004-06 15 vs. UC San Dilego Jan 18, 2014 No. Vear 15 2016 25 Carlos Moreno 2002-04 11 at Loyda-Chicago Feb 1, 2011 No. Vear 15 2014 26 Fut Tavana 2002-04				.573	at UC San Diego	Feb 16, 2006	Plack Arrive			
$ \begin{array}{c c c c c c c c c c c c c c c c c c c $	31/	Hector Lebron	1997-01					Year		
No. Name Years Played 1.0.7 Vis. Stanford Mail 5, 2000 699 2012 12 2008 61 Russell Holmes 2005-08 .537 vis. Stanford Mar 4, 2006 675 2009 11 2013 60 Futi Tavana 2006-12 .536 vis. #12 CSUN Feb 26, 2016 665 2001 11 2010 24 Michael Burke 2003-05 No. Game Date 594 2016 612 2014 No. Year 31 Scott Bunker 1998-01 16 vis. #10 Penn State May 1, 2005 Total Blocks 17 2016 25 Carlos Moreno 2003-06 11 at B/2 OS Feb 11, 2011 No. Year 15 2001 25 Carlos Moreno 2002-04 11 at #12 Stanford Jan 17, 2003 381.5 2001 12 2014 26 Futi Tavana 2005-08 10 at #14 Penjercine Apr 11, 2003 381.5	Block So	OS					720	2010	13	
61 Russell Holmes 2005-08 Site with States Mail Pictor 665 2009 11 2013 60 Futi Tavana 2006-12 So vith States 662 2011 10 2002 60 Futi Tavana 2009-13 Sorvice Aces 612 2014 10 2002 42 Michael Burke 2003-05 No. Game Date 594 2016 612 2014 10 2002 31 Victor Batista 2004-06 15 vs. UC San Diego Jan 18, 2014 No. Year 15 2001 25 Carlos Moreno 2002-04 11 at #0 CS Nothridge Apr 1, 2005 403.5 2009 12 2014 265 Fut Tavana 2006-12 10 at #12 Stanford Jan 17, 2003 381.5 2001 403.5 2009 12 2014 265 Fut Tavana 2006-12 10 at #12 Stanford Jan 17, 2003 381.5 2001 403.5			Years Played							
60 Futi Tavana 2006-12 Service Aces 602 2014 10 2002 42 Michael Burke 2003-05 No. Game Date 594 2016 31 Scott Burker 1998-01 16 vs. #10 Penn State May 1, 2003 586 2004 Most 3-0 Wins 31 Victor Batista 2004-06 15 vs. UC San Diego Jan 18, 2014 Total Blocks 15 2001 14 2013 25 Carlos Moreno 2002-06 11 at Loyola-Chicago Feb 11, 2011 No. Year 15 2001 14 2013 25 Carlos Moreno 2002-04 11 at Loyola-Chicago Feb 11, 2011 No. Year 15 2001 14 2013 26 Carlos Moreno 2002-04 11 at USC Mar 12, 2003 381.5 2001 10 2014 381.5 2001 381.5 2001 381.5 2001 381.5 2001 381.5 2001 381.5 2001 381.5 2001 381.5 2001 381.5 <										
46 Huss Lavaa 2009-13 Service Aces 611 2008 10 2001 31 Scott Bunker 1998-01 16 vs. #10 Penn State May 1, 2003 566 2004 Most 3-0 Wins 31 Victor Batista 2004-06 15 vs. #10 Penn State May 1, 2003 566 2004 Most 3-0 Wins 28 Rob Neilson 1998-01 13 at #8 CS Northridge Ap1, 2005 No. Year 15 2001 25 Carlos Moreno 2003-06 11 at Loyola-Chicago Feb 11, 2011 No. Year 16 2011 70tal Blocks 10 at #11 Pacific Mar 4, 2005 403.5 2009 12 2014 70tal Blocks 10 at #11 Pacific Mar 4, 2005 403.5 2009 12 2014 70tal Blocks 10 at #12 Stanford Jan 17, 2003 381.5 2001 11 2011 2011 625 Futi Tavana 2006-12 10 vs. #1 Lewis May 3, 2003 342.5 2008 No. Year <t< td=""><td></td><td></td><td></td><td></td><td></td><td></td><td></td><td></td><td>10</td><td>2002</td></t<>									10	2002
31 Scott Bunker 1998-01 16. vs. #10 Penn State May 1, 2003 586 2004 Most 3-0 Wins 31 Victor Batista 2004-06 15 vs. UC San Diego Jan 18, 2014 No. Year No. Year 28 Rob Neilson 2003-06 11 at By CS Northridge Apr 1, 2005 No. Year 15 2001 25 Carlos Moreno 2002-04 11 at USC Mar 4, 2005 423 2010 14 2013 70tal Blocks 10 at #11 Pacific Mar 12, 2005 398.5 2012 11 2014 No. Name Years Played 10 at #11 Pacific Mar 12, 2005 381.5 2004 Most 3-1 Wins 625 Futi Tavana 2006-12 10 vs. #1 Lewis May 3, 2003 342.5 2008 No. Year 538 Russell Holmes 2005-08 10 vs. #6 Penn State Feb 5, 2005 No. Year 9 2006 338 Hector Lebron 1998-01 Total Blocks No. Year <t< td=""><td></td><td></td><td></td><td></td><td></td><td></td><td>611</td><td>2008</td><td>10</td><td>2001</td></t<>							611	2008	10	2001
31 Victor Batista 2004-06 10 vs. UC San Diego Jan 18, 2014 No. Year 31 Mac Wilson 1998-01 13 at #8 CS Northridge Apr 1, 2005 No. Year 15 2001 28 Rob Neilson 2002-04 11 at Loyola-Chicago Feb 11, 2011 423 2010 14 2013 25 Carlos Moreno 2002-04 11 at Usyce Mar 4, 2005 403.5 2009 12 2014 70tal Blocks 11 at #11 Pacific Mar 12, 2005 398.5 2012 11 2011 No. Name Years Played 10 at #12 Stanford Jan 17, 2003 381.5 2001 S84 Russell Holmes 2005-08 10 vs. #10 UC Santa Barbara Jan 21, 2005 340.5 2003 12 2010 538 Russell Holmes 2003-05 10 at #14 Loyola Marymount Jan 21, 2005 340.5 2003 12 2010 339 Victor Batista 2004-06 No. Game Dat 174 2005 <td< td=""><td></td><td></td><td></td><td></td><td></td><td></td><td></td><td></td><td>Most 3-0 Wir</td><td>s</td></td<>									Most 3-0 Wir	s
31 Mac Wilson 1998-01 13 at #8 CS Northridge Apr 1, 2005 Total Blocks 17 2016 28 Rob Neilson 2003-06 11 at Loyola-Chicago Feb 11, 2011 423 2010 14 2013 25 Carlos Moreno 2002-04 11 at #10 CC Mar 4, 2005 403,5 2009 12 2014 Total Blocks 11 at #11 Pacific Mar 12, 2005 398,5 2012 11 2011 No. Name Years Played 10 at #12 Stanford Jan 17, 2003 381,5 2001 11 2011 625 Futi Tavana 2006-12 10 vs. #1 Lewis May 3, 2003 342,5 2008 No. Year 538 Russ Lavaja 2005-08 10 vs. #6 Penn State Feb 5, 2005 10 2004 10 2004 10 2004 10 2004 10 2004 10 2004 10 2005 10 2005 10 2004 10 24.5 vs. #10 UCS BM Carron 174 2005 8 <							000	2004		
28 Rob Neilson 2003-06 10 at Loyola-Chicago Feb 1, 2013 No. Year 15 2001 25 Carlos Moreno 2002-04 11 at Loyola-Chicago Feb 11, 2011 423 2010 14 2013 Total Blocks 11 at USC Mar 4, 2005 398.5 2012 11 2014 No. Name Years Played 10 at #11 Pacific Mar 12, 2003 381.5 2001 11 2011 No. Name Years Played 10 at #11 Pepperdine Apr 1, 2003 381.5 2001 11 2011 Stat Russel Holmes 2006-12 10 vs. #1 Lewis May 3, 2003 342.5 2008 No. Year 538 Russel Holmes 2003-05 10 vs. #6 Pen State Feb 5, 2005 10 2004 491 Michael Burke 2003-05 10 at #14 Loyola Marymount Jan 21, 2005 Service Aces 9 2006 388 <td< td=""><td>31</td><td></td><td>1998-01</td><td></td><td></td><td></td><td>Total Blocks</td><td></td><td>17</td><td>2016</td></td<>	31		1998-01				Total Blocks		17	2016
25 Carlos Moreno 2002-04 11 at USC Mar 4,2005 423 2010 14 2013 Total Blocks 11 at #11 Pacific Mar 12,2005 398.5 2012 11 2014 No. Name Years Played 10 at #12 Stanford Jan 17,2003 381.5 2001 Most 3-1 Wins 625 Fuit Tavana 2006-12 10 vs. #1 Lewis May 3,2003 342.5 2003 12 2010 584 Russ Lavaja 2005-08 10 vs. #1 Lewis May 3,2003 342.5 2008 No. Year 491 Michael Burke 2003-05 10 vs. #6 Penn State Feb 5,2005 10 2006 388 Michael Burke 2003-05 10 at #14 Loyola Marymount Jan 21, 2005 Service Acces 9 2006 399 Victor Batista 2004-06 No. Game Date 152 2003 8 2002 308 Hector Lebron 1997-01 24.5 vs. #10 UCSB March 27, 2010 149 2014 Most 3-2 Wi										
Total Blocks 11 at #11 Pacific Mar 12, 2005 388.5 2012 11 2011 No. Name Years Played 10 at #12 Stanford Jan 17, 2003 381.5 2001 381.5 2001 625 Futi Tavana 2006-12 10 vs. #1 Lewis May 3, 2003 342.5 2008 No. Year 584 Russ Lavaja 2009-13 10 at #10 UC Santa Barbara Jan 21, 2005 340.5 2003 12 2010 588 Russell Holmes 2003-08 10 vs. #6 Penn State Feb 5, 2005 10 2006 10 2004 9 2006 388 Michael Burke 2003-05 10 vs. #6 Penn State Feb 5, 2005 10 2006 10 2006 10 2006 2006 2006 2006 2006 2006 2006 2006 10 2004 2006 2006 2006 2006 2006 2002 2006 2008 2002 2006 2006 2006 2006 2006 2006 2006 2002 2006	25	Carlos Moreno	2002-04		at USC	Mar 4, 2005				
No. Name Years Played 10 at #12 Stanford Jan 17, 2003 381.5 2001 625 Futi Tavana 2006-12 10 vs. #1 Lewis May 3, 2003 371.0 2004 Most 3-1 Wins 625 Futi Tavana 2006-12 10 vs. #1 Lewis May 3, 2003 342.5 2008 No. Year 584 Russel Holmes 2005-08 10 vs. #10 UC Santa Barbara Jan 21, 2005 340.5 2003 12 2010 491 Michael Hatch 2013-present 10 at #14 Loyola Marymount Jan 21, 2005 340.5 2003 12 2004 388 Michael Burke 2003-05 10 vs. #6 Penn State Feb 5, 2005 Service Acces 9 2006 388 Scott Bunker 1998-01 Total Blocks Total Blocks Total Blocks 174 2003 8 2005 388 Hector Lebron 1997-01 24.5 vs. #10 UCSB March 27, 2010 149 2014 Most 3-2 Wins<	Total Rice	ke								
625 Futi Tavana 2006-12 10 vs. #1 Lewis May 3, 2003 371.0 2204 Most 3-t Wins 584 Russ Lavaja 2009-13 10 at #10 UC Santa Barbara Jan 21, 2005 342.5 2008 No. Year 538 Russell Holmes 2005-08 10 vs. #6 Penn State Feb 5, 2005 10 2006 491 Michael Hatch 2013-present 10 at #14 Loyola Marymount Jan 21, 2008 Service Aces 9 2006 388 Scott Bunker 1998-01 Total Blocks Total Blocks No. Game Date 152 2003 8 2005 338 Hector Lebron 1997-01 24.5 vs. #10 UCSB March 27, 2010 149 2014 Most 3-2 Wins Blocks Per Game 22.5 at UC San Diego Feb 11, 2012 136 2011 Most 3-2 Wins No. Name Years Played 21.0 vs. #7 UC Irvine Apr 21, 2001 1149 2014 119 2009 8 2012 1.76 Scott Bunker 1998-01 21.0			Years Plaved				381.5	2001		_
584 Russ Lavaja 2009-13 10 at #10 UC Santa Barbara Jan 21, 2005 342.5 2008 10 real 538 Russell Holmes 2005-08 10 vs. #6 Penn State Feb 5, 2005 340.5 2003 12 2010 491 Michael Hatch 2013-present 10 at #14 Loyola Marymount Jan 21, 2008 Service Aces 9 2006 388 Michael Burke 2003-05 10 at #14 Loyola Marymount Jan 21, 2008 Service Aces 9 2006 339 Victor Batista 2004-06 No. Game Date 152 2003 8 2005 338 Hector Lebron 1997-01 24.5 vs. #10 UCSB March 27, 2010 149 2014 Most 3-2 Wins Blocks Per Game 21.5 at UC San Diego Feb 11, 2012 136 2001 Most 3-2 Wins No. Name Years Played 21.0 vs. #7 UC Irvine Apr 21, 2001 1149 2014 1.76 Scott Bunker 1998-01 21.0 at #21 Long Beach State Jan 30, 2004 115 <td></td>										
538 Russell Holmes 2005-08 10 vs. #6 Penn State Feb 5, 2005 100 2004 491 Michael Hatch 2013-present 10 at #14 Loyola Marymount Jan 21, 2008 Service Aces 9 2006 388 Michael Burke 2003-05 Total Blocks Total Blocks Total Blocks No. Game Date 152 2003 8 2005 339 Victor Batista 2004-06 No. Game Date 152 2003 8 2005 338 Hector Lebron 1997-01 24.5 vs. #10 UCSB March 27, 2010 149 2014 Blocks Per Game 21.5 at UC San Diego Feb 11, 2012 136 2002 8 2012 No. Name Years Played 21.0 vs. #7 UC Irvine Apr 21, 2001 115 2006 6 2013 1.76 Scott Bunker 1998-01 20.5 vs. #5 Long Beach State Jan 20, 2004 115 2006 6 2013 1.76 Mark Vilson 1998-01 20.5 vs. #5 Long Beach State	584									
388 Michael Burke 2003-05 10 at #14 L0yola MaryHount 3an 21, 2008 No. Year 9 2008 388 Scott Bunker 1998-01 Total Blocks Total Blocks 174 2005 8 2002 339 Victor Batista 2004-06 No. Game Date 152 2003 8 2005 338 Hector Lebron 1997-01 24.5 vs. #10 UCSB March 27, 2010 149 2014 Most 3-2 Wins Blocks Per Game 22.5 at UC San Diego Feb 11, 2012 136 2011 Most 3-2 Wins No. Name Years Played 21.0 vs. #7 UC Irvine Apr 21, 2001 115 2006 6 2013 1.76 Scott Bunker 1998-01 21.0 at #2 Long Beach State Jan 30, 2004 115 2008 6 2004 1.75 Mac Wilson 1998-01 20.5 vs. #5 Long Beach State Mar 20, 2009 113 2016 6 2003							0.0.0		10	2004
388 Scott Bunker 1998-01 Total Blocks Total Blocks 174 2005 8 2002 339 Victor Batista 2004-06 No. Game Date 152 2003 8 2005 338 Hector Lebron 1997-01 1997-01 24.5 vs. #10 UCSB March 27, 2010 149 2014 Most 3-2 Wins Blocks Per Game 22.5 at UC San Diego Feb 11, 2012 136 2001 Most 3-2 Wins No. Name Years Played 21.5 at #11 Hawaii March 16, 2012 119 2009 8 2012 1.76 Scott Bunker 1998-01 21.0 at #2 Long Beach State Jan 20, 2004 115 2008 6 2013 1.75 Mac Wilson 1998-01 20.5 vs. #5 Long Beach State Mar 20, 2009 113 2016 6 2003				10	at #14 Loyola Marymount					
339 Victor Batista 2004-06 No. Game Date 152 2003 8 2005 338 Hector Lebron 1997-01 1997-01 24.5 vs. #10 UCSB March 27, 2010 149 2014 Most 3-2 Wins Blocks Per Game 22.5 at UC San Diego Feb 11, 2012 136 2002 No. Year No. Name Years Played 21.0 vs. #7 UC Irvine Apr 21, 2001 115 2006 6 2013 1.76 Scott Bunker 1998-01 20.5 vs. #5 Long Beach State Jan 30, 2004 115 2008 6 2004 1.75 Mac Wilson 1998-01 20.5 vs. #5 Long Beach State Mar 20, 2009 113 2016 6 2003				TALLO	1					
338 Hector Lebron 1997-01 24.5 vs. #10 UCSB March 27, 2010 149 2014 Most 3-2 Wins Blocks Per Game 22.5 at UC San Diego Feb 11, 2012 136 2011 Most 3-2 Wins No. Name 21.5 at UC San Diego Feb 11, 2012 134 2002 No. Year 1.76 Scott Bunker 1998-01 21.0 vs. #7 UC Irvine Apr 21, 2001 115 2006 6 2013 1.75 Mac Wilson 1998-01 20.5 vs. #5 Long Beach State Mar 20, 2009 115 2006 6 2004 1.76 Mact Wilson 1998-01 20.5 vs. #5 Long Beach State Mar 20, 2009 113 2016 6 2003						Data				
Blocks Per Game Years Played 21.5 at UC San Diego Feb 11, 2012 136 2011 Most 3-2 Wins No. Name Years Played 21.5 at #11 Hawaii March 16, 2012 134 2002 No. Year 1.76 Scott Bunker 1998-01 21.0 at #2 Long Beach State Jan 30, 2004 115 2006 6 2013 1.75 Mac Wilson 1998-01 20.5 vs. #5 Long Beach State Mar 20, 2009 115 2008 6 2004										
Blocks Per Game 21.5 at #11 Hawaii March 16, 2012 134 2002 No. Near No. Name Years Played 21.0 vs. #7 UC Irvine Apr 21, 2001 119 2009 8 2012 1.76 Scott Bunker 1998-01 21.0 at #2 Long Beach State Jan 30, 2004 115 2008 6 2004 1.75 Mac Wilson 1998-01 20.5 vs. #5 Long Beach State Mar 20, 2009 113 2016 6 2003							136	2011		
No. Name Years Played 21.0 vs. #7 UC Irvine Apr 21, 2001 119 2009 6 2012 1.76 Scott Bunker 1998-01 21.0 at #2 Long Beach State Jan 30, 2004 115 2006 6 2013 1.75 Mac Wilson 1998-01 20.5 vs. #5 Long Beach State Mar 20, 2009 115 2008 6 2004 1.00 1998-01 20.5 vs. #5 Long Beach State Mar 20, 2009 113 2016 6 2003										
1.76 Scott Burker 1998-01 21.0 at #2 Long Beach State Jan 30, 2004 115 2008 6 2004 1.75 Mac Wilson 1998-01 20.5 vs. #5 Long Beach State Mar 20, 2009 113 2016 6 2003				21.0	vs. #7 UC Irvine	Apr 21, 2001				
1 00 Usater I abrea 1007 01 20.0 VS. #0 EURI Deach State IVial 20, 2009 113 2016 0 2005							115	2008	6	2004
20.0 V3. #0 LUTIY DEAUTIOLATE IVIAI 21, 2009							113	2016	5	
				20.0	voo Long Doach Glaid	11101 21, 2000	I		1	

вн Pts

0 -1

-

Pts вн

-

Volleyball Box Score

#3 Loyola-C	Volleyball Box Score The Automated ScoreBook hicago vs #1 BYU (Jan 08, 2016 at Provo, Utah)	Volleyball Box Score The Automated ScoreBook #14 George Mason vs #1 BYU (Jan 09, 2016 at Provo, Utah)
# Loyola-Chicago	Attack Serve Block S K E TA Pct Ast SA SE RE Dia BS BA BE BH Pts	# George Mason S K E TA Pct Ast SA SE RE Dig BS BA BE BH P
Logola-Chicago 2 Hutz, Peter 3 Novotny, Trevor 14 Gevis, Ricky 21 Jendryk, Jeff 22 Murray, Colton 27 Olson, Nicholas 4 Leclair, Dane 5 Mahan, Collin 6 Selsky, Jake 13 McAndrews, Owen 16 Tischler, Will Totals Totals 2 11 5 2 11 5 2 11 3 12 28 5 13 9 5	s k z rat rat <thrat< th=""> <thrat< th=""> <thrat< th=""></thrat<></thrat<></thrat<>	a George Mason 3 k c IA rcl Ast Sa k k b p p 1 Popov, Radoslav 1 0 1 2 .500 1 0
# BYU	Attack Serve Block S K E TA Pct Ast SA SE RE Dig BS BA BE BH Pts	# BYU S K E TA Pct Ast SA SE RE Dig BS BA BE BH P
Price Jarman Leo Durkin Jake Langlois Ben Patch Brenden Sander Michael Hatch Erik Sikes <u>16 Tim Dobbert Totals </u>	3 4 4 1 8 1 9 3 2 1 0 1 0 7 1 0 1 1 0 1 0 1 1 1 0 1 1 1 0 1 <th1< th=""> 1 <th1< th=""> <th1< th=""></th1<></th1<></th1<>	1 Price Jarman 4 6 1 8 .625 1 1 2 0 0 0 4 1 0 4 Leo Durkin 4 0 0 0 32 0 3 0 4 1 0 10 Jake Langlois 4 12 6 0 .000 32 0 4 0 1 1 2 10 Jake Langlois 4 12 6 3 .00 1 2 1 3 0 4 1 2 15 Brenden Sander 4 9 2 15 .467 1 0 4 1 3 0 4 0 0 1 0
Team Attack By Set Set K E TA Pct 1 13 1 18 .667 2 11 7 33 .121 3 9 3 19 .316 4 13 2 29 .379	TOTAL TEAM BLOCKS: 11.0 Site: Provo, Utah (Smith Fieldhouse) Date: Jan 08, 2016 Attend: 5637 Time: 2h 0m Referees: Les Calles, Daphne Nelson, Holly Taylor	17 Joseph Grosh 1 0 <

Volleyball Box Score The Automated ScoreBook #11 Stanford vs #1 BYU (Jan 15, 2016 at Provo, Utah)

#11 Stanfor	The	Auto	mat	Box ed So an 15	ore	Book		ovo,	Utah)					#11 Stan		he /	Auto	mat	Box ed So an 16	ore	Bool		rovo	o, Ut	ah)		
		Att	tack			Serve			Blog									At	tack			Serv				lock		
# Stanford	S K	E	ТА	Pct	Ast	SA S	E RE	Dig	BS BA	BE	BH	Pts	#	St	anford	S	к	E	TA	Pct	Ast	SA S	SE R	E Di	g BS	BA BE	BH	Pts
4 Kaminski, Conrad	5 12	6	23	.261	1	0	5 0	2	0 7	7 0	0	-	4	Ka	minski, Conrad	5	11	0		.786	1	2	6 (0	0 1	8 2	0	-
5 Vega, Gabriel	5 13	8	30	.167	1		2 0		0 2		0	-	5		ga, Gabriel	5	11	5	31	.194	2	0			3 0	2 2	0	-
8 Shaw, James	5 5	1	8	.500	54		3 0	3	0 2		1	-	8		aw, James	5	5	1	7	.571	46	2		0 1		6 1	0	-
12 Ewert, Jordan	5 5	3	18	.111	1		1 1	5	0 1		0	-			ert, Jordan	5	5	4	16	.062	1	2		~ I	4 0	0 0	0	-
13 Rakestraw, Kevin	5 5	1	8	.500	0	0	1 0	1	0 1		0	-			kestraw, Kevin	5	11	0	16	.688	0	0		0	0 0	3 1	1	-
17 Hayden, Madison	5 24	6	39	.462	0	1 (5 0	6	0 2		0	-			yden, Madison	5	13	10	38	.079	2	0	5 4		7 0	1 1	0	-
1 Dagostino, Kyle	5 0	0	0	.000	0	1	1 0	1	0 0		0	-	1		gostino, Kyle	5	0	0	0	.000	0	1		0	0 0	0 0	0	
9 Stephanus, Alex	4 1	2	5	200	0		0 0	0	0 1		0	-	9		phanus, Alex	5	0	0	0	.000	0	0			0 0	2 0	0	-
10 Enriques, Evan	5 0 5 65	0	0 131	.000	2		0 1	8	0 0		0	-	10		riques, Evan	5	0 56	0	0 122	.000	2 54	0			9 0	0 0	0	_
Totals	5 65	27	131	.290	59	8 1	9 2	35	0 16	5 6	1	-		Tot	als	5	56	20	122	.295	54	7	221	4 3	9 1	22 7	1	-
Team Attack By Set							TOTA	L TEA	M BLO	CKS:	8.0				h Attack By Set								тот	AL T	EAM E	LOCKS	12.0	
$\begin{array}{c ccccccccccccccccccccccccccccccccccc$			ford (3			25 1		25		3-0,1	Recor -0 MP -1 MP	SF		1 2 3 4 5	K E TA Pct 14 3 23 .478 12 5 26 .269 10 3 21 .333 14 3 32 .344 6 6 20 .000				ford ((3)			25		1 2	5 10 2 15		Record I-1 MP I-1 MP	SF
	1	At	tack			Serve			Blo	ck						1		At	tack			Serv	e	1	6	lock		
# BYU	S K	E	ТА	Pct	Ast	SA S	E RE	Dig	BS BA	BE	BH	Pts	#	BY	U	s	к	Е	TA	Pct	Ast	SA S	SE R	E Di	g BS	BA BE	BH	Pts
1 Price Jarman	5 7	0	11	.636	0	0	3 0	0	0 4	+ 0	0	-	1	Pri	ce Jarman	5	3	0	6	.500	0	1	2 (0	3 0	5 0	0	-
4 Leo Durkin	5 0	1		-1.000	47		2 0	6	0 4		0	-	4		Durkin	5	1	0	1	1.000	47	0	2	1	7 0	70	0	-
10 Jake Langlois	5 11	3	25	.320	0		2 1	4	0 2		0	-			e Langlois	2	5	3	13	.154	0	0	2	1	1 0	1 0	0	-
13 Ben Patch	5 20	6	44	.318	1		5 0	4	0 4		0	-			n Patch	5	25	7	44	.409	0	2			5 0	1 3	0	-
15 Brenden Sander	5 11	4	27	.259	0		5 2	6	0 3		0	-	15		nden Sander	5	14	4	35	.286	0	0	4		3 0	4 0	0	
23 Michael Hatch	5 3	1	6	.333	0		0 0	3	1 6		0	-			hael Hatch	5	3	1	7	.286	0	1			2 0	7 0	0	-
5 Kiril Meretev 8 Erik Sikes	2 0 5 0	0	0	.000	3		0 0	0	0 0		0	-	3		an Chang il Meretev	5	0	0	0	.000	3	0	0		7 0 3 0	0 0	0	
16 Tim Dobbert	3 0	0	0	.000	0		2 0	0	0 0		0		5 8		k Sikes	1	0	4	0	.000	0	0	0		1 0	0 0	0	
17 Joseph Grosh	1 0	0	0	.000	0			0	0 0		0	-	-		n Dobbert	1	2	2	4	.000	0	0				2 0	0	
Totals	5 52		114	.325	51				1 23		0	-			bie Sutton	4	0	0	0	.000	4	0			2 0	0 0	0	
100013					51								10	1.0	Juic Sucton	-												-
														Tot	als	5	56	21	121	.289	55	4	19	7 3	4 0	28 3		
Team Attack By Set							τοτρ	L TEA	M BLO	CKS:	12.5		т			5	56	21	121	.289	55	4					14 0	
Set K E TA Pct		Site	Prov	o Utak	ı (Smi					CKS:	12.5			Tean	Attack By Set	5	56	21	121	.289	55	4				28 3 LOCKS	14.0	
Set K E TA Pct 1 8 3 19 .263				o, Utal 15, 20		th Fie	Idhou	se)	M BLO						Attack By Set	5	56						тот	AL T			14.0	
Set K E TA Pct		Date	e: Jan	o, Utał 15, 20 Les Ca	16 A	th Fie ttend	ldhou : 505	se) 9 Ti	M BLO	21m			S	Tean	Attack By Set	5	56	Site	: Prov	o, Utah	n (Sm	' 1ith Fi	TOT eldhc	AL T	EAM E			
Set K E TA Pct 1 8 3 19 .263 2 10 4 20 .300		Date	e: Jan	15, 20	16 A	th Fie ttend	ldhou : 505	se) 9 Ti	M BLO	21m			S	Tean Bet	Attack By Set K E TA Pct 6 3 18 .167	5	56	Site	: Prov e: Jan	o, Utah	16	' nith Fi Atten	TOT eldhc d: 48	AL T ouse) 30	EAM E	LOCKS 2h 19r		

Site: Provo, Utah (Smith Fieldhouse) Date: Jan 16, 2016 Attend: 4830 Time: 2h 19m Referees: Les Calles, Mike Farrish, Amy Swenson

вн Pts

0 0 0 -

> вн Pts

#3 BYU vs #2 Lo	The	Automat h State (.	ed Sco	reBoo		ong	Beach, C	alif.))	#3 BYU vs #2 Lo		he A	State (ed Sc	orel	Book	t Lo	ong I	Beac	h, Cal	if.)
	1	Attack		Serv	/e	1	Block	1			1		Attack		1	Serve		1 1	Blo	ck	
# BYU	S K						BS BA BE		Pts	# BYU	s	к	E TA			SA SE		Dig			BH
1 Price Jarman	4 5	0 12	.417	0 0	0 0			0	-	1 Price Jarman	3	5	1 7	.571	1	0 1	0	1		3 1	0
4 Leo Durkin	4 0			34 0	3 0				-	4 Leo Durkin	3	1	1 2	.000	20	0 1		4		0 0	0
10 Jake Langlois	4 16		.286	1 0	0 2					10 Jake Langlois	1	0	0 7	.000	0	0 0		2		0 1	0
13 Ben Patch	4 10		.054	0 1	6 0					13 Ben Patch	2	6	4 19	.105	0	1 2		3		3 0	0
15 Brenden Sander	4 14		.367	0 0	3 1		0 1 0			15 Brenden Sander	3	9	5 23	.174	0	0 3		3		0 0	0
23 Michael Hatch	4 0		250	0 0	0 0					23 Michael Hatch	3	2	1 6	.167	0	0 0				3 0	0
5 Kiril Meretev	2 0		.000	0 0	0 0					5 Kiril Meretev	3	4	1 13	.231	0	1 1	1	1		3 0	0
8 Erik Sikes	4 0		.000	2 0	0 3					8 Erik Sikes	3	0	0 0	.000	5	0 0				0 0	0
16 Tim Dobbert	4 1		200	0 0	0 0				-	16 Tim Dobbert	2	4	2 11	.182	0	0 0		2		0 0	0
17 Joseph Grosh	1 0		.000	0 0	0 0					18 Robbie Sutton	3	0	0 0	.000	5	0 0		0		0 0	0
18 Robbie Sutton	3 0	0 0	.000	1 0	0 0					Totals	3	31	15 88	.182	31	2 8	6	29	0 1	2 2	0
Totals Team Attack By Set	4 46	18 130	.215	38 1			2 27 0 AM BLOCKS	1 1		Team Attack By Set Set K E TA Pct						٦	ΟΤΑ	L TEA	M BLC	OCKS: 6	5.0
Set K E TA Pct					1017	AL IE	AM BLUCKS	. 15.5	,	1 11 6 32 .156			SET SCOP	FS		1 2	, ,	. т.	aam De	ecords:	
1 11 3 35 .229		SET SCOP	DEC	1	2	3 4	Team Re	corde		2 10 4 33 .182			BYU (0)			16 23				MPSF	
2 11 6 33 .152		BYU (3)	123		25 1					3 10 5 23 .217			Long Beac	h State /	(3)	25 25				MPSF	
3 10 4 30 .200		Long Beac	h State (1		17 2					5 10 5 25 .217			Long Deac	ii State (()	25 23	, 25	0	1, 5 1	111 31	
# Long Beach State	sк	Attack E TA	Det .	Serv		Di-	Block BS BA BE	вн	Dha	# Long Beach State	s	ĸ	Attack E TA			Serve	RE			A BE	вн
	4 5		.000	0 0	3 0				Pts -	5 Kyle Ensing	3	11 0	2 28 0 1	.321	0 34	2 1		7		1 0	0
5 Kyle Ensing 9 Dan Glamack	4 5		.115	1 1	2 1					10 Josh Tuaniga 11 TJ DeFalco	2	16	5 30	.367	34	0 0		4		0 0	0
10 Josh Tuaniga	4 0			40 1	2 0				-	13 Taylor Gregory	3	7	1 12	.500	0	2 0			0		0
11 TJ DeFalco	4 14		.000	1 1	2 0					17 Amir Lugo-Rodriguez	3	5	1 12	.500	1	2 0		0		4 0	0
13 Taylor Gregory	4 10		.833	0 0	3 0					24 Eric Ensing	3	5	2 11	.273	0	1 3				2 0	0
17 Amir Lugo-Rodriguez	4 9		.571	2 3	5 0					4 Biarne Huus	2	0	0 0	.000	ő	0 1	0	1			Ö
4 Bjarne Huus	3 0		.000	õ õ	1 0					8 Curtis Stallings	2	0	0 0	.000	5	0 0		1			0
18 Davis Cannon	3 2		.222		1 0					18 Davis Cannon	3	1	1 5	.000	0	0 0		Ô			ő
19 Bryce Yould	1 0		.000	0 0	0 0					27 Andrew Sato	3	Ô	0 0	.000	3	0 0		6			Ő
24 Eric Ensing	3 0		.000	0 0	0 0					Totals	3	45	12 95	.347	43				1 1		0
27 Andrew Sato	4 0	0 0	.000	3 0	0 0			0	-		-1										- 1
Totals	4 49	25 133		47 6		55	0 14 1	0	-	Team Attack By Set Set K E TA Pct						٦	ΟΤΑ	L TEA	M BLC	OCKS: 6	i.5
Team Attack By Set					TOT	AL TE	AM BLOCKS	: 7.0		1 16 2 34 .412			Site: Long								
Team Attack By Set Set K E TA Pct					тот	AL TE	AM BLOCKS	: 7.0		2 16 7 39 .231			Site: Long Date: Jan							24	
Set K E TA Pct 1 15 8 36 .194		Site: Long	g Beach,	Calif. (W				: 7.0						23, 20	16 A	Attend:	188	3 Tii		24	
Set K E TA Pct 1 15 8 36 .194 2 9 9 39 .000		Date: Jan	22, 2010	5 Atten	alter l d: 202	Pyram 27 Ti	id)	: 7.0		2 16 7 39 .231			Date: Jan	23, 20	16 A	Attend:	188	3 Tii		24	
Set K E TA Pct 1 15 8 36 .194 2 9 9 39 .000 3 15 2 30 .433			22, 2010	5 Atten	alter l d: 202	Pyram 27 Ti	id)	: 7.0		2 16 7 39 .231			Date: Jan	23, 20	16 A	Attend:	188	3 Tii		24	
Set K E TA Pct 1 15 8 36 .194 2 9 9 39 .000		Date: Jan	22, 2010	5 Atten	alter l d: 202	Pyram 27 Ti	id)	: 7.0		2 16 7 39 .231			Date: Jan	23, 20	16 A	Attend:	188	3 Tii		24	

Volleyball Box Score

Volleyball Box Score

Volleyball Box Score The Automated ScoreBook #2 BVIL #0

Volleyball Box Score

#3 BYU v		he /	Auto	omate e (Ja	ed So	ore	Boo		vine	, Ci	alif.)				#3 BYU		The <i>i</i>	\uto	omate e (Jar	d Sc	ore	Boo		/ine,	Calif.)		
			Att	tack			Ser	ve			Bloc	k							At	tack	1	1	Ser	ve	1	Block	1 1	
# BYU	s	к	Е	ТА	Pct	Ast	SA	SE F	E Di	g BS	5 BA	BE	BH	Pts	#	BYU	s	к	Е	ТА	Pct	Ast	SA	SE RI	Dig	BS BA B	E BH	Pts
1 Price Jarman	3	3	0	6	.500	0	0	0	0	0 0) 1	0	0	-	1	Price Jarman	3	5	1		.333	1	0	0 (0 0		0 0	-
4 Leo Durkin	3	0	0	0	.000	31			0	1 (0	0	-	4	Leo Durkin	3	1	0		.500	32	1	0 0) 3		0 1	-
10 Jake Langlois	3	6	3	20	.150	0		2		3 (0	-		Jake Langlois	3	10	2		.400	2	0	0 3			0 0	-
13 Ben Patch	3	16	0	24	.667	1		3		3 0		0	0	-		Ben Patch	3	17	3		.467	0	0		4	0 0	0 0	-
15 Brenden Sander	3	7	3	16	.250	0		4		6 (0	0	-		Brenden Sander	3	9	4		.312	0	2) 3		1 0	-
23 Michael Hatch	3	3	0	5	.600	0	0		0	3 (0	-		Michael Hatch	3	2	0		.400	2	1		0			-
5 Kiril Meretev	2	0	0	0	.000	0	0	0		0 0			0	-	5	Kiril Meretev	3	0	0		.000	0	0	0 0			0 0	-
8 Erik Sikes	3	0	0	0	.000	1				9 0			0	-	8	Erik Sikes	3	0	0		.000	0	0		2 8			-
16 Tim Dobbert	3	0	0	1				0					0	-		Tim Dobbert		0	0			0						-
18 Robbie Sutton Totals	2	0 35	0	0 72	.000	33		14		0 (5 (0	-	18	Robbie Sutton Totals	3	44	0	0 85	.000	0 37		0 (0 0 2 1	-
Team Attack By Set Set K E TA Pct	5	55	0	72	.405	55	5		TAL T					-		Feam Attack By Set	1	44	10	65	.4001	571	4		•	AM BLOCKS		-
1 12 4 25 .320 2 12 0 24 .500 3 11 2 23 .391			BYU UC I	rvine (20	25 23	25	Tear 5-2, 2-5,	1-4		5:			1 11 6 29 .172 2 14 3 29 .379 3 19 1 27 .667			BYU UC I	rvine (0			24	28 2 26 1	5 6	eam Recor -2,4-2 -6,1-5	ds:	
	-			tack			Ser				Bloc			-		UC Torrigo	-			tack	l		Ser			Block		-
# UC Irvine	S	<u>K</u>							E Di					Pts		UC Irvine	S	<u>K</u>	<u> </u>	TA	Pct .429			1 (BS BA B		Pts
1 Benz, Andrew 2 Chakravorti, Dante	2	2	4	7	286 1.000	0				2 0			0	-	1	Benz, Andrew Chakravorti, Dante	3	3	1		.429	0 36	0		0 0		0 0	
 Chakravorti, Dante Hershko, Tamir 	2	1 10	4	25	.240	2		3		6 0			0	-	2	Hershko, Tamir	3	11	3		.333	0	0		2 5			-
13 Ross, Marty	3	2	0	3	.667	0		1	0	1 0		-	0	-	4	Agopian, Jason	3	8	1		.636	0		3 (
15 Russell, Kyle	3	14	6	26	.308	0	2	5	0	$\frac{1}{2}$			0	-		Russell, Kyle	3	13	8		.179	0	1	2 2	2 3			-
20 Hodges, Thomas	1	1	1	4	.000	0			0	2 0		-	0	-		Apfelbach, Karl	3	7	6		.067	1	1	2 (-
5 Saeta, Michael	3	1	Ō		1.000	18		1	õ	3 0			Ő	-		Saeta, Michael	3	Ó	ŏ		.000	Ô	2		2			
6 Pikula, Tucker	3	0	0	0	.000	0		2	0	0 0	0 0	0	0	-	6	Pikula, Tucker	3	0	0		.000	0		0 0	0		o o	-
10 Dominguez, Reid	3	5	5	17	.000	1	0	1	0	4 (0 (0	0	-	10	Dominguez, Reid	2	0	0	0	.000	0	0	0 0) 1	0 0	0 0	-
11 Parker, David	1	0	0	0	.000	0	0	0	1	1 (0 (0	0	-	12	Hoffman, Dillon	3	0	0	0	.000	3			10	0 0	0 0	-
12 Hoffman, Dillon	2	0	0	0	.000	3	0	0	2	6 (0 (0	0	-		Totals	3	44	19	88	.284	40	5	11 4	1 26	0 8	1 0	-
16 Apfelbach, Karl	2	0	0	0	.000	0			0	1 (0 (0	0	-	_											· · · _ · · ·		
Totals		36	20	84	.190	35	6	17	3 3	0 0) 6	2	0	-		eam Attack By Set								TOT	AL TE	AM BLOCKS	5: 4.0	
	3	20	20	0.																								
Team Attack By Set Set K E TA Pct 1 9 6 23 .130 2 12 7 31 .161 3 15 7 30 .267	3	30	Site: Date	: Irvine : Jan :	e, Cali 29, 20)16 .	Atten	vents id: 1	549	er) Time			3.0			K E TA Pct 1 15 7 31 .258 2 18 8 33 .303 3 11 4 24 .292			Date	: Irvine, 2: Jan 3 2:rees: K	0, 20	16 A	Atten	d: 11	56 T	, ime: 1:31		

#10 UC Santa I		he A	Autom	all Box ated S BYU (I	core	Book	16 a	t Pr	ovo	, Uta	h)			#10 UC Santa I		The /	\uto	mat	Box ed Sc ′U (Fe	orel	Book	.6 a	t Pro	ovo, I	Utał	1)
			Attac		1	Serve		- 1		ock					- 1			tack			Serve			Bloc		
# UC Santa Barbara	S	к	ET			SA SE						Pts	#		S	K		TA	Pct	Ast	SA SE			BS BA		BH
7 Austin Kingi	3	7	3 2			0 1	0	9	0	2 0		-	7		3	8	3	20	.250	1	0 1	0	2	0 2		0
10 Jacob Delson	3	5	4 2			0 2		6	0	5 0		-	1		3	4	4	16	.000	0			7	0 2		0
13 Connor Drake	3	5	1 1			0 1	0	0	0	5 1	0	-	1		1	0	0	2	.000	0	0 0		1	0 0		0
17 Matt Marsh	3	8	7 2			0 4		2		1 1	0	-	-	7 Matt Marsh	3	11	7	27	.148	0	0 2	0	4	0 0		0
20 Ryan Hardy	3	5		6 .83		0 2		1	0	4 0	0			0 Ryan Hardy	3	7	1	12	.500	0	0 0		0	0 3		0
22 Jonah Seif	-	1		5 .00		0 3		10	0	3 0	1	-		2 Jonah Seif	3	2	0	3	.667	35	0 4	0	2	0 3		0
3 Bobby Curtis	1	0		00.00		0 0 1	0	0	0	0 0		-	3		1	0	0	0	.000	0	0 0 0	0	0	0 0	0	0
4 Drew Pion 16 Havden Boehle	3	0		0.00		0 0		0	0	0 0		-	4		1	0	0	0	.000	0	0 1		0	0 0		0
16 Hayden Boehle 18 Parker Boehle	3	0		0.00		0 0		2	0	0 0				2 Corev Chavers	1	0	0	2	.000	0	0 1		0	0 1	0	0
Totals	3	31	16 9					33		20 2		-		6 Havden Boehle	2	0	0	2	.000	0	0 0		2	0 0		0
TOLAIS	21	51	10 9	1 .10	21 21	0 14	1	221	1.	20 2	1 1	-		8 Parker Boehle	3	0	0	0	.000	0		1	0	0 0		0
Team Attack By Set						г	OTAI	TEA	M BI	OCKS	: 11.0			4 Henri Cherry	2	5	1	6	.667	0	0 0		0	0 2	Ö	0
Set K E TA Pct														Totals	2	37	16	88	.239	36			18	0 13	2	0
1 9 5 24 .167			SET SC	ORES		1 2	2 3	Te	eam F	lecord	s:			Totals	51	57	10	00	.2551	501	0 11	1 -1	101	0 15	-1	0
2 10 7 29 .103			UC San	ta Barba	ra (0)	20 16	5 24	8-	4, 4-	3 MPS	F			Team Attack By Set							Т	ΟΤΑΙ	TEA	M BLOO	CKS:	6.5
3 12 4 38 .211			BYU (3))		25 25	5 26	7-	2, 5-	2 MPS	F			Set K E TA Pct												
													_	1 11 5 30 .200			SET	SCOR	ES			3	Те	am Reo	cords	:
														2 17 6 31 .355			UC S	Santa I	Barbara	(0)	17 23		8-	5, 4-4	MPSF	
														3 9 5 27 .148			BYU	(3)			25 25	25	8-3	2, 6-2	MPSF	
			Attac	k		Serve				ock																
# BYU	s	к	ET			SA SE	RE	Dig	BS E	BA BE	BH	Pts														
1 Price Jarman	3	5	0	9.55		0 1		2	1	5 0	0	-														
4 Leo Durkin	3	0		1 .00		0 2		7	0	2 0	1	-						tack			Serve			Bloc		
10 Jake Langlois	3	13	4 2			0 1	0	4	0	2 1		-	#	BYU	S	к	E	TA	Pct		SA SE		Dig	BS BA		BH
13 Ben Patch	3	16	63			0 5		9	0	2 0		-	1		3	6	1	9	.556	0	0 1		2	1 6		0
15 Brenden Sander	3	7	2 1			1 4		5	0	2 0	0	-	4		3	1	0	2	.500	38	0 0		3	0 3		1
23 Michael Hatch	3	3		6.33		0 1	0	1	0	1 1	0	-	1	0 Jake Langlois	3	11	1	18	.556	0	0 1	0	3	0 2		0
5 Kiril Meretev	1	0		0.00		0 0		0	0	0 0	0	-		3 Ben Patch	3	11	1	21	.476	0	0 3		5	0 1		0
8 Erik Sikes	3	0		0.00		0 0		7	0	0 0	0	-	1		3	15	3	22	.545	1	1 3		5	0 6		0
11 Matt Underwood	1	0		0.00		0 0		0	0	0 0		-	2		3	2	0	4	.500	0			2	1 3	1	0
18 Robbie Sutton	1	0		00.00		0 1	0	0	0	0 0	0	-	5		2	0	1		-1.000	0	0 0	0	0	0 0		0
Totals	3	44	13 9	4 .33	0 43	1 15	0	35	1 :	14 2	1	-	8		3	0	0	0	.000	3	0 0		6	0 0		0
Team Attack By Set						-		TEA	MDI	OCKS				6 Tim Dobbert	3	0	1		-1.000	0	0 0	0	0	0 0	0	0
							UTAL	. TEA		UCKS	. 8.0		1	8 Robbie Sutton	3	0	0	0	.000	1	1 0	0	1	0 0	0	0
<u>Set K E TA Pct</u> 1 15 5 26 .385			Sito: D	rovo, Ut	ah (Sm	ith Field	dhous	2						Totals	3	46	8	78	.487	43	28	0	27	2 21	2	1
2 14 2 26 .462				eb 05, 2					me 1	h 28r	m			Team Attack By Set							т	OTA	TEΔ	M BLOO	~K2.	12 4
3 15 6 42 .214				es: Mike								a		Set K E TA Pct								UTA		DEOU		12.0
5 15 0 42 .214			INCIEI E	.s. Plike	1 011151	, Dapii	IIC NO		,	Su Ke	Rudon	u	_	JCC IN LIA FUL						10	11. E. 1.					

				Δti	ack			Sei	ve	1		B	loci	د I	- 1	
#	UC Santa Barbara	s	к	E	TA	Pct	Ast		SE	RF	Dig				вн	Pts
7	Austin Kingi	3	8	3	20	.250	1	0	1	0	2	0	2	0	0	
10	Jacob Delson	3	4	4	16	.000	0	0	2	Ő	7	0	2	0	0	-
13		1	0	0	2	.000	Ő	Ő	0	ŏ	1	Ő	õ	ŏ	ŏ	-
17		3	11	7	27	.148	0	0	2	0	4	0	0	0	0	-
20		3	7	1	12	.500	Ō	0	0	Õ	0	Ō	3	2	Ő	-
22	Jonah Seif	3	2	0	3	.667	35	0	4	0	2	0	3	0	0	-
3	Bobby Curtis	1	0	0	0	.000	0	0	0	0	0	0	0	0	0	-
4	Drew Pion	1	0	0	0	.000	0	0	1	0	0	0	0	0	0	-
6	Spencer Buckley	1	0	0	0	.000	0	0	0	1	0	0	0	0	0	-
12	Corey Chavers	1	0	0	2	.000	0	0	1	0	0	0	1	0	0	-
16	Hayden Boehle	2	0	0	0	.000	0	0	0	0	2	0	0	0	0	-
18	Parker Boehle	3	0	0	0	.000	0	0	0	1	0	0	0	0	0	-
24	Henri Cherry	2	5	1	6	.667	0	0	0	0	0	0	2	0	0	-
	Totals	3	37	16	88	.239	36	0	11	2	18	0	13	2	0	-
	1 11 5 30 .200				SCOR			1	2	3		am				
	2 17 6 31 .355 3 9 5 27 .148			UC S BYU		Barbara	(0)		23 25	14 25		-5, 4 -2, 6				
	3 9 5 27 .148			BYU		Barbara	(0)	25 25	25 ve	25	8-	2,6	-2 M	4PSI		
		s	к	BYU Ati	(3) tack TA	Pct	Ast	25 Sei	25 ve SE	25 RE	8. Dig	2,6	-2 M	4PSI	вн	Pts
#	3 9 5 27 .148 BYU Price Jarman	3	6	BYU Att E	(3) tack <u>TA</u> 9	Pct .556	Ast	25 Sei SA 0	25 ve <u>SE</u> 1	25 RE 0	8. Dig	2,6 BS 1	-2 N Hoci BA 6	4PSI	BH	-
#	3 9 5 27 .148 BYU Price Jarman Leo Durkin	3		BYU Ati	(3) tack TA	Pct .556 .500	Ast 0 38	25 Sei SA 0	25 ve SE 1 0	25 RE 0 0	8. Dig 2 3	2,6 BS 1 0	-2 N Block BA 6 3	4PSI	BH 0	
# 1 4 10	3 9 5 27 .148 BYU Price Jarman Leo Durkin Jake Langlois	3 3 3	6 1 11	BYU Atte 1 0 1	(3) tack TA 9 2 18	Pct .556 .500 .556	Ast 0 38 0	25 Sei SA 0 0	25 ve SE 1 0 1	25 RE 0 0	8- Dig 2 3 3	-2, 6 BS 1 0 0	BA 6 3	4PSI 6 0 0 1	BH 0 1 0	-
# 1 4 10 13	3 9 5 27 .148 BYU Price Jarman Leo Durkin Jake Langlois Ben Patch	3 3 3 3	6 1 11 11	BYU Att E 1 0 1 1	(3) tack TA 9 2 18 21	Pct .556 .500 .556 .476	Ast 0 38 0 0	25 Sei SA 0 0 0 0	25 SE 1 0 1 3	25 RE 0 0 0	8- Dig 2 3 3 5	2,6 BS 1 0 0	6 3 1	4PSI 6 0 0 1 0	BH 0 1 0 0	-
# 1 4 10 13 15	3 9 5 27 .148 BYU Price Jarman Leo Durkin Jake Langlois Ben Patch Brenden Sander	3 3 3 3 3	6 1 11 11 15	BYU Att E 1 0 1 1 3	(3) tack TA 9 2 18 21 22	Pct .556 .500 .556 .476 .545	Ast 0 38 0 1	25 Sei SA 0 0 0 0 1	25 SE 1 0 1 3 3	25 RE 0 0 0 0 0	8- Dig 2 3 3 5 5	-2, 6 BS 1 0 0 0	6 3 2 1 6	4PSI 6 0 0 1 0 0	BH 0 1 0 0 0	-
# 1 4 10 13 15 23	3 9 5 27 .148 BYU Price Jarman Leo Durkin Jake Langlois Ben Patch Brenden Sander Michael Hatch	3 3 3 3 3 3	6 1 11 11 15 2	BYU Att 1 0 1 1 3 0	(3) tack TA 9 2 18 21 22 4	Pct .556 .500 .556 .476 .545 .500	Ast 0 38 0 0 1	25 Sei SA 0 0 0 1 0 1	25 SE 1 0 1 3 3 0	25 RE 0 0 0 0 0 0 0	8- Dig 2 3 5 5 2	2,6 BS 1 0 0 0 1	6 3 2 1 6 3	4PSI 6 0 0 1 0 1 0 1	BH 0 1 0 0 0 0	-
# 1 4 10 13 15 23 5	3 9 5 27 .148 BYU Price Jarman Leo Durkin Jake Langlois Ben Patch Brenden Sander Michael Hatch Kiril Meretev	3 3 3 3 3 3 2	6 1 11 11 15 2 0	BYU Att E 1 0 1 1 3 0 1	(3) tack TA 9 2 18 21 22 4 1	Pct .556 .500 .556 .476 .545 .500 -1.000	Ast 0 38 0 1 0 0	25 Sei SA 0 0 0 0 1 0 0 0	25 SE 1 0 1 3 3 0 0	25 RE 0 0 0 0 0 0 0 0 0 0 0 0 0	8- Dig 2 3 3 5 5 2 0	2,6 BS 1 0 0 0 1 0	6 3 2 1 6 3 0	4PSI 6 0 1 0 1 0 1 0 0	BH 0 1 0 0 0 0 0 0	-
# 1 4 10 13 15 23 5 8	3 9 5 27 .148 BYU Price Jarman Leo Durkin Jake Langlois Ben Patch Brenden Sander Michael Hatch Kiril Meretev Erik Sikes	3 3 3 3 3 3 2 3 3	6 1 11 15 2 0 0	BYU Att E 1 0 1 3 0 1 0 1 0	(3) tack TA 9 2 18 21 22 4 1 0	Pct .556 .500 .556 .476 .545 .500 -1.000 .000	Ast 0 38 0 1 0 0 3	25 Sei SA 0 0 0 0 1 0 0 0 0 0	25 SE 1 0 1 3 3 0 0 0 0	25 RE 0 0 0 0 0 0 0 0 0 0 0 0 0	8- Dig 2 3 3 5 5 2 0 6	2,6 BS 1 0 0 0 1 0 0 1 0 0	6 3 2 1 6 3 0 0	4PS 6 0 0 1 0 0 1 0 0 1 0 0 0 0 1 0 0 0 0 0 0 0 0 0 0 0 0 0	BH 0 1 0 0 0 0 0 0 0	
# 1 4 10 13 15 23 5 8 16	3 9 5 27 .148 BYU Price Jarman Leo Durkin Jake Langlois Ben Patch Brenden Sander Michael Hatch Kiril Meretev Erik Sikes Tim Dobbert	3 3 3 3 3 3 2 3 3 3 3 3 3	6 1 11 15 2 0 0 0	BYU Att 1 0 1 1 3 0 1 0 1 0	(3) tack TA 9 2 18 21 22 4 1 0 1	Pct .556 .500 .556 .545 .500 -1.000 .000 -1.000	Ast 0 38 0 1 0 0 3 0 0 3 0	25 SA 0 0 0 0 1 0 0 0 0 0 0 0 0	25 SE 1 0 1 3 3 0 0 0 0 0 0	25 RE 0 0 0 0 0 0 0 0 0 0 0 0 0	8 Dig 2 3 5 5 2 0 6 0	2, 6 BS 1 0 0 0 1 0 0 0 0 0 0 0 0 0 0 0 0 0	Block BA 6 3 2 1 6 3 0 0 0 0	4PSI 6 8 8 8 0 0 0 1 0 0 0 0 0 0 0 0 0 0 0 0 0	BH 0 1 0 0 0 0 0 0 0 0 0	
# 1 4 10 13 15 23 5 8 16	3 9 5 27 .148 BYU Price Jarman Leo Durkin Jake Langlois Ben Patch Brenden Sander Michael Hatch Kiril Meretev Erik Sikes	3 3 3 3 3 3 2 3 3	6 1 11 15 2 0 0	BYU Att E 1 0 1 3 0 1 0 1 0	(3) tack TA 9 2 18 21 22 4 1 0	Pct .556 .500 .556 .476 .545 .500 -1.000 .000	Ast 0 38 0 1 0 0 3	25 Sei SA 0 0 0 0 1 0 0 0 0 0	25 SE 1 0 1 3 3 0 0 0 0	25 RE 0 0 0 0 0 0 0 0 0 0 0 0 0	8- Dig 2 3 3 5 5 2 0 6	2,6 BS 1 0 0 0 1 0 0 1 0 0	6 3 2 1 6 3 0 0	4PS 6 0 0 1 0 0 1 0 0 1 0 0 0 0 1 0 0 0 0 0 0 0 0 0 0 0 0 0	BH 0 1 0 0 0 0 0 0 0	

Volleyball Box Score The Automated ScoreBook #3 BYU vs Princeton (Feb 12, 2016 at Princeton, NJ)

	1		Att	ack			Se	rve	i I		E	Block	۲ I			
# BYU	s	к	Е	ТА	Pct	Ast	SA	SE	RE	Dig	BS	ва	BE	BH	Pts	#
1 Price Jarman	3	6	1	8	.625	0	0	1	0	2	0	9	1	0	-	1
4 Leo Durkin	2	1	0	2	.500	20	0	1	0	2	0	5	1	0	-	4
5 Kiril Meretev	3	7	1	15	.400	1	0	2	2	3	0	0	0	0	-	5
15 Brenden Sander	3	6	0	9	.667	0	0	4	1	3	0	5	0	1	-	10
16 Tim Dobbert	3	14	2	24	.500	1	1	1	0	0	0	3	0	0	-	16
23 Michael Hatch	3	2	0	6	.333	1	0	0	0	0	0	5	0	0	-	2
2 Carson Heninger	2	0	0	1	.000	0	0	0	0	0	0	0	0	0	-	3
8 Erik Sikes	3	0	0	0	.000	2	0	0	1	6	0	0	0	0	-	8
18 Robbie Sutton	1	0	0	0	.000	6	0	0	0	1	0	2	0	0	-	14
Totals	3	36	4	65	.492	31	1	9	4	17	0	29	2	1	-	17
Team Attack By Set Set K E TA Pct								т	ΟΤΑ	L TEA	M B	LOC	KS:	14.5		18
1 16 1 24 .625 2 11 1 22 .455 3 9 2 19 .368			BYU	(3)			1 25 22		25	9	2	Rec	ora	5		
. Deinesten				ack			Se				-	Block	- 1			
# Princeton	s	ĸ	E	ТА	Pct	Ast	SA	SE		Dig	BS	BA	BE	вн	Pts	
1 Andrew, Billy	3	4	E 3	TA 11	.091	0	SA 3	SE 6	0	1	BS 0	BA 0	BE	0	-	
1 Andrew, Billy 3 Schindele-Murayama A	3	4	E 3	TA 11 4	.091 .250	0	SA 3 0	SE 6 0	0	1	BS 0	BA 0	BE 1 0	0	-	
1 Andrew, Billy 3 Schindele-Murayama A 6 Ratter, Kendall	3 3 3	4 2 12	E 3 1 6	TA 11 4 23	.091 .250 .261	001	SA 3 0 1	SE 6 0 4	0 0 0	1 0 1	BS 0 0	BA 0 0	BE 1 0 1	0 0 0	-	
1 Andrew, Billy 3 Schindele-Murayama A 6 Ratter, Kendall 21 May, Jonah	3 3 3 3	4 2 12 2	E 3 1 6 0	TA 11 4 23 4	.091 .250 .261 .500	0 0 1 39	SA 3 0 1 0	SE 6 0 4 2	0 0 0	1 0 1 3	BS 0 0 0	BA 0 0 0 0 0	BE 1 0 1 0	0 0 0	-	1
1 Andrew, Billy 3 Schindele-Murayama A 6 Ratter, Kendall 21 May, Jonah 23 Stearns, Devin	3 3 3 3 3	4 2 12 2 10	E 3 1 6 0 7	TA 11 4 23 4 23	.091 .250 .261 .500 .130	0 0 1 39 1	SA 3 0 1 0 0	SE 6 0 4 2 0	0 0 0 1	1 0 1 3 3	BS 0 0 0 0 0 0 0 0	BA 0 0 0 0 0 0 0 0	BE 1 0 1 0 0	0 0 0 0	-	1 2
1 Andrew, Billy 3 Schindele-Murayama A 6 Ratter, Kendall 21 May, Jonah 23 Stearns, Devin 36 Thiemann, Kurt	3 3 3 3 3 3 3	4 2 12 2 10 14	E 3 1 6 0 7 3	TA 11 4 23 4 23 19	.091 .250 .261 .500 .130 .579	0 1 39 1 0	SA 3 0 1 0 0 0 0	SE 6 0 4 2 0 4	0 0 0 1 0	1 0 1 3 3 5	BS 0 0 0 0 0 0 0 0 0 0 0 0 0 0 0 0 0 0 0	BA 0 0 0 0 0 0 0 0 0 0 0 0 0 0 0 0 0 0 0	BE 1 0 1 0 0 1	0 0 0 0 0	-	2 5
Andrew, Billy Schindele-Murayama A Ratter, Kendall May, Jonah Stearns, Devin Thiemann, Kurt Bagnell, Michael	3 3 3 3 3 3 3 3	4 2 12 2 10 14 0	E 3 1 6 0 7 3 0	TA 11 4 23 4 23 19 0	.091 .250 .261 .500 .130 .579 .000	0 1 39 1 0	SA 3 0 1 0 0 0 0 0	SE 6 0 4 2 0 4 0 4 0	0 0 0 1 0 0	1 0 1 3 5 8	BS 0 0 0 0 0 0 0 0 0 0 0 0 0 0 0 0 0 0 0	BA 0 0 0 0 0 0 0 0	BE 1 0 1 0 0 1 0	0 0 0 0 0 0	-	1 2 5 9
1 Andrew, Billy 3 Schindele-Murayama A 6 Ratter, Kendall 21 May, Jonah 23 Stearns, Devin 36 Thiemann, Kurt 2 Bagnell, Michael	3 3 3 3 3 3 3	4 2 12 2 10 14	E 3 1 6 0 7 3	TA 11 4 23 4 23 19	.091 .250 .261 .500 .130 .579	0 1 39 1 0	SA 3 0 1 0 0 0 0	SE 6 0 4 2 0 4	0 0 0 1 0	1 0 1 3 3 5	BS 0 0 0 0 0 0 0 0 0 0 0 0 0 0 0 0 0 0 0	BA 0 0 0 0 0 0 0 0 0 0 0 0 0 0 0 0 0 0 0	BE 1 0 1 0 0 1	0 0 0 0 0	-	1 2 5
1 Andrew, Billy 3 Schindele-Murayama A 6 Ratter, Kendall 21 May, Jonah 23 Stearns, Devin 36 Thiemann, Kurt 2 Bagnell, Michael 17 Fuerst, Mike	3 3 3 3 3 3 3 1	4 2 2 10 14 0 0	E 3 1 6 0 7 3 0 1 21 Site:	TA 11 4 23 4 23 19 0 1 85	.091 .250 .261 .500 .130 .579 .000 -1.000	0 0 1 39 1 0 1 42	SA 3 0 1 0 0 0 0 0 0 4 illon	SE 6 0 4 2 0 4 0 4 0 0 16 T Gyr	0 0 1 0 0 1 1 0 0 1	1 0 1 3 5 8 0 21 L TEA	BS 0 0 0 0 0 0 0 0 0 0	BA 0 0 0 0 0 0 0 0 0 0 0 0 0 0 0 0 0 0 0	BE 1 0 1 0 0 1 0 0 3 KS:	0 0 0 0 0 0 0 0 0	-	1 2 5 9

Volleyball Box Score The Automated ScoreBook BYU vs NJIT (Feb 13, 2016 at Newark, NJ)

	BYUVSI	ITCN	(ге	013	, 201	ь ат	ne	wa	rк,	NJ)					
		1	Δt	tack			Sei	ve	1 1		l e	Bloc	k	- I	
# BYU	s	к	E	TA	Pct	Ast			RE	Dig				вн	Pts
1 Price Jarm	nan 3	7	0	10	.700	0	0	0	0	0	0	1	0	0	-
4 Leo Durki			0	0	.000	21	0	2	0	1	0	1	1	0	-
5 Kiril Mere	tev 3	1	4	11	273	1	0	2	0	4	0	2	0	0	-
10 Jake Lang	lois 3	10	3	25	.280	1	1	2	2	5	0	5	1	0	-
16 Tim Dobb	ert 3	12	5	23	.304	0	1	2	0	7	1	8	0	0	-
23 Michael H	atch 3	2	0	5	.400	1	0	1	0	5	0	9	0	0	-
3 Evan Cha	ng 1	0	0	0	.000	0	0	0	0	0	0	0	0	0	-
8 Erik Sikes	3	0	0	0	.000	0	0	0	2	8	0	0	0	0	-
14 Tyler Hute	chins 2	1	1	3	.000	0	0	0	0	2	0	0	0	0	-
17 Joseph Gr	rosh 2	1	0	1	1.000	0	0	0	0	1	0	1	0	0	-
18 Robbie Su		0	0	0	.000	8	1	0	1	1	0	0	0	0	-
21 Christian	Rupert 1	0	1	1	-1.000	0	0	0	0	0	0	0	0	0	-
Totals	3	34	14	79	.253	32	3	9	5	34	1	27	2	0	-
Team Attac	k By Set							т	οτα		мв			14.5	
	TA Pct											LOC		14.5	
	27 .333		SET	sco	RES		1	2	3	Т	eam	Rec	ord	s:	
2 10 3	27 .259		BYU	(3)			25	25	25	10	0-2				
	25 .160		NJIT				22	19	19	0-	-8				
		1	At	tack			Sei	rve			E	Block	k		
# NJIT	s	к	Е	ТА	Pct	Ast	SA	SE	RE	Dig	BS	ва	BE	BH	Pts
1 Jabarry G	oodridge 3	11	9	32	.062	0	0	2	1	2	1	1	0	0	-
2 Luke Robl	be 3	6	1	13	.385	0	1	2	0	0	0	4	2	0	-
5 Raymond	Kowalski 3	9	5	21	.190	0	1	5	0	7	0	2	1	0	-
9 Cameron	Tait 3	0	0	1	.000	24	0	0	0	3	0	1	0	2	-
14 TJ Jurko	3		3	16	.062	0	2	5	0	6	0	0	0	0	-
15 Kevin Myr	ren 3	2	0	3	.667	0	0	2	1	1	0	0	0	0	-
4 Ricardo W	/hitaker 1	0	0	0	.000	5	1	0	0	0	0	0	0	0	-
6 Chris Wise	e 3	0	0	0	.000	1	0	0	1	6	0	0	0	0	-
8 Tyler Brar	ndow 2	0	0	0	.000	0	0	0	0	0	0	0	0	0	-
10 Brad Thel	e 2	0	0	0	.000	0	0	1	0	0	0	0	0	0	-
12 Daniel Lei	ung 1	0	0	0	.000	0	0	0	0	0	0	0	0	0	-
Totals	3	32	18	86	.163	30	5	17	3	25	1	8	3	2	-
Team Attac								т	ΟΤΑ	L TEA	AM B	BLOC	KS:	5.0	
	TA Pct							-							
1 12 4	24 .333		Site	: Nev	vark, NJ	(Flei	sher	- Cei	nter)					

2 10 7 37 .081 3 10 7 25 .120

Date: Feb 13, 2016 Attend: 500 Time: 1:30pm Referees: Kevin Ball, Greg Cwiekala, Jim Findura

#2 BYU vs #1	The	Aut	omat	l Box ted So eb 19	core	Book		ersi	de, C	Calif.	.)			#2 BYU vs #1	-	he /	Auto	mat	Box ed Sc b 20,	orel	Bool		versi	de,	Calif.)	
	1	A	ttack			Serve	•		Ble	ock							Att	ack		1	Serv	/e	1		Block		
# BYU	S I	(E	ТА	Pct	Ast	SA S			BS B	BA BE	E BH	Pts	#	BYU	S	к	E	TA	Pct	Ast	SA :	SE RE	E Dig	BS	BA BE	BH	Pts
1 Price Jarman	3 (5 (.857	0		0 0			1 0	0 0	-	1	Price Jarman	3	4	2	6	.333	0	1	2 1				0	-
4 Leo Durkin	3			.000	45		1 0	4		1 () 1	-	4	Leo Durkin	3	0	0	0	.000	27	1	0 0					-
10 Jake Langlois	3 1			.611	1		1 2	9		0 0		-	10	Jake Langlois	3	11	3	19	.421	0	1	2 (-
13 Ben Patch	3 1			.379	0		4 0	3		2 0		-	13	Ben Patch	3	5	2	11	.273	1	3	6 0		0		0	-
15 Brenden Sander	3 1			.471	0		3 1	1		3 (-	15	Brenden Sander	3	10	1	18	.500	0	1	4 3					-
23 Michael Hatch	3 4			.667	0		1 0			4 0		-	23		3	4	0		1.000	0	0	1 (-
3 Evan Chang	1 (.000	0		0 0			0 0		-	5	Kiril Meretev	2	0	0	0	.000	1	0	0 0					-
5 Kiril Meretev	2 (.000	0		0 0			0 0		-	8	Erik Sikes	3	0	0	0	.000	1	0	0 2			0 0		-
8 Erik Sikes	3 (.000	2		0 0			0 0		-		Tim Dobbert	3	2	1	4	.250	1	0	2 (0 0		-
16 Tim Dobbert	2 0			.000	0		0 0			0 0		-	18	Robbie Sutton	3	0	0	0	.000	4	0	0 (0	0 0	<u> </u>	-
18 Robbie Sutton	2 (.000	0		0 0	0	0	0 0	/	-		Totals	3	36	9	62	.435	35	7	17 6	5 15	0	16 1	0	-
Totals	3 5	0 10	80	.500	48	8 1	0 3	21	0 1	11 (0 1	-	-	and Attack By Cat								тот					
Team Attack By Set							TOT		AM BI	ocve				eam Attack By Set et K E TA Pct								101	ALIE		BLOCKS	: 8.0	
Set K E TA Pct							1017		AIM DL	UCKS	5. 5.5			1 10 4 23 .261			SET	SCOR	FS		1	2	3 1		Record	le•	
1 16 5 26 .423		SE	T SCO	DES		1	2 3	а т <i>и</i>	eam R	ecor	de.			2 12 1 20 .550			BYU		20			25 2			8-2 in		
2 19 2 26 .654			U (3)	120		25 2					MPSF			3 14 4 19 .526				Baptist	(0)			18 1			3-9 in №		
3 15 3 28 .429			l Baptis	t (0)		19 2			-8, 3-					5 14 4 15 .520			001 0	Jupubu	(0)		20			, ,,,,			
				- (-)																							
# Cal Baptist	s	A	ittack	Pct	Ast	Serve SA S		Dig		ock BA BE	вн	Pts	_	Cal Baptist	s	<u>к</u>		ack TA	Pct	Ast	Serv SA :	SE RE		BS	Block BA BE		Pts
<u># Cal Baptist</u> 1 Rocky DeLvon	5	A C E	ttack	Pct		SA S	E RE		BS B			Pts	# 1 4	Cal Baptist Rocky DeLyon Arturo Iolesias		5	E	TA 12	Pct .167 1.000	1	SA	SE RE	2 3	BS	BA BE	0	Pts - -
		4 5 2	ttack	.,	4	SA S	E RE	5	BS E	BA BE	0 (Pts -	1 4	Rocky DeLyon	3		Е 3	TA 12	.167	Ast 1 22 1	SA :	SE RE	2 3	BS	BA BE 0 0	0	-
1 Rocky DeLyon	3 (4 5 2 3 (ttack TA 16 4	Pct .250	4	SA S 1 0	E RE	5	BS B 0	3A BE	0 0	-	1 4	Rocky DeLyon Arturo Iglesias Roy Powell	3	5 2	E 3 0	TA 12 2	.167 1.000	1 22	SA 3	SE RE	2 3 0 3 1 2	BS 0 0	BA BE 0 0 1 0 1 0	0 0 0	-
1 Rocky DeLyon 4 Arturo Iglesias	3 3 3 3	A 5 2 3 () 1 1 5 1	TA	Pct .250 .750	4 30	SA S 1 0 0	E RE 2 2 0 0	5 2 0	BS E 0 0	1 0 1 0	0 0 0 0	-	1 4 12	Rocky DeLyon Arturo Iglesias Roy Powell Jackson Burge	3 3 2	5 2 5	E 3 0 4	TA 12 2 11	.167 1.000 .091	1 22 1	SA 9 4 0	SE RE 1 2 1 0 2 1	2 3 0 3 1 2 0 0	BS 0 0 0	BA BE 0 0 1 0 1 0 3 0	0 0 0	-
1 Rocky DeLyon 4 Arturo Iglesias 10 Kevin Vaz	3 3 3	A 5 2 3 () 1 1 5 1	ttack TA 16 4 4 10	Pct .250 .750 .000	4 30 0	SA S 1 0 1 1 1 1 1 1 1 1 1 1 1 1 1 1 1 1 1	E RE 2 2 0 0 0 0	5 2 0	BS E 0 0 0	1 0 1 0 1 0) 0) 0) 0) 0	-	1 4 12 14	Rocky DeLyon Arturo Iglesias Roy Powell Jackson Burge	3 3 2 3	5 2 5 6	E 3 0 4 1	TA 12 2 11 9	.167 1.000 .091 .556	1 22 1 0	SA 9 4 0 1 0	SE RE 1 2 1 0 2 1 2 0	2 3 0 3 1 2 0 0 1 0	BS 0 0 0 0	BA BE 0 0 1 0 1 0 3 0 0 0	0 0 0 0	-
1 Rocky DeLyon 4 Arturo Iglesias 10 Kevin Vaz 14 Jackson Burge	3 3 3 3	A 5 2 3 0 1 1 5 1 1 3	ttack TA 16 4 4 10 19	Pct .250 .750 .000 .500 .421 .222	4 30 0 0	SA S 1 0 1 1 0	E RE 2 2 0 0 0 0 3 0 3 0 0 4 0 1	5 2 0 0 3 0	BS E 0 0 0 1	BA BE 1 (1 1 (1 1 (1 2 (1)	0 0 0 0 0 0 0 0 0 0	-	1 4 12 14 17	Rocky DeLyon Arturo Iglesias Roy Powell Jackson Burge Luis Palos	3 3 2 3 3	5 2 5 6 0	E 3 0 4 1 4	TA 12 2 11 9 5	.167 1.000 .091 .556 800	1 22 1 0 0	SA 9 4 0 1 0 0	SE RE 1 2 1 0 2 1 2 0 1 1	2 3 0 3 1 2 0 0 1 0 0 0	BS 0 0 0 0 0 0	BA BE 0 0 1 0 3 0 0 0 1 0	0 0 0 0 0	
1 Rocky DeLyon 4 Arturo Iglesias 10 Kevin Vaz 14 Jackson Burge 17 Luis Palos	3 3 3 3 3 3	A 5 2 3 0 1 1 5 1 1 3 1 3 1 3	TA 16 4 10 19 9	Pct .250 .750 .000 .500 .421	4 30 0 0	SA S 1 0 1 1 0 1 0	E RE 2 2 0 0 0 0 3 0 0 4	5 2 0 0 3 0	BS E 0 0 0 1 0	5A BE 1 0 1 0 1 0 2 0 4 0	0 0 0 0 0 0 0 0 0 0 0 0		1 4 12 14 17 20	Rocky DeLyon Arturo Iglesias Roy Powell Jackson Burge Luis Palos Enrique Garcia	3 3 2 3 3 3 3	5 2 5 6 0 6	E 3 0 4 1 4 1 4	TA 12 2 11 9 5 13	.167 1.000 .091 .556 800 .385	1 22 1 0 0 0	SA 9 4 0 1 0 0 1	SE RE 1 2 1 0 2 1 2 0 1 1 3 0	2 3 0 3 1 2 0 0 1 0 0 0 1 0 0 0 1 0	BS 0 0 0 0 0 0 0 0 0	BA BE 0 0 1 0 1 0 3 0 0 0 1 0 0 0 0 0 0 0	0 0 0 0 0 0	
1 Rocky DeLyon 4 Arturo Iglesias 10 Kevin Vaz 14 Jackson Burge 17 Luis Palos 20 Enrique Garcia	3 3 3 3 3 1 3	A 5 2 3 0 1 1 5 1 1 3 3 1 0 0	TA 16 4 10 19 9 0	Pct .250 .750 .500 .421 .222 .000 .000	4 30 0 0 0 1	SA S 1 0 1 0 1 0 0 0 0 0 0 0 0 0 0 0 0 0 0	E RE 2 2 0 0 0 0 3 0 4 0 0 0 0 0 0 1 0 0 0 1	5 2 0 0 3 0	BS E 0 0 0 1 0 0 0	A BE 1 0 1 0 1 0 2 0 4 0 5 0	0 0 0 0 0 0 0 0 0 0 0 0 0 0 0 0 0 0 0 0 0 0 0 0		1 4 12 14 17 20 3	Rocky DeLyon Arturo Iglesias Roy Powell Jackson Burge Luis Palos Enrique Garcia Rohit Paul	3 3 2 3 3 3 3 2	5 2 5 6 0 6 0	E 3 0 4 1 4 1 2	TA 12 2 11 9 5 13 3	.167 1.000 .091 .556 800 .385 667	1 22 1 0 0 0	SA 3 4 0 1 0 0 1 0	SE RE 1 2 1 0 2 1 2 0 1 1 3 0 3 1	2 3 3 1 2 0 0 1 0 1 0 1 0 1 0	BS 0 0 0 0 0 0 0 0 0 0 0 0	BA BE 0 0 1 0 1 0 3 0 0 0 1 0 0 0 0 0 0 0 0 0	0 0 0 0 0 0 0 0	
1 Rocky DeLyon 4 Arturo Iglesias 10 Kevin Vaz 14 Jackson Burge 17 Luis Palos 20 Enrique Garcia 3 Rohit Paul	3 3 3 3 1 3 1 3 3 3 3 3 3 3 3 3 3 3 3 3	A 5 2 3 0 1 1 5 1 1 3 3 1 0 0 0 0 0 0	TA 16 4 10 19 9 0 0 0	Pct .250 .750 .500 .421 .222 .000 .000	4 30 0 0 0 1 0	SA S 1 0 1 0 1 0 0 0 0 0 0 0 0 0 0 0 0 0 0	E RE 2 2 0 0 0 0 3 0 4 1 0 0 1 0 0 1 0 0	5 2 0 0 3 0 1	BS E 0 0 1 0 0 0 0 0 0 0	A BE 1 0 1 0 1 0 2 0 4 0 5 0 0 0	0 0 0 0 0 0 0 0 0 0 0 0 0 0 0 0 0 0 0 0 0 0 0 0 0 0	-	1 4 12 14 17 20 3 6	Rocky DeLyon Arturo Iglesias Roy Powell Jackson Burge Luis Palos Enrique Garcia Rohit Paul Emmett Enriques	3 3 2 3 3 3 2 3 2 3 2	5 2 5 6 0 6 0 0 1	E 3 0 4 1 4 1 2 0	TA 12 2 11 9 5 13 3 0 4	.167 1.000 .091 .556 800 .385 667 .000 .000	1 22 1 0 0 0 0 0 1 0	SA 9 4 0 1 0 0 1 0 0 0 0	SE RE 1 2 1 0 2 0 1 1 2 0 1 1 3 0 0 1	2 3 3 1 2 0 0 1 0 1 0 1 0 1 0	BS 0 0 0 0 0 0 0 0 0 0 0 0	BA BE 0 0 1 0 1 0 3 0 0 0 1 0 0 0 0 0 0 0 0 0	0 0 0 0 0 0 0 0	
Rocky DeLyon Arturo Iglesias Kevin Vaz Jackson Burge Jackson Burge Dis Palos Enrique Garcia Rohit Paul Ermett Enriques	3 3 3 1 3 1 3 3 3 3 3 3 3 3	A 5 2 3 0 1 3 3 1 0 0 0 0 0 0 0 0 0 0	TA 16 4 10 19 9 0 0 0	Pct .250 .750 .500 .421 .222 .000 .000	4 30 0 0 1 0 1 0	SA S 1 0 1 0 1 0 0 0 0 0 0 0 0 0 0 0 0 0 0	E RE 2 2 0 0 0 0 3 0 4 0 0 0 0 0 0 1 0 0 0 1	5 2 0 0 3 0 1	BS E 0 0 1 0 0 0 0 0 0	A BE 1 0 1 0 1 0 2 0 4 0 5 0 0 0	0 0 0 0 0 0 0 0 0 0 0 0 0 0 0 0 0 0 0 0 0 0 0 0 0 0 0 0		1 4 12 14 17 20 3 6	Rocky DeLyon Arturo Iglesias Roy Powell Jackson Burge Luis Palos Enrique Garcia Rohit Paul Emmett Enriques Cody Jackson	3 3 2 3 3 3 3 2	5 2 5 6 0 6 0 0 1	E 3 0 4 1 4 1 2 0	TA 12 2 11 9 5 13 3 0	.167 1.000 .091 .556 800 .385 667 .000	1 22 1 0 0 0 0 0 1 0	SA 9 4 0 1 0 0 1 0 0 0 0	SE RI 1 2 1 0 2 0 1 1 2 0 3 0 3 0 3 0 1 1	2 3 3 1 2 0 0 1 0 0 0 1 0 1 0 1 0 1 0 1 0	BS 0 0 0 0 0 0 0 0 0 0 0 0	BA BE 0 0 1 0 3 0 0 0 1 0 0 0 0 0 0 0 0 0 0 0 0 0 0 0 0 0 0 0	0 0 0 0 0 0 0 0 0	
1 Rocky DeLyon 4 Arturo Iglesias 10 Kevin Vaz 11 Jackson Burge 12 Luis Palos 20 Enrique Garcia 3 Rohit Paul 6 Emmett Enriques 7 Cody Jackson	3 3 3 3 1 3 1 3 3 3 3 3 3 3 3 3 3 3 3 3	A 5 2 3 0 1 3 3 1 0 0 0 0 0 0 0 0 0 0	TA 16 4 10 19 9 0 0 0 0 12	Pct .250 .750 .500 .421 .222 .000 .000	4 30 0 0 1 0 1 0 1 0 0	SA S 1 0 0 1 0 0 0 0 0 0 0 1 0 1 0 1 0 1 0 1	E RE 2 2 0 0 0 0 3 0 4 1 0 0 1 0 0 1 0 0	5 2 0 3 0 1 4 1 1	BS E 0 0 0 1 0 0 0 0 0 0 0	A BE 1 0 1 0 1 0 2 0 4 0 5 0 0 0 0 0	0 0 0 0 0 0 0 0 0 0 0 0 0 0 0 0 0 0 0 0 0 0 0 0 0 0 0 0 0 0		1 4 12 14 17 20 3 6 7	Rocky DeLyon Arturo Iglesias Roy Powell Jackson Burge Luis Palos Enrique Garcia Rohit Paul Emmett Enriques Cody Jackson Team Totals	3 3 2 3 3 3 2 3 2 3 2	5 2 5 6 0 6 0 0 1	E 3 0 4 1 4 1 2 0 1	TA 12 2 11 9 5 13 3 0 4	.167 1.000 .091 .556 800 .385 667 .000 .000	1 22 1 0 0 0 0 0 1 0	SA 9 4 0 1 0 0 1 0 0 0 0	SE RI 1 2 1 0 2 0 3 0 3 0 11 1 12 0 11 1 12 0 13 0 14 1 15 1 16 2	2 3 3 3 1 2 0 0 1 0 1 0 1 0 1 0 1 0 1 0 1 0	BS 0 0 0 0 0 0 0 0 0 0 0 0 0 0 0 0 0 0 0	BA BE 0 0 1 0 1 0 3 0 0 0 1 0 0 0		
1 Rocky DeLyon 4 Arturo Iglesias 10 Kevin Vaz 14 Jackson Burge 15 Jackson Burge 16 Enrique Garcia 3 Rohit Paul 6 Emmett Enriques 7 Cody Jackson 12 Roy Powell Totals Totals	3 3 3 1 3 1 3 3 3 3 3 3 3 3	A 5 2 3 0 1 3 3 1 0 0 0 0 0 0 0 0 0 0	TA 16 4 10 19 9 0 0 0 0 12	Pct .250 .750 .500 .421 .222 .000 .000 .000 .333	4 30 0 0 1 0 1 0 1 0 0	SA S 1 0 0 1 0 0 0 0 0 0 0 1 0 1 0 1 0 1 3 3	E RE 2 2 0 0 0 0 3 0 4 0 0 1 0 0 1 0 6 8	5 2 0 0 3 0 1 4 1 1 17	BS E 0 0 0 1 0 0 0 0 0 0 0 0 0 1 1 1 0 1 0 1 0 1	A BE 1 0 1 0 1 0 2 0 4 0 5 0 0 0 0 0 0 0 14 0	0 0 0 0 0 0 0 0 0 0 0 0 0 0 0 0 0 0 0 0 0 0 0 0 0 0 0 0 0 0 0 0		1 4 12 14 17 20 3 6 7	Rocky DeLyon Arturo Iglesias Roy Powell Jackson Burge Luis Palos Enrique Garcia Rohit Paul Emmett Enriques Cody Jackson Team Totals eam Attack By Set	3 3 2 3 3 3 2 3 2 3 2	5 2 5 6 0 6 0 0 1	E 3 0 4 1 4 1 2 0 1	TA 12 2 11 9 5 13 3 0 4	.167 1.000 .091 .556 800 .385 667 .000 .000	1 22 1 0 0 0 0 0 1 0	SA 9 4 0 1 0 0 1 0 0 0 0	SE RI 1 2 1 0 2 0 3 0 3 0 11 1 12 0 11 1 12 0 13 0 14 1 15 1 16 2	2 3 3 3 1 2 0 0 1 0 1 0 1 0 1 0 1 0 1 0 1 0	BS 0 0 0 0 0 0 0 0 0 0 0 0 0 0 0 0 0 0 0	BA BE 0 0 1 0 3 0 0 0 1 0 0 0 0 0 0 0 0 0 0 0 0 0 0 0 0 0 0 0		
1 Rocky DeLyon 4 Arturo Iglesias 10 Kevin Vaz 14 Jackson Burge 17 Luis Palos 20 Enrique Garcia 3 Rohit Paul 6 Emmett Enriques 7 Cody Jackson 12 Roy Powell Totals Team Attack By Set	3 3 3 1 3 1 3 3 3 3 3 3 3 3	A 5 2 3 0 1 3 3 1 0 0 0 0 0 0 0 0 0 0	TA 16 4 10 19 9 0 0 0 0 12	Pct .250 .750 .500 .421 .222 .000 .000 .000 .333	4 30 0 0 1 0 1 0 1 0 0	SA S 1 0 0 1 0 0 0 0 0 0 0 1 0 1 0 1 0 1 3 3	E RE 2 2 0 0 0 0 3 0 4 0 0 1 0 0 1 0 6 8	5 2 0 0 3 0 1 4 1 1 17	BS E 0 0 0 1 0 0 0 0 0 0 0	A BE 1 0 1 0 1 0 2 0 4 0 5 0 0 0 0 0 0 0 14 0	0 0 0 0 0 0 0 0 0 0 0 0 0 0 0 0 0 0 0 0 0 0 0 0 0 0 0 0 0 0 0 0		1 4 12 14 17 20 3 6 7 7	Rocky DeLyon Arturo Iglesias Roy Powell Jackson Burge Luis Palos Enrique Garcia Rohit Paul Emmett Enriques Cody Jackson Team Totals eam Attack By Set et K E TA Pct	3 3 2 3 3 3 2 3 2 3 2	5 2 5 6 0 6 0 0 1	E 3 0 4 1 4 1 2 0 1 1 16	TA 12 2 11 9 5 13 3 0 4 59	.167 1.000 .091 .556 800 .385 667 .000 .000	1 22 1 0 0 0 0 1 0 25	SA : 4 0 1 0 0 1 0 0 0 6	SE RE 1 2 1 0 2 1 2 0 1 1 3 0 3 1 0 1 3 0 16 7 TOT	2 3 3 1 2 0 0 1 0 0 0 1 0 1 0 1 0 1 0 1 0	BS 0 0 0 0 0 0 0 0 0 0 0 0 0 0 0 0 0 0 0	BA BE 0 0 1 0 1 0 3 0 0 0 1 0 0 0		
1 Rocky DeLyon 4 Arturo Iglesias 10 Kevin Vaz 14 Jackson Burge 15 Jackson Burge 16 Enrique Garcia 3 Rohit Paul 6 Emmett Enriques 7 Cody Jackson 12 Roy Powell Totals Totals	3 3 3 1 3 1 3 3 3 3 3 3 3 3	A 5 2 3 0 1 3 1 3 1 3 0 0 0 0 5 10 5 10	TA 16 4 10 19 9 0 0 0 0 0 12 74	Pct 250 .750 .000 .500 .421 .222 .000 .000 .000 .333 .351	4 30 0 0 1 0 1 0 1 0 36	SA S 1 0 0 1 0 0 0 0 0 0 0 1 3	E RE 2 2 0 0 0 0 3 0 4 0 0 1 0 0 1 0 6 8	5 2 0 3 0 1 4 1 1 17	BS E 0 0 0 1 0 0 0 0 0 0 1 1 2 0	A BE 1 0 1 0 1 0 2 0 4 0 5 0 0 0 0 0 0 0 14 0	0 0 0 0 0 0 0 0 0 0 0 0 0 0 0 0 0 0 0 0 0 0 0 0 0 0 0 0 0 0 0 0		1 4 12 14 17 20 3 6 7 7	Rocky DeLyon Arturo Iglesias Roy Powell Jackson Burge Luis Palos Enrique Garcia Rohit Paul Emmett Enriques Cody Jackson Team Totals Totals Team Attack By Set et K E TA Pct 1 7 7 19 .000	3 3 2 3 3 3 2 3 2 3 2	5 2 5 6 0 6 0 0 1	E 3 0 4 1 4 1 2 0 1 1 5 ite:	TA 12 2 11 9 5 13 3 0 4 59 River	.167 1.000 .091 .556 800 .385 667 .000 .000	1 22 1 0 0 0 1 0 25	SA : 4 0 1 0 0 1 0 0 6 (Van	SE RE 1 2 1 (0 2 1 2 (0 1 1 3 (0 3 1 0 1 3 (0 1 1 1 1 3 (0 1 1 1 1 1 1 1 1 1 1 1 1 1 1 1	2 3 3 1 2 0 0 1 0 0 0 1 0 1 0 1 0 1 0 1 0	BS 0 0 0 0 0 0 0 0 0 0 0 0 0 0 0 0 0 0 0	BA BE 0 0 1 0 1 0 3 0 0 0 1 0 0 0		
1 Rocky DeLyon 4 Arturo Iglesias 10 Kevin Vaz 14 Jackson Burge 15 Jackson Burge 20 Enrique Garcia 3 Rohit Paulo 6 Emmett Enriques 7 Cody Jackson 12 Roy Powell Totals Team Attack By Set Set K E TA 1 9 4 20 P 2.217	3 3 3 1 3 1 3 3 3 3 3 3 3 3	A 5 2 3 0 1 3 3 1 0 0 0 0 5 10 5 10 5 10 5 10 5 10 5 10 5 10 5 10 5 10	ttack TA 16 4 10 19 9 0 0 0 0 12 74 e: Rive	Pct .250 .750 .000 .421 .222 .000 .000 .333 .351 erside,	4 30 0 1 0 1 0 1 0 36 Calif.	SA S 1 0 1 0 0 0 0 0 1 3 (Van E	E RE 2 2 0 0 0 0 3 0 0 4 0 1 0 0 1 0 6 8 TOTA	5 2 0 3 0 1 4 1 1 17 AL TEA Gym)	BS E 0 0 1 0 0 0 0 0 0 0 1 1 1	A BE 1 0 1 0 1 0 2 0 4 0 5 0 0 0 0 0 0 0 0 0 0 0 0 0 0 0 0 0 0 0 0 0 0 0 0 0	0 0 0 0 0 0 0 0 0 0 0 0 0 0 0 0 0 0 0 0 0 0 0 0 0 0 0 0 0 0 0 0		1 4 12 14 17 20 3 6 7 7 7 5	Rocky DeLyon Arturo Iglesias Roy Powell Jackson Burge Luis Palos Enrique Garcia Rohit Paul Emmett Enriques Cody Jackson Team Team Totals et K E TA PC 1 7 2 9 2 9	3 3 2 3 3 3 2 3 2 3 2	5 2 5 6 0 6 0 0 1	E 3 0 4 1 4 1 2 0 1 1 6 Site: Date	TA 12 2 11 9 5 13 3 0 4 59 River : Feb	.167 1.000 .091 .556 800 .385 667 .000 .000 .153 rside, (20, 20	1 22 1 0 0 0 1 0 25 Calif.	SA : 4 0 1 0 0 1 0 0 0 0 6 (Van Atten	SE RE 1 2 2 1 2 0 1 1 3 0 3 1 0 1 3 0 1 1 1 6 7 TOT Dyne d: 72	2 3 3 3 1 2 0 0 1 0 1 0 1 0 1 0 1 0 1 0 1 0	BS 0 0 0 0 0 0 0 0 0 0 0 0 0 0 0 0 0 0 0	BA BE 0 0 1 0 1 0 3 0 0 0 1 0 0 0		
Rocky DeLyon Rocky DeLyon Arturo Iglesias Idexin Vaz Jackson Burge Jackson Burge Duis Palos Rohit Paul Emmett Enriques Cody Jackson Totals Team Attack By Set Set K E TA Pct	3 3 3 1 3 1 3 3 3 3 3 3 3 3	A 5 2 3 0 1 1 5 1 3 0 0 0	e: Rive te: Fet	Pct 250 .750 .000 .500 .421 .222 .000 .000 .000 .333 .351	4 30 0 0 1 0 1 0 0 36 Calif.	SA S 1 0 0 1 0 0 0 0 0 0 0 1 3 3 (Van II Attend	E RE 2 2 0 0 0 0 3 0 0 4 0 1 0 0 1 0 6 8 TOTA	5 2 0 3 0 1 4 1 17 17 AL TEA Gym) 7 Tim	BS E 0 0 0 1 0 0 0 0 0 0 0 1 1 2 0 0 0 0 1 1 2 0 0 0 1 1 0 0 0 0	A BE 1 0 1 0 1 0 2 0 4 0 5 0 0 0 0 0 0 0 0 0 0 0 0 0 0 0 0 0 0 0 0 0 0 0 0 0	0 0 0 0 0 0 0 0 0 0 0 0 0 0 0 0 0 0 0 0 0 0 0 0 0 0 0 0 0 0 0 0		1 4 12 14 17 20 3 6 7 7 7 5	Rocky DeLyon Arturo Iglesias Roy Powell Jackson Burge Luis Palos Enrique Garcia Rohit Paul Emmett Enriques Cody Jackson Team Totals eam Attack By Set et K E TA PC 7 1 7 2 9 2 9	3 3 2 3 3 3 2 3 2 3 2	5 2 5 6 0 6 0 0 1	E 3 0 4 1 4 1 2 0 1 1 6 Site: Date	TA 12 2 11 9 5 13 3 0 4 59 River : Feb	.167 1.000 .091 .556 800 .385 667 .000 .000 .153	1 22 1 0 0 0 1 0 25 Calif.	SA : 4 0 1 0 0 1 0 0 0 0 6 (Van Atten	SE RE 1 2 2 1 2 0 1 1 3 0 3 1 0 1 3 0 1 1 1 6 7 TOT Dyne d: 72	2 3 3 3 1 2 0 0 1 0 1 0 1 0 1 0 1 0 1 0 1 0	BS 0 0 0 0 0 0 0 0 0 0 0 0 0 0 0 0 0 0 0	BA BE 0 0 1 0 1 0 3 0 0 0 1 0 0 0		

Volleyball Box Score The Automated ScoreBook #12 CSUN vs #2 BYU (Feb 26, 2016 at Provo, Utah)

				Att	ack			Ser	ve			E	Block	k	1		
#	CSUN	s	к	Е	TA	Pct	Ast	SA	SE	RE	Dig	BS	BA	BE	BH	Pts	4
3	Bradley Sakaida	З	5	3	11	.182	0	0	2	2	4	0	0	0	0	-	
8	Sam Porter	3	0	0	0	.000	33	0	0	0	3	0	1	0	0	-	8
9	Dimitar Kalchev	3	9	6	22	.136	0	1	2	1	3	0	0	0	0	-	9
14	Jakub Ciesla	3	10	5	24	.208	0	0	2	0	3	0	0	0	0	-	1
16	Brian O'Gorman	3	4	1	9	.333	0	0	2	0	0	2	1	0	0	-	
18	Josiah Byers	3	8	2	13	.462	0	0	1	0	0	0	0	1	0	-	1
1	CJ Suarez	3	0	0	0	.000	3	0	0	3	7	0	0	0	0	-	1
12	Arvis Greene	1	0	0	0	.000	0	0	0	0	0	0	0	0	0	-	1
15	Dan Starkey	3	0	0	0	.000	0	0	1	0	1	0	0	0	0	-	
17	Eric Chance	1	0	0	2	.000	0	0	0	0	1	0	0	0	0	-	1
	Totals	3	36	17	81	.235	36	1	10	6	22	2	2	1	0	-	
	eam Attack By Set et K E TA Pct								т	ΟΤΑ	L TEA	M E	BLOC	KS:	3.0		
	L 15 6 34 .265 2 11 5 26 .231 3 10 6 21 .190				SCOP N (0) (3)	RES			2 18 25		10)-6,	5-6	MPS MPS	SF		_

				Att	ack			Ser	ve			E	Block	:		
#	BYU	s	к	Е	ТА	Pct	Ast	SA	SE	RE	Dig	BS	BA	BE	BH	Pts
1	Price Jarman	3	4	1	6	.500	0	0	1	0	0	1	5	0	0	-
4	Leo Durkin	3	0	0	2	.000	37	2	1	0	0	0	2	0	0	-
10	Jake Langlois	3	8	1	16	.438	0	1	0	1	3	0	2	0	0	-
13	Ben Patch	2	8	0	12	.667	0	0	3	0	5	0	2	0	0	-
15	Brenden Sander	3	11	1	17	.588	0	1	4	0	6	0	2	0	0	-
23	Michael Hatch	2	2	0	3	.667	0	0	0	0	0	0	3	0	0	-
5	Kiril Meretev	1	1	0	2	.500	0	0	1	0	0	0	0	0	0	-
8	Erik Sikes	3	0	0	0	.000	1	0	0	0	4	0	0	0	0	-
16	Tim Dobbert	3	6	0	8	.750	0	1	1	0	3	0	3	0	0	-
17	Joseph Grosh	2	1	1	3	.000	0	1	1	0	0	0	2	0	0	-
18	Robbie Sutton	2	0	0	0	.000	2	0	1	0	0	0	0	0	0	-
	Totals	3	41	4	69	.536	40	6	13	1	21	1	21	0	0	-
	eam Attack By Set et K E TA Pct								Т	ΟΤΑ	L TEA	AM E	BLOC	KS:	11.5	
	14 0 25 .560 2 14 3 28 .393 3 13 1 16 .750			Date	: Feb	o, Utah 26, 20 Mike F	16	Atte	nd:	351	9 Ti					а

Date: Feb 26, 2016 Attend: 3519 Time: 1h 18m Referees: Mike Farrish, Daphne Nelson, Alyssa Kekauoha

Volleyball Box Score The Automated ScoreBook #12 CSUN vs #2 BYU (Feb 27, 2016 at Provo, Utah)

					•								-			
				Att	ack			Sei	ve			E	Block	(1	
#	CSUN	s	к	Е	TA	Pct	Ast	SA	SE	RE	Dig	BS	BA	BE	BH	Pts
3	Bradley Sakaida	3	4	4	11	.000	1	0	0	0	3	0	0	1	0	-
8	Sam Porter	3	0	0	2	.000	25	0	0	0	6	0	0	0	1	-
9	Dimitar Kalchev	3	6	5	17	.059	0	1	3	4	6	0	1	0	0	-
14	Jakub Ciesla	3	6	2	17	.235	0	1	0	0	6	0	0	1	0	-
16	Brian O'Gorman	3	4	2	10	.200	0	1	0	0	1	0	1	0	0	-
18	Josiah Byers	3	4	3	9	.111	0	0	0	0	0	0	1	2	0	-
1	CJ Suarez	3	0	0	0	.000	2	0	0	1	8	0	0	0	0	-
12	Arvis Greene	3	5	8	19	158	0	0	2	0	2	0	1	0	0	-
15	Dan Starkey	3	0	0	0	.000	0	0	0	0	0	0	0	0	0	-
17	Eric Chance	1	0	0	0	.000	0	0	0	0	0	0	0	0	0	-
	Totals	3	29	24	85	.059	28	3	5	5	32	0	4	4	1	-
	eam Attack By Set et K E TA Pct								т	ΟΤΑ	L TEA	AM B	BLOC	KS:	2.0	
	L 11 6 29 .172 2 8 11 31097 3 10 7 25 .120				SCOF N (0) (3)	RES		1 16 25		19	1	0-7,	Rec 5-7 10-	MPS	SF	

				Pct
1	11	6	29	.172
2	8	11	31	097
3	10	7	25	.120

1	2	3	Team Records:
16	16	19	10-7, 5-7 MPSF
25	25	25	14-2, 10-2 MPSF

				Att	ack			Sei	ve			6	Block	<		
#	BYU s	5	к	Е	ТА	Pct	Ast	SA	SE	RE	Dig	BS	BA	BE	BH	Pts
1	Price Jarman	3	5	0	7	.714	0	0	3	0	1	0	6	0	0	-
4	Leo Durkin 3	3	1	0	3	.333	27	0	1	0	3	0	2	0	0	-
10	Jake Langlois	3	10	2	22	.364	1	1	1	1	8	0	6	2	0	-
15	Brenden Sander	3	15	1	21	.667	0	1	3	0	3	0	4	1	0	-
16	Tim Dobbert 3	3	3	4	19	053	0	1	2	0	8	0	6	0	0	-
23	Michael Hatch	3	3	0	7	.429	0	0	0	0	0	0	8	0	0	-
3	Evan Chang 1	1	0	0	0	.000	0	0	0	1	0	0	0	0	0	-
5	Kiril Meretev	1	0	0	0	.000	0	2	0	0	0	0	0	0	0	-
8	Erik Sikes	3	0	0	0	.000	2	0	0	1	3	0	0	0	0	-
11	Matt Underwood	1	3	0	3	1.000	0	0	1	0	0	0	0	0	0	-
18	Robbie Sutton	1	0	0	0	.000	8	0	0	0	0	0	0	0	0	-
_	Totals	3	40	7	82	.402	38	5	11	3	26	0	32	3	0	-
	eam Attack By Set et K E TA Pct								Т	ΟΤΑ	L TEA	AM E	BLOC	KS:	16.0	
	16 3 31 .419 2 12 1 24 .458 3 12 3 27 .333			Date	: Fel	vo, Utah 27, 20 Daphn	16	Atte	nd:	344	5 Ti					а

-0 0

-

#2 BYU vs #		e A	uto	mate	Box ed Sc r 02,	ore	Boo		nolu	ulu, H	I)				#2 BYU vs		The /	Auto	mat	Box ed So r 04,	ore	Boo		onol	ulu,	HI)		
			Atta				Serv		1		ock								tack			Serv				Block		
# BYU	S	К	E		Pct	Ast		SE RI		g BS E		BH	Pts	#	BYU	S			TA	Pct						S BA E		-
1 Price Jarman	3	5	1	6	.667	1	0			0 0	9 0	0	-	1	Price Jarman	4	5	2	8	.375	0	0		0			0 0	
4 Leo Durkin	3	0	1		-1.000	44	0			1 0	4 1	0	-	4	Leo Durkin	4	0	1	2	500	44	0		0	2		0 0	
10 Jake Langlois		14		27	.333	1	0			5 0	3 0	0	-	10		4	12	3	35	.257	0			1			0 0	
13 Ben Patch		22		30	.700	0	0		וכ	3 0	3 0	0	-	13		4	17	7	38	.263	0		6	0	6	04	0 0	
15 Brenden Sander		7		16	.250	1	1			5 0	4 0	0	-	15		4	12	3	22	.409	0			0			0 0	
23 Michael Hatch	3	2	0	4	.500	0	0	2 (1 0	4 0	0	-	23	Michael Hatch	4	2	0	7	.286	0			0			0 0	
5 Kiril Meretev	2	0	0	0	.000	0	0			0 0	0 0	0	-	5	Kiril Meretev	3	0	0	0	.000	0		0	0		0 0	0 0	
8 Erik Sikes	3	0	0	0	.000	0	0	0 0		7 0	0 0	0	-	8	Erik Sikes	4	0	0	0	.000	0		0	3			0 0	1
16 Tim Dobbert	2	0	0	0	.000	0	0	0 0	2	0 0	1 0	0	-	16	Tim Dobbert	3	0	0	0	.000	0	0		0	0	0 0	0 0	1
18 Robbie Sutton	2	0	0	0	.000	0	0	1 (0 0	0 0	0	-	18	Robbie Sutton	3	0	0	0	.000	0	0	0	0	1	0 0	0 0	
Totals	3	50	11	84	.464	47	1	17	1 2	2 0	28 1	0	-		Team									1				
Team Attack By Set								тот		FAM BI	OCKS:	14 0			Totals	4	48	16	112	.286	44	4	16	5	29	0 28	0 0	1
Set K E TA Pct										2/11/02	001001	1		1	eam Attack By Set								TO	TAL 1	EAM	BLOCK	S: 14.0	0
1 17 5 29 .414 2 11 1 21 .476 3 22 5 34 .500			BYU (SCOR (3) ai`i (0			25	25 2 20 2	5	15-2, 1	lecords 1-2 MP -8 MPS	SF			iet K E TA Pct 1 15 5 30 .333 2 11 3 28 .286 3 10 7 27 .111 4 12 1 27 .407			BYU	SCOR (3) ai`i (1			25		3 23 2 25 2	5	Team R 16-2, 1 10-9, 5	2-2 MP	SF
# Hawai`i 4 Stiin van Tilburg	s	к	Atta	ack TA	Pct		Serv				ock BA BE	вн														Block		
	3	5				Ast 0							Pts -	#	Hawai`i	s	к		tack TA	Pct	Ast	Serv SA			ig B		Е ВН	P
8 Hendrik Mol	3	5 5	4	13	.077		1 0	1 (2	6 1	2 0 4 0	0	- -	#	Hawai`i Joe Worsley	s 4	<u>к</u>		TA	Pct	Ast 46	SA	SE R	E D		S BA E	<mark>е вн</mark> 0 0	
	3	5				0	1	1 (0	6 1	2 0	0	-		Joe Worsley			E				SA	SE R	0	7 1	S BA E 0 3		
8 Hendrik Mol	3	5 1	4 1	13 9 3	.077 .444	0	1	1 (0 (1 (6 1 0 0 1 0	2 0 4 0 0 0	0	-	1		4	1	E 1 10	TA 5 32	.000	46	SA 0	SE R 4		7 3	S BA E 0 3 0 1	0 0	
8 Hendrik Mol 9 Iain McKellar	3 2 3	5	4 1 2 1	13 9	.077 .444 333	0 0	1 0 0	1 (0 (1 (2 (6 1 0 0 1 0 2 0	2 0 4 0 0 0	0 0 0	-	1 4 8	Joe Worsley Stijn van Tilburg	4	1 12 4	E 1 10	TA	.000 .062	46 0	SA 0 0	SE R 4 4 2	0 0 0	7 3 1	S BA E 0 3 0 1 0 5	0 0 0	
 8 Hendrik Mol 9 Iain McKellar 10 J. Franciskovic 16 Sinisa Zarkovic 	3 2 3 3	5 1 0	4 1 2 1 6	13 9 3 5 26	.077 .444 333 200 .231	0 0 0 18	1 0 0	1 (0 (1 (2 (1 (6 1 0 0 1 0 2 0 5 0	2 0 4 0 0 0 1 1 2 0	0 0 0	-	1 4 8	Joe Worsley Stijn van Tilburg Hendrik Mol Dalton Solbrig	4 4 4	1 12 4 1	E 10 2	TA 5 32 11	.000 .062 .182 .000	46 0 0	SA 0 0 0 0	SE R 4 2 2 3	0 0 0 1	7 3 1 0	S BA E 0 3 0 1 0 5 0 2	0 0 0 0 0 0	
8 Hendrik Mol 9 Iain McKellar 10 J. Franciskovic 16 Sinisa Zarkovic	3 2 3	5 1 0 12	4 1 2 1 6	13 9 3 5	.077 .444 333 200	0 0 18 1 1 9	1 0 0 0	1 (0 (1 (2 (1 (1 (6 1 0 0 1 0 2 0 5 0	2 0 4 0 0 0 1 1 2 0	0 0 0 0	-	1 4 8 11 16	Joe Worsley Stijn van Tilburg Hendrik Mol Dalton Solbrig Sinisa Zarkovic	4 4 4 3	1 12 4	E 10 2 1	TA 5 32 11 3	.000 .062 .182	46 0 0	SA 0 0 0 0 2	SE R 4 2 2 3	0 0 0 1	7 3 1 0	BA E 0 3 0 1 0 5 0 2 0 3	0 0 0 0 0 0 0 0	
 8 Hendrik Mol 9 Iain McKellar 10 J. Franciskovic 16 Sinisa Zarkovic 21 Kupono Fey 1 Joe Worsley 	3 2 3 3 1 3	5 1 0 12 9	4 1 2 1 6 4	13 9 3 5 26 20	.077 .444 333 200 .231 .250 .000	0 0 18 1 1 9	1 0 0 0 0 0 0	1 (0 (1 (2 (1 (1 (D	6 1 0 0 1 0 2 0 5 0 2 0 1 0	2 0 4 0 0 0 1 1 2 0 0 0 1 0	0 0 0 0 0	-	1 4 8 11 16	Joe Worsley Stijn van Tilburg Hendrik Mol Dalton Solbrig Sinisa Zarkovic Kupono Fey	4 4 4 3 4	1 12 4 1 16	E 10 2 1 7 7	TA 5 32 11 3 39	.000 .062 .182 .000 .231	46 0 0 2	SA 0 0 0 2 2 2	SE R 4 2 2 3	0 0 0 1	7 3 1 0 6	S BA E 0 3 3 0 1 5 0 5 3 0 2 3 0 3 2 0 3 2	0 0 0 0 0 0 0 0 0 0 0 0	
8 Hendrik Mol 9 Iain McKellar 10 J. Franciskovic 16 Sinisa Zarkovic 21 Kupono Fey 1 Joe Worsley 6 Kolby Kanetake	3 2 3 3 2 2	5 1 0 12 9 0	4 1 2 1 6 4 0	13 9 3 5 26 20 0	.077 .444 333 200 .231 .250 .000 .000	0 0 18 1 1 9 2	1 0 0 0 0	1 0 0 0 1 0 2 0 1 0 1 0 1 0 0 0 0 0	D	6 1 0 0 1 0 2 0 5 0 2 0 1 0	2 0 4 0 0 0 1 1 2 0 0 0 1 0	0 0 0 0 0 0	-	1 4 8 11 16 21	Joe Worsley Stijn van Tilburg Hendrik Mol Dalton Solbrig Sinisa Zarkovic Kupono Fey Kolby Kanetake	4 4 3 4 4 4	1 12 4 1 16 14	E 10 2 1 7 7 0	TA 5 32 11 3 39 27 0	.000 .062 .182 .000 .231 .259 .000	46 0 0 2 0 3	SA 0 0 0 0 2 2 0	SE F 4 4 2 2 3 3 3 0	0 0 1 1 2 0	7 3 1 6 6	S BA E 0 3 3 0 1 5 0 2 3 0 3 2 0 2 0 0 2 0 0 2 0	0 0 0 0 0 0 0 0 0 0 0 0 0 0 0 0 0 0	
8 Hendrik Mol 9 Iain McKellar 10 J. Franciskovic 16 Sinisa Zarkovic 11 Kupono Fey 11 Joe Worsley 6 Kolby Kanetake 11 Dalton Solbrig	3 2 3 3 2 3 2 3 1	5 1 12 9 0 0 1	4 1 2 1 6 4 0 0 0	13 9 3 5 26 20 0 0 3	.077 .444 333 200 .231 .250 .000 .000 .333	0 0 18 1 1 9 2 0	1 0 0 0 0 0 0 0 0 0	1 0 0 0 1 0 2 0 1 0 1 0 0 0 0 0		6 1 0 0 1 0 2 0 5 0 2 0 1 0 5 0 0 0	2 0 4 0 0 0 1 1 2 0 0 0 1 0 0 0 1 0 1 0	0 0 0 0 0 0 0	-	1 4 8 11 16 21 6	Joe Worsley Stijn van Tilburg Hendrik Mol Dalton Solbrig Sinisa Zarkovic Kupono Fey Kolby Kanetake Iain McKellar	4 4 3 4 4 4 1	1 12 4 1 16 14 0	E 10 2 1 7 7 0 0	TA 5 32 11 3 39 27 0 0 0	.000 .062 .182 .000 .231 .259 .000 .000	46 0 0 2 0 3 0	SA 0 0 0 2 2 0 0 0	SE F 4 2 2 3 3 3 0 0	0 0 1 2 0 2	7 3 1 0 6 8 0	S BA E 0 3 3 0 1 5 0 2 3 0 2 3 0 2 0 0 2 0 0 0 0 0 0 0	0 0 0 0 0 0 0 0 0 0 0 0 0 0 0 0 0 0 0 0	
8 Hendrik Mol 9 Iain McKellar 10 J. Franciskovic 16 Sinisa Zarkovic 21 Kupono Fey 1 Joe Worsley 6 Kolby Kanetake	3 2 3 3 2 3 2 3 1	5 1 12 9 0 0 1	4 1 2 1 6 4 0 0	13 9 3 5 26 20 0 0	.077 .444 333 200 .231 .250 .000 .000	0 0 18 1 1 9 2 0	1 0 0 0 0 0 0 0 0 0	1 0 0 0 1 0 2 0 1 0 1 0 0 0 0 0	D	6 1 0 0 1 0 2 0 5 0 2 0 1 0 5 0 0 0	2 0 4 0 0 0 1 1 2 0 0 0 1 0 0 0 1 0 1 0	0 0 0 0 0 0 0 0 0	-	1 4 8 11 16 21 6 9 10	Joe Worsley Stijn van Tilburg Hendrik Mol Dalton Solbrig Sinisa Zarkovic Kupono Fey Kolby Kanetake Iain McKellar J. Franciskovic	4 4 3 4 4 4 1	1 12 4 1 16 14 0 0 0	E 10 2 1 7 7 0 0 0 0	TA 5 32 11 3 39 27 0 0 0 0	.000 .062 .182 .000 .231 .259 .000 .000 .000	46 0 0 2 0 3 0 1	SA 0 0 0 2 2 2 0 0 0 0	SE F 4 2 2 3 3 3 0 0 0 0	0 0 1 1 2 0 2 0	7 3 1 6 6 8 0	S BA E 0 3 1 0 1 5 0 2 0 0 2 0 0 2 0 0 0 0 0 0 0 0 0 0 0 0 0	0 0 0 0 0 0 0 0 0 0 0 0 0 0 0 0 0 0 0 0	
8 Hendrik Mol 9 Iain McKellar 10 J. Franciskovic 16 Sinisa Zarkovic 11 Kupono Fey 11 Joe Worsley 6 Kolby Kanetake 11 Dalton Solbrig	3 2 3 3 2 3 2 3 1	5 1 12 9 0 0 1	4 1 2 1 6 4 0 0 0	13 9 3 5 26 20 0 0 3	.077 .444 333 200 .231 .250 .000 .000 .333	0 0 18 1 1 9 2 0	1 0 0 0 0 0 0 0 0 0	1 0 0 0 1 0 2 0 1 0 0 0 0 0 0 0 6 3))))))))))]]]]]]]]]]	6 1 0 0 1 0 2 0 5 0 2 0 1 0 5 0 0 0 2 1	2 0 4 0 0 0 1 1 2 0 0 0 1 0 0 0 1 0 1 0	0 0 0 0 0 0 0 0 0 0 0	-	1 4 8 11 16 21 6 9 10 13	Joe Worsley Stijn van Tilburg Hendrik Mol Dalton Solbrig Sinisa Zarkovic Kupono Fey Kolby Kanetake Iain McKellar J. Franciskovic Nainoa Frank	4 4 3 4 4 4 1 2 2	1 12 4 1 16 14 0 0	E 10 2 1 7 7 0 0 0 0 0 0	TA 5 32 11 3 39 27 0 0 0 0	.000 .062 .182 .000 .231 .259 .000 .000 .000 1.000	46 0 0 2 0 3 0	SA 0 0 0 2 2 2 0 0 0 0 0 0	SE F 4 2 2 3 3 3 0 0 0 0 0 0	0 0 1 1 2 0 3 0 0 0	7 3 1 6 6 8 0 1	S BA E 0 3 3 0 1 5 0 2 3 0 2 3 0 2 3 0 2 0 0 0 0 0 0 0 0 0 0 0 0 0	0 0 0 0 0 0 0 0 0 0 0 0 0 0 0 0 0 0 0 0	
8 Hendrik Mol 9 Iain McKellar 10 J. Franciskovic 16 Sinisa Zarkovic 11 Kupono Fey 11 Joe Worsley 6 Kolby Kanetake 11 Dalton Solbrig Totals	3 2 3 3 2 3 2 3 1	5 1 12 9 0 0 1	4 1 2 1 6 4 0 0 0	13 9 3 5 26 20 0 0 3	.077 .444 333 200 .231 .250 .000 .000 .333	0 0 18 1 1 9 2 0	1 0 0 0 0 0 0 0 0 0	1 0 0 0 1 0 2 0 1 0 0 0 0 0 0 0 6 3))))))))))]]]]]]]]]]	6 1 0 0 1 0 2 0 5 0 2 0 1 0 5 0 1 0 5 0 0 0 2 1	$\begin{array}{cccc} 2 & 0 \\ 4 & 0 \\ 0 & 0 \\ 1 & 1 \\ 2 & 0 \\ 0 & 0 \\ 1 & 0 \\ 0 & 0 \\ 1 & 0 \\ 11 & 1 \end{array}$	0 0 0 0 0 0 0 0 0 0 0	-	1 4 8 11 16 21 6 9 10 13	Joe Worsley Stijn van Tilburg Hendrik Mol Dalton Solbrig Sinisa Zarkovic Kupono Fey Kolby Kanetake Iain McKellar J. Franciskovic Nainoa Frank Colton Cowell	4 4 3 4 4 4 1 2 2 2	1 12 4 1 16 14 0 0 0 5 0	E 1 10 2 1 7 7 0 0 0 0 0 0 0 0	TA 5 32 11 3 39 27 0 0 0 0 5 0	.000 .062 .182 .000 .231 .259 .000 .000 .000 1.000 .000	46 0 0 2 0 3 0 1 0 0	SA 0 0 0 2 2 0 0 0 0 0 0 0 1	SE F 4 4 2 2 3 3 3 0 0 0 0 0 0 0 0 0	0 0 1 1 2 0 2 0 0 0 0 0	7 3 1 6 6 8 0 0 1 0	S BA E 0 3 1 0 1 0 0 2 0 0 2 0 0 0 0 0 0 0 0 0 0 0 0 0 0 0 0 0 0 0	0 0 0 0 0 0 0 0 0 0 0 0 0 0 0 0 0 0 0 0	
8 Hendrik Mol 9 Iain McKellar 10 J. Franciskovic 16 Sinisa Zarkovic 21 Kupono Fey 1 Joe Worsley 6 Kolby Kanetake <u>11 Dalton Solbrig</u> Totals Team Attack By Set	3 2 3 3 2 3 2 3 1	5 1 0 12 9 0 0 1 33	4 1 2 1 6 4 0 0 0 0 18	13 9 3 5 26 20 0 0 3 79	.077 .444 333 200 .231 .250 .000 .000 .333	0 0 18 1 1 9 2 0 31	1 0 0 0 0 0 0 0 1	1 0 0 0 2 0 1 0 0 0 0 0 6 1 TOT	0 0 0 0 0 1 0 0 0 0 0 1 2 2 7 1 2 2	6 1 0 0 1 0 2 0 5 0 2 0 1 0 5 0 0 0 2 1 EAM BL	$\begin{array}{cccc} 2 & 0 \\ 4 & 0 \\ 0 & 0 \\ 1 & 1 \\ 2 & 0 \\ 0 & 0 \\ 1 & 0 \\ 0 & 0 \\ 1 & 0 \\ 11 & 1 \end{array}$	0 0 0 0 0 0 0 0 0 0 0	-	1 4 8 11 16 21 6 9 10 13	Joe Worsley Stijn van Tilburg Hendrik Mol Dalton Solbrig Sinisa Zarkovic Kupono Fey Kolby Kanetake Iain McKellar J. Franciskovic Nainoa Frank	4 4 3 4 4 4 1 2 2	1 12 4 1 16 14 0 0 0 5 0	E 1 10 2 1 7 7 0 0 0 0 0 0 0 0 0	TA 5 32 11 3 39 27 0 0 0 0 5	.000 .062 .182 .000 .231 .259 .000 .000 .000 1.000	46 0 0 2 0 3 0 1 0 0	SA 0 0 0 2 2 0 0 0 0 0 0 0 1	SE F 4 4 2 2 3 3 3 0 0 0 0 0 0 18	0 0 1 1 2 0 0 0 0 0 0 4	7 3 1 0 6 6 8 0 0 1 0 1 0 1 2	S BA E 0 3 0 1 0 5 0 2 0 3 0 1 0 5 0 2 0 3 0 0 0 0 0 0 0 0 0 0 0 0 0 0 0 0 0 0 0 16 16	0 0 0 0 0 0 0 0 0 0 0 0 0 0 0 0 0 0 0 0 0 0 0 0 0 0 0 0 0 0 0 0	
8 Hendrik Mol 9 Iain McKellar 10 J. Franciskovic 16 Sinisa Zarkovic 11 Kupono Fey 1 Joe Worsley 1 Joe Worsley 1 Oe Worsley 1 Dalton Solbrig Totals Team Attack By Set Set K E TA Pct	3 2 3 3 2 3 2 3 1	5 1 0 12 9 0 0 1 33	4 1 2 1 6 4 0 0 0 0 18 Site:	13 9 3 5 26 20 0 0 3 79 Hond	.077 .444 333 200 .231 .250 .000 .000 .333 .190	0 0 18 1 1 9 2 0 31	1 0 0 0 0 0 0 1	1 (0 0 (0 1 (0 2 (0 1 (0 0 (0 0 (0 6 (1) TOT	0 0 0 0 0 0 0 0 0 0 0 0 0 0 0 0 0 0 0	6 1 0 0 1 0 2 0 5 0 2 0 1 0 5 0 0 0 2 1 EAM BL	2 0 4 0 0 0 1 1 2 0 0 0 1 0 0 0 1 0 1 0 1 0 1 0 0 0 0	0 0 0 0 0 0 0 0 0 0 0	-	1 4 8 11 16 21 6 9 10 13 17	Joe Worsley Stijn van Tilburg Hendrik Mol Dalton Solbrig Sinisa Zarkovic Kupono Fey Kolby Kanetake Iain McKellar J. Franciskovic Nainoa Frank Colton Cowell	4 4 3 4 4 4 1 2 2 2	1 12 4 1 16 14 0 0 0 5 0	E 1 10 2 1 7 7 0 0 0 0 0 0 0 0 0	TA 5 32 11 3 39 27 0 0 0 0 5 0	.000 .062 .182 .000 .231 .259 .000 .000 .000 1.000 .000	46 0 0 2 0 3 0 1 0 0	SA 0 0 0 2 2 0 0 0 0 0 0 0 1	SE F 4 4 2 2 3 3 3 0 0 0 0 0 0 18	0 0 1 1 2 0 0 0 0 0 0 4	7 3 1 0 6 6 8 0 1 0 1 0 1 2	S BA E 0 3 1 0 1 0 0 2 0 0 2 0 0 0 0 0 0 0 0 0 0 0 0 0 0 0 0 0 0 0	0 0 0 0 0 0 0 0 0 0 0 0 0 0 0 0 0 0 0 0 0 0 0 0 0 0 0 0 0 0 0 0	 b c c
8 Hendrik Mol 9 Iain McKellar 10 J. Franciskovic 16 Sinisa Zarkovic 11 Kupono Fey 1 Joe Worsley 6 Kolby Kanetake 11 Dalton Solbrig Totals Team Attack By Set Set K E TA Pct 1 9 6 27.111	3 2 3 3 2 3 2 3 1	5 1 0 12 9 0 0 1 33	4 1 2 1 6 4 0 0 0 0 18 Site: Date:	13 9 3 5 26 20 0 0 3 79 79 Hono	.077 .444 333 200 .231 .250 .000 .000 .333 .190	0 0 18 1 9 2 0 31	1 0 0 0 0 0 0 1 1 an Sł	1 (0 0 (0 1 (0 1 (0 1 (0 0 (0 0 (0 0 (0 6 (1) TOT neriff nd: 30	0 0 0 0 0 0 0 0 0 0 0 0 0 0 0 0 0 0 0	6 1 0 0 1 0 2 0 5 0 2 0 1 0 5 0 0 0 2 1 EAM BL er)	2 0 4 0 0 0 1 1 2 0 0 0 1 0 0 0 1 0 1 0 1 0 1 0 0 0 0	0 0 0 0 0 0 0 0 0 0 0	-	1 4 8 111 16 21 6 9 10 13 17 7	Joe Worsley Stijn van Tilburg Hendrik Mol Dalton Solbrig Sinisa Zarkovic Kupono Fey Kolby Kanetake Iain McKellar J. Franciskovic Nainoa Frank Colton Cowell Totals	4 4 3 4 4 4 1 2 2 2	1 12 4 1 16 14 0 0 0 5 0	E 1 10 2 1 7 7 7 0 0 0 0 0 0 2 8 Site Date	TA 5 32 11 3 27 0 0 0 5 0 122	.000 .062 .182 .000 .231 .259 .000 .000 .000 .000 .000 .205	46 0 0 2 0 3 0 1 0 0 52 1 (St	SA 0 0 0 2 2 0 0 0 0 0 1 5	SE F 4 2 3 3 0 0 0 0 0 0 18 TO heriff	0 0 1 1 2 0 0 0 0 4 4 4 4 4 5 7 7 7 7 7 7 7 7 7 7 7 7 7 7	7 3 1 6 6 8 0 1 1 0 42 EAM	S BA E 0 3 0 1 0 5 0 2 0 3 0 1 0 5 0 2 0 3 0 0 0 0 0 0 0 0 0 0 0 0 0 0 0 0 0 0 0 16 16	0 0 0 0 0 0 0 0 0 0 0 0 0 0 0 0	 b c <lic< li=""> c <lic< li=""> c <lic< li=""> c <lic< li=""> <lic< li=""> c <lic><lic< li=""> c <lic< li=""> c c c c c <lic< li=""> c <lic< li=""> c <lic< li=""> c <lic< li=""> c c <lic< li=""> c c</lic<></lic<></lic<></lic<></lic<></lic<></lic<></lic<></lic<></lic<></lic<></lic<></lic<></lic<></lic<></lic<></lic<></lic<></lic<></lic<></lic<></lic<></lic<></lic<></lic<></lic<></lic<></lic<></lic<></lic<></lic<></lic<></lic<></lic></lic<></lic<></lic<></lic<></lic<></lic<></lic<></lic<></lic<></lic<></lic<></lic<></lic<></lic<></lic<></lic<></lic<></lic<></lic<></lic<>

Volleyball Box Score
The Automated ScoreBook
#8 Pepperdine vs #1 BYU (Mar 18, 2016 at Provo, Utah)

	1		Att	tack	- 1		Sei	rve			B	loci	<u>د</u>		
# Pepperdine	s	к	Е	TA	Pct	Ast	SA	SE	RE	Dig	BS	BA	BE	BH	Pts
2 Mitchell Penning	3	5	1	14	.286	0	1	1	0	2	0	1	0	0	-
5 Matt Tarantino	3	17	7	30	.333	0	0	0	0	4	0	3	0	0	-
6 Colby Harriman	3	6	6	22	.000	0	0	2	0	4	0	0	0	0	-
17 Joshua Stewart	3	0	0	1	.000	38	0	1	0	7	0	0	0	0	-
18 Tommy Carmody	3	10	1	13	.692	0	0	2	0	0	0	2	0	0	-
19 David Wieczorek	3	6	1	13	.385	0	0	3	1	2	0	1	0	0	-
11 James Gehrels	1	1	0	5	.200	0	0	0	0	0	0	0	0	0	-
15 Weston Barnes	3	0	0	0	.000	2	0	0	0	9	0	0	0	0	-
16 Max States	3	0	0	0	.000	0	0	0	0	0	0	0	0	0	-
21 Nolan Sharp	1	0	0	0	.000	1	0	0	0	0	0	0	0	0	-
Totals	3	45	16	98	.296	41	1	9	1	28	0	7	0	0	-
Team Attack By Set Set K E TA Pct								Т	ΟΤΑ	L TEA	м в	LOC	KS:	3.5	
1 18 7 36 .306 2 15 7 34 .235				SCOR perdine			1 26	19			eam)-7,	9-7	MP	SF	
3 12 2 28 .357			BYU	(3)			28	25	25	17	7-2,	13-	2 M	PSF	
3 12 2 28 .357				(3) tack			Sei	rve			B	loci	¢	PSF	
3 12 2 28 .357 * BYU	s	к	Att	tack TA	Pct	Ast	Sei SA	ve SE	RE		B	loci BA	¢ BE	вн	Pts
3 12 2 28 .357	3	5	Att E	tack TA 9	Pct .444	0	Sei SA	ve SE	RE	Dig 1	85 1	BA 6	с ВЕ 0	BH	Pts -
3 12 2 28 .357 BYU Price Jarman Leo Durkin	3	5 0	Att E 1 0	tack TA 9 2	Pct .444 .000	0 42	Sei SA 0	rve SE 1	RE 0	Dig 1 12	85 1 0	BIOCI BA 6 3	6 BE 0 0	BH 0	Pts -
BYU Price Jarman Leo Durkin Jake Langlois	3 3 3	5 0 12	Att E 1 0 5	tack TA 9 2 27	Pct .444 .000 .259	0 42 0	Se SA 0 0	SE 1 0	RE 0 0	Dig 1 12 3	BS 1 0 0	BA 6 3 4	6 BE 0 0	BH 0 0	Pts - -
3 12 2 28 .357 • BYU • Price Jarman - Leo Durkin 0 Jake Langlois 3 Ben Patch	3 3 3 3	5 0 12 18	Att E 1 0 5 4	TA 9 2 27 31	Pct .444 .000 .259 .452	0 42 0 1	Se SA 0 0 0	rve 5E 1 0 1	RE 0 0 0	Dig 1 12 3 3	BS 1 0 0	BA 6 3 4 2	6 0 0 1	BH 0 0 0	Pts - - -
3 12 2 28 .357 BYU Price Jarman Leo Durkin 0 Jake Langlois 3 Ben Patch 5 Brenden Sander	3333	5 0 12 18 11	Att E 1 0 5 4 3	TA 9 2 27 31 23	Pct .444 .000 .259 .452 .348	0 42 0 1	Sei SA 0 0 0 1	7ve 5E 1 0 1 3	RE 0 0 0 0	Dig 1 12 3 3 3	BS 1 0 0 0	BA 6 3 4 2	6 0 0 0 1	BH 0 0 0 0	Pts - - - -
 BYU Price Jarman Leo Durkin Jake Langlois Ben Patch Ben Patch Michael Hatch 	3 3 3 3 3 3	5 0 12 18 11 5	Att E 1 0 5 4 3 0	TA 9 2 27 31 23 8	Pct .444 .000 .259 .452 .348 .625	0 42 0 1 1	Set SA 0 0 0 1 0	SE 1 0 1 3 0	RE 0 0 0 0 0 0	Dig 1 12 3 3 3 0	BS 1 0 0 0 0 0	BA 6 3 4 2 1 2	BE 0 0 0 1 0 1	BH 0 0 0 0 0 0	Pts - - - - -
3 12 2 28 .357 Price Jarman Leo Durkin 0 Jake Langlois 3 Ben Patch 5 Brenden Sander 3 Michael Hatch Kiril Meretev	3 3 3 3 3 3 2	5 0 12 18 11 5 0	Att E 1 0 5 4 3 0 0	TA 9 2 27 31 23 8 0	Pct .444 .000 .259 .452 .348 .625 .000	0 42 0 1 1 1 0	Sei 5A 0 0 0 0 1 0 0 0	SE 1 0 1 3 0 1	RE 0 0 0 0 0 0 0	Dig 1 12 3 3 3 0 0	BS 1 0 0 0 0 0 0	BA 6 3 4 2 1 2 0	6 0 0 1 0 1 0	BH 0 0 0 0 0 0 0	Pts - - - - - - - - - -
 BYU Price Jarman Leo Durkin Jake Langlois Ben Patch Ben Patch Michael Hatch Kiril Meretev Erik Sikes 	3 3 3 3 3 3 2 3 3	5 0 12 18 11 5 0 0	Att E 1 0 5 4 3 0 0 0 0	TA 9 2 27 31 23 8 0 0	Pct .444 .000 .259 .452 .348 .625 .000 .000	0 42 0 1 1 1 0 1	Sei 5A 0 0 0 1 0 0 0 0 0	SE 1 0 1 3 0 1 3 0	RE 0 0 0 0 0 0 0 0 1	Dig 1 12 3 3 3 0 0 0 5	BS 1 0 0 0 0 0 0 0 0 0 0	BA 6 3 4 2 1 2 0 0	6 0 0 1 0 1 0 1 0 0	BH 0 0 0 0 0 0 0 0 0	Pts - - - - - - - - - - - - -
3 12 2 28 .357 # BYU • Price Jarman Leo Durkin 0 Jake Langlois 3 Ben Patch 5 Brenden Sander 3 Michael Hatch Kiril Meretev EFIK Sikes 1 Matt Underwood	3 3 3 3 3 3 2 3 3 3 3 3	5 0 12 18 11 5 0 0 0	Att E 1 0 5 4 3 0 0 0 0 0	tack TA 9 2 27 31 23 8 0 0 0	Pct .444 .000 .259 .452 .348 .625 .000 .000 .000	0 42 0 1 1 1 1 0 1 0	Sei 5A 0 0 0 1 0 0 0 0 0 0 0 0	rve <u>SE</u> 1 0 1 3 0 1 0 1 0 0	RE 0 0 0 0 0 0 0 0 0 1	Dig 1 12 3 3 3 0 0 5 0	E BS 1 0 0 0 0 0 0 0 0 0 0 0	BA 6 3 4 2 1 2 0 0 0	6 0 0 1 0 1 0 0 0 0	BH 0 0 0 0 0 0 0 0 0 0 0	Pts
 3 12 2 28 .357 BYU Price Jarman Leo Durkin Jake Langlois Ben Patch 5 Brenden Sander Michael Hatch Kiril Meretev Erik Sikes Hatt Underwood Tim Dobert 	3 3 3 3 3 2 3 3 3 2 2	5 0 12 18 11 5 0 0 0 0 0	Att E 1 0 5 4 3 0 0 0 0 0 0	tack TA 9 2 27 31 23 8 0 0 0 0 0	Pct .444 .000 .259 .452 .348 .625 .000 .000 .000 .000	0 42 0 1 1 1 0 1 0 0	Set 5A 0 0 0 0 0 1 0 0 0 0 0 0 0 0	SE 1 0 1 3 0 1 0 0 0 0 0	RE 0 0 0 0 0 0 0 0 0 0 1 0 0 0	Dig 1 12 3 3 3 0 0 5 0 0 5 0 0	BS 1 0 0 0 0 0 0 0 0 0 0 0	Block BA 6 3 4 2 1 2 0 0 0 0 0 0	BE 0 0 0 1 0 1 0 0 0 0 0 0 0	BH 0 0 0 0 0 0 0 0 0 0 0 0	Pts - - - - - - - - - - - - - - - - - - -
3 12 2 28 .357 • BYU • Price Jarman • Leo Durkin 10 Jake Langlois 3 Ben Patch 15 Brenden Sander 23 Michael Hatch • Kiril Meretev 8 Erik Sikes • Li Matt Underwood	3 3 3 3 3 3 2 3 3 3 3 3	5 0 12 18 11 5 0 0 0	Att E 1 0 5 4 3 0 0 0 0 0	tack TA 9 2 27 31 23 8 0 0 0	Pct .444 .000 .259 .452 .348 .625 .000 .000 .000	0 42 0 1 1 1 0 1 0 0	Sei 5A 0 0 0 1 0 0 0 0 0 0 0 0	rve <u>SE</u> 1 0 1 3 0 1 0 1 0 0	RE 0 0 0 0 0 0 0 0 0 1	Dig 1 12 3 3 3 0 0 5 0	E BS 1 0 0 0 0 0 0 0 0 0 0 0	BA 6 3 4 2 1 2 0 0 0	6 0 0 1 0 1 0 0 0 0	BH 0 0 0 0 0 0 0 0 0 0 0	Pts
3 12 2 28 .357 # BYU Price Jarman 4 Leo Durkin 0 Jake Langlois 3 Ben Patch 5 Brenden Sander 13 Michael Hatch 14 Kiril Meretev 15 Kirik Meretev 16 Kirik Sikes 11 Matt Underwood 6 Tim Dobbert	3 3 3 3 3 2 3 3 3 2 2	5 0 12 18 11 5 0 0 0 0 0	Att E 1 0 5 4 3 0 0 0 0 0 0	tack TA 9 2 27 31 23 8 0 0 0 0 0	Pct .444 .000 .259 .452 .348 .625 .000 .000 .000 .000	0 42 0 1 1 1 0 1 0 0	Set 5A 0 0 0 0 0 1 0 0 0 0 0 0 0 0	rve SE 1 0 0 1 3 0 1 0 0 0 0 0 0 0 0 0 0 0 0 0	RE 0 0 0 0 0 0 0 0 0 1 0 0 0	Dig 1 12 3 3 0 0 5 0 0 27	BS 1 0 0 0 0 0 0 0 0 0 0 0 1	BA 6 3 4 2 1 2 0 0 0 0 0 18	C 0 0 0 1 0 1 0 0 0 0 0 0 0 0 0 0 0 0 0 0	BH 0 0 0 0 0 0 0 0 0 0 0 0	
3 12 2 28 .357 # BYU	3 3 3 3 3 2 3 3 3 2 2	5 0 12 18 11 5 0 0 0 0 0	Att E 1 0 5 4 3 0 0 0 0 0 13	tack TA 9 27 31 23 8 0 0 0 0 100	Pct .444 .000 .259 .452 .348 .625 .000 .000 .000 .000	0 42 0 1 1 1 1 0 1 0 46	Set SA 0 0 0 0 0 0 0 0 0 0 0 0 0 0	rve SE 1 0 0 1 3 0 1 0 0 0 0 0 0 0 7	RE 0 0 0 0 0 0 0 0 1 0 0 1	Dig 1 12 3 3 3 0 0 0 5 0 0 0 27 L TEA	BS 1 0 0 0 0 0 0 0 0 0 0 0 1	BA 6 3 4 2 1 2 0 0 0 0 0 18	C 0 0 0 1 0 1 0 0 0 0 0 0 0 0 0 0 0 0 0 0	BH 0 0 0 0 0 0 0 0 0 0 0 0 0 0	
3 12 2 28 .357 * BYU 1 Price Jarman 4 Leo Durkin 10 Jake Langlois 13 Ben Patch 15 Brenden Sander 23 Michael Hatch 15 Kiril Meretev 23 Kiril Meretev 24 Kirik Sikes 11 Matt Underwood 16 Tim Dobbert Totals Team Attack By Set Set K E TA Pct	3 3 3 3 3 2 3 3 3 2 2	5 0 12 18 11 5 0 0 0 0 0	Attl E 1 0 5 4 3 0 0 0 0 0 0 1 3 Site:	tack TA 9 2 7 31 23 8 0 0 0 0 100 Prove	Pct .444 .000 .259 .452 .348 .625 .000 .000 .000 .000 .380	0 42 0 1 1 1 0 1 0 46	Ser <u>SA</u> 0 0 0 0 0 0 0 0 0 1 1 ith	rve SE 1 0 0 1 3 0 1 0 0 0 0 6 T	RE 0 0 0 0 0 0 0 0 0 0 1 0 0 1 0 0 0 1	Dig 1 12 3 3 3 0 0 0 5 0 0 0 27 L TEA se)	E BS 1 0 0 0 0 0 0 0 0 0 0 0 0 1	Block BA 6 3 4 2 1 2 0 0 0 0 0 18 LOCC	BE 0 0 0 1 0 0 0 0 0 2 2 3 5 5 5	BH 0 0 0 0 0 0 0 0 0 0 0 10.0	

Volleyball Box Score The Automated ScoreBook

2 Mitchell Penning 4 6 1 10 .500 0 1 2 0 4 0 1 3 0 5 5 Matt Tarantino 4 20 7 43 .302 0 3 1 0 6 0 1 3 0 0 6 Colby Harriman 3 8 6 19 .105 0	#8 Pepper					Mar 1				t Pr	ovo	, U	tah	ı)		
# Pepperdine S K E TA Pec Ast SA SE RE Dig BS BA BE BH F 2 Mitthell Penning 4 6 1 10 .500 0 1 2 0 4 0 1 3 0 <th></th> <th>1</th> <th></th> <th>Δt</th> <th>tack</th> <th></th> <th></th> <th>Se</th> <th>ve</th> <th>i i</th> <th></th> <th>l e</th> <th>Nocl</th> <th>k </th> <th></th> <th></th>		1		Δt	tack			Se	ve	i i		l e	Nocl	k		
2 Mitchell Penning 4 6 1 10 .500 0 1 2 0 4 0 1 3 0 1 3 0 0 1 0 1 0 0 0 0 1 0	# Pepperdine	s	к			Pct	Ast			RE	Dia				вн	Pts
5 Matt Tarantino 4 20 7 43 302 0 3 1 0 6 0			6	1	10	.500							1	3	0	-
6 Colby Harriman 3 8 6 19 .105 0 0 0 2 0		4	20		43					0	6	0			0	-
17 Joshua Stewart 4 1 0 4 250 55 0 2 0 7 7 4 14 0 0 1 0 3 1 0 18< Tommy Carmedy		3	8	6	19											-
18 Tormny Carmody 4 7 4 14 .214 0 0 1 0 1 0 1 0 1 0 1 0 1 0 1 0 1 0 1 0 1 0 1 0 1 0 1 0 1 0 1 0 1 0 0 1 0	17 Joshua Stewart	4	1	0	4	.250	59	0	2	0	7	0	3	1	Ó	-
19 David Wieczorek 4 18 5 29 .448 1 2 3 0 5 0	18 Tommy Carmody	4	7	4	14	.214	0	0	1	0	1	1		1	0	-
11 James Gehrels 2 6 2 10 .000 0 1 1 1 3 0 0 0 15 Weston Barnes 4 0 0 0.000 1 0 </td <td></td> <td>4</td> <td>18</td> <td>5</td> <td>29</td> <td></td> <td>1</td> <td>2</td> <td>3</td> <td>Ō</td> <td>5</td> <td>0</td> <td>4</td> <td>0</td> <td>Ő</td> <td>-</td>		4	18	5	29		1	2	3	Ō	5	0	4	0	Ő	-
11 James Gehrels 2 6 2 10 .400 0 1 1 1 3 0 0 0 15 Weston Barnes 4 0 0 0 0 1 1 1 3 0	1 Michael Wexter	2	0	0	0	.000	0	0	0	0	0	0	0	0	0	
15 Weston Barnes 4 0 0 0 00 0			6	2			0					0		Õ	ō	-
16 Max States 3 0 <th< td=""><td></td><td></td><td>õ</td><td>0</td><td>0</td><td></td><td></td><td></td><td></td><td></td><td></td><td>Ō</td><td>0</td><td>õ</td><td>ō</td><td></td></th<>			õ	0	0							Ō	0	õ	ō	
21 Nolan Sharp 2 0 0 0 0 0 1 1 0 <t< td=""><td></td><td>3</td><td>0</td><td>0</td><td>0</td><td></td><td>0</td><td>0</td><td>0</td><td>0</td><td></td><td>0</td><td>0</td><td>0</td><td>0</td><td>-</td></t<>		3	0	0	0		0	0	0	0		0	0	0	0	-
Totals 4 66 25 129 .318 61 7 10 1 37 1 16 5 0 Team Attack By Set Set K E TA Pct 1 16 10 29 .207 SET SCORES 1 2 3 4 Team Records: 2 19 23 .436 BVU (1) 25 31 25 21 1.7 .10-7 MPSF # 18 8 37 .270 SET SCORES 1 2 3 4 Team Records: # 18 8 37 .270 SET SCORES 1 2 3 4 Team Records: # BYU S K E TA Pet Astack SET SCORES 1 2 3 3 0 0 1 15 0 0 1 0 2 0 2 0 3 0 0																
Set K E TA Pet 1 16 10 29 .207 2 19 2.39 .436 2 19 2.39 .436 3 13 5 24 .333 4 18 8.37 .270 # BYU S K E TA Pepperdine (3) 23 32 25 11-7, 10-7 MPSF 4 18 8.37 .270 20 2 0 2 0.3 0 0 4 18 8.37 .270 2 0 2 0 3 0 0 1 Price Jarman 4 4 2 10 .200 1 0 2 0 3 0 0 10 Jake Langlois 4 14 6 .267 0 5 0 3 0 0 2 0 0 0 0 0<																-
2 19 2 39 .436 Pepperdine (3) 23 33 25 25 11-7, 10-7 MPSF 3 13 5 24 .333 BYU (1) 25 31 23 32 25 25 11-7, 10-7 MPSF 4 18 837 .270 25 31 23 32 25 25 11-7, 10-7 MPSF # BYU S K E TA Pct Ast SA SE RE Dig BS BA B H F 1 Price Jarman 4 4 2 10 .200 1 0 2 0 3 0 0 1 Jake Langlois 4 24 3 45 .467 1 1 1 5 0 4 2 0 3 0 0 15 Brenden Sander 4 16 8 .277 0 0 0 0 0 0 0 0 0 0 <td< th=""><th>Set K E TA Pct</th><th></th><th></th><th></th><th></th><th></th><th></th><th></th><th></th><th></th><th></th><th></th><th></th><th></th><th></th><th></th></td<>	Set K E TA Pct															
3 13 5 24 .333 BYU 25 31 23 22 17-3, 13-3 MPSF # BYU S K E TA Pet Ast Serve Biock Biock F F 1 Price Jarman 4 4 2 10 .200 1 0 2 0 2 0 2 0 2 0 <th< td=""><td></td><td></td><td></td><td></td><td></td><td></td><td></td><td></td><td></td><td></td><td></td><td></td><td></td><td></td><td></td><td></td></th<>																
# BYU S Attack Serve Biock Biock # BYU S K E TA Pct Ast SA SE RE Dig BS BA BE BH F 1 Price Jarman 4 4 2 10 200 1 0 2 0 2 0 2 0 3 0 0 4 Leo Durkin 4 1 1 5 0.00 60 0 1 6 0 3 0 0 13 Ben Patch 4 16 8 29 .276 0 0 5 0 3 0 0 15 Brenden Sander 4 14 6 30 .267 0 0 0 1 8 1 0 23 Kichael Hatch 4 4 0 7 .571 0 0 0 0 0 0 0 0 0 0 0 0 0 0 0 </td <td></td> <td></td> <td></td> <td></td> <td></td> <td>e (3)</td> <td></td>						e (3)										
# BYU S K E TA Pct Attack Serve Biock Biock BH F 1 Price Jarman 4 4 2 10 .200 1 0 2 0 3 0 0 1 Price Jarman 4 4 2 10 .200 1 0 2 0 3 0 0 10 Jake Langlois 4 1 1 5 .000 60 0 0 1 6 0 3 0 0 0 13 Ben Patch 4 16 8 .276 0 5 2 8 0 3 0 0 15 Brenden Sander 4 14 6 3 .267 0 5 2 8 0 0 0 0 0 0 0 0 0 0 0 0 0 0 </td <td></td> <td></td> <td></td> <td>BYU</td> <td>(1)</td> <td></td> <td></td> <td>25</td> <td>31</td> <td>23</td> <td>22</td> <td>17</td> <td>7-3,</td> <td>13-</td> <td>3 MPS</td> <td>SF</td>				BYU	(1)			25	31	23	22	17	7-3,	13-	3 MPS	SF
# BYU S K E TA Pet Ast SA SE RE Dig BS BA BE BH F 1 Price Jarman 4 4 2 10 .200 1 0 2 0 2 0 2 0 3 0 0 1 Price Jarman 4 1 1 5 .000 60 0 0 1 6 0 3 0 0 10 Jake Langlois 4 24 3 45 .467 1 1 1 5 0 4 1 0 13 Ben Patch 4 14 6 30 .267 0 0 5 1 8 8 1 0 0 23 Michael Hatch 4 4 0 7 .571 0 0 0 0 0 0 0 0	4 18 8 37 .270															
1 Price Jarman 4 4 2 10 .200 1 0 2 0 2 0 2 0 3 0 0 4 Leo Durkin 4 1 1 5 .000 60 0 1 1 0 3 0 0 10 Jake Langlois 4 24 3 45 .467 1 1 1 1 5 0 4 1 0 13 Ben Patch 4 16 8 29 .276 0 0 5 0 3 0 0 13 Ben Patch 4 14 6 30 0 0 5 2 8 0 3 0 0 25 Michael Hatch 4 4 0 7.571 0		[At	tack			Se	ve			E	Block	k		
4 Leo Durkin 4 1 1 5 .000 60 0 1 6 0 3 0 0 10 Jake Langlois 4 24 3 45 .467 1 1 1 5 0 0 4 1 0 13 Ben Patch 4 16 8 29 .276 0 0 5 0 3 0 4 1 0 15 Brenden Sander 4 14 6 30 .267 0 0 5 0 8 3 0 0 2 0 1 8 3 0 0 2 0 0 1 0 8 1 0 3 0	# BYU	S	к	Е	ТА	Pct	Ast	SA	SE	RE	Dig	BS	BA	BE	BH	Pts
10 Jake Langlois 4 24 3 45 .467 1 1 1 1 5 0 4 1 0 13 Ben Patch 4 16 8 29 .276 0 0 5 0 3 0 4 2 0 1 1 1 1 5 0 3 0 4 1 0 0 15 0 3 0 4 1 0 0 15 0 3 0 4 1 0 0 0 5 2 8 0 0 0 1 1 1 1 1 0 0 0 1 1 1 0 0 0 4 1 0 0 0 5 2 8 0 0 0 0 3 0	1 Price Jarman	4	4	2	10	.200	1	0	2	0	2	0	3	0	0	-
13 Ben Patch 4 16 8 29 .276 0 0 5 0 3 0 4 2 0 15 Brenden Sander 4 14 6 30 .267 0 0 5 2 8 0 4 2 0 25 Michael Hatch 4 4 0 7 .571 0	4 Leo Durkin	4	1	1	5	.000	60	0	0	1	6	0	3	0	0	-
15 Brenden Sander 4 14 6 30 2.67 0 0 5 2 8 0 3 0 0 23 Michael Hatch 4 4 0 7 .571 0 0 0 1 0 8 1 0 23 Michael Hatch 4 4 0 7 .571 0 0 0 1 0 8 1 0 3 Evan Chang 3 0 0 .000 2 0 0 1 8 0	10 Jake Langlois	4	24	3	45	.467	1	1		1	5	0	4	1	0	-
23 Michael Hatch 4 4 0 7 .571 0 0 0 1 1 0 8 1 0 3 Evan Chang 3 0 0 0 0 1 1 0 8 1 0 0 0 1 1 8 1 0 0 0 0 0 1 1 8 1 0 <td< td=""><td>13 Ben Patch</td><td>4</td><td>16</td><td>8</td><td>29</td><td>.276</td><td>0</td><td>0</td><td>5</td><td>0</td><td>3</td><td>0</td><td>4</td><td>2</td><td>0</td><td>-</td></td<>	13 Ben Patch	4	16	8	29	.276	0	0	5	0	3	0	4	2	0	-
3 Evan Chang 3 0 0 0 000 2 0 1 8 0 <t< td=""><td>15 Brenden Sander</td><td>4</td><td>14</td><td>6</td><td>30</td><td>.267</td><td>0</td><td>0</td><td>5</td><td>2</td><td>8</td><td>0</td><td>3</td><td>0</td><td>0</td><td>-</td></t<>	15 Brenden Sander	4	14	6	30	.267	0	0	5	2	8	0	3	0	0	-
5 Kirli Meretev 3 0 <	23 Michael Hatch	4	4	0	7	.571	0	0	0	0	1	0	8	1	0	-
8 Erik Sikes 1 0 0 0.00 1 0 0 2 1 0 0 0 0 1 11 Matt Underwood 4 0 0 1 0.00 0	3 Evan Chang	3	0	0	0	.000	2	0	0	1	8	0	0	0	0	-
8 Erik Sikes 1 0 0 0.00 1 0 0 2 1 0 0 0 0 1 11 Matt Underwood 4 0 0 1 0.00 0		3	0	0	0	.000	0	0	0	0	0	0	0	0	0	-
16 Tim Dobbert 4 2 0 3 .667 0 0 0 0 0 0 0 0 0 17 Joseph Grosh 1 0	8 Erik Sikes	1	0	0	0	.000	1	0	0	2	1	0	0	0	0	-
17 Joseph Grosh 1 0 <	11 Matt Underwood	4	0	0	1	.000	0	0	0	0	0	0	0	0	0	
17 Joseph Grosh 1 0 0 0.000 0	16 Tim Dobbert	4	2	0	3	.667	0	0	0	0	0	0	2	0	0	
Totals 4 65 20 130 .346 65 1 13 7 34 0 27 4 0 Team Attack By Set Set K E TA Pct TOTAL TEAM BLOCKS: 13.5		1	0	0	0		0	0	Ő.	0	0	0	0	0		
Set K E TA Pct		11				.000								0	01	
I II J ZZ JUH JILL PIUVU, ULAII (JIIILII FIELUIUUSE)																-

2 3 4
 11
 5
 22
 .364

 28
 6
 50
 .440

 16
 7
 31
 .290

 10
 4
 27
 .222
 Date: Mar 19, 2016 Attend: 3567 Time: 2h 22m Referees: Mike Farrish, Daphne Nelson, Holly Taylor

#3 BYU vs	The	Auto	mate		ore	Book		a Jol	la, (CA)					#3 BYU vs		The .	Auto	oma	ll Box ted So Mar 2	ore	Boo		a Jol	la, C	A)		
		At	tack			Serv	e	1	B	Block	1	- 1						At	tack			Se	rve	1	в	lock	1	
# BYU	S K	E	TA	Pct		SA S				BA	BE	BH	Pts	#	BYU	S	к		TA	Pct			SE RE	Dig	BS	BA BE	вн	Pts
1 Price Jarman	3 4	2	6	.333	0		0 0			2	0	0	-	1	Price Jarman	3	3	1	4	.500	1		1 0			3 0	1	-
4 Leo Durkin	3 0	0	0	.000	37		1 (3	0	0	-	4	Leo Durkin	3	0	1	1	-1.000	31		2 0			0 0	0	-
10 Jake Langlois	3 6	4	23	.087	0		0 0			1	0	0	-	10	Jake Langlois	2	4	0	10	.400	0					3 1	0	-
13 Ben Patch	3 14	0	21	.667	1		3 (1	0	0	-	13		3	14	2		.600	1		1 0			1 0	0	-
15 Brenden Sander	3 16	5	33	.333	0		5 (0	2	0	0	-	15		3	12	5	21	.333	0		2 0		0	3 0	0	-
23 Michael Hatch	3 2	0	6	.333	0		0 0			4	0	0	-	23	Michael Hatch	3	4	1	10	.300	0		1 0		0	4 0	0	-
5 Kiril Meretev	3 0	1	2	500	0		0 0			0	0	0	-	3	Evan Chang	1	0	0	0	.000	0				0	0 0	0	-
8 Erik Sikes	3 0	0	0	.000	3		0 :			0	0	0	-	5	Kiril Meretev	2	3	2	8	.125	2		0 1			0 0	0	-
11 Matt Underwood	3 0	2	5	400	0		0 0			0	0	0	-	8	Erik Sikes	3	0	0	0	.000	0					0 0	0	-
16 Tim Dobbert	1 0	0	0	.000	0		0 0			0	0	0	-	16	Tim Dobbert	3	5	1	7	.571	0		1 0	0		0 0	0	-
17 Joseph Grosh	1 0	0	1	.000	0		0 (0	0	0	-	18	Robbie Sutton	3	1	0	1	1.000	8				0	1 0	0	-
Totals	3 42	14	97	.289	41	5	9	1 36	1	13	0	0	-		Totals	3	46	13	82	.402	43	7	8 1	32	0	15 1	1	-
Team Attack By Set Set K E TA Pct							тот	AL TE	АМ В	BLOCH	KS:	7.5			eam Attack By Set et K E TA Pct								TOT	AL TE	AM BI	OCKS:	7.5	
1 19 4 33 .455 2 13 4 33 .273 3 10 6 31 .129		BYU UC S	San Die	∈S ⊇go (0)		18 2	26 2 24 2	5 1	8-3, -18,	Reco 14-3 0-17	MP MP	SF			1 16 6 30 .333 2 16 2 24 .583 3 14 5 28 .321			BYU		RES Piego (0)	1	19	25 2 13 2	5 1	9-3, -19,	Records 15-3 MI 0-18 MI	PSF	
			tack			Serv				Block			-						tack				rve			lock		-
# UC San Diego	S K		TA	Pct		SAS				BA		BH	Pts	#	UC San Diego	S	<u>K</u>		TA	Pct			SE RE				BH	Pts
2 Ian Colbert	3 11	4	28	.250	0		0			0	0	0	-	2	Ian Colbert	3	12	1	29	.379	1	0				1 1	0	
3 Ryan Blaich	3 1	1	2	.000	32		2 (1	1	-	3	Ryan Blaich	2	0	0	0	.000	13					1 0	0	-
10 Nathan Thalken	3 3	0	7	.429	0			0 0		2	0	0	-	10		3	4	1	5	.600	0		0 0		0	0 0	0	
19 Shayne Beamer	3 4	2		.167	0		0 0			2	0	0	-	19		2	2	3	5	200			0 0			2 0	0	-
22 Tanner Syftestad	3 11	6	31	.161	0			5		1	0	0	-	22		3	8	5	27	.111	1		1 0		0	1 0	0	
24 Kirill Rudenko	3 8	5	15	.200	0		2			1	0	0	-	24		1	1	2	7	143	0		0 1			0 0	0	-
1 Ryan Schickling	1 0		0	.000	0		1 (0	- 1	0	-	1	Ryan Schickling	3		0	0	.000			2 0		0	• • I		-
6 Cole Kendrick	2 0	0	0	.000	0		0 0			0	0	0	-	6	Cole Kendrick	1	0	0	0	.000	0		0 0			0 0	0	-
12 Tanner Howard	3 0 3 1	0	0	.000	6					0	0	0	-	7	Calvin Manchenko	1 3	0	0	3	.000	1		0 1		0	0 0	0	
14 Luke La Mont			0	.000		0					0	0		12		2				.000	1		2 0				0	-
16 Luke McDonald	3 0 3 39	0 18	96		0 38		1 (0 0 5 37		0	0	0		14		2	3	1	6 0	.000	0		0 0		0	0 0	0	
Totals	3 39	18	96	.219	38	1 1	.01 :	5 3/	2	8	τļ	1	-	16	Drew Sloane	-	0	0	3	.000	0		1 0			1 0	0	-
Team Attack By Set							тот	AL TE	ам в		ĸ٩٠	6.0				1	0	0	1	.000	12		0 0			0 0	0	-
Set K E TA Pct							101			LOCI		0.0		25	Milosh Stojcic Team	2	0	0	1	.000	12	0	0 0	0	0	0 0	0	-
1 11 1 28 .357		Site	· 1 a 10	olla, CA	A (RIN		rona	1						_		2	20	10	00	100	20	1		10		6 1		
2 15 8 34 .206				25, 20					mo· ·	1.37					Totals	3	30	13	86	.198	29	1 1	9 7	19	0	6 1	0	-
3 13 9 34 .118				20,20																								
		Refe	rees	Tom S	aund	ers, Pa					1. W	illis		Т	eam Attack By Set								TOT	AL TEA	AM BI	OCKS:	3.0	

		1	The /	Auto	ma	ted So	ore	Boc	ok								
	#3 BYU vs #1 UCLA (Apr. 1, 2016 at Los Angeles, Calif.)												#3 BYI				
	# BYU S K E TA Pct Ast SA SE RE Dig BS BA BE BH													1			
#	BYU	s	к	E	ТА	Pct	Ast			RE	Dig			E B	н	Pts	# BYU
1	Price Jarman	4	3	1	6	.333	1	0	1	1	0	0	2	0	0	-	1 Price Jarman
4	Leo Durkin	4	1	0	1	1.000	39	3	4	0	6	0	1	0	0	-	4 Leo Durkin
10	Jake Langlois	4	14	3	28	.393	1	2	2	2	3	1	3	1	0	-	10 Jake Langlois
13	Ben Patch	4	15	7	32	.250	0	0	2	1	1	0	4	0	0	-	13 Ben Patch
15	Brenden Sander	4	10	3	18	.389	0	0	3	4	1	0	7	0	0	-	15 Brenden Sander
23	Michael Hatch	4	2	1	4	.250	1	1	2	0	2	1	11	0	0	-	23 Michael Hatch
5	Kiril Meretev	3	0	0	0	.000	0	0	1	0	0	0	0	0	0	-	5 Kiril Meretev
8	Erik Sikes	4	0	0	0	.000	0	0	0	0	7	0	0	0	0	-	8 Erik Sikes
16	Tim Dobbert	2	0	0	0	.000	0	0	0	0	0	0	0	0	0	-	16 Tim Dobbert
18	Robbie Sutton	1	0	0	0	.000	0	0	0	0	0	0	0	0	0	-	18 Robbie Sutton
	Totals	4	45	15	89	.337	42	6	15	8	20	2	28	1	0	-	Totals
	eam Attack By Set et K E TA Pct								Т	ΟΤΑ	L TEA	AM E	BLOCK	S: 16	5.0		Team Attack By Set Set K E TA Pct
	1 9 3 18 .333			SET	sco	RES		1	2			т	eam R	ecore	ds:		1 10 4 24 ,250
	2 10 4 22 .273			BYU	(3)			25	19	27	25	20	0-3,16	5-3			2 11 2 26 .346
	3 15 6 33 .273			UCL	A(1)			17	25	25	13	2	1-4,15	5-4			3 13 3 29 .345
	4 11 2 16 .562																4 8 2 24 ,250
	UCLA				tack			Ser					Block			-	
#		S	<u> </u>	E	TA		Ast						BAE		SH _	Pts	# UCLA
4	Oliver Martin	4	7	2	10	.500	0	1	1	0	1	0	3	2	0		4 Oliver Martin
9	JT Hatch	4	9	8	26	.038	0	2	3	1	5	0	0	0	0	-	7 Mitch Stahl
13	Micah Ma'a	4	9	5	18	.222	22	3	3	0	2	0	0	0	0	-	9 JT Hatch
15	Jake Arnitz	4	11	6	21	.238	0	2	3	0	7	0	4	0	0	-	13 Micah Ma'a
19	Eric Sprague	3	1	1	3	.000	1	0	2	0	0		3	0	0	-	15 Jake Arnitz
22	Hagen Smith	4	4	4	12	.000	17	0	1	0	7	0	4	0	1	-	22 Hagen Smith
1	Jackson Bantle	2	0	0	0	.000	0	0	0	0	0	0	0	0	0		1 Jackson Bantle
2	Davis Gillett	4	•	0	0	.000	1	0	0		4	0	0	0		-	2 Davis Gillett
3	Michael Fisher	1	0	0	0	.000	0	0	0	0	0	0	0	0	0		3 Michael Fisher
7	Mitch Stahl	2	1	0	1	1.000	0		1	0	0	0	0	1	0	-	12 Dylan Missry
17	Christian Hessenauer	1	0	1	2	500	0	0	1	0	0	0	0	0	0	-	17 Christian Hessenauer
	Totals	4	42	27	93	.161	41	8	15	6	26	0	14	3	1	-	Team Totals
т	eam Attack By Set								T	ота	L TEA	AM E	BLOCK	S: 7.	0		100013
	et K E TA Pct																Team Attack By Set
	1 9 6 17 .176					Angeles											Set K E TA Pct
	2 14 4 25 .400			Date	e: Ap	r. 1, 20	16 A	Atten	nd: 1	1838	3 Tir	me:	2:07				1 13 3 27 .370
	3 14 8 31 .194			Refe	rees	: Robert	Oka	mau	ra, 1	Johr	Mart	tin					2 13 6 30 .233
	4 5 9 20200																3 12 6 30 .200
																	4 17 7 37 270

Volleyball Box Score

Volleyball Box Score The Automated ScoreBook YU vs #1 UCLA (Apr 02, 2016 at Los Angeles,Calif.)

ig BS	Block BS BA		
		BE E	
1 0			BH Pts
	0 5	1	0 -
8 0	0 1	0	1 -
	0 3	0	0 -
5 C	0 4	2	0 -
0 1	1 2	0	1 -
2 1	1 5	0	0 -
0 0	0 0	0	0 -
.1 C	0 0	0	0 -
0 0	0 0	0	0 -
2 0	0 0	0	0 -
38 2	2 20	3	2 -
EAM	4 BLOC	CKS: 12	2.0
5 2	21-3,	17-3	ds:
1 1 7	5 0 2 0 11 0 2 38	9 0 3 5 0 4 0 1 2 2 1 5 0 0 0 11 0 0 0 0 0 2 0 0 38 2 20 TEAM BLOO 4 Team 25 21-3,	8 0 1 0 9 0 3 0 5 0 4 2 0 1 2 0 2 1 5 0 0 0 0 0 11 0 0 0 0 0 0 0 20 0 0 0 20 3 2 20 38 2 20 3 TEAM BLOCKS: 17 4 Team Record 2 2,1,17-3

T SCORES	1	2	3	4	Team
′U (3)	20	25	25	25	21-3,1
CLA (1)	25	20	18	23	21-5,1

				At	tack			Sei	rve			E	Block	k		
	UCLA	s	к	Е	ТА	Pct	Ast	SA	SE	RE	Dig	BS	BA	BE	BH	Pts
	Oliver Martin	4	5	1	10	.400	0	1	0	0	2	1	2	0	0	-
	Mitch Stahl	4	7	3	11	.364	0	0	5	0	1	0	4	1	0	-
	JT Hatch	4	15	5	26	.385	1	4	3	1	8	0	2	0	0	-
3	Micah Ma'a	4	10	1	17	.529	24	3	6	1	14	0	1	0	0	-
5	Jake Arnitz	4	9	9	38	.000	0	0	2	2	5	0	0	0	0	-
2	Hagen Smith	4	4	2	9	.222	27	0	2	0	8	0	2	0	0	-
	Jackson Bantle	3	0	0	0	.000	0	0	1	0	0	0	0	0	0	-
	Davis Gillett	4	0	0	0	.000	1	0	0	3	6	0	0	0	0	-
	Michael Fisher	3	2	1	9	.111	0	0	1	1	1	0	1	0	0	-
2	Dylan Missry	2	0	0	0	.000	0	1	0	0	0	0	0	0	0	-
7	Christian Hessenauer	2	3	0	4	.750	0	0	0	0	0	0	1	0	0	-
	Team									1						
	Totals	4	55	22	124	.266	53	9	20	9	45	1	13	1	0	-
т	eam Attack By Set								т	οτα		M F		·K2·	75	

TOTAL TEAM BLOCKS: 7.5

Site: Los Angeles, Calif. (John Wooden Center) Date: Apr 02, 2016 Attend: 1829 Time: 2:10 Referees: Verna Klubnikin, Burt Fuller

 Team Attack By Set

 Set
 K
 E TA
 Pct

 1
 13
 3 27
 .370

 2
 13
 6 30
 .233

 3
 12
 6 30
 .200

 4
 17
 7 37
 .270

Pts

-

-

-

-

-

-

Volleyball Box Score Volleyball Box Score The Automated ScoreBook The Automated ScoreBook USC vs #1 BYU (Apr 08, 2016 at Provo, Utah) USC vs #1 BYU (Apr 09, 2016 at Provo, Utah) Attack Block USC Gert Lisha Alex Slaught Christopher Orenic Josh Kirchner Tommy Leonard Lucas Yoder Rvan Moss Serve Ast SA SE 12 0 3 0 0 0 2 0 0 0 1 0 0 0 2 0 0 0 2 0 0 0 2 0 0 0 2 0 0 0 2 0 0 0 2 0 0 0 2 0 0 0 2 0 0 0 2 0 0 0 1 1 1 0 0 1 1 Ast SA SE RE 0 0 4 0 17 1 3 0 USC Pct .100 Dig BS BA BE вн Pts TA Pct .000 Dig BS BA BE вн # 7 # Jon Rivera 7 3 3 2 3 3 3 3 3 3 2 1 3 1 2 3 0 1 0 1 2 1 1 0 0 0 0 0 2 0 1 2 2 2 0 1 0 1 0 0 1 0 0 1 0 2 2 0 0 0 10 10 .100 .000 -.300 .200 .400 .062 4 1 6 11 -.056 -.500 .000 .667 .091 4 2 Gert Lisha -2 2 3 2 1 4 3 5 1 0 0 0 0 0 0 0 0 0 0 1 4 3 5 0 0 0 Alex Slaught Josh Kirchner Andy Benesh 0 0 0 0 0 0 0 0 0 0 0 0 18 2 0 0 0 0 0 0 0 0 0 0 0 0 0 0 0 0 0 4 0 0 0 2 -25 16 25 0 0 0 0 0 0 0 0 Lucas Yoder Ryan Moss Brooks Varni Matt Douglas Michael Mullahey Woody Cook Connor Inlow 0 0 0 Ryan Moss Brooks Varni Matt Douglas Michael Mullahey -.167 .000 .000 .000 0 0 3 .062 0 0 0 2 1 0 0 0 0 1 0 0 0 0 0 0 0 0 7 0 0 0 0 0 0 0 0 0 0 0 0 0 0 2 2 1 0 0 0 0 .000 2 2 1 Woody Cook .667 -0 0 .000 .000 Connor Inlow 1.000 .200 Tommy Leonard Totals Andy Benesh Set K E TA Pct 1 8 4 16 .250 2 9 5 26 .154 3 6 9 26 -.115 Set K E TA Pct 1 8 7 23 .043 2 6 9 20 -.150 3 7 4 21 .143 TOTAL TEAM BLOCKS: 2.0 TOTAL TEAM BLOCKS: 3.5 **1 2 3** 15 13 15 25 25 25 Team Records: 7-18, 5-16 MPSF 22-3, 18-3 MPSF SET SCORES **1 2 3** 16 12 17 25 25 25 Team Records: 7-19, 5-17 MPSF 23-3, 19-3 MPSF SET SCORES USC (0) BYU (3) USC (0) BYU (3) Block Attack Serve Block Attack Serve SA SE BYU ТА Ast SA SE RE Dig BS BA BE вн Pts BYU ТА RF Dig BS BA BE вн Pts Pct Pct Δst Price Jarman Leo Durkin Price Jarman Leo Durkin 4 1 0 0 0 0 0 0 0 0 0 0 0 0 0 .200 0 .667 .500 0 0 1 2 7 16 12 1 0 1 23 1 2 5 1 1 0 1 3 -4 2 3 3 3 0 22 0 0 1 0 0 0 0 0 0 0 0 0 0 0 0 0 5 .429 .688 .667 1.000 .000 1.000 Jake Langlois Jake Langlois 0 0 0 0 13 15 23 12 13 4 3 0 12 9 1 0 1 7 .200 1 Jake Langlois Ben Patch Brenden Sander Michael Hatch Evan Chang Kiril Meretev 3 3 3 2 1 0 1 2 0 0 1 3 1 0 0 0 3 4 0 0 -Jake Langlois Ben Patch Brenden Sander Michael Hatch Carson Heninger Evan Chang 2 2 0 0 0 0 3 0 0 0 0 0 0 0 0 0 0 0 3 4 0 3 1 0 4 0 0 0 0 2 0 0 0 0 2 1 4 0 0 0 0 0 2 0 0 0 0 0 0 0 0 0 0 0 0 0 0 0 0 0 .417 .462 .750 .000 23 0 0 5 3 0 0 1 2 .000 .000 .500 1 1 0 0 Erik Sikes 1 1 2 1 1 0 0 5 4 1 0 0 0 0 1 1 0 0 0 0 1 0 0 0 0 0 2 0 0 0 0 Kiril Meretev 2 1 3 0 0 2 0 .800 0 0 0 0 0 1 0 0 0 11 14 16 Matt Underwood Tyler Hutchins Tim Dobbert Joseph Grosh -14 16 Matt Underwood Tyler Hutchins Tim Dobbert Robbie Sutton 1.000 1.000 -.500 .000 1.000 -.000 18 Robbie Sutton .000 Christian Rupert 35 .000 Team Attack By Set TOTAL TEAM BLOCKS: 9.0 Team Attack By Set TOTAL TEAM BLOCKS: 11.0 Set K E TA Pct 1 8 1 11 .636 2 15 1 20 .700 3 13 4 23 .391 Set K E TA Pct 1 11 5 23 .261 2 9 1 12 .667 3 15 3 24 .500 Site: Provo, Utah (Smith Fieldhouse) Date: Apr 08, 2016 Attend: 4137 Time: 1h 21m Referees: Daphne Nelson, Mike Farrish, Alyssa Kekauoha Site: Provo, Utah (Smith Fieldhouse) Date: Apr 09, 2016 Attend: 4011 Time: 1h 23m Referees: Mike Farrish, Daphne Nelson, Holly Taylor

Volleyball Box Score The Automated ScoreBook #14 UC Irvine vs #1 BYU (Apr 16, 2016 at Provo, Utah)

	1		Att	tack			Sei	ve			E	loci	<		
UC Irvine	s	к	Е	ТА	Pct	Ast	SA	SE	RE	Dig	BS	ΒА	BE	BH	Pts
Chakravorti, Dante	3	0	0	1	.000	31	0	0	0	4	0	2	0	0	-
Hershko, Tamir	3	4	2	8	.250	0	0	1	0	2	0	0	0	0	-
Agopian, Jason	3	7	4	13	.231	0	0	1	0	0	0	3	0	0	-
Saeta, Michael	3	11	4	24	.292	3	2	3	0	5	0	0	1	0	-
3 Ross, Marty	3	3	1	6	.333	0	0	1	0	0	0	2	1	0	-
0 Hodges, Thomas	3	3	3	10	.000	0	0	2	1	6	0	2	0	0	-
Pikula, Tucker	3	0	0	0	.000	0	0	0	0	1	0	0	0	0	-
1 Parker, David	2	0	0	0	.000	0	0	1	0	1	0	0	0	0	-
2 Hoffman, Dillon	3	0	0	0	.000	1	0	0	0	4	0	0	0	0	-
5 Russell, Kyle	3	11	1	22	.455	0	0	2		4	0	1	1	0	-
7 Benz, Andrew	1	0	0	1	.000	0	0	0	0	0	0	0	0	0	-
Totals	3	39	15	85	.282	35	2	11	5	27	0	10	3	0	-
Team Attack By Set Set K E TA Pct								т	ΟΤΑ	L TEA	M B	LOC	KS:	5.0	
1 14 7 24 .292			SET	sco	RES		1	2	3	Т	eam	Rec	ords		
2 13 4 35 .257				rvine				20						1PSF	
3 12 4 26 .308			BYU	(3)			25	25	25	24	4-3,	19-	3 MI	PSF	
	I			(3) tack			25 Se i		25	24		19-		PSF	
	s	к		.,	Pct	Ast	Sei	ve			E	loci	<	BH	Pts
3 12 4 26 .308 BYU Price Jarman	3	4	Att E	tack TA	1.000	0	Sei SA	ve SE	RE	Dig 1	85 1	BA 3	с ВЕ 0	BH	Pts -
3 12 4 26 .308	3	4 0	Att E	tack TA 4 2	1.000		Sei SA	ve SE	RE	Dig 1 4	BS	Block BA 3 1	6 BE 0 0	вн	Pts -
3 12 4 26 .308 BYU Price Jarman Leo Durkin Jake Langlois	3	4 0 13	Att E 0 1	tack TA 4 2 22	1.000 500 .545	0 38 1	Sei SA 0 1	SE 0 1	RE 0 0	Dig 1 4 8	BS 1 0	BA 3 1 2	6 BE 0 0 2	BH 0 0	Pts - -
3 12 4 26 .308 Price Jarman Leo Durkin 0 Jake Langlois 3 Ben Patch	3 3 3 3	4 0 13 14	Att E 0 1 1 4	tack TA 4 2 22 27	1.000 500 .545 .370	0 38 1 1	Sei SA 0 1 2	SE 0 1 5	RE 0 0 0	Dig 1 4 8 4	BS 1 0 0	BA 3 1 2	6 BE 0 0 2 0	BH 0 0 0	Pts - - -
3 12 4 26 .308 BYU Price Jarman Leo Durkin Jake Langlois 3 Ben Patch 5 Brenden Sander	3 3 3 3 3	4 0 13 14 9	Att E 0 1 1 4 2	tack TA 4 22 22 27 20	1.000 500 .545 .370 .350	0 38 1 1 1	Sei SA 0 1 2 2	ve SE 0 1 1 5	RE 0 0 0 0	Dig 1 4 8 4 0	BS 1 0 0 0	BA 3 1 2 1 0	6 0 0 2 0 0	BH 0 0 0 0	Pts - - - -
3 12 4 26 .308 BYU Price Jarman Leo Durkin Jake Langlois Ben Patch 5 Bernden Sander 3 Michael Hatch	3 3 3 3 3 3 3	4 0 13 14 9 4	Att E 0 1 1 4 2 0	tack TA 4 22 22 27 20 9	1.000 500 .545 .370 .350 .444	0 38 1 1 1 0	Set SA 0 1 2 2 0	SE 0 1 1 5 2	RE 0 0 0 0 1 0	Dig 1 4 8 4 0 0	BS 1 0 0 0 0 0	BA 3 1 2 1 0 1	BE 0 0 2 0 0 0	BH 0 0 0 0 0 0	-
3 12 4 26 .308 Price Jarman Leo Durkin 0 Jake Langlois 3 Ben Patch 5 Brenden Sander 3 Michael Hatch Kiril Meretev	3 3 3 3 3 3 1	4 0 13 14 9 4 0	Att E 0 1 1 4 2 0 0 0	TA 4 22 22 27 20 9 0	1.000 500 .545 .370 .350 .444 .000	0 38 1 1 1 0 0	Sei 5A 0 1 2 2 0 0	SE 0 1 5 5 2 0	RE 0 0 0 0 1 0 0	Dig 1 4 8 4 0 0 0 0	85 1 0 0 0 0 0 0 0	Block BA 3 1 2 1 0 1 0	6 0 0 2 0 0 0 0 0	BH 0 0 0 0 0 0 0 0	-
3 12 4 26 .308 Price Jarman Leo Durkin 0 Jake Langlois 3 Ben Patch 5 Brenden Sander 3 Michael Hatch Kiril Meretev Erik Sikes	3 3 3 3 3 3 1 3	4 0 13 14 9 4 0 0	Att E 0 1 1 4 2 0 0 0 0 0	tack TA 4 22 27 20 9 0 0	1.000 500 .545 .370 .350 .444 .000 .000	0 38 1 1 1 0 0	Ser 5A 0 1 2 2 0 0 0 0 0	ve 5 1 5 2 0 0	RE 0 0 0 1 0 0 1 0 0	Dig 1 4 8 4 0 0 0 8	BS 1 0 0 0 0 0 0 0 0 0	BA 3 1 2 1 0 1 0 0	6 BE 0 0 2 0 0 0 0 0 0 0 0 0 0 0 0 0	BH 0 0 0 0 0 0 0 0 0 0	-
3 12 4 26 .308 Price Jarman Leo Durkin 0 Jake Langlois 3 Ben Patch 5 Benden Sander 3 Michael Hatch Kiril Meretev Erik Sikes 6 Tim Dobbert	3 3 3 3 3 3 1 3 3 3 3	4 0 13 14 9 4 0 0 0	Att E 0 1 1 4 2 0 0 0 0 0 0	TA 4 22 27 20 9 0 0 0 0	1.000 500 .545 .370 .350 .444 .000 .000 .000	0 38 1 1 1 0 0 1 0	Sei SA 0 1 2 2 0 0 0 0 0 0	SE 0 1 1 5 5 2 0 0 0	RE 0 0 0 0 1 0 0 1 0 0	Dig 1 4 8 4 0 0 0 8 0 0	BS 1 0 0 0 0 0 0 0 0 0 0	BA 3 1 2 1 0 1 0 0 0 0	6 BE 0 0 2 0 0 0 0 0 0 0 0 0 0 0 0 0	BH 0 0 0 0 0 0 0 0 0 0 0	-
3 12 4 26 .308 BYU Price Jarman Leo Durkin Jake Langlois Ben Patch Brenden Sander Michael Hatch Kiril Meretev Erik Sikes Tim Dobbert Robbie Sutton	3 3 3 3 3 1 3 3 3 3 3 3	4 0 13 14 9 4 0 0 0 0 0	Att E 0 1 1 4 2 0 0 0 0 0 0 0 0	tack TA 4 22 27 20 9 0 0 0 0 0 0	1.000 500 .545 .370 .350 .444 .000 .000 .000 .000	0 38 1 1 1 0 0 0 1 0 0	Sei SA 0 1 2 2 0 0 0 0 0 0 0 0	SE 0 1 1 5 5 2 0 0 0 0 0 0	RE 0 0 0 1 0 0 1 0 0	Dig 1 4 8 4 0 0 0 8 0 0 0	BS 1 0 0 0 0 0 0 0 0 0 0 0 0	Block BA 3 1 2 1 0 1 0 0 0 0 0 0 0	BE 0 0 2 0 0 0 0 0 0 0 0 0 0	BH 0 0 0 0 0 0 0 0 0 0 0 0 0	-
3 12 4 26 .308 BYU Price Jarman Leo Durkin Jake Langlois Ben Patch 5 Brenden Sander 6 Michael Hatch Kiril Meretev Erik Sikes 5 Tim Dobert	3 3 3 3 3 3 1 3 3 3 3	4 0 13 14 9 4 0 0 0	Att E 0 1 1 4 2 0 0 0 0 0 0	TA 4 22 27 20 9 0 0 0 0	1.000 500 .545 .370 .350 .444 .000 .000 .000	0 38 1 1 1 0 0 1 0	Sei SA 0 1 2 2 0 0 0 0 0 0 0 0	SE 0 1 1 5 5 2 0 0 0	RE 0 0 0 0 1 0 0 1 0 0	Dig 1 4 8 4 0 0 0 8 0 0	BS 1 0 0 0 0 0 0 0 0 0 0	BA 3 1 2 1 0 1 0 0 0 0	6 BE 0 0 2 0 0 0 0 0 0 0 0 0 0 0 0 0	BH 0 0 0 0 0 0 0 0 0 0 0	-
3 12 4 26 .308 Price Jarman Leo Durkin 0 Jake Langlois 3 Ben Patch 5 Brenden Sander 3 Michael Hatch Kiril Meretev Erik Sikes 6 Tim Dobbert 8 Robbie Sutton Totals	3 3 3 3 3 1 3 3 3 3 3 3	4 0 13 14 9 4 0 0 0 0 0	Att E 0 1 1 4 2 0 0 0 0 0 0 0 0	tack TA 4 22 27 20 9 0 0 0 0 0 0	1.000 500 .545 .370 .350 .444 .000 .000 .000 .000	0 38 1 1 1 0 0 0 1 0 0	Sei SA 0 1 2 2 0 0 0 0 0 0 0 0	SE 0 1 1 5 5 2 0 0 0 0 0 1 4	RE 0 0 0 0 1 0 0 1 0 0 0 2	Dig 1 4 8 4 0 0 0 8 0 0 25	BS 1 0 0 0 0 0 0 0 0 0 0 1	Block BA 3 1 2 1 0 1 0 0 0 0 0 8	BE 0	BH 0 0 0 0 0 0 0 0 0 0 0 0 0	-
3 12 4 26 .308 Price Jarman Leo Durkin 0 Jake Langlois 3 Ben Patch 5 Brenden Sander 3 Michael Hatch Kiril Meretev Erik Sikes 6 Tim Dobbert 8 Robbie Sutton Totals Team Attack By Set	3 3 3 3 3 1 3 3 3 3 3 3	4 0 13 14 9 4 0 0 0 0 0	Att E 0 1 1 4 2 0 0 0 0 0 0 0 0	tack TA 4 22 27 20 9 0 0 0 0 0 0	1.000 500 .545 .370 .350 .444 .000 .000 .000 .000	0 38 1 1 1 0 0 0 1 0 0	Sei SA 0 1 2 2 0 0 0 0 0 0 0 0	SE 0 1 1 5 5 2 0 0 0 0 0 1 4	RE 0 0 0 0 1 0 0 1 0 0 0 2	Dig 1 4 8 4 0 0 0 8 0 0 0	BS 1 0 0 0 0 0 0 0 0 0 0 1	Block BA 3 1 2 1 0 1 0 0 0 0 0 8	BE 0	BH 0 0 0 0 0 0 0 0 0 0 0 0 0	-
3 12 4 26 .308 Price Jarman Leo Durkin 0 Jake Langlois 3 Ben Patch 5 Brenden Sander 3 Michael Hatch Kiril Meretev Erik Sikes 6 Tim Dobbert 8 Robbie Sutton Totals Team Attack By Set	3 3 3 3 3 1 3 3 3 3 3 3	4 0 13 14 9 4 0 0 0 0 0	Att E 0 1 1 4 2 0 0 0 0 0 0 8	TA 4 2 2 2 7 2 0 9 0 0 0 8 4	1.000 500 .545 .370 .350 .444 .000 .000 .000 .000 .429	0 38 1 1 1 1 0 0 1 0 0 42	Set SA 0 0 1 2 2 0 0 0 0 0 0 0 0 5	ve <u>SE</u> 0 1 5 5 2 0 0 0 0 14 T	RE 0 0 0 0 1 0 0 1 0 0 2 0 0 7	Dig 1 4 8 4 0 0 0 8 0 0 25 L TEF	BS 1 0 0 0 0 0 0 0 0 0 0 1	Block BA 3 1 2 1 0 1 0 0 0 0 0 8	BE 0	BH 0 0 0 0 0 0 0 0 0 0 0 0 0	-
3 12 4 26 .308 BYU Price Jarman Leo Durkin 0 Jake Langlois 3 Ben Patch 5 Brenden Sander 3 Michael Hatch Kiril Meretev Erik Sikes 6 Tim Dobbert 8 Robbie Sutton Totals Team Attack By Set Set K E TA Pct	3 3 3 3 3 1 3 3 3 3 3 3	4 0 13 14 9 4 0 0 0 0 0	Atti E 0 1 1 4 2 0 0 0 0 0 0 0 8 8	tack TA 4 22 27 20 9 0 0 0 0 0 84	1.000 500 .545 .370 .350 .444 .000 .000 .000 .000	0 38 1 1 1 0 0 1 0 42	Ser SA 0 0 1 2 2 0 0 0 0 0 0 0 0 5 iith	ve SE 0 1 1 5 5 2 0 0 0 0 0 14 T Field	RE 0 0 0 0 1 0 0 1 0 0 2 0 0 2 0 TA	Dig 1 4 8 4 0 0 0 0 8 0 0 25 L TEA se)	BS 1 0 0 0 0 0 0 0 0 0 0 1	BIOCE BA 3 1 2 1 0 1 0 0 0 0 0 8 LOCC	BE 0 0 2 0 0 0 0 0 0 0 0 0 0 0 2 2 3 3 3 3	вн 0 0 0 0 0 0 0 0 0 0 0 0 0 0 5.0	-

Volleyball Box Score The Automated ScoreBook -------#C 110 C-----

	#6 UC Santa															
		1		Attack Serve					l e	Block	k	1				
#	UC Santa Barbara	s	к	E	TA	Pct	Ast			RE	Dig	BS	BA	BE	вн	Pts
7	Austin Kingi	5	12	4	33	.242	2	0	2	1	10	0	2	0	0	-
16	Hayden Boehle	5	12	5	25	.280	2	0	2	0	4	0	1	0	0	-
17	Matt Marsh	5	15	8	40	.175	1	1	3	0	7	0	0	0	0	-
20	Ryan Hardy	5	15	1	18	.778	0	0	0	0	0	0	3	1	0	-
22	Jonah Seif	5	7	3	14	.286	57	0	2	0	4	0	2	0	0	-
24	Henri Cherry	5	13	3	25	.400	1	1	2	0	0	1	1	0	0	-
18	Parker Boehle	5	0	0	0	.000	4	0	0	1	16	0	0	0	0	-
	Totals	5	74	24	155	.323	67	2	11	2	41	1	9	1	0	-
	eam Attack By Set								т	ΟΤΑ	L TEA	AM E	BLOC	KS:	5.5	
	et K E TA Pct				sco				-	_	4	5	-		Reco	
	1 9 6 22 .136					Barbara	(2)	1			26					B MPSF
	2 14 9 39 .128 3 19 5 37 .378			BYU		Dai Dai a	(2)				20					MPSF
	4 22 2 41 .488			БТО	(3)			25	25	23	24	15	2.	5=5,	19-2	MPSF
	5 10 2 16 .500															
	5 10 2 18 .500															
				At	tack	1		Sei	ve	1		l e	Block	k I	1	
#	BYU	s														
		5	к	E	TA	Pct	Ast	SA	SE	RE	Dia	BS	BA	BE	BH	Pts
# 1	Price Jarman	5	<u> </u>	<u>Е</u>	TA 16	.375	Ast 0	SA 0	SE	RE	Dig 0	BS 1	BA	BE	BH 0	Pts -
_		5						0								-
1	Price Jarman	5 5 5	7	1	16	.375	0	0	0 0 3	0	0 12 5	1	7 4 3	0	0	-
1 4 10	Price Jarman Leo Durkin	5 5	7 0	1 0	16 0	.375 .000	0 62	0	0	0 0	0 12	1 0	7 4	0	0 0	-
1 4 10 13	Price Jarman Leo Durkin Jake Langlois	5 5 5 5 5	7 0 12	1 0 4	16 0 29	.375 .000 .276	0 62 1	0 1 0	0 0 3	0 0 0	0 12 5 3 2	1 0 0	7 4 3	0 1 1	0 0 0	-
1 4 10 13 15	Price Jarman Leo Durkin Jake Langlois Ben Patch	5 5 5 5 5 5	7 0 12 32	1 0 4 8	16 0 29 50	.375 .000 .276 .480	0 62 1 0	0 1 0 0	0 0 3 2	0 0 0	0 12 5 3 2 7	1 0 0	7 4 3 2	0 1 1 1	0 0 0	-
1 4 10 13 15	Price Jarman Leo Durkin Jake Langlois Ben Patch Brenden Sander	5 5 5 5 5 2	7 0 12 32 19	1 0 4 8 5	16 0 29 50 38	.375 .000 .276 .480 .368	0 62 1 0 1 1 1	0 1 0 0	0 3 2 3 0	0 0 0 1	0 12 5 3 2 7 5	1 0 0 0	7 4 3 2 3	0 1 1 1 0	0 0 0 0	-
1 4 10 13 15 23	Price Jarman Leo Durkin Jake Langlois Ben Patch Brenden Sander Michael Hatch	5 5 5 5 5 5	7 0 12 32 19 2 0 0	1 0 4 8 5 0	16 0 29 50 38 4	.375 .000 .276 .480 .368 .500 -1.000 .000	0 62 1 0 1 1 1 0	0 1 0 0 0 0	0 3 2 3 0 0	0 0 0 1 0 0 0	0 12 5 3 2 7 5 0	1 0 0 0 0 0 0 0	7 4 3 2 3 4 0 0	0 1 1 1 0 1	0 0 0 0 0	-
1 4 10 13 15 23 3	Price Jarman Leo Durkin Jake Langlois Ben Patch Brenden Sander Michael Hatch Evan Chang Kiril Meretev Erik Sikes	5 5 5 5 5 2 3 4	7 0 12 32 19 2 0	1 0 4 8 5 0	16 0 29 50 38 4 1	.375 .000 .276 .480 .368 .500 -1.000	0 62 1 0 1 1 1 0 1	0 1 0 0 0 0 0	0 3 2 3 0 0 0 0	0 0 0 1 0 0 0 0	0 12 5 3 2 7 5 0 9	1 0 0 0 0 0 0	7 4 3 2 3 4 0	0 1 1 0 1 0	0 0 0 0 0	
1 4 10 13 15 23 3 5	Price Jarman Leo Durkin Jake Langlois Ben Patch Brenden Sander Michael Hatch Evan Chang Kiril Meretev Erik Sikes Tim Dobbert	5 5 5 5 2 3 4 5	7 0 12 32 19 2 0 0	1 0 4 8 5 0 1 0 0 0 0	16 0 29 50 38 4 1 0	.375 .000 .276 .480 .368 .500 -1.000 .000 .000 1.000	0 62 1 0 1 1 1 0 1 0	0 1 0 0 0 0 0 0 0	0 0 3 2 3 0 0 0 0 0 0	0 0 1 0 0 0 1 0 0	0 12 5 3 2 7 5 0	1 0 0 0 0 0 0 0	7 4 3 2 3 4 0 0 0 0	0 1 1 0 1 0 0	0 0 0 0 0 0	-
1 4 10 13 15 23 3 5 8	Price Jarman Leo Durkin Jake Langlois Ben Patch Brenden Sander Michael Hatch Evan Chang Kiril Meretev Erik Sikes Tim Dobbert	5 5 5 5 5 5 5 5 5 2 3 4 5 5 5	7 0 12 32 19 2 0 0 0 0 1	1 0 4 8 5 0 1 0 0 0 0 0	16 0 29 50 38 4 1 0 0 1	.375 .000 .276 .480 .368 .500 -1.000 .000 .000 1.000 .000	0 62 1 0 1 1 1 0 1 0 3	0 1 0 0 0 0 0 0 0 0 0 1	0 3 2 3 0 0 0 0 0 0 0	0 0 0 1 0 0 0 1 0 0 1 0 0	0 12 5 3 2 7 5 0 9 0 0	1 0 0 0 0 0 0 0 0 0	7 4 3 2 3 4 0 0 0	0 1 1 0 1 0 0 0 0	0 0 0 0 0 0 0 0 0 0 0 0 0	
1 4 10 13 15 23 3 5 8 16	Price Jarman Leo Durkin Jake Langlois Ben Patch Brenden Sander Michael Hatch Evan Chang Kiril Meretev Erik Sikes Tim Dobbert	5 5 5 5 2 3 4 5	7 0 12 32 19 2 0 0 0 0 1	1 0 4 8 5 0 1 0 0 0 0	16 0 29 50 38 4 1 0 0 1	.375 .000 .276 .480 .368 .500 -1.000 .000 .000 1.000	0 62 1 0 1 1 1 0 1 0	0 1 0 0 0 0 0 0 0 0 0 1	0 0 3 2 3 0 0 0 0 0 0	0 0 1 0 0 0 1 0 0	0 12 5 3 2 7 5 0 9 0	1 0 0 0 0 0 0 0 0 0 0	7 4 3 2 3 4 0 0 0 0	0 1 1 0 1 0 0 0 0 0	0 0 0 0 0 0 0 0 0 0 0 0	
1 4 10 13 15 23 3 5 8 16 18	Price Jarman Leo Durkin Jake Langlois Ben Patch Brenden Sander Michael Hatch Evan Chang Kiril Meretev Erik Sikes Tim Dobbert Robbie Sutton Totals eam Attack By Set	5 5 5 5 5 5 5 5 5 2 3 4 5 5 5	7 0 12 32 19 2 0 0 0 0 1	1 0 4 8 5 0 1 0 0 0 0 0	16 0 29 50 38 4 1 0 0 1	.375 .000 .276 .480 .368 .500 -1.000 .000 .000 1.000 .000	0 62 1 0 1 1 1 0 1 0 3	0 1 0 0 0 0 0 0 0 0 0 1	0 0 3 2 3 0 0 0 0 0 0 0 8	0 0 0 1 0 0 1 0 0 1 0 2	0 12 5 3 2 7 5 0 9 0 0 0 43	1 0 0 0 0 0 0 0 0 0 0 1	7 4 3 4 0 0 0 0 0 23	0 1 1 0 1 0 0 0 0 0 0 4	0 0 0 0 0 0 0 0 0 0 0 0 0	-
1 4 10 13 15 23 3 5 8 16 18 7 5 8	Price Jarman Leo Durkin Jake Langlois Ben Patch Brenden Sander Michael Hatch Evan Chang Kiril Meretev Erik Sikes Tim Dobbert Robbie Sutton Totals eean Attack By Set et K E TA Pct	5 5 5 5 5 5 5 5 5 2 3 4 5 5 5	7 0 12 32 19 2 0 0 0 0 1	1 0 4 8 5 0 1 0 0 0 0 19	16 0 29 50 38 4 1 0 0 1 0 139	.375 .000 .276 .480 .368 .500 .000 .000 1.000 .000 .388	0 62 1 1 1 1 1 0 1 0 3 70	0 1 0 0 0 0 0 0 0 1 2	0 0 3 2 3 0 0 0 0 0 0 0 8 8	0 0 1 0 0 1 0 0 1 0 2 0 0	0 12 5 2 7 5 0 9 0 0 43 L TEA	1 0 0 0 0 0 0 0 0 0 0 1	7 4 3 4 0 0 0 0 0 23	0 1 1 0 1 0 0 0 0 0 0 4	0 0 0 0 0 0 0 0 0 0 0 0 0 0	-
1 4 10 13 5 23 3 5 8 16 18 16 18	Price Jarman Leo Durkin Jake Langlois Ben Patch Brenden Sander Michael Hatch Evan Chang Kiril Meretev Erik Sikes Tim Dobbert Robbie Sutton Totals Eem Attack By Set et K E TA Pct 1 14 5 24 .375	5 5 5 5 5 5 5 5 5 2 3 4 5 5 5	7 0 12 32 19 2 0 0 0 0 1	1 0 4 8 5 0 1 0 0 0 0 0 19 Site	16 0 29 50 38 4 1 0 0 1 1 0 139 : Prov	.375 .000 .276 .480 .368 .500 -1.000 .000 .000 1.000 .388 vo, Utah	0 62 1 1 1 1 0 1 0 3 70	0 1 0 0 0 0 0 0 0 0 0 1 2	0 0 3 2 3 0 0 0 0 0 0 0 0 8 7 T	0 0 0 1 0 0 1 0 0 2 0 0 7 4 0 0 0 0	0 12 5 2 7 5 0 9 0 0 43 L TEA se)	1 0 0 0 0 0 0 0 0 0 0 1	7 4 3 4 0 0 0 0 0 23 8LOC	0 1 1 0 1 0 0 0 0 0 4	0 0 0 0 0 0 0 0 0 0 0 0 0 12.5	-
1 4 10 13 5 5 8 16 18 T	Price Jarman Leo Durkin Jake Langlois Ben Patch Brenden Sander Michael Hatch Evan Chang Kiril Meretev Erik Sikes Tim Dobbert Robbie Sutton Totals eam Attack By Set et K E TA Pct 1 14 5 24 .375 2 15 6 33 .273	5 5 5 5 5 5 5 5 5 2 3 4 5 5 5	7 0 12 32 19 2 0 0 0 0 1	1 0 4 8 5 0 1 0 0 0 0 0 19 Site Date	16 0 29 50 38 4 1 0 0 139 : Prove: Ap	.375 .000 .276 .480 .368 .500 -1.000 .000 .000 .000 .000 .388 vo, Utah	0 62 1 1 1 1 1 0 1 1 0 3 70	0 1 0 0 0 0 0 0 0 1 2 2	0 0 3 2 3 0 0 0 0 0 0 0 8 T T Fielc	0 0 0 1 0 0 0 1 0 0 2 0 0 2 0 0 7 0 0 1 0 0 2 0 0 1 0 0 0 0 1 0 0 0 0 0 0	0 12 5 7 5 0 9 0 43 L TEA se) 1 Ti	1 0 0 0 0 0 0 0 0 0 0 0 0 0 1 1 xm E	7 4 3 2 3 4 0 0 0 0 0 2 3 8LOCC 2h	0 1 1 0 0 0 0 0 0 4 31m	0 0 0 0 0 0 0 0 12.5	-
1 4 10 13 15 23 3 5 8 16 18 18	Price Jarman Leo Durkin Jake Langlois Ben Patch Brenden Sander Michael Hatch Evan Chang Kiril Meretev Erik Sikes Tim Dobbert Robbie Sutton Totals eam Attack By Set et K E TA Pct 1 14 5 24 .375 1 13 4 28 .321	5 5 5 5 5 5 5 5 5 2 3 4 5 5 5	7 0 12 32 19 2 0 0 0 0 1	1 0 4 8 5 0 1 0 0 0 0 0 19 Site Date	16 0 29 50 38 4 1 0 0 139 : Prove: Ap	.375 .000 .276 .480 .368 .500 -1.000 .000 .000 1.000 .388 vo, Utah	0 62 1 1 1 1 1 0 1 1 0 3 70	0 1 0 0 0 0 0 0 0 1 2 2	0 0 3 2 3 0 0 0 0 0 0 0 8 T T Fielc	0 0 0 1 0 0 0 1 0 0 2 0 0 2 0 0 7 0 0 1 0 0 2 0 0 1 0 0 0 0 1 0 0 0 0 0 0	0 12 5 7 5 0 9 0 43 L TEA se) 1 Ti	1 0 0 0 0 0 0 0 0 0 0 0 0 0 1 1 xm E	7 4 3 2 3 4 0 0 0 0 0 2 3 8LOCC 2h	0 1 1 0 0 0 0 0 0 4 31m	0 0 0 0 0 0 0 0 12.5	-
1 4 10 13 15 23 3 5 8 16 18 16 18	Price Jarman Leo Durkin Jake Langlois Ben Patch Brenden Sander Michael Hatch Evan Chang Kiril Meretev Erik Sikes Tim Dobbert Robbie Sutton Totals eam Attack By Set et K E TA Pct 1 14 5 24 .375 2 15 6 33 .273	5 5 5 5 5 5 5 5 5 2 3 4 5 5 5	7 0 12 32 19 2 0 0 0 0 1	1 0 4 8 5 0 1 0 0 0 0 0 19 Site Date	16 0 29 50 38 4 1 0 0 139 : Prove: Ap	.375 .000 .276 .480 .368 .500 -1.000 .000 .000 .000 .000 .388 vo, Utah	0 62 1 1 1 1 1 0 1 1 0 3 70	0 1 0 0 0 0 0 0 0 1 2 2	0 0 3 2 3 0 0 0 0 0 0 0 8 T T Fielc	0 0 0 1 0 0 0 1 0 0 2 0 0 2 0 0 7 0 0 1 0 0 2 0 0 1 0 0 0 0 1 0 0 0 0 0 0	0 12 5 7 5 0 9 0 43 L TEA se) 1 Ti	1 0 0 0 0 0 0 0 0 0 0 0 0 0 1 1 xm E	7 4 3 2 3 4 0 0 0 0 0 2 3 8LOCC 2h	0 1 1 0 0 0 0 0 0 4 31m	0 0 0 0 0 0 0 0 12.5	-

Volleyball Box Score The Automated ScoreBook #3 UCLA vs #1 BYU (Apr 23, 2016 at Provo, Utah)

	1		At	tack			Sei	ve			в	lock	۲ I	1	
# UCLA	s	к	E	TA	Pct	Ast			RE	Dig				вн	Pts
4 Oliver Martin	1	0	1	2	500	0	0	0	0	0	0	0	0	0	-
7 Mitch Stahl	4	10	1	18	.500	0	0	4	1	1	0	1	0	0	-
9 JT Hatch	4	13	8	29	.172	0	0	5	0	1	2	0	0	0	-
13 Micah Ma'a	4	10	2	20	.400	24	0	2	0	5	0	1	0	0	-
15 Jake Arnitz	4	12	3	21	.429	0	0	6	1	3	0	0	1	0	-
22 Hagen Smith	4	4	2	10	.200	26	0	3	0	5	0	0	0	0	-
1 Jackson Bantle	4	0	0	0	.000	0	1	3	0	0	0	0	0	0	-
2 Davis Gillett	4	0	0	0	.000	0	0	0	4	10	0	0	0	0	-
3 Michael Fisher	1	0	0	0	.000	0	0	0	0	0	0	0	0	0	-
12 Dylan Missry	2	0	0	0	.000	0	0	0	0	0	0	0	0	0	-
17 Christian Hessenauer	1	0	0	0	.000	0	0	1	0	0	0	0	0	1	-
19 Eric Sprague	3	7	1	11	.545	1	0	3	0	0	1	0	0	0	-
Totals	4	56	18	111	.342	51	1	27	6	25	3	2	1	1	-
Team Attack By Set								Т	ота	L TEA	м в	LOC	KS:	4.0	
Set K E TA Pct															
1 15 5 27 .370				SCOF	RES		1	2						ords:	_
2 14 4 30 .333			UCL				20	- 19	- 25	15	- 25	5-6.	17-	5 MPS	F
											-				
3 15 2 25 .520			BYU				25			25	26			3 MPS	F
											26				F
3 15 2 25 .520											26				F
3 15 2 25 .520 4 12 7 29 .172	I		BYU	(3)	1		25 Sei	25 ve	18	25	в	i-3,	19- (3 MPS	F
3 15 2 25 .520	s	к	BYU At E	(3) tack TA	Pct	Ast	25 Sei	25 ve		25	в	lock BA	19- (F Pts
3 15 2 25 .520 4 12 7 29 .172	4	5	BYU At	(3) tack <u>TA</u> 10	Pct .500	0	25 Sei	25 ve SE 0	18 RE 0	25 Dig 3	в вs 0	ilock BA 2	19- 6 <u>BE</u> 1	3 MPS	
3 15 2 25 .520 4 12 7 29 .172 # BYU		5 0	BYU At E	(3) tack TA 10 2			25 Sei SA	25 ve SE	18 RE	25 Dig 3 5	BS	lock BA	19- (BE	3 MPS	Pts
3 15 2 25 .520 4 12 7 29 .172 # BYU 1 Price Jarman	4	5 0 8	BYU At E	(3) tack TA 10 2 22	.500 500 .045	0	25 Sei 5A 1 0 1	25 ve SE 0 4	18 RE 0 1	25 Dig 3 5 3	в вs 0	5-3, 10ck BA 2 2 1	19- 6 <u>BE</u> 1	3 MPS	Pts - -
3 15 2 25 .520 4 12 7 29 .172 # BYU 1 Price Jarman 4 Leo Durkin	4 4	5 0	BYU At: E 0 1	(3) tack TA 10 2	.500 500	0 31	25 Sei 5A 1 0 1 0	25 ve SE 0 4 2	18 RE 0	25 Dig 3 5	BS 0	5-3, 10ck BA 2 2 1	19- 6 BE 1 0	3 MPS BH 0 0	Pts - -
3 15 2 25 .520 4 12 7 29 .172 # BYU 1 Price Jarman 4 Leo Durkin 10 Jake Langlois	4 4 4 4	5 0 8	BYU At: 0 1 7	(3) tack TA 10 2 22	.500 500 .045	0 31 1 0 0	25 Sei 5A 1 0 1 0 2	25 ve 5E 0 4 2 2	18 RE 0 1 0 1 0 0	25 Dig 3 5 3	BS 0 0 0 0 0	5-3, 10ck BA 2 2 1	19- BE 1 0 0	3 MPS BH 0 0	Pts - - - -
3 15 2 25 .520 4 12 7 29 .172 # BYU 1 Price Jarman 4 Leo Durkin 10 Jake Langlois 13 Ben Patch	4 4 4 4	5 0 8 14	BYU At: 0 1 7 4	(3) tack TA 10 22 22 27	.500 500 .045 .370	0 31 1 0	25 Sei 5A 1 0 1 0	25 ve SE 0 4 2	18 RE 0 1 0	25 Dig 3 5 3 8	BS 0 0 0	5-3, 10ck BA 2 2 1	19- BE 1 0 0 0	3 MPS BH 0 0 0	Pts - - -
3 15 2 25 .520 4 12 7 29 .172 # BYU 1 Price Jarman 4 Leo Durkin 10 Jake Langlois 13 Ben Patch 15 Brenden Sander	4 4 4 4	5 0 8 14 11	BYU At: 0 1 7 4 1	(3) tack TA 10 2 22 27 19	.500 500 .045 .370 .526	0 31 1 0 0	25 Sei 5A 1 0 1 0 2	25 ve 5E 0 4 2 2	18 RE 0 1 0 1 0 0	25 Dig 3 5 3 8 6	BS 0 0 0 0 0	5-3, BA 2 1 1 0	19- BE 1 0 0 0 0	BH 0 0 0 0 0	Pts - - - -
3 15 2 25 .520 4 12 7 29 .172 # BYU	4 4 4 4 4	5 0 8 14 11 3	BYU At: 0 1 7 4 1 0	(3) tack TA 10 2 22 27 19 4	.500 500 .045 .370 .526 .750	0 31 1 0 0 0	25 Sei SA 1 0 1 0 2 2	25 Ve 5E 0 4 2 2 1	18 RE 0 0 1 0 0 0 0	25 Dig 3 5 3 8 6 0	BS 0 0 0 0 0 0	BA 2 2 1 1 0	19- BE 1 0 0 0 1	BH 0 0 0 0 0	Pts - - - -
3 15 2 25 .520 4 12 7 29 .172 # BYU	4 4 4 4 4 4 1	5 0 8 14 11 3 0	BYU At: 0 1 7 4 1 0 0	(3) tack TA 10 2 22 27 19 4 0	.500 500 .045 .370 .526 .750 .000	0 31 1 0 0 0 1	25 Sei 3A 1 0 1 0 2 2 0	25 ve 5E 0 4 2 2 1 0	18 RE 0 1 0 0 0 0 0 0 0	25 Dig 3 5 3 8 6 0 0	BS 0 0 0 0 0 0 0 0 0	BA 2 2 1 1 0 1 0	19- BE 1 0 0 0 1 0 1 0	BH 0 0 0 0 0 0 0	Pts - - - - - - - - - - - - -
3 15 2 25 .520 4 12 7 29 .172 # BYU	4 4 4 4 4 4 1 3	5 0 8 14 11 3 0 0	BYU At: 0 1 7 4 1 0 0 0 0	(3) tack TA 10 2 22 27 19 4 0 0	.500 500 .045 .370 .526 .750 .000 .000	0 31 1 0 0 0 1	25 Sei 5A 1 0 1 0 2 2 0 0 0	25 ve 5E 0 4 2 2 1 0 0	18 RE 0 0 1 0 0 0 0 0 0 0 0 0	25 Dig 3 5 3 8 6 0 0 0 0	BS 0 0 0 0 0 0 0 0 0 0	BA 2 2 1 1 0 1 0	19- BE 1 0 0 0 1 0 0 0 0 0 0 0 0 0 0 0 0 0	BH 0 0 0 0 0 0 0 0 0 0	Pts - - - -
3 15 2 25 .520 4 12 7 29 .172 # BYU	4 4 4 4 4 1 3 4	5 0 8 14 11 3 0 0 0	BYU At: 0 1 7 4 1 0 0 0 0 0 0	(3) tack TA 10 2 22 27 19 4 0 0 0	.500 500 .045 .370 .526 .750 .000 .000 .000	0 31 1 0 0 0 1 0 1	25 Sei SA 1 0 1 0 2 2 0 0 0 0 0	25 ve SE 0 0 4 2 2 1 0 0 0 0 0 0 0 0 0 0 0 0 0	18 RE 0 0 1 0 0 0 0 0 0 0 0 0 0 0 0 0	25 Dig 3 5 3 8 6 0 0 0 0 7	BS 0 0 0 0 0 0 0 0 0 0 0	5-3, BA 2 2 1 1 0 1 0 0 0 0	19- BE 1 0 0 0 0 1 0 0 0 0 0 0 0 0 0 0 0 0 0	BH 0 0 0 0 0 0 0 0 0 0 0 0 0	Pts - - - - - - - - - - - - -
3 15 2 25 .520 4 12 7 29 .172 * BYU ************************************	4 4 4 4 1 3 4 3	5 0 8 14 11 3 0 0 0 0	BYU At: 0 1 7 4 1 0 0 0 0 0 0 0	(3) tack TA 10 2 22 27 19 4 0 0 0 1	.500 500 .045 .370 .526 .750 .000 .000 .000 .000	0 31 1 0 0 0 1 0 1 0 1 0	25 Sei SA 1 0 1 0 2 2 0 0 0 0 0 0 0 0	25 ve SE 0 0 4 2 2 1 0 0 0 0 0 0 0 0 0 0 0 0 0	18 RE 0 0 1 0 0 0 0 0 0 0 0 0 0 0 0 0	25 Dig 3 5 3 8 6 0 0 0 7 0	BS 0 0 0 0 0 0 0 0 0 0 0 0 0	5-3, BA 2 2 1 1 0 1 0 0 0 0 0	19- BE 1 0 0 0 0 1 0 0 0 0 0 0 0 0 0 0 0 0 0	BH 0 0 0 0 0 0 0 0 0 0 0 0 0 0	Pts
3 15 2 25 .520 4 12 7 29 .172 # BYU	4 4 4 4 1 3 4 3 4	5 0 8 14 11 3 0 0 0 0 0 0	BYU At: 0 1 7 4 1 0 0 0 0 0 0 0 0 0 0 0 0	(3) tack TA 10 2 22 27 19 4 0 0 0 1 0	.500 500 .045 .370 .526 .750 .000 .000 .000 .000 .000	0 31 1 0 0 1 0 1 0 1 0 1	25 Sei SA 1 0 1 0 2 2 0 0 0 0 0 0 0 0 0	25 SE 0 0 4 2 2 1 0 0 0 0 0 0 0 9	18 RE 0 0 0 0 0 0 0 0 0 0 0 0 0	25 Dig 3 5 3 8 6 0 0 0 7 0 2	B BS 0 0 0 0 0 0 0 0 0 0 0 0 0	5-3, BA 2 2 1 1 0 1 0 0 0 0 0 7	19- BE 1 0 0 0 0 0 0 0 0 0 0 0 0 0	BH 0 0 0 0 0 0 0 0 0 0 0 0 0 0 0 0 0 0 0	Pts
3 15 2 25 .520 4 12 7 29 .172 # BYU	4 4 4 4 1 3 4 3 4	5 0 8 14 11 3 0 0 0 0 0 0	BYU At: 0 1 7 4 1 0 0 0 0 0 0 0 0 0 0 0 0	(3) tack TA 10 2 22 27 19 4 0 0 0 1 0	.500 500 .045 .370 .526 .750 .000 .000 .000 .000 .000	0 31 1 0 0 1 0 1 0 1 0 1	25 Sei SA 1 0 1 0 2 2 0 0 0 0 0 0 0 0 0	25 SE 0 0 4 2 2 1 0 0 0 0 0 0 0 9	18 RE 0 0 0 0 0 0 0 0 0 0 0 0 0	25 Dig 3 3 5 3 8 6 0 0 0 7 7 0 2 34	B BS 0 0 0 0 0 0 0 0 0 0 0 0 0	5-3, BA 2 2 1 1 0 1 0 0 0 0 0 7	19- BE 1 0 0 0 0 0 0 0 0 0 0 0 0 0	BH 0 0 0 0 0 0 0 0 0 0 0 0 0 0 0 0 0 0 0	Pts
3 15 2 25 .520 4 12 7 29 .172 # BYU	4 4 4 4 1 3 4 3 4	5 0 8 14 11 3 0 0 0 0 0 0	BYU Att 0 1 7 4 1 0 0 0 0 0 0 1 3	(3) tack TA 10 2 27 27 19 4 0 0 0 1 1 0 85	.500 500 .045 .370 .526 .750 .000 .000 .000 .000 .000	0 31 1 0 0 1 0 1 0 1 35	25 Sei 1 0 1 0 2 2 0 0 0 0 0 0 0 0 0 6	25 SE 0 0 4 2 2 1 0 0 0 0 0 0 0 0 0 0 0 0 T	18 RE 0 0 0 0 0 0 0 0 0 0 0 0 0	25 Dig 3 3 5 3 8 6 0 0 0 7 0 2 3 4 L TEF	B BS 0 0 0 0 0 0 0 0 0 0 0 0 0	5-3, BA 2 2 1 1 0 1 0 0 0 0 0 7	19- BE 1 0 0 0 0 0 0 0 0 0 0 0 0 0	BH 0 0 0 0 0 0 0 0 0 0 0 0 0 0 0 0 0 0 0	Pts

2 11 3 22 .364 3 7 5 18 .111 4 10 2 20 .400

Referees: Louis Ventura, Tony Chan, Alyssa Kekauoha

The Automated ScoreBook BYU Combined Team Statistics (as of Apr 23, 2016) All matches

Overall record: 26-3 Conf: 19-3 Home: 13-2 Away: 13-1 Neutral: 0-0

				ļ	Attack			s	et ,		Serve			D	ig ,		В	locking				
##	Player	sp	k	k/s	е	ta	pct	a	a/s	sa	se	sa/s	re	dig	dig/s	bs	ba	total	blk/s	be	bhe	points
18	Robbie Sutton	59	1	0.02	0	1	1.000	66	1.12	5	5	0.08	1	17	0.29	0	4	4	0.07	0	0	8.0
1	Price Jarman	101	144	1.43	21	235	.523	7	0.07	4	31	0.04	2	28	0.28	7	126	133	1.32	7	1	218.0
23	Michael Hatch	100	73	0.73	9	155	.413	9	0.09	7	20	0.07	0	47	0.47	4	136	140	1.40	11	0	152.0
13	Ben Patch	86	379	4.41	101	714	.389	8	0.09	15	81	0.17	1	98	1.14	0	61	61	0.71	11	0	424.5
15	Brenden Sander	98	307	3.13	80	593	.383	9	0.09	28	98	0.29	35	105	1.07	1	73	74	0.76	2	2	372.5
14	Tyler Hutchins	5	4	0.80	1	8	.375	0	0.00	0	1	0.00	0	2	0.40	0	0	0	0.00	0	0	4.0
10	Jake Langlois	91	279	3.07	79	631	.317	15	0.16	30	42	0.33	28	128	1.41	4	80	84	0.92	18	0	353.0
16	Tim Dobbert	78	66	0.85	24	149	.282	2	0.03	6	15	0.08	0	29	0.37	1	39	40	0.51	0	0	92.5
17	Joseph Grosh	10	2	0.20	1	5	.200	0	0.00	1	1	0.10	0	2	0.20	0	6	6	0.60	0	0	6.0
5	Kiril Meretev	66	24	0.36	14	69	.145	6	0.09	4	15	0.06	4	16	0.24	0	6	6	0.09	0	0	31.0
11	Matt Underwood	15	5	0.33	3	15	.133	0	0.00	0	2	0.00	0	0	0.00	0	0	0	0.00	0	0	5.0
4	Leo Durkin	99	13	0.13	9	40	.100	1043	10.54	13	41	0.13	2	134	1.35	2	63	65	0.66	6	7	59.5
8	Erik Sikes	90	0	0.00	0	0	.000	42	0.47	0	0	0.00	33	186	2.07	0	0	0	0.00	0	0	0.0
2	Carson Heninger	3	1	0.33	1	4	.000	0	0.00	0	1	0.00	0	0	0.00	0	0	0	0.00	0	0	1.0
21	Christian Rupert	2	0	0.00	1	1	-1.000	0	0.00	0	0	0.00	0	0	0.00	0	0	0	0.00	0	0	0.0
3	Evan Chang	23	0	0.00	1	1	-1.000	10	0.43	0	0	0.00	4	24	1.04	0	0	0	0.00	0	0	0.0
	BYU	101	1298	12.85	347	2623	.363	1217	12.05	113	353	1.12	111	816	8.08	19	594	316.0	3.13	55	10	1727.0
	Opponents	101	1227	12.15	574	2825	.231	1166	11.54	111	423	1.10	113	830	8.22	20	292	166.0	1.64	59	11	1504.0
Tea	m Statistics	В	YU	(OPP		Dat	е	Opp	onent					Score	Sco	ore bv	set				Att.

Team Statistics	BYU	OPP	Date	Opponent		Score	Score by set	Att.
ATTACK			Jan 08	#3 LOYOLA-CHICAGO	W	3-1	25-19,23-25,25-19,25-19	5637
Kills	1298	1227	Jan 09	#14 GEORGE MASON	W	3-1	25-17,25-17,29-31,25-12	2727
Errors	347	574	∗Jan 15	#11 STANFORD	L	2-3	18-25,25-19,25-23,23-25,11-15	5059
Total Attacks	2623	2825	∗Jan 16	#11 STANFORD	W	3-2	16-25,25-23,25-21,22-25,15-10	4830
Attack Pct	.363	.231	*Jan 22	at #2 Long Beach State	W	3-1	26-24,25-17,16-25,25-20	2027
Kills/Set	12.9	12.1	∗Jan 23	at #2 Long Beach State	L	0-3	16-25,23-25,18-25	1883
SET			∗Jan 29	at #9 UC Irvine	W	3-0	25-20,25-23,25-20	1649
Assists	1217	1166	*Jan 30	at #9 UC Irvine	W	3-0	26-24,28-26,25-15	1156
Attempts	2556	2829	*Feb 05	#10 UC SANTA BARBARA	W	3-0	25-20,25-16,26-24	4063
Assist Pct	.476	.412	*Feb 06	#10 UC SANTA BARBARA	W	3-0	25-17,25-23,25-14	3813
Assists/Set	12.0	11.5	Feb 12	at Princeton	W	3-0	25-22,25-19,25-22	1154
SERVE			Feb 13	at NJIT	W	3-0	25-22,25-19,25-19	500
Aces	113	111	*Feb 19	at #15 Cal Baptist	W	3-0	25-19,25-20,25-22	627
Errors	353	423	*Feb 20	at #15 Cal Baptist	W	3-0	25-20,25-18,25-19	722
Attempts	2404	2089	*Feb 26	#12 CSUN	W	3-0	25-21,25-18,25-15	3519
Serve Pct	.853	.798	*Feb 27	#12 CSUN	W	3-0	25-16,25-16,25-19	3445
Aces/Set	1.1	1.1	*Mar 02	at #7 Hawai`i	W	3-0	25-20,25-20,25-23	3038
SERVE RECEPTIONS			*Mar 04	at #7 Hawai`i	W	3-1	25-22,25-22,23-25,25-21	4838
Errors	111	113	*Mar 18	#8 PEPPERDINE	W	3-0	28-26,25-19,25-20	3325
Errors/Set	1.1	1.1	*Mar 19	#8 PEPPERDINE	L	1-3	25-23.31-33.23-25.22-25	3567
Attempts	1664	2051	*Mar 25	at UC San Diego	W	3-0	25-18,26-24,25-21	888
Reception Pct	.933	.945	*Mar 26	at UC San Diego	w	3-0	25-19,25-13,25-21	624
DEFENSE			*Apr. 1	at #1 UCLA	W	3-1	25-17,19-25,27-25,25-13	1838
Digs	816	830	*Apr 02	at #1 UCLA	W	3-1	20-25,25-20,25-18,25-23	1829
Digs/Set	8.1	8.2	*Apr 08	USC	w	3-0	25-15,25-13,25-15	4137
BLOCKING			*Apr 09	USC	W	3-0	25-16,25-12,25-17	4011
Block Solo	19	20	Apr 16	#14 UC IRVINE	W	3-0	25-21.25-20.25-23	3535
Block Assist	594	292	Apr 21	#6 UC SANTA BARBARA	W	3-2	25-18,25-22,23-25,24-26,15-12	3151
Total Blocks	316.0	166.0	Apr 23	#3 UCLA	W	3-1	25-20,25-19,18-25,25-15	4875
Blocks/Set	3.1	1.6				• •		
Block Errors	55	59	Record in 3	-set matches:17-1 • Record in 4-	set mat	tches:7-	1 • Record in 5-set matches:2-1	
Ball handling errors	10	11						
ATTENDANCE								
	50004	00770						

ATTENDANCE		
Total	59694	22773
Dates/Avg Per Date	15/3980	14/1627
Neutral site #/Avg	0/0	
Current win streak	9	-
Home win streak	5	-

2016 TV ROSTER



Evan Chang #3 Senior, DS/L




Tim Dobbert #16 Sophomore, OPP



Leo Durkin #4 Sophomore, S



Joseph Grosh #17 Junior, MB



Michael Hatch #23 Senior, MB



Carson Heninger #2 Senior, OPP



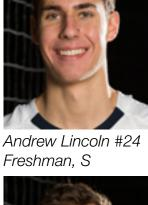
Tyler Hutchins #2 Senior, OH



Price Jarman #1 Sophomore, MB



Jake Langlois #10 Junior, OH





Kiril Meretev #5 Junior, OH



Ben Patch #13 Sophomore, OPP



Tanner Skabelund #20 Robbie Sutton #20 Freshman, OH



Christian Rupert #21 Freshman, MB



Senior, S



Brenden Sander #15 Erik Sikes #8 Sophomore, OH



Matt Underwood #11 Senior, OPP



Sophomore, DS/L