

Royce Hinton, BYU Athletic Communications | O: (801) 422-8999 | mvolleyball_sid@byu.edu | twitter: @byuvolleyball, @byucougars

		rioyoc riinton, Br	0 / tti iiotio C	, or in that is		
BYU 2017 SCHEDULE						
Date	Day		Time/Result	TV		
1/6 1/7 1/12 1/13 1/14 1/19 1/20 1/27 1/28	Fri Sat Thu Fri Sat Thu Fri Fri Sat	No. 6 Lewis No. 11 Loyola-Chicago McKendree Concordia Irvine McKendree No. 14 CSUN* No. 14 CSUN* No. 7 UC Irvine* No. 7 UC Irvine	W 3-0 L 1-3 W 3-0 W 3-0 W 3-0 W 3-1 L 2-3 W 3-0	ESPN3 TheW.tv TheW.tv BYUtv BYUtv TheW.tv		
2/3 2/4 2/10 2/17 2/18	Fri Sat Fri Fri Sat	No. 2 UCLA* No. 2 UCLA* (RV) USC* (RV) UC San Diego* (RV) UC San Diego	W 3-2 W 3-0 W 3-0 W 3-0 W 3-0	BYUtv TheW.tv BYUtv BYUtv		
2/23 2/24	Thu Fri	No. 8 Stanford* No. 8 Stanford*	W 3-0 W 3-1	Pac-12		
3/3 3/10 3/11 3/17 3/18 3/21 3/24 3/25	Fri Sat Fri Sat Tues Fri Sat	Cal Baptist* No. 9 Pepperdine* No. 9 Pepperdine* No. 4 Hawai'i* No. 4 Hawai'i* Princeton No. 1 Long Beach State* No. 1 Long Beach State*	W 3-1 W 3-0 W 3-0 W 3-0 W 3-0 W 3-1 W 3-2 L 0-3	TheW.tv TheW.tv TheW.tv BYUtv BYUtv BYUtv BYUtv BYUtv BYUtv BYUtv		
4/6 4/7 4/15 4/20	Thu Fri Sat Thu	(RV) UC Santa Barbara* (RV) UC Santa Barbara* No. 9 Stanford No. 4 Hawai'i		BYUtv FloSports		

Bold – home matches * – MPSF matches

5/2 5/4



Tues (RV) Barton 6 p.m. EDT
Thu No. 1 Long Beach State 6 p.m. EDT
Sat OSU/UH/PSU 7 p.m. EDT

NCAA ESPNU

TEAM COMPARISON

BYU	CATEGORY	BC/LBSU
24-4, 16-2 MPSF	W-L	23-5/27-3
8-2	Last 10	9-1/9-1
3-2	Last 5	5-0/5-0
97	Sets	98/102
1283	Kills	1175/1365
13.23	Kills Per Set	11.99/13.38
11.74	Opp. Kills Per Set	9.69/10.73
.319	Hitting %	.329/.371
.242	Opp. Hitting %	.154/.183
12.42	Assists Per Set	11.35/12.56
1.64	Aces Per Set	1.87/1.52
8.48	Digs Per Set	9.22/9.05
8.27	Opp. Digs Per Set	8.20/8.17
2.53	Blocks Per Set	2.09/2.71
27	Solo Blocks	44/32
437	Block Assists	322/489

GAME INFORMATION First serve vs. BC......6:05 p.m. EDT TV.....ESPNU (Championship) Video streaming......NCAA.com (Semifinals) Live Stats.....BYUcougars.com

BARTON



No. 1 LBSU

Record: 27-3, 16-2 MPSF Coach: Alan Knipe, 14th Alma Mater: LBSU, '92 Career: 278-145 (.657) Record vs BYU: 11-24

Record: 30-2, 16-0 MIVA Coach: Pete Hanson, 33rd Alma Mater: BSU, '79 Career: 675-335 (.668) Record vs BYU: 5-11

No. 2 OSU



No. 3 UH

Record: 26-5, 14-4 MPSF Coach: Charlie Wade, 8th Alma Mater: CSF, '91 Career: 132-96 (.579) Record vs BYU: 5-13



No. 4 BYU COUGARS (24-4, 16-2 MPSF)

Head Coach Shawn Olmstead
Alma Mater
Career51-8 (.864)
Record at BYU same
Year at BYU 2nd
Record vs. BC 0-0

No. 13 PSU

Record: 21-10, 11-3 EIVA Coach: Mark Pavlik, 23rd Alma Mater: PSU, '82 Career: 543-172 (.759) Record vs BYU: 2-11

Record: 23-5, 16-2 CC Coach: Jeff Lennox, 5th

Alma Mater: JC, '08

Career: 73-67 (.521)

Record vs BYU: 0-0



BYU STORYLINES

- Last meetings. BYU has never faced Barton in its history. The Cougars are 32-23 all-time against Long Beach State. BYU split the regular-season series in Provo with the 49ers, with the Cougars winning in five sets the first night and Long Beach State winning in three the next night. BYU is 11-5 overall against Ohio State. The Buckeyes won the last meeting in the championship match of the NCAA Tournament a year ago. The Cougars are 40-19 against Hawai'i, sweeping both regular-season meetings before dropping a three-setter in the MPSF Tournament, BYU is 11-6 against Penn State, and the Cougars won the last matchup 3-0 in 2013.
- New faces. BYU volleyball welcomes eight newcomers to the squad this season: seven freshmen and a sophomore. Additionally, the Cougars return two redshirt freshmen from last year.
- Home sweet home. BYU is 70-8 at home since the start of the 2013 season.
- Junior corps. The Cougars return six juniors to the team this year all of which started at least one match last season
- All-Americans. BYU returns four AVCA All-Americans from last season, including first-teamers Ben Patch and Brenden Sander, second-teamer Jake Langlois and Honorable Mention honoree Leo Durkin.
- National rankings. The Cougars are currently ranked third nationally in RPI, fourth in blocks per set (2.53), fourth in kills per set (13.23), fourth in match W-L percentage (.857), fifth in assists per set (12.42), fifth in aces per set (1.64), sixth in hitting percentage (.319) and ninth in attacks per set (27.68). Leo Durkin ranks fourth in assists per set (10.55), Price Jarman ranks 23rd in blocks per set (0.96) and Brenden Sander ranks 19th in aces per set (0.36). Jake Langlois ranks sixth in aces per set (0.55), seventh in points per set (4.72), 10th in kills per set (3.83), 12th in hitting percentage (.357) and 15th in attacks per set (7.79).

BYU ROSTER

Name	Ht.	Pos.	Class	Hometown/Last school
Price Jarman	6-9	MB	Jr.	Las Vegas, Nev./Bonanza HS
Jacob Komenda	6-8	OPP	Fr.	Mesa, Ariz./Mesa HS
Wil Stanley	6-4	S	Fr.	Honolulu, Hawai'i/Punahou HS
Leo Durkin	6-4	S	Jr.	Las Vegas, Nev./Centennial HS
Kiril Meretev	6-8	OH	Sr.	Saedinenie, Bulgaria/Math HS
Zach Eschenberg	6-6	OH	Fr.	Newbury Park, Calif./Newbury Park HS
Taylor Richards	6-2	LIB	So.	Provo, Utah/Timpanogos HS
Erik Sikes	6-2	LIB	Jr.	Laguna Niguel, Calif./Santa Margarita Catholic
Andrew Lincoln	6-7	S	Fr.	Phoenix, Ariz./Brophy College Preporatory
Jake Langlois	6-10	OH	Sr.	San Jose, Calif./Santa Teresa HS
Ben Patch	6-9	OPP	Jr.	Provo, Utah/Provo HS
Storm Fa'agata-Tufuga	ı 6-3	OH	Fr.	Long Beach, Calif./Lakewood HS
Brenden Sander	6-4	OH	Jr.	Huntington Beach, Calif./Huntington Beach Union HS
Tim Dobbert	6-10	OPP	Jr.	Aichelberg, Germany/Claude Dornier Schule
Joseph Grosh	6-7	MB	Sr.	Danville, Calif./San Ramon Valley HS
Miki Jauhiainen	6-8	MB	Fr.	Tampere, Finland/Kuortane HS
Sam Cagle	6-6	MB	Fr.	Escondido, Calif./San Pasqual HS
Christian Rupert	6-7	MB	So.	Chalfont, Pa./Central Bucks HS West
Mitchel Worthington	5-8	LIB	Fr.	Mesa, Ariz./Desert Ridge HS
Tanner Skabelund	6-11	OH	Fr.	Stevenson Ranch, Calif./West Ranch HS
	Jacob Komenda Wil Stanley Leo Durkin Kiril Meretev Zach Eschenberg Taylor Richards Erik Sikes Andrew Lincoln Jake Langlois Ben Patch Stom Fa'agata-Tufuga Brenden Sander Tim Dobbert Joseph Grosh Miki Jauhiainen Sam Cagle Christian Rupert Mitchel Worthington	Price Jarman 6-9 Jacob Komenda 6-8 Wil Stanley 6-4 Leo Durkin 6-4 Kiril Meretev 6-8 Zach Eschenberg 6-6 Taylor Richards 6-2 Erik Sikes 6-2 Andrew Lincoln 6-7 Jake Langlois 6-10 Ben Patch 6-9 Stom Fa'agata-Tufuga 6-3 Brenden Sander 6-4 Tim Dobbert 6-10 Joseph Grosh 6-7 Miki Jauhiainen 6-8 Sam Cagle 6-6 Christian Rupert 6-7 Mitchel Worthington 5-8	Price Jarman 6-9 MB Jacob Komenda 6-8 OPP Wil Stanley 6-4 S Leo Durkin 6-4 S Kiril Meretev 6-8 OH Zach Eschenberg 6-6 OH Taylor Richards 6-2 LIB Erik Sikes 6-2 LIB Erik Sikes 6-2 LIB Andrew Lincoln 6-7 S Jake Langlois 6-10 OH Ben Patch 6-9 OPP Stom Fa'agata-Tufuga 6-3 OH Brenden Sander 6-4 OH Tim Dobbert 6-10 OPP Joseph Grosh 6-7 MB Miki Jauhiainen 6-8 MB Sam Cagle 6-6 MB Christian Rupert 6-7 MB Mitchel Worthington 5-8 LIB	Price Jarman 6-9 MB Jr. Jacob Komenda 6-8 OPP Fr. Wil Stanley 6-4 S Fr. Leo Durkin 6-4 S Jr. Kiril Meretev 6-8 OH Sr. Zach Eschenberg 6-6 OH Fr. Taylor Richards 6-2 LIB So. Erik Sikes 6-2 LIB Jr. Andrew Lincoln 6-7 S Fr. Jake Langlois 6-10 OH Sr. Ben Patch 6-9 OPP Jr. Storm Fa'agata-Tufuga 6-3 OH Fr. Brenden Sander 6-4 OH Jr. Joseph Grosh 6-7 MB Sr. Miki Jauhiainen 6-8 MB Fr. Sam Cagle 6-6 MB Fr. Christian Rupert 6-7 MB So. Mitchel Worthington 5-8 LIB Fr.

Head coach: Shawn Olmstead Assistant coaches: Luka Slabe, Jaylen Reyes

Statistical analyst: Chelsea Nitta Athletic trainer: Blain Empey

Pronunciations

Zach Eschenberg Miki Jauhiainen Tanner Skabelund Luka Slabe Jaylen Reyes

ES-ken-burg ME-key yhow-HE-eye-nen SCAB-uh-lund SLAH-bay RAY-uhs

Storm Fa'agata-Tufuga FAH-gah-tuh tah-FOO-guh Lang-LOYS Jake *Langlois* Kiril Meretev KIHR-ee-ahl

GRAWSH Joseph Grosh Sam Cagle KAE-gul

BYU VOLLEYBALL TEAM NOTES

2017 QUICK FACTS

Location Description 04000
Location Provo, Utah 84602
Elevation
Enrollment
FoundedOctober 15, 1875
OwnedLDS Church
NicknameCougars
MascotCosmo the Cougar
Colors Dark Blue and White
Arena Smith Fieldhouse (5,000)
Court Elaine Michaelis Court
BYU President Kevin J Worthen (BYU, 1979)
Athletics Director Tom Holmoe (BYU, 1983)
Head Coach Shawn Olmstead (BYU, 2005)
SeasonsSecond year
Career Record
Record at BYU
Assistant coaches Luka Slabe
Jaylen Reyes
Statistical analyst Chelsea Nitta
2016 Overall Record
2016 MPSF Record
2015 Overall Record
2015 Overall Record
Final 2016 National Ranking
•
Letterwinners Returning/Lost
Newcomers
Winning Seasons22
MPSF Championships5
AVCA All-America Citations
First Year of Volleyball1990
All-time Record

VOLLEYBALL CONTACT

Volleyball SID	
Office	801-422-8999
Cell	
Email	. mvolleyball_sid@byu.edu
Secondary contact	Brett Pyne
Office	801-422-4912
Email	brett_pyne@byu.edu
Media Relations Main Office	
Media Relations Fax	
Website	www.byucougars.com
Twitter @BY	Ucougars, @BYUvolleyball
Facebook fa	acebook.com/byuvolleyball
Address 30 Smith Fie	ldhouse, Provo, UT 84602

WEEKLY RELEASE

Cougars secure at-large bid for NCAA Tournament

PROVO, Utah—BYU men's volleyball secured an at-large bid to the 2017 NCAA Men's Volleyball Championships Sunday, receiving the No. 3 seed.

BYU (24-4) will play No. 6 seed Barton (23-5) Tuesday, May 2, at 6 p.m. EDT. The Cougars have never faced the Bulldogs before. It will also be the first meeting for BYU against a Conference Carolinas foe.

Should the Cougars advance, they would face No. 2 seed Long Beach State (27-3) in the semifinals of the NCAA Tournament on Thursday, May 4, at 6 p.m. EDT.

Ohio State was given the No. 1 overall seed after going 30-2 overall, winning both the Midwestern Intercollegiate Volleyball Association regular season and tournament titles.

The Buckeyes will face the winner of No. 4 seed Hawai'i (26-5) and No. 5 seed Penn State (21-10) on Thursday, May 4, at 8 p.m. EDT. The play-in match between the Rainbow Warriors and Nittany Lions will be held right after BYU's match on Tuesday, May 2, at 8 EDT.

The semifinal matches will be streamed live on NCAA.com, with ESPNU broadcasting the final match Saturday, May 6, at 7 p.m. EDT.

All matches will be played at Ohio State's St. John Arena.

Long Beach State (Mountain Pacific Sports Federation), Ohio State (MIVA), Penn State (Eastern Intercollegiate Volleyball Association) and Barton (CC) all received automatic bids for winning their respective conference championships. BYU and Hawai'i received the two at-large bids.

To purchase tickets visit the Ohio State Athletics Ticket Office, the Ticketmaster site, or call 1-800-GOBUCKS. The on-campus ticket office is open Monday through Friday, between 8 a.m. and 5 p.m. EDT.

Doors will open one hour prior to the first match each day. Parking in St. John Arena lots will be free for every match.

For more information, visit the tournament central page.

Jr. 6-4 S

Price Jarman	Jr.	6-9	MB		
Jake Langlois	Sr.	6-10	OH		
Ben Patch	Jr.	6-9	OPP		
Brenden Sander	Jr.	6-4	OH		
Erik Sikes	Jr.	6-2	LIB		
STARTERS LOST (1)					
Michael Hatch	Sr.	6-8	MB		
RETURNING LETTERWINNERS (10)					
Tim Dobbert	Jr.	6-10	OPP		
Leo Durkin	Jr.	6-4	S		
Joseph Grosh	Sr.	6-7	MB		
Price Jarman	Jr.	6-9	MB		
Jake Langlois	Sr.	6-10	OH		
Kiril Meretev	Sr.	6-8	OH		
Ben Patch	Jr.	6-9	OPP		
Christian Rupert	So.	6-7	MB		
Brenden Sander	Jr.	6-4	ОН		

RETURNING STARTERS (5 + LIBERO)

Leo Durkin

Christian Rupert	So.	6-7	MB
Brenden Sander	Jr.	6-4	ОН
Erik Sikes	Jr.	6-2	LIB
LETTERWINNERS LOS	ST (6)	1	
Evan Chang	Sr.	6-0	LIB
Michael Hatch	Sr.	6-8	MB
Carson Heninger	Sr.	6-5	OPF
Tyler Hutchins	Sr.	6-4	ОН
Robbie Sutton	Sr.	6-6	S
Matt Underwood	Sr.	6-6	OPF
OTHERS RETURNING	(2)		
Andrew Lincoln	Fr.	6-7	S
Tanner Skabelund	Fr.	6-11	ОН

NEWCOMERS (8)

Sam Cagle	Fr.	6-6	MB		
Zach Eschenberg	Fr.	6-6	OH		
Storm Fa'agata-Tufuga	Fr.	6-3	OH		
Miki Jauhiainen	Fr.	6-7	MB		
Jacob Komenda	Fr.	6-8	OPP		
Taylor Richards	So.	6-2	LIB		
Wil Stanley	Fr.	6-4	S		
Mitchel Worthington	Fr.	5-8	LIB		
BREAKDOWN BY GEOGRAPHY					

Bulgaria (1) Finland (1) Kiril Meretev Miki Jauhiainen

I VIIII IVIGIGIGV	WIIN Jaul IIali ICH
Arizona (3)	Germany (1)
Jacob Komenda	Tim Dobbert
Andrew Lincoln	Hawai'i (1)
Mitchel Worthington	Wil Stanley
California (8)	Nevada (2)
Sam Cagle	Leo Durkin
Zach Eschenberg	Price Jarman
Storm Fa'agata-Tufuga	Pennsylvania (1)
Joseph Grosh	Christian Rupert
Jake Langlois	Utah (2)
Brenden Sander	Ben Patch
Erik Sikes	Taylor Richards
Tanner Skabelund	

BREAKDOWN BY CLASS

Senior: 3 Junior: 6 Sophomore: 2 Freshman: 9

BYU VOLLEYBALL				
2017 BYU TEAM HIGHS				
KILLS 3 games	ASSISTS 3 games			
ATTEMPTS 3 games	DIGS 3 games			
HIT PERCENTAGE 3 games	BLOCKS 3 games			
2017 BYU Records When Facing ranked opponents				
	10-0			
In four sets				
In first set of the match				
Winning first set				
Recording more kills				
Opponent records higher hitting perce				
	18-2 4-3			
Three or more Cougars record 10+ kill Three or more opponents record 10+	s5-2 kills1-1			
Out-blocking opponent				
Recording 12.0+ blocks				
Opponent records more digs				
In February				
Last 10 matches				

2017 BYU INDIVIDUAL HIGHS

7)
1) 7) 3)
1) 3) 1)
1) 7) 3)
7) 0) 1)
3) 1) 1) 7)

AVCA Coaches' Poll (4/24/17)

Rank	School (First-Place Votes)	Total Points	2017 Record	Prev. Rank
1	Long Beach State (20)	356	27-3	1
2	Ohio State (4)	340	30-2	2
3	Hawai'i	308	26-5	4
4	BYU	290	24-4	3
5	UC Irvine	265	20-7	5
6	UCLA	233	17-10	6
7	Lewis	191	23-7	7
8	Pepperdine	174	10-12	8
9	Stanford	158	13-13	9
10	Southern California	138	14-14	10
11	Ball State	126	19-10	11
12	Penn State	104	21-10	13
13	Grand Canyon	96	19-11	14
14	Loyola-Chicago	66	16-12	12
15	CSUN	15	12-15	15

Others receiving votes and listed on two or more ballots: Barton 10; Saint Francis 8; UC Santa Barbara 2

MPSF Preseason Poll (12/12/16)

Rank	Team	Pts (1st)	Overall	Conf.	Finish
1	BYU	119 (9)	27-4	19-3	1 (NCAA F)
2	UCLA	111 (3)	25-7	17-5	T-2 (NCAA SF)
3	Long Beach State	103	25-8	17-5	T-2 (NCAA SF)
4	UC Irvine	79	10-20	7-15	T-8 (MPSF QF)
5	Pepperdine	73	13-11	12-10	6 (MPSF QF)
6	Hawai'i	63	16-12	11-11	7 (MPSF QF)
7	Stanford	61	19-6	17-5	T-2 (MPSF QF)
8	UC Santa Barbara	58	20-10	14-8	5 (MPSF SF)
9	CSUN	53	14-15	7-15	T-8
10	USC	36	7-19	5-17	11
11	Cal Baptist	24	14-16	6-16	10
12	UC San Diego	12	5-23	0-22	12

BYU VOLLEYBALL BYU STARTERS/LEADERS

MATCH-BY-MATCH

2017 Matc	h-by-Mat	ch Start	ers				
MATCH	SETTER	LIBER0	OPPOSITE	OUT. HITTER	OUT. HITTER	MID. BLOCKER	MID. BLOCKER
LU (1/6)	Durkin	Worthingtor	n Patch	Langlois	Sander	Jarman	Grosh
LUC (1/7)	Durkin	Worthingtor	n Patch	Langlois	Sander	Jarman	Grosh
MCK (1/12)	Durkin	Worthingtor	n Patch	Langlois	Fa'agata-Tufuga	Jarman	Grosh
CUI (1/13)	Durkin	Worthingtor	n Patch	Langlois	Fa'agata-Tufuga	Jarman	Grosh
MCK (1/14)	Durkin	Worthingtor	n Dobbert	Langlois	Fa'agata-Tufuga	Jarman	Grosh
CSUN (1/19)	Durkin	Sikes	Patch	Fa'agata-Tufuga	Sander	Jarman	Grosh
CSUN (1/20)	Durkin	Worthingtor	n Patch	Fa'agata-Tufuga	Sander	Jarman	Grosh
UCI (1/27)	Durkin	Worthingtor	n Patch	Langlois	Sander	Jarman	Grosh
UCI (1/28)	Durkin	Worthingtor	n Patch	Langlois	Sander	Jarman	Grosh
UCLA (2/3)	Durkin	Sikes	Patch	Langlois	Sander	Jarman	Grosh
UCLA (2/4)	Durkin	Sikes	Patch	Langlois	Sander	Jarman	Grosh
USC (2/10)	Durkin	Sikes	Dobbert	Langlois	Sander	Jarman	Grosh
UCSD (2/17)	Durkin	Worthingtor	n Dobbert	Langlois	Fa'agata-Tufuga	Jarman	Jauhiainen
UCSD (2/18)	Stanley	Sikes	Dobbert	Langlois	Fa'agata-Tufuga	Grosh	Jauhiainen
STAN (2/23)	Durkin	Sikes	Dobbert	Langlois	Sander	Jarman	Grosh
STAN (2/24)	Durkin	Sikes	Dobbert	Langlois	Meretev	Jarman	Grosh
CBU (3/3)	Durkin	Worthingtor	n Dobbert	Langlois	Sander	Jarman	Grosh
PEP (3/10)	Durkin	Sikes	Dobbert	Langlois	Sander	Jarman	Grosh
PEP (3/11)	Durkin	Sikes	Dobbert	Langlois	Sander	Jarman	Grosh
UH (3/17)	Durkin	Sikes	Dobbert	Langlois	Sander	Jauhiainen	Grosh
UH (3/18)	Durkin	Sikes	Dobbert	Langlois	Sander	Jauhiainen	Grosh
PU (3/21)	Durkin	Worthingtor	n Dobbert	Langlois	Sander	Jauhiainen	Grosh
LBSU (3/24)	Durkin	Sikes	Dobbert	Langlois	Sander	Jarman	Grosh
LBSU (3/25)	Durkin	Sikes	Dobbert	Langlois	Sander	Jarman	Grosh
UCSB (4/6)	Durkin	Sikes	Dobbert	Langlois	Sander	Jarman	Grosh
UCSB (4/7)	Durkin	Sikes	Patch	Langlois	Sander	Jarman	Grosh
STAN (4/15)	Durkin	Sikes	Dobbert	Langlois	Sander	Jarman	Grosh
UH (4/20)	Durkin	Sikes	Patch	Langlois	Sander	Jarman	Grosh

Match-by-Match Stat Leaders

iviatori by ivi	aton otal be	uucis				
OPPONENT	KILLS	ATTEMPTS	ASSISTS	ACES	DIGS	BLOCKS
LU (1/6)	17 Patch	27 Patch	36 Durkin	3 Sander	6 Worthington	3 Jarman/Durkin
LUC (1/7)	25 Patch	51 Patch	51 Durkin	4 Langlois	8 two players	4 Jarman
MCK (1/12)	9 Patch/Langlois	18 Langlois	29 Durkin	2 Durkin	7 Worthington	3 Dobbert
CUI (1/13)	16 Patch	33 Patch	32 Durkin	2 Langlois/Patch	7 Fa'agata-Tufuga	3 Durkin/Grosh
MCK (1/14)	14 Dobbert	29 Dobbert	32 Durkin	2 Fa'agata-Tufuga	4 Fa'agata-Tufuga	a 4 Jarman
CSUN (1/19)	16 Patch	36 Patch	44 Durkin	2 three players	9 Sikes	5 three players
CSUN (1/20)	24 Patch	41 Patch	47 Durkin	1 five players	14 Worthington	3 Jarman/Grosh
UCI (1/27)	17 Langlois	39 Patch	47 Durkin	2 Langlois	7 Sikes/Langlois	6 Grosh
UCI (1/28)	12 Langlois/Patch	22 Patch	32 Durkin	3 Langlois	5 Durkin	4 Langlois
UCLA (2/3)	28 Patch	45 Patch	48 Durkin	2 Sander	11 two players	4 Jarman
UCLA (2/4)	13 Patch	24 Patch	28 Durkin	2 Langlois	5 Langlois	3 Jarman/Grosh
USC (2/10)	12 Langlois	27 Langlois	33 Durkin	2 Langlois	12 Sikes	5 Jarman
UCSD (2/17)	17 Langlois	34 Langlois	33 Durkin	2 two players	5 Fa'agata-Tufuga	a 4 Jauhiainen
UCSD (2/18)	13 Langlois	27 Langlois	27 Stanley	1 four players	6 Fa'agata-Tufuga	3 three players
STAN (2/23)	14 Langlois	32 Langlois	32 Durkin	1 five players	8 Dobbert/Sikes	5 Jarman
STAN (2/24)	14 Langlois	38 Langlois	45 Durkin	2 Langlois/Stanley	15 Sikes	8 Jarman/Langlois
CBU (3/3)	15 Langlois	25 Langlois	32 Durkin	5 Langlois	7 two players	6 Grosh
PEP (3/10)	15 Langlois	30 Sander	41 Durkin	4 Sander	9 Durkin/Sikes	5 Jarman
PEP (3/11)	19 Langlois	37 Langlois	42 Durkin	1 five players	12 Sikes	5 Jarman
UH (3/17)	14 Sander	25 Sander	36 Durkin	2 Langlois	6 Sikes	6 Grosh
UH (3/18)	12 two players	27 Dobbert	28 Durkin	1 four players	7 Durkin/Dobbert	8 Jauhiainen
PU (3/21)	11 two players	17 Langlois	24 Stanley	4 Langlois	6 Sander	6 Jauhiainen
LBSU (3/24)	20 Langlois	44 Langlois	36 Stanley	3 Dobbert	16 Dobbert	6 Sander
LBSU (3/25)	10 Langlois	25 Langlois	30 Durkin	1 Jarman	6 Durkin	3 Jauhiainen
UCSB (4/6)	13 Langlois	22 Langlois	41 Durkin	4 Sander	5 Sikes	5 three players
UCSB (4/7)	14 Patch	28 Patch	36 Durkin	4 Langlois	15 Sikes	4 Jarman
STAN (4/15)	13 Dobbert	27 Dobbert	27 Durkin	3 Sander	8 Sikes	6 Grosh
UH (4/20)	15 Langlois	26 Langlois/Patch	40 Durkin	3 Sander	7 Sikes	2 four players
01. (1/20)	. o Lai igiolo	Lo Langiolo/i atom	10 Dantin	o carraor	. 0.11.00	- ioui più

BYU VOLLEYBALL BYU COACHES

Head Coach Shawn Olmstead



After becoming head coach of the men's team in 2015, Olmstead coached the squad to the national championship match of the 2016 NCAA Tournament. He helped coach his team to an outright Mountain Pacific Sports Federation regular-season and tournament title while being named the 2016 MPSF Coach of the Year. The Cougars finished with a 27-4 (19-3) record in 2016. Olmstead also coached four All-Americans in 2016; Brenden Sander, Ben Patch, Jake Langlois and Leo Durkin.

Olmstead saw his most successful season as head coach of the Cougars in 2014. He coached

BYU to the national championship match of the NCAA tournament for the first time in program history. The Cougars became the first unseeded team in tournament history to make it to the final match. To get there, BYU upset No. 11 Arizona, No. 6 Florida State, No. 14 Nebraska and No. 2 Texas. The Cougars also won an outright West Coast Conference title after Olmstead led his squad to a 16-2 league record. Olmstead coached three All-Americans in 2014, including Jennifer Hamson, Alexa Gray and Amy Boswell.

In 2013, Olmstead coached his team to the round of 16 in the NCAA tournament for a second-consecutive year. Olmstead and the Cougars defeated Arizona State and No. 11 seeded Hawai'i on its home court before losing to No. 6 seeded USC. The Cougars placed second in the West Coast Conference after narrowly losing a five-set battle at San Diego for the league title in the final regular-season match. 2013 saw Alexa Gray pick up All-American, All-Pacific South Region First Team and All-WCC honors with five additional Cougars receiving regional and conference accolades.

Named West Coast Conference and Pacific Region coach of the year for 2012, Olmstead led the Cougars to their first conference title since 2005 and best season record (28-4, 13-3 WCC) since 1998. Olmstead and the Cougars hosted the first two rounds of the 2012 NCAA tournament before losing in the round of 16 to No. 5 seeded Oregon. (Oregon went on to play for the championship againsts Texas.) All-American Jennifer Hamson raked in awards, including two All-America honors, All-Pacific Region First Team and WCC Player of the Year. Four of Olmstead's starters received All-America awards and All-Pacific Region awards, and five Cougars received postseason conference recognition.

In 2011, Olmstead coached the BYU women's volleyball team to a 21-9 season, its first season with 20 or more wins since 2007. The 2011 season marked BYU's first time playing as a member of the WCC. Though picked to finish sixth in the preseason coaches' poll, Olmstead helped the Cougars to a No. 3 ranking, tied with Saint Mary's, to end 2011. The team narrowly missed a spot in the NCAA Tournament, which BYU last attended in 2007.

Olmstead came to BYU with four years of coaching experience, most recently as an assistant coach for two years at Utah State under former BYU men's volley-ball assistant coach Grayson DuBose. While at Utah State, Olmstead served as the program's recruiting coordinator, putting together the second-best recruiting class in the Western Athletic Conference in 2007. He also was responsible for defensive game preparation, including breaking down opponent film and preparing scouting reports. His efforts helped the Aggies rank 25th nationally in blocks per game in 2007.

Prior to his stint at Utah State, Olmstead spent one year as an assistant coach at Cal Poly San Luis Obispo in San Luis Obispo, Calif., in 2005 where he also served as the recruiting coordinator as well as organizing team travel. He helped the Mustangs achieve a 19-6 overall record, improving from 5-24 the year prior to Olmstead's arrival.

Assistant Coach Luka Slabe



Slabe comes to Provo after serving as the head coach of the Slovenia men's national team as well as the head coach of Posojilnica Aich Dob. Additionally, Slabe was the head coach of several other European teams following a professional European playing career: Ach Volley Ljubljana, Team Calcit Kamnik and Uko Kropa.

During his time as the head coach of the Slovenia men's national team, Slabe increased the team's European rankings with successful runs in the European League (2014), European and World Championship Qualification Tournaments

(2014) and the European Championships (2013).

Slabe took on an additional head coaching job in 2014 as coach of Posojilnica Aich Dob – the Austrian professional team. The team competed in what is commonly known as the best professional league in the world – the Deniz Bank Championship League.

Beginning in 2012, Slabe coached Ach Volley Ljubljana, leading his team to two national titles and two MEVZA titles. As head coach, his team achieved a top-12 standing in the Deniz Bank Champions League.

In 2011, Slabe became the head coach of Team Calcit Kamnik. He led the club to an appearance in the finals of the National Division I Championships that year. He also led the team to the round of 16 in the CEV Cup and the quarterfinals of the Challenger Cup Tournament.

Following graduation, Slabe played volleyball professionally in Europe for several years before being named the head coach of Uko Kropa in 2008. He took the team from a Division II league to the Division I premier league after winning the Slovenian Division II Championship in his first year there. Additionally, he coached his team to the quarterfinals of the Division I Championships the following season and the Division I Finals in his third year.

Slabe was a 2003 graduate of Brigham Young, earning a bachelor's degree in athletic training. He competed as a member of BYU's men's volleyball team from 2000-2003. Slabe competed on the 2001 NCAA Championship team as well as the 2003 NCAA Runner-Up team.

Assistant Coach Jaylen Reyes



BYU men's volleyball head coach Shawn Olmstead named Jaylen Reyes as an assistant coach in 2015.

Reyes was the starting libero for the men's volleyball squad from 2012-15. During his time with the Cougars, he helped his team to back-to-back Mountain Pacific Sports Federation regular-season and tournament titles in addition to consecutive NCAA tournament appearances in 2013-14

Reyes finished his career as the all-time rally-scoring era leader in games played (431)

and second all-time in digs with 762. He also holds the fifth- and ninth-place spots for season digs (224 in 2015 and 199 in 2014). Additionally, Reyes sits at second-, third- and fourth-place for digs in an individual single match (18 vs. Stanford on April 7, 2015, 17 vs. USC on April 25, 2015, and 16 vs. Stanford on March 26, 2012).

Following the 2015 season, Reyes was named AVCA All-American Honorable Mention, the first such recognition of his career. He received additional accolades as an MPSF Scholar Athlete during his sophomore campaign.

Statistical Analyst Chelsea Nitta



Chelsea Nitta joined BYU men's volleyball as the technical assistant to start the 2016 season.

Nitta also coordinates statistics and video for the BYU women's volleyball team.

She previously served as a graduate assistant for the women's squad in 2012.

Following graduation, Nitta interned with the USA Women's National team and worked on the staff for a professional team in Vienna, Austria.

From 2007-10 she was a team manager for the women's team.

She hails from Las Vegas, Nev., and graduat-

ed from BYU with a bachelor's degree in exercise science in 2010.

Nitta played four years of volleyball at Centennial High School in Las Vegas. She was named team captain and defensive MVP her senior year. The valedictorian on her graduating class, Nitta also lettered in softball and track.



Price Jarman • 1

6-9 • Junior • MB • Las Vegas, Nev. • Bonanza HS

Career Stats

TA Pct Year Κ E Ast SA SE RE Dig BS BA BE BHE Pts 0 0 0 0 N/A 2014 Ω 0 Ω 0 0.0 Ω 0 \cap 0 0 38 59 14 108 .417 16 46 2015 16 3 0 2 4 0 1 890 108 153 25 252 .508 2 2016 4 32 2 32 134 8 231.0 83 132 21 238 .466 8 10 15 0 6 185.0 2017 37 74 9 229 344 60 598 .475 17 2 18 2 Career 18 63 85 16 254 505.0

Records

Season Highs Kills 10 (vs. STAN, 2/24) Attempts 17 (vs. STAN, 2/24) Hitting % (min. 8 att.) .800 (vs. UCLA, 2/4)

Service aces 2 (three times) Assists 2 (vs. CSUN, 1/20) Digs 5 (vs. STAN, 2/23) Block assists 8 (vs. STAN, 2/24) Solo blocks 2 (vs. PEP, 3/10) Total blocks 8 (vs. STAN, 2/24) Career Highs
Kills 10 (vs. STAN, 2/24/17)
Attempts 17 (vs. STAN, 2/24/17)
Hitting % (min. 8 att.) .800 (vs. UCLA, 2/4/17)

Service aces 2 (three times) Assists 2 (vs. CSUN, 1/20/17) Digs 5 (vs. STAN, 2/23/17) Block assists 9 (three times) Block solos 2 (vs. PEP, 3/10/17) Total blocks 9 (three times)

Season Highlights

- Had four blocks and five kills vs. LUC (1/7)
- Collected seven kills on a .667 clip and four blocks vs. MCK (1/14)
- Added five kills, five blocks and four digs vs. CSUN (1/19)
- Contributed five kills on a .625 clip & two aces vs. UCI (1/28)
- Had eight kills on a career-high .800 clip vs. UCLA (2/4)
- Collected six kills and five blocks vs. USC (2/10)
- Added five kills on a .556 clip vs. UCSD (2/17)
- Contributed a career-high five digs and five blocks vs. STAN (2/23)
- Had a season-high eight blocks and a career-high 10 kills and 17 attempts vs. STAN (2/24)
- Collected four kills, two aces and five blocks vs. PEP (3/10)
- Contributed 9 kills on a .750 clip vs. LBSU (3/24)



Jacob Komenda • 2

6-8 • Freshman • OPP • Mesa, Ariz. • Mesa HS

areer Stats

Year S K Ε TA Pct Ast SA SE RE Dig BS ВА BE BHE Pts 2017 0 0 0 0 N/A 0 0 0 0 0 0 0 0 0 0.0 Career 0 0 0 0 N/A 0 0 0 0 0 0 0 0 0

Records

Total blocks 0

Season Highs Kills 0 Attempts 0 Hitting % (min. 8 att.) .000 Service aces 0 Assists 0 Digs 0 Block assists 0 Solo blocks 0 Career Highs
Kills 0
Attempts 0
Hitting % (min. 8 att.) .000
Service aces 0
Assists 0
Digs 0
Block assists 0
Block solos 0
Total blocks 0

Season Highlights



Double Figures Stat Total High Kills 0 Digs 0 0 Assists 4 36 Double-doubles D Date Κ

Wil Stanley • 3

6-4 • Freshman • S • Honolulu, Hawai'i • Punahou HS

Career Stats

S K BHE Pts Year TA Ast SA SE Dig BS BA BE 2017 46 5 2 12 .250 121 6 23 0 0 2 0 12.0 11 Career 46 5 2 12 .250 121 6 23 0 11 12.0

Records

Season Highs
Kills 2 (vs. STAN, 2/24)
Attempts 2 (vs. STAN, 2/24)
Hitting % (min. 8 att.) .000
Service aces 2 (vs. STAN, 2/24)
Assists 36 (vs. LBSU, 3/24)
Digs 5 (vs. LBSU, 3/24)
Block assists 1 (vs. STAN, 2/24)
Solo blocks 0
Total blocks 1 (vs. STAN, 2/24)

Career Highs
Kills 2 (vs. STAN, 2/24/17)
Attempts 2 (vs. STAN, 2/24/17)
Hitting % (min. 8 att.). 000
Service aces 2 (vs. STAN, 2/24/17)
Assists 36 (vs. LBSU, 3/24/17)
Digs 5 (vs. LBSU, 3/24/17)
Block assists 1 (vs. STAN, 2/24/17)
Solo blocks 0
Total blocks 1 (vs. STAN, 2/24/17)

- Contributed 10 assists vs. UCLA (2/4)
- Added two assists and a kill vs. USC (2/10)
- Collected 27 assists and four digs in first career start vs. UCSD (2/18)
- Had two kills, two aces and a block vs. STAN (2/24)
- Contributed eight assists vs. CBU (3/3)
- Added 24 assists and a block vs. PU (3/21)
- Collected 36 assists and five digs vs. LBSU (3/24)



Double Figures Total High Stat Kills Dias 0 0 Blocks Assists 25 51 Double-doubles D Date Α

Leo Durkin • 4

6-4 • Junior • S • Las Vegas, Nev. • Centennial HS

Career	Stats														
Year	S	K	Ε	TA	Pct	Ast	SA	SE	RE	Dig	BS	BA	BE	BHE	Pts
2012	0	0	0	0	N/A	0	0	0	0	0	0	0	0	0	0.0
2015	4	0	0	1	.000	30	0	3	0	10	0	2	0	0	1.0
2016	106	15	11	47	.085	111	7 13	45	2	142	2	71	7	7	65.5
2017	91	22	15	57	.123	959	12	34	3	109	5	53	1	7	65.5
Career	201	37	26	105	.105	210	6 25	82	5	261	7	126	8	14	132.0

Records

Season Highs Kills 3 (three times) Attempts 7 (vs. UCI, 1/27) Hitting % (min. 8 att.) .000 Service aces 2 (two times) Assists 51 (vs. LUC, 1/7) Digs 9 (vs. PEP, 3/10) Block assists 4 (four times) Solo blocks 2 (vs. CSUN, 1/19) Total blocks 4 (four times)

Career Highs Kills 3 (three times) Attempts 7 (vs. UCI, 1/28/17) Hitting % (min. 8 att.) .000 Service aces 3 (vs. UCLA, 4/1/16) Assists 62 (vs. UCSB, 4/21/16) Dias 12 (two times) **Block assists** 7 (vs. STAN, 1/16/16) **Block solos** 2 (vs. CSUN, 1/19/17) Total blocks 7 (vs. STAN, 1/16/16)

Season Highlights

- Added 51 assists, five digs and a career-high three kills vs. LUC (1/7)
- Had 44 assists, five digs and two solo blocks vs. CSUN (1/19)
- Collected 47 assists, five digs and four blocks vs. UCI (1/27)
- Contributed 48 asssits and seven digs vs. UCLA
- Added 33 assists and five digs vs. USC (2/10)
- Had 45 assists, five digs and four blocks vs. STAN (2/24)
- Collected 41 assists and nine digs vs. PEP (3/10)
- Contributed 28 assists, seven digs and four blocks vs. UH (3/18)
- Added 30 assists and six digs vs. LBSU (3/25)
- Had 40 assists vs. UH (4/20)



Double Figures Stat Total High Kills Digs 0 Ω Blocks 0 0 Double-doubles Date Κ D

Kiril Meretev • 5

6-8 • Senior • OH • Saedinenie, Bulgaria • Math HS

Career	Stats														
Year	S	K	Ε	TA	Pct	Ast	SA	SE	RE	Dig	BS	ВА	BE	BHE	Pts
2014	15	24	15	69	.130	1	1	5	7	11	1	13	0	0	32.5
2015	53	88	44	199	.221	6	8	15	16	50	1	16	0	0	105.0
2016	69	24	14	69	.145	6	4	16	4	16	0	6	0	0	31.0
2017	36	38	16	82	.268	1	5	9	7	20	0	12	2	1	49.0
Career	173	174	89	419	.203	14	18	45	34	97	2	47	2	1	217.5

Records

Season Highs **Kills** 9 (vs. CSUN, 1/19) Attempts 17 (vs. CSUN, 1/20) Hitting % (min. 8 att.) .571 (vs. CSUN, 1/19) Service aces 2 (vs. CSUN, 1/19) Assists 1 (vs. CSUN, 1/19) Digs 5 (vs. CSUN, 1/19) Block assists 5 (vs. CSUN, 1/19) Solo blocks 0 Total blocks 5 (vs. CSUN, 1/19)

Career Highs Kills 13 (vs. UCSB 1/24/15) Attempts 27 (vs. UCSB 1/24/15) Hitting % (min. 8 att.) .615 (vs. UCLA 1/16/15)
Service aces 2 (four times)
Assists 2 (two times)
Digs 7 (vs. Lewis 1/10/15) Block assists 6 (vs. Loyola 1/3/14) Solo blocks 1 (two times) Total blocks 6 (vs. Loyola 1/3/14)

Season Highlights

- Collected six kills on a .500 clip, three blocks and three digs vs. MCK (1/14)
- Had nine kills on a .571 clip, two aces, five digs and five blocks vs. CSUN (1/19)
- Contributed four kills and four digs vs. USC (2/10)
- Added six kills vs. STAN (2/24)



Double Figures Stat Total High Kills Digs 0 0 0

Double-doubles D Date Κ

Zach Eschenberg • 6

6-6 • Freshman • OH • Newbury Park, Calif. • Newbury Park HS

Career Stats

TA Pct Ast SA SE Year S RE Dig BS BA BE BHE Pts 3 .333 0 2017 4 9 0 0 4 0 0 0 4.5 1 1 Career 3 .333 0 0 0

Records

Season Highs Kills 2 (vs. UCSD, 2/18) Attempts 4 (two times)
Hitting % (min. 8 att.) .000 Service aces 0 Assists 0 Digs 2 (two times)

Block assists 1 (vs. UCSD, 2/17) Solo blocks 0 Total blocks 1 (vs. UCSD, 2/17)

Career Highs Kills 2 (vs. UCSD, 2/18/17) Attempts 4 (two times) Hitting % (min. 8 att.) .000 Service aces 0 Assists () Digs 2 (two times) Block assists 1 (vs. UCSD, 2/17/17) Solo blocks 0 Total blocks 1 (vs. UCSD, 2/17/17)

- Had a kill in his first match vs. MCK (1/14)
- Collected a kill, two digs and a block vs. UCSD
- Added two kills and two digs vs. UCSD (2/18)



Double Figures Stat Total High Kills Digs Ω \cap Blocks 0 Double-doubles

> Κ D

Date

Taylor Richards • 7

6-2 • Sophomore • L • Provo, Utah • Timpanogos HS

Career Stats

RE Dig BS BA BE BHE Pts Year 2017 S 3 K F TA Pct Ast SA SE 0 0 N/A 0 0 0 0 0 0 0 0 0 0 0.0 N/A 0 Career 3 0 0 0 0 0 0 0 0 0.0

Career Highs Kills 0

Service aces 0

Digs 0 Block assists 0

Solo blocks 0

Total blocks 0

Hitting % (min. 8 att.) .000

Attempts 0

Assists 0

Records

Season Highs Kills 0 Attempts 0 Hitting % (min. 8 att.) .000 Service aces 0 Assists 0

Dias () Block assists 0 Solo blocks 0 Total blocks 0

Season Highlights

Season Highlights

- Had nine digs in his first match of the season vs. CSUN (1/19)
- Contributed seven digs vs. UCI (1/27)
- Collected 11 digs and two assists vs. UCLA (2/3)
- Added 12 digs vs. USC (2/10)
- Had a career-high 15 digs vs. STAN (2/24)
- Contributed eight digs and three assists vs. STAN (2/23)
- Collected 12 digs and two assists vs. PEP (3/11)
- Added six digs and four assists vs. UH (3/18)
- Had 13 digs vs. LBSU (3/24)
- Contributed 15 digs vs. UCSB (3/7)
- Collected eight digs vs. STAN (4/15)
- Added seven digs vs. UH (4/20)

Double Figures High Stat Kills 0 \cap 15 Digs 6 Blocks 0 Double-doubles

Κ

Date

D

Erik Sikes • 8

6-2 • Junior • L • Laguna Niguel, Calif. • Santa Margarita Catholic

Career Stats Year S

TA Pct BS BA BE BHE Pts SA SE RE Dig Ast 10 2015 0 0 0 N/A 0 0 0 0 0.0 4 0 5 0 2016 97 0 0 0 N/A 42 0 0 37 195 0 0 0 0 0.0 60 0 2017 0 N/A 26 13 154 0 0 0 0 0 0 0 0.0 Career 167 0 N/A 72 0 354 0 0.0 Ω 51

Records

Season Highs Kills 0 Attempts 0 Hitting % (min. 8 att.) .000 Service aces 0 Assists 4 (vs. UH, 3/18) Digs 15 (two times) Block assists 0 Solo blocks 0 Total blocks 0

Career Highs Kills 0 Attempts 0
Hitting % (min. 8 att.) .000
Service aces 0 Assists 5 (vs. LBSU, 1/23/16) Digs 15 (two times) Block assists 0 Block solos 0 Total blocks 0



Double Figures Stat Total High Kills 0 0 Digs Blocks 0 0 Double-doubles

Κ

Date

Andrew Lincoln • 9

6-7 • Freshman • S • Phoenix, Ariz. • Brophy College Preporatory

Career Stats

Year S TΑ Pct Ast SA SE Dig BS BA BE BHE Pts RE 2016 N/A 0 0 0 0 0 0 0 0 0 0 0 0 0.0 3 8 2 6 0 0 0 0 27 1 .000 5 0 3.0 Career 27 3 .000 8 6 3.0

Records

Total blocks 0

Season Highs Kills 1 (vs. UCSD, 2/18) **Attempts** 3 (vs. UCSD, 2/18) Hitting % (min. 8 att.) .000 Service aces 1 (two times) Assists 4 (vs. CUI, 1/13) Digs 2 (vs. MCK, 1/12) Block assists 0 Solo blocks 0

Career Highs Kills 1 (vs. UCSD, 2/18/17) Attempts 3 (vs. UCSD, 2/18/17) Hitting % (min. 8 att.) .000 **Service aces** 1 (two times) **Assists** 4 (vs. CUI, 1/13/17) **Digs** 2 (vs. MCK, 1/12/17) Block assists 0 Solo blocks 0 Total blocks 0

- Contributed his first career ace and assist vs. LU (1/6)
- Collected four assists vs. CUI (1/13)
- Had a kill vs. UCSD (2/18)



Double Figures

Stat Total High
Kills 22 20
Digs 2 12
Blocks 0 0

Double-doubles
Date K D
2/24 STAN 14 12

10

3/24 LBSU 20

Jake Langlois • 10

6-10 • Senor • MB • San Jose, Calif. • Santa Teresa HS

Career	Stats														
Year	S	K	Ε	TΑ	Pct	Ast	SA	SE	RE	Dig	BS	BA	ΒE	BHE	Pts
2014	10	10	9	34	.029	0	1	5	1	5	0	4	1	0	13.0
2015	77	246	91	625	.248	12	8	42	25	125	2	71	8	0	291.5
2016	98	293	85	668	.311	16	34	44	31	136	4	88	18	0	375.0
2017	86	328	90	669	.356	16	47	64	34	119	3	53	6	2	404.5
Career	271	877	275	1996	3.302	44	90	155	91	385	9	216	33	2	1,084.0

Records

Season Highs Kills 20 (vs. LBSU, 3/24) Attempts 44 (vs. LBSU, 3/24) Hitting % (min. 8 att.) .647 (vs. LBSU, 3/24) Service aces 5 (vs. CBU, 3/3) Assists 2 (four times) Digs 12 (vs. STAN, 2/24) Block assists 8 (vs. STAN, 2/24) Solo blocks 1 (vs. UH, 3/17) Total blocks 8 (vs. STAN, 2/24) Career Highs
Kills 24 (vs. PEP 3/19/16)
Attempts 47 (vs. USC 2/12/15)
Hitting % (min. 8 att.) .647 (vs. LBSU, 3/24/17)
Service aces 5 (vs. CBU, 3/3/17)
Assists 2 (seven times)
Digs 13 (vs. UCLA 1/17/15)
Block assists 8 (two times)
Block solos 1 (seven times)
Total blocks 8 (two times)

Season Highlights

- Collected 14 kills, six digs and four aces vs. LUC (1/7)
- Had 13 kills and six digs vs. CUI (1/13)
- Added 17 kills and seven digs vs. UCI (1/27)
- Contributed 12 kills, four blocks and three aces vs. UCI (1/28)
- Collected 11 kills on a career-high tying .556 cllp and a match-high five digs vs. UCLA (2/4)
- Had 12 kills and four digs vs. USC (2/10)
- Added a match-high 17 kills vs. UCSD (2/17)
- Contributed 14 kills, 12 digs and eight blocks vs. STAN (2/24)
- Collected 15 kills and five aces vs. CBU (3/3)
- Had a season-high 19 kills and three blocks vs. PEP (3/11)
- Added 12 kills and six blocks vs. UH (3/18)
- Collected 11 kills on a .647 clip vs. PU (3/21)
- Contributed 20 kills and 10 digs vs. LBSU (3/24)
- Collected nine kills and four aces vs. UCSB (4/7)



Double Figures

Stat Total High

Kills 11 25

Digs 1 11

Blocks 0 0

Double-doubles

Date K D

2/3 UCLA 28

Ben Patch • 13

6-9 • Junior • OPP • Provo, Utah • Provo HS

Career	Stats														
Year	S	K	Ε	TA	Pct	Ast	SA	SE	RE	Dig	BS	ВА	BE	BHE	Pts
2013	116	418	149	866	.311	7	18	92	2	126	4	97	10	2	488.5
2016	93	402	113	763	.379	9	15	85	1	108	0	66	11	0	450.0
2017	47	212	68	405	.356	4	8	51	1	66	1	22	3	0	232.0
Career	256	1032	2 330	2034	4.345	20	41	228	4	300	5	185	24	2	1,170.5

Records

Season Highs
Kills 28 (vs. UCLA, 2/3)
Attempts 51 (vs. LUC, 1/7)
Hitting % (min. 8 att.) .667 (vs. MCK, 1/12)
Service aces 2 (three times)
Assists 2 (vs. LU, 1/6)
Digs 11 (vs. UCLA, 2/3)
Block assists 4 (vs. CSUN, 1/19)
Solo blocks 1 (vs. UCI, 1/27)
Total blocks 4 (two times)

Career Highs
Kills 35 (vs. UCI 3/1/13)
Attempts 64 (vs. UCI 3/1/13)
Hitting % (min. 8 att.) .800 (vs. Lewis 1/12/13)
Service aces 3 (vs. CBU, 2/20/16)
Assists 2 (vs. LU, 1/6/17)
Digs 11 (two times)
Block assists 6 (four times)
Block solos 1 (five times)
Total blocks 6 (five times)

Season Highlights

- Added 25 kills and eight digs vs. LUC (1/7)
- Had 16 kills, seven digs and four blocks vs. CSUN (1/19)
- Collected 24 kills and six digs vs. CSUN (1/20)
- Contributed a double-double of 28 kills and a career-high tying 11 digs vs. UCLA (2/3)
- Added seven kills on a .455 clip and four digs vs. LBSU (3/25)
- Had 14 kills and nine digs vs. UCSB (4/7)
- Collected 14 kills on a .385 clip vs. UH (4/20)



Storm Fa'agata-Tufuga • 14

6-3 • Freshman • OH • Long Beach, Calif. • Lakewood HS

Career	Stats														
Year	S	K	Ε	TΑ	Pct	Ast	SA	SE	RE	Dig	BS	BA	BE	BHE	Pts
2017	25	43	20	108	.213	3	7	22	7	31	0	13	4	0	56.5
Career	25	43	20	108	.213	3	7	22	7	31	0	13	4	0	56.5v

Records Season Highs

Kills 10 (vs. UCSD, 2/17)
Attempts 18 (vs. UCSD, 2/18)
Hitting % (min. 8 att.) .471 (vs. UCSD, 2/17)
Service aces 2 (three times)
Assists 2 (vs. UCSD, 2/17)
Digs 7 (vs. CUI, 1/13)
Block assists 3 (vs. CSUN, 1/19)
Solo blocks 0
Total blocks 3 (vs. CSUN, 1/19)

Career Highs
Kills 10 (vs. UCSD, 2/17/17)
Attempts 18 (vs. UCSD, 2/18/17)
Hitting % (min. 8 att.) .471 (vs. UCSD, 2/17/17)
Service aces 2 (three times)
Assists 2 (vs. UCSD, 2/17/17)
Digs 7 (vs. CUI, 1/13/17)
Block assists 3 (vs. CSUN, 1/19/17)
Solo blocks 0
Total blocks 3 (vs. CSUN, 1/19/17)

- Had two kills in his first career match vs. LUC (1/7)
- Collected six kills and four digs vs. MCK (1/14)
- Added four kills, three blocks, three digs and two aces vs. CSUN (1/19)
- Contributed 10 kills, two aces, two blocks and five digs vs. UCSD (2/17)
- Had six kills and two blocks vs. STAN (2/24)



Double Figures

Stat Total High

Kills 12 15

Digs 0 0

Blocks 0 0

Double-doubles

Date K D

Brenden Sander • 15

6-4 • Junior • OH • Huntington Beach, Calif. • Huntington Beach Union HS

S K Ε TA Pct Ast SA SE RE Dig BS BA BE BHE Pts Year 72 163 64 381 .260 8 14 52 26 62 29 0 192.5 2015 0 105 335 82 641 .395 9 31 105 38 110 77 2 405.5 221 87 485 .276 14 28 82 22 79 3 44 3 0 274.0 Career 254 719 233 1507.322 31 73 239 86 251 5 150 5 872.0

RecordsSeason Highs

Kills 15 (two times)
Attempts 38 (vs. LBSU, 3/24)
Hitting % (min. 8 att.) .625 (vs. PU, 3/21)
Service aces 4 (two times)
Assists 3 (vs. STAN, 2/23)
Digs 7 (vs. PEP, 3/11)
Block assists 6 (vs. LBSU, 3/24)
Solo blocks 1 (two times)

Total blocks 6 (vs. LBSU, 3/24)

Career Highs
Kills 19 (vs. UCSB, 4/21/16)
Attempts 47 (vs. USC, 4/25/15)
Hitting % (min. 8 att.) .667 (two times)
Service aces 4 (four times)
Assists 3 (two times)
Digs 10 (vs. UH, 4/18/15)
Block assists 7 (vs. UCLA, 4/1/16)
Block solos 1 (four times)
Total blocks 7 (vs. UCLA, 4/1/16)

Season Highlights

- Contributed nine kills and four digs vs. LUC (1/7)
- Added 15 kills and five digs vs. CSUN (1/20)
- Had 15 kills and five blocks vs. UCI (1/27)
- Collected 12 kills, two aces and four digs vs. UCLA (2/3)
- Contributed seven kills on a .600 clip in two sets vs. USC (2/10)
- Added 10 kills, four digs and three blocks vs. STAN (2/23)
- Had 14 kills, five digs and four block vs. CBU (3/3)
- Collected 14 kills and four aces vs. PEP (3/10)
- Contributed 14 kills and four blocks vs. UH (3/17)
- Added 13 kills, five digs and six blocks vs. LBSU (3/24)
- Had 11 kills on a .625 clip and six digs vs. PU (3/21)
- Collected eight kills, four aces and five blocks vs. UCSB (4/6)

 Double Figures

 Stat
 Total
 High

 Kills
 7
 14

 Digs
 1
 16

 Blocks
 0
 0

 Double-doubles
 D

 Date
 K
 D

 3/24 LBSU 12
 16

Tim Dobbert • 16

6-10 • Junior • OPP • Aichelberg, Germany • Claude Dornier Schule

Career	Stats														
Year	S	K	Ε	TA	Pct	Ast	SA	SE	RE	Dig	BS	BA	BE	BHE	Pts
2014	47	115	41	266	.278	3	9	36	1	51	2	42	2	0	147.0
2015	20	53	16	132	.280	3	7	16	0	31	0	15	1	0	67.5
2016	85	66	24	150	.280	2	6	15	0	30	1	39	0	0	92.5
2017	76	161	66	365	.260	12	14	41	0	77	4	45	5	1	201.5
Career	228	395	147	913	.272	20	36	108	1	189	7	141	8	1	508.5

Records Season Highs

Kills 14 (two times)
Attempts 33 (vs. LBSU, 3/24)
Hitting % (min. 8 att.) .500 (vs. USC, 2/10)
Service aces 3 (vs. LBSU, 3/24)
Assists 3 (vs. LBSU, 3/24)
Digs 16 (vs. LBSU, 3/24)
Block assists 7 (vs. STAN, 2/24)
Solo blocks 2 (vs. MCK, 1/12)
Total blocks 7 (vs. STAN, 2/24)

Career Highs
Kills 15 (vs. CSUN, 3/8/14)
Attempts 33 (vs. LBSU, 3/24/17)
Hitting % (min. 8 att.) .750 (vs. CSUN, 2/26/16)
Service aces 3 (three times)
Assists 3 (vs. LBSU, 3/24/17)
Digs 16 (vs. LBSU, 3/24/17)
Block assists 9 (vs. NJIT, 2/13/16)
Block solos 1 (two times)
Total blocks 9 (vs. NJIT, 2/13/16)

Season Highlights

- Had 14 kills and two blocks vs. MCK (1/14)
- Contributed 11 kills on a .500 clip, six digs and four blocks vs. USC (2/10)
- Collected 10 kills and three blocks vs. UCSD (2/18)
- Added nine kills and eight digs vs. STAN (2/23)
- Had eight kills, seven blocks and six digs vs. STAN (2/24)
- Contributed 12 kills and four digs vs. CBU (3/3)
- Collected 14 kills and eight digs vs. PEP (3/10)
- Added 11 kills and seven digs vs. UH (3/18)
- Had 12 kills, 16 digs, five blocks and three aces vs. LBSU (3/24)
- Contributed 13 kills, four blocks and two aces vs. STAN (4/15)



Double Figures

Stat Total High

Kills 0 0
Digs 0 0
Blocks 0 0

Double-doubles

K D

Date

Joe Grosh • 17

6-7 • Senior • MB • Danville, Calif. • San Ramon Valley HS

Career Stats Year S K F TA Pct Ast SA SE RE Dig BS BA BE BHE Pts 2013 Ω Ω Ω N/A 0.0 \cap 0 0 0 Ω 0 \cap \cap 0 0 10 2014 29 34 10 66 .364 2 4 1 9 23 50.5 33 153.0 2015 84 95 25 203 345 8 17 \cap 8 84 4 \cap 10 200 0 2016 2 5 1 0 2 0 6 0 0 6.0 183 .317 31 2017 89 84 26 8 13 55 0 2 80 5 139.0 Career 212 215 62 17 83 457 .335 26 75 11 193 10 348.5

Career Highs

Records Season Highs

Kills 7 (vs. CSUN, 1/19)
Attempts 12 (vs. MCK, 1/14)
Hitting % (min. 8 att.) .750 (vs. CSUN, 1/19)
Service aces 2 (three times)
Assists 2 (vs. USC, 2/10)
Digs 4 (two times)
Block assists 7 (vs. STAN, 2/24)
Solo blocks 1 (two times)
Total blocks 7 (vs. STAN, 2/24)

Kills 12 (vs. CBU 2/6/15)
Attempts 15 (two times)
Hitting % (min. 8 att.) .800 (vs. CBU 2/6/15)
Service aces 2 (four times)
Assists 2 (vs. USC, 2/10/17)
Digs 4 (three times)
Block assists 10 (vs. Lewis 1/10/15)
Block solos 3 (vs. STAN 3/7/15)
Total blocks 10 (vs. Lewis 1/10/15)

- Added a career-high tying four digs and two aces vs. LUC (1/7)
- Contributed four kills, three blocks and three digs vs. CUI (1/13)
- Collected seven kills on a .750 clip and had five blocks vs. CSUN (1/19)
- Had five kills, six blocks and three digs vs. UCI (1/27)
- Added five kills on a .571 clip and three blocks vs. UCLA (2/4)
- Contributed four blocks and two assists vs. USC (2/10)
- Collected six kills on a .500 clip and seven blocks vs. STAN (2/24)
- Had six blocks and two aces vs. CBU (3/3)
- Added six blocks and four kills vs. UH (3/17)
- Contributed five blocks and two aces vs. UCSB (4/6)
- Collected six blocks vs. STAN (4/15)



K D

Date

Miki Jauhiainen • 19

6-8 • Freshman • MB • Tampere, Finland • Kuortane HS

Career Stats

 Year
 S
 K
 E
 TA
 Pct
 Ast
 SA
 SE
 RE
 Dig
 BS
 BA
 BE
 BHE
 Pts

 2017
 53
 21
 8
 45
 .289
 6
 7
 18
 0
 9
 3
 38
 4
 0
 50.0

 Career
 53
 21
 8
 45
 .289
 6
 7
 18
 0
 9
 3
 38
 4
 0
 50.0

Records

Season Highs
Kills 4 (two times)
Attempts 7 (vs. UCSD, 2/18)
Hitting % (min. 8 att.) .000
Service aces 1 (seven times)
Assists 2 (vs. CUI, 1/13)
Digs 1 (nine times)
Block assists 8 (vs. UH, 3/18)
Solo blocks 1 (three times)

Total blocks 8 (vs. UH, 3/18)

Career Highs
Kills 4 (two times)
Attempts 7 (vs. UCSD, 2/18/17)
Hitting % (min. 8 att.) .000
Service aces 1 (seven times)
Assists 2 (vs. CUI, 1/13/17)
Digs 1 (nine times)
Block assists 8 (vs. UH, 3/18/17)
Solo blocks 1 (three times)
Total blocks 8 (vs. UH, 3/18/17)

Season Highlights

- Collected two kills and two blocks vs. CUI (1/13)
- Had an ace and a dig vs. CSUN (1/20)
- Contributed three blocks and a dig vs. UCI (1/27)
- Added a kill and three blocks vs. UCI (1/28)
- Collected a kill, block and dig vs. UCLA (2/3)
- Had two kills and four blocks vs. UCSD (2/17)
- Contributed four kills and three blocks vs. UCSD (2/18)
- Added a career-high eight blocks vs. UH (3/18)
- Collected six blocks and an ace vs. PU (3/21)
- Had three blocks vs. LBSU (3/25)



Sam Cagle • 20

6-6 • Freshman • MB • Escondido, Calif. • San Pasqual HS

Career Stats

S K TA Pct Ast SA SE RE Dig BS BA BE BHE Pts F Year 2017 N/A 0 0 Ω 0 0 Ω 0 0 0.0 0 0 0 0 0 0 N/A 0 0 0 0 Ω Career 0 0

Records

Season Highs
Kills 0
Attempts 0
Hitting % (min. 8 att.) .000
Service aces 0
Assists 0
Digs 0
Block assists 0
Solo blocks 0
Total blocks 0

Career Highs
Kills 0
Attempts 0
Hitting % (min. 8 att.) .000
Service aces 0
Assists 0
Digs 0
Block assists 0
Solo blocks 0
Total blocks 0

Season Highlights



Double Figures Stat Total High Kills 0 0 Digs 0 0 Blocks 0 0

Double-doubles
Date K D

Christian Rupert • 21

6-7 • Sophomore • MB • Chalfont, Pa. • Central Bucks HS West

Career Stats

Year	S	K	E	TΑ	Pct	Ast	SA	SE	RE	Dig	BS	BA	BE	BHE	Pts
2015	0	0	0	0	N/A	0	0	0	0	0	0	0	0	0	0.0
2016	2	0	1	1	-1.00	0 0	0	0	0	0	0	0	0	0	0.0
2017	3	1	0	5	.200	0	0	0	0	1	0	0	0	0	1.0
Career	5	1	1	6	.000	0	0	0	0	1	0	0	0	0	1.0

Records

Season Highs
Kills 1 (vs. PU, 3/21)
Attempts 3 (vs. PU, 3/21)
Hitting % (min. 8 att.) .000
Service aces 0
Assists 0
Digs 1 (vs. UCSD, 2/18)
Block assists 0
Solo blocks 0
Total blocks 0

Career Highs
Kills 1 (vs. PU, 3/21/17)
Attempts 3 (vs. PU, 3/21/17)
Hitting % (min. 8 att.) .000
Service aces 0
Assists 0
Digs 1 (vs. UCSD, 2/18/17)
Block assists 0
Block solos 0
Total blocks 0

- Had his first career dig vs. UCSD (2/18)
- Collected his first career kill vs. PU (3/21)



Double Figures

Stat Total High

Kills 0 0

Digs 1 14

Blocks 0 0

Double-doubles

K D

Date

Mitchel Worthington • 22

5-8 • Freshman • L • Mesa, Ariz. • Desert Ridge HS

Career Stats

 Year
 S
 K
 E
 TA
 Pct
 Ast
 SA
 SE
 RE
 Dig
 BS
 BA
 BE
 BHE
 Pts

 2017
 42
 0
 0
 0
 N/A
 17
 0
 0
 16
 68
 0
 0
 0
 0
 0.0

 Career
 42
 0
 0
 0
 N/A
 17
 0
 0
 16
 68
 0
 0
 0
 0
 0.0

Records

Total blocks 0

Season Highs Kills 0 Attempts 0 Hitting % (min. 8 att.) .000 Service aces 0 Assists 3 (three times) Digs 14 (vs. CSUN, 1/20) Block assists 0 Solo blocks 0 Career Highs
Kills 0
Attempts 0
Hitting % (min. 8 att.) .000
Service aces 0
Assists 3 (three times)
Digs 14 (vs. CSUN, 1/20/17)
Block assists 0
Solo blocks 0
Total blocks 0

Season Highlights

- Had eight digs vs. LUC (1/7)
- Collected seven digs vs. MCK (1/12)
- Added a career-high 14 digs vs. CSUN (1/20)
- Contributed three assists and four digs vs. UCSD (2/17)
- Had seven digs and three assists vs. CBU (3/3)



 Double Figures

 Stat
 Total
 High

 Kills
 0
 0

 Digs
 0
 0

 Blocks
 0
 0

 Double-doubles
 blate
 K

Tanner Skabelund • 24

6-11 • Freshman • OH • Stevenson Ranch, Calif. • West Ranch HS

Career Stats

Year	S	K	Ε	TA	Pct	Ast	SA	SE	RE	Dig	BS	BA	BE	BHE	Pts
2016	0	0	0	0	N/A	0	0	0	0	0	0	0	0	0	0.0
2017	4	8	5	16	.188	1	0	6	0	2	0	0	0	0	8.0
Career	4	8	5	16	.188	1	0	6	0	2	0	0	0	0	8.0

Records

Season Highs
Kills 6 (vs. PU, 3/21)
Attempts 12 (vs. PU, 3/21)
Hitting % (min. 8 att.) .250 (vs. PU, 3/21)
Service aces 0
Assists 1 (vs. PU, 3/21)
Digs 2 (vs. PU, 3/21)
Block assists 0
Solo blocks 0
Total blocks 0

Career Highs
Kills 6 (vs. PU, 3/21/17)
Attempts 12 (vs. PU, 3/21/17)
Hitting % (min. 8 att.) .250 (vs. PU, 3/21/17)
Service aces 0
Assists 1 (vs. PU, 3/21/17)
Digs 2 (vs. PU, 3/21/17)
Block assists 0
Solo blocks 0
Total blocks 0

- Contributed a kill in his first match vs. UCSD (2/18)
- Added six kills, two digs and an assist vs. PU (3/21)

BYU VOLLEYBALL				BYU INDIVIDUAL MATCH/SEAS(ON RECORDS
Individual Single Match (Rally Scoring)		Total Blocks		.456 (250-53-436) Russell Holmes	2006
Kills No. Name	Date	No. Name 15 Futi Tavana vs. #6 Long Beach State	Date 04/21/12	Service Aces No. Name	Year
35 Ben Patch vs. #1 UC Irvine	03/01/13	15 Futi Tavana vs. #10 UCSB	03/27/10	55 Taylor Sander	2014
33 Mike Wall vs. #4 Stanford 32 Ben Patch vs. #6 UC Santa Barbara	04/20/02 04/21/16	14 Futi Tavana vs. #11 Hawaii 13 Michael Hatch vs. #5 UC Santa Barbara	03/16/12 04/24/14	51 Rafael Paal 47 Jake Langlois	2003 2017
32 Yosleyder Cala vs. #1 UC Irvine	03/10/06	13 Futi Tavana vs. #5 LBS	03/21/09	44 Taylor Sander	2012
31 Mike Wall vs. #1 UCLA 30 Ivan Perez vs. #9 Stanford	02/23/02 02/23/08	13 Scott Bunker vs. #1 Hawaii 12 Otavio Souza vs. USCB	04/14/01 01/08/11	42 Taylor Sander41 Taylor Sander	2013 2011
30 Nike Wall vs. #10 Lewis	02/23/08	12 Russell Holmes vs. #5 CSUN	01/13/06	39 Rafael Paal	2002
30 Jonathan Alleman vs. #12 Stanford	01/17/03	6 players/instances with 11		38 Victor Batista	2005
30 Mike Wall vs. #15 Pacific	01/19/02	Assists		35 Casey Patterson 34 Jake Langlois	2005 2016
Kills in 3 Games		No. Name	Date	33 Carlos Moreno	2003
No. Name 24 Ivan Perez vs. #9 Stanford	Date 02/23/08	84 Carlos Moreno vs. #6 Stanford 79 Carlos Moreno vs. #1 Pepperdine	04/20/02 04/26/03	33 Taylor Evans	2005
23 Victor Batista vs. #10 UCSB	01/21/05	77 Carlos Moreno vs. #5 Pepperdine	03/13/04	Total Blocks	
22 Ben Patch vs. #7 Hawaii 22 Ivan Perez vs. #7 Long Beach State	03/02/16 03/25/05	76 Carlos Moreno vs. #10 CSUN 75 Hector Lebron vs. #1 Hawaii	04/19/03 04/14/01	No. Name 178 Scott Bunker	Year 2000
22 Ivan Perez vs. #7 Long Beach State21 Joe Hillman vs. #5 CSUN	03/23/03	74 Carlos Moreno vs. #1 UCLA	02/23/02	172 Russell Holmes	2008
six players/instances with 20		Digs		169 Futi Tavana 168 Russ Lavaja	2009 2012
Kills in 4 Games		No. Name	Date	165 Russell Lavaja	2012
No. Name	Date	21 Joel Silva vs. #13 Hawaii	04/03/08	155 Michael Burke	2003
30 Ivan Perez vs. #9 Stanford 27 Taylor Sander vs. #3 Stanford	02/23/08 04/26/12	18 Jaylen Reyes vs. Stanford 17 Jaylen Reyes vs. #8 USC	03/07/15 04/25/15	155 Russell Holmes 149 Michael Hatch	2006 2016
26 Robb Stowell vs. #8 Long Beach State	04/02/10	16 Tim Dobbert vs. #1 Long Beach State	03/24/17	147 Chris Gorny	2002
26 Ivan Perez vs. #4 Long Beach State26 Joe Hillman vs. #5 Pepperdine	03/21/08 03/13/04	16 Jaylen Reyes vs. #3 Stanford 16 Robb Stowell vs. #11 Hawaii	04/26/12 03/16/12	145 Futi Tavana 144 Futi Tavana	2012 2011
25 Ben Patch vs. #11 Loyola-Chicago	01/07/17	16 Ivan Perez vs. #9 Stanford	02/22/08		2011
24 Ben Patch vs. #14 CSUN 24 Jake Langlois vs. #8 Pepperdine	01/20/17 03/19/16	16 Andrew Stewart vs. #5 Pepperdine 16 Fernando Pessoa vs. #1 UCLA	04/26/08 02/23/02	Block Solos No. Name	Year
24 Jake Langlois vs. #8 Pepperdine five additional players/instances with 24	03/19/10	16 Brian Rowley vs. #13 USC	02/11/06	28 Russell Holmes	2007
		13 players/instances with 15		20 Scott Bunker	2001
Total Attempts No. Name	Date			20 Michael Burke 19 Rob Neilson	2005 2005
64 Ben Patch vs. #1 UC Irvine	03/01/13			17 Futi Tavana	2010
58 Taylor Sander vs. #7 UC Irvine 58 Taylor Sander vs. #11 Hawaii	01/17/14 03/16/12	Individual Single Season (Rally Scoring)		16 Futi Tavana 16 Futi Tavana	2009 2011
58 Ivan Perez vs. #6 UC Irvine	02/15/08	Kills			
57 Mike Wall vs. #1 UCLA 56 Taylor Sander vs. #3 Stanford	02/23/02 05/01/14	No. Name	Year	Block Assists No. Name	Year
56 Taylor Sander vs. #3 Stanford54 Mike Wall vs. #2 Pepperdine	03/03/01	534 Mike Wall 506 Taylor Sander	2002 2014	157 Russ Lavaja	2012
54 Yosleyder Cala vs. #1 UC Irvine	03/10/06	492 Fernando Pessoa	2004	157 Russell Holmes 153 Futi Tavana	2008 2009
Taylor Sander vs. #9 Long Beach StateBen Patch vs. #11 Loyola-Chicago	03/24/12 01/07/17	463 Andrew Stewart 461 Taylor Sander	2010 2013	133 Futi lavaria 148 Russell Lavaja	2010
51 Robb Stowell vs. UC San Diego	02/11/12	458 Ivan Perez	2008	144 Michael Hatch	2016
Total Attempts in 3 Games		440 Jonathan Alleman 435 Taylor Sander	2003 2012	144 Futi Tavana 143 Michael Burke	2011 2003
No. Name	Date	427 Joaquin Acosta	2002	143 Russell Holmes	2006
41 Ivan Perez vs. #7 LBS40 Yosleyder Cala vs. #1 Pepperdine	03/25/05 02/04/06	418 Ben Patch 418 Jonathan Alleman	2013 2004	142 Scott Bunker	2001
38 Ivan Perez vs. #9 Stanford	02/23/08	418 Joe Hillman	2004	Assists	
37 Jake Langlois vs. #9 Pepperdine 37 Mike Wall vs. #1 UCLA	03/11/17 02/23/02	ICII De Const		No. Name 1,689 Carlos Moreno	Year 2004
37 Joe Hillman vs. #5 CSUN	02/23/02	Kills Per Game No. Name	Year	1,567 Carlos Moreno	2003
T. 140		4.90 Mike Wall	2002	1,457 Rob Neilson 1,372 Carlos Moreno	2005 2002
Total Attempts in 4 Games No. Name	Date	4.89 Taylor Sander 4.60 Taylor Sander	2012 2014	1,245 Rob Neilson	2002
55 Taylor Sander vs. #3 Long Beach State	03/07/14	4.51 Ben Patch	2017	1,235 Hector Lebron	2001
55 Taylor Sander vs. #3 Stanford 54 Mike Wall vs. #15 Pacific	04/26/12 01/19/02	4.41 Mike Wall 4.32 Ben Patch	2001 2016	1,203 Reed Chilton	2010
		4.32 Ivan Perez	2008	Digs	
Hitting Percentage (K-E-TA) *minimum 12 kills % Name	Date	4.08 Robb Stowell 4.03 Joaquin Acosta	2011 2002	No. Name 249 Joel Silva	Year 2009
.923 (12-0-13) Michael Burke vs. USC	04/15/04	4.03 Fernando Pessoa	2002	249 Joel Silva	2008
.857 (18-0-21) Jonathan Alleman vs. G. Mason .857 (12-0-14) Yosleyder Cala vs. Stanford	03/27/04 03/03/06	Total Attempts		236 Ivan Perez 230 Shawn Olmstead	2008 2004
.800 (12-0-15) Joe Grosh vs. Cal Baptist	02/06/15	No. Name	Year	224 Jaylen Reyes	2015
.800 (12-0-15) Ben Patch vs. #13 Lewis	01/12/13	1,021 Taylor Sander	2014	223 Andrew Stewart 223 Joel Silva	2010 2010
.765 (14-1-17) Joaquin Acosta vs. Concordia .765 (13-0-17) Taylor Evans vs. UC San Diego	03/08/02 02/16/06	1,020 Mike Wall 976 Andrew Stewart	2002 2010	206 Brian Rowley	2005
.762 (17-1-21) Taylor Sander vs. #5 Pepperdine	03/28/13	965 Taylor Sander	2014	199 Jaylen Reyes	2014
.750 (16-1-20) Taylor Sander vs. #12 CSUN .750 (18-0-24) Luka Slabe vs. #9 Lewis	03/29/12 03/09/02	947 Taylor Sander 901 Ivan Perez	2013 2008	195 Erik Sikes 185 Rafael Paal	2016 2002
.750 (16-1-20) Taylor Sander vs. #12 Cal Baptist		879 Robb Stowell	2012	184 Rafael Paal	2003
Service Aces		878 Fernando Pessoa 866 Ben Patch	2004 2013	Sets Played	
No. Name	Date	854 Andrew Stewart	2013	No. Name	Year
9 Taylor Sander vs. UC San Diego	01/18/14	835 Robb Stowell	2010	125 Jonathan Alleman 125 Shawn Olmstead	2004 2004
8 Kevin Sagers vs. Loyola Marymount7 Taylor Evans vs. USC	02/11/11 03/04/05	Hitting Percentage (K-E-TA)		122 Fernando Pessoa	2004
6 Taylor Sander vs. #3 UCLA	04/06/12	% Name	Year	121 Carlos Moreno	2004 2012
6 Yosleyder Cala vs. #2 Hawaii5 Jake Langlois vs. Cal Baptist	04/15/06 03/03/17	.524 (163-22-269) Matt Olsen .508 (153-25-252) Price Jarman	2001 2016	118 Russ Lavaja 118 Josue Rivera	2012
5 Rafael Paal vs. Lewis	05/03/03	.506 (196-32-324) Michael Burke	2004	118 Joe Hillman	2004
25 players/instances with four		.466 (132-21-238) Price Jarman .450 (272-52-474) Michael Burke	2017 2005	118 Andrew Stewart 117 Taylor Sander	2010 2013
		.458 (251-53-432) Victor Batista	2004		
		.458 (302-57-535) Michael Burke	2003		

BYU	VOLLEYBALL			E	SYU INDIVIDUA	L CAREER/	TEAM MATCH	I & SEASO	N RECORDS
	ual Career Records (Rally S	coring)	1.60	Hector Lebron	1997-01				
Kills	, ,	o,	1.55	Futi Tavana	2006-12	Assists			5 .
No.	Name	Years Played	1.49 1.38	Matt Olsen Michael Hatch	1995, 00-01 2013-16	No. 91 (5G)	Game vs. #6 Stanford		Date Apr 20, 2002
1,743 1,557	Taylor Sander Robb Stowell	2011-14 2007-12	1.37	Russ Lavaja	2009-2013	85 (5G)	at #1 UCLA		Feb 23, 2002
1,494	Ivan Perez	2005-08				83 (5G)	at #1 Pepperdin	е	Apr 26, 2003
1,433	Mike Wall	1999-02	Assists			82 (5G)	vs. #4 Stanford		Jan 12, 2002
1,088	Joaquin Acosta	2000-02	No. 4,284	Name Hector Lebron	Years Played 1997-01	82 (4G)	vs. #5 Pepperdi	ne	Mar 13, 2004
1,013	Jonathan Alleman	2001-04	3,161	Yamil Perez	2006-10	Digs			
Kills Per	Game		3,061	Carlos Moreno	2002-04	No.	Game		Date
No.	Name	Years Played	2,790	Rob Neilson	2003-06	69 (5G)	at #11 Hawaii		Mar 16, 2012
4.86	Mike Wall	1999-02	2,198 1,921	Joe Kauliakamoa Brian Congelliere	2008-12 2005-08	68 (4G) 66 (5G)	at #13 Hawaii at #6 UC Irvine		Apr 3, 2008 Feb 15, 2008
4.26 4.03	Taylor Sander Ben Patch	2011-14 2013-present	1,921	Brian Congellere	2003-08	60 (5G)	at #5 Stanford		Apr 10, 2009
3.89	Joaquin Acosta	2000-01	Digs			56 (5G)	vs. #5 Pepperdi	ne	Apr 26, 2008
3.82	Ivan Perez	2005-08	No.	Name	Years Played	53 (5G)	vs. #1 Long Be	ach State	Mar 24, 2017
3.70	Robb Stowell	2007-12	925 762	Joel Silva Jaylen Reyes	2007-10 2012-15	53 (4G) 53 (3G)	vs. #3 Stanford at #13 Hawaii		Apr 26. 2012 Apr 4, 2008
3.35	Russell Holmes	2005-08	672	Ivan Perez	2005-08	four matche			Apr 4, 2006
Total Atte	empts		629	Fernando Pessoa	2001-04				
No.	Name	Years Played	616	Robb Stowell	2007-12				
3,464	Taylor Sander	2011-14	586 449	Taylor Sander Jonathan Alleman	2011-14 2001-04				
3,409 2,888	Robb Stowell Ivan Perez	2007-12 2005-08	431	Mike Wall	1999-02				
2,802	Mike Wall	1999-02				Team Sing	gle Season (RS)	Assists	
2,162	Joaquin Acosta	2000-02	Games P	•		Kills No.	Year	No. 1,936	Year 2004
2,034	Ben Patch	2013-present	No.	Name	Years Played 2012-15	2,056	2004	1,782	2010
1,952	Jonathan Alleman	2001-04	431 426	Jaylen Reyes Russ Lavaja	2009-13	1,880	2010	1,765	2003
Hitting P	ercentage		414	Russell Holmes	2005-08	1,866 1,807	2003 2002	1,702 1,646	2002 2005
%	Name	Years Played	412	Robb Stowell	2007-12	1,765	2002	1,631	2008
.494	Russell Holmes	2005-08	409 404	Taylor Sander Futi Tayana	2011-14 2006-12	1,752	2005	1,623	2009
.475 .470	Price Jarman Mike Burke	2014-present 2003-05	391	Ivan Perez	2005-08	Total Attempt	9	1,547 1,544	2012 2006
.411	Michael Hatch	2013-16	376	Fernando Pessoa	2001-04	No.	Year		
.401	Futi Tavana	2006, 09-12	362	Michael Hatch	2013-16	3,894	2010	Digs No.	Year
.378	Victor Batista	2004-06				3,859 3,760	2004 2009	1,239	2010
.350 .348	Taylor Sander Jonathan Alleman	2011-14 2001-04		ingle Match (Rally Scoring)		3,650	2008	1,178	2008
.345	Ben Patch	2013-present	Kills No.	Game	Date	3,613	2003	1,085 1,084	2009 2012
		·	91	vs. #4 Stanford	Apr 20, 2002	3,546	2002	1,004	2012
Service /		Varia Dia ad	89	at #1 UCLA	Feb 23, 2002	Hitting Percer		994	2003
No. 182	Name Taylor Sander	Years Played 2011-14	87	vs. #4 Stanford	Jan 12, 2002	%	Year	955 936	2002 2014
91	Ivan Perez	2005-08	87	at #1 Pepperdine	Apr 26, 2003	.370 .361	2001 2004	300	2014
90	Jake Langlois	2014-present	Total Atte	mpts		.360	2016	Wins	V
90	Rafael Paal	2002-08	No.	Game	Date	.343 .340	2007 2003	No. 29	Year 2004
80 73	Victor Batista Carlos Moreno	2004-06 2002-04	185 (5G)	at #2 Long Beach State	Jan 30, 2004	.340	2002	27	2016
63	Robb Stowell	2007-12	179 (5G) 175 (5G)	at #1 UCLA vs. Penn State	Feb 23, 2002 Jan 6, 2005			26 25	2013
58	Jonathan Alleman	2001-04	169 (5G)	at #1 Pepperdine	Apr 26, 2003	Block Solos No.	Year	24	2008 2017
Diools As	oiata		169 (5G)	at #5 Stanford	Apr 10, 2009	78	2004	24	2012
Block As No.	Name	Years Played	166 (4G)	at #10 CS Northridge	Mar 22, 2003	70	2005	Consecutive	Wine
565	Futi Tavana	2006, 09-12	164 (5G)	vs. #1 Hawaii	Apr 14, 2001	67 63	2009 2010	No.	Year
538	Russ Lavaja	2009-13	Hitting Pe	ercentage		58	2003	21	2004
482 477	Michael Hatch Russell Holmes	2013-16 2005-08	%	Game	Date	55	2007	15 13	2017 2016
357	Scott Bunker	1998-01	.655 .573	at #6 USC at UC San Diego	Jan 31, 2001	Block Assists		12	2008
346	Michael Burke	2003-05	.556	vs. USC	Feb 16, 2006 Apr 8, 2016	No.	Year	11 11	2013 2010
317	Hector Lebron	1997-01	.545	vs. #5 Pepperdine	Mar 28, 2013	720 699	2010 2012	10	2016
Block So	alos		.537	vs. Stanford	Mar 3, 2006	675	2009	10	2002
No.	Name	Years Played	.537 .536	vs. Stanford vs. #12 CSUN	Mar 4, 2006 Feb 26, 2016	665	2001	10	2001
61	Russell Holmes	2005-08	.500	VO. 11 12 OOOIN	1 00 20, 2010	635 612	2016 2014	Most 3-0 W	
60	Futi Tavana	2006-12	Service A			611	2008	No.	Year
46 42	Russ Lavaja Michael Burke	2009-13 2003-05	No.	Game	Date May 1 2002	586	2004	17 16	2016 2017
31	Scott Bunker	1998-01	16 15	vs. #10 Penn State vs. UC San Diego	May 1, 2003 Jan 18, 2014	Total Blocks		15	2001
31	Victor Batista	2004-06	13	at UC Santa Barbara	Apr 6, 2017	No.	Year	14	2013
31	Mac Wilson	1998-01	13	at #8 CS Northridge	Apr 1, 2005	423 403.5	2010 2009	12 11	2014 2011
28 25	Rob Neilson Carlos Moreno	2003-06 2002-04	12	at #11 Loyola-Chicago	Jan 7, 2017	398.5	2012		
20	Carlos Microrio	2002 01	11 11	vs. Cal Baptist at Loyola-Chicago	Mar 3, 2017 Feb 11, 2011	381.5	2001	Most 3-1 W No.	ins Year
Total Blo			11	at USC	Mar 4, 2005	371.0 342.5	2004 2008	12	2010
No.	Name	Years Played	11	at #11 Pacific	Mar 12, 2005	340.5	2003	10	2004
625 584	Futi Tavana Russ Lavaja	2006-12 2009-13	six match	nes with 10		Condend		9	2006 2008
538	Russell Holmes	2005-08	Total Bloo	cks		Service Aces No.	Year	8	2016
500	Michael Hatch	2013-16	No.	Game	Date	174	2005	8	2002
388	Michael Burke	2003-05	24.5	vs. #10 UCSB	Mar 27, 2010	159	2017	8	2005
388 339	Scott Bunker Victor Batista	1998-01 2004-06	22.5	at UC San Diego	Feb 11, 2012	152 149	2003 2014	Most 3-2 W	
338	Hector Lebron	1997-01	21.5 21.0	at #11 Hawaii vs. #7 UC Irvine	Mar 16, 2012 Apr 21, 2001	136	2011	No.	Year
D			21.0	at #2 Long Beach State	Jan 30, 2004	134 121	2002 2016	8	2012 2013
	'er Game Name	Vooro Diovosi	20.5	vs. #5 Long Beach State	Mar 20, 2009	119	2009	6	2004
No. 1.76	Scott Bunker	Years Played 1998-01	20.5	vs. #5 Long Beach State at #5 Stanford	Mar 21, 2009	115	2006	6	2003 2009
1.75	Mac Wilson	1998-01	20.5 20.5	at #5 Stantord vs. #1 Hawaii	Apr 10, 2009 Apr 14, 2001	115	2008		2009
			1		, , _00 .	I		I	

BYU VOLLEYBALL 2017 STATS

Volleyball Box Score The Automated ScoreBook #3 BYU vs #6 Lewis (Jan 06, 2017 at Romeoville, IL)

Volleyball Box Score The Automated ScoreBook #3 BYU vs #11 Loyola Chicago (Jan 07, 2017 at Chicago, Ill.)

# BYU	Attack Serve Block SKETA Pct Ast SA SERE Dig BS BA BE BI	Pts # BYU	Attack S K E TA Pct	Serve Block Ast SA SE RE Dig BS BA BE BH Pts
1 Price Jarman		- 1 Price Jarman	4 5 3 14 .143	1 1 0 0 1 1 3 0 0 -
4 Leo Durkin	3 1 1 2 .000 36 0 1 0 4 1 2 0	- 4 Leo Durkin	4 3 0 3 1.000	51 2 2 1 5 0 1 0 0 -
10 Jake Langlois	3 13 6 22 .318 0 2 1 1 4 0 0 0		4 14 6 33 .242	51 2 2 1 5 0 1 0 0 - 0 4 3 2 6 0 0 0 0 -
13 Ben Patch		- 13 Ben Patch	4 25 8 51 .333	0 2 3 0 8 0 2 0 0 -
15 Brenden Sander	3 6 3 20 .150 0 3 6 0 2 0 1 0		4 9 5 23 .174	1 1 3 3 4 1 0 0 0 -
17 Joseph Grosh		- 17 Joseph Grosh	4 1 1 5 .000	0 2 2 0 4 0 0 0 0 -
9 Andrew Lincoln	3 0 0 0 .000 1 1 1 0 0 0 0 0	- 9 Andrew Lincoln	4 0 0 0 .000	0 0 0 0 0 0 0 0 -
16 Tim Dobbert	3 0 0 0 .000 0 0 0 0 0 0 0	- 14 Storm Fa'agata	1 2 1 4 .250	0 0 0 1 0 0 0 0 0 -
19 Miki Jauhiainen	1 0 0 0 .000 0 0 1 0 0 0 0 0	- 16 Tim Dobbert	1 0 0 0 .000	0 0 0 0 0 0 0 0 -
22 Mitchel Worthington	3 0 0 0 .000 0 0 0 1 6 0 0 0	- 22 Mitchel Worthington	4 0 0 0 .000	3 0 0 3 8 0 0 0 0 -
Team	1	Team		1
Totals	3 43 12 81 .383 40 7 20 3 20 1 6 0	- Totals	4 59 24 133 .263	56 12 13 11 36 2 6 0 0 -
Team Attack By Set	TOTAL TEAM BLOCKS: 4.0			TOTAL TEAM BLOCKS: 5.0
Set K E TA Pct 1 12 4 27 .296	SET SCORES 1 2 3 Team Records:	Set K E TA Pct 1 9 7 24 .083	SET SCORES	1 2 3 4 Team Records:
2 15 4 29 .379	BYU (3) 27 27 25 1-0	2 13 7 37 .162	BYU (1)	20 22 25 31 1-1
3 16 4 25 .480	Lewis (0) 25 25 22 0-1	3 16 3 29 .448	Loyola Chicago (3)	
3 16 4 25 .480	Lewis (0) 23 23 22 0-1	4 21 7 43 .326	Loyola Cilicago (5)) 23 23 22 33 2-1
# Lewis	Attack Serve Block SKETA Pct Ast SASERE Dig BS BABE BI			Serve Block Ast SA SE RE Dig BS BA BE BH Pts
3 Yoshimoto, Matt		- 5 Mahan, Collin	4 12 1 28 .393	0 3 2 1 7 0 3 1 0 -
9 Coenen, Ryan		- 14 Gevis, Ricky	1 1 0 1 1.000	0 1 1 0 0 0 0 0 0 -
10 Perinar, Mitch	3 9 3 21 .286 0 0 2 0 3 1 2 0 0 2 0 3 1 2 0 0 0 0 0 0 0 0 0 0 0 0 0 0 0 0 0 0		4 1 0 2 .500	50 0 1 0 11 0 1 0 0 -
21 Bugee, Kyle	2 4 3 9 .111 1 1 4 1 0 0 0 0 0	- 16 Tischler, Will	4 10 5 22 .227	0 3 1 7 4 0 2 0 0 -
22 Schmiegelt, Jacob	3 8 0 11 .727 0 1 4 0 0 0 1 0		4 8 2 16 .375	0 1 2 0 0 1 4 1 0 -
33 Hodul, John		- 23 Narup, Paul	4 12 2 21 .476	0 3 2 0 3 0 6 0 0 -
1 Walenga, Jake	3 0 0 0 .000 0 0 0 3 0 0 0		1 0 0 0 .000	0 0 0 0 1 0 0 0 0 -
2 Beckmann, Tom		- 6 Selsky, Jake	4 0 0 0 .000 4 12 7 27 .185	1 0 0 0 3 0 0 0 0 -
4 Weiskircher, Trevor		- 8 Plaisted, Ben - 11 Aylsworth, Avery	4 12 7 27 .185 4 0 0 0 .000	1 0 1 0 11 0 6 0 0 - 1 0 0 3 1 0 0 0 0 -
13 Van Loo, Ryan				
16 Simmons, Michael 18 Maurer, Danny		- 22 Murray, Cole Totals	1 0 0 0 .000 4 56 17 117 .333	
18 Maurer, Danny 20 Vander Zanden, Nick		- Iotais	4 56 17 117 .333	53 11 10 12 41 1 22 2 0 -
Team		Team Attack By Set		TOTAL TEAM BLOCKS: 12.0
Totals	3 37 12 76 .329 36 3 17 7 21 3 6 0			TOTAL TEAT BEOCKS: 12.0
Totals	3 3/ 12 /6 .329 36 3 1/ / 21 3 6 0	1 13 4 23 .391	Site: Chicago, Ill.	(Gentile Arena)
Team Attack By Set	TOTAL TEAM BLOCKS: 6.0			17 Attend: 604 Time: 2:15
Set K E TA Pct		3 14 3 31 .355		Hoskin, Krystian Krzyzak
1 13 3 21 .476	Site: Romeoville, IL (Neil Carey Arena)	4 20 5 36 .417		, , , ,
2 14 5 31 .290	Date: Jan 06, 2017 Attend: 981 Time: 1:49			
3 10 4 24 .250	Defended Die Gestelle Gleichte und Mateur (De	Latina .		
3 10 4 24 .230	Referees: Phillip Coughlin, Chris Haworth, McLarty/Rei	ium		

Volleyball Box Score The Automated ScoreBook McKendree vs #4 BYU (Jan 12, 2017 at Provo, Utah)

			Attack			Serve				Block						
#	McKendree	s	K	E	TA	Pct	Ast	SA	SE	RE	Dig	BS	ВА	BE	вн	Pts
6	Patterson, Wyatt	3	3	2	10	.100	2	0	1	0	2	0	1	0	0	
11	Polizzi, Michael	1	2	0	3	.667	0	1	0	0	1	0	0	0	0	-
14	Rueter, Nolan	3	8	6	20	.100	0	1	2	1	1	1	0	0	0	-
15	Walker,Maalik	3	9	5	23	.174	0	0	5	0	3	1	1	0	0	-
18	Fiduccia,Pasquale	3	2	0	2	1.000	27	0	0	0	4	0	0	0	0	-
26	Frank,Will	3	7	5	21	.095	0	0	0	3	6	0	1	0	1	-
2	Borenstein, Dustin	1	0	0	0	.000	0	0	1	0	0	0	0	0	0	-
4	Schnittker, Zach	2	0	0	0	.000	0	0	0	0	0	0	0	0	0	-
9	Thompson,Zach	3	0	0	0	.000	1	0	0	0	5	0	0	0	0	-
12	Galifos,Lucas	2	1	1	5	.000	0	1	1	1	0	0	1	1	0	-
13	MacLean, Jackson	2	0	0	0	.000	0	0	1	0	0	0	0	0	0	
	Totals	3	32	19	84	.155	30	3	11	5	22	2	4	1	1	-

Tear	n At	tack	By Set			10	JIAL	TEAM BLOCKS: 4.
Set	K	E TA	A Pct					
1	7	4 23	3 .130	SET SCORES	1	2	3	Team Records:
2	14	5 24	1 .375	McKendree (0)	16	19	20	0-5
3	11	10 37	7 .027	BYU (3)	25	25	25	2-1

			Attack				Serve				E	Block	۱			
#	BYU	s	K	Е	TA	Pct	Ast	SA	SE	RE	Dig	BS	BA	BE	ВН	Pts
1	Price Jarman	3	5	2	9	.333	0	1	1	0	0	0	2	0	0	-
4	Leo Durkin	3	2	0	3	.667	29	2	2	0	5	0	2	0	0	-
10	Jake Langlois	3	9	5	18	.222	2	1	2	1	6	0	1	0	0	-
13	Ben Patch	2	9	1	12	.667	0	0	2	0	0	0	2	0	0	-
14	Storm Fa'agata	3	6	0	13	.462	0	1	1	2	5	0	2	0	0	-
17	Joseph Grosh	2	4	0	7	.571	0	0	0	0	1	0	2	0	0	-
9	Andrew Lincoln	2	0	0	0	.000	2	0	1	0	2	0	0	0	0	-
16	Tim Dobbert	1	3	1	9	.222	1	0	2	0	1	2	1	0	0	-
19	Miki Jauhiainen	2	0	0	2	.000	2	0	0	0	1	0	2	0	0	-
22	Mitchel Worthington	3	0	0	0	.000	0	0	0	0	7	0	0	0	0	-
	Totals	3	38	9	73	.397	36	5	11	3	28	2	14	0	0	-

Team Attack By Set											
	Set	K	E TA	Pct							
	1	16	2 27	.519							
	2	13	2 20	.550							
	3	9	5 26	154							

Site: Provo, Utah (Smith Fieldhouse) Date: Jan 12, 2017 Attend: 1830 Time: 1h 19m Referees: Maile Jewkes, Les Calles, Alyssa Kekauoha

TOTAL TEAM BLOCKS: 9.0

Volleyball Box Score The Automated ScoreBook Concordia Irvine vs #4 BYU (Jan 13, 2017 at Provo, Utah)

				At	tack			Sei	rve			E	Block	:		
#	Concordia Irvine	s	K	E	TA	Pct	Ast	SA	SE	RE	Dig	BS	ВА	BE	ВН	Pts
4	Anselmo, Ryan	1	1	3	6	333	0	0	2	0	1	1	0	0	0	-
5	Pillon, Jospeh	3	6	4	19	.105	1	0	1	0	1	0	2	0	0	-
6	Gibb, Chandler	3	1	1	2	.000	18	2	1	0	8	0	1	0	0	-
7	Howell, Hunter	3	5	1	11	.364	0	0	0	0	1	2	4	0	0	-
14	Predney, Jonathon	3	10	3	22	.318	1	0	2	1	4	0	2	0	0	-
18	Falduti, Taylor	3	1	0	7	.143	0	0	2	0	0	1	2	0	0	-
3	Murphy, Ryan	2	0	0	0	.000	0	0	0	0	0	0	0	0	0	-
9	Weiser, Jacob	3	0	0	0	.000	3	0	0	2	7	0	0	0	0	-
11	Krillis, Alec	1	0	1	1	-1.000	0	0	1	0	0	0	0	0	0	-
13	Kaaa, Isaiah Pono	2	0	0	0	.000	1	0	2	0	0	0	0	0	0	-
19	Bergt, Josiah	2	0	0	1	.000	0	0	1	0	0	0	0	0	0	-
20	Hammer, Andrew	3	1	1	7	.000	0	0	1	2	3	1	1	0	0	-
24	Rodriguez, Cristian	2	0	0	0	.000	0	0	0	0	0	0	0	0	0	-
	Totals	3	25	14	76	.145	24	2	13	5	25	5	12	0	0	-

		tack B				Т	OTAL	TEAM BLOCKS: 11.0
Set	K	E TA	Pct					
1	9	7 27	.074	SET SCORES	1	2	3	Team Records:
2	5	2 21	.143	Concordia Irvine (0)	23	17	24	5-5
3	11	5 28	.214	BYU (3)	25	25	26	3-1

				Att	tack	- 1		Ser	ve			В	lock			
#	BYU	s	K	E	TA	Pct	Ast	SA	SE	RE	Dig	BS	BA	BE	ВН	Pts
1	Price Jarman	2	3	1	6	.333	1	0	1	0	1	0	1	0	0	-
4	Leo Durkin	3	1	0	3	.333	32	0	0	0	5	0	3	0	0	-
10	Jake Langlois	3	13	6	27	.259	0	2	3	2	6	0	1	0	0	-
13	Ben Patch	3	16	6	33	.303	0	2	3	0	1	0	0	0	0	-
14	Storm Fa'agata	3	3	5	12	167	1	0	5	0	7	0	2	0	0	-
17	Joseph Grosh	3	4	2	9	.222	1	1	3	0	3	0	3	0	0	-
9	Andrew Lincoln	2	0	0	0	.000	4	0	0	0	0	0	0	0	0	-
16	Tim Dobbert	1	0	0	0	.000	0	0	0	0	0	0	0	0	0	-
19	Miki Jauhiainen	2	2	0	2	1.000	1	0	2	0	1	1	1	0	0	-
22	Mitchel Worthington	3	0	0	0	.000	1	0	0	0	6	0	0	0	0	-
	Totals	3	42	20	92	.239	41	5	17	2	30	1	11	0	0	-

Team Attack By Set											
Set	K	Е	TA	Pct							
1	13	9	34	.118							
2	15	2	25	.520							
3	14	9	33	.152							

Site: Provo, Utah (Smith Fieldhouse) Date: Jan 13, 2017 Attend: 2814 Time: 1h 37m Referees: Les Calles, Mike Farrish, Holly Taylor

TOTAL TEAM BLOCKS: 6.5

BYU VOLLEYBALL 2017 STATS

Volleyball Box Score The Automated ScoreBook McKendree vs #4 BYU (Jan 14, 2017 at Provo, Utah)

Volleyball Box Score The Automated ScoreBook #3 BYU vs #14 CSUN (Jan 19, 2017 at Northridge, CA)

	Attack	Serve Block	1	Attack	Serve	Block
# McKendree	S K E TA Po		# BYU s			Dig BS BA BE BH Pts
2 Borenstein, Dustin	3 3 2 6 .16°		1 Price Jarman 4	5 0 11 .455	0 0 1 0	
6 Patterson, Wyatt	3 7 0 10 .70		4 Leo Durkin 4	2 0 2 1.000	44 0 2 0	
11 Polizzi,Michael	3 1 0 4 .25			16 6 36 .278	1 0 5 0	7 0 4 0 0 18.0
14 Rueter,Nolan	3 11 8 28 .10		14 Storm Fa'agata 3	4 2 6 .333	0 2 3 0	3 0 3 1 0 7.5
15 Walker,Maalik	3 11 9 25 .08		15 Brenden Sander 3	7 4 17 .176	1 2 1 0	3 0 1 0 0 9.5
18 Fiduccia, Pasquale	3 0 0 1 .000		17 Joseph Grosh 4	7 1 8 .750	0 0 4 0	1 0 5 0 0 9.5
9 Thompson,Zach	3 1 0 1 1.000		5 Kiril Meretev 4	9 1 14 .571	1 2 3 1	5 0 5 0 0 13.5
10 Sweetin,Spencer	3 0 0 0 .000		8 Erik Sikes 4	0 0 0 .000	0 0 0 0	9 0 0 0 0 0.0
13 MacLean, Jackson	1 0 0 0 .00		9 Andrew Lincoln 1	0 0 0 .000	0 0 0 0	0 0 0 0 0 0.0
26 Frank, Will	1 0 0 0 .00		16 Tim Dobbert 3	0 0 0 .000	0 0 1 0	
Totals	3 34 19 75 .20		19 Miki Jauhiainen 2	0 0 0 .000	0 0 0 0	
			Team		2	
Team Attack By Set		TOTAL TEAM BLOCKS: 7.0	Totals 4	50 14 94 .383	47 6 20 3	37 2 24 1 0 70.0
Set K E TA Pct	CET COOPES	4 2 2 Town Broader				. ==
1 16 4 24 .500	SET SCORES	1 2 3 Team Records: 23 22 17 1-6	Team Attack By Set		IOIA	L TEAM BLOCKS: 14.0
2 11 9 30 .067 3 7 6 21 .048	McKendree (0)	25 25 25 4-1	Set K E TA Pct Sideout Pct 1 15 5 27 .370 19-25 75%	SET SCORES	1 2 3	4 Team Records:
3 7 6 21 .048	BYU (3)	23 23 23 4-1	1 15 5 27 .370 19-25 75% 2 13 4 31 .290 14-20 69%	BYU (3)	23 25 25	
			3 14 3 22 .500 17-18 94%	CSUN (1)	25 20 17	
			4 8 2 14 .429 12-15 80%	C30N (1)	23 20 17	15 0-2, 1-2 141-31
	Attack	Serve Block	62-78 79%			
# BYU	S K E TA Po		02-76 7976			
1 Price Jarman	3 7 1 9 .66°					
4 Leo Durkin	3 0 0 1 .00			Attack	Serve	Block
10 Jake Langlois	1 0 0 0 .00		# CSUN s	K E TA Pct		Dig BS BA BE BH Pts
14 Storm Fa'agata	3 6 2 14 .28		3 Sam Porter 4	0 0 0 .000	36 1 0 0	5 0 1 0 1 1.5
16 Tim Dobbert	3 14 7 29 .24			13 4 25 .360	0 2 4 1	5 0 1 0 0 15.5
17 Joseph Grosh	3 4 1 12 .25			17 6 40 .275	0 0 5 1	2 0 1 0 0 17.5
5 Kiril Meretev	3 6 1 10 .50		14 Jakub Ciesla 4	7 4 24 .125	1 0 2 1	2 0 1 1 1 7.5
6 Zach Eschenberg	1 1 0 1 1.00	0 0 0 0 0 0 0 0 0 0 -	18 Josiah Byers 3	1 1 5 .000	0 0 4 0	3 0 1 0 0 1.5
7 Taylor Richards	1 0 0 0 .00	0 0 0 0 0 0 0 0 0 0 -	20 Justin Toth 4	0 1 3333	0 0 2 0	0 0 1 0 0 0.5
9 Andrew Lincoln	3 0 0 0 .000		1 CJ Suarez 4	0 0 0 .000	3 0 0 0	11 0 0 0 1 0.0
21 Christian Rupert	1 0 0 2 .00		10 Schylar Lillethorup 4	0 1 3333	0 0 1 1	0 0 0 0 0 0.0
22 Mitchel Worthington	3 0 0 0 .00		13 Parker Maki 3	1 1 2 .000	0 0 2 0	0 0 0 0 0 1.0
Totals	3 38 12 78 .33	3 35 5 12 4 16 0 12 1 0 -	15 Eric Chance 2	1 0 2 .500	0 0 1 0	0 0 0 0 0 1.0
Tarana Attarala Das Cat		TOTAL TEAM BLOCKS, C.O.	Team		2	
Team Attack By Set Set K E TA Pct		TOTAL TEAM BLOCKS: 6.0	Totals 4	40 18 104 .212	40 3 21 6	28 0 6 1 3 46.0
1 16 2 24 .583	Site: Provo Ilt:	ah (Smith Fieldhouse)	Team Attack By Set		TOTA	L TEAM BLOCKS: 3.0
2 10 7 29 .103		2017 Attend: 2665 Time: 1h 30m	Set K E TA Pct Sideout Pct		IOIA	IL TEAM BLOCKS. 3.0
3 12 3 25 .360		nne Nelson, Maile Jewkes, Amy Swenson	1 12 2 27 .370 19-23 82%	Site: Northridge,	CA (The Matado	me)
5 12 5 25 1500	nererees bupi	me reason, riane serikes, runy swenson	2 11 3 33 .242 14-25 56%	Date: Jan 19, 20		
			3 8 6 20 .100 16-24 66%	Referees: John M		
			4 9 7 24 .083 12-25 47%		, _ 2 50.	
			61-97 62%		1 2 3 4	<u>Total</u>
				Tie scores	4 14 2 4	24
				Lead change	1 4 0 1	6

The	Volleyball Box Score The Automated ScoreBook #3 BYU vs #14 CSUN (Jan 20, 2017 at Northridge, CA) Attack Serve Block								he /	olleyba Automa BYU (ited S	orel	Bool		ovo,	Uta	h)		
ĺ	Attack	Serv		Blo	ck	1		1		Attacl			Serv	ام		RI.	ock	ı	ı
# BYU s	K E TA Po			g BS B		BH Pts	# UC Irvine	s	к	E T/		Ast		E RE	Dia		BA BE	ВН	Pts
	6 2 9 .444			1 0 :	3 0	0 8.5	3 Tamir Hershko	5	19	9 38	.263	0		5 2	3	1	3 1	0	24.5
4 Leo Durkin 4	2 0 3 .667	47 1	2 0	3 1 :	1 1	1 4.5	5 Michael Saeta	5	5	2 12	.250	44	3	9 0		0	1 0	0	8.5
5 Kiril Meretev 4	5 4 17 .059	0 1	3 3	3 0 :	1 0	1 6.5	13 Scott Stadick	5	9	2 16	.438	0	0	3 0		0	8 0	0	13.0
13 Ben Patch 4 2	4 7 41 .415	1 0	3 0	6 0 3	2 0	0 25.0	15 Matthew Younggren	5	7	1 12	.500	0	1	1 0	1	1	4 0	0	11.0
15 Brenden Sander 4 1	5 8 31 .226	0 0	2 2	5 0 :	2 0	0 16.0	16 Karl Apfelbach	4	3	6 14	214	0	1	4 1	9	0	5 1	0	6.5
17 Joseph Grosh 4	4 1 9 .333	0 1	2 0	4 0 3	3 0	0 6.5	20 Thomas Hodges	5	13	8 32	.156	2	1	4 2	4	0	3 1	0	15.5
14 Storm Fa'agata 1	0 0 1 .000			0 0 0	0 0	0.0	2 Dante Chakravorti	4	0	0 (.000	6		0 0		0	0 0	0	0.0
	0 0 0 .000			0 0 0		0.0	6 Tucker Pikula	4	0	1 :		0		1 0		0	0 0		0.0
	0 0 0 .000		0 0	1 0 (0 0	0 1.0	10 Reid Dominguez	2	3	0 3		0		1 0		0	0 0	0	3.0
22 Mitchel Worthington 4	0 0 0 .000	2 0	0 1 1	4 0 (0 0	0.0	11 David Parker	1	0	0 (0		0 0		0	0 0	0	0.0
Team			2				12 Dillon Hoffman	5	0	0 (4	0	0 0		0	0 0		
Totals 4 5	6 22 111 .306	52 5 1	5 8 3	7 1 1:	2 1	2 68.0	Totals	5	59	29 128	.234	56	9 :	28 5	34	2 :	24 3	0	82.0
Team Attack By Set Set K E TA Pct Sideout Pct 1 18 6 29 4.14 14-25 56% 2 13 3 23 435 13-15 86% 3 12 5 6 26 17-25 68% 4 13 8 33 .152 14-24 58% 65% 58-89 65% 65% 65% 65% 65% 65%	7.0 ords: IPSF IPSF	4 9 6 27 .111	20-23 86% 15-27 55% 22-33 66% 16-25 63%		SET SC UC Irvin BYU (2)			1 25 23	2 3	4 21	5 15	OCKS Team 7-2, 6-2,	Rec 4-2 M	ords: 1PSF					
30.03 03.70							5 7 4 14 .214	10-12 83% 83-120 69%											
1	Attack	Serv		Blo				83-120 69%	b	Attacl			Serv				ock	l	l _
# CSUN s	K E TA Po	Ast SA S	E RE Di	g BS B	A BE	BH Pts	# BYU	83-120 69% S	ĸ	E T	Pct		SA S	E RE		BS E	BA BE		
# CSUN	K E TA PC	Ast SA S	E RE Di	g BS B/ 2 0	BE	1 0.5	# BYU 1 Price Jarman	83-120 69% s	<u>к</u>	E T/	.429	0	SA 5	SE RE 0 0	0	BS E	2 0	0	5.0
# CSUN 5 3 Sam Porter 2 9 Dimitar Kalchev 4	K E TA PC 0 0 0 .000 9 4 20 .250	Ast SA S 0 17 0 0 0 3	E RE Di 1 0 5 1	g BS B/ 2 0 2 1	A BE L 0 2 0	1 0.5 0 14.0	# BYU 1 Price Jarman 4 Leo Durkin	83-120 699 s 5 5	K 4 3	E T/	.429 .143	0 47	SA 9	0 0 0 1	0	0 0	2 0 4 0	0	5.0 6.0
# CSUN S 3 Sam Porter 2 9 Dimitar Kalchev 4 12 Arvis Greene 4 1	K E TA PC 0 0 0 0 .000 9 4 20 .250 5 5 41 .244	Ast SA S 0 17 0 0 0 3 4 0 2	E RE Di 1 0 5 1 2 0	g BS B/ 2 0 2 1 2 3 0	A BE 1 0 2 0 5 1	1 0.5 0 14.0 0 19.5	# BYU 1 Price Jarman 4 Leo Durkin 10 Jake Langlois	83-120 69% S 5 5 5	K 4 3 17	1 1 2 1 5 34 5 34	.429 .143 .353	0 47 2	SA 9	0 0 0 1 3 4	0 5 7	0 0 0	2 0 4 0 3 0	0 0	5.0 6.0 20.5
# CSUN S 3 Sam Porter 2 9 Dimitar Kalchev 4 12 Arvis Greene 4 1 4 Jakub Ciesla 2	K E TA PC 0 0 0 0 .000 9 4 20 .250 5 5 41 .244 5 3 13 .154	Ast SA S 0 17 0 0 0 3 1 0 2 1 0 0	E RE Di 1 0 5 1 2 0 0 0	g BS BA 2 0 2 1 3 3 0 1	A BE 1 0 2 0 5 1 1 0	1 0.5 0 14.0 0 19.5 0 6.5	# BYU 1 Price Jarman 4 Leo Durkin 10 Jake Langlois 13 Ben Patch	83-120 69% S 5 5 5 5	4 3 17 14	1 2 2 5 34 11 39	.429 .143 .353 .077	0 47 2 0	5A 5 0 1 2	0 0 0 1 3 4 9 0	0 5 7 4	0 0 0 1	2 0 4 0 3 0 3 0	0 0 0	5.0 6.0 20.5 17.5
# CSUN S 3 Sam Porter 2 9 Dimitar Kalchev 4 12 Arvis Greene 4 1 14 Jakub Ciesla 2 15 Eric Chance 4	K E TA Pc 0 0 0 0 .000 9 4 20 .250 5 5 41 .244 5 3 13 .154 3 2 14 .073	t Ast SA S 0 17 0 0 0 3 4 0 2 4 0 0 1 0 1	RE RE Di 1 0 5 1 2 0 0 0 1 0	g BS BA 2 0 2 2 1 3 3 0 9 0 1 2 2 0 4	A BE 1 0 2 0 5 1 L 0	1 0.5 0 14.0 0 19.5 0 6.5 0 6.0	# BYU 1 Price Jarman 4 Leo Durkin 10 Jake Langlois 13 Ben Patch 15 Brenden Sander	83-120 69% S 5 5 5 5 5 5	4 3 17 14 15	1 1 2 5 34 11 39 6 26	. 429 .143 .353 .077 .346	0 47 2 0	5A 5 0 1 2 1	0 0 0 1 3 4 9 0 8 0	0 5 7 4	0 0 0 1	2 0 4 0 3 0 3 0 5 0	0 0 0 0 0	5.0 6.0 20.5 17.5 18.5
# CSUN S 3 Sam Porter 2 9 Dimitar Kalchev 4 12 Arvis Greene 4 1 1 Jakub Ciesla 2 15 Eric Chance 4 18 Josiah Byers 4	K E TA Pc 0 0 0 0 .000 9 4 20 .250 5 5 41 .244 5 3 13 .154 3 2 14 .073 5 2 11 .273	t Ast SA S 0 17 0 0 0 3 4 0 2 4 0 0 1 0 1 8 1 0	E RE Di 1 0 5 1 2 0 0 0 1 0 3 0	g BS B/ 2 0 2 1 3 3 0 1 0 1 2 0 1	A BE 1 0 2 0 5 1 L 0 4 0	1 0.5 0 14.0 0 19.5 0 6.5 0 6.0 0 8.5	# BYU 1 Price Jarman 4 Leo Durkin 10 Jake Langlois 13 Ben Patch 15 Brenden Sander 17 Joseph Grosh	83-120 69% S 5 5 5 5 5 5	4 3 17 14 15 5	1 2 5 34 11 39 6 26 2 12	.429 .143 .353 .077 .346 .250	0 47 2 0 0	0 1 2 1 1 0	0 0 0 0 1 3 4 9 0 8 0 3 0	0 5 7 4 1	0 0 0 1 0	2 0 4 0 3 0 3 0 5 0 6 0	0 0 0 0 0	5.0 6.0 20.5 17.5 18.5 8.0
# CSUN s 3 Sam Porter 2 9 Dimitar Kalchev 4 12 Arvis Greene 4 1 14 Jakub Ciesla 2 15 Eric Chance 4 18 Josiah Byers 4 1 CJ Suarez 4	K E TA Pc 0 0 0 0 .000 9 4 20 .250 5 5 41 .244 3 2 14 .073 5 2 11 .273 0 0 0 0 .000	t Ast SA S 0 17 0 0 0 3 1 0 2 1 0 0 1 0 1 3 1 0 0 1 0 1 3 1 0 0 2 0	E RE Di 1 0 5 1 2 0 0 0 1 0 3 0 0 2	g BS B/ 2 0 2 2 1 2 3 0 1 0 1 2 0 1 1 7 0 0	A BE 1 0 2 0 5 1 1 0 1 0 5 0	1 0.5 0 14.0 0 19.5 0 6.5 0 6.0 0 8.5 0 0.0	# BYU 1 Price Jarman 4 Leo Durkin 10 Jake Langlois 13 Ben Patch 15 Brenden Sander 17 Joseph Grosh 8 Erik Sikes	83-120 699 S 5 5 5 5 5 4	4 3 17 14 15 5	E T/ 1 : 2 : 3 5 34 11 39 6 26 2 12 0 0	. 429 .143 .353 .077 .346 .250	0 47 2 0 0 1	0 1 2 1 1 0 0	0 0 0 1 3 4 9 0 8 0 3 0 0 1	0 5 7 4 1 3	0 0 0 1 0 0	2 0 4 0 3 0 3 0 5 0 6 0	0 0 0 0 0 0	5.0 6.0 20.5 17.5 18.5 8.0 0.0
# CSUN S 3 Sam Porter 2 9 Dimitar Kalchev 4 12 Arvis Greene 4 1 14 Jakub Ciesla 2 15 Eric Chance 4 18 Josiah Byers 4 1 CJ Suarez 4 7 Mitch Theisen 4	K E TA Pc 0 0 0 0 .000 9 4 20 .250 5 5 41 .244 5 3 13 .154 3 2 14 .073 5 2 11 .273	t Ast SA S 0 17 0 0 0 3 1 0 2 1 0 0 1 0 1 3 1 0 0 1 0 1 3 1 0 0 2 0 0 0 0	E RE Di 1 0 5 1 2 0 0 0 1 0 3 0 0 2 1 0	g BS B/ 2 0 2 1 3 3 0 1 0 1 2 0 1	A BE 1 0 2 0 5 1 1 0 4 0 5 0 0 0 0 0	1 0.5 0 14.0 0 19.5 0 6.5 0 6.0 0 8.5	# BYU 1 Price Jarman 4 Leo Durkin 10 Jake Langlois 13 Ben Patch 15 Brenden Sander 17 Joseph Grosh	83-120 69% S 5 5 5 5 5 5	4 3 17 14 15 5	E T/ 1 : 2 : 3 5 34 11 39 6 26 2 12 0 0	. Pct .429 .143 .353 .077 .346 .250 .000	0 47 2 0 0	SA S 0 1 2 1 1 0 0	0 0 0 1 3 4 9 0 8 0 3 0 0 1	0 5 7 4 1 3 7	0 0 0 1 0	2 0 4 0 3 0 3 0 5 0 6 0	0 0 0 0 0 0 0	5.0 6.0 20.5 17.5 18.5 8.0 0.0
# CSUN S 3 Sam Porter 2 9 Dimitar Kalchev 4 12 Arvis Greene 4 1 4 Jakub Ciesla 2 15 Eric Chance 4 18 Josiah Byers 4 1 CJ Suarez 4 7 Mitch Theisen 4 10 Schylar Lillethorup 3	K E TA Pc 0 0 0 0 .000 9 4 20 .256 5 5 41 .244 5 3 2 14 .07: 5 2 11 .273 0 0 0 .000 0 0 0 .000	Ast SA	E RE Di 1 0 5 1 2 0 0 0 1 0 3 0 0 2 1 0 3 0	g BS B/ 2 0 2 1 3 3 0 1 0 1 2 0 1 2 0 1 2 0 1 2 0 0 0 0	A BE L 0 2 0 5 1 L 0 4 0 5 0 0 0 0 0 1 0	1 0.5 0 14.0 0 19.5 0 6.5 0 6.0 0 8.5 0 0.0	# BYU 1 Price Jarman 4 Leo Durkin 10 Jake Langlois 13 Ben Patch 15 Brenden Sander 17 Joseph Grosh 8 Erik Sikes 9 Andrew Lincoln	83-120 699 S 5 5 5 5 4 2	4 3 17 14 15 5 0	E T/ 1 : 2 : 5 34 11 39 6 20 2 12 0 (0	. Pct .429 .143 .353 .077 .346 .250 .000 .000	0 47 2 0 0 1 1	SA S 0 1 2 1 1 0 0 0 0 0	0 0 0 1 3 4 9 0 8 0 3 0 0 1 1 0	0 5 7 4 1 3 7	0 0 0 0 1 0 0 0 0 0 0 0 0 0 0 0 0 0 0 0	2 0 4 0 3 0 3 0 5 0 6 0 0 0	0 0 0 0 0 0	5.0 6.0 20.5 17.5 18.5 8.0 0.0 0.0
# CSUN S 3 Sam Porter 2 9 Dimitar Kalchev 4 12 Arvis Greene 4 1 1 Jakub Ciesla 2 15 Eric Chance 4 18 Josiah Byers 4 1 CI Suarez 4 7 Mitch Theisen 4 10 Schylar Lillethorup 3 13 Parker Maki 3 Team	K E TA Pc 0 0 0 0.00 0 0 0.00 0 0 0.00 0 0 0.00 0 0 0.00 0 0 0.00 0 0 0.00 1 1 4 0.00 1 8 0.00	x Ast SA S 0 17 0 0 0 3 4 0 2 4 0 0 1 0 1 8 1 0 0 2 0 0 0 0 2 0 0 0 0 2 0 0 0 0 2 0 0 0 0	E RE Di 1 0 5 1 2 0 0 0 0 1 0 3 0 2 0 2 1 0 3 0 2 1	g BS B/ 2 0 2 1 2 3 0 1 3 0 1 2 0 4 0 1 1 7 0 0 8 0 1 0	A BE L 0 2 0 5 1 L 0 4 0 5 0 0 0 0 0 1 0	1 0.5 0 14.0 0 19.5 0 6.5 0 6.0 0 8.5 0 0.0 0 0.0 0 1.5	# BYU 1 Price Jarman 4 Leo Durkin 10 Jake Langlois 13 Ben Patch 15 Brenden Sander 17 Joseph Grosh 8 Erik Sikes 9 Andrew Lincoln 16 Tim Dobbert	83-120 69% S 5 5 5 5 4 2 4 3	4 3 17 14 15 5 0 0 0	E T/ 1 2 5 5 34 11 39 6 20 2 12 0 0 0 0 0 0 0 0 0 0	. Pct .429 .143 .353 .077 .346 .250 .000 .000 .000	0 47 2 0 0 1 1 0 0 0 2	SA S 0 1 2 1 1 0 0 0 0 0 0 0	SE RE 0 0 0 1 3 4 9 0 8 0 3 0 0 1 1 0 0 1 0 0 3	0 5 7 4 1 3 7 1 0	BS E 0 0 0 1 0 0 0 0 0 0 0 0 0 0 0 0 0 0 0	3 0 0 0 0 0 0 0 0 0 0 0 0 0 0 0 0 0 0 0	0 0 0 0 0 0 0	5.0 6.0 20.5 17.5 18.5 8.0 0.0 0.0 0.5 1.5
# CSUN 5 3 Sam Porter 2 9 Dimitar Kalchev 4 12 Arvis Greene 4 1 14 Jakub Ciesla 2 15 Eric Chance 4 18 Josiah Byers 4 1 CJ Suarez 4 7 Mitch Theisen 4 10 Schylar Lillethorup 3 13 Parker Maki 3	K E TA Pc 0 0 0.000 9 4 20 .25(5 5 41 .244 5 3 33 .12 14 .07: 5 2 11 .27: 0 0 0 0 0.000 1 1 4 0.003 1 8 .250	x Ast SA S 0 17 0 0 0 3 4 0 2 4 0 0 1 0 1 8 1 0 0 2 0 0 0 0 2 0 0 0 0 2 0 0 0 0 2 0 0 0 0	E RE Di 1 0 5 1 2 0 0 0 0 1 0 3 0 2 0 2 1 0 3 0 2 1	g BS B/ 2 0 2 1 3 3 0 1 0 1 2 0 4 0 1 1 7 0 0 0 0 0 8 0	A BE L 0 2 0 5 1 L 0 4 0 5 0 0 0 0 0 L 0	1 0.5 0 14.0 0 19.5 0 6.5 0 6.0 0 8.5 0 0.0 0 0.0 0 1.5	# BYU 1 Price Jarman 4 Leo Durkin 10 Jake Langlois 13 Ben Patch 15 Brenden Sander 17 Joseph Grosh 8 Erik Sikes 9 Andrew Lincoln 16 Tim Dobbert 19 Miki Jauhiainen	83-120 69% S 5 5 5 5 4 2 4 3	4 3 17 14 15 5 0 0 0	E T/ 1 2 3 5 34 11 39 6 20 2 12 0 0 0 0 0 0	. Pct .429 .143 .353 .077 .346 .250 .000 .000 .000	0 47 2 0 0 1 1 0 0 0 2	SA S 0 1 2 1 1 0 0 0 0 0 0 0	SE RE 0 0 0 1 3 4 9 0 8 0 3 0 0 1 1 0 0 1 0	0 5 7 4 1 3 7 1 0	BS E 0 0 0 1 0 0 0 0 0 0 0 0 0 0 0 0 0 0 0	3 0 0 0 0 0 0 3 0 3 0 0 3 0 0 0 0 0 0 0	0 0 0 0 0 0 0 0 0	5.0 6.0 20.5 17.5 18.5 8.0 0.0 0.0 0.5 1.5
# CSUN S 3 Sam Porter 2 9 Dimitar Kalchev 4 12 Arvis Greene 4 1 1 Jakub Ciesla 2 15 Eric Chance 4 1 CJ Suarez 4 7 Mitch Theisen 4 10 Schylar Lillethorup 3 13 Parker Maki 3 Team	K E TA Pc 0 0 0 0.00 0 0 0.00 0 0 0.00 0 0 0.00 0 0 0.00 0 0 0.00 0 0 0.00 1 1 4 0.00 1 8 0.00	x Ast SA S 0 17 0 0 0 3 4 0 2 4 0 0 1 0 1 8 1 0 0 2 0 0 0 0 2 0 0 0 0 2 0 0 0 0 2 0 0 0 0	E RE Di 1 0 5 1 2 0 0 0 0 1 0 3 0 2 0 2 1 0 3 0 2 1	g BS B/ 2 0 2 1 2 3 0 1 2 0 1 2 0 1 5 7 0 0 0 0 0 0 8 0 2 5 3 20	A BE 1 0 2 0 5 1 1 0 4 0 5 0 0 0 0 0 1 0 1 0	1 0.5 0 14.0 0 19.5 0 6.5 0 6.0 0 8.5 0 0.0 0 0.0 0 1.5 0 5.5	# BYU 1 Price Jarman 4 Leo Durkin 10 Jake Langlois 13 Ben Patch 15 Brenden Sander 17 Joseph Grosh 8 Erik Sikes 9 Andrew Lincoln 16 Tim Dobbert 19 Miki Jauhlainen 2 Mitchel Worthington	83-120 69% 5 5 5 5 5 5 5 5 5 5 5 5 5 5 5 5 5 5 5	4 3 17 14 15 5 0 0 0	E T/ 1 2 5 5 34 11 39 6 20 2 12 0 0 0 0 0 0 0 0 0 0	. Pct .429 .143 .353 .077 .346 .250 .000 .000 .000	0 47 2 0 0 1 1 0 0 0 2	SA S 0 1 2 1 1 0 0 0 0 0 0 0	6E RE 0 0 0 0 1 3 4 9 0 8 0 3 0 0 1 1 0 0 0 1 0 0 3 25 9	0 5 7 4 1 3 7 1 0 1 3 3	BS E 0 0 0 0 0 0 0 0 0 0 0 0 1 1 1 1 1 1 1	3 0 0 0 0 0 0 0 0 0 0 0 0 0 0 0 0 0 0 0	0 0 0 0 0 0 0 0 0	5.0 6.0 20.5 17.5 18.5 8.0 0.0 0.5 1.5 0.0
# CSUN S 3 Sam Porter 2 9 Dimitar Kalchev 4 12 Arvis Greene 4 1 14 Jakub Ciesla 2 15 Eric Chance 4 18 Josiah Byers 4 1 CJ Suarez 4 10 Schylar Lillethorup 3 13 Parker Maki 3 Team Totals 4 4 4 Team Attack By Set Set K E TA Pct Sideout Pct	K E TA Pc 0 0 0 00 9 4 20 .25(5 5 41 .24(5 5 3 13 .15(3 2 14 .07(5 5 2 11 .27(0 0 0 0 0 00(1 1 4 .00(3 1 8 .25(1 18 111 .20(t Ast SA S 0 17 0 17 0 0 3 4 0 2 4 0 0 0 1 0 1 6 1 0 0 0 2 0 0 0 0 18 0 0 0 2 7 38 8 1	E RE Di 1 0 1 5 1 2 0 0 0 1 1 0 0 3 0 0 2 1 1 0 0 3 0 0 2 1 1 0 0 3 0 0 2 2 1 1 0 0 3 0 0 0 0 0 0 0 0 0 0 0 0 0 0 0	g BS BJ 2 0 : 2 1 2 3 0 1 3 0 1 2 0 4 0 1 1 2 0 4 0 0 0 0 0 0 8 0 : 1 0 : 5 3 20	A BE 1 0 2 0 5 1 1 0 4 0 5 0 0 0 0 0 1 0 1 0	1 0.5 0 14.0 0 19.5 0 6.5 0 6.0 0 8.5 0 0.0 0 0.0 0 1.5 0 5.5	# BYU 1 Price Jarman 4 Leo Durkin 10 Jake Langlois 13 Ben Patch 15 Brenden Sander 17 Joseph Grosh 8 Erik Sikes 9 Andrew Lincoln 16 Tim Dobbert 19 Miki Jauhiainen 20 Mitchel Worthington Totals Team Attack By Set Set K E TA Pct	83-120 699 S 5 5 5 5 5 4 2 4 3 2 5 Sideout Pc	4 3 17 14 15 5 0 0 0 0	E T/ 1 : 2 : 5 34 11 39 6 20 2 12 0 (0 0 (0 0 (0 27 12)	. Pct .429 .143 .353 .077 .346 .250 .000 .000 .000 .000 .000 .000 .248	0 47 2 0 0 1 1 0 0 0 2	SA S 0 1 2 1 1 0 0 0 0 0 5 5	SE RE 0 0 0 0 1 3 4 9 0 8 0 3 0 1 1 0 0 0 1 0 0 3	0 5 7 4 1 3 7 1 0 1 3 3 3 2	BS E 0 0 0 0 0 0 0 0 0 0 0 0 1 1 1 1 1 1 1	3 0 0 0 0 0 0 0 0 0 0 0 0 0 0 0 0 0 0 0	0 0 0 0 0 0 0 0 0	5.0 6.0 20.5 17.5 18.5 8.0 0.0 0.5 1.5 0.0
# CSUN	K E TA Pc 0 0 0 0.00 9 4 20 .256 5 5 41 .246 3 2 14 .077 5 2 11 .277 0 0 0 0 0.00 1 1 4 0.00 3 1 8 .250 1 18 111 .207 Site: Northridge	t Ast SA S 17 0 0 17 0 0 0 3 1 0 2 1 0 0 1 3 1 0 2 0 0 0 1 18 0 0 0 1 18 0 0 0 1 18 0 0 0 1 18 0 0 0 1 18 0 0 0 1 18 0 0 0 1 18 0 0 0 0 18 0 0 0 0 18 0 0 0 0 18 0 0 0 0 18 0 0 0 0 18 0 0 0 0 18 0 0 0 0 18 0 0 0 0 18 0 0 0 0 18 0 0 0 0 18 0 0 0 0 18 0 0 0 0 18 0 0 0 0 18 0 0 0 0 18 0 0 0 0 18 0 0 0 0 18 0 0 0 0 18 0 0 0 0 0 18 0 0 0 0 0 0 0 18 0 0 0 0 0 0 0 18 0	E RE DI 1 0 0 0 0 0 0 0 0 0 0 0 0 0 0 0 0 0 0 0	g BS B/2 0 2 1 2 3 3 0 1 2 2 0 1 2 2 0 1 2 2 0 1 2 2 0 1 2 2 0 1 2 2 0 2 0	A BE 1 0 2 0 5 1 1 0 4 0 5 0 0 0 0 0 1 0 1 0 1 0 1 0 1 0 1 0 1 0 1	1 0.5 0 14.0 0 19.5 0 6.5 0 6.0 0 8.5 0 0.0 0 0.0 0 1.5 0 5.5	# BYU 1 Price Jarman 4 Leo Durkin 10 Jake Langlois 13 Ben Patch 15 Brenden Sander 17 Joseph Grosh 8 Erik Sikes 9 Andrew Lincoln 16 Tim Dubbert 19 Miki Jauhiainen 22 Mitchel Worthingtor Totals Team Attack By Set Set K E TA Pct 1 1 1 7 28 .143	83-120 699 s 5 5 5 5 5 4 2 4 3 1 2 5 Sideout Pc 20-25 80%	K 4 3 17 14 15 5 0 0 0 0 0 58	E T/ 1 : 2 : 5 34 11 39 6 26 2 12 0 (. Pct	0 47 2 0 0 1 1 0 0 0 2 53	SA S 0 1 2 1 1 0 0 0 0 0 5 ith Fi	5E RE 0 0 0 0 0 1 3 4 9 0 8 0 3 0 0 1 1 0 0 0 1 0 0 3 25 9 TOTA	0 5 7 4 1 3 7 1 0 1 3 32 SL TEA	BS E 0 0 0 1 0 0 0 0 0 0 1 0 0 0 0 0 0 0 0	3 0 0 0 0 0 0 0 0 0 0 0 0 0 0 0 0 0 0 0	000000000000000000000000000000000000000	5.0 6.0 20.5 17.5 18.5 8.0 0.0 0.5 1.5 0.0
# CSUN S 3 Sam Porter 2 9 Dimitar Kalchev 4 12 Arvis Greene 4 1 14 Jakub Ciesla 2 15 Eric Chance 4 18 Josiah Byers 4 1 CJ Suarez 4 10 Schylar Lillethorup 3 13 Parker Maki 3 Team Totals 4 4 4 Team Attack By Set Set K E TA Pct Sideout Pct 1 10 5 25 .200 13-25 51% 2 9 4 29 .172 13-25 51%	K E TA Pc 0 0 0 0.00 9 4 20 .25(5 5 41 .244 3 13 .154 3 2 14 .07: 5 2 11 .27 5 2 11 .20: 0 0 0 0 .00 0 0 0 0.00 0 1 1 4 .00 1 1 8 .25(1 18 111 .20:	t Ast SA S 17 0 17 0 0 3 10 0 3 10 0 2 10 0 1 11 0 12 0 0 18 1 0 10 0 0 18 0 10 0 0 18 0 10 0 0 18 0 10 0 0 18 0 10 0 0 18 0 10 0 0 10 18 0 10 0 0 11 0 0 11 0 0 11 0 0 11 0 0 11 0 0 11 0 0 11 0 0 0 0	E RE DI 1 0 5 1 2 0 0 0 0 0 0 0 0 0 0 0 0 0 0 0 0 0 0	g BS B/2 0 2 1 2 3 3 0 1 2 2 0 1 2 2 0 1 2 2 0 1 2 2 0 1 2 2 0 1 2 2 0 2 0	A BE 1 0 2 0 5 1 1 0 4 0 5 0 0 0 0 0 1 0 1 0 1 0 1 0 1 0 1 0 1 0 1	1 0.5 0 14.0 0 19.5 0 6.5 0 6.0 0 8.5 0 0.0 0 0.0 0 1.5 0 5.5	# BYU 1 Price Jarman 4 Leo Durkin 10 Jake Langlois 13 Ben Patch 15 Brenden Sander 17 Joseph Grosh 8 Erik Sikes 9 Andrew Lincoln 16 Tim Dobbert 19 Miki Jauhiainen 22 Mitchel Worthingtor Totals Team Attack By Set Set K E TA Pct 1 1 1 7 28 .143 2 11 9 24 .083	83-120 699 s 5 5 5 5 5 5 4 2 4 3 3 2 5 Sideout Pc 20-25 80% 14-27 51%	K 4 3 17 14 15 5 0 0 0 0 0 58	E T/ 1 : 2 : 3 : 4 : 5 : 3 : 4 : 1 : 1 : 1 : 1 : 1 : 1 : 1 : 1 : 1	. Pct	0 47 2 0 0 1 1 0 0 0 2 53	SA S 0 1 2 1 1 0 0 0 0 5 ith Fi	6E RE 0 0 0 0 1 3 4 9 0 8 0 3 0 0 1 1 0 0 0 0 3 25 9 TOTA	0 5 7 4 1 3 7 1 0 1 3 32 SL TEA	BS E 0 0 0 0 0 0 0 0 0 0 0 1 3 	BA BE 2 0 4 0 3 0 3 0 5 0 6 0 0 0 0 0 1 0 3 0 27 0	000000000000000000000000000000000000000	5.0 6.0 20.5 17.5 18.5 8.0 0.0 0.5 1.5 0.0
# CSUN S 3 Sam Porter 2 9 Dimitar Kalchev 4 12 Arvis Greene 4 1 14 Jakub Ciesla 2 15 Eric Chance 4 18 Josiah Byers 4 1 CI Suarez 4 7 Mitch Theisen 4 10 Schylar Lillethorup 3 13 Parker Maki 3 Team Totals 4 4 Team Attack By Set Set K E TA Pct Sideout Pct 1 10 5 25 .200 13-25 51% 2 9 4 29 .172 13-25 51% 3 14 3 29 .379 17-22 77%	K E TA Pc 0 0 0 0.00 9 4 20 .256 5 5 41 .246 3 2 14 .077 5 2 11 .277 0 0 0 0 0.00 1 1 4 0.00 3 1 8 .250 1 18 111 .207 Site: Northridge	t Ast SA S 17 0 17 0 0 3 10 0 3 10 0 2 10 0 1 11 0 12 0 0 18 1 0 10 0 0 18 0 10 0 0 18 0 10 0 0 18 0 10 0 0 18 0 10 0 0 18 0 10 0 0 10 18 0 10 0 0 11 0 0 11 0 0 11 0 0 11 0 0 11 0 0 11 0 0 11 0 0 0 0	E RE DI 1 0 5 1 2 0 0 0 0 0 0 0 0 0 0 0 0 0 0 0 0 0 0	g BS B/2 0 2 1 2 3 3 0 1 2 2 0 1 2 2 0 1 2 2 0 1 2 2 0 1 2 2 0 1 2 2 0 2 0	A BE 1 0 2 0 5 1 1 0 4 0 5 0 0 0 0 0 1 0 1 0 1 0 1 0 1 0 1 0 1 0 1	1 0.5 0 14.0 0 19.5 0 6.5 0 6.0 0 8.5 0 0.0 0 0.0 0 1.5 0 5.5	# BYU 1	83-120 699 s 5 5 5 5 5 5 4 4 2 4 3 2 5 Sideout Pc 20-25 80% 14-27 51%	K 4 3 17 14 15 5 0 0 0 0 0 58	E T/ 1 : 2 : 3 : 4 : 5 : 3 : 4 : 1 : 1 : 1 : 1 : 1 : 1 : 1 : 1 : 1	. Pct	0 47 2 0 0 1 1 0 0 0 2 53	SA S 0 1 2 1 1 0 0 0 0 5 ith Fi	6E RE 0 0 0 0 1 3 4 9 0 8 0 3 0 0 1 1 0 0 0 0 3 25 9 TOTA	0 5 7 4 1 3 7 1 0 1 3 32 SL TEA	BS E 0 0 0 0 0 0 0 0 0 0 0 1 3 	BA BE 2 0 4 0 3 0 3 0 5 0 6 0 0 0 0 0 1 0 3 0 27 0	000000000000000000000000000000000000000	5.0 6.0 20.5 17.5 18.5 8.0 0.0 0.5 1.5 0.0
# CSUN S 3 Sam Porter 2 9 Dimitar Kalchev 4 12 Arvis Greene 4 1 14 Jakub Ciesla 2 15 Eric Chance 4 18 Josiah Byers 4 1 CJ Suarez 4 7 Mitch Theisen 4 10 Schylar Lillethorup 3 13 Parker Maki 3 15 Parker Maki 3 16 Team 7 Totals 4 4 Team Attack By Set Set K E TA Pct Sideout Pct 1 10 5 25 .200 13-25 51% 2 9 4 29 .172 13-25 51% 3 14 3 29 .379 17-22 77% 4 8 6 28 .071 14-26 53%	K E TA Pc 0 0 0 0.00 9 4 20 .25(5 5 41 .244 3 13 .154 3 2 14 .07: 5 2 11 .27 5 2 11 .20: 0 0 0 0 .00 0 0 0 0.00 0 1 1 4 .00 1 1 8 .25(1 18 111 .20:	t Ast SA S 17 0 17 0 0 0 3 0 0 3 0 0 2 0 0 1 1 0 1 0 1 2 0 0 0 0 0 18 0 0 1 8 0 0 2 7 38 8 1	E RE DI 1 0 1 0 2 0 0 0 0 0 1 0 0 0 2 1 0 0 0 2 1 1 1 1 8 5 2 TOTAL T: atadome: : 489 T	g BS B/2 0 2 1 2 3 3 0 1 2 1 2 2 0 4 0 1 1 2 2 0 4 0 1 1 2 2 0 4 0 1 1 2 2 0 1 2 2 0 1 2 2 0 1 2 2 2 0 1 2 2 2 2	A BE 1 0 2 0 5 1 1 0 4 0 5 0 0 0 0 0 1 0 1 0 1 0 1 0 1 0 1 0 1 0 1	1 0.5 0 14.0 0 19.5 0 6.5 0 6.0 0 8.5 0 0.0 0 0.0 0 1.5 0 5.5	# BYU 1 Price Jarman 4 Leo Durkin 10 Jake Langlois 13 Ben Patch 15 Brenden Sander 17 Joseph Grosh 8 Erik Sikes 9 Andrew Lincoln 16 Tim Dobbert 19 Miki Jauhiainen 22 Mitchel Worthington Totals Team Attack By Set Set K E TA	83-120 699 S 5 5 5 5 5 5 4 2 4 3 2 1 20-25 80% 14-27 51% 23-33 699	K 4 3 17 14 15 5 0 0 0 0 58	E T/ 1 : 2 : 3 : 4 : 5 : 3 : 4 : 1 : 1 : 1 : 1 : 1 : 1 : 1 : 1 : 1	. Pct	0 47 2 0 0 1 1 0 0 2 53	0 1 2 1 1 1 0 0 0 0 0 0 0 5 :: ith Fi Attendar, , Les	6E RE 0 0 0 0 1 3 4 9 0 8 8 0 3 0 0 1 1 0 0 0 0 3 25 9 TOTA eldhoud: 3025 Calles	0 5 7 4 1 3 7 1 0 1 3 32 32 SL TEA	0 0 0 0 0 0 0 0 0 0 0 0 0 0 0 0 0 0 0	3 0 4 0 0 0 0 0 0 0 0 0 0 0 0 0 0 0 0 0	000000000000000000000000000000000000000	5.0 6.0 20.5 17.5 18.5 8.0 0.0 0.5 1.5 0.0
# CSUN S 3 Sam Porter 2 9 Dimitar Kalchev 4 12 Arvis Greene 4 1 14 Jakub Ciesla 2 15 Eric Chance 4 18 Josiah Byers 4 1 CI Suarez 4 7 Mitch Theisen 4 10 Schylar Lillethorup 3 13 Parker Maki 3 Team Totals 4 4 Team Attack By Set Set K E TA Pct Sideout Pct 1 10 5 25 .200 13-25 51% 2 9 4 29 .172 13-25 51% 3 14 3 29 .379 17-22 77%	K E TA Pc 0 0 0.00 9 4 20 .25(5 5 41 .24) 3 3 2 14 .07; 5 5 2 11 .27; 0 0 0 0 0.00 1 1 4 .00(1 1 4 .00(1 1 8 .25(1 18 111 .20;	t Ast SA S 17 0 17 0 0 0 3 0 0 3 0 0 2 0 0 1 1 0 1 0 1 2 0 0 0 0 0 18 0 0 1 8 0 0 2 7 38 8 1	E RE DI 1 0 0 1 1 2 1 2 1 1 2 2 0 0 0 0 0 0 1 1 0 0 0 0	g BS B/2 0 2 1 2 2 1 2 3 3 0 1 2 2 0 4 0 1 2 2 0 4 0 1 2 2 0 4 0 1 2 2 0 0 4 0 1 2 2 0 1 2 2 0 1 2 2 0 1 2 2 0 1 2 2 0 1 2 2 2 2	A BE 1 0 2 0 5 1 1 0 4 0 5 0 0 0 0 0 1 0 1 0 1 0 1 0 1 0 1 0 1 0 1	1 0.5 0 14.0 0 19.5 0 6.5 0 6.0 0 8.5 0 0.0 0 0.0 0 1.5 0 5.5	# BYU 1 Price Jarman 4 Leo Durkin 10 Jake Langlois 13 Ben Patch 15 Brenden Sander 17 Joseph Grosh 8 Erik Sikes 9 Andrew Lincoln 16 Tim Dobbert 19 Miki Jauhiainen 22 Mitchel Worthington Totals Team Attack By Set Set K E TA	83-120 699 s 5 5 5 5 5 5 4 2 4 3 2 5 Sideout Pc 20-25 80% 14-27 51% 23-33 69% 16-21 76%	K 4 3 17 14 15 5 0 0 0 0 58	E T/ 1 : 2 : 3 : 5 : 3 : 6 : 2 : 1 : 2 : 1 : 2 : 1 : 2 : 2 : 1 : 2 : 2	. 429 . 449 . 143 . 353 . 077 . 346 . 250 . 000 . 000 . 000 . 000 . 248 . 248 . 250 . 250	0 47 2 0 0 1 1 0 0 2 53	0 1 2 1 1 1 0 0 0 0 0 0 0 5 :: ith Fi Attendar, , Les	6E RE 0 0 0 0 1 3 4 9 0 8 8 0 3 0 0 1 1 0 0 0 0 3 25 9 TOTA eldhoud: 3025 Calles	0 5 7 4 1 3 7 1 0 0 1 3 32 SL TEA	BS E 0 0 0 0 0 1 1 0 0 0 0 0 0 0 0 1 1 1 1	BA BE 2 0 4 0 3 0 3 0 5 0 6 0 0 0 0 1 0 3 0 27 0 OCKS	000000000000000000000000000000000000000	5.0 6.0 20.5 17.5 18.5 8.0 0.0 0.5 1.5 0.0
# CSUN S 3 Sam Porter 2 9 Dimitar Kalchev 4 12 Arvis Greene 4 1 14 Jakub Ciesla 2 15 Eric Chance 4 18 Josiah Byers 4 1 CJ Suarez 4 7 Mitch Theisen 4 10 Schylar Lillethorup 3 13 Parker Maki 3 15 Parker Maki 3 16 Team 7 Totals 4 4 Team Attack By Set Set K E TA Pct Sideout Pct 1 10 5 25 .200 13-25 51% 2 9 4 29 .172 13-25 51% 3 14 3 29 .379 17-22 77% 4 8 6 28 .071 14-26 53%	K E TA Pc 0 0 0 0.00 9 4 20 .25(5 5 41 .244 3 13 .154 3 2 14 .07: 5 2 11 .27 5 2 11 .20: 0 0 0 0 .00 0 0 0 0.00 0 1 1 4 .00 1 1 8 .25(1 18 111 .20:	t Ast SA S 1 17 0 0 0 3 0 0 3 0 0 2 0 0 0 1 1 0 0 1 2 0 0 0 0 1 8 0 0 2 7 38 8 1	E RE DI 1 0 0 1 1 2 0 0 0 0 0 1 1 0 0 0 3 0 0 2 1 1 0 0 3 0 0 2 1 1 1 0 0 3 0 0 0 2 1 1 1 0 0 3 0 0 0 0 4 0 0 0 0 5 0 0 0 0 6 0 0 0 0 0 7 0 0 0 0 0 7 0 0 0 0 0 0 7 0 0 0 0	g BS B/2 0 2 1 2 3 3 0 1 2 1 2 2 0 4 0 1 1 2 2 0 4 0 1 1 2 2 0 4 0 1 1 2 2 0 1 2 2 0 1 2 2 0 1 2 2 2 0 1 2 2 2 2	A BE 1 0 2 0 5 1 1 0 4 0 5 0 0 0 0 0 1 0 1 0 1 0 1 0 1 0 1 0 1 0 1	1 0.5 0 14.0 0 19.5 0 6.5 0 6.0 0 8.5 0 0.0 0 0.0 0 1.5 0 5.5	# BYU 1 Price Jarman 4 Leo Durkin 10 Jake Langlois 13 Ben Patch 15 Brenden Sander 17 Joseph Grosh 8 Erik Sikes 9 Andrew Lincoln 16 Tim Dobbert 19 Miki Jauhiainen 22 Mitchel Worthington Totals Team Attack By Set Set K E TA	83-120 699 S 5 5 5 5 5 5 4 2 4 3 2 1 20-25 80% 14-27 51% 23-33 699	K 4 3 17 14 15 5 0 0 0 0 58	E T/ 1 : 2 : 3 : 4 : 5 : 3 : 4 : 1 : 1 : 1 : 1 : 1 : 1 : 1 : 1 : 1	. 429 . 449 . 143 . 353 . 077 . 346 . 250 . 000 . 000 . 000 . 000 . 248 . 248 . 248 . 248 . 248 . 248 . 248 . 248	0 47 2 0 0 1 1 0 0 0 2 53	0 1 2 1 1 0 0 0 0 0 0 0 5 :: ith Fit Attender, Less 2 3 20 20 5 20 0	RE RE RE	0 5 7 4 1 3 7 1 0 1 3 32 32 SL TEA	0 0 0 0 0 0 0 0 0 0 0 0 0 0 0 0 0 0 0	2 0 4 0 3 0 3 0 5 0 0 0 0 0 0 0 0 0 0 0 0 0 0 0 0 0 0	000000000000000000000000000000000000000	5.0 6.0 20.5 17.5 18.5 8.0 0.0 0.5 1.5 0.0

BYU VOLLEYBALL 2017 STATS

Volleyball Box Score The Automated ScoreBook #7 UC Irvine vs #3 BYU (Jan 28, 2017 at Provo, Utah)

Volleyball Box Score The Automated ScoreBook #2 UCLA vs #4 BYU (Feb 03, 2017 at Provo, Utah)

		-	Attack				Ser	ve			E	Block		- 1		
#	UC Irvine	s	K	E	TA	Pct	Ast	SA	SE	RE	Dig	BS	BA	BE	ВН	Pts
3	Tamir Hershko	3	7	3	18	.222	0	0	4	1	5	0	2	1	0	8.0
5	Michael Saeta	3	4	0	6	.667	26	1	4	0	2	0	1	0	0	5.5
13	Scott Stadick	3	2	1	4	.250	1	0	2	0	0	1	1	0	0	3.5
15	Matthew Younggren	3	4	2	7	.286	0	0	1	0	1	0	4	0	0	6.0
16	Karl Apfelbach	1	0	0	1	.000	0	0	1	2	1	0	0	0	0	0.0
20	Thomas Hodges	3	8	5	21	.143	0	0	3	0	1	0	0	0	0	8.0
1	Andrew Benz	1	1	0	1	1.000	0	0	0	0	0	0	0	0	0	1.0
2	Dante Chakravorti	2	0	0	0	.000	2	0	0	0	0	0	0	0	0	0.0
7	Aaron Koubi	3	5	6	13	077	0	0	2	1	0	0	2	0	0	6.0
10	Reid Dominguez	1	1	1	3	.000	0	0	0	0	0	0	0	0	0	1.0
11	David Parker	2	0	0	0	.000	0	0	0	0	0	0	0	0	0	0.0
12	Dillon Hoffman	3	0	0	0	.000	2	0	0	1	9	0	0	0	0	0.0
	Totals	3	32	18	74	.189	31	1	17	5	19	1	10	1	0	39.0

#	UC Ir	vine			S	K	E	TA	Pct	Ast	SA	SE	RE	Dig	BS	BA	BE	ВН	Pts
3	Tamir I	Hershk	0		3	7	3	18	.222	0	0	4	1	5	0	2	1	0	8.0
5	Michae				3	4	0	6	.667	26	1	4	0	2	0	1	0	0	5.5
13	Scott S	tadick			3	2	1	4	.250	1	0	2	0	0	1	1	0	0	3.5
15	Matthe				3	4	2	7	.286	0	0	1	0	1	0	4	0	0	6.0
16	Karl Ap	felbach	า		1	0	0	1	.000	0	0	1	2	1	0	0	0	0	0.0
20	Thoma	s Hodg	es		3	8	5	21	.143	0	0	3	0	1	0	0	0	0	8.0
1	Andrev	v Benz			1	1	0	1	1.000	0	0	0	0	0	0	0	0	0	1.0
2	Dante	Chakra	vorti		2	0	0	0	.000	2	0	0	0	0	0	0	0	0	0.0
7	Aaron l	Koubi			3	5	6	13	077	0	0	2	1	0	0	2	0	0	6.0
10	Reid D	omingu	ıez		1	1	1	3	.000	0	0	0	0	0	0	0	0	0	1.0
11	David I	Parker			2	0	0	0	.000	0	0	0	0	0	0	0	0	0	0.0
12	Dillon I	Hoffma	n		3	0	0	0	.000	2	0	0	1	9	0	0	0	0	0.0
	Totals				3	32	18	74	.189	31	1	17	5	19	1	10	1	0	39.0
Team Attack By Set												Т	ОТА	L TEA	АМ В	SLOC	KS:	6.0	
S	et K	E TA	Pct	Sideout	Po	<u>:t</u>													
	19	4 16	.312	15-24	629	6	SET	SCO	RES		1	2				Rec			
	2 8	7 23	.043	15-25	60%	6	UC I	rvine	(0)		21	18				1-2 1			
	3 15	7 35	.229	19-27	70%	6	BYU	(3)			25	25	28	7-	-2, 2	2-1 [4PSI	F	
				40.70	640														

		TC	DTAL	TEAM BLOCKS: 6.0
SET SCORES UC Irvine (0) BYU (3)	21	18 25		Team Records: 7-3, 4-2 MPSF 7-2, 2-1 MPSF

				Att	tack			Sei	ve			E	Block	۱ ۱		
#	BYU	s	K	Е	TA	Pct	Ast	SA	SE	RE	Dig	BS	BA	BE	ВН	Pts
1	Price Jarman	3	5	0	8	.625	0	2	3	0	1	0	2	0	0	8.0
4	Leo Durkin	3	0	1	2	500	32	0	2	0	5	0	2	0	0	1.0
10	Jake Langlois	3	12	2	20	.500	0	3	4	0	2	0	4	0	1	17.0
13	Ben Patch	3	12	3	22	.409	0	0	2	0	4	0	1	0	0	12.5
15	Brenden Sander	3	6	5	13	.077	1	0	2	0	1	0	2	0	0	7.0
17	Joseph Grosh	3	1	3	5	400	0	0	3	0	0	0	3	0	0	2.5
5	Kiril Meretev	1	0	0	0	.000	0	0	0	0	0	0	0	0	0	0.0
16	Tim Dobbert	3	1	0	1	1.000	0	0	0	0	0	0	0	0	0	1.0
19	Miki Jauhiainen	2	1	0	1	1.000	0	0	1	0	0	0	3	0	0	2.5
22	Mitchel Worthington	3	0	0	0	.000	1	0	0	1	2	0	0	0	0	0.0
	Totals	3	38	14	72	.333	34	5	17	1	15	0	17	0	1	51.5

	Tear	m Atl	tack B	y Set		
	Set	K	E TA	Pct	Sideout	Pct
Ī	1	12	6 24	.250	16-22	72%
	2	12	3 19	.474	15-18	83%
	3	14	5 29	.310	20-27	74%
					51-67	76%

Site: Provo, Utah (Smith Fieldhouse)
Date: Jan 28, 2017 Attend: 2636 Time: 1h 31m
Referees: Maile Jewkes, Mike Farrish, Alvssa Kekauoha

TOTAL TEAM BLOCKS: 8.5

1 2 3 Total 3 2 20 25 1 1 6 8 Lead change

		- 1		At	tack	- 1		Sei	rve			E	Block			
#	UCLA	s	K	E	TA	Pct	Ast	SA	SE	RE	Dig	BS	BA	BE	ВН	Pts
4	Oliver Martin	5	12	3	21	.429	1	0	2	0	2	0	4	0	0	14.0
9	JT Hatch	5	12	2	25	.400	2	0	2	0	10	0	2	1	0	13.0
12	Dylan Missry	5	13	1	25	.480	0	0	6	0	10	0	3	0	0	14.5
13	Micah Ma'a	5	5	6	23	043	32	6	4	0	8	2	3	0	0	14.5
16	Daenan Gyimah	5	12	4	24	.333	0	0	3	0	1	0	6	0	0	15.0
22	Hagen Smith	5	12	4	23	.348	26	0	0	1	9	0	3	1	0	13.5
1	Jackson Bantle	5	0	0	0	.000	2	0	0	3	8	0	0	0	0	0.0
2	Davis Gillett	4	0	0	0	.000	0	0	0	0	0	0	0	0	0	0.0
3	Michael Fisher	3	0	0	0	.000	0	0	1	0	1	0	0	0	0	0.0
17	Christian Hessenauer	1	0	0	0	.000	0	0	0	0	0	0	0	0	0	0.0
	Totals	5	66	20	141	.326	63	6	18	4	49	2	21	2	0	84.5

Tear	n Ati	tack B	y Set					TC	DTAL	TE/	АМ В	LOCKS: 12.5
Set	K	E TA	Pct	Sideout	Pct							
1	13	7 31	.194	17-27	62%	SET SCORES	1	2	3	4	5	Team Records:
2	17	2 41	.366	17-25	68%	UCLA (2)						9-2, 6-1 MPSF
3	15	0 19	.789	13-13	100%	BYU (3)	28	25	13	22	18	8-2, 3-1 MPSF
4	11	6 28	.179	18-23	78%							
5	10	5 22	.227	12-17	70%							
				77-105	73%							

			Attack				Sei	rve			E	Block	k			
#	BYU	s	K	E	TA	Pct	Ast	SA	SE	RE	Dig	BS	BA	BE	ВН	Pts
1	Price Jarman	5	4	0	12	.333	1	0	2	0	3	1	3	2	0	6.5
4	Leo Durkin	5	1	2	5	200	48	1	1	0	7	1	0	0	0	3.0
10	Jake Langlois	5	13	7	35	.171	1	1	4	0	6	0	1	0	0	14.5
13	Ben Patch	5	28	9	45	.422	0	0	3	1	11	0	3	0	0	29.5
15	Brenden Sander	5	12	6	35	.171	1	2	1	1	4	0	1	0	0	14.5
17	Joseph Grosh	4	2	1	5	.200	0	0	4	0	1	0	1	0	0	2.5
3	Wil Stanley	2	0	0	0	.000	4	0	1	0	0	0	0	0	0	0.0
5	Kiril Meretev	3	2	0	3	.667	0	0	0	1	3	0	0	0	0	2.0
8	Erik Sikes	5	0	0	0	.000	2	0	0	3	11	0	0	0	0	0.0
16	Tim Dobbert	3	0	0	0	.000	0	0	0	0	0	0	0	0	0	0.0
19	Miki Jauhiainen	4	1	0	2	.500	0	0	2	0	1	0	1	0	0	1.5
	Totals	5	63	25	142	.268	57	4	18	6	47	2	10	2	0	74.0

Tear	m Att	ack B	y Set		
Set	K	E TA	Pct	Sideout	Pct
1	13	7 32	.188	18-27	66%
2	18	3 38	.395	17-23	73%
3	9	4 22	.227	13-25	51%
4	12	8 30	.133	17-24	70%
5	11	3 20	.400	13-17	76%
				78-116	67%

Site: Provo, Utah (Smith Fieldhouse) Date: Feb 03, 2017 Attend: 4047 Time: 2h 32m Referees: Daphne Nelson, Mike Farrish, Holly Taylor

TOTAL TEAM BLOCKS: 7.0

11 10 3 3 Tie scores Lead change

Volleyball Box Score The Automated ScoreBook #2 UCLA vs #4 BYU (Feb 04, 2017 at Provo, Utah)

			Attack			Sei	rve			E	Block	k				
#	UCLA	s	K	E	TA	Pct	Ast	SA	SE	RE	Dig	BS	ВА	BE	ВН	Pts
4	Oliver Martin	1	0	0	2	.000	0	0	0	0	0	0	0	1	0	0.0
9	JT Hatch	3	8	3	18	.278	0	0	1	0	4	0	0	0	0	8.0
12	Dylan Missry	1	1	3	6	333	0	0	1	1	1	0	0	0	0	1.0
13	Micah Ma'a	3	2	5	11	273	19	2	3	0	5	0	0	0	0	4.0
16	Daenan Gyimah	3	5	3	12	.167	0	0	5	0	2	0	0	0	0	5.0
22	Hagen Smith	3	10	3	16	.438	15	0	1	0	3	0	1	0	0	10.5
1	Jackson Bantle	3	0	0	0	.000	2	0	0	1	5	0	0	0	0	0.0
2	Davis Gillett	2	0	0	0	.000	0	0	0	0	0	0	0	0	0	0.0
3	Michael Fisher	3	7	2	13	.385	1	0	3	1	3	0	0	1	0	7.0
17	Christian Hessenauer	2	0	0	0	.000	0	0	0	0	0	0	0	1	0	0.0
19	Eric Sprague	3	5	2	8	.375	0	0	1	0	1	0	1	0	0	5.5
	Totals	3	38	21	86	.198	37	2	15	3	24	0	2	3	0	41.0

Tear	n At	tack B	y Set					Т	OTAL	TEAM BLOCKS: 1.0
Set	K	E TA	Pct	Sideout	Pct					
1	5	9 25	160	12-25	47%	SET SCORES	1	2	3	Team Records:
2	16	5 30	.367	16-24	66%	UCLA (0)	13	23	29	9-3, 6-2 MPSF
3	17	7 31	.323	23-31	74%	BYU (3)	25	25	31	9-2, 4-1 MPSF
				51-80	63%					

		- 1	Attack				Sei	rve			E	Block	۱ ا	- 1		
#	BYU	s	K	E	TA	Pct	Ast	SA	SE	RE	Dig	BS	ВА	BE	вн	Pts
1	Price Jarman	3	8	0	10	.800	0	0	0	0	2	0	3	0	0	9.5
4	Leo Durkin	3	0	0	2	.000	28	0	2	0	0	0	2	0	0	1.0
10	Jake Langlois	3	11	1	18	.556	1	2	2	1	5	0	2	0	0	14.0
13	Ben Patch	3	13	2	24	.458	0	0	5	0	4	0	0	1	0	13.0
15	Brenden Sander	3	2	3	15	067	0	1	3	1	2	0	2	1	0	4.0
17	Joseph Grosh	3	5	1	7	.571	0	0	3	0	2	1	2	0	0	7.0
3	Wil Stanley	1	0	0	0	.000	10	0	1	0	0	0	0	0	0	0.0
5	Kiril Meretev	1	3	1	5	.400	0	0	1	0	0	0	0	0	0	3.0
8	Erik Sikes	3	0	0	0	.000	0	0	0	0	3	0	0	0	0	0.0
16	Tim Dobbert	3	0	0	0	.000	0	0	0	0	0	0	0	0	0	0.0
19	Miki Jauhiainen	2	0	0	0	.000	0	0	0	0	0	0	0	0	0	0.0
	Totals	3	42	8	81	.420	39	3	17	2	18	1	11	2	0	51.5

Set	K	E TA	Pct	Sideout	Pct	
1	11	2 20	.450	12-13	92%	
2	12	2 24	.417	17-24	70%	
3	19	4 37	.405	23-29	79%	
				52-66	78%	

Team Attack By Set

Site: Provo, Utah (Smith Fieldhouse) Date: Feb 04, 2017 Attend: 4582 Time: 1h 35m Referees: Les Calles, Maile Jewkes, Amy Swenson

TOTAL TEAM BLOCKS: 6.5

 1
 2
 3
 Total

 Tie scores
 0
 2
 7
 9

 Lead change
 0
 0
 3
 3

Volleyball Box Score The Automated ScoreBook #3 BYU vs USC (Feb 10, 2017 at USC)

			Attack			Serve				Block						
#	BYU	s	K	E	TA	Pct	Ast	SA	SE	RE	Dig	BS	BA	BE	вн	Pts
1	Price Jarman	3	6	3	15	.200	1	0	1	0	2	0	5	1	0	8.5
4	Leo Durkin	3	1	1	2	.000	33	0	1	0	5	0	2	0	0	2.0
10	Jake Langlois	3	12	3	27	.333	1	2	1	0	4	0	2	0	0	15.0
15	Brenden Sander	2	7	1	10	.600	0	0	2	0	1	0	0	0	0	7.0
16	Tim Dobbert	3	11	1	20	.500	1	0	0	0	6	0	4	0	0	13.0
17	Joseph Grosh	3	3	2	7	.143	2	1	2	0	2	0	4	0	0	6.0
3	Wil Stanley	2	1	0	1	1.000	2	0	1	0	0	0	0	0	0	1.0
5	Kiril Meretev	2	4	1	8	.375	0	1	0	1	4	0	1	1	0	5.5
8	Erik Sikes	3	0	0	0	.000	1	0	0	0	12	0	0	0	0	0.0
9	Andrew Lincoln	1	0	0	0	.000	1	0	0	0	0	0	0	0	0	0.0
14	Storm Fa'agata	1	0	0	0	.000	0	0	0	0	0	0	0	0	0	0.0
19	Miki Jauhiainen	2	0	1	1	-1.000	0	0	0	0	0	0	0	0	0	0.0
22	Mitchel Worthington	1	0	0	0	.000	0	0	0	0	0	0	0	0	0	0.0
	Totals	3	45	13	91	.352	42	4	8	1	36	0	18	2	0	58.0

Tean	n At	tacl	k B	y Set					TC	TAL	TEAM BLOCKS: 9.0
Set	K	Ε.	TΑ	Pct	Sideout	Pct					
1	19	3	38	.421	17-25	68%	SET SCORES	1	2	3	Team Records:
2	14	4	26	.385	15-18	83%	BYU (3)	27	25	25	10-2, 5-1 MPSF
3	12	6	27	.222	12-16	75%	USC (0)	25	17	16	3-9, 2-7 MPSF
					44-59	74%					

		- 1		Att	tack				Serve			В	lock	۱ ا	- 1	
#	USC	s	K	Е	TA	Pct	Ast	SA	SE	RE	Dig	BS	ВА	BE	ВН	Pts
7	Gert Lisha	3	0	0	0	.000	28	0	2	0	4	0	2	0	0	1.0
10	Woody Cook	3	6	6	18	.000	1	0	1	2	4	0	1	0	0	6.5
22	Lucas Lossone	3	4	4	13	.000	0	0	1	0	7	0	1	0	0	4.5
23	Andy Benesh	3	3	1	11	.182	0	0	2	0	0	0	3	1	1	4.5
24	Ryan Moss	3	7	2	12	.417	0	0	0	0	0	0	1	1	0	7.5
25	Lucas Yoder	3	15	5	34	.294	1	0	0	1	2	0	0	0	0	15.0
5	Matt Douglas	3	0	0	0	.000	0	0	0	0	10	0	0	0	0	0.0
6	Vinnie Rios	1	0	0	0	.000	0	0	0	0	0	0	0	0	0	0.0
11	Matt Faraimo	1	0	0	0	.000	4	0	0	0	0	0	0	1	0	0.0
14	Christopher Orenic	2	0	1	2	500	0	1	1	0	0	0	0	0	0	1.0
17	Aaron Strange	2	1	1	5	.000	0	0	0	0	0	0	0	0	0	1.0
	Team									1						
	Totals	3	36	20	95	.168	34	1	7	4	27	0	8	3	1	41.0

rear	n Att	аск в	y Set		
Set	K	E TA	Pct	Sideout	Pct
1	19	6 39	.333	17-27	62%
2	9	6 31	.097	14-24	58%
3	8	8 25	.000	12-25	47%
				43-76	56%

TOTAL TEAM BLOCKS: 4.0 Site: USC (Galen Center) Date: Feb 10, 2017 Attend: 700 Time: 1:30 Referees: Robert Okamura, Torand Cheltenham

<u>1</u> 5 5 **2** 7 2 Tie scores Lead change

BYU VOLLEYBALL

Volleyball Box Score The Automated ScoreBook UC San Diego vs #3 BYU (Feb 17, 2017 at Provo, Utah)

		- 1	Attack			Serve			Block			:				
#	UC San Diego	s	K	E	TA	Pct	Ast	SA	SE	RE	Dig	BS	BA	BE	ВН	Pts
2	Ian Colbert	3	8	2	18	.333	3	0	1	3	4	0	2	2	1	9.0
9	Devin Pontigon	3	6	4	15	.133	2	0	2	1	4	1	1	2	0	7.5
13	Bryan Zhu	3	3	0	5	.600	0	2	3	0	1	0	3	0	0	6.5
19	Shayne Beamer	3	4	2	7	.286	0	0	0	0	0	1	2	0	0	6.0
22	Tanner Syftestad	3	13	4	27	.333	1	2	1	0	4	0	2	0	0	16.0
25	Milosh Stojcic	3	1	0	1	1.000	29	0	0	0	4	0	0	0	0	1.0
1	Ryan Lew	3	0	0	0	.000	1	0	0	2	7	0	0	0	0	0.0
7	Calvin Manchenko	1	0	0	0	.000	0	0	1	0	0	0	0	0	0	0.0
8	Josh Schmidt	2	1	0	1	1.000	0	0	1	0	0	0	1	0	0	1.5
16	Luke McDonald	3	0	0	0	.000	0	0	1	0	0	0	0	0	0	0.0
18	Drew Sloane	1	0	0	0	.000	0	0	0	0	0	0	0	0	0	0.0
	Totals	3	36	12	74	.324	36	4	10	6	24	2	11	4	1	47.5

Team	At	tack	Ву	Set	

Set	K	E TA	Pct	Sideout	Pct					
1	13	3 29	.345	15-25	60%	SET SCORES	1	2	3	Team Records:
2	13	2 20	.550	18-25	72%	UC San Diego (0)	21	24	23	5-8, 2-7 MPSF
3	10	7 25	.120	15-25	60%	BYU (3)	25	26	25	11-2, 6-1 MPSI
				48-75	63%					

			Attack				Serve				E	Block	(
#	BYU	s	K	E	TA	Pct	Ast	SA	SE	RE	Dig	BS	BA	BE	вн	Pts
1	Price Jarman	3	5	0	9	.556	0	0	0	0	1	0	1	1	0	5.5
4	Leo Durkin	3	3	1	5	.400	33	0	1	0	2	0	2	0	0	4.0
10	Jake Langlois	3	17	5	34	.353	1	2	2	0	2	0	2	0	0	20.0
14	Storm Fa'agata	3	10	2	17	.471	2	2	3	2	5	0	2	0	0	13.0
16	Tim Dobbert	2	8	5	17	.176	0	0	4	0	3	0	0	0	0	8.0
19	Miki Jauhiainen	3	2	0	5	.400	1	1	1	0	1	0	4	2	0	5.0
3	Wil Stanley	3	0	0	1	.000	3	1	2	0	0	0	0	0	0	1.0
6	Zach Eschenberg	1	1	1	4	.000	0	0	1	0	2	0	1	0	0	1.5
9	Andrew Lincoln	1	0	0	0	.000	0	0	0	0	0	0	0	0	0	0.0
22	Mitchel Worthington	3	0	0	0	.000	3	0	0	2	4	0	0	0	0	0.0
	Totals	3	46	14	92	.348	43	6	14	4	20	0	12	3	0	58.0

Team Attack By Set

1	17	4 34	.382	15-21	71%	
2	17	4 29	.448	19-25	75%	
3	12	6 29	.207	15-23	65%	
				49-69	71%	

TOTAL TEAM BLOCKS: 6.0

TOTAL TEAM BLOCKS: 7.5

Site: Provo, Utah (Smith Fieldhouse) Date: Feb 17, 2017 Attend: 3878 Time: 1h 39m Referees: Mike Farrish, Daphne Nelson, Alyssa Kekauoha

 1
 2
 3
 Total

 Tie scores
 3
 16
 0
 19

 Lead change
 1
 6
 0
 7

Volleyball Box Score The Automated ScoreBook #3 BYU vs #8 Stanford (Feb 23, 2017 at Stanford, Calif.)

				Att	tack			Sei	rve			E	Block	k			
#	BYU	s	K	E	TA	Pct	Ast	SA	SE	RE	Dig	BS	ВА	BE	ВН	Pts	
1	Price Jarman	3	4	0	10	.400	0	0	0	0	5	0	5	1	0	6.5	
4	Leo Durkin	3	0	2	2	-1.000	32	1	1	0	3	0	2	0	0	2.0	
10	Jake Langlois	3	14	2	32	.375	0	1	3	1	5	0	0	0	0	15.0	
15	Brenden Sander	3	10	3	16	.438	3	0	4	2	4	0	3	0	0	11.5	
16	Tim Dobbert	3	9	2	23	.304	0	1	4	0	8	0	4	0	0	12.0	
17	Joseph Grosh	3	5	0	10	.500	1	1	4	0	0	0	3	0	0	7.5	
3	Wil Stanley	2	0	0	0	.000	1	1	0	0	0	0	0	0	0	1.0	
8	Erik Sikes	3	0	0	0	.000	3	0	0	0	8	0	0	0	0	0.0	
9	Andrew Lincoln	1	0	0	0	.000	0	0	1	0	0	0	0	0	0	0.0	
	Totals	3	42	9	93	355	40	5	17	3	33	0	17	1	0	55.5	

Team Attack By Set

Tear	n At	tack B	y Set					TC	DTAL	TEAM BLOCKS: 8.5
Set	K	E TA	Pct	Sideout	Pct					
1	12	3 33	.273	16-22	72%	SET SCORES	1	2	3	Team Records:
2	16	4 32	.375	14-20	69%	BYU (3)	25	25	25	13-2, 7-1 MPSF
3	14	2 28	.429	16-22	72%	Stanford (0)	21	20	21	9-6, 6-4 MPSF
				46-64	71%					

				Att	tack			Se	rve			E	Block	k		
#	Stanford	s	K	E	TA	Pct	Ast	SA	SE	RE	Dig	BS	BA	BE	ВН	Pts
3	Bischoff, Paul	3	2	0	4	.500	18	0	0	0	2	0	2	0	2	3.0
4	Beatty, Eric	3	8	3	23	.217	0	0	2	0	8	0	0	0	0	8.0
5	Vega, Gabriel	3	10	4	23	.261	1	0	2	3	7	0	2	0	0	11.0
9	Moye, Stephen	3	2	0	6	.333	0	1	1	0	0	0	0	1	0	3.0
12	Ewert, Jordan	3	6	8	28	071	1	1	2	1	3	0	1	0	0	7.5
13	Rakestraw, Kevin	3	5	1	8	.500	1	1	0	0	0	0	4	0	0	8.0
1	Dagostino, Kyle	3	0	1	1	-1.000	8	0	1	0	3	0	0	0	0	0.0
6	Dervay, Russell	2	0	0	0	.000	0	0	1	0	0	0	0	0	0	0.0
10	Enriques, Evan	3	0	0	0	.000	2	0	0	1	12	0	0	0	0	0.0
21	McCall, Colin	3	0	0	0	.000	0	0	0	0	1	0	0	0	0	0.0
	Totals	3	33	17	03	172	31	3	a	5	36	0	a	1	2	40.5

Team Attack By Set

Set	K	E TA	Pct	Sideout	Pct
1	9	9 33	.000	15-24	62%
2	11	3 29	.276	14-25	56%
3	13	5 31	.258	15-24	62%
				44-73	60%

TOTAL TEAM BLOCKS: 4.5

Site: Stanford, Calif. (Maples Pavilion) Date: Feb 23, 2017 Attend: 550 Time: 1:28 Referees: Brian Brink, Eric Asami

 1
 2
 3
 Total

 Tie scores
 4
 8
 9
 21

 Lead change
 2
 3
 2
 7

Volleyball Box Score The Automated ScoreBook UC San Diego vs #3 BYU (Feb 18, 2017 at Provo, Utah)

				Att	tack			Ser	ve			E	Block	k		
#	UC San Diego	s	K	E	TA	Pct	Ast	SA	SE	RE	Dig	BS	BA	BE	вн	Pts
2	Ian Colbert	З	8	3	20	.250	1	0	3	0	4	0	1	0	0	8.5
9	Devin Pontigon	3	3	2	6	.167	1	0	2	3	1	0	1	1	0	3.5
18	Drew Sloane	1	0	0	0	.000	0	0	0	0	0	0	0	0	0	0.0
19	Shayne Beamer	3	8	1	12	.583	0	0	2	0	2	1	6	1	0	12.0
22	Tanner Syftestad	3	13	6	32	.219	0	0	5	0	4	0	3	1	0	14.5
25	Milosh Stojcic	3	0	0	1	.000	29	0	1	0	2	0	0	0	1	0.0
1	Ryan Lew	3	0	0	0	.000	0	0	0	1	4	0	0	0	0	0.0
7	Calvin Manchenko	2	0	0	0	.000	0	0	1	0	0	0	0	0	0	0.0
8	Josh Schmidt	2	0	0	0	.000	0	0	0	0	0	0	0	0	0	0.0
13	Bryan Zhu	2	2	1	6	.167	0	0	0	0	1	0	0	1	0	2.0
15	Xander Jimenez	1	1	1	3	.000	0	0	2	0	0	0	1	1	0	1.5
16	Luke McDonald	3	0	0	0	.000	0	1	1	0	0	0	0	0	0	1.0
24	Connor Walbrecht	1	0	0	0	.000	3	0	1	0	0	1	0	0	0	1.0
	Totals	3	35	14	80	.262	34	1	18	4	18	2	12	5	1	44.0

Team Attack By Set

Set	K	E IA	Pct	Sideout	Pct	
1	10	5 24	.208	17-27	62%	SET SCORES
2	12	4 29	.276	15-24	62%	UC San Diego (0)
3	13	5 27	.296	16-25	63%	BYU (3)
				48-76	63%	

TOTAL TEAM BLOCKS: 8.0

1 2 3 Team Records: 25 21 22 5-9, 2-7 MPSF 27 25 25 12-2, 6-1 MPSF

		- 1		Att	tack			Sei	ve			E	Block	k		
#	BYU	s	K	E	TA	Pct	Ast	SA	SE	RE	Dig	BS	ВА	BE	вн	Pts
3	Wil Stanley	2	0	0	1	.000	27	1	3	0	4	0	0	0	0	1.0
10	Jake Langlois	3	13	4	27	.333	0	0	5	1	2	0	1	2	0	13.5
14	Storm Fa'agata	3	6	4	18	.111	0	0	3	0	6	0	2	1	0	7.0
16	Tim Dobbert	2	10	4	18	.333	0	1	2	0	1	0	3	0	0	12.5
17	Joseph Grosh	3	3	2	7	.143	0	1	0	0	0	0	3	0	0	5.5
19	Miki Jauhiainen	3	4	0	7	.571	1	1	0	0	0	0	3	0	0	6.5
4	Leo Durkin	1	0	0	0	.000	9	0	0	0	1	0	1	0	0	0.5
6	Zach Eschenberg	1	2	0	4	.500	0	0	0	0	2	0	0	0	0	2.0
8	Erik Sikes	2	0	0	0	.000	1	0	0	0	5	0	0	0	0	0.0
9	Andrew Lincoln	1	1	1	3	.000	0	0	0	0	0	0	0	0	0	1.0
21	Christian Rupert	1	0	0	0	.000	0	0	0	0	1	0	0	0	0	0.0
22	Mitchel Worthington	2	0	0	0	.000	1	0	0	0	1	0	0	0	0	0.0
24	Tanner Skabelund	1	1	1	2	.000	0	0	2	0	0	0	0	0	0	1.0
	Totals	3	40	16	87	.276	39	4	15	1	23	0	13	3	0	50.5

Team Attack By Set

Pct	Sideout	Pct	E TA	K	Set
68%	17-25	.200	8 35	15	1
72%	16-22	.407	3 27	14	2
72%	16-22	.240	5 25	11	3
710/	40.60				

TOTAL TEAM BLOCKS: 6.5

Site: Provo, Utah (Smith Fieldhouse)
Date: Feb 18, 2017 Attend: 3707 Time: 1h 41m
Referees: Maile Jewkes, Mike Farrish, Amy Swenson

 1
 2
 3
 Total

 Tie scores
 12
 8
 3
 23

 Lead change
 3
 2
 1
 6

Volleyball Box Score The Automated ScoreBook #3 BYU vs #8 Stanford (Feb 24, 2017 at Stanford, Calif.)

				At	tack			Sei	rve			E	Block	k		
#	BYU	s	K	E	TA	Pct	Ast	SA	SE	RE	Dig	BS	ВА	BE	ВН	Pts
1	Price Jarman	4	10	0	17	.588	0	0	0	0	2	0	8	0	0	14.0
4	Leo Durkin	4	0	1	2	500	45	0	2	0	5	0	4	0	0	2.0
5	Kiril Meretev	2	6	5	13	.077	0	0	1	0	1	0	0	0	0	6.0
10	Jake Langlois	4	14	5	38	.237	2	2	3	2	12	0	8	0	0	20.0
16	Tim Dobbert	4	8	5	31	.097	0	1	3	0	6	0	7	0	0	12.5
17	Joseph Grosh	4	6	1	10	.500	0	0	0	0	0	0	7	0	0	9.5
3	Wil Stanley	4	2	0	2	1.000	1	2	0	0	0	0	1	0	0	4.5
8	Erik Sikes	4	0	0	0	.000	1	0	0	0	15	0	0	0	0	0.0
9	Andrew Lincoln	1	0	0	0	.000	0	0	0	0	0	0	0	0	0	0.0
14	Storm Fa'agata	3	6	3	20	.150	0	0	3	1	1	0	2	0	0	7.0
15	Brenden Sander	1	3	3	10	.000	0	0	1	0	1	0	0	0	0	3.0
19	Miki Jauhiainen	3	0	0	0	.000	0	1	2	0	0	0	0	0	0	1.0
22	Mitchel Worthington	1	0	0	0	.000	0	0	0	0	0	0	0	0	0	0.0
	Totals	4	55	23	143	.224	49	6	15	3	43	0	37	0	0	79.5

TOTAL TEAM BLOCKS: 18.5 Team Attack By Set SET SCORES 1 2 3 4 Team Records: BYU (3) Stanford (1) 25 23 25 26 14-2, 8-1 MPSF 19 25 23 24 9-7, 6-5 MPSF

		1		At	tack			Se	rve			E	Block	(
#	Stanford 5	s	K	E	TA	Pct	Ast	SA	SE	RE	Dig	BS	ВА	BE	ВН	Pts
3	Bischoff, Paul	4	4	0	7	.571	35	0	0	0	10	0	6	0	0	7.0
4	Beatty, Eric	2	4	4	9	.000	0	0	1	0	4	0	1	0	0	4.5
5	Vega, Gabriel	4	14	8	34	.176	0	0	2	1	7	0	1	0	0	14.5
9	Moye, Stephen	4	3	0	10	.300	1	0	0	0	1	0	6	0	0	6.0
12	Ewert, Jordan	4	10	9	34	.029	0	0	1	3	8	0	2	0	0	11.0
13	Rakestraw, Kevin	4	8	4	18	.222	1	2	0	0	4	0	5	1	0	12.5
1	Dagostino, Kyle	4	0	0	0	.000	7	0	0	0	3	0	0	0	0	0.0
6	Dervay, Russell	1	0	0	0	.000	0	1	1	0	0	0	0	0	0	1.0
10	Enriques, Evan	4	0	0	0	.000	2	0	0	2	13	0	0	0	0	0.0
18	Jones, Clay	3	7	3	21	.190	1	0	2	0	4	0	1	0	0	7.5
21	McCall, Colin	4	0	0	0	.000	0	0	1	0	0	0	0	0	0	0.0
	Totals	4	50	28	133	.165	47	3	8	6	54	0	22	1	0	64.0

Team Attack By Set

K	E TA	Pct	Sideout	Pct
10	6 27	.148	15-24	62%
15	8 32	.219	15-24	62%
14	7 34	.206	15-24	62%
11	7 40	.100	15-26	57%
	10 15 14	10 6 27 15 8 32 14 7 34	10 6 27 .148 15 8 32 .219 14 7 34 .206	15 8 32 .219 15-24 14 7 34 .206 15-24

TOTAL TEAM BLOCKS: 11.0

Site: Stanford, Calif. (Burnham Pavilion) Date: Feb 24, 2017 Attend: 1339 Time: 2:10 Referees: Ray Mink, Brian Brink

Tie scores 3 5 1 16 25 Lead change 0 2 0 6 8

BYU VOLLEYBALL

Volleyball Box Score The Automated ScoreBook Cal Baptist vs #3 BYU (Mar 03, 2017 at Provo, Utah)

Volleyball Box Score The Automated ScoreBook #3 BYU vs #9 Pepperdine (Mar 10, 2017 at Malibu, Calif.)

				Att	tack			Ser	rve			В	loci			
#	Cal Baptist	s	K	E	TA	Pct	Ast	SA	SE	RE	Dig	BS	ВА	BE	вн	Pts
3	Rohit Paul	4	4	3	13	.077	2	0	4	1	3	0	1	0	0	4.5
7	Cody Jackson	4	4	1	6	.500	32	0	7	0	5	0	4	0	0	6.0
8	Caleb Miller	4	3	2	8	.125	0	0	2	0	1	0	2	0	0	4.0
20	Enrique Garcia	4	15	6	32	.281	2	1	3	0	2	0	1	0	0	16.5
22	Philip Schick	4	5	0	8	.625	0	0	2	0	0	0	6	1	0	8.0
70	Kevin Vaz	4	8	6	27	.074	1	3	3	4	4	0	5	1	0	13.5
2	Robert Hadobas	1	0	0	0	.000	0	0	0	0	0	0	0	0	0	0.0
6	Emmett Enriques	2	0	0	0	.000	0	0	0	3	2	0	0	0	0	0.0
10	Luis Palos	2	0	0	0	.000	0	1	1	0	1	0	0	0	0	1.0
14	Jackson Burge	3	0	0	0	.000	1	0	0	3	5	0	0	0	0	0.0
15	Jacob Tarabetz	1	0	0	0	.000	0	0	0	0	0	0	0	0	0	0.0
	Totals	4	39	18	94	.223	38	5	22	11	23	0	19	2	0	53.5

			At	tack			Ser	rve			E	Block	۱ ۱		
BYU	s	K	E	TA	Pct	Ast	SA	SE	RE	Dig	BS	BA	BE	ВН	Pts
rice Jarman	3	4	2	10	.200	0	2	0	0	3	2	3	0	0	9.5
eo Durkin	3	0	0	1	.000	41	0	0	0	9	0	2	0	0	1.0
ake Langlois	3	15	3	27	.444	0	0	2	2	5	0	3	0	0	16.5
Brenden Sander	3	14	3	30	.367	2	4	5		4	1	0	0	0	19.0
im Dobbert	3	14	3	28	.393		1	2		8	0	1	1	0	15.5
oseph Grosh	2	1	1	3	.000	0	0	0	0	0	0	1	0	0	1.5
Vil Stanley	3	0	0	0	.000	1	0	1	0	1	0	0	0	0	0.0
(iril Meretev	1	0	0	0	.000	0	0	0	0	0	0	0	0	0	0.0
rik Sikes	3	0	0	0	.000	2	0	0	1	9	0	0	0	0	0.0
Indrew Lincoln	1	0	0	0	.000	0	0	0	0	0	0	0	0	0	0.0
1iki Jauhiainen	2	1	0	4	.250	0	0	1	0	1	1	1	0	0	2.5
otals	3	49	12	103	.359	48	7	11	5	40	4	11	1	0	65.5
1	eo Durkin ske Langlois renden Sander im Dobbert soseph Grosh /il Stanley iril Meretev rik Sikes like Uncoln liki Jauhiainen	eo Durkin 3 3 kake Langlois 3 3 renden Sander 3 im Dobbert 3 sseph Grosh 2 /il Stanley 3 iril Meretev 1 rik Sikes 3 ndrew Lincoln 1 kiki Jauhiainen 2	eo Durkin 3 0 ske Langlois 3 15 renden Sander 3 14 seph Grosh 2 1 fil Stanley 3 0 rik Sikes 3 0 rik Sikes 3 0 ndrew Lincoln 1 0 kik Jauhainen 2 1	eo Durkin 3 0 0 0	eo Durkin 3 0 0 1 1	eo Durkin 3 0 0 1 1 .000 ske Langlois 3 15 3 27 .444 renden Sander 3 14 3 30 .367 im Dobbert 3 14 3 28 .393 sseph Grosh 2 1 1 3 .000 ill Stanley 3 0 0 0 .000 iril Meretev 1 0 0 0 .000 rik Sikes 3 0 0 0 .000 ndrew Lincoln 1 0 0 0 .000 iki Jauhiainen 2 1 0 4 .250	eo Durkin 3 0 0 1 000 41	eo Durkin 3 0 0 1 000 41 0 0 41 0 41 0 0 41 0 0 0 41 0 0 0 41 0 0 0 0	eo Durkin 3 0 0 1 000 41 0 0 0 1 ske Langlois 3 15 3 27 .444 0 0 2 2 1 1 0 0 0 1 1 0 0 0 1 1 0 0 0 1 1 0 0 0 1 1 0 0 0 1 1 0 0 1 1 0 1 0 1 1 1 0 1 0 1	eo Durkin 3 0 0 1 000 41 0 0 0 2 0 1	Beo Durkin 3 0 0 1 .000 41 0 0 0 9 ske Langlois 3 15 3 27 .444 0 0 2 2 5 renden Sander 3 14 3 23 367 2 4 5 2 4 5 2 4 5 2 0 8 393 2 1 2 0 8 393 2 1 2 0 <t< td=""><td>eo Durkin 3 0 0 1 000 41 0 0 0 9 0 0 0 0 0 0 0 0 0 0 0 0 0 0 0</td><td>eo Durkin 3 0 0 1 0000 41 0 0 0 9 0 2 2 ske Langlois 3 15 3 27 .444 0 0 2 2 5 0 3 3 renden Sander 3 14 3 30 .367 2 4 5 2 4 1 0 m Dobbert 3 14 3 28 .393 2 1 2 0 8 0 1 1 seph Grosh 2 1 1 3 .000 0 0 0 0 0 0 0 1 1 3 1 4 1 0 1 1 1 1 1 1 1 1 1 1 1 1 1 1 1 1 1 1 1 1</td><td>eo Durkin 3 0 0 1 000 41 0 0 0 9 0 2 0 0 3 0 ske Langlois 3 15 3 27 .444 0 0 2 2 5 5 0 3 0 renden Sander 3 14 3 30 .367 2 4 5 2 4 1 0 0 0 10 0 0 0 1 1 0 0 0 0 0 0 0 0</td><td>eo Durkin 3 0 0 1 0.000 41 0 0 0 9 0 2 0 0 0 1 4 0 0 0 0 9 0 2 0 0 0 0 1 0 0 0 0 0 0 0 0 0 0 0 0 0</td></t<>	eo Durkin 3 0 0 1 000 41 0 0 0 9 0 0 0 0 0 0 0 0 0 0 0 0 0 0 0	eo Durkin 3 0 0 1 0000 41 0 0 0 9 0 2 2 ske Langlois 3 15 3 27 .444 0 0 2 2 5 0 3 3 renden Sander 3 14 3 30 .367 2 4 5 2 4 1 0 m Dobbert 3 14 3 28 .393 2 1 2 0 8 0 1 1 seph Grosh 2 1 1 3 .000 0 0 0 0 0 0 0 1 1 3 1 4 1 0 1 1 1 1 1 1 1 1 1 1 1 1 1 1 1 1 1 1 1 1	eo Durkin 3 0 0 1 000 41 0 0 0 9 0 2 0 0 3 0 ske Langlois 3 15 3 27 .444 0 0 2 2 5 5 0 3 0 renden Sander 3 14 3 30 .367 2 4 5 2 4 1 0 0 0 10 0 0 0 1 1 0 0 0 0 0 0 0 0	eo Durkin 3 0 0 1 0.000 41 0 0 0 9 0 2 0 0 0 1 4 0 0 0 0 9 0 2 0 0 0 0 1 0 0 0 0 0 0 0 0 0 0 0 0 0

100	.diS					41	39	10	94	.223	20	Э	22	111	23	U	19	2	υĮ	Э.
Tean	n Atl	tac	k B	y Set									TO	DTAL	TEA	ч в	LOC	KS: 9	.5	
Set	K	Е	TA	Pct	Sideout	Pct														
1	8	3	24	.208	13-25	51%	,	SET	SCOR	ES		1	2	3	4	Te	am	Recor	ds:	
2	9	3	23	.261	11-24	45%)	Cal E	Baptist	(1)		16	17	30	15	3-	14,	1-12	MPS	F
3	17	3	26	.538	23-32	71%	,	BYU	(3)			25	25	28	25	15	-2,	9-1 M	IPSF	
4	5	9	21	190	10-24	41%	,													

57-105 54%

Tear	n At	tack	By S	et				10	JIAL	TEAM BLOCKS: 9.5
Set	K	ΕT	A P	ct Sideout	Pct					
1	16	5 3	2 .34	14 15-24	62%	SET SCORES	1	2	3	Team Records:
2	15	4 3	4 .32	24 14-23	60%	BYU (3)	25	25	25	16-2, 10-1 MPSF
3	18	3 3	7 .40	5 13-18	72%	Pepperdine (0)	23	23	17	6-8, 4-7 MPSF
				42-65	64%					

				At	tack			Sei	rve			E	Block	(- 1	
#	BYU	s	K	E	TA	Pct	Ast	SA	SE	RE	Dig	BS	ВА	BE	вн	Pts
1	Price Jarman	4	8	0	13	.615	0	0	0	0	2	1	0	0	0	9.0
4	Leo Durkin	4	1	1	2	.000	32	1	0	1	7	0	0	0	0	2.0
10	Jake Langlois	4	15	5	25	.400	0	5	4	1	5	0	0	0	0	20.0
15	Brenden Sander	4	14	2	23	.522	1	1	5	1	5	0	4	1	0	17.0
16	Tim Dobbert	4	12	5	24	.292	2	2	3	0	4	0	3	0	0	15.5
17	Joseph Grosh	4	2	0	7	.286	1	2	2	0	1	1	5	0	0	7.5
3	Wil Stanley	3	0	1	1	-1.000	8	0	2	0	0	0	0	0	1	0.0
5	Kiril Meretev	1	0	1	1	-1.000	0	0	0	0	0	0	0	0	0	0.0
7	Taylor Richards	2	0	0	0	.000	0	0	0	0	0	0	0	0	0	0.0
9	Andrew Lincoln	2	0	0	0	.000	0	0	0	0	0	0	0	0	0	0.0
19	Miki Jauhiainen	1	0	1	2	500	0	0	0	0	0	0	0	0	0	0.0
22	Mitchel Worthington	4	0	0	0	.000	3	0	0	2	7	0	0	0	0	0.0
24	Tanner Skabelund	1	1	1	2	.000	0	0	0	0	0	0	0	0	0	1.0
	Totals	4	53	17	100	.360	47	11	16	5	31	2	12	1	1	72.0

				Att	tack	- 1		Ser	ve			E	Block	k		
#	Pepperdine	s	K	E	TA	Pct	Ast	SA	SE	RE	Dig	BS	BA	BE	ВН	Pts
1	Michael Wexter	3	6	1	19	.263	1	0	2	0	7	1	2	0	0	8.0
2	Mitchell Penning	3	4	2	11	.182	0	3	1	0	2	0	3	0	0	8.5
5	Noah Dyer	3	11	4	24	.292	3	0	0	1	7	0	3	0	0	12.5
9	Clay Carr	3	2	2	4	.000	2	1	0	0	1	0	2	1	0	4.0
17	Joshua Stewart	3	3	1	9	.222	21	0	1	0	9	0	1	0	0	3.5
19	David Wieczorek	3	8	2	17	.353	1	1	1	0	4	0	0	0	0	9.0
6	Colby Harriman	2	1	2	7	143	0	0	0	0	0	0	0	0	0	1.0
10	Kaleb Denmark	1	0	0	0	.000	0	0	0	0	0	0	0	0	0	0.0
15	Weston Barnes	3	0	0	0	.000	4	0	0	5	5	0	0	0	0	0.0
21	Nolan Sharp	2	0	0	1	.000	0	0	0	1	1	0	0	0	0	0.0
	Totals	3	35	14	92	.228	32	5	5	7	36	1	11	1	0	46.5

40-73 54%

	rear	n Ati	ack by	y set		
	Set	K	E TA	Pct	Sideout	Pct
Ī	1	14	2 24	.500	13-16	81%
	2	12	3 23	.391	12-18	66%
	3	16	6 28	.357	22-29	75%
	4	11	6 25	.200	11-16	68%
					E0 70	720/

TOTAL TEAM BLOCKS: 8.0

Site: Provo, Utah (Smith Fieldhouse) Date: Mar 03, 2017 Attend: 4142 Time: 2h 6m Referees: Daphne Nelson, Les Calles, Holly Taylor

Tie scores 0 4 12 2 18 Lead change 0 3 3 0 3

 Set at bull and the first and the fir Site: Malibu, Calif. (Firestone Fieldhouse) Date: Mar 10, 2017 Attend: 637 Time: 1:36 Referees: Verna Klubnicken, Ray Mink

> Tie scores Lead change

TOTAL TEAM BLOCKS: 6.5

Volleyball Box Score

The Automated ScoreBook #3 BYU vs #9 Pepperdine (Mar 11, 2017 at Malibu, Calif.) Serve | Block |

		- 1		AU	Lack			Sei	rve				SIOCI	ĸ		
#	BYU	s	K	E	TA	Pct	Ast	SA	SE	RE	Dig	BS	ВА	BE	ВН	Pts
1	Price Jarman	3	5	3	12	.167	0	0	0	0	2	0	5	1	0	7.5
4	Leo Durkin	3	0	0	0	.000	42	1	0	0	5	0	4	0	0	3.0
10	Jake Langlois	3	19	5	37	.378	0	1	0	2	2	0	3	1	1	21.5
15	Brenden Sander	3	10	4	22	.273	1	1	2	1	7	0	1	1	0	11.5
16	Tim Dobbert	3	9	3	18	.333	1	1	1	0	2	1	2	1	0	12.0
17	Joseph Grosh	2	2	0	5	.400	0	0	0	0	1	0	1	0	0	2.5
3	Wil Stanley	3	0	0	0	.000	0	0	1	0	0	0	0	0	0	0.0
8	Erik Sikes	3	0	0	0	.000	2	0	0	0	12	0	0	0	0	0.0
19	Miki Jauhiainen	2	2	1	3	.333	0	1	1	0	1	0	0	1	0	3.0
	Totals	3	47	16	97	.320	46	5	5	3	32	1	16	5	1	61.0

Volleyball Box Score The Automated ScoreBook #4 Hawai'i vs #3 BYU (Mar 17, 2017 at Provo, Utah)

				Att	tack			Sei	rve			E	Block	k			
#	Hawai'i	s	K	E	TA	Pct	Ast	SA	SE	RE	Dig	BS	ВА	BE	ВН	Pts	
3	Brett Rosenmeier	3	1	5	10	400	1	0	2	1	4	0	1	0	0	1.5	
4	Stijn van Tilburg	3	16	5	32	.344	0	1	2	0	2	0	1	1	0	17.5	
8	Hendrik Mol	3	5	1	7	.571	0	0	1	0	1	0	4	1	0	7.0	
10	J. Franciskovic	3	1	1	6	.000	31	1	2	0	2	0	1	1	0	2.5	
15	Patrick Gasman	3	3	0	5	.600	0	0	2	0	2	0	0	1	0	3.0	
21	Kupono Fey	3	10	7	23	.130	0	0	0	1	2	0	1	0	0	10.5	
1	Joe Worsley	3	0	0	0	.000	0	1	0	0	1	0	0	0	0	1.0	
7	Austin Matautia	2	0	1	2	500	0	0	2	0	0	0	0	0	0	0.0	
14	Larry Tuileta	3	0	0	0	.000	1	0	0	1	2	0	0	0	0	0.0	
16	Rado Parapunov	1	0	0	0	.000	0	0	0	0	0	0	0	0	0	0.0	
	Totals	3	36	20	85	.188	33	3	11	3	16	0	8	4	0	43.0	

Tear	n At	tack B	y Set					TC	OTAL	TEAM BLOCKS: 9.0
Set	K	E TA	Pct	Sideout	Pct					
1	10	5 23	.217	14-22	63%	SET SCORES	1	2	3	Team Records:
2	17	4 30	.433	18-23	78%	BYU (3)	25	25	26	17-2, 11-1 MPSF
3	20	7 44	.295	17-24	70%	Pepperdine (0)	22	22	24	6-9, 4-8 MPSF
				49-69	71%					

Tear	n At	tack B	y Set					TC	TAL	TEAM BLOCKS: 4.0
Set	K	E TA	Pct	Sideout	Pct					
1	13	6 28	.250	21-28	75%	SET SCORES	1	2	3	Team Records:
2	8	6 24	.083	13-24	54%	Hawai'i (0)	26	18	20	20-3, 10-3 MPSF
3	15	8 33	.212	14-25	56%	BYU (3)	28	25	25	18-2, 12-1 MPSF
				40 77	620/					

				Att	tack			Sei	rve			E	Block	(
#	Pepperdine	s	K	E	TA	Pct	Ast	SA	SE	RE	Dig	BS	ВА	BE	ВН	Pts
1	Michael Wexter	3	15	1	25	.560	0	2	3	0	8	0	0	2	0	17.0
2	Mitchell Penning	3	7	2	13	.385	0	0	2	0	1	1	4	0	1	10.0
5	Noah Dyer	3	6	3	17	.176	0	1	0	0	3	0	2	1	0	8.0
9	Clay Carr	3	4	2	11	.182	2	0	0	0	2	0	0	0	1	4.0
17	Joshua Stewart	3	0	0	1	.000	36	0	0	0	6	0	1	0	1	0.5
19	David Wieczorek	3	11	6	29	.172	0	0	2	1	0	0	1	1	0	11.5
6	Colby Harriman	3	0	0	0	.000	0	0	0	0	0	0	1	0	0	0.5
15	Weston Barnes	3	0	0	0	.000	3	0	0	4	6	0	0	0	0	0.0
21	Nolan Sharp	3	0	0	0	.000	0	0	0	0	2	0	0	0	0	0.0
	Totals	3	43	14	96	.302	41	3	7	5	28	1	9	4	3	51.5

				Att	tack			Sei	ve			E	Block			
#	BYU	s	K	E	TA	Pct	Ast	SA	SE	RE	Dig	BS	BA	BE	ВН	Pts
4	Leo Durkin	3	1	0	4	.250	36	0	1	0	2	0	3	0	1	2.5
10	Jake Langlois	3	13	4	20	.450	1	2	3	3	5	1	2	0	0	17.0
15	Brenden Sander	3	14	3	25	.440	1	0	5	0	2	0	4	0	0	16.0
16	Tim Dobbert	3	7	2	15	.333	0	0	3	0	4	1	3	0	0	9.5
17	Joseph Grosh	3	4	1	7	.429	0	1	1	0	0	0	6	0	0	8.0
19	Miki Jauhiainen	3	4	0	4	1.000	0	0	0	0	0	0	2	0	0	5.0
3	Wil Stanley	3	0	0	0	.000	0	0	1	0	0	0	0	0	0	0.0
5	Kiril Meretev	1	0	0	0	.000	0	0	0	0	0	0	0	0	0	0.0
8	Erik Sikes	3	0	0	0	.000	3	0	0	0	6	0	0	0	0	0.0
	Totals	3	43	10	75	.440	41	3	14	3	19	2	20	0	1	58.0

i eai	II AU	ack D	у эег			
Set	K	E TA	Pct	Sideout	Pct	
1	14	6 28	.286	14-25	56%	
2	15	4 34	.324	17-24	70%	
3	14	4 34	.294	17-26	65%	
				48-75	63%	

Site: Malibu, Calif. (Firestone Fieldhouse) Date: Mar 11, 2017 Attend: 942 Time: 1:36 Referees: Kim Pickering, Phillip Meyer

TOTAL TEAM BLOCKS: 5.5

 Tie scores
 1/9
 2/8
 3/11
 Total 28

 Lead change
 3
 2
 1
 6

 Team batsets by Set

 Set
 K
 E TA
 Pct Sideout
 Pct

 1
 16
 4 26
 .462
 21-26
 80%

 2
 14
 26
 .385
 14-19
 73%

 3
 13
 2 23
 .478
 14-20
 69%

TOTAL TEAM BLOCKS: 12.0 Site: Provo, Utah (Smith Fieldhouse)
Date: Mar 17, 2017 Attend: 4544 Time: 1h 41m
Referees: Les Calles, Daphne Nelson, Alyssa Kekauoha

 1
 2
 3
 Total

 Tie scores
 19
 0
 8
 27

 Lead change
 3
 0
 3
 6

BYU VOLLEYBALL 2017 STATS

Volleyball Box Score The Automated ScoreBook #4 Hawai'i vs #3 BYU (Mar 18, 2017 at Provo, Utah)

Volleyball Box Score The Automated ScoreBook Princeton vs #3 BYU (Mar 21, 2017 at Provo, Utah)

	Attack Serv				Attack		Serve		Block	
# Hawai'i s K		SE RE Dig BS BA BE BH Pts					SA SE F		BS BA BE	
3 Brett Rosenmeier 3 7		3 0 8 0 1 1 0 7.5		2	2 7 .00			0 2	0 0 0	0 2.0
4 Stijn van Tilburg 3 17		2 0 5 0 1 1 0 18.5			4 20 .20			3 4	0 4 0	
8 Hendrik Mol 3 4		3 0 1 0 4 1 0 8.0		7	6 17 .05			2 7	0 2 1	0 11.0
10 J. Franciskovic 3 0		3 0 4 0 3 0 0 2.5	21 May, Jonah 4	2	2 4 .00			0 4	0 4 1	0 4.0
15 Patrick Gasman 2 2 21 Kupono Fey 3 2	1 5 .200 0 0	1 0 0 0 0 1 0 2.0) 22 Dixon, Parker 4	13	6 26 .26	9 1	1 5	0 3	0 0 0	0 14.0
21 Kupono Fey 3 2	2 8 .000 0 0	1 1 0 0 0 0 0 2.0	25 Oboh, Junior 4	9	1 14 .57	1 0	0 1	0 0	0 7 0	0 12.5
1 Joe Worslev 3 0	0 0 .000 0 0	0 0 1 0 0 0 0 0.0	1 Andrew, Billy 1	0	0 0 .00	0 0	0 1	0 0	0 0 0	0.0
7 Austin Matautia 3 9	2 16 .438 1 1	3 3 0 0 0 0 0 10.0		0	0 0 .00	0 0	0 0	0 0	0 0 0	0 0.0
11 Dalton Solbrig 1 0	0 1 .000 0 0	0 0 0 0 0 0 0 0.0) 24 Short, Corry 4	0	0 0 .00	0 1	0 0	2 5	0 0 0	0 0.0
14 Larry Tuileta 3 0	0 0 .000 1 0	0 0 6 0 0 0 0 0.0		0	1 250	0 2	0 1	0 1	0 0 1	0 0.0
16 Rado Parapunov 3 0		1 0 0 0 0 0 0 0 0.0		41	22 90 .2:			7 26	0 17 3	
Totals 3 41	17 91 .264 38 5 1	7 4 25 0 9 4 0 50.5	<u> </u>							
			Team Attack By Set				TO:	TAL TEA	M BLOCKS:	8.5
Team Attack By Set		TOTAL TEAM BLOCKS: 4.5		<u>ct</u>						
Set K E TA Pct Sideout Pct			1 12 5 23 .304 16-24 66		SET SCORES		1 2	3 4	Team Red	
1 11 5 29 .207 15-25 60%		2 3 Team Records:	2 8 6 19 .105 16-25 63		Princeton (1)			25 18	9-9, 6-3	
2 12 3 26 .346 14-24 58%	Hawai'i (0) 19		3 13 4 24 .375 16-21 76		BYU (3)		25 25	21 25	20-2, 13-	1 MPSF
3 18 9 36 .250 18-28 64%	BYU (3) 25	25 28 19-2, 13-1 MPSF	4 8 7 24 .042 16-25 63	%						
47-77 61%			64-95 6	7%						
				ı	Attack	1	Serve	1 1	Block	l I
	Attack Serv	e Block	# BYU s	K	E TA P	t Ast	SA SE F	E Dia	BS BA BE	BH Pts
# BYU s k	E TA Pct Ast SA S	E RE Dig BS BA BE BH Pts			0 0 .00			0 1	0 0 0	0 1.0
4 Leo Durkin 3 0		1 0 7 0 4 0 0 2.0			0 17 .64			0 5	1 2 1	0 17.0
10 Jake Langlois 3 12		3 3 2 0 6 0 0 16.0			1 16 .62			3 6	1 2 0	
15 Brenden Sander 3 12		1 1 4 0 2 0 0 14.0			5 13 .07			0 1	0 2 0	0 7.0
16 Tim Dobbert 3 11		3 0 7 0 3 2 0 12.5			1 8 .50			0 2	0 2 0	0 6.0
17 Joseph Grosh 3 2		0 0 1 0 4 0 0 5.0			4 922			0 1	1 5 0	0 6.5
19 Miki Jauhiainen 3 2		2 0 0 0 8 0 0 7.0			0 1 1.00			0 1	0 1 0	0 1.5
3 Wil Stanley 3 0		1 0 0 0 0 0 0 0 0.0			2 11 .09			0 0	0 1 1	0 3.5
5 Kiril Meretev 1 0		0 0 0 0 1 0 0 0.5			1 33:			0 0	0 0 1	0 0.0
8 Erik Sikes 3 0		0 1 6 0 0 0 0 0 0.0		1	0 3 .33			0 0	0 0 0	0 1.0
Totals 3 39		1 5 27 0 28 2 0 57.0			0 0 .00			1 4	0 0 0	0 0.0
			24 Tanner Skabelund 2		3 12 .25			0 2	0 0 0	0 6.0
Team Attack By Set		TOTAL TEAM BLOCKS: 14.0	Totals 4	46	17 93 .3:			4 23	3 15 3	
Set K E TA Pct Sideout Pct										
1 12 6 32 .188 15-19 78%	Site: Provo, Utah (Smith Fi		Team Attack By Set				TO	TAL TEA	M BLOCKS:	: 10.5
2 15 2 23 .565 15-24 62%	Date: Mar 18, 2017 Atten-			<u>ct</u>						
3 12 3 30 .300 18-26 69%	Referees: Daphne Nelson, L	es Calles, Alyssa Kekauoka	1 9 4 18 .278 17-24 70		Site: Provo, Ut	ah (Sn	nith Fieldh	ouse)		
48-69 69%			2 12 6 27 .222 16-23 69		Date: Mar 21,					
		<u>Total</u>	3 13 6 26 .269 16-25 63		Referees: Mail	e Jewke	es, Daphn	e Nelson	, Holly Tay	lor
	Tie scores 4 3 12		4 12 1 22 .500 16-18 88							
	Lead change 1 2 3	6	65-90 7	2%		<u>1</u>		1 Total		
					Tie scores			2 20		
					Lead change	2	1 1	1 5		

Volleyball Box Score The Automated ScoreBook 1-1-4 vs #3 RYII (Mar 24, 2017 at Provo, Utah)

Volleyball Box Score The Automated ScoreBook 1-1-4 vs #3 RYII (Mar 25, 2017 at Provo, Utah)

#1 Long Beach	1 State	e vs	#3	BYU	J (Ma	r 24	i, 201	.7 a	t Pr	ovo,	Uta	h)				#1 Long	Beach S	tat	e vs	#3	BYU	(Ma	ar 25	5, 20)17 a	it Pr	ovo	, Uta	h)	
			Att	ack	1		Serve	1	1	ВІ	ock	1	1							Att	ack		1	Ser	/e	1	В	lock		
# Long Beach State	s	K	Е	TA	Pct	Ast	SA SE	RE	Dig	BS I	BA BE	ВН	Pts	#	Lo	ong Beach Stat	e	s	K	E	TA	Pct	Ast	SA	SE RE	Dig	BS	BA BE	ВН	Pts
5 Kyle Ensing	5	9	7	39	.051	1	1 4	1	10	0	6 (0	13.0	5	Ky	/le Ensing		3	10	1	18	.500	0	1	6 0	7	0	1 (0	11.5
10 Josh Tuaniga	5	3	0	5	.600	53	0 7	' 0	11	0	2 1	. 1	4.0	10	Jo	sh Tuaniga		3	1	0	3	.333	41	0	2 0	4	0	1 (0	1.5
11 TJ DeFalco	5 2	25	8	50	.340	0	1 2	1	14	0	3 1	. C	27.5	11	TJ	DeFalco		3	13	4	27	.333	2	1	3 0	4	0	2 (0 (0	15.0
17 Amir Lugo-Rodriguez	5	8	0	11	.727	0	1 5	6 0	0	0	6 1	. C	12.0	17	Ar	nir Lugo-Rodrigue	z	3	7	1	9	.667	0	0	2 0	0	0	1 (0 (0	7.5
19 Bryce Yould	5	8	0	14	.571	0	0 4	0	0	0	5 1	. 0	10.5	19	Br	yce Yould		3	9	1	14	.571	0	0	2 0	2	0	3 (0	10.5
20 Andrew Whitt	5	8	4	31	.129	2	0 3	3 2	7	2	2 () (11.0	20	Ar	ndrew Whitt		3	8	0	15	.533	1	1	2 1	1	0	1 (0 (0	9.5
3 Matt Butler	5	0	0	0	.000	0	0 1	. 0	1	0	0 (0	0.0	3	M	att Butler		3	0	0	0	.000	0	0	0 0	1	0	0 (0	0.0
8 Curtis Stallings	1	0	0	0	.000	0	0 0	0 (0	0	0	0 () (0.0	4	Bj	arne Huus		3	0	0	0	.000	0	0	1 0	0	0	0 0	0	0.0
13 Davis Cannon	1	0	0	0	.000	0	0 0	0 (0	0	0	0 () (0.0	24	Er	ic Ensing		3	0	0	0	.000	0	0	3 0	0	0	0 0	0 (0	0.0
24 Eric Ensing	5	0	0	0	.000	0	2 2	2 0	0	0	0 () c	2.0	27	Ar	ndrew Sato		3	0	0	0	.000	1	0	0 0	6	0	0 0	0	0.0
27 Andrew Sato	5	1	0	1	1.000	2	0 0	1	11	0	0 () (1.0		To	tals		3	48	7	86	.477	45	3	21 1	25	0	9 (0	55.5
Totals	5	62	19	151	.285	58	5 28	5	54	2	24 4	1 1	81.0																	
																m Attack By Set									TOT	AL TE	AM BI	LOCKS	: 4.5	
Team Attack By Set								TOTA	L TEA	AM BL	OCKS	: 14.	0	_S	Set	K E TA Pct														
Set K E TA Pct Sideou															1	15 0 24 .625					SCORE			_1	2 :			Recor		
	75%			SCOR			1	2 :	3 4	5		n Rec			2	18 3 31 .484					Beach	State	(3)		25 2			15-2 N		
	5 76%				n State	(2)	25 2						2 MPSF		3	15 4 31 .355	16-22 7	'2%		BYU	(0)			21	22 2	12	1-3,	14-2 N	1PSF	
	4 58%		BYU	(3)			20 2	6 2	21	17	21-2	, 14-	1 MPSF				53-66	80%												
	2 86%																													
5 10 5 30 .167 11-17	7 64%																													
79-109	9 72%																													
																							I		1	1	D	11-	1	1

		75-105 7	2 /0																	1		Att	ack	1		Serv	ve		- 1	В	lock	I	I
					Att	ack	- 1		Ser	/e			E	Block			1	#	BYU s	s	ĸ	E	TA	Pct	Ast	SA	- 1	₹E	Dig		BA BE	ВН	Pts
#	BYU		s	K	Е	TA	Pct	Ast	SA	SE	RE	Dig	BS	BA	BE	вн	Pts	1	Price Jarman 3	3	5	0	6	.833	0	1	0	0	0	0	0 0	0	6.0
1	Price Jarman		5	9	0	12	.750	0	0	0	0	0	0	4	2	0	11.0	4	Leo Durkin 3	3	0	1	1	-1.000	30	0	1	0	6	0	1 0	0	0.5
4	Leo Durkin		3	0	1	1	-1.000	13	0	1	0	1	0	1	0	0	0.5	10	Jake Langlois 3	3	10	1	25	.360	0	0	2	1	5	0	1 1	. 0	10.5
10	Jake Langlois		5	20	5	44	.341	2	1	4	1	10	0	2	0	0	22.0	15	Brenden Sander 3	3	8	4	17	.235	0	0	4	0	5	0	0 0	0	8.0
15	Brenden Sander		5	13	6	38	.184	0	0	4	2	5	0	6	0	0	16.0	16	Tim Dobbert 2	2	5	3	12	.167	0	0	2	0	1	0	0 0	0	5.0
16	Tim Dobbert		5	12	5	33	.212	3	3	3	0	16	0	5	0	1	17.5	17	Joseph Grosh 2	2	0	0	3	.000	0	0	0	0	0	0	0 0	0	0.0
17	Joseph Grosh		5	1	2	7	143	0	0	3	0	2	0	4	0	0	3.0	3	Wil Stanley 3	3	0	0	0	.000	2	0	0	0	0	0	0 0	0	0.0
3	Wil Stanley		5	1	1	5	.000	36	1	4	0	5	0	0	0	0	2.0	5	Kiril Meretev 1	1	0	0	0	.000	0	0	0	0	0	0	0 0	0	0.0
5	Kiril Meretev		5	0	0	0	.000	0	0	0	0	1	0	0	0	0	0.0	8	Erik Sikes 3	3	0	0	0	.000	2	0	0	2	3	0	0 0	0	0.0
8	Erik Sikes		5	0	0	0	.000	0	0	0	2	13	0	0	0	0	0.0	13	Ben Patch 2	2	7	2	11	.455	0	0	3	0	4	0	2 1	. 0	8.0
13	Ben Patch		1	0	0	1	.000	0	0	0	0	0	0	0	0	0	0.0	19	Miki Jauhiainen 1	1	0	1	1	-1.000	0	0	0	0	0	0	3 1	. 0	1.5
19	Miki Jauhiainen		5	0	0	0	.000	0	0	1	0	0	0	1	0	0	0.5		Totals 3	3	35	12	76	.303	34	1	12	3	24	0	7 3	0	39.5

TA DIL CIA	_								.,								4 44 4 20 250 47 24				-											
eam Attack By Set								TO	TAL	TΕΔΙ	и ві	OCI	ks.	11 5			et K E TA Pct Sideout	Pc	t													
																т	eam Attack By Set								TO	TAL	TEAL	M BL	OCK:	S: 3	.5	
Totals	5	56	20	141	.255	54	5 2	20	5	53	0 :	23	2	1	72.5																	
Miki Jauhiainen	5	0	0	0	.000	0	0	1	0	0	0	1	0	0	0.5		Totals	3	35	12	76	.303	34	1	12	3	24	0	7	3	0	39.5
Ben Patch	1	0	0	1	.000	0	0	0	0	0	0	0	0	0	0.0	19	Miki Jauhiainen	1	0	1	1	-1.000	0	0	0	0	0	0	3	1	0	1.5
Erik Sikes	5	0	0	0	.000	0	0	0	2	13	0	0	0	0	0.0	13	Ben Patch	2	7	2	11	.455	0	0	3	0	4	0	2	1	0	8.0
Kiril Meretev	5	0	0	0	.000	0	0	0	0	1	0	0	0	0	0.0	8	Erik Sikes	3	0	0	0	.000	2	0	0	2	3	0	0	0	0	0.0
Wil Stanley	5	1	1	5	.000	36	1	4	0	5	0	0	0	0	2.0	5	Kiril Meretev	1	0	0	0	.000	0	0	0	0	0	0	0	0	0	0.0
Joseph Grosh	5	1	2	7	143	0	0	3	0	2	0	4	0	0	3.0	3	Wil Stanley	3	0	0	0	.000	2	0	0	0	0	0	0	0	0	0.0
Tim Dobbert	5	12	5	33	.212	3	3	3	0	16	0	5	0	1	17.5	17	Joseph Grosh	2	0	0	3	.000	0	0	0	0	0	0	0	0	0	0.0
Brenden Sander	5	13	6	38	.184	0	0	4	2	5	0	6	0	0	16.0		Tim Dobbert	2	5	3	12	.167	0	0	2	0	1	0	0	0	0	5.0
Jake Langlois	5	20	5	44	.341	2	1	4	1	10	0	2	0	0	22.0	15	Brenden Sander	3	8	4	17	.235	0	0	4	0	5	0	0	0	0	8.0
Leo Durkin	3	0	1	1	-1.000	13	0	1	0	1	0	1	0	0	0.5	10	Jake Langlois	3	10	1	25	.360	0	0	2	1	5	0	1	1	0	10.5

		ream Attack by Set	TOTAL TEAM BLOCKS: 3
Team Attack By Set	TOTAL TEAM BLOCKS: 11.5	Set K E TA Pct Sideout Pct	
Set K E TA Pct Sideout Pct		1 11 4 20 .350 17-24 70%	Site: Provo, Utah (Smith Fieldhouse)
1 12 7 26 .192 15-25 60%	Site: Provo, Utah (Smith Fieldhouse)	2 12 3 28 .321 19-25 75%	Date: Mar 25, 2017 Attend: 5783 Time: 2h 39m
2 10 4 24 .250 20-24 83%	Date: Mar 24, 2017 Attend: 5213 Time: 2h 42m	3 12 5 28 .250 15-24 62%	Referees: Mike Farrish, Maile Jewkes, Holly Taylor
3 11 3 29 .276 15-21 71%	Referees: Les Calles, Mike Farrish, Alyssa Kekauoha	51-73 69%	
4 18 4 42 .333 18-24 75%			<u>1 2 3 Total</u>
5 5 2 20 .150 11-15 73%	<u>1 2 3 4 5 Total</u>		Tie scores 15 16 5 36
79-109 72%	Tie scores 1 14 7 16 9 47		Lead change 4 3 2 9
	Lead change 0 3 3 3 0 9		

BYU VOLLEYBALL 2017 STATS

1.0

0.0

Volleyball Box Score The Automated ScoreBook #3 BYU vs UCSB (Apr 06, 2017 at Santa Barbara, Calif)

Price Jarman .000 .500 .294 .100 3.5 17.5 1 13 8 8 1 Jake Langlois Brenden Sander Tim Dobbert Joseph Grosh 22 17 20 17.5 14.5 9.0 5.5 0.0 0.0 4.0 2 0 0 9 Erik Sikes Andrew Lincoln Ben Patch Miki Jauhiainen .000 .000 .222 .000 1.000

Tear	n Ati	tac	k B	y Set			
Set	K	Ε	TΑ	Pct	Sideout	Pct	
1	12	5	22	.318	16-25	63%	
2	14	2	25	.480	17-24	70%	
3	9	5	20	.200	11-16	68%	
4	9	1	18	.444	13-16	81%	

57-81 70%

BYU

21

22

Leo Durkin

Christian Rupert

Mitchel Worthington

TOTAL TEAM BLOCKS: 12.0
 1
 2
 3
 4
 Team Records:

 24
 25
 25
 25
 22-3, 15-2 MPSF

 26
 23
 16
 15
 10-15, 5-12 MPSF
 SET SCORES BYU (3) UCSB (1)

		١		Att	tack			Sei	rve			E	Block	۱		
#	UCSB	s	K	E	TA	Pct	Ast	SA	SE	RE	Dig	BS	ВА	BE	вн	Pts
2	Casey McGarry	4	2	0	2	1.000	28	4	7	0	7	0	0	0	0	6.0
5	Keenan Sanders	4	8	4	26	.154	0	0	1	0	3	0	1	1	1	8.5
10	Jacob Delson	4	9	10	27	037	1	1	6	2	5	0	0	0	0	10.0
12	Corey Chavers	4	7	5	21	.095	1	0	4	4	2	0	2	0	0	8.0
13	Connor Drake	4	7	0	11	.636	0	1	0	0	0	0	0	0	0	8.0
24	Henri Cherry	4	3	1	6	.333	0	0	0	0	1	0	2	0	0	4.0
11	Grady Yould	2	0	0	1	.000	0	0	1	0	1	0	0	0	0	0.0
18	Parker Boehle	4	0	0	0	.000	3	0	0	4	3	0	0	0	0	0.0
19	Randy Deweese	3	0	0	0	.000	1	0	0	0	0	0	0	0	0	0.0
22	Roy McFarland	1	1	2	4	250	1	0	0	1	3	0	0	0	0	1.0
	Team									2						1
	Totals	4	37	22	98	.153	35	6	19	13	25	0	5	1	1	45.5

Team Attack By Set
 n Attack By Set

 K
 E TA
 Pct Sideout
 Pct

 14
 3 23
 .478
 17-25
 68%

 11
 3 22
 .364
 16-24
 66%

 6 11
 29
 -.172
 11-25
 43%

 6
 5
 24
 .042
 12-24
 50%

 56-98
 57%
 Set

TOTAL TEAM BLOCKS: 2.5

Site: Santa Barbara, Calif (Rob Gym) Date: Apr 06, 2017 Attend: 500 Time: 1:47 Referees: Tony Chan, Burt Fuller

10 5 3 1 Tie scores Lead change

Volleyball Box Score The Automated ScoreBook #3 BYU vs UCSB (Apr 07, 2017 at Santa Barbara, Calif)

				Att	tack			Sei	ve			E	Block			
#	BYU	s	K	E	TA	Pct	Ast	SA	SE	RE	Dig	BS	BA	BE	ВН	Pts
1	Price Jarman	3	6	0	8	.750	0	0	1	0	0	0	4	0	0	8.0
4	Leo Durkin	3	0	0	0	.000	36	0	1	0	0	0	2	0	0	1.0
10	Jake Langlois	3	9	1	19	.421	1	4	0	1	3	0	2	0	0	14.0
13	Ben Patch	3	14	6	28	.286	0	2	4	0	9	0	1	0	0	16.5
15	Brenden Sander	3	7	6	23	.043	0	0	3	0	0	0	1	0	0	7.5
17	Joseph Grosh	3	3	2	6	.167	0	0	2	0	0	0	1	1	0	3.5
5	Kiril Meretev	1	0	0	0	.000	0	0	1	0	0	0	0	0	0	0.0
8	Erik Sikes	3	0	0	0	.000	2	0	0	1	15	0	0	0	0	0.0
	Totals	3	39	15	84	.286	39	6	12	2	27	0	11	1	0	50.5

 Team Attack By Set

 Set
 K
 E TA
 Pct Sideout
 Pct

 1
 13
 6 29
 .241
 17-22
 77%

 2
 10
 3 23
 .304
 11-15
 73%
 6 32 .312

16-21 76% 44-58 75%

TOTAL TEAM BLOCKS: 5.5

TOTAL TEAM BLOCKS: 8.5

0

TOTAL TEAM BLOCKS: 5.0

6.0 13.5 10.5 3.5

6.0 19.0

0.0

Team Records: 23-3, 16-2 MPSF 10-16, 5-13 MPSF SET SCORES UCSB (0) 22 14 21

		- 1		Att	ack			Se	rve			E	Block	k		
#	UCSB	s	K	E	TA	Pct	Ast	SA	SE	RE	Dig	BS	BA	BE	ВН	Pts
2	Casey McGarry	2	1	1	2	.000	13	0	3	0	3	0	0	0	0	1.0
5	Keenan Sanders	3	9	4	22	.227	0	0	1	0	3	0	4	2	0	11.0
10	Jacob Delson	3	6	8	21	095	1	0	2	0	6	0	3	0	0	7.5
12	Corey Chavers	3	6	2	20	.200	1	1	3	3	2	0	1	0	1	7.5
13	Connor Drake	3	3	0	8	.375	0	1	0	0	0	0	6	0	0	7.0
24	Henri Cherry	3	2	1	4	.250	0	0	2	0	0	1	0	1	0	3.0
6	Grady Zant	2	0	0	0	.000	0	0	0	0	0	0	0	0	0	0.0
8	Brandon Hopper	1	0	0	0	.000	0	0	1	0	0	0	0	0	0	0.0
11	Grady Yould	1	0	0	0	.000	0	0	0	0	0	0	0	0	0	0.0
16	Hayden Boehle	1	0	0	1	.000	0	0	0	0	0	0	0	0	0	0.0
18	Parker Boehle	3	0	0	0	.000	2	0	0	2	9	0	0	0	0	0.0
19	Randy Deweese	2	1	0	1	1.000	8	0	0	0	1	0	1	1	0	1.5
	Team									1						
	Totals	3	28	16	79	.152	25	2	12	6	24	1	15	4	1	38.5

 Team Attack By Set

 Set
 K
 E TA
 Pct Sideout

 1
 6
 5
 22
 .045
 17-25

 2
 10
 6
 29
 .138
 10-24

 3
 12
 5
 28
 .250
 16-25
 17-25 68% 10-24 41% 16-25 63%

43-74 58%

Site: Santa Barbara, Calif (Thunderdome) Date: Apr 07, 2017 Attend: 1150 Time: 1:32 Referees: Burt Fuller

Tie scores Lead change 2

Volleyball Box Score

The Automated ScoreBook #3 Hawai'i vs #2 BYU (Apr 20, 2017 at Long Beach, Calif.)

28

0

16

0

.222 .333 TA

.615

.833 .464 .000

.000

Volleyball Box Score The Automated ScoreBook #9 Stanford vs #3 BYU (Apr 15, 2017 at Provo, Utah)

				Att	tack			Se	rve			E	Block	k		
#	Stanford	s	K	E	TA	Pct	Ast	SA	SE	RE	Dig	BS	ВА	BE	ВН	Pts
3	Bischoff, Paul	3	1	0	1	1.000	25	0	4	0	3	0	0	0	0	1.0
5	Vega, Gabriel	3	12	4	25	.320	0	0	3	1	11	0	2	0	0	13.0
13	Rakestraw, Kevin	3	4	2	9	.222	0	0	1	0	1	0	1	0	1	4.5
18	Jones, Clay	3	4	5	13	077	0	0	1	1	2	0	0	1	0	4.0
19	Thoenen, Jacob	3	3	0	6	.500	0	0	3	0	0	0	1	0	1	3.5
21	McCall, Colin	3	7	6	23	.043	0	0	1	4	5	0	0	0	0	7.0
1	Dagostino, Kyle	3	0	0	0	.000	0	1	2	1	3	0	0	0	0	1.0
6	Dervay, Russell	1	0	0	0	.000	0	0	1	0	0	0	0	0	0	0.0
10	Enriques, Evan	3	0	0	0	.000	5	0	0	0	2	0	0	0	0	0.0
12	Ewert, Jordan	2	0	0	0	.000	0	0	1	0	0	0	0	0	0	0.0
	Totals	3	31	17	77	182	30	1	17	7	27	0	4	- 1	2	34.0

Team Attack By Set K E TA Pct Sideout Pct
12 5 28 .250 18-25 72%
10 5 26 .192 13-24 54%
9 7 23 .087 14-25 56%

SET SCORES Stanford (0) BYU (3) 1 2 3 19 21 18 Team Records: 13-13, 8-10 MPSF 24-3, 16-2 MPSF 25 25 25

16 Rado Parapunov Totals Team Attack By Set

Hawai'i
3 Brett Rose
4 Stijn van T

10 J. Franciskovic 15 Patrick Gasman 21 Kupono Fey 1 Joe Worsley 14 Larry Tuileta

Brett Rosenmeier Stijn van Tilburg Hendrik Mol

 Set
 K
 E TA
 Pct
 Sideout
 Pct

 1
 16
 2
 30
 .467
 18-23
 78%

 2
 15
 4
 28
 .393
 16-23
 69%

 3
 17
 3
 33
 .424
 15-23
 65%

TOTAL TEAM BLOCKS: 7.5

1 2 325 25 25
22 23 22 SET SCORES 26-4 24-4 Hawai'i (3) BYU (0)

		-		Att	ack			Sei	rve			E	Block	(
#	BYU	s	K	Е	TA	Pct	Ast	SA	SE	RE	Dig	BS	ВА	BE	ВН	Pts
1	Price Jarman	3	4	2	9	.222	0	0	0	0	0	0	2	0	0	5.0
4	Leo Durkin	3	0	0	1	.000	27	0	1	0	5	0	2	0	2	1.0
10	Jake Langlois	3	5	1	17	.235	0	2	1	0	4	0	3	1	0	8.5
15	Brenden Sander	3	7	2	12	.417	0	3	4	0	4	0	0	0	0	10.0
16	Tim Dobbert	3	13	4	27	.333	0	2	3	0	3	0	4	1	0	17.0
17	Joseph Grosh	3	3	0	7	.429	1	0	2	0	0	0	6	1	1	6.0
3	Wil Stanley	2	0	0	0	.000	0	0	2	0	0	0	0	0	0	0.0
5	Kiril Meretev	1	0	0	0	.000	0	0	0	0	0	0	0	0	0	0.0
8	Erik Sikes	3	0	0	0	.000	1	0	0	1	8	0	0	0	0	0.0
	Totals	3	32	9	73	.315	29	7	13	1	24	0	17	3	3	47.5

Team Attack By Set
 Set
 K
 E TA
 Pct Sideout
 Pct

 1
 10
 4
 23
 .261
 18-19
 94%

 2
 8
 4
 27
 .148
 14-22
 63%

 3
 14
 1
 23
 .565
 14-18
 77%
 TOTAL TEAM BLOCKS: 8.5

TOTAL TEAM BLOCKS: 2.0

Site: Provo, Utah (Smith Fieldhouse) Date: Apr 15, 2017 Attend: 2982 Time: 1h 29m Referees: Ron Stahl, Mike Farrish, Alyssa Kekauoha

3 Total 0 12 0 4 <u>2</u> 10 $\begin{array}{cc} & \underline{\mathbf{1}} \\ \text{Tie scores} & 2 \\ \text{Lead change} & 0 \end{array}$

				Att	tack	1		Sei	ve			E	Block	۱ ا		
#	BYU	s	K	E	TA	Pct	Ast	SA	SE	RE	Dig	BS	ВА	BE	вн	Pts
1	Price Jarman	3	3	1	4	.500	0	0	1	0	4	0	2	0	0	4.0
4	Leo Durkin	3	0	0	1	.000	40	0	0	0	2	0	1	0	2	0.5
10	Jake Langlois	3	15	3	26	.462	2	0	2	1	2	1	1	0	0	16.5
13	Ben Patch	3	14	4	26	.385	0	0	2	0	1	0	0	1	0	14.0
15	Brenden Sander	3	11	4	22	.318	0	3	2	1	5	0	2	0	0	15.0
17	Joseph Grosh	3	2	0	6	.333	0	0	2	0	1	0	2	1	0	3.0
3	Wil Stanley	2	0	0	0	.000	0	0	0	0	0	0	0	0	0	0.0
5	Kiril Meretev	2	0	0	0	.000	0	0	0	0	0	0	0	0	0	0.0
8	Erik Sikes	3	0	0	0	.000	1	0	0	1	7	0	0	0	0	0.0
16	Tim Dobbert	2	0	0	0	.000	0	0	0	0	0	0	0	0	0	0.0
	Team									1						
	Totals	3	45	12	85	.388	43	3	9	4	22	1	8	2	2	53.0

K E TA Pct Sideout Pct
12 3 23 .391 16-23 69%
16 6 32 .312 16-25 63%
17 3 30 .467 14-24 58% 14-24 58% 46-72 63%

Site: Long Beach, Calif. (Walter Pyramid) Date: Apr 20, 2017 Attend: Time: 1:41 Referees: Tony Chan, Ray Mink, Louis Ventura Hawai'i advance to MPSF Finals on Saturday

Tie scores 17 19 5 41 Lead change 6 8 7

BYU VOLLEYBALL 2017 STATS

The Automated ScoreBook BYU Combined Team Statistics (as of Apr 20, 2017) All matches

Overall record: 24-4 Conf: 16-2 Home: 14-2 Away: 10-1 Neutral: 0-1

				F	Attack			S	et ,		Serve			Di	g ,		В	locking				
##	Player	sp	k	k/s	е	ta	pct	а	a/s	sa	se	sa/s	re	dig	dig/s	bs	ba	total	blk/s	be	bhe	points
1	Price Jarman	83	132	1.59	21	238	.466	8	0.10	10	15	0.12	0	37	0.45	6	74	80	0.96	9	0	185.0
10	Jake Langlois	86	329	3.83	90	670	.357	16	0.19	47	64	0.55	34	119	1.38	3	53	56	0.65	6	2	405.5
13	Ben Patch	47	212	4.51	68	405	.356	4	0.09	8	51	0.17	1	66	1.40	1	22	23	0.49	3	0	232.0
6	Zach Eschenberg	3	4	1.33	1	9	.333	0	0.00	0	1	0.00	0	4	1.33	0	1	1	0.33	0	0	4.5
21	Christian Rupert	4	2	0.50	0	6	.333	0	0.00	0	0	0.00	0	1	0.25	0	0	0	0.00	0	0	2.0
17	Joseph Grosh	89	84	0.94	26	183	.317	8	0.09	13	55	0.15	0	31	0.35	2	80	82	0.92	5	1	139.0
19	Miki Jauhiainen	53	21	0.40	8	45	.289	6	0.11	7	18	0.13	0	9	0.17	3	38	41	0.77	4	0	50.0
15	Brenden Sander	77	221	2.87	87	486	.276	14	0.18	28	82	0.36	22	79	1.03	3	44	47	0.61	3	0	274.0
5	Kiril Meretev	36	38	1.06	16	82	.268	1	0.03	5	9	0.14	7	20	0.56	0	12	12	0.33	2	1	49.0
16	Tim Dobbert	76	161	2.12	66	365	.260	12	0.16	14	41	0.18	0	77	1.01	4	45	49	0.64	5	1	201.5
3	Wil Stanley	46	5	0.11	2	12	.250	121	2.63	6	23	0.13	0	11	0.24	0	2	2	0.04	0	1	12.0
14	Storm Fa'agata	25	43	1.72	20	108	.213	3	0.12	7	22	0.28	7	31	1.24	0	13	13	0.52	4	0	56.5
24	Tanner Skabelund	4	8	2.00	5	16	.188	1	0.25	0	6	0.00	0	2	0.50	0	0	0	0.00	0	0	8.0
4	Leo Durkin	91	22	0.24	15	57	.123	960	10.55	12	34	0.13	3	109	1.20	5	53	58	0.64	1	7	65.5
7	Taylor Richards	3	0	0.00	0	0	.000	0	0.00	0	0	0.00	0	0	0.00	0	0	0	0.00	0	0	0.0
9	Andrew Lincoln	27	1	0.04	1	3	.000	8	0.30	2	6	0.07	0	5	0.19	0	0	0	0.00	0	0	3.0
8	Erik Sikes	60	0	0.00	0	0	.000	26	0.43	0	0	0.00	13	154	2.57	0	0	0	0.00	0	0	0.0
22	Mitchel Worthington	42	0	0.00	0	0	.000	17	0.40	0	0	0.00	16	68	1.62	0	0	0	0.00	0	0	0.0
	BYU	97	1283	13.23	426	2685	.319	1205	12.42	159	427	1.64	110	823	8.48	27	437	245.5	2.53	42	13	1687.5
	Opponents	97	1139	11.74	491	2677	.242	1080	11.13	110	419	1.13	159	802	8.27	28	348	202.0	2.08	58	19	1451.0

Team Statistics	BYU	OPP
ATTACK		
Kills	1283	1139
Errors	426	491
Total Attacks	2685	2677
Attack Pct	.319	.242
Kills/Set	13.2	11.7
SET		
Assists	1205	1080
Attempts	2633	2679
Assist Pct	.458	.403
Assists/Set	12.4	11.1
SERVE		
Aces	159	110
Errors	427	419
Attempts	2366	2143
Serve Pct	.820	.804
Aces/Set	1.6	1.1
SERVE RECEPTIONS		
Errors	110	159
Errors/Set	1.1	1.6
Attempts	1722	1935
Reception Pct	.936	.918
DEFENSE		
Digs	823	802
Digs/Set	8.5	8.3
BLOCKING	0.0	0.0
Block Solo	27	28
Block Assist	437	348
Total Blocks	245.5	202.0
Blocks/Set	2.5	2.1
Block Errors	42	58
Ball handling errors	13	19
ATTENDANCE		
Total	57567	8490
Dates/Avg Per Date	16/3598	11/772
Neutral site #/Avg	1/0	
Current win streak	0	-
Home win streak	1	-

Date	Opponent		Score	Score by set	Att.
Jan 06	at #6 Lewis	W	3-0	27-25,27-25,25-22	981
Jan 07	at #11 Loyola Chicago	L	1-3	20-25,22-25,25-22,31-33	604
Jan 12	MCKENDREE	W	3-0	25-16,25-19,25-20	1830
Jan 13	CONCORDIA IRVINE	W	3-0	25-23,25-17,26-24	2814
Jan 14	MCKENDREE	W	3-0	25-23,25-22,25-17	2665
*Jan 19	at #14 CSUN	W	3-1	23-25,25-20,25-17,25-15	598
*Jan 20	at #14 CSUN	W	3-1	26-24,25-15,22-25,26-24	489
*Jan 27	#7 UC IRVINE	L	2-3	23-25,26-28,34-32,25-21,12-15	3029
Jan 28	#7 UC IRVINE	W	3-0	25-21,25-18,28-26	2636
*Feb 03	#2 UCLA	W	3-2	28-26,25-23,13-25,22-25,18-16	4047
*Feb 04	#2 UCLA	W	3-0	25-13,25-23,31-29	4582
*Feb 10	at USC	W	3-0	27-25,25-17,25-16	700
*Feb 17	UC SAN DIEGO	W	3-0	25-21,26-24,25-23	3878
Feb 18	UC SAN DIEGO	W	3-0	27-25,25-21,25-22	3707
*Feb 23	at #8 Stanford	W	3-0	25-21,25-20,25-21	550
*Feb 24	at #8 Stanford	W	3-1	25-19,23-25,25-23,26-24	1339
*Mar 03	CAL BAPTIST	W	3-1	25-16,25-17,28-30,25-15	4142
*Mar 10	at #9 Pepperdine	W	3-0	25-23,25-23,25-17	637
*Mar 11	at #9 Pepperdine	W	3-0	25-22,25-22,26-24	942
*Mar 17	#4 HAWAI'I	W	3-0	28-26,25-18,25-20	4544
*Mar 18	#4 HAWAI'I	W	3-0	25-19,25-23,28-26	3555
Mar 21	PRINCETON	W	3-1	25-23,25-23,21-25,25-18	2160
*Mar 24	#1 LONG BEACH STATE	W	3-2	20-25,26-24,25-20,21-25,17-15	5213
*Mar 25	#1 LONG BEACH STATE	L	0-3	21-25,22-25,21-25	5783
*Apr 06	at UCSB	W	3-1	24-26,25-23,25-16,25-15	500
*Apr 07	at UCSB	W	3-0	25-22,25-14,25-21	1150
Apr 15	#9 STANFORD	W	3-0	25-19,25-21,25-18	2982
Apr 20	vs #3 Hawai'i	L	0-3	22-25,23-25,22-25	0

Record in 3-set matches:16-2 • Record in 4-set matches:6-1 • Record in 5-set matches:2-1

BYU VOLLEYBALL 2017 TV ROSTER




Sam Cagle #20 Freshman, MB



Tim Dobbert #16 Junior, OPP



Leo Durkin #4 Junior, S



Freshman, OH



Zach Eschenberg #6 Storm Fa'agata #14 Freshman, OH



Joseph Grosh #17 Senior, MB



Price Jarman #1 Junior, MB




Miki Jauhiainen #19 Freshman, MB



Jacob Komenda #2 Freshman, OPP



Jake Langlois #10 Senior, OH



Andrew Lincoln #9 Freshman, S



Kiril Meretev #5 Senior, OH



Ben Patch #13 Junior, OPP



Taylor Richards #7 Sophomore, DS/L



Christian Rupert #21 Sophomore, MB




Brenden Sander #15 Erik Sikes #8 Junior, OH



Junior, DS/L



Tanner Skabelund #24 Freshman, OH



Wil Stanley #3 Freshman, S



Mitchel Worthington #22 Freshman, DS/L