Royce Hinton, BYU Athletic Communications | O: (801) 422-8999 | mvolleyball_sid@byu.edu | twitter: @byuvolleyball, @byucougars

| | | BYU 2017 SCF | EDULE | |
|---|---|--|---|--|
| Date | | Opponent | Time/Result | t TV |
| 1/6 1/7 1/12 1/13 1/14 1/19 1/20 | Fri Sat Thu Fri Sat Thu Fri | Concordia Irvine McKendree | W 3-0 L 1-3 W 3-0 W 3-0 W 3-0 W 3-1 W 3-1 | ESPN3 TheW.tv TheW.tv BYUtv |
| 1/27 1/28 | Fri Sat | No. 7 UC Irvine* No. 7 UC Irvine | L 2-3 W 3-0 | BYUtv TheW.tv |
| 2/3 2/4 2/10 2/17 2/18 2/23 | Fri Sat Fri Fri Sat Thu | No. 2 UCLA* No. 2 UCLA* USC* UC San Diego* UC San Diego Stanford* | 7 p.m. MST 7 p.m. MST 7 p.m. PST 7 p.m. MST 6 p.m. MST 7 p.m. PST | TheW.tv |
| 3/3 3/10 3/11 3/17 3/18 3/21 3/24 3/25 | Fri Fri Sat Fri Sat Tues Fri Sat | Cal Baptist* Pepperdine* Pepperdine* Hawai'i* Hawai'i* Princeton Long Beach State* Long Beach State* | 7 p.m. PST 7 p.m. MST 7 p.m. PST 7 p.m. PST 7 p.m. PST 7 p.m. MDT 7 p.m. MDT 7 p.m. MDT 7 p.m. MDT 8 p.m. MDT | TheW.tv TheW.tv BYUtv BYUtv BYUtv BYUtv |
| 4/6 4/7 | Thu Fri | UC Santa Barbara* UC Santa Barbara* | 7 p.m. PDT 7 p.m. PDT | BYUtv |

Bold – home matches * – MPSF matches



TEAM COMPARISON

| BYU | CATEGORY | UCLA |
|---------------|--------------------|---------------|
| 7-2, 2-1 MPSF | W-L | 9-1, 6-0 MPSF |
| 7-2 | Last 10 | 9-1 |
| 4-1 | Last 5 | 5-0 |
| 32 | Sets | 32 |
| 422 | Kills | 404 |
| 13.19 | Kills Per Set | 12.62 |
| 11.12 | Opp. Kills Per Set | 10.62 |
| .312 | Hitting % | .357 |
| .227 | Opp. Hitting % | .197 |
| 12.31 | Assists Per Set | 11.69 |
| 1.72 | Aces Per Set | 1.84 |
| 7.84 | Digs Per Set | 8.62 |
| 7.44 | Opp. Digs Per Set | 7.94 |
| 2.33 | Blocks Per Set | 2.62 |
| 10 | Solo Blocks | 8 |
| 129 | Block Assists | 152 |

HOME

No. 4 BYU COUGARS (7-2, 2-1 MPSF)

| Head Coach | . Shawn Olmstead |
|-----------------|------------------|
| Alma Mater | BYU, 2005 |
| Career | 34-6 (.850) |
| Record at BYU | same |
| Year at BYU | 2nd |
| Record vs. UCLA | 3-0 |
| | |

GAME INFORMATION

| First serve | 7:05 p.m. MST |
|-----------------|----------------------------|
| TV | BYUtv |
| TalentJa | arom Jordan (play-by-play) |
| | Steve Vail (analyst) |
| | Lauren Francom (sideline) |
| Radio | BYU Radio |
| Video streaming | BYUtv.org |
| Audio streaming | BYURadio.org |
| Live Stats | BYUcougars.com |
| | |

SERIES INFORMATION

| BYU leads UCLA31-31 |
|---|
| Last Meeting BYU, 3-1 F |
| Series History H: 19-10/A: 11-20/N: 1-1 |
| |

AWAY

No. 2 UCLA BRUINS (9-1, 6-0 MPSF)

| Head Coach John Sperav |
|----------------------------|
| Alma Mater UCLA, 1995 |
| Career 285-155 (.648 |
| Record at UCLA 86-44 (.662 |
| Year at UCLA 5tl |
| Record vs. BYU 2-8 |

BYU STORYLINES

- Last meetings. The Cougars are an even 31-31 all-time facing off against the Bruins. BYU won the last two meetings in Los Angeles last year as well as in the championship match of the MPSF Tournament at home all in four sets. The Cougars are 19-10 when facing the Bruins at home.
- · New faces. BYU volleyball welcomes eight newcomers to the squad this season: seven freshmen and a sophomore. Additionally, the Cougars return two redshirt freshmen from last year.
- Home sweet home. BYU is 60-7 at home since the start of the 2013 season.
- Junior corps. The Cougars return six juniors to the team this year all of which started at least one match
- All-Americans. BYU returns four AVCA All-Americans from last season, including first-teamers Ben Patch and Brenden Sander, second-teamer Jake Langlois and Honorable Mention honoree Leo Durkin.
- National rankings. The Cougars are currently ranked second nationally in kills per set (13.19), fourth in assists per set (12.31), sixth in match W-L percentage (.778), seventh in aces per set (1.72), ninth in hitting percentage (.312), 11th in attacks per set (26.84) and 11th in blocks per set (2.33). Ben Patch ranks first nationally in atticks per set (9.32), first in kills per set (4.75) and second in points per set (5.25). Leo Durkin ranks fourth in assists per set (10.94) and Jake Langlois ranks sixth in aces per set (0.64).

BYU ROSTER

| No. | Name | Ht. | Pos. | Class | Hometown/Last school |
|-----|-----------------------|-------|------|-------|--|
| 1 | Price Jarman | 6-9 | MB | Jr. | Las Vegas, Nev./Bonanza HS |
| 2 | Jacob Komenda | 6-8 | OPP | Fr. | Mesa, Ariz./Mesa HS |
| 3 | Wil Stanley | 6-4 | S | Fr. | Honolulu, Hawai'i/Punahou HS |
| 4 | Leo Durkin | 6-4 | S | Jr. | Las Vegas, Nev./Centennial HS |
| 5 | Kiril Meretev | 6-8 | OH | Sr. | Saedinenie, Bulgaria/Math HS |
| 6 | Zach Eschenberg | 6-6 | OH | Fr. | Newbury Park, Calif./Newbury Park HS |
| 7 | Taylor Richards | 6-2 | LIB | So. | Provo, Utah/Timpanogos HS |
| 8 | Erik Sikes | 6-2 | LIB | Jr. | Laguna Niguel, Calif./Santa Margarita Catholic |
| 9 | Andrew Lincoln | 6-7 | S | Fr. | Phoenix, Ariz./Brophy College Preporatory |
| 10 | Jake Langlois | 6-10 | OH | Sr. | San Jose, Calif./Santa Teresa HS |
| 13 | Ben Patch | 6-9 | OPP | Jr. | Provo, Utah/Provo HS |
| 14 | Storm Fa'agata-Tufuga | a 6-3 | OH | Fr. | Long Beach, Calif./Lakewood HS |
| 15 | Brenden Sander | 6-4 | OH | Jr. | Huntington Beach, Calif./Huntington Beach Union HS |
| 16 | Tim Dobbert | 6-10 | OPP | Jr. | Aichelberg, Germany/Claude Dornier Schule |
| 17 | Joseph Grosh | 6-7 | MB | Sr. | Danville, Calif./San Ramon Valley HS |
| 19 | Miki Jauhiainen | 6-7 | MB | Fr. | Tampere, Finland/Kuortane HS |
| 20 | Sam Cagle | 6-6 | MB | Fr. | Escondido, Calif./San Pasqual HS |
| 21 | Christian Rupert | 6-7 | MB | So. | Chalfont, Pa./Central Bucks HS West |
| 22 | Mitchel Worthington | 5-8 | LIB | Fr. | Mesa, Ariz./Desert Ridge HS |
| 24 | Tanner Skabelund | 6-11 | OH | Fr. | Stevenson Ranch, Calif./West Ranch HS |
| | | | | | |

Head coach: Shawn Olmstead Assistant coaches: Luka Slabe, Jaylen Reyes Statistical analyst: Chelsea Nitta Athletic trainer: Blain Empey

Pronunciations

Zach Eschenberg Miki Jauhiainen Tanner Skabelund Luka Slabe Jaylen Reyes

ES-ken-burg ME-key yhow-HE-eye-nen SCAB-uh-lund SLAH-bay RAY-uhs

Storm Fa'agata-Tufuga FAH-gah-tuh tah-FOO-guh Lang-LOYS Jake *Langlois* KIHŘ-ee-ahl Kiril Meretev

GRAWSH

Joseph Grosh

BYU VOLLEYBALL TEAM NOTES

סחוס חוווכע באכתפ

| 2017 QUICK FACTS |
|---|
| Location Provo, Utah 84602 |
| Elevation |
| Enrollment |
| FoundedOctober 15, 1875 |
| OwnedLDS Church |
| Nickname |
| Mascot |
| Colors Dark Blue and White |
| Arena Smith Fieldhouse (5,000) |
| Court |
| BYU President Kevin J Worthen (BYU, 1979) |
| Athletics Director Tom Holmoe (BYU, 1983) |
| Head Coach Shawn Olmstead (BYU, 2005) |
| Seasons Second year |
| Career Record |
| Record at BYU |
| Assistant coaches Luka Slabe |
| Jaylen Reyes |
| Statistical analyst Chelsea Nitta |
| 2016 Overall Record |
| 2016 MPSF Record |
| 2015 Overall Record |
| 2015 MPSF Record |
| Final 2016 National Ranking |
| Starters Returning/Lost |
| Letterwinners Returning/Lost 10/6 |
| Newcomers |
| National Championships 3 (1999, 2001, 2004) |
| Winning Seasons |
| MPSF Championships5 |
| AVCA All-America Citations |
| First Year of Volleyball |
| All-time Record |
| |

VOLLEYBALL CONTACT

| Volleyball SID | Royce Hinton |
|-------------------------------|---------------------------|
| Office | |
| Cell | 801-602-4155 |
| Email | . mvolleyball_sid@byu.edu |
| Secondary contact | Brett Pyne |
| Office | 801-422-4912 |
| Email | brett_pyne@byu.edu |
| Media Relations Main Office . | |
| Media Relations Fax | |
| Website | www.byucougars.com |
| Twitter @BY | Ucougars, @BYUvolleyball |
| Facebook fa | acebook.com/byuvolleyball |
| Address 30 Smith Fie | Idhouse, Provo, UT 84602 |

WEEKLY RELEASE

No. 4 BYU to host No. 2 UCLA

PROVO, Utah - No. 4 BYU men's volleyball stays at the Smith Fieldhouse this week, hosting No. 2 UCLA for a pair of Mountain Pacific Sports Federation matches.

Last Time Out

The Cougars (7-2, 2-1 MPSF) fell at home in five sets to No. 7 UC Irvine in a league match before beating them the next night in three as a part of nonconference play. Jake Langlois led the Cougars, averaging 3.63 kills, 1.13 digs, 0.88 blocks and 0.63 aces per set.

No. 2 UCLA

- BYU faces off against UCLA (9-1, 6-0 MPSF) Friday, Feb. 3, and Saturday, Feb. 4, with both matches beginning at 7 p.m. MST.
- The Cougars and Bruins are tied in the overall series history 31-31.
- BYU holds a 19-10 record against UCLA when playing at home.
- The Cougars won the two meetings in Los Angeles last year as well as at home in the MPSF Tournament championship match - all in four sets.
- The Bruins' only loss so far this year came at the hands of the reigning NCAA Champion Ohio State.

Additional Match Info

The late Carl McGown, former BYU men's volleyball head coach, will be honored prior to the start of Friday's

Friday's match will be broadcast live on BYUtv and simulcast on BYU Radio - Sirius XM 143. Saturday's will be streamed on TheW.tv. Links to video/audio as well as live stats can be found on the BYU men's volleyball schedule page.

| RETURNING STARTER | NEWCOMERS (8) | | | | | | |
|--------------------|---------------|-------|-----|-----------------------|--------|----------|--------|
| Leo Durkin | Jr. | 6-4 | S | Sam Cagle | Fr. | 6-6 | MB |
| Price Jarman | Jr. | 6-9 | MB | Zach Eschenberg | Fr. | 6-6 | OH |
| Jake Langlois | Sr. | 6-10 | OH | Storm Fa'agata-Tufuga | Fr. | 6-3 | ОН |
| Ben Patch | Jr. | 6-9 | OPP | Miki Jauhiainen | Fr. | 6-7 | MB |
| Brenden Sander | Jr. | 6-4 | OH | Jacob Komenda | Fr. | 6-8 | OPP |
| Erik Sikes | Jr. | 6-2 | LIB | Taylor Richards | So. | 6-2 | LIB |
| STARTERS LOST (1) | | | | Wil Stanley | Fr. | 6-4 | S |
| Michael Hatch | Sr. | 6-8 | MB | Mitchel Worthington | Fr. | 5-8 | LIB |
| RETURNING LETTERW | /INN | ERS (| 10) | BREAKDOWN BY GEO | GRAF | PHY | |
| Tim Dobbert | Jr. | 6-10 | OPP | Bulgaria (1) | Finla | ٠, | |
| Leo Durkin | Jr. | 6-4 | S | Kiril Meretev | Miki J | auhiain | en |
| Joseph Grosh | Sr. | 6-7 | MB | Arizona (3) | Germ | any (1) |) |
| Price Jarman | Jr. | 6-9 | MB | Jacob Komenda | Tim D | obbert | |
| Jake Langlois | Sr. | 6-10 | OH | Andrew Lincoln | Hawa | ii'i (1) | |
| Kiril Meretev | Sr. | 6-8 | OH | Mitchel Worthington | Wil St | anley | |
| Ben Patch | Jr. | 6-9 | OPP | California (8) | Neva | da (2) | |
| Christian Rupert | So. | 6-7 | MB | Sam Cagle | Leo D | urkin | |
| Brenden Sander | Jr. | 6-4 | OH | Zach Eschenberg | Price | Jarman | ı |
| Erik Sikes | | 6-2 | LIB | Storm Fa'agata-Tufuga | Penn | sylvani | ia (1) |
| LETTERWINNERS LOS | T (6 |) | | Joseph Grosh | Christ | ian Rup | pert |
| Evan Chang | Sr. | 6-0 | LIB | Jake Langlois | Utah | (2) | |
| Michael Hatch | Sr. | 6-8 | MB | Brenden Sander | Ben P | atch | |
| Carson Heninger | Sr. | 6-5 | OPP | Erik Sikes | Taylor | Richar | ds |
| Tyler Hutchins | Sr. | 6-4 | OH | Tanner Skabelund | | | |
| Robbie Sutton | Sr. | 6-6 | S | BREAKDOWN BY CLA | SS | | |
| Matt Underwood | Sr. | 6-6 | OPP | Senior: 3 | | | |
| OTHERS RETURNING (| | | | Junior: 6 | | | |
| Andrew Lincoln | Fr. | 6-7 | S | Sophomore: 2 | | | |
| Tanner Skabelund | Fr. | 6-11 | ОН | Freshman: 9 | | | |

BYU SEASON RECORDS/COACHES POLL

| 2017 BYU TEAM HIGHS | |
|--|----------------------------|
| KILLS | ASSISTS |
| 3 games | 3 games |
| 5 games 58 vs. UCI (1/27) | 5 games 53 vs. UCI (1/27) |
| ATTEMPTS | DIGS |
| 3 games 92 vs. CUI (1/13) | 3 games 30 vs. CUI (1/13) |
| 4 games | 4 games |
| , , | 5 games 32 vs. UCI (1/27) |
| HIT PERCENTAGE 3 games | BLOCKS |
| 4 games | 3 games 9.0 vs. MCK (1/12) |
| 5 games248 vs. UCI (1/27) | 4 games |
| | , , |
| | |
| 2017 BYU Records When | |
| Facing ranked opponents | |
| Facing unranked opponents | 3-0 |
| In three sets | 5-0 |
| In four sets | |
| In five sets | 0-1 |
| In first set of the match | 6-3 |
| In second set of the match | |
| In third set of the match | |
| In fourth set of the match | |
| | |
| Winning first set | |
| Opponent wins first set | 1-2 |
| Recording more kills | 7-1 |
| Opponent records more kills | 0-1 |
| Opponent and BYU record equal numb | er of kills0-0 |
| Recording higher hitting percentage | 7-1 |
| Opponent records higher hitting percen | tage1-0 |
| Opponent and BYU record equal hitting | percentage0-0 |
| Hitting .300+ | 6-0 |
| Opponent hits .300+ | |
| Three or more Cougars record 10+ kills | 0.1 |
| Three or more opponents record 10+ kills | |
| • • | |
| Out-blocking opponent Opponent out-blocks BYU | 3-1 |
| Opponent and BYU record equal numb | |
| | |
| Recording 12.0+ blocks Opponent records 12.0+ blocks | 1-1 |
| Opponent records 12.0+ blocks | 1-2 |
| Recording more digs | 4-0 |
| Opponent records more digs | |
| Opponent and BYU record equal numb | er of digsU-U |
| In January | 7-2 |
| In February | 0-0 |
| | 0-0 |
| ! | 0-0 |
| • | |
| Last 10 matches Current Streak | |
| Longest win streak in 2016 | |
| | |
| Playing on Tuesday | 0-0 |
| Playing on Triursday | 3-1 |
| Playing on Saturday | |

2017 BYU INDIVIDUAL HIGHS

| KILLS 3 games 17, Patch vs. LU (1/6) 4 games 25, Patch vs. LUC (1/7) 5 games 17, Langlois vs. UCl (1/27) |
|---|
| ATTEMPTS 3 games |
| HIT PERCENTAGE (min. 8 attempts) 3 games |
| ASSISTS 3 games |
| DIGS 3 games 7, Worthington vs. MCK (1/12) 7, Fa'agata-Tufuga vs. CUI (1/13) 4 games 14, Worthington vs. CSUN (1/20) 5 games 7, Langlois vs. UCI (1/27) 7, Sikes vs. UCI (1/27) |
| BLOCKS 3 games |

AVCA Coaches' Poll (1/30/17)

| Rank | School (First-Place Votes) | Total Points | 2017 Record | Prev. Rank |
|------|----------------------------|--------------|-------------|------------|
| 1 | Ohio State (24) | 360 | 6-0 | 1 |
| 2 | UCLA | 336 | 9-1 | 2 |
| 3 | Long Beach State | 303 | 7-2 | 4 |
| 4 | BYU | 289 | 7-2 | 3 |
| 5 | Hawai'i | 267 | 8-2 | 5 |
| 6 | UC Irvine | 236 | 7-3 | 7 |
| 7 | Stanford | 209 | 6-2 | 8 |
| 8 | Lewis | 186 | 6-2 | 6 |
| 9 | Pepperdine | 177 | 4-2 | 9 |
| 10 | Loyola-Chicago | 141 | 4-3 | 10 |
| 11 | UC Santa Barbara | 112 | 6-3 | 11 |
| 12 | Ball State | 108 | 8-1 | 13 |
| 13 | Penn State | 65 | 5-4 | 14 |
| 14 | CSUN | 43 | 8-3 | 15 |
| 15 | George Mason | 39 | 4-4 | 12 |

Others receiving votes and listed on two or more ballots: Southern California 5; Grand Canyon 4

MPSF Preseason Poll (12/12/16)

| Rank | Team | Pts (1st) | Overall | Conf. | Finish |
|------|------------------|-----------|---------|-------|---------------|
| 1 | BYU | 119 (9) | 27-4 | 19-3 | 1 (NCAA F) |
| 2 | UCLA | 111 (3) | 25-7 | 17-5 | T-2 (NCAA SF) |
| 3 | Long Beach State | 103 | 25-8 | 17-5 | T-2 (NCAA SF) |
| 4 | UC Irvine | 79 | 10-20 | 7-15 | T-8 (MPSF QF) |
| 5 | Pepperdine | 73 | 13-11 | 12-10 | 6 (MPSF QF) |
| 6 | Hawai'i | 63 | 16-12 | 11-11 | 7 (MPSF QF) |
| 7 | Stanford | 61 | 19-6 | 17-5 | T-2 (MPSF QF) |
| 8 | UC Santa Barbara | 58 | 20-10 | 14-8 | 5 (MPSF SF) |
| 9 | CSUN | 53 | 14-15 | 7-15 | T-8 |
| 10 | USC | 36 | 7-19 | 5-17 | 11 |
| 11 | Cal Baptist | 24 | 14-16 | 6-16 | 10 |
| 12 | UC San Diego | 12 | 5-23 | 0-22 | 12 |
| | | | | | |

BYU VOLLEYBALL BYU STARTERS/LEADERS

MATCH-BY-MATCH

| 2017 Match-by-Match Starters | | | | | | | | | | | | |
|------------------------------|--------|-------------|-----------|-----------------|-----------------|--------------|--------------|--|--|--|--|--|
| MATCH | SETTER | LIBER0 | OPPOSITE | OUT. HITTER | OUT. HITTER | MID. BLOCKER | MID. BLOCKER | | | | | |
| LU (1/6) | Durkin | Worthingtor | n Patch | Langlois | Sander | Jarman | Grosh | | | | | |
| LUC (1/7) | Durkin | Worthingtor | n Patch | Langlois | Sander | Jarman | Grosh | | | | | |
| MCK (1/12) | Durkin | Worthingtor | n Patch | Langlois | Fa'agata-Tufuga | Jarman | Grosh | | | | | |
| CUI (1/13) | Durkin | Worthingtor | n Patch | Langlois | Fa'agata-Tufuga | Jarman | Grosh | | | | | |
| MCK (1/14) | Durkin | Worthingtor | n Dobbert | Langlois | Fa'agata-Tufuga | Jarman | Grosh | | | | | |
| CSUN (1/19) | Durkin | Sikes | Patch | Fa'agata-Tufuga | Sander | Jarman | Grosh | | | | | |
| CSUN (1/20) | Durkin | Worthingtor | n Patch | Fa'agata-Tufuga | Sander | Jarman | Grosh | | | | | |
| UCI (1/27) | Durkin | Worthingtor | n Patch | Langlois | Sander | Jarman | Grosh | | | | | |
| UCI (1/28) | Durkin | Worthingtor | n Patch | Langlois | Sander | Jarman | Grosh | | | | | |

Match-by-Match Stat Leaders

| OPPONENT | KILLS | ATTEMPTS | ASSISTS | ACES | DIGS | BLOCKS |
|-------------|-------------------|-------------|-----------|-------------------|-------------------|------------------|
| LU (1/6) | 17 Patch | 27 Patch | 36 Durkin | 3 Sander | 6 Worthington | 3 Jarman/Durkin |
| LUC (1/7) | 25 Patch | 51 Patch | 51 Durkin | 4 Langlois | 8 two players | 4 Jarman |
| MCK (1/12) | 9 Patch/Langlois | 18 Langlois | 29 Durkin | 2 Durkin | 7 Worthington | 3 Dobbert |
| CUI (1/13) | 16 Patch | 33 Patch | 32 Durkin | 2 Langlois/Patch | 7 Fa'agata-Tufuga | a 3 Durkin/Grosh |
| MCK (1/14) | 14 Dobbert | 29 Dobbert | 32 Durkin | 2 Fa'agata-Tufuga | 4 Fa'agata-Tufuga | a 4 Jarman |
| CSUN (1/19) | 16 Patch | 36 Patch | 44 Durkin | 2 three players | 9 Sikes | 5 three players |
| CSUN (1/20) | 24 Patch | 41 Patch | 47 Durkin | 1 five players | 14 Worthington | 3 Jarman/Grosh |
| UCI (1/27) | 17 Langlois | 39 Patch | 47 Durkin | 2 Langlois | 7 Sikes/Langlois | 6 Grosh |
| UCI (1/28) | 12 Langlois/Patch | n 22 Patch | 32 Durkin | 3 Langlois | 5 Durkin | 4 Langlois |

BYU VOLLEYBALL BYU COACHES

Head Coach Shawn Olmstead



After becoming head coach of the men's team in 2015, Olmstead coached the squad to the national championship match of the 2016 NCAA Tournament. He helped coach his team to an outright Mountain Pacific Sports Federation regular-season and tournament title while being named the 2016 MPSF Coach of the Year. The Cougars finished with a 27-4 (19-3) record in 2016. Olmstead also coached four All-Americans in 2016; Brenden Sander, Ben Patch, Jake Langlois and Leo Durkin.

Olmstead saw his most successful season as head coach of the Cougars in 2014. He coached

BYU to the national championship match of the NCAA tournament for the first time in program history. The Cougars became the first unseeded team in tournament history to make it to the final match. To get there, BYU upset No. 11 Arizona, No. 6 Florida State, No. 14 Nebraska and No. 2 Texas. The Cougars also won an outright West Coast Conference title after Olmstead led his squad to a 16-2 league record. Olmstead coached three All-Americans in 2014, including Jennifer Hamson, Alexa Gray and Amy Boswell.

In 2013, Olmstead coached his team to the round of 16 in the NCAA tournament for a second-consecutive year. Olmstead and the Cougars defeated Arizona State and No. 11 seeded Hawai'i on its home court before losing to No. 6 seeded USC. The Cougars placed second in the West Coast Conference after narrowly losing a five-set battle at San Diego for the league title in the final regular-season match. 2013 saw Alexa Gray pick up All-American, All-Pacific South Region First Team and All-WCC honors with five additional Cougars receiving regional and conference accolades.

Named West Coast Conference and Pacific Region coach of the year for 2012, Olmstead led the Cougars to their first conference title since 2005 and best season record (28-4, 13-3 WCC) since 1998. Olmstead and the Cougars hosted the first two rounds of the 2012 NCAA tournament before losing in the round of 16 to No. 5 seeded Oregon. (Oregon went on to play for the championship againsts Texas.) All-American Jennifer Hamson raked in awards, including two All-America honors, All-Pacific Region First Team and WCC Player of the Year. Four of Olmstead's starters received All-America awards and All-Pacific Region awards, and five Cougars received postseason conference recognition.

In 2011, Olmstead coached the BYU women's volleyball team to a 21-9 season, its first season with 20 or more wins since 2007. The 2011 season marked BYU's first time playing as a member of the WCC. Though picked to finish sixth in the preseason coaches' poll, Olmstead helped the Cougars to a No. 3 ranking, tied with Saint Mary's, to end 2011. The team narrowly missed a spot in the NCAA Tournament, which BYU last attended in 2007.

Olmstead came to BYU with four years of coaching experience, most recently as an assistant coach for two years at Utah State under former BYU men's volley-ball assistant coach Grayson DuBose. While at Utah State, Olmstead served as the program's recruiting coordinator, putting together the second-best recruiting class in the Western Athletic Conference in 2007. He also was responsible for defensive game preparation, including breaking down opponent film and preparing scouting reports. His efforts helped the Aggies rank 25th nationally in blocks per game in 2007.

Prior to his stint at Utah State, Olmstead spent one year as an assistant coach at Cal Poly San Luis Obispo in San Luis Obispo, Calif., in 2005 where he also served as the recruiting coordinator as well as organizing team travel. He helped the Mustangs achieve a 19-6 overall record, improving from 5-24 the year prior to Olmstead's arrival.

Assistant Coach Luka Slabe



Slabe comes to Provo after serving as the head coach of the Slovenia men's national team as well as the head coach of Posojilnica Aich Dob. Additionally, Slabe was the head coach of several other European teams following a professional European playing career: Ach Volley Ljubljana, Team Calcit Kamnik and Uko Kropa.

During his time as the head coach of the Slovenia men's national team, Slabe increased the team's European rankings with successful runs in the European League (2014), European and World Championship Qualification Tournaments

(2014) and the European Championships (2013).

Slabe took on an additional head coaching job in 2014 as coach of Posojilnica Aich Dob – the Austrian professional team. The team competed in what is commonly known as the best professional league in the world – the Deniz Bank Championship League.

Beginning in 2012, Slabe coached Ach Volley Ljubljana, leading his team to two national titles and two MEVZA titles. As head coach, his team achieved a top-12 standing in the Deniz Bank Champions League.

In 2011, Slabe became the head coach of Team Calcit Kamnik. He led the club to an appearance in the finals of the National Division I Championships that year. He also led the team to the round of 16 in the CEV Cup and the quarterfinals of the Challenger Cup Tournament.

Following graduation, Slabe played volleyball professionally in Europe for several years before being named the head coach of Uko Kropa in 2008. He took the team from a Division II league to the Division I premier league after winning the Slovenian Division II Championship in his first year there. Additionally, he coached his team to the quarterfinals of the Division I Championships the following season and the Division I Finals in his third year.

Slabe was a 2003 graduate of Brigham Young, earning a bachelor's degree in athletic training. He competed as a member of BYU's men's volleyball team from 2000-2003. Slabe competed on the 2001 NCAA Championship team as well as the 2003 NCAA Runner-Up team.

Assistant Coach Jaylen Reyes



BYU men's volleyball head coach Shawn Olmstead named Jaylen Reyes as an assistant coach in 2015.

Reyes was the starting libero for the men's volleyball squad from 2012-15. During his time with the Cougars, he helped his team to back-to-back Mountain Pacific Sports Federation regular-season and tournament titles in addition to consecutive NCAA tournament appearances in 2013-14

Reyes finished his career as the all-time rally-scoring era leader in games played (431)

and second all-time in digs with 762. He also holds the fifth- and ninth-place spots for season digs (224 in 2015 and 199 in 2014). Additionally, Reyes sits at second-, third- and fourth-place for digs in an individual single match (18 vs. Stanford on April 7, 2015, 17 vs. USC on April 25, 2015, and 16 vs. Stanford on March 26, 2012).

Following the 2015 season, Reyes was named AVCA All-American Honorable Mention, the first such recognition of his career. He received additional accolades as an MPSF Scholar Athlete during his sophomore campaign.

Statistical Analyst Chelsea Nitta



Chelsea Nitta joined BYU men's volleyball as the technical assistant to start the 2016 season.

Nitta also coordinates statistics and video for the BYU women's volleyball team.

She previously served as a graduate assistant for the women's squad in 2012.

Following graduation, Nitta interned with the USA Women's National team and worked on the staff for a professional team in Vienna, Austria.

From 2007-10 she was a team manager for the women's team.

She hails from Las Vegas, Nev., and graduat-

ed from BYU with a bachelor's degree in exercise science in 2010.

Nitta played four years of volleyball at Centennial High School in Las Vegas. She was named team captain and defensive MVP her senior year. The valedictorian on her graduating class, Nitta also lettered in softball and track.



Double Figures

Stat Total High
Kills 0 0
Digs 0 0
Blocks 0 0

Double-doubles
Date K D

Price Jarman • 1

6-9 • Junior • MB • Las Vegas, Nev. • Bonanza HS

Career Stats

S K E TA Pct 0 0 0 0 N/A Dig Pts Year Ast SA RE BS BA BE BHE 2014 Ω Ω 0 Ω 0 Ω \cap 0.0 0 0 38 59 14 108 .417 2 16 46 2015 16 0 3 1 0 89.0 4 2016 108 153 25 252 .508 2 8 2 4 32 32 134 231.0 2017 31 42 10 79 .405 5 5 60.5 9 9 25 0 177 254 49 439 .467 14 13 57 2 57 2 Career 11 205 9 380.5

Records

Season Highs
Kills 7 (vs. MCK, 1/14)
Attempts 14 (vs. LUC, 1/7)
Hitting % (min. 8 att.) .667 (vs. MCK, 1/14)
Service aces 2 (vs. UCI, 1/28)
Assists 2 (vs. CSUN, 1/20)
Digs 4 (vs. CSUN, 1/19)
Block assists 5 (vs. CSUN, 1/19)
Solo blocks 1 (vs. LUC, 1/7)
Total blocks 5 (vs. CSUN, 1/19)

Career Highs
Kills 9 (two times)
Attempts 16 (vs. UCSB, 4/21/16)
Hitting % (min. 8 att.) .700 (vs. NJIT, 2/13/16)
Service aces 2 (vs. UCI, 1/28/17)
Assists 2 (vs. CSUN, 1/20/17)
Digs 4 (two times)
Block assists 9 (three times)
Block solos 1 (11 times)
Total blocks 9 (three times)

Season Highlights

- Had four blocks and five kills vs. LUC (1/7)
- Collected seven kills on a .667 clip and four blocks vs. MCK (1/14)
- Added five kills, five blocks and four digs vs. CSUN (1/19)
- Contributed five kills on a .625 clip & two aces vs. UCI (1/28)



 Double Figures

 Stat
 Total
 High

 Kills
 0
 0

 Digs
 0
 0

 Blocks
 0
 0

 Double-doubles
 D

Jacob Komenda • 2

6-8 • Freshman • OPP • Mesa, Ariz. • Mesa HS

Career Stats

Year S K Ε TA Pct Ast SA SE RE Dig BS ВА BE BHE Pts 2017 0 0 0 0 N/A 0 0 0 0 0 0 0.0 0 Career 0 0 0 0 N/A 0 0 0 0 0 0 0 0

Records

Season Highs
Kills 0
Attempts 0
Hitting % (min. 8 att.) .000
Service aces 0
Assists 0
Digs 0
Block assists 0
Solo blocks 0
Total blocks 0

Career Highs
Kills 0
Attempts 0
Hitting % (min. 8 att.) .000
Service aces 0
Assists 0
Digs 0
Block assists 0
Block solos 0
Total blocks 0

Season Highlights



Double Figures

Stat Total Kills 0 0
Digs 0 0
Blocks 0 0

Double-doubles

K

Date

Wil Stanley • 3

6-4 • Freshman • S • Honolulu, Hawai'i • Punahou HS

Career Stats

S K Ε TA Pct Dig BA BE BHE Pts Year Ast SA SE RE BS 2017 0 0 0 0 N/A 0 0 0 0 0 0 0 0 0 0.0 Career 0 0 0 0 N/A 0 0

Records

Season Highs Career Highs Kills 0 Kills 0 Attempts 0 Attempts 0 Hitting % (min. 8 att.) .000 Hitting % (min. 8 att.) .000 Service aces 0 Service aces 0 Assists () Assists () Digs 0 Digs 0 Block assists 0 Block assists 0 Solo blocks 0 Solo blocks 0 Total blocks 0 Total blocks 0



Double Figures Total High Stat Kills Dias 0 0 Blocks 0 0 Assists 9 51 Double-doubles D Date Α

Leo Durkin • 4

6-4 • Junior • S • Las Vegas, Nev. • Centennial HS

Career Stats Year TΑ Pct Ast SA SE RE Dig BS BA BE BHE 2012 Ω Ω N/A Ω 0 0 Ω Ω 0 Ω 0 0 0 0.0 0 .000 30 0 10 0 0 3 0 2 0 0 2015 4 \cap 10 2 106 15 47 1117 13 45 71 2016 11 .085 142 2 65.5 .385 349 6 15 2017 32 14 4 26 39 4 17 1 32.5 15 74 4 Career 142 29 .189 1496 19 63 191 6 90 8 99.0

Records

Season Highs
Kills 3 (two times)
Attempts 7 (vs. UCI, 1/27)
Hitting % (min. 8 att.) .000
Service aces 2 (two times)
Assists 51 (vs. LUC, 1/7)
Digs 5 (six times)
Block assists 4 (vs. UCI, 1/27)
Solo blocks 2 (vs. CSUN, 1/19)
Total blocks 4 (vs. UCI, 1/27)

Career Highs
Kills 3 (two times)
Attempts 7 (vs. UCI, 1/28/17)
Hitting % (min. 8 att.) .000
Service aces 3 (vs. UCLA, 4/1/16)
Assists 62 (vs. UCSB, 4/21/16)
Digs 12 (two times)
Block assists 7 (vs. STAN, 1/16/16)
Block solos 2 (vs. CSUN, 1/19/17)
Total blocks 7 (vs. STAN, 1/16/16)

Season Highlights

- Added 51 assists, five digs and a career-high three kills vs. LUC (1/7)
- Had 44 assists, five digs and two solo blocks vs. CSUN (1/19)
- Collected 47 assists, five digs and four blocks vs. UCI (1/27)



Double Figures

Stat Total High

Kills 0 0 0

Digs 0 0

Blocks 0 0

Double-doubles

Date K D

Kiril Meretev • 5

6-8 • Senior • OH • Saedinenie, Bulgaria • Math HS

Career Stats

TA Pct Year S Ast SA SE RE Dig BS ВА BE 2014 15 24 15 69 .130 1 5 11 1 13 0 0 32.5 2015 53 88 44 199 .221 6 8 15 16 50 16 0 0 105.0 2016 69 24 14 69 .145 6 4 16 4 16 0 6 0 0 31.0 2017 12 20 6 41 .341 4 6 5 11 0 9 0 28.5 Career 149 156 79 378 .204 14 17 42 32 88 197.0

Records

Season Highs
Kills 9 (vs. CSUN, 1/19)
Attempts 17 (vs. CSUN, 1/20)
Hitting % (min. 8 att.) .571 (vs.
CSUN, 1/19)
Service aces 2 (vs. CSUN, 1/19)
Assists 1 (vs. CSUN, 1/19)
Digs 5 (vs. CSUN, 1/19)
Block assists 5 (vs. CSUN, 1/19)
Solo blocks 0
Total blocks 5 (vs. CSUN, 1/19)

Career Highs
Kills 13 (vs. UCSB 1/24/15)
Attempts 27 (vs. UCSB 1/24/15)
Hitting % (min. 8 att.). 615 (vs. UCLA 1/16/15)
Service aces 2 (four times)
Assists 2 (two times)
Digs 7 (vs. Lewis 1/10/15)
Block assists 6 (vs. Loyola 1/3/14)
Solo blocks 1 (two times)
Total blocks 6 (vs. Loyola 1/3/14)

Season Highlights

- Collected six kills on a .500 clip, three blocks and three digs vs. MCK (1/14)
- Had nine kills on a .571 clip, two aces, five digs and five blocks vs. CSUN (1/19)



Double Figures

Stat Total Kills 0 0

Digs 0 0

Blocks 0 0

Double-doubles

Κ

Date

D

Zach Eschenberg • 6

6-6 • Freshman • OH • Newbury Park, Calif. • Newbury Park HS

Career Stats

TA Pct Year S Ast SA SE RE Dig BS BA BE BHE Pts 1.0000 2017 0 0 0 0 0 0 0 0 0 1.0 1 1 Career 1 0 1.0000 0 0 0 0 0

Records

Season Highs
Kills 1 (vs. MCK, 1/14)
Attempts 1 (vs. MCK, 1/14)
Hitting % (min. 8 att.) .000
Service aces 0
Assists 0
Digs 0
Block assists 0
Solo blocks 0
Total blocks 0

Career Highs
Kills 1 (vs. MCK, 1/14/17)
Attempts 1 (vs. MCK, 1/4/17)
Hitting % (min. 8 att.) .000
Service aces 0
Assists 0
Digs 0
Block assists 0
Solo blocks 0
Total blocks 0

Season Highlights

Had a kill in his first match vs. MCK (1/14)



Double Figures Stat Total High Kills Digs Ω \cap Blocks 0 Double-doubles

> Κ D

Date

Taylor Richards • 7

6-2 • Freshman • L • Provo, Utah • Timpanogos HS

Career Stats

RE Dig BS BA BE BHE Pts Year S 2017 1 K F TA Pct Ast SA SE 0 0 N/A 0 0 0 0 0 0 0 0 0 0 0.0 N/A 0 0 0 Career 1 0 0 0 0 0 0 0 0.0

Records

Season Highs Kills 0 Attempts 0 Hitting % (min. 8 att.) .000 Service aces 0

Assists 0 Dias 0 Block assists 0 Solo blocks 0 Total blocks 0

Career Highs **Kills** 0 Attempts 0 Hitting % (min. 8 att.) .000 Service aces 0 Assists 0

Digs 0 Block assists 0 Solo blocks 0 Total blocks 0

Season Highlights



Double Figures High Stat Kills Ω \cap 0 Digs 0 Blocks

Κ

Date

Double-doubles

D

Erik Sikes • 8

6-2 • Junior • L • Laguna Niguel, Calif. • Santa Margarita Catholic

Career Stats

RE Dig S TΑ Pct BS BA BE BHE Pts Year SA SE Ast 10 0 N/A 2015 0 0 0 0 0 0 0.0 4 0 5 0 2016 97 0 0 0 N/A 42 0 0 37 195 0 0 0 0 0.0 2017 0 N/A 8 0 0 1 0 0 16 0 0 0 0 0.0 Career 115 0 Ω N/A 47 0 39 216 0 Ω 0.0 Ω

Records

Season Highs Kills 0 Attempts 0 Hitting % (min. 8 att.) .000 Service aces 0 Assists 0

Digs 9 (vs. CSUN, 1/19) Block assists 0

Solo blocks 0 Total blocks 0 Career Highs

Kills 0

Attempts 0
Hitting % (min. 8 att.) .000
Service aces 0

Assists 5 (vs. LBSU, 1/23/16) Digs 13 (vs. LBSU, 1/22/16) Block assists 0

Block solos 0 Total blocks 0

Season Highlights

- Had nine digs in his first match of the season vs. CSUN (1/19)
- Contributed seven digs vs. UCI (1/27)



Double Figures Stat Total High Kills 0 0 Digs Blocks 0 0 Double-doubles

Κ

Date

D

Andrew Lincoln • 9

6-7 • Freshman • S • Phoenix, Ariz. • Brophy College Preporatory

Career Stats

Year S TΑ Pct Ast SA SE RE Dig BS BA BE BHE Pts 2016 0 N/A 0 0 0 0 0 0 0 0 0 0 0.0 17 0 0 0 N/A 2 4 0 0 0 0 0 4 2.0 Career 17 0 0 0 N/A 0 2.0

Records

Season Highs Kills 0 Attempts 0

Hitting % (min. 8 att.) .000 Service aces 1 (two times) Assists 4 (vs. CUI, 1/13) Digs 2 (vs. MCK, 1/12) Block assists 0

Solo blocks 0 Total blocks 0

Career Highs Attempts 0 Hitting % (min. 8 att.) .000 **Service aces** 1 (two times) **Assists** 4 (vs. CUI, 1/13/17) **Digs** 2 (vs. MCK, 1/12/17) Block assists 0 Solo blocks 0 Total blocks 0

Season Highlights

Contributed his first career ace and assist vs. LU (1/6)

Collected four assists vs. CUI (1/13)



 Double Figures

 Stat
 Total
 High

 Kills
 5
 17

 Digs
 0
 0

 Blocks
 0
 0

 Double-doubles
 V
 D

Jake Langlois • 10

6-10 • Senor • MB • San Jose, Calif. • Santa Teresa HS

Career Stats Year S K F TA Pct Ast SA SF RE Dig BS BA BE BHE Pts 34 .029 0 10 9 13.0 2014 10 1 5 5 0 4 0 246 91 625 .248 12 8 42 2015 77 25 125 2 8 291.5 2016 98 293 85 668 .311 16 34 44 31 136 4 88 18 0 375.0 2017 22 77 30 153 .307 4 14 16 10 31 0 9 0 95.5 Career 207 626 215 1480 .278 32 57 107 67 297 6 172 27 775.0

Career Highs

Records

Season Highs
Kills 17 (vs. UCI, 1/27)
Attempts 34 (vs. UCI, 1/27)
Hitting % (min. 8 att.) .500 (vs. UCI, 1/28)
Service aces 4 (vs. LUC, 1/7)
Assists 2 (two times)
Digs 7 (vs. UCI, 1/27)
Block assists 4 (vs. UCI, 1/28)
Solo blocks 0

Total blocks 4 (vs. UCI, 1/28)

Kills 24 (vs. PEP 3/19/16)
Attempts 47 (vs. USC 2/12/15)
Hitting % (min. 8 att.) .556 (vs. UCSB 2/6/16)
Service aces 4 (three times)
Assists 2 (five times)
Digs 13 (vs. UCLA 1/17/15)
Block assists 8 (vs. USC 2/12/15)
Block solos 1 (six times)
Total blocks 8 (vs. USC 2/12/15)

Season Highlights

- Collected 14 kills, six digs and a career-high tying four aces vs. LUC (1/7)
- Had 13 kills and six digs vs. CUI (1/13)
- Added 17 kills and seven digs vs. UCI (1/27)
- Contributed 12 kills, four blocks and three aces vs. UCI (1/28)



Double Figures

Stat Total High

Kills 7 25

Digs 0 0

Blocks 0 0

Double-doubles

Date K D

Ben Patch • 13

6-9 • Junior • OPP • Provo, Utah • Provo HS

Career Stats Year Ε TA Pct Ast SA SE RE Dig BS BA BE BHE Pts 2013 116 418 149 866 .311 7 18 92 2 126 4 97 10 488.5 93 402 113 763 .379 9 15 85 108 0 66 11 0 450.0 133 44 261 .341 4 6 32 0 33 14 0 0 147.0 1 Career 237 953 306 1890 .342 20 209 3 39 267 5 177 21 1,085.5

Records Season Highs

Kills 25 (vs. LUC, 1/7)
Attempts 51 (vs. LUC, 1/7)
Hitting % (min. 8 att.) .667 (vs. MCK, 1/12)
Service aces 2 (two times)
Assists 2 (vs. LU, 1/6)
Digs 8 (vs. LUC, 1/7)
Block assists 4 (vs. CSUN, 1/19)
Solo blocks 1 (vs. UCI, 1/27)

Total blocks 4 (two times)

Career Highs
Kills 35 (vs. UCI 3/1/13)
Attempts 64 (vs. UCI 3/1/13)
Hitting % (min. 8 att.) .800 (vs. Lewis 1/12/13)
Service aces 3 (vs. CBU, 2/20/16)
Assists 2 (vs. LU, 1/6/17)
Digs 11 (vs. LBSU 4/27/13)
Block assists 6 (four times)
Block solos 1 (five times)
Total blocks 6 (five times)

Season Highlights

- Added 25 kills and eight digs vs. LUC (1/7)
- Had 16 kills, seven digs and four blocks vs. CSUN (1/19)
- Collected 24 kills and six digs vs. CSUN (1/20)



 Double Figures

 Stat
 Total
 High

 Kills
 0
 0

 Digs
 0
 0

 Blocks
 0
 0

 Double-doubles
 Date
 K
 D

Storm Fa'agata-Tufuga • 14

6-3 • Freshman • OH • Long Beach, Calif. • Lakewood HS

Career Stats Year S K F TA Pct Ast SA SE RE Dig BS BA BE BHE Pts 2017 14 21 10 50 .220 1 5 13 4 19 0 2 0 29.5 Career 14 21 10 50 .220 1 5 13 4 19 0 29.5

Records Season Highs

Kills 6 (two times)
Attempts 14 (vs. MCK, 1/14)
Hitting % (min. 8 att.) .462 (vs. MCK, 1/12)
Service aces 2 (two times)
Assists 1 (vs. CUI, 1/13)
Digs 7 (vs. CUI, 1/13)
Block assists 3 (vs. CSUN, 1/19)
Solo blocks 0
Total blocks 3 (vs. CSUN, 1/19)

Career Highs
Kills 6 (two times)
Attempts 14 (vs. MCK, 1/14/17)
Hitting % (min. 8 att.) .462 (vs. MCK, 1/12/17)
Service aces 2 (two times)
Assists 1 (vs. CUI, 1/13/17)
Digs 7 (vs. CUI, 1/13/17)
Block assists 3 (vs. CSUN, 1/19/17)
Solo blocks 0
Total blocks 3 (vs. CSUN, 1/19/17)

- Had two kills in his first career match vs. LUC (1/7)
- Collected six kills and four digs vs. MCK (1/14)
- Added four kills, three blocks, three digs and two aces vs. CSUN (1/19)



Double Figures Stat Total High Kills 15 Digs Ω Ω Blocks 0 0 Double-doubles Date Κ D

Brenden Sander • 15

6-4 • Junior • OH • Huntington Beach, Calif. • Huntington Beach Union HS

Career Stats

S K Ε TA Pct Ast SA SE RE Dig BS BA BE BHE Pts 2015 72 163 64 381 .260 8 14 52 26 62 29 0 192.5 1 105 335 82 641 .395 9 31 105 38 110 1 77 2 405.5 22 58 31 129 .209 3 7 22 5 16 1 11 0 71.5 Career 199 556 177 1151 .329 20 52 179 69 188 3 117 2 669.5

RecordsSeason Highs

Attempts 31 (vs. CSUN, 1/20)
Hitting % (min. 8 att.) .346 (vs. UCI, 1/27)
Service aces 3 (vs. LU, 1/6)
Assists 1 (three times)
Digs 5 (vs. CSUN, 1/20)
Block assists 5 (vs. UCI, 1/27)
Total blocks 5 (vs. UCI, 1/27)

Career Highs
Kills 19 (vs. UCSB, 4/21/16)
Attempts 47 (vs. USC, 4/25/15)
Hitting % (min. 8 att.) .667 (two times)
Service aces 4 (two times)
Assists 3 (vs. STAN, 3/7/15)
Digs 10 (vs. UH, 4/18/15)
Block assists 7 (vs. UCLA, 4/1/16)
Block solos 1 (three times)
Total blocks 7 (vs. UCLA, 4/1/16)

Season Highlights

- Contributed nine kills and four digs vs. LUC (1/7)
- Added 15 kills and five digs vs. CSUN (1/20)
- Had 15 kills and five blocks vs. UCI (1/27)



 Double Figures

 Stat
 Total
 High

 Kills
 1
 14

 Digs
 0
 0

 Blocks
 0
 0

 Double-doubles
 D

Tim Dobbert • 16

6-10 • Junior • OPP • Aichelberg, Germany • Claude Dornier Schule

Career Stats

| Year | S | K | Ε | TΑ | Pct | Ast | SA | SE | RE | Dig | BS | BA | BE | BHE | Pts |
|--------|-----|-----|----|-----|------|-----|----|----|----|-----|----|-----|----|-----|-------|
| 2014 | 47 | 115 | 41 | 266 | .278 | 3 | 9 | 36 | 1 | 51 | 2 | 42 | 2 | 0 | 147.0 |
| 2015 | 20 | 53 | 16 | 132 | .280 | 3 | 7 | 16 | 0 | 31 | 0 | 15 | 1 | 0 | 67.5 |
| 2016 | 85 | 66 | 24 | 150 | .280 | 2 | 6 | 15 | 0 | 30 | 1 | 39 | 0 | 0 | 92.5 |
| 2017 | 23 | 18 | 8 | 39 | .256 | 2 | 1 | 6 | 0 | 3 | 2 | 4 | 0 | 0 | 23.0 |
| Career | 175 | 252 | 89 | 587 | .278 | 10 | 23 | 73 | 1 | 115 | 5 | 100 | 3 | 0 | 330.0 |
| | | | | | | | | | | | | | | | |

Records

Season Highs
Kills 14 (vs. MCK, 1/14)
Attempts 29 (vs. MCK, 1/14)
Hitting % (min. 8 att.) .241 (vs. MCK, 1/14)
Service aces 1 (vs. MCK, 1/14)
Assists 1 (two times)
Dies 2 (vs. MCK 1/14)

Assists 1 (two times)
Digs 2 (vs. MCK, 1/14)
Block assists 2 (vs. MCK, 1/14)
Solo blocks 2 (vs. MCK, 1/12)
Total blocks 3 (vs. MCK, 1/12)

Career Highs
Kills 15 (vs. CSUN, 3/8/14)
Attempts 32 (vs. Lewis, 1/10/15)
Hitting % (min. 8 att.).750 (vs. CSUN, 2/26/16)
Service aces 3 (two times)
Assists 2 (vs. UCLA, 1/16/15)
Digs 10 (two times)
Block assists 9 (vs. NJIT, 2/13/16)
Block solos 1 (two times)
Total blocks 9 (vs. NJIT, 2/13/16)

Season Highlights

Had 14 kills and two blocks vs. MCK (1/14)



Double Figures

Stat Total High

Kills 0 0

Digs 0 0

Blocks 0 0

Double-doubles

K D

Date

Joe Grosh • 17

6-7 • Senior • MB • Danville, Calif. • San Ramon Valley HS

Career Stats

| rear | 5 | K | | IΑ | PCI | AST | SA | SE | ΚE | υlg | BS | BA | BE | BHE | Pts |
|--------|-----|-----|----|-----|------|-----|----|----|----|-----|----|-----|----|-----|-------|
| 2013 | 0 | 0 | 0 | 0 | N/A | 0 | 0 | 0 | 0 | 0 | 0 | 0 | 0 | 0 | 0.0 |
| 2014 | 29 | 34 | 10 | 66 | .364 | 2 | 4 | 10 | 1 | 9 | 1 | 23 | 1 | 1 | 50.5 |
| 2015 | 84 | 95 | 25 | 203 | .345 | 7 | 8 | 17 | 0 | 33 | 8 | 84 | 4 | 0 | 153.0 |
| 2016 | 10 | 2 | 1 | 5 | .200 | 0 | 1 | 1 | 0 | 2 | 0 | 6 | 0 | 0 | 6.0 |
| 2017 | 31 | 34 | 11 | 71 | .324 | 3 | 4 | 22 | 0 | 18 | 0 | 23 | 0 | 0 | 49.5 |
| Career | 154 | 165 | 47 | 345 | .342 | 12 | 17 | 50 | 1 | 62 | 9 | 136 | 5 | 1 | 259.0 |
| | | | | | | | | | | | | | | | |

Records

Season Highs
Kills 7 (vs. CSUN, 1/19)
Attempts 12 (vs. MCK, 1/14)
Hitting % (min. 8 att.) .750 (vs. CSUN, 1/19)
Service aces 2 (vs. LUC, 1/7)
Assists 1 (three times)
Digs 4 (two times)
Block assists 6 (vs. UCI, 1/27)
Solo blocks 0
Total blocks 6 (vs. UCI, 1/27)

Career Highs
Kills 12 (vs. CBU 2/6/15)
Attempts 15 (two times)
Hitting % (min. 8 att.) .800 (vs. CBU 2/6/15)
Service aces 2 (two times)
Assists 1 (nine times)
Digs 4 (three times)
Block assists 10 (vs. Lewis 1/10/15)
Block solos 3 (vs. STAN 3/7/15)
Total blocks 10 (vs. Lewis 1/10/15)

- Added a career-high tying four digs and two aces vs. LUC (1/7)
- Contributed four kills, three blocks and three digs vs. CUI (1/13)
- Collected seven kills on a .750 clip and had five blocks vs. CSUN (1/19)
- Had five kills, six blocks and three digs vs. UCI (1/27)



Double Figures

Stat Total High

Kills 0 0

Digs 0 0

Blocks 0 0

Double-doubles

K D

Date

Miki Jauhiainen • 19

6-7 • Freshman • MB • Tampere, Finland • Kuortane HS

Career Stats

Year S K 2017 14 3 F TA Pct Ast SA SE RE Dig BS BA BE BHE Pts 0 5 .600 3 10.0 1 5 0 4 1 10 0 0 .600 3 Career 14 3 0 5 10 0 0 10.0

Records

Season Highs
Kills 2 (vs. CUI, 1/13)
Attempts 2 (two times)
Hitting % (min. 8 att.) .000
Service aces 1 (vs. CSUN, 1/20)
Assists 2 (vs. CUI, 1/13)
Digs 1 (four times)

Block assists 3 (two times) Solo blocks 1 (vs. CUI, 1/13) Total blocks 3 (two times)

Career Highs
Kills 2 (vs. CUI, 1/13/17)
Attempts 2 (two times)
Hitting % (min. 8 att.) .000
Service aces 1 (vs. CSUN, 1/20/17)
Assists 2 (vs. CUI, 1/13/17)

Digs 1 (four times)

Block assists 3 (two times) Solo blocks 1 (vs. CUI, 1/13/17) Total blocks 3 (two times)

Season Highlights

- Collected two kills and two blocks vs. CUI (1/13)
- Had an ace and a dig vs. CSUN (1/20)
- Contributed three blocks and a dig vs. UCI (1/27)
- Added a kill and three blocks vs. UCI (1/28)



 Double Figures

 Stat
 Total
 High

 Kills
 0
 0

 Digs
 0
 0

 Blocks
 0
 0

 Double-doubles
 D

Sam Cagle • 20

6-6 • Freshman • MB • Escondido, Calif. • San Pasqual HS

Career Stats

S K F TA Pct Ast SA SE RE Dig BS BA BE BHE Pts Year S 2017 0 N/A 0 0 0 0 0 0 0 0 0 0 0.0 0 0 N/A 0 Ο Career 0 0

Kills 0

Career Highs

Attempts 0

Records

Solo blocks 0

Total blocks 0

Season Highs
Kills 0
Attempts 0
Hitting % (min. 8 att.) .000
Service aces 0
Assists 0
Digs 0
Block assists 0

B att.) .000

Hitting % (min. 8 att.) .000
Service aces 0
Assists 0
Digs 0
Block assists 0
Solo blocks 0
Total blocks 0

Season Highlights



Double Figures Stat Total High Kills 0 0 Digs 0 0 Blocks 0 0

Double-doubles
Date K D

Christian Rupert • 21

6-7 • Sophomore • MB • Chalfont, Pa. • Central Bucks HS West

Career Stats

| S | K | Е | TA | Pct | Ast | SA | SE | RE | Dig | BS | ВА | BE | BHE | Pts |
|---|-------------|-------------------|-------------------------|-------------------------------|--|---|---|--|---|---|--|---|---|--|
| 0 | 0 | 0 | 0 | N/A | 0 | 0 | 0 | 0 | 0 | 0 | 0 | 0 | 0 | 0.0 |
| 2 | 0 | 1 | 1 | -1.00 | 0 0 | 0 | 0 | 0 | 0 | 0 | 0 | 0 | 0 | 0.0 |
| 1 | 0 | 0 | 2 | .000 | 0 | 0 | 0 | 0 | 0 | 0 | 0 | 0 | 0 | 0.0 |
| 3 | 0 | 1 | 3 | 333 | 0 | 0 | 0 | 0 | 0 | 0 | 0 | 0 | 0 | 0.0 |
| | 0 2 1 | 0 0 2 0 1 0 | 0 0 0 2 0 1 1 0 0 | 0 0 0 0 2 0 1 1 1 0 0 2 | 0 0 0 0 N/A 2 0 1 1 -1.00 1 0 0 2 .000 | 0 0 0 0 N/A 0 2 0 1 1 -1.000 0 1 0 0 2 .000 0 | 0 0 0 0 N/A 0 0 2 0 1 1 -1.000 0 0 1 0 0 2 .000 0 0 | 0 0 0 0 N/A 0 0 0 2 0 1 1 -1.0000 0 0 1 0 0 2 .000 0 0 | 0 0 0 0 N/A 0 0 0 0 2 0 1 1 -1.000 0 0 0 1 0 0 2 .000 0 0 0 | 0 0 0 0 N/A 0 0 0 0 0 2 0 1 1 -1.000 0 0 0 0 0 1 0 0 2 .000 0 0 0 0 | 0 0 0 0 N/A 0 0 0 0 0 0 2 0 1 1 -1.0000 0 0 0 0 0 1 0 0 2 .000 0 0 0 0 0 | 0 0 0 0 N/A 0 0 0 0 0 0 0 0 0 0 0 0 0 0 0 0 0 0 0 | 0 0 0 0 N/A 0 0 0 0 0 0 0 0 0 0 0 0 0 0 0 0 0 0 0 | S K E TA Pct Ast SA SE RE Dig BS BA BE BHE 0 0 0 0 N/A 0 0 0 0 0 0 0 0 0 0 2 0 1 1 -1.0000 0 0 0 0 0 0 0 0 1 0 0 2 .000 0 0 0 0 0 0 0 0 0 3 0 1 3333 0 0 0 0 0 0 0 0 0 0 |

Career Highs **Kills** 0

Service aces 0

Attempts 2 (vs. MCK, 1/14/17)

Hitting % (min. 8 att.) .000

Records

Season Highs Kills 0 Attempts 2 (vs. MCK, 1/14) Hitting % (min. 8 att.) .000 Service aces 0 Assists 0 Digs 0 Block assists 0

 Assists 0
 Assists 0 Digs 0

 Digs 0
 Digs 0

 Block assists 0
 Block assists 0

 Solo blocks 0
 Block solos 0

 Total blocks 0
 Total blocks 0



Double Figures

Stat Total High

Kills 0 0

Digs 1 14

Blocks 0 0

Double-doubles

K D

Date

Mitchel Worthington • 22

5-8 • Freshman • L • Mesa, Ariz. • Desert Ridge HS

Career Stats

Year S K E TA Pct Ast SA SE RE Dig BS BA BE BHE Pts 2017 25 0 0 0 N/A 10 0 0 11 48 0 0 0 0 0.0 Career 25 0 0 0 N/A 10 0 0 11 48 0 0 0 0 0 0.0

Records

Total blocks 0

Season Highs
Kills 0
Attempts 0
Hitting % (min. 8 att.) .000
Service aces 0
Assists 3 (vs. LUC, 1/7)
Digs 14 (vs. CSUN, 1/20)
Block assists 0
Solo blocks 0

Career Highs
Kills 0
Attempts 0
Hitting % (min. 8 att.) .000
Service aces 0
Assists 3 (vs. LUC, 1/7/17)
Digs 14 (vs. CSUN, 1/20/17)
Block assists 0
Solo blocks 0
Total blocks 0

Season Highlights

- Had eight digs vs. LUC (1/7)
- Collected seven digs vs. MCK (1/12)
- Added a career-high 14 digs vs. CSUN (1/20)



 Double Figures

 Stat
 Total
 High

 Kills
 0
 0

 Digs
 0
 0

 Blocks
 0
 0

 Double-doubles
 Blocks
 D

Tanner Skabelund • 24

6-11 • Freshman • OH • Stevenson Ranch, Calif. • West Ranch HS

Career Stats

S Ε TA Pct Ast SA SE RE Dig BS BA BE BHE Pts Year 2016 0 0 0 0 N/A 0 0 0 0 0 0 0 0 Ō N/A 0 2017 Ω 0 0 Ω Ω 0 0.0 N/A 0 0 Career 0 0 0 0 0 0 0.0

Records

Career Highs Kills 0 Season Highs Kills 0 Attempts 0 Attempts 0 Hitting % (min. 8 att.) .000 Service aces 0 Hitting % (min. 8 att.) .000 Service aces 0 Assists 0 Assists 0 Digs 0 Dias 0 Block assists 0 Block assists 0 Solo blocks 0 Solo blocks 0 Total blocks 0 Total blocks 0

| BYU VOLLEYBALL | | | | BYU INDIVIDUAL MATCH/SEASON RE | CORDS |
|--|-----------------------------|--|----------------------|--|-------------------|
| Individual Single Match (Rally Scoring) | | 14 Futi Tavana vs. #11 Hawaii | 03/16/12 | | |
| Kills | | 13 Michael Hatch vs. #5 UC Santa Barbara | 04/24/14 | Sonitor Acce | |
| No. Name 35 Ben Patch vs. #1 UC Irvine | Date 03/01/13 | 13 Futi Tavana vs. #5 LBS 13 Scott Bunker vs. #1 Hawaii | 03/21/09 04/14/01 | Service Aces No. Name | Year |
| 33 Mike Wall vs. #4 Stanford | 04/20/02 | 12 Otavio Souza vs. USCB | 01/08/11 | 55 Taylor Sander | 2014 |
| 32 Ben Patch vs. #6 UC Santa Barbara | 04/21/16 | 12 Russell Holmes vs. #5 CSUN | 01/13/06 | 51 Rafael Paal | 2003 |
| 32 Yosleyder Cala vs. #1 UC Irvine 31 Mike Wall vs. #1 UCLA | 03/10/06 02/23/02 | 11 Scott Bunker vs. #10 Penn State 11 Scott Bunker vs. #5 Stanford | 05/03/01 04/03/01 | 51 Taylor Sander 44 Taylor Sander | 2014 2012 |
| 30 Ivan Perez vs. #9 Stanford | 02/23/02 | 11 Scott Bunker vs. #7 UC Irvine | 04/21/01 | 42 Taylor Sander | 2013 |
| 30 Mike Wall vs. #10 Lewis | 01/27/01 | 11 Russell Holmes vs. #6 UC Irvine | 02/16/08 | 41 Taylor Sander | 2011 |
| 30 Jonathan Alleman vs. #12 Stanford 30 Mike Wall vs. #15 Pacific | 01/17/03 01/19/02 | 11 Futi Tavana vs. #5 LBS 11 Russ Lavaja vs. #12 UCSB | 03/20/09 02/24/12 | 39 Rafael Paal 38 Victor Batista | 2002 2005 |
| 30 IVIIRE VVAII VS. #13 FACIIIC | 01/19/02 | 11 11ddd Edvaja vo. 112 000B | 02/21/12 | 35 Casey Patterson | 2005 |
| Kills in 3 Games | | Assists | | 33 Carlos Moreno | 2003 |
| No. Name 24 Ivan Perez vs. #9 Stanford | Date 02/23/08 | No. Name 84 Carlos Moreno vs. #6 Stanford | Date 04/20/02 | 33 Taylor Evans | 2005 |
| 23 Victor Batista vs. #10 UCSB | 01/21/05 | 79 Carlos Moreno vs. #1 Pepperdine | 04/26/03 | Total Blocks | |
| 22 Ben Patch vs. #7 Hawaii | 03/02/16 | 77 Carlos Moreno vs. #5 Pepperdine | 03/13/04 | No. Name | Year |
| 22 Ivan Perez vs. #7 Long Beach State 21 Joe Hillman vs. #5 CSUN | 03/25/05 01/16/04 | 76 Carlos Moreno vs. #10 CSUN 75 Hector Lebron vs. #1 Hawaii | 04/19/03 04/14/01 | 178 Scott Bunker 172 Russell Holmes | 2000 2008 |
| six players/instances with 20 | 01/10/04 | 74 Carlos Moreno vs. #1 UCLA | 02/23/02 | 169 Futi Tavana | 2009 |
| | | Bir | | 168 Russ Lavaja | 2012 |
| Kills in 4 Games No. Name | Date | Digs No. Name | Date | 165 Russell Lavaja 155 Michael Burke | 2010 2003 |
| 30 Ivan Perez vs. #9 Stanford | 02/23/08 | 21 Joel Silva vs. #13 Hawaii | 04/03/08 | 155 Russell Holmes | 2006 |
| 27 Taylor Sander vs. #3 Stanford | 04/26/12 | 18 Jaylen Reyes vs. Stanford | 03/07/15 | 149 Michael Hatch | 2016 |
| 26 Robb Stowell vs. #8 Long Beach State 26 Ivan Perez vs. #4 Long Beach State | 04/02/10 03/21/08 | 17 Jaylen Reyes vs. #8 USC16 Jaylen Reyes vs. #3 Stanford | 04/25/15 04/26/12 | 147 Chris Gorny 145 Futi Tavana | 2002 2012 |
| 26 Joe Hillman vs. #5 Pepperdine | 03/21/06 | 16 Robb Stowell vs. #11 Hawaii | 03/16/12 | 144 Futi Tavana | 2012 |
| 25 Ben Patch vs. #11 Loyola-Chicago | 01/07/17 | 16 Ivan Perez vs. #9 Stanford | 02/22/08 | | |
| 24 Ben Patch vs. #14 CSUN | 01/20/17 | 16 Andrew Stewart vs. #5 Pepperdine 16 Fernando Pessoa vs. #1 UCLA | 04/26/08 02/23/02 | Block Solos No. Name | Year |
| 24 Jake Langlois vs. #8 Pepperdine five additional players/instances with 24 | 03/19/16 | 16 Brian Rowley vs. #13 USC | 02/23/02 | 28 Russell Holmes | 2007 |
| | | 11 players/instances with 15 | | 20 Scott Bunker | 2001 |
| Total Attempts No. Name | Doto | | | 20 Michael Burke 19 Rob Neilson | 2005 2005 |
| 64 Ben Patch vs. #1 UC Irvine | Date 03/01/13 | | | 17 Futi Tavana | 2010 |
| 58 Taylor Sander vs. #7 UC Irvine | 01/17/14 | | | 16 Futi Tavana | 2009 |
| 58 Taylor Sander vs. #11 Hawaii | 03/16/12 | Individual Single Season (Rally Scoring) | | 16 Futi Tavana | 2011 |
| 58 Ivan Perez vs. #6 UC Irvine 57 Mike Wall vs. #1 UCLA | 02/15/08 02/23/02 | Kills No. Name | Year | Block Assists | |
| 56 Taylor Sander vs. #3 Stanford | 05/01/14 | 534 Mike Wall | 2002 | No. Name | Year |
| 54 Mike Wall vs. #2 Pepperdine | 03/03/01 | 506 Taylor Sander | 2014 | 157 Russ Lavaja 157 Russell Holmes | 2012 2008 |
| 54 Yosleyder Cala vs. #1 UC Irvine 53 Taylor Sander vs. #9 Long Beach State | 03/10/06 03/24/12 | 492 Fernando Pessoa 463 Andrew Stewart | 2004 2010 | 153 Futi Tavana | 2009 |
| 51 Ben Patch vs. #11 Loyola-Chicago | 01/07/17 | 461 Taylor Sander | 2013 | 148 Russell Lavaja | 2010 |
| 51 Robb Stowell vs. UC San Diego | 02/11/12 | 458 Ivan Perez | 2008 | 144 Michael Hatch 144 Futi Tavana | 2016 2011 |
| Total Attempts in 3 Games | | 440 Jonathan Alleman 435 Taylor Sander | 2003 2012 | 143 Michael Burke | 2003 |
| No. Name | Date | 427 Joaquin Acosta | 2002 | 143 Russell Holmes | 2006 |
| 41 Ivan Perez vs. #7 LBS | 03/25/05 | 418 Ben Patch | 2013 | 142 Scott Bunker | 2001 |
| 40 Yosleyder Cala vs. #1 Pepperdine 38 Ivan Perez vs. #9 Stanford | 02/04/06 02/23/08 | 418 Jonathan Alleman 418 Joe Hillman | 2004 2004 | Assists | |
| 37 Mike Wall vs. #1 UCLA | 02/23/02 | | | No. Name | Year |
| 37 Joe Hillman vs. #5 CSUN | 01/16/04 | Kills Per Game | \/ | 1,689 Carlos Moreno 1,567 Carlos Moreno | 2004 2003 |
| Total Attempts in 4 Games | | No. Name 4.90 Mike Wall | Year 2002 | 1,457 Rob Neilson | 2005 |
| No. Name | Date | 4.89 Taylor Sander | 2012 | 1,372 Carlos Moreno | 2002 |
| 55 Taylor Sander vs. #3 Long Beach State 55 Taylor Sander vs. #3 Stanford | 03/07/14 04/26/12 | 4.75 Ben Patch | 2017 | 1,245 Rob Neilson 1,235 Hector Lebron | 2006 2001 |
| 54 Mike Wall vs. #15 Pacific | 01/19/02 | 4.60 Taylor Sander 4.41 Mike Wall | 2014 2001 | 1,203 Reed Chilton | 2010 |
| | | 4.32 Ben Patch | 2016 | Dies | |
| Hitting Percentage (K-E-TA) *minimum 12 kills % Name | Date | 4.32 Ivan Perez 4.08 Robb Stowell | 2008 2011 | Digs No. Name | Year |
| .923 (12-0-13) Michael Burke vs. USC | 04/15/04 | 4.03 Joaquin Acosta | 2002 | 249 Joel Silva | 2009 |
| .857 (18-0-21) Jonathan Alleman vs. G. Mason | 03/27/04 | 4.03 Fernando Pessoa | 2004 | 249 Joel Silva 236 Ivan Perez | 2008 2008 |
| .857 (12-0-14) Yosleyder Cala vs. Stanford .800 (12-0-15) Joe Grosh vs. Cal Baptist | 03/03/06 02/06/15 | Total Attempts | | 230 Shawn Olmstead | 2008 |
| .800 (12-0-15) Ben Patch vs. #13 Lewis | 01/12/13 | No. Name | Year | 224 Jaylen Reyes | 2015 |
| .765 (14-1-17) Joaquin Acosta vs. Concordia | 03/08/02 | 1,021 Taylor Sander | 2014 | 223 Andrew Stewart | 2010 |
| .765 (13-0-17) Taylor Evans vs. UC San Diego .762 (17-1-21) Taylor Sander vs. #5 Pepperdine | 02/16/06 | 1,020 Mike Wall 976 Andrew Stewart | 2002 2010 | 223 Joel Silva 206 Brian Rowley | 2010 2005 |
| .750 (16-1-21) Taylor Sander vs. #3 Pepperdiffe | 03/29/13 | 976 Andrew Stewart 965 Taylor Sander | 2010 | 199 Jaylen Reyes | 2014 |
| .750 (18-0-24) Luka Slabe vs. #9 Lewis | 03/09/02 | 947 Taylor Sander | 2013 | 195 Erik Sikes | 2016 |
| .750 (16-1-20) Taylor Sander vs. #12 Cal Baptis | 03/08/13 | 901 Ivan Perez 879 Robb Stowell | 2008 2012 | 185 Rafael Paal 184 Rafael Paal | 2002 2003 |
| Service Aces | | 879 Robb Stowell 878 Fernando Pessoa | 2012 | | |
| No. Name | Date | 866 Ben Patch | 2013 | Sets Played | \/ ₂ - |
| 9 Taylor Sander vs. UC San Diego 8 Kevin Sagers vs. Loyola Marymount | 01/18/14 02/11/11 | 854 Andrew Stewart 835 Robb Stowell | 2009 2010 | No. Name 125 Jonathan Alleman | Year 2004 |
| 7 Taylor Evans vs. USC | 03/04/05 | OCC LIONN STOMAII | 2010 | 125 Shawn Olmstead | 2004 |
| 6 Taylor Sander vs. #3 UCLA | 04/06/12 | Hitting Percentage (K-E-TA) | | 122 Fernando Pessoa | 2004 |
| 6 Yosleyder Cala vs. #2 Hawaii 5 Rafael Paal vs. Lewis | 04/15/06 05/03/03 | % Name .524 (163-22-269) Matt Olsen | Year 2001 | 121 Carlos Moreno 118 Russ Lavaja | 2004 2012 |
| 21 players/instances with four | 30,00,03 | .524 (103-22-269) Matt Olsen .508 (153-25-252) Price Jarman | 2001 2016 | 118 Josue Rivera | 2012 |
| | | .506 (196-32-324) Michael Burke | 2004 | 118 Joe Hillman | 2004 |
| Total Blocks No. Name | Date | .450 (272-52-474) Michael Burke .458 (251-53-432) Victor Batista | 2005 2004 | 118 Andrew Stewart 117 Taylor Sander | 2010 2013 |
| 15 Futi Tavana vs. #6 Long Beach State | 04/21/12 | .458 (302-57-535) Michael Burke | 2004 | 1,7 - 1, 22 | |
| 15 Futi Tavana vs. #10 UCSB | 03/27/10 | .456 (250-53-436) Russell Holmes | 2006 | | |
| | | | | • | |

| Mary | BYU ' | VOLLEYBALL | | | | BYU INDIVIDUA | L CAREER/ | TEAM MATCH | l & SEASOI | N RECORDS |
|--|------------|------------------------------|--------------|-------------|---------------------------------|---------------|---------------|------------------|--------------|--------------|
| Part March May Part May P | | | corina) | 1.55 | | | | | | |
| Total Page | | aar Carcor riccords (riany C | ooning) | | | | | | | |
| 1,500 March Marc | | Name | Years Played | 1.38 | Michael Hatch | | | vs. #1 Hawaii | | Apr 14, 2001 |
| 1,455 Mile Will 1,550 Mile Will 1,55 | | | | 1.37 | Russ Lavaja | 2009-2013 | 1 | _ | | |
| Method 1999-00 1999-10 1999- | | | | A ==:=t= | | | | | | |
| June | | | | | Namo | Voare Played | | | | |
| | | | | | | | | | е | |
| Mar 1906 Mar | | | | | | | | | | |
| Marrie Monaphing 2,469 As efficiency 2,000 12 12 12 12 12 12 12 | 1,010 | oonanan moman | 2001 01 | | Carlos Moreno | 2002-04 | | | ne | |
| Miles March Miles March Miles March Miles March Marc | Kills Per | Game | | | | | | | | |
| | | | | | | | | | | |
| | | | | 1,921 | Brian Congelliere | 2005-08 | 1 | | | |
| Assess A | | | | Dige | | | | | | |
| Sect Section | | | | | Name | Years Plaved | | | | |
| Packs Stawed | | | | | | | | | | |
| Commonweight Comm | | | | 762 | | | | vs. #5 Pepperdir | ne | Apr 26, 2008 |
| Part | 3.35 | Russell Holmes | 2005-08 | | | | | | | |
| Name | | | | | | | | | | |
| 1,000 2,000 2,000 1,00 | | | Van Die ed | | | | | | | |
| Reduct Stander | | | | | | | ' ' | | | |
| 2,826 Nam Persec | | | | | | | | | ch State | |
| 2.8912 Miles Wall 1999-02 Garnes Played 1999-02 Carlos Played 1,100 2,000 1,100 2,000 1,100 2,000 1,100 2,000 1,100 2,000 1,100 2,000 2, | | | | | | | | · · | | • |
| August A | 2,802 | Mike Wall | 1999-02 | | | | | le Season (RS) | No. | |
| | | | | | | | | Voor | | |
| Hitting Percentage | 1,952 | Jonathan Alleman | 2001-04 | | | | | | | |
| Name | Llitting D | oroontogo | | | | | | | | |
| ### Russell Holmes 2005-00 409 Taylor Sander 2011-1-14 2006 17,770 2006 17,770 2006 17,770 2007 17,770 2006 17,770 2007 17,770 2007 17,770 2007 17,770 2007 17,770 2007 17,770 2007 17,770 2007 17,770 2007 | | | Voars Played | | | | | | | |
| Affor Price Jumps Afford Affo | | | | | | | | | | |
| Aff Michael Hatch April Approximation April Approximation April Approximation April Approximation April Approximation | | | | 404 | | 2006-12 | | | | |
| Michael Halch September | .467 | Price Jarman | | | | | | | 1,544 | 2006 |
| 360 Taylor Sandar 2011-14 348 Jonathan Allaman 2011-14 349 Jonathan Allaman 2011-14 349 Jonathan Allaman 2011-14 349 Jonathan Allaman 300-14 340-34 Jonathan Allaman 300-34 341-34 Jonathan Allaman 300-3 | | | | | | | | | Dies | |
| Topic Sinder | | | | | | | | | | Year |
| Jonathum Alluman | | | | 344 | Johan an Alleman | 2001-04 | | | | |
| April September Septembe | | | | Toom Ci | nala Matah (Dally Caaring) | | 3,760 | 2009 | | |
| Solid No. No. Came Description Solid Sol | | | | | rigie iviatori (haliy Scoririg) | | | | | |
| Service Aces | .339 | Mike Wall | 1999-02 | | Game | Date | | | | |
| No. Name Years Played 87 | | | | | | | 0,040 | 2002 | 994 | 2003 |
| 182 Taylor Sander | | | Van Die ed | | | Feb 23, 2002 | | | | |
| 90 | | | | | | | 1 | | 936 | 2014 |
| Second Particle Part P | | | | 87 | at #1 Pepperdine | Apr 26, 2003 | | | Wins | |
| Solution | | | | Total Attor | moto | | | | | Year |
| 2007-12 185 (56) at #2 Long Beach State Jan 30, 2004 340 2003 26 2019 340 2008 26 2019 340 2008 2019 340 2008 26 2019 340 2008 26 2019 340 2008 26 2019 340 2008 26 2019 340 2019 340 2019 340 2019 340 2019 340 2019 340 2019 340 2019 340 2019 340 2019 340 2019 340 2019 340 2019 340 2019 340 2019 340 2019 340 2019 340 2019 340 2019 340 3 | | | | | | Date | .343 | 2007 | | |
| Second Company Compa | | | | | | | | | | |
| 175 150 176 150 176 150 175 150 175 150 175 150 175 150 175 150 175 150 175 150 175 150 175 150 175 150 175 | | | | | | | .340 | 2002 | | |
| Processor Proc | 58 | Jonathan Alleman | 2001-04 | | | | Block Solos | | 24 | |
| Name | Block As | sists | | | | | | | | |
| Second Communication | | | Years Played | , , | | | | | | |
| AB2 Michael Hatch 2013-16 Michael Hatch 2013-16 Michael Hatch 2013-16 Michael Hatch 2013-16 Michael Burke 2003-05 Mo. Year 2004 Mo. Year 2005 Michael Burke 2003-05 Mo. Year 2006 Michael Burke 2003-05 Mo. Year 2006 Michael Burke 2005-08 Mo. Year 2006 Michael Burke 2003-05 Mo. Year 2006 Michael Burke 2003-05 Mo. Mare Year 138 Mo. Year 2006 Mo. Ye | | Futi Tavana | | | | | | | 20 | 2001 |
| Agricult | | | | 101 (00) | vo. n i i idvedii | 7,0111,2001 | | | | |
| 367 Scott Bunker 1998-01 346 Michael Burke 2003-05 5.73 at UC San Diego Feb 16, 2006 No. Name Years Played 16 Vis. #10 Penn State May 1, 2003 Mac Wilson 1998-01 13 2016 Most 3-1 Wins Mary 2, 2005 Most 3-1 Wins Mac Wilson 1998-01 10 at #11 Pacific Mar 1, 2005 Mar 2, 2005 Most 3-1 Wins Mar 2, 2005 Most 3-1 Wins Mar 2, 2005 Most 3-1 Wins Most 3-2 Wi | | | | Hitting Pe | rcentage | | | | | |
| 100 | | | | | | | 55 | 2007 | | |
| Signature Sign | | | | | | | Block Assists | | | |
| Solicy S | | | | | | | | Year | | |
| Solick Solos No. Name Years Played Solos Solos No. Name Years Played Solos S | | | | | | | | | | |
| No. Name Years Played 5.37 vs. Stanford Mar 4, 2006 612 2001 60 2001 60 60 60 60 60 60 60 | Block Sc | los | | | | | | | | |
| Flassell Florings 2008-12 536 vs. #12 CSUN Feb 26, 2016 635 2016 612 2014 Most 3-0 Wins 611 2008 No. Year 612 2008 No. | | | | .537 | | | | | | |
| A6 | | | | .536 | vs. #12 CSUN | Feb 26, 2016 | 635 | 2016 | | |
| Michael Burke 2003-05 No. Game Date S86 2004 17 2016 15 2001 16 Vs. #10 Penn State May 1, 2003 15 2001 10 2004 15 2001 10 2004 2001 20 | | | | Conder ^ | 200 | | | | | |
| Scott Bunker 1998-01 16 Vs. #10 Penn State May 1, 2003 31 Victor Batista 2004-06 15 Vs. UC San Diego Jan 18, 2014 No. Year Played 11 at #11 Pacific Mar 12, 2005 Michael Hatch 2005-08 Sa8 Scott Bunker 1998-01 339 Victor Batista 2004-06 1997-01 No. Name Years Played No. Name 1998-01 No. Name Name Name Name Name Nam | | | | | | Dato | | | | |
| 31 | 31 | | 1998-01 | | | | | 200- | 15 | 2001 |
| 31 Mac Wilson 1998-01 2003-06 12 at #8 CS Northridge Apr 1, 2005 Jan 7, 2017 423 2010 11 2011 2 | | | | | | | | | | |
| 25 Carlos Moreno 2002-04 11 at Loyola-Chicago Feb 11, 2011 398.5 2009 398.5 2012 398.5 2013 398.5 2012 398.5 2012 398.5 2012 398.5 2012 398.5 2012 398.5 2012 398.5 2012 398.5 2012 398.5 2012 2010 398.5 2012 398.5 2012 398.5 2012 2010 398.5 2012 2010 398.5 2012 398.5 2012 2010 398.5 2012 2010 398.5 2012 2010 398.5 2012 2010 398.5 2012 2010 398.5 2012 2010 398.5 2012 2010 21.5 2018 2014 | | | | 13 | at #8 CS Northridge | Apr 1, 2005 | | | | |
| Total Blocks | | | | | | | | | 1 | 2011 |
| Total Blocks No. Name Years Played 11 at #11 Pacific Mar 12, 2005 371.0 2004 12 2010 No. Name Years Played 10 at #12 Stanford Jan 17, 2003 342.5 2008 10 2004 584 Russ Lavaja 2009-13 10 vs. #1 Lewis May 3, 2003 9 2006 538 Russell Holmes 2005-08 10 at #10 UC Santa Barbara Jan 21, 2005 Service Aces 8 2016 500 Michael Burke 2003-05 10 vs. #6 Penn State Feb 5, 2005 No. Year 8 2005 388 Scott Bunker 1998-01 10 at #10 UC Santa Barbara Jan 21, 2005 No. Year 8 2005 338 Hector Lebron 1998-01 Total Blocks No. Game Date 136 2011 No. Year Blocks Per Game No. Name Years Played 24.5 vs. #10 UC Santa Barbara March 27, 2010 </td <td>25</td> <td>Carios Morerio</td> <td>2002-04</td> <td></td> <td></td> <td></td> <td></td> <td></td> <td>Most 3-1 Wir</td> <td></td> | 25 | Carios Morerio | 2002-04 | | | | | | Most 3-1 Wir | |
| No. Name Years Played 625 Futi Tavana Years Played 625 Tuti Tavana Years Played 10 at #12 Stanford 3a1 17, 2003 371.0 2004 12 2010 584 Russ Lavaja 2009-13 10 at #12 Pepperdine Apr 11, 2003 342.5 2008 10 2004 584 Russ Lavaja 2009-13 10 vs. #1 Lewis May 3, 2003 9 2006 538 Russell Holmes 2005-08 10 at #10 UC Santa Barbara Jan 21, 2005 Service Aces 8 2016 500 Michael Hatch 2013-16 10 vs. #6 Penn State Feb 5, 2005 No. Year 8 2002 388 Michael Burke 2003-05 10 at #14 Loyola Marymount Jan 21, 2008 174 2005 8 2002 388 Scott Bunker 1998-01 Total Blocks Total Blocks 144 Loyola Marymount Jan 21, 2008 174 2005 8 2005 389 Victor Batista 2004-06 No. | Total Blo | cks | | | | | | | | |
| 625 Futi Tavana 2006-12 10 at #1 Pepperdine Apr 11, 2003 340.5 2003 9 2006 9 2008 584 Russel Holmes 2005-08 10 at #10 UC Santa Barbara Jan 21, 2005 8 2016 500 Michael Hatch 2013-16 10 vs. #1 Lewis May 3, 2003 9 2008 9 2008 500 Michael Hatch 2013-16 10 vs. #0 Penn State Feb 5, 2005 No. Year 8 2002 388 Michael Burke 2003-05 10 at #14 Loyola Marymount Jan 21, 2008 174 2005 8 2003 389 Victor Batista 2004-06 389 Victor Batista 2004-06 No. Game Date 149 2014 Most 3-2 Wins No. Year | | | Years Played | | | | | | | |
| 584 Russ Lavaja 2009-13 10 vs. #1 Lewis May 3, 2003 Service Aces 9 2008 538 Russell Holmes 2005-08 10 at #10 UC Santa Barbara Jan 21, 2005 Service Aces 8 2016 388 Michael Burke 2003-05 10 at #14 Loyola Marymount Jan 21, 2008 No. Year 8 2002 388 Scott Bunker 1998-01 10 at #14 Loyola Marymount Jan 21, 2008 174 2005 8 2005 338 Hector Lebron 1997-01 Total Blocks No. Game Date 136 2011 No. Year Blocks Per Game No. Game Date 134 2002 8 2012 No. Name Years Played 22.5 at UC San Diego Feb 11, 2012 119 2009 6 2004 1.76 Scott Bunker 1998-01 21.0 vs. #7 UC Irvine Apr 21, 2001 115 2008 5 2009 < | | | | | | | | | | |
| 500 Michael Hatch 2013-16 10 vs. #6 Penn State Feb 5, 2005 No. Year 8 2002 8 8 2005 388 Michael Burke 1998-01 339 Victor Batista 2004-06 338 Hector Lebron 1997-01 Blocks Per Game No. Name Years Played 1.76 Scott Bunker 1998-01 1.76 Scott Bunker 1998-01 1.75 Mac Wilson 1998-01 1800 No. Name 1998-01 1800 No. Name 1998-01 1800 No. Name 1998-01 1998-01 1907-01 1907-01 21.0 at #2 Long Beach State Jan 30, 2004 | | | | 10 | vs. #1 Lewis | | 0.0.0 | _555 | 9 | 2008 |
| 388 Michael Burke 2003-05 388 Scott Bunker 1998-01 339 Victor Batista 2004-06 338 Hector Lebron 1997-01 Blocks Per Game No. Name Years Played 1.76 Scott Bunker 1998-01 1.76 Scott Bunker 1998-01 1.75 Mac Wilson 1998-01 1.60 At #14 Loyola Marymount Jan 21, 2008 10 at #14 Loyola Marymount Jan 21, 2008 1174 2005 152 2003 149 2014 No. Year No. Game Date 134 2002 8 2012 8 2012 134 2002 8 2012 134 2002 8 2012 134 2002 8 2012 135 2006 6 2003 146 2004 157 2006 158 2009 1598-01 1598- | | | | | | | | ., | | |
| 388 Scott Bunker 1998-01 339 Victor Batista 2004-06 338 Hector Lebron 1997-01 Blocks Per Game No. Name Years Played 1.76 Scott Bunker 1998-01 1.76 Scott Bunker 1998-01 1.75 Mac Wilson 1998-01 1.60 Hector Lebron 1998-01 1.70 Was a control of the c | | | | | | | | | | |
| 339 Victor Batista 2004-06 338 Hector Lebron 1997-01 Blocks No. Game Date 136 2011 No. Year No. 24.5 vs. #10 UCSB March 27, 2010 121 2016 6 2013 176 Scott Bunker 1998-01 1.75 Mac Wilson 1998-01 1.60 Hector Lebron 1997-01 21.0 at #2 Long Beach State Jan 30, 2004 149 2014 Most 3-2 Wins No. Year 136 2011 No. Year 136 2011 134 2002 8 2012 121 1 | | | | 10 | at #14 Loyola Marymount | Jan 21, 2008 | 1 | | | 2000 |
| 338 Hector Lebron 1997-01 No. Game Date 136 2011 No. Year 2012 | | | | Total Bloc | ks | | | | | |
| Blocks Per Game | 338 | Hector Lebron | 1997-01 | | | Date | | | | |
| Blocks Per Game No. Name Years Played 1.76 Scott Bunker 1.75 Mac Wilson 1.998-01 1.60 Heeter Lehren 1.907-01 1.76 Level Lehren 1.908-01 1.77 Level 1.77 Level 1.78 Again Size of Same 22.5 at UC San Diego 4 at #11 Hawaii 4 March 16, 2012 1.15 at #11 Hawaii 4 March 16, 2012 1.15 2009 1.15 2009 1.15 2009 1.15 2009 1.15 2009 1.15 2009 | D | | | 24.5 | | | | | | |
| No. Name Years Played 21.5 at #11 Hawaii March 16, 2012 115 2006 6 2003 1.76 Scott Bunker 1998-01 21.0 vs. #7 UC Irvine Apr 21, 2001 115 2008 5 2009 1.75 Mac Wilson 1998-01 21.0 at #2 Long Beach State Jan 30, 2004 | | | Voora Die : | | | Feb 11, 2012 | 1 | | | |
| 1.75 Mac Wilson 1998-01 21.0 at #2 Long Beach State Jan 30, 2004 | | | | | | | | 2006 | | |
| 1.60 Hoctor Lobron 1907-01 | | | | | | | 115 | 2008 | 5 | 2009 |
| 20.0 To Long Docum State Mai 20, 2000 ASSISTS | | | | | | | Assists | | | |
| | | | | 1 | 5 5 _5g _5000.1 50000 | 0, _000 | 1 | | I | |

BYU VOLLEYBALL 2017 STATS

Volleyball Box Score The Automated ScoreBook #3 BYU vs #6 Lewis (Jan 06, 2017 at Romeoville, IL)

Volleyball Box Score The Automated ScoreBook #3 BYU vs #11 Loyola Chicago (Jan 07, 2017 at Chicago, Ill.)

| # BYU | Attack Serve | | # BYU | Attack S K E TA Pct A | Serve Block st SA SE RE Dig BS BA BE BH Pts |
|--|---|--|---------------------------------|----------------------------------|--|
| 1 Price Jarman | 3 2 0 6 .333 0 0 1 | | 1 Price Jarman | 4 5 3 14 .143 | 1 1 0 0 1 1 3 0 0 - |
| 4 Leo Durkin | 3 1 1 2 .000 36 0 1 | 0 4 1 2 0 0 - | 4 Leo Durkin | 4 3 0 3 1.000 | 51 2 2 1 5 0 1 0 0 - |
| 10 Jake Langlois | 3 13 6 22 .318 0 2 1 | | 10 Jake Langlois | 4 14 6 33 .242 | 51 2 2 1 5 0 1 0 0 - 0 4 3 2 6 0 0 0 0 - |
| 13 Ben Patch | 3 17 2 27 .556 2 1 5 | 0 3 0 0 0 0 - | 13 Ben Patch | 4 25 8 51 .333 | 0 2 3 0 8 0 2 0 0 - |
| 15 Brenden Sander | 3 6 3 20 .150 0 3 6 | | 15 Brenden Sander | 4 9 5 23 .174 | 1 1 3 3 4 1 0 0 0 - |
| 17 Joseph Grosh | 3 4 0 4 1.000 1 0 4 | 0 0 0 0 0 0 - | 17 Joseph Grosh | 4 1 1 5 .000 | 0 2 2 0 4 0 0 0 0 - |
| 9 Andrew Lincoln | 3 0 0 0 .000 1 1 1 | | 9 Andrew Lincoln | 4 0 0 0 .000 | 0 0 0 0 0 0 0 0 - |
| 16 Tim Dobbert | 3 0 0 0 .000 0 0 | 0 0 0 0 0 0 - | 14 Storm Fa'agata | 1 2 1 4 .250 | 0 0 0 1 0 0 0 0 0 - |
| 19 Miki Jauhiainen | 1 0 0 0 .000 0 0 1 | 0 0 0 0 0 0 - | 16 Tim Dobbert | 1 0 0 0 .000 | 0 0 0 0 0 0 0 0 - |
| 22 Mitchel Worthington | 3 0 0 0 .000 0 0 | 1 6 0 0 0 0 - | 22 Mitchel Worthington | 4 0 0 0 .000 | 3 0 0 3 8 0 0 0 0 - |
| Team | | 1 | Team | | 1 |
| Totals | 3 43 12 81 .383 40 7 20 | 3 20 1 6 0 0 - | Totals | 4 59 24 133 .263 | 56 12 13 11 36 2 6 0 0 - |
| Team Attack By Set | - | TOTAL TEAM BLOCKS: 4.0 | Team Attack By Set | | TOTAL TEAM BLOCKS: 5.0 |
| Set K E TA Pct 1 12 4 27 .296 | SET SCORES 1 | 2 3 Team Records: | Set K E TA Pct 1 9 7 24 .083 | SET SCORES | 1 2 3 4 Team Records: |
| 2 15 4 29 .379 | BYU (3) 27 2 | | 2 13 7 37 .162 | BYU (1) | 20 22 25 31 1-1 |
| 3 16 4 25 .480 | Lewis (0) 25 25 | | 3 16 3 29 .448 | Loyola Chicago (3) | 25 25 22 33 2-1 |
| 3 10 4 23 .460 | Ecwis (0) 25 2. | 3 22 01 | 4 21 7 43 .326 | Loyola Cilicago (5) | 23 23 22 33 21 |
| # Lewis | | Block RE Dig BS BA BE BH Pts | # Loyola Chicago | | Serve Block st SA SE RE Dig BS BA BE BH Pts |
| 3 Yoshimoto, Matt | 3 3 0 5 .600 31 0 1 | | 5 Mahan, Collin | 4 12 1 28 .393 | 0 3 2 1 7 0 3 1 0 - |
| 9 Coenen, Ryan | 3 10 3 20 .350 1 0 4 | | 14 Gevis, Ricky | 1 1 0 1 1.000 | 0 1 1 0 0 0 0 0 0 - |
| 10 Perinar, Mitch | 3 9 3 21 .286 0 0 2 2 4 3 9 .111 1 1 4 | | 15 Cowen, Ian | | 50 0 1 0 11 0 1 0 0 - |
| 21 Bugee, Kyle | 2 4 3 9 .111 1 1 4 | | 16 Tischler, Will | 4 10 5 22 .227 | 0 3 1 7 4 0 2 0 0 - |
| 22 Schmiegelt, Jacob | 3 8 0 11 .727 0 1 4 | | 21 Jendryk, Jeff | 4 8 2 16 .375 | 0 1 2 0 0 1 4 1 0 - |
| 33 Hodul, John | 1 0 1 2500 0 0 0 | | 23 Narup, Paul | 4 12 2 21 .476 | 0 3 2 0 3 0 6 0 0 - |
| 1 Walenga, Jake | 3 0 0 0 .000 0 0 | | 2 Freeman, Jake | 1 0 0 0 .000 | 0 0 0 0 1 0 0 0 0 - |
| 2 Beckmann, Tom | 1 0 0 0 .000 0 0 1 | | 6 Selsky, Jake | 4 0 0 0 .000 | 1 0 0 0 3 0 0 0 0 - |
| 4 Weiskircher, Trevor | 1 3 2 7 .143 0 0 0 2 0 0 0 .000 0 1 0 | | 8 Plaisted, Ben | 4 12 7 27 .185 | 1 0 1 0 11 0 6 0 0 - 1 0 0 3 1 0 0 0 0 - |
| 13 Van Loo, Ryan | | | 11 Aylsworth, Avery | 4 0 0 0 .000 | |
| 16 Simmons, Michael | 3 0 0 0 .000 3 0 0 3 0 0 1 .000 0 0 1 | | 22 Murray, Cole | 1 0 0 0 .000 4 56 17 117 .333 | 0 0 0 1 0 0 0 0 0 0 - 53 11 10 12 41 1 22 2 0 - |
| 18 Maurer, Danny 20 Vander Zanden, Nick | 3 0 0 1 .000 0 0 1 | | Totals | 4 56 1/ 11/ .333 | 53 11 10 12 41 1 22 2 0 - |
| | 1 0 0 0 .000 0 0 | 0 0 0 0 0 0 - | Team Attack By Set | | TOTAL TEAM BLOCKS: 12.0 |
| Team Totals | 3 37 12 76 .329 36 3 17 | 7 21 3 6 0 0 - | Set K E TA Pct | | TOTAL TEAM BEOCKS: 12.0 |
| lotais | 3 3/ 12 /6 .329 36 3 1/ | 7 7 21 3 6 0 0 0 - | 1 13 4 23 .391 | Site: Chicago, Ill. (| Gentile Arena) |
| Team Attack By Set | - | TOTAL TEAM BLOCKS: 6.0 | 2 9 5 27 .148 | | Attend: 604 Time: 2:15 |
| Set K E TA Pct | | | 3 14 3 31 .355 | | skin, Krystian Krzyzak |
| 1 13 3 21 .476 | Site: Romeoville, IL (Neil Car | rev Arena) | 4 20 5 36 .417 | | ,,, |
| 2 14 5 31 .290 | | | / | | |
| | Date: Jan 06, 2017 Attend: | 981 Time: 1:49 | | | |
| 3 10 4 24 .250 | | 981 Time: 1:49 hris Haworth, McLarty/Reddin | | | |

Volleyball Box Score The Automated ScoreBook McKendree vs #4 BYU (Jan 12, 2017 at Provo, Utah)

| | | | | Att | ack | | Serve | | | Serve | | E | Block | (| | |
|----|--------------------|---|----|-----|-----|-------|-------|----|----|-------|-----|----|-------|----|----|-----|
| # | McKendree | s | K | E | TA | Pct | Ast | SA | SE | RE | Dig | BS | ВА | BE | вн | Pts |
| 6 | Patterson, Wyatt | 3 | 3 | 2 | 10 | .100 | 2 | 0 | 1 | 0 | 2 | 0 | 1 | 0 | 0 | |
| 11 | Polizzi, Michael | 1 | 2 | 0 | 3 | .667 | 0 | 1 | 0 | 0 | 1 | 0 | 0 | 0 | 0 | - |
| 14 | Rueter, Nolan | 3 | 8 | 6 | 20 | .100 | 0 | 1 | 2 | 1 | 1 | 1 | 0 | 0 | 0 | - |
| 15 | Walker,Maalik | 3 | 9 | 5 | 23 | .174 | 0 | 0 | 5 | 0 | 3 | 1 | 1 | 0 | 0 | - |
| 18 | Fiduccia,Pasquale | 3 | 2 | 0 | 2 | 1.000 | 27 | 0 | 0 | 0 | 4 | 0 | 0 | 0 | 0 | - |
| 26 | Frank,Will | 3 | 7 | 5 | 21 | .095 | 0 | 0 | 0 | 3 | 6 | 0 | 1 | 0 | 1 | - |
| 2 | Borenstein, Dustin | 1 | 0 | 0 | 0 | .000 | 0 | 0 | 1 | 0 | 0 | 0 | 0 | 0 | 0 | - |
| 4 | Schnittker, Zach | 2 | 0 | 0 | 0 | .000 | 0 | 0 | 0 | 0 | 0 | 0 | 0 | 0 | 0 | - |
| 9 | Thompson,Zach | 3 | 0 | 0 | 0 | .000 | 1 | 0 | 0 | 0 | 5 | 0 | 0 | 0 | 0 | - |
| 12 | Galifos,Lucas | 2 | 1 | 1 | 5 | .000 | 0 | 1 | 1 | 1 | 0 | 0 | 1 | 1 | 0 | - |
| 13 | MacLean, Jackson | 2 | 0 | 0 | 0 | .000 | 0 | 0 | 1 | 0 | 0 | 0 | 0 | 0 | 0 | |
| | Totals | 3 | 32 | 19 | 84 | .155 | 30 | 3 | 11 | 5 | 22 | 2 | 4 | 1 | 1 | - |

| Tear | n At | tack | By Set | | | 10 | JIAL | TEAM BLOCKS: 4. |
|------|------|-------|--------|---------------|----|----|------|-----------------|
| Set | K | E TA | A Pct | | | | | |
| 1 | 7 | 4 23 | 3 .130 | SET SCORES | 1 | 2 | 3 | Team Records: |
| 2 | 14 | 5 24 | 1 .375 | McKendree (0) | 16 | 19 | 20 | 0-5 |
| 3 | 11 | 10 37 | 7 .027 | BYU (3) | 25 | 25 | 25 | 2-1 |

| | | | | Att | tack | | | Sei | rve | | | E | Block | | | |
|----|---------------------|---|----|-----|------|------|-----|-----|-----|----|-----|----|-------|----|----|-----|
| # | BYU | s | K | E | TA | Pct | Ast | SA | SE | RE | Dig | BS | BA | BE | ВН | Pts |
| 1 | Price Jarman | 3 | 5 | 2 | 9 | .333 | 0 | 1 | 1 | 0 | 0 | 0 | 2 | 0 | 0 | - |
| 4 | Leo Durkin | 3 | 2 | 0 | 3 | .667 | 29 | 2 | 2 | 0 | 5 | 0 | 2 | 0 | 0 | - |
| 10 | Jake Langlois | 3 | 9 | 5 | 18 | .222 | 2 | 1 | 2 | 1 | 6 | 0 | 1 | 0 | 0 | - |
| 13 | Ben Patch | 2 | 9 | 1 | 12 | .667 | 0 | 0 | 2 | 0 | 0 | 0 | 2 | 0 | 0 | - |
| 14 | Storm Fa'agata | 3 | 6 | 0 | 13 | .462 | 0 | 1 | 1 | 2 | 5 | 0 | 2 | 0 | 0 | - |
| 17 | Joseph Grosh | 2 | 4 | 0 | 7 | .571 | 0 | 0 | 0 | 0 | 1 | 0 | 2 | 0 | 0 | - |
| 9 | Andrew Lincoln | 2 | 0 | 0 | 0 | .000 | 2 | 0 | 1 | 0 | 2 | 0 | 0 | 0 | 0 | - |
| 16 | Tim Dobbert | 1 | 3 | 1 | 9 | .222 | 1 | 0 | 2 | 0 | 1 | 2 | 1 | 0 | 0 | - |
| 19 | Miki Jauhiainen | 2 | 0 | 0 | 2 | .000 | 2 | 0 | 0 | 0 | 1 | 0 | 2 | 0 | 0 | - |
| 22 | Mitchel Worthington | 3 | 0 | 0 | 0 | .000 | 0 | 0 | 0 | 0 | 7 | 0 | 0 | 0 | 0 | - |
| | Totals | 3 | 38 | 9 | 73 | .397 | 36 | 5 | 11 | 3 | 28 | 2 | 14 | 0 | 0 | - |

| | Team Attack By Set | | | | | | | | | | | | | | |
|---|--------------------|----|------|------|--|--|--|--|--|--|--|--|--|--|--|
| | Set | K | E TA | Pct | | | | | | | | | | | |
| Ī | 1 | 16 | 2 27 | .519 | | | | | | | | | | | |
| | 2 | 13 | 2 20 | .550 | | | | | | | | | | | |
| | 3 | 9 | 5 26 | 154 | | | | | | | | | | | |

Site: Provo, Utah (Smith Fieldhouse) Date: Jan 12, 2017 Attend: 1830 Time: 1h 19m Referees: Maile Jewkes, Les Calles, Alyssa Kekauoha

TOTAL TEAM BLOCKS: 9.0

Volleyball Box Score The Automated ScoreBook Concordia Irvine vs #4 BYU (Jan 13, 2017 at Provo, Utah)

| | | | | At | tack | | | Sei | rve | | | E | Block | : | | |
|----|---------------------|---|----|----|------|--------|-----|-----|-----|----|-----|----|-------|----|----|-----|
| # | Concordia Irvine | s | K | E | TA | Pct | Ast | SA | SE | RE | Dig | BS | ВА | BE | вн | Pts |
| 4 | Anselmo, Ryan | 1 | 1 | 3 | 6 | 333 | 0 | 0 | 2 | 0 | 1 | 1 | 0 | 0 | 0 | - |
| 5 | Pillon, Jospeh | 3 | 6 | 4 | 19 | .105 | 1 | 0 | 1 | 0 | 1 | 0 | 2 | 0 | 0 | - |
| 6 | Gibb, Chandler | 3 | 1 | 1 | 2 | .000 | 18 | 2 | 1 | 0 | 8 | 0 | 1 | 0 | 0 | - |
| 7 | Howell, Hunter | 3 | 5 | 1 | 11 | .364 | 0 | 0 | 0 | 0 | 1 | 2 | 4 | 0 | 0 | - |
| 14 | Predney, Jonathon | 3 | 10 | 3 | 22 | .318 | 1 | 0 | 2 | 1 | 4 | 0 | 2 | 0 | 0 | - |
| 18 | Falduti, Taylor | 3 | 1 | 0 | 7 | .143 | 0 | 0 | 2 | 0 | 0 | 1 | 2 | 0 | 0 | - |
| 3 | Murphy, Ryan | 2 | 0 | 0 | 0 | .000 | 0 | 0 | 0 | 0 | 0 | 0 | 0 | 0 | 0 | - |
| 9 | Weiser, Jacob | 3 | 0 | 0 | 0 | .000 | 3 | 0 | 0 | 2 | 7 | 0 | 0 | 0 | 0 | - |
| 11 | Krillis, Alec | 1 | 0 | 1 | 1 | -1.000 | 0 | 0 | 1 | 0 | 0 | 0 | 0 | 0 | 0 | - |
| 13 | Kaaa, Isaiah Pono | 2 | 0 | 0 | 0 | .000 | 1 | 0 | 2 | 0 | 0 | 0 | 0 | 0 | 0 | - |
| 19 | Bergt, Josiah | 2 | 0 | 0 | 1 | .000 | 0 | 0 | 1 | 0 | 0 | 0 | 0 | 0 | 0 | - |
| 20 | Hammer, Andrew | 3 | 1 | 1 | 7 | .000 | 0 | 0 | 1 | 2 | 3 | 1 | 1 | 0 | 0 | - |
| 24 | Rodriguez, Cristian | 2 | 0 | 0 | 0 | .000 | 0 | 0 | 0 | 0 | 0 | 0 | 0 | 0 | 0 | - |
| | Totals | 3 | 25 | 14 | 76 | .145 | 24 | 2 | 13 | 5 | 25 | 5 | 12 | 0 | 0 | - |

| | | tack B | | | | Т | OTAL | TEAM BLOCKS: 11.0 |
|-----|----|--------|------|----------------------|----|----|------|-------------------|
| Set | K | E TA | Pct | | | | | |
| 1 | 9 | 7 27 | .074 | SET SCORES | 1 | 2 | 3 | Team Records: |
| 2 | 5 | 2 21 | .143 | Concordia Irvine (0) | 23 | 17 | 24 | 5-5 |
| 3 | 11 | 5 28 | .214 | BYU (3) | 25 | 25 | 26 | 3-1 |

| | | | | Att | tack | - 1 | Serve | | | | В | lock | | | | |
|----|---------------------|---|----|-----|------|-------|-------|----|----|----|-----|------|----|----|----|-----|
| # | BYU | s | K | E | TA | Pct | Ast | SA | SE | RE | Dig | BS | BA | BE | ВН | Pts |
| 1 | Price Jarman | 2 | 3 | 1 | 6 | .333 | 1 | 0 | 1 | 0 | 1 | 0 | 1 | 0 | 0 | - |
| 4 | Leo Durkin | 3 | 1 | 0 | 3 | .333 | 32 | 0 | 0 | 0 | 5 | 0 | 3 | 0 | 0 | - |
| 10 | Jake Langlois | 3 | 13 | 6 | 27 | .259 | 0 | 2 | 3 | 2 | 6 | 0 | 1 | 0 | 0 | - |
| 13 | Ben Patch | 3 | 16 | 6 | 33 | .303 | 0 | 2 | 3 | 0 | 1 | 0 | 0 | 0 | 0 | - |
| 14 | Storm Fa'agata | 3 | 3 | 5 | 12 | 167 | 1 | 0 | 5 | 0 | 7 | 0 | 2 | 0 | 0 | - |
| 17 | Joseph Grosh | 3 | 4 | 2 | 9 | .222 | 1 | 1 | 3 | 0 | 3 | 0 | 3 | 0 | 0 | - |
| 9 | Andrew Lincoln | 2 | 0 | 0 | 0 | .000 | 4 | 0 | 0 | 0 | 0 | 0 | 0 | 0 | 0 | - |
| 16 | Tim Dobbert | 1 | 0 | 0 | 0 | .000 | 0 | 0 | 0 | 0 | 0 | 0 | 0 | 0 | 0 | - |
| 19 | Miki Jauhiainen | 2 | 2 | 0 | 2 | 1.000 | 1 | 0 | 2 | 0 | 1 | 1 | 1 | 0 | 0 | - |
| 22 | Mitchel Worthington | 3 | 0 | 0 | 0 | .000 | 1 | 0 | 0 | 0 | 6 | 0 | 0 | 0 | 0 | - |
| | Totals | 3 | 42 | 20 | 92 | .239 | 41 | 5 | 17 | 2 | 30 | 1 | 11 | 0 | 0 | - |

| Tear | m Att | ac | kΒ | y Set |
|------|-------|----|----|-------|
| Set | K | Е | TA | Pct |
| 1 | 13 | 9 | 34 | .118 |
| 2 | 15 | 2 | 25 | .520 |
| 3 | 14 | 9 | 33 | .152 |

Site: Provo, Utah (Smith Fieldhouse) Date: Jan 13, 2017 Attend: 2814 Time: 1h 37m Referees: Les Calles, Mike Farrish, Holly Taylor

TOTAL TEAM BLOCKS: 6.5

BYU VOLLEYBALL 2017 STATS

Volleyball Box Score The Automated ScoreBook McKendree vs #4 BYU (Jan 14, 2017 at Provo, Utah)

Volleyball Box Score The Automated ScoreBook #3 BYU vs #14 CSUN (Jan 19, 2017 at Northridge, CA)

| | Attack | Serve Block | 1 | Attack | Serve | Block |
|----------------------------------|-----------------|---|--|-------------------|----------------|---------------------|
| # McKendree | S K E TA Po | | # BYU s | K E TA Pct | | Dig BS BA BE BH Pts |
| 2 Borenstein, Dustin | 3 3 2 6 .16 | | 1 Price Jarman 4 | 5 0 11 .455 | 0 0 1 0 | |
| 6 Patterson, Wyatt | 3 7 0 10 .70 | | 4 Leo Durkin 4 | 2 0 2 1.000 | 44 0 2 0 | |
| 11 Polizzi,Michael | 3 1 0 4 .25 | | | 16 6 36 .278 | 1 0 5 0 | |
| 14 Rueter, Nolan | 3 11 8 28 .10 | | 14 Storm Fa'agata 3 | 4 2 6 .333 | 0 2 3 0 | |
| 15 Walker,Maalik | 3 11 9 25 .08 | | 15 Brenden Sander 3 | 7 4 17 .176 | 1 2 1 0 | |
| 18 Fiduccia, Pasquale | 3 0 0 1 .00 | | 17 Joseph Grosh 4 | 7 1 8 .750 | 0 0 4 0 | |
| 9 Thompson,Zach | 3 1 0 1 1.00 | | 5 Kiril Meretey 4 | 9 1 14 .571 | 1 2 3 1 | 5 0 5 0 0 13.5 |
| 10 Sweetin,Spencer | 3 0 0 0 .00 | | 8 Erik Sikes 4 | 0 0 0 .000 | 0 0 0 0 | |
| 13 MacLean, Jackson | 1 0 0 0 .00 | | 9 Andrew Lincoln 1 | 0 0 0 .000 | 0 0 0 0 | |
| 26 Frank, Will | 1 0 0 0 .00 | | 16 Tim Dobbert 3 | 0 0 0 .000 | 0 0 1 0 | |
| Totals | 3 34 19 75 .20 | | 19 Miki Jauhiainen 2 | 0 0 0 .000 | 0 0 0 0 | |
| | | | Team | | 2 | |
| Team Attack By Set | | TOTAL TEAM BLOCKS: 7.0 | Totals 4 | 50 14 94 .383 | 47 6 20 3 | 37 2 24 1 0 70.0 |
| Set K E TA Pct | SET SCORES | 1 2 3 Team Records: | To the Attention of the Control | | TOT 4 | TEAM DI OCKO 110 |
| 1 16 4 24 .500 2 11 9 30 .067 | McKendree (0) | 1 2 3 Team Records: 23 22 17 1-6 | Team Attack By Set Set K E TA Pct Sideout Pct | | 1012 | L TEAM BLOCKS: 14.0 |
| 3 7 6 21 .048 | BYU (3) | 25 25 25 4-1 | | SET SCORES | 1 2 3 | 4 Team Records: |
| 3 / 6 21 .048 | B10 (3) | 25 25 25 4-1 | 1 15 5 27 .370 19-25 75% 2 13 4 31 .290 14-20 69% | BYU (3) | 23 25 25 | |
| | | | 3 14 3 22 .500 17-18 94% | CSUN (1) | 25 20 17 | |
| | | | 4 8 2 14 .429 12-15 80% | C5014 (1) | 25 20 17 | 13 0 2, 1 2 111 31 |
| | Attack | Serve Block | 62-78 79% | | | |
| # BYU | S K E TA Po | | 02.70 73.0 | | | |
| 1 Price Jarman | 3 7 1 9 .66 | | | | | |
| 4 Leo Durkin | 3 0 0 1 .00 | | | Attack | Serve | Block |
| 10 Jake Langlois | 1 0 0 0 .00 | | # CSUN s | K E TA Pct | Ast SA SE RE | Dig BS BA BE BH Pts |
| 14 Storm Fa'agata | 3 6 2 14 .28 | 6 0 2 3 1 4 0 0 1 0 - | 3 Sam Porter 4 | 0 0 0 .000 | 36 1 0 0 | |
| 16 Tim Dobbert | 3 14 7 29 .24 | | 9 Dimitar Kalchev 4 1 | 13 4 25 .360 | 0 2 4 1 | 5 0 1 0 0 15.5 |
| 17 Joseph Grosh | 3 4 1 12 .25 | 0 0 0 1 0 2 0 1 0 0 - | 12 Arvis Greene 4 | 17 6 40 .275 | 0 0 5 1 | 2 0 1 0 0 17.5 |
| 5 Kiril Meretev | 3 6 1 10 .50 | | 14 Jakub Ciesla 4 | 7 4 24 .125 | 1 0 2 1 | 2 0 1 1 1 7.5 |
| 6 Zach Eschenberg | 1 1 0 1 1.00 | | 18 Josiah Byers 3 | 1 1 5 .000 | 0 0 4 0 | |
| 7 Taylor Richards | 1 0 0 0 .00 | | 20 Justin Toth 4 | 0 1 3333 | 0 0 2 0 | |
| 9 Andrew Lincoln | 3 0 0 0 .00 | | 1 CJ Suarez 4 | 0 0 0 .000 | 3 0 0 0 | |
| 21 Christian Rupert | 1 0 0 2 .00 | | 10 Schylar Lillethorup 4 | 0 1 3333 | 0 0 1 1 | |
| 22 Mitchel Worthington | 3 0 0 0 .00 | | 13 Parker Maki 3 | 1 1 2 .000 | 0 0 2 0 | |
| Totals | 3 38 12 78 .33 | 3 35 5 12 4 16 0 12 1 0 - | 15 Eric Chance 2 | 1 0 2 .500 | 0 0 1 0 | 0 0 0 0 0 1.0 |
| Team Attack By Set | | TOTAL TEAM BLOCKS: 6.0 | Team | | 2 | |
| Set K E TA Pct | | TOTAL TEAM BLOCKS, 6.0 | Totals 4 | 40 18 104 .212 | 40 3 21 6 | 28 0 6 1 3 46.0 |
| 1 16 2 24 .583 | Site: Provo III | ah (Smith Fieldhouse) | Team Attack By Set | | TOTA | AL TEAM BLOCKS: 3.0 |
| 2 10 7 29 .103 | | 2017 Attend: 2665 Time: 1h 30m | Set K E TA Pct Sideout Pct | | 1017 | E TEAT BEOCKS. 5.0 |
| 3 12 3 25 .360 | | nne Nelson, Maile Jewkes, Amy Swenson | 1 12 2 27 .370 19-23 82% | Site: Northridge, | CA (The Matado | me) |
| | | , | 2 11 3 33 .242 14-25 56% | Date: Jan 19, 20 | | |
| | | | 3 8 6 20 .100 16-24 66% | Referees: John M | | |
| | | | 4 9 7 24 .083 12-25 47% | | | |
| | | | 61-97 62% | | | <u>Total</u> |
| | | | | | 4 14 2 4 | 24 |
| | | | | Lead change | 1 4 0 1 | 6 |
| | | | | | | |
| | | | | | | |

| The | Volleyball Box Score The Automated ScoreBook #3 BYU vs #14 CSUN (Jan 20, 2017 at Northridge, CA) Attack Serve Block | | | | | | | | olleybal automa BYU (3 | ted So | oreE | Book | | ovo, | Uta | h) | | |
|---|--|---|---|--|--|---|---|--|--|---|--|---|--|--|---|---|---------------------------------------|---|
| 1 | Attack | Serve | 1 1 | Block | 1 1 | | 1 | | Attack | | 1 | Serv | اء | | RI | ock | 1 | 1 |
| # BYU s | K E TA Pct | | RE Dia | BS BA B | E BH Pts | # UC Irvine | s | к | E TA | Pct | | | E RE | Dia | | BA B | Е ВІ | 1 Pts |
| | 6 2 9 .444 | | 0 1 | | 0 0 8.5 | 3 Tamir Hershko | 5 | 19 | 9 38 | .263 | 0 | | 5 2 | 3 | 1 | 3 | | 24.5 |
| 4 Leo Durkin 4 | 2 0 3 .667 | 47 1 2 | 0 3 | 1 1 | 1 1 4.5 | 5 Michael Saeta | 5 | 5 | 2 12 | .250 | 44 | 3 | 9 0 | 6 | 0 | 1 (| 0 0 | 8.5 |
| 5 Kiril Meretev 4 | 5 4 17 .059 | 0 1 3 | 3 3 | 0 1 | 0 1 6.5 | 13 Scott Stadick | 5 | 9 | 2 16 | .438 | 0 | 0 | 3 0 | 0 | 0 | 8 (| 0 (| 13.0 |
| 13 Ben Patch 4 2 | 4 7 41 .415 | 1 0 3 | 0 6 | 0 2 | 0 0 25.0 | 15 Matthew Younggren | 5 | 7 | 1 12 | .500 | 0 | 1 | 1 0 | 1 | 1 | 4 (| 0 0 | 11.0 |
| 15 Brenden Sander 4 1 | 5 8 31 .226 | 0 0 2 | 2 5 | 0 2 | 0 0 16.0 | 16 Karl Apfelbach | 4 | 3 | 6 14 | 214 | 0 | 1 | 4 1 | 9 | 0 | 5 | 1 (| 6.5 |
| 17 Joseph Grosh 4 | 4 1 9 .333 | 0 1 2 | 0 4 | 0 3 | 0 0 6.5 | 20 Thomas Hodges | 5 | 13 | 8 32 | .156 | 2 | 1 | 4 2 | 4 | 0 | 3 | 1 (| 15.5 |
| 14 Storm Fa'agata 1 | 0 0 1 .000 | | 0 0 | 0 0 | 0 0 0.0 | 2 Dante Chakravorti | 4 | 0 | 0 0 | .000 | 6 | | 0 0 | 0 | 0 | 0 (| 0 0 | 0.0 |
| | 000.000 | | 0 0 | | 0 0 0.0 | 6 Tucker Pikula | 4 | 0 | 1 1 | -1.000 | 0 | | 1 0 | 0 | 0 | | ו (כ | |
| | 0 0 0 .000 | | 0 1 | 0 0 | 0 0 1.0 | 10 Reid Dominguez | 2 | 3 | 0 3 | 1.000 | 0 | | 1 0 | 0 | 0 | 0 (| ו (כ | 3.0 |
| 22 Mitchel Worthington 4 | 000.000 | 2 0 0 | 1 14 | 0 0 | 0 0 0.0 | 11 David Parker | 1 | 0 | 0 0 | .000 | 0 | | 0 0 | 0 | 0 | 0 (| ו (כ | 0.0 |
| Team | | | 2 | | | 12 Dillon Hoffman | 5 | 0 | 0 0 | .000 | 4 | | 0 0 | 11 | 0 | | | 0.0 |
| Totals 4 5 | 6 22 111 .306 | 52 5 15 | 8 37 | 1 12 | 1 2 68.0 | Totals | 5 | 59 | 29 128 | .234 | 56 | 9 2 | 28 5 | 34 | 2 | 24 | 3 | 0 82.0 |
| Totals | | | | | | | | | | | | | | | | | | |
| 30.03 03.70 | | | | | | | | | | | | | | | | | | |
| 1 | Attack | Serve | | Block | _ | 8: | 3-120 69% | | Attack | | l l | Serv | | l ₋ . | | ock | .l | 1 . |
| # CSUN s | K E TA Pct | Ast SA SE | | BS BA B | | # BYU | 3-120 69% S | к | E TA | Pct | | SA S | E RE | | BS I | BA B | | |
| # CSUN | K E TA Pct | Ast SA SE 17 0 1 | 0 2 | BS BA B | 0 1 0.5 | BYU 1 Price Jarman | 3-120 69% S | 4 | E TA | .429 | 0 | SA 5 | E RE 0 0 | 0 | BS I | 2 BA B | 0 (| 5.0 |
| # CSUN 5 3 Sam Porter 2 9 Dimitar Kalchev 4 | K E TA Pct 0 0 0 .000 9 4 20 .250 | Ast SA SE 17 0 1 0 3 5 | 0 2 1 2 | BS BA B 0 1 1 2 | 0 1 0.5 0 0 14.0 | # BYU 1 Price Jarman 4 Leo Durkin | 3-120 69% S 5 5 | 4 | E TA 1 7 2 7 | .429 .143 | 0 47 | SA S | 0 0 0 1 | 0 | 0 0 | 2 4 (| 0 0 | 5.0 |
| # CSUN S 3 Sam Porter 2 9 Dimitar Kalchev 4 12 Arvis Greene 4 1 | K E TA Pct 0 0 0 0 .000 9 4 20 .250 5 5 41 .244 | Ast SA SE 17 0 1 0 3 5 0 2 2 | 0 2 1 2 0 3 | 0 1 1 2 0 5 | 0 1 0.5 0 0 14.0 1 0 19.5 | # BYU 1 Price Jarman 4 Lee Durkin 10 Jake Langlois | 3-120 69% S 5 5 5 | 4 3 17 | E TA 1 7 2 7 5 34 | .429 .143 .353 | 0 47 2 | 0 1 2 | 0 0 0 1 3 4 | 0 5 7 | 0 0 0 | 2 4 4 4 3 | 0 (| 5.0 6.0 20.5 |
| # CSUN S 3 Sam Porter 2 9 Dimitar Kalchev 4 12 Arvis Greene 4 1 4 Jakub Ciesla 2 | K E TA Pct 0 0 0 0 .000 9 4 20 .250 5 5 41 .244 5 3 13 .154 | Ast SA SE 17 0 1 0 3 5 0 2 2 0 0 0 | 0 2 1 2 0 3 0 0 | BS BA B 0 1 1 2 0 5 1 1 | 0 1 0.5 0 0 14.0 1 0 19.5 0 0 6.5 | # BYU 1 Price Jarman 4 Leo Durkin 10 Jake Langlois 13 Ben Patch | 3-120 69% S 5 5 5 5 | 4 3 17 14 | E TA 1 7 2 7 5 34 11 39 | .429 .143 .353 .077 | 0 47 2 0 | 5A 5 0 1 2 | 0 0 0 1 3 4 9 0 | 0 5 7 4 | 0 0 0 1 | 2 (4 (3 (3 (| 0 (| 5.0 6.0 20.5 17.5 |
| # CSUN S 3 Sam Porter 2 9 Dimitar Kalchev 4 12 Arvis Greene 4 1 14 Jakub Ciesla 2 15 Eric Chance 4 | K E TA Pct 0 0 0 0.000 9 4 20 .250 5 5 41 .244 5 3 13 .154 3 2 14 .071 | Ast SA SE 17 0 1 0 3 5 0 2 2 0 0 0 0 1 1 | 0 2 1 2 0 3 0 0 0 2 | BS BA B 0 1 1 2 0 5 1 1 0 4 | 0 1 0.5 0 0 14.0 1 0 19.5 0 0 6.5 0 0 6.0 | # BYU 1 Price Jarman 4 Leo Durkin 10 Jake Langlois 13 Ben Patch 15 Brenden Sander | 3-120 69% s 5 5 5 5 5 | 4 3 17 14 15 | E TA 1 7 2 7 5 34 11 39 6 26 | .429 .143 .353 .077 .346 | 0 47 2 0 | 0 1 2 1 | 0 0 0 1 3 4 9 0 8 0 | 0 5 7 4 | 0 0 0 1 0 | 2 (4 (3 (5 (| | 5.0 6.0 20.5 17.5 18.5 |
| # CSUN S 3 Sam Porter 2 9 Dimitar Kalchev 4 12 Arvis Greene 4 1 1 Jakub Ciesla 2 15 Eric Chance 4 18 Josiah Byers 4 | K E TA Pct 0 0 0 0.000 9 4 20 .250 5 5 41 .244 3 2 14 .071 5 2 11 .273 | Ast SA SE 17 0 1 0 3 5 0 2 2 0 0 0 0 1 1 1 0 3 | 0 2 1 2 0 3 0 0 0 2 0 0 | BS BA B 0 1 1 2 0 5 1 1 0 4 1 5 | 0 1 0.5 0 0 14.0 1 0 19.5 0 0 6.5 0 0 6.0 0 0 8.5 | # BYU 1 Price Jarman 4 Leo Durkin 10 Jake Langlois 13 Ben Patch 15 Brenden Sander 17 Joseph Grosh | 3-120 69% S 5 5 5 5 5 5 | 4 3 17 14 15 5 | E TA 1 7 2 7 5 34 11 39 6 26 2 12 | .429 .143 .353 .077 .346 .250 | 0 47 2 0 0 | 0 1 2 1 1 0 | 0 0 0 0 1 3 4 9 0 8 0 3 0 | 0 5 7 4 1 | 0 0 0 1 0 | 2 (4 (3 (5 (6 (| | 5.0 6.0 20.5 17.5 18.5 8.0 |
| # CSUN s 3 Sam Porter 2 9 Dimitar Kalchev 4 12 Arvis Greene 4 1 14 Jakub Ciesla 2 15 Eric Chance 4 18 Josiah Byers 4 1 CJ Suarez 4 | K E TA Pct 0 0 0 0 .000 9 4 20 .250 5 5 41 .244 3 2 14 .071 5 2 11 .273 0 0 0 0 .000 | Ast SA SE 17 0 1 0 3 5 0 2 2 0 0 0 0 0 1 1 1 0 3 2 0 0 | 0 2 1 2 0 3 0 0 0 2 0 0 2 7 | BS BA B 0 1 1 2 0 5 1 1 0 4 1 5 0 0 | 0 1 0.5 0 0 14.0 1 0 19.5 0 0 6.5 0 0 6.0 0 0 8.5 0 0 0.0 | # BYU 1 Price Jarman 4 Leo Durkin 10 Jake Langlois 13 Ben Patch 15 Brenden Sander 17 Joseph Grosh 8 Erik Sikes | 3-120 69% s 5 5 5 5 5 4 | 4 3 17 14 15 5 | E TA 1 7 2 7 5 34 11 39 6 26 2 12 0 0 | .429 .143 .353 .077 .346 .250 | 0 47 2 0 0 1 | 0 1 2 1 1 0 0 | 0 0 0 0 1 3 4 9 0 8 0 3 0 0 1 | 0 5 7 4 1 3 | 0 0 0 1 0 0 | 2 4 6 3 6 6 6 0 0 | | 5.0 6.0 20.5 17.5 18.5 8.0 0.0 |
| # CSUN S 3 Sam Porter 2 9 Dimitar Kalchev 4 12 Arvis Greene 4 1 14 Jakub Ciesla 2 15 Eric Chance 4 18 Josiah Byers 4 1 CJ Suarez 4 7 Mitch Theisen 4 | K E TA Pct 0 0 0 0.000 9 4 20 .250 5 5 41 .244 3 2 14 .071 5 2 11 .273 | Ast SA SE 17 0 1 0 3 5 0 2 2 0 0 0 0 1 1 1 0 3 2 0 0 0 0 1 | 0 2 1 2 0 3 0 0 0 2 0 0 | BS BA B 0 1 1 2 0 5 1 1 0 4 1 5 0 0 0 0 | 0 1 0.5 0 0 14.0 1 0 19.5 0 0 6.5 0 0 6.0 0 0 8.5 | # BYU 1 Price Jarman 4 Leo Durkin 10 Jake Langlois 13 Ben Patch 15 Brenden Sander 17 Joseph Grosh | 3-120 69% S 5 5 5 5 5 5 | 4 3 17 14 15 5 | E TA 1 7 2 7 5 34 11 39 6 26 2 12 0 0 | .429 .143 .353 .077 .346 .250 | 0 47 2 0 0 | SA S 0 1 2 1 1 0 0 0 0 | 0 0 0 0 1 3 4 9 0 8 0 3 0 0 1 | 0 5 7 4 1 | 0 0 0 1 0 | 2 4 1 3 1 3 1 5 1 6 1 0 1 0 1 0 1 0 1 0 1 0 1 0 1 0 1 0 | | 5.0 6.0 20.5 17.5 18.5 8.0 0.0 0.0 |
| # CSUN S 3 Sam Porter 2 9 Dimitar Kalchev 4 12 Arvis Greene 4 1 4 Jakub Ciesla 2 15 Eric Chance 4 18 Josiah Byers 4 1 CJ Suarez 4 7 Mitch Theisen 4 10 Schylar Lillethorup 3 | K E TA Pct 0 0 0 .000 9 4 20 .250 5 5 41 .244 5 3 13 .154 3 2 14 .071 5 2 11 .273 0 0 0 .000 0 0 0 .000 0 0 0 .000 | Ast SA SE 17 0 1 0 3 5 5 0 2 2 0 0 0 1 1 1 0 3 2 2 0 0 0 1 18 0 3 3 | 0 2 1 2 0 3 0 0 0 2 0 0 2 7 0 0 | BS BA B 0 1 1 2 0 5 1 1 0 4 1 5 0 0 0 0 0 1 | 0 1 0.5 0 0 14.0 1 0 19.5 0 0 6.5 0 0 6.5 0 0 8.5 0 0 0.0 0 0 0.0 | # BYU 1 Price Jarman 4 Leo Durkin 10 Jake Langlois 13 Ben Patch 15 Brenden Sander 17 Joseph Grosh 8 Erik Sikes 9 Andrew Lincoln | 3-120 69% S 5 5 5 5 4 2 | 4 3 17 14 15 5 0 | E TA 1 7 2 7 5 34 11 39 6 26 2 12 0 0 0 0 | .429 .143 .353 .077 .346 .250 .000 | 0 47 2 0 0 1 1 | SA S 0 1 2 1 1 0 0 0 0 0 | 0 0 0 1 3 4 9 0 8 0 3 0 0 1 1 0 | 0 5 7 4 1 3 7 | 0 0 0 1 0 0 0 | 2 (4 (3 (3 (4 (4 (4 (4 (4 (4 (4 (4 (4 (4 (4 (4 (4 | | 5.0 6.0 20.5 17.5 18.5 8.0 0.0 0.0 |
| # CSUN S 3 Sam Porter 2 9 Dimitar Kalchev 4 12 Arvis Greene 4 1 1 Jakub Ciesla 2 15 Eric Chance 4 18 Josiah Byers 4 1 CI Suarez 4 7 Mitch Theisen 4 10 Schylar Lillethorup 3 13 Parker Maki 3 Team | K E TA Pct 0 0 0.000 9 4 20 .250 5 5 41 .244 5 3 13 .154 5 2 11 .273 0 0 0 0.000 1 1 4 .000 3 1 8 .250 | Ast SA SE 17 0 1 0 3 5 0 2 2 0 0 0 0 1 1 1 0 3 2 0 0 0 0 1 18 0 3 0 2 2 2 | 0 2 1 2 0 3 0 0 0 2 0 0 2 7 0 0 0 8 1 1 | BS BA B 0 1 1 2 0 5 1 1 0 4 1 5 0 0 0 0 0 1 0 1 | 0 1 0.5 0 0 14.0 1 0 19.5 0 0 6.5 0 0 6.0 0 0 8.5 0 0 0.0 0 0 0.0 0 0 1.5 | # BYU 1 Price Jarman 4 Leo Durkin 10 Jake Langlois 13 Ben Patch 15 Brenden Sander 17 Joseph Grosh 8 Erik Sikes 9 Andrew Lincoln 16 Tim Dobbert | 3-120 69% S 5 5 5 5 4 2 4 | 4 3 17 14 15 5 0 0 0 | E TA 1 7 2 7 5 34 11 39 6 26 2 12 0 0 0 0 0 0 0 0 0 0 | .429 .143 .353 .077 .346 .250 .000 .000 | 0 47 2 0 0 1 1 0 0 | SA S 0 1 2 1 1 0 0 0 0 0 0 0 0 | 0 0 0 1 3 4 9 0 8 0 3 0 0 1 1 0 0 0 1 0 0 3 | 0 5 7 4 1 3 7 1 0 | BS I 0 0 0 0 1 0 0 0 0 0 0 0 0 0 0 0 0 0 0 | 2 (4 (3 3 (3 5 (6 (0 0 (1 1 1 1 1 1 1 1 1 1 1 1 1 1 1 1 1 | | 5.0 6.0 20.5 17.5 18.5 8.0 0.0 0.0 0.0 |
| # CSUN 5 3 Sam Porter 2 9 Dimitar Kalchev 4 12 Arvis Greene 4 1 14 Jakub Ciesla 2 15 Eric Chance 4 18 Josiah Byers 4 1 CJ Suarez 4 7 Mitch Theisen 4 10 Schylar Lillethorup 3 13 Parker Maki 3 | K E TA Pct 0 0 0.000 9 4 20 .250 5 5 41 .244 5 3 13 .154 5 2 11 .273 0 0 0 0 0.000 1 1 4 .000 3 1 8 .250 | Ast SA SE 17 0 1 0 3 5 0 2 2 0 0 0 0 1 1 1 0 3 2 0 0 0 0 1 18 0 3 0 2 2 2 | 0 2 1 2 0 3 0 0 0 2 0 0 2 7 0 0 0 8 1 1 | BS BA B 0 1 1 2 0 5 1 1 0 4 1 5 0 0 0 0 0 1 0 1 | 0 1 0.5 0 0 14.0 1 0 19.5 0 0 6.5 0 0 6.0 0 0 8.5 0 0 0.0 0 0 0.0 0 0 1.5 | # BYU 1 Price Jarman 4 Leo Durkin 10 Jake Langlois 13 Ben Patch 15 Brenden Sander 17 Joseph Grosh 8 Erik Sikes 9 Andrew Lincoln 16 Tim Dobbert 19 Miki Jauhiainen | 3-120 69% s 5 5 5 5 5 5 5 4 2 4 3 | 4 3 17 14 15 5 0 0 0 | E TA 1 7 2 7 5 34 11 39 6 26 2 12 0 0 0 0 0 0 0 0 0 0 | .429 .143 .353 .077 .346 .250 .000 .000 | 0 47 2 0 0 1 1 0 0 | SA S 0 1 2 1 1 0 0 0 0 0 0 0 0 | 6E RE 0 0 0 0 1 3 4 9 0 8 0 3 0 0 1 1 0 0 0 1 | 0 5 7 4 1 3 7 1 0 | BS I 0 0 0 0 1 0 0 0 0 0 0 0 0 0 0 0 0 0 0 | 2 (4 (3 3 (3 5 (6 (0 0 (0 (1 (1 (1 (1 (1 (1 (1 (1 (1 (1 (1 (1 (1 | | 5.0 6.0 20.5 17.5 18.5 8.0 0.0 0.0 0.0 0.5 1.5 |
| # CSUN S 3 Sam Porter 2 9 Dimitar Kalchev 4 12 Arvis Greene 4 1 14 Jakub Ciesla 2 15 Eric Chance 4 18 Josiah Byers 4 1 CJ Suarez 4 7 Mitch Theisen 4 10 Schylar Lillethorup 3 13 Parker Maki 3 Team Totals 4 Team Attack By Set | K E TA Pct 0 0 0.000 9 4 20 .250 5 5 41 .244 5 3 13 .154 5 2 11 .273 0 0 0 0.000 1 1 4 .000 3 1 8 .250 | Ast SA SE 17 | 0 2 1 2 0 3 0 0 0 2 0 0 2 7 0 0 0 8 1 1 1 | BS BA B 0 1 1 2 0 5 1 1 0 4 1 5 0 0 0 0 0 1 0 1 | 0 1 0.5 0 0 14.0 1 0 19.5 0 0 6.5 0 0 6.0 0 0 8.5 0 0 0.0 0 0 0.0 0 0 1.5 0 0 5.5 | # BYU 1 Price Jarman 4 Leo Durkin 10 Jake Langlois 13 Ben Patch 15 Brenden Sander 17 Joseph Grosh 8 Erik Sikes 9 Andrew Lincoln 16 Tim Dobbert 19 Miki Jauhiainen 20 Mitchel Worthington Totals Team Attack By Set | 5 5 5 5 5 5 5 5 5 5 5 5 5 5 5 5 5 5 5 | 4 3 17 14 15 5 0 0 0 0 0 | E TA 1 7 2 7 5 34 11 39 6 26 2 12 0 0 0 0 0 0 0 0 0 0 | .429 .143 .353 .077 .346 .250 .000 .000 | 0 47 2 0 0 1 1 0 0 | SA S 0 1 2 1 1 0 0 0 0 0 0 0 0 | GE RE 0 0 0 0 1 3 4 9 0 8 0 3 0 0 1 1 0 0 0 1 0 0 3 5 9 | 0 5 7 4 1 3 7 1 0 | BS I 0 0 0 0 1 0 0 0 0 0 0 0 1 1 | BA BI 2 4 6 3 6 5 6 0 0 1 1 3 0 27 | | 5.0 6.0 20.5 17.5 18.5 8.0 0.0 0.0 0.0 0.5 1.5 0.0 0.7 0.5 0.7 0.5 |
| # CSUN S 3 Sam Porter 2 9 Dimitar Kalchev 4 12 Arvis Greene 4 1 14 Jakub Ciesla 2 15 Eric Chance 4 18 Josiah Byers 4 1 CJ Suarez 4 10 Schylar Lillethorup 3 13 Parker Maki 3 Team Totals 4 4 4 Team Attack By Set Set K E TA Pct Sideout Pct | K E TA Pet 0 0 0.00 9 4 20 .250 5 5 41 .244 5 5 3 13 .154 3 2 14 .071 5 2 11 .273 0 0 0 0.00 0 0 0.00 1 1 4 .000 3 1 8 .250 | Ast SA SE 17 0 1 0 3 5 0 0 0 0 1 1 1 0 3 2 0 0 0 1 18 0 3 0 2 2 2 3 8 18 3 0 2 2 3 3 8 18 | 0 2 1 2 0 3 0 0 0 2 0 0 2 7 0 0 0 8 1 1 1 5 25 | BS BA B 0 1 1 2 0 5 1 1 0 4 1 5 0 0 0 0 0 1 0 1 3 20 | 0 1 0.5 0 0 14.0 1 0 19.5 0 0 6.5 0 0 6.0 0 0 8.5 0 0 0.0 0 0 0.0 0 0 1.5 0 0 5.5 | # BYU 1 Price Jarman 4 Leo Durkin 10 Jake Langlois 13 Ben Patch 15 Brenden Sander 17 Joseph Grosh 8 Erik Sikes 9 Andrew Lincoln 16 Tim Dobbert 19 Miki Jauhiainen 2 Mitchel Worthington Totals Team Attack By Set Set K E TA Pct Sid | 3-120 69% S 5 5 5 5 5 5 4 2 4 3 2 5 deout Pct | 4 3 17 14 15 5 0 0 0 0 0 5 8 | E TA 1 7 2 7 5 34 11 39 6 26 2 12 0 0 0 0 0 0 0 0 27 125 | .429 .143 .353 .077 .346 .250 .000 .000 .000 | 0 47 2 0 0 1 1 0 0 0 2 53 | SA S 0 1 2 1 1 0 0 0 0 0 5 2 | SE RE 0 0 0 0 1 3 4 9 0 8 0 3 0 0 1 1 0 0 0 1 0 0 3 25 9 | 0 5 7 4 1 3 7 1 0 1 3 3 32 | BS I 0 0 0 0 1 0 0 0 0 0 0 0 1 1 | BA BI 2 4 6 3 6 5 6 0 0 1 1 3 0 27 | | 5.0 6.0 20.5 17.5 18.5 8.0 0.0 0.0 0.0 0.5 1.5 0.0 0.7 0.5 0.7 0.5 |
| # CSUN | K E TA Pct 0 0 0 0.00 9 4 20 .250 5 5 41 .244 3 2 14 .071 3 2 14 .071 5 0 0 0 0.00 0 0 0 0.00 1 1 4 .000 3 1 8 .250 1 18 111 .207 | Ast SA SE 17 | 0 2 1 2 0 3 0 0 0 0 2 7 0 0 8 1 1 1 1 5 25 DTAL TEA | BS BA B 0 1 1 2 0 5 1 1 0 4 1 5 0 0 0 1 0 1 3 20 M BLOCK | 0 1 0.5 0 0 14.0 1 0 19.5 0 0 6.5 0 0 6.0 0 0 8.5 0 0 0.0 0 0 0.0 0 0 1.5 0 0 5.5 | # BYU 1 | 3-120 69% S 5 5 5 5 5 5 4 4 2 4 3 3 2 5 Ideout Pct | 4 3 17 14 15 5 0 0 0 0 0 5 8 | E TA 1 7 2 7 5 34 11 39 6 26 2 12 0 0 0 0 0 0 0 0 27 125 Site: Pro | .429 .143 .353 .077 .346 .250 .000 .000 .000 .000 | 0 47 2 0 0 1 1 0 0 0 2 53 | SA S 0 1 2 1 1 0 0 0 0 5 2 ith Fie | BE RE 0 0 0 0 1 3 4 9 0 8 0 3 0 0 1 1 0 0 0 1 0 0 0 1 0 0 0 0 0 0 | 0 5 7 4 1 3 7 1 0 1 3 32 | 0 0 0 0 0 0 0 0 0 0 1 MM BL | 3 () () () () () () () () () (| 0 0 0 0 0 0 0 0 0 0 0 0 0 0 0 0 0 0 0 | 5.0 6.0 20.5 17.5 18.5 8.0 0.0 0.0 0.0 0.5 1.5 0.0 0.7 0.5 0.7 0.5 |
| # CSUN S 3 Sam Porter 2 9 Dimitar Kalchev 4 12 Arvis Greene 4 1 14 Jakub Ciesla 2 15 Eric Chance 4 18 Josiah Byers 4 1 CJ Suarez 4 10 Schylar Lillethorup 3 13 Parker Maki 3 Team Totals 4 4 4 Team Attack By Set Set K E TA Pct Sideout Pct 1 10 5 25 .200 13-25 51% 2 9 4 29 .172 13-25 51% | K E TA Pet 0 0 0 00 9 4 20 .250 5 5 41 .244 3 13 .154 3 2 14 .071 5 2 11 .273 0 0 0 0 .000 0 0 0 0 00 1 1 4 .000 3 1 8 .250 Site: Northridge Date: Jan 20, 2 | Ast SA SE 17 0 1 0 3 5 0 2 2 0 0 0 0 1 1 1 0 3 2 0 0 0 1 18 0 3 0 2 2 38 8 18 Tr CA (The Mat) 17 Attend: | 0 2 1 2 0 3 0 0 0 0 2 0 0 0 2 7 0 0 0 8 1 1 1 5 25 DTAL TEA | BS BA B 0 1 1 2 0 5 1 1 0 4 1 5 0 0 0 1 0 1 3 20 M BLOCK | 0 1 0.5 0 0 14.0 1 0 19.5 0 0 6.5 0 0 6.0 0 0 8.5 0 0 0.0 0 0 0.0 0 0 1.5 0 0 5.5 | # BYU 1 Price Jarman 4 Leo Durkin 10 Jake Langlois 13 Ben Patch 15 Brenden Sander 17 Joseph Grosh 8 Erik Sikes 9 Andrew Lincoln 16 Tim Dobbert 19 Miki Jauhiainen 22 Mitchel Worthington Totals Team Attack By Set Set K E TA Pct Sid 1 11 7 28 143 20 2 11 9 24 083 14 | 3-120 69% S S 5 5 5 5 4 2 4 3 2 5 Ideout Pct 0-25 80% | 4 3 17 14 15 5 0 0 0 0 0 5 8 | E TA 1 7 2 7 5 34 11 39 6 26 2 12 0 0 0 0 0 0 0 0 0 0 0 27 125 Site: Pro Date: Jar | .429 .143 .353 .077 .346 .250 .000 .000 .000 .248 | 0 47 2 0 0 1 1 0 0 0 2 53 | SA S 0 1 2 1 1 0 0 0 0 5 2 ith Fiettend | E RE 0 0 0 0 0 1 3 4 4 9 0 8 0 3 0 0 1 1 0 0 0 0 1 0 0 0 0 0 0 0 0 0 | 0 5 7 4 1 3 7 1 0 1 3 32 32 L TEA | BS I 0 0 0 0 0 0 0 0 1 M BL | 3 () 3 () 3 () 3 () 5 () 6 () 6 () 6 () 7 () | 0 0 0 0 0 0 0 0 0 0 0 0 0 0 0 0 0 0 0 | 5.0 6.0 20.5 17.5 18.5 8.0 0.0 0.0 0.0 0.5 1.5 0.0 0.7 0.5 0.7 0.5 |
| # CSUN S 3 Sam Porter 2 9 Dimitar Kalchev 4 12 Arvis Greene 4 1 14 Jakub Ciesla 2 15 Eric Chance 4 18 Josiah Byers 4 1 CI Suarez 4 7 Mitch Theisen 4 10 Schylar Lillethorup 3 13 Parker Maki 3 Team Totals 4 4 Team Attack By Set Set K E TA Pct Sideout Pct 1 10 5 25 .200 13-25 51% 2 9 4 29 .172 13-25 51% 3 14 3 29 .379 17-22 77% | K E TA Pct 0 0 0 0.00 9 4 20 .250 5 5 41 .244 3 2 14 .071 3 2 14 .071 5 0 0 0 0.00 0 0 0 0.00 1 1 4 .000 3 1 8 .250 1 18 111 .207 | Ast SA SE 17 0 1 0 3 5 0 2 2 0 0 0 0 1 1 1 0 3 2 0 0 0 1 18 0 3 0 2 2 38 8 18 Tr CA (The Mat) 17 Attend: | 0 2 1 2 0 3 0 0 0 0 2 0 0 0 2 7 0 0 0 8 1 1 1 5 25 DTAL TEA | BS BA B 0 1 1 2 0 5 1 1 0 4 1 5 0 0 0 1 0 1 3 20 M BLOCK | 0 1 0.5 0 0 14.0 1 0 19.5 0 0 6.5 0 0 6.0 0 0 8.5 0 0 0.0 0 0 0.0 0 0 1.5 0 0 5.5 | # BYU 1 | 3-120 69% S 5 5 5 5 5 5 4 2 4 3 2 5 6eout Pct 0-25 80% 4-27 51% 3-33 69% | 4 3 17 14 15 5 0 0 0 0 0 5 8 | E TA 1 7 2 7 5 34 11 39 6 26 2 12 0 0 0 0 0 0 0 0 27 125 Site: Pro | .429 .143 .353 .077 .346 .250 .000 .000 .000 .248 | 0 47 2 0 0 1 1 0 0 0 2 53 | SA S 0 1 2 1 1 0 0 0 0 5 2 ith Fiettend | E RE 0 0 0 0 0 1 3 4 4 9 0 8 0 3 0 0 1 1 0 0 0 0 1 0 0 0 0 0 0 0 0 0 | 0 5 7 4 1 3 7 1 0 1 3 32 32 L TEA | BS I 0 0 0 0 0 0 0 0 1 M BL | 3 () 3 () 3 () 3 () 5 () 6 () 6 () 6 () 7 () | 0 0 0 0 0 0 0 0 0 0 0 0 0 0 0 0 0 0 0 | 5.0 6.0 20.5 17.5 18.5 8.0 0.0 0.0 0.0 0.5 1.5 0.0 0.7 0.5 0.7 0.5 |
| # CSUN S 3 Sam Porter 2 9 Dimitar Kalchev 4 12 Arvis Greene 4 1 14 Jakub Ciesla 2 15 Eric Chance 4 18 Josiah Byers 4 1 CJ Suarez 4 7 Mitch Theisen 4 10 Schylar Lillethorup 3 13 Parker Maki 3 15 Parker Maki 3 16 Team 7 Totals 4 4 Team Attack By Set Set K E TA Pct Sideout Pct 1 10 5 25 .200 13-25 51% 2 9 4 29 .172 13-25 51% 3 14 3 29 .379 17-22 77% 4 8 6 28 .071 14-26 53% | K E TA Pet 0 0 0 00 9 4 20 .250 5 5 41 .244 3 13 .154 3 2 14 .071 5 2 11 .273 0 0 0 0 .000 0 0 0 0 00 1 1 4 .000 3 1 8 .250 Site: Northridge Date: Jan 20, 2 | Ast SA SE 17 0 1 0 3 5 0 2 2 2 0 0 0 1 1 1 0 3 3 0 2 2 3 8 18 38 8 18 17 7 4 4 17 7 4 4 17 7 4 17 7 7 7 7 7 7 7 7 | 0 2 1 2 0 3 0 0 0 0 2 7 7 0 0 0 8 1 1 1 5 5 25 DTAL TEA | BS BA B 0 1 1 2 0 5 1 1 0 4 1 5 0 0 0 0 0 1 1 3 20 M BLOCK | 0 1 0.5 0 0 14.0 1 0 19.5 0 0 6.5 0 0 6.0 0 0 8.5 0 0 0.0 0 0 0.0 0 0 1.5 0 0 5.5 | # BYU 1 Price Jarman 4 Leo Durkin 10 Jake Langlois 13 Ben Patch 15 Brenden Sander 17 Joseph Grosh 8 Erik Sikes 9 Andrew Lincoln 16 Tim Dobbert 19 Miki Jauhiainen 22 Mitchel Worthington Totals Team Attack By Set Set K E TA Pct Sid 1 11 7 28 .143 20 2 11 9 24 .083 14 3 16 3 29 .448 2. 4 12 4 26 .308 14 | 3-120 69% S S S S S S S S S S S S S S S S S S | 4 3 17 14 15 5 0 0 0 0 0 5 8 | E TA 1 7 2 7 5 34 11 39 6 26 2 12 0 0 0 0 0 0 0 0 0 0 0 27 125 Site: Pro Date: Jar | .429 .143 .353 .077 .346 .250 .000 .000 .000 .248 | 0 47 2 0 0 1 1 0 0 0 2 53 | 0 1 2 1 1 1 0 0 0 0 0 0 0 0 0 5 2 2 1 1 1 1 1 1 1 1 1 1 1 1 1 1 1 1 1 | 0 0 0 1 3 4 9 0 8 0 3 0 0 1 1 0 0 0 3 25 9 TOTA | 0 5 7 4 1 3 7 1 0 1 3 32 sL TEA | BS I 0 0 0 0 0 1 0 0 0 0 0 0 0 0 1 1 MM BL | 88A BI 4 4 6 3 1 3 1 3 1 5 6 6 6 0 0 0 1 1 1 3 3 1 0 0 1 1 1 1 1 1 1 1 1 | 0 0 0 0 0 0 0 0 0 0 0 0 0 0 0 0 0 0 0 | 5.0 6.0 20.5 17.5 18.5 8.0 0.0 0.0 0.0 0.5 1.5 0.0 0.7 0.5 0.7 0.5 |
| # CSUN S 3 Sam Porter 2 9 Dimitar Kalchev 4 12 Arvis Greene 4 1 14 Jakub Ciesla 2 15 Eric Chance 4 18 Josiah Byers 4 1 CI Suarez 4 7 Mitch Theisen 4 10 Schylar Lillethorup 3 13 Parker Maki 3 Team Totals 4 4 Team Attack By Set Set K E TA Pct Sideout Pct 1 10 5 25 .200 13-25 51% 2 9 4 29 .172 13-25 51% 3 14 3 29 .379 17-22 77% | K E TA Pct 0 0 0 0.000 9 4 20 .250 5 5 41 .244 3 2 14 .071 5 2 11 .273 0 0 0 0 0.000 1 1 4 .000 1 1 4 .000 1 1 8 .250 1 18 111 .207 Site: Northridge Date: Jan 20, 2; Referees: Burt F | Ast SA SE 17 0 1 0 3 5 0 2 2 2 0 0 0 1 1 1 0 3 3 0 2 2 3 8 18 38 8 18 17 7 4 4 17 7 4 4 17 7 4 17 7 7 7 7 7 7 7 7 | 0 2 1 2 0 3 0 0 0 0 2 0 0 0 8 1 1 1 5 25 DTAL TEA adome) 489 Timris | BS BA B 0 1 1 2 0 5 1 1 1 0 2 0 5 1 1 5 0 0 0 0 0 1 0 1 3 20 M BLOCK | 0 1 0.5 0 0 14.0 1 0 19.5 0 0 6.5 0 0 6.0 0 0 8.5 0 0 0.0 0 0 0.0 0 0 1.5 0 0 5.5 | # BYU 1 | 3-120 69% | 4 3 17 14 15 5 0 0 0 0 0 5 8 | E TA 1 7 2 7 5 34 11 39 6 26 2 12 0 0 0 0 0 0 0 0 0 27 125 Site: Pro Date: Jar Referees | .429 .143 .353 .077 .346 .250 .000 .000 .000 .000 .248 | 0 47 2 0 0 1 1 0 0 0 2 53 | 0 1 2 1 1 1 0 0 0 0 0 0 0 0 0 5 2 2 1 1 1 1 1 1 1 1 1 1 1 1 1 1 1 1 1 | 0 0 0 1 3 4 9 0 8 0 3 0 0 1 1 0 0 0 3 25 9 TOTA | 0 5 7 4 1 3 7 1 0 0 1 3 32 sL TEA | BS I 0 0 0 0 0 1 0 0 0 0 0 0 0 0 1 MM BL | 3 | 0 0 0 0 0 0 0 0 0 0 0 0 0 0 0 0 0 0 0 | 5.0 6.0 20.5 17.5 18.5 8.0 0.0 0.0 0.0 0.5 1.5 0.0 0.7 0.5 0.7 0.5 |
| # CSUN S 3 Sam Porter 2 9 Dimitar Kalchev 4 12 Arvis Greene 4 1 14 Jakub Ciesla 2 15 Eric Chance 4 18 Josiah Byers 4 1 CJ Suarez 4 7 Mitch Theisen 4 10 Schylar Lillethorup 3 13 Parker Maki 3 15 Parker Maki 3 16 Team 7 Totals 4 4 Team Attack By Set Set K E TA Pct Sideout Pct 1 10 5 25 .200 13-25 51% 2 9 4 29 .172 13-25 51% 3 14 3 29 .379 17-22 77% 4 8 6 28 .071 14-26 53% | K E TA Pet 0 0 0 00 9 4 20 .250 5 5 41 .244 3 13 .154 3 2 14 .071 5 2 11 .273 0 0 0 0 .000 0 0 0 0 00 1 1 4 .000 3 1 8 .250 Site: Northridge Date: Jan 20, 2 | Ast SA SE 17 0 1 0 3 5 0 2 2 0 0 0 0 0 1 1 1 0 3 2 2 0 0 0 0 0 1 1 1 8 0 3 0 2 2 38 8 18 Tr , CA (The Mate outlier, Don Ord | 0 2 1 2 0 3 0 0 0 0 2 7 7 0 0 0 8 1 1 1 5 5 25 DTAL TEA | BS BA B 0 1 1 2 0 5 1 1 1 0 4 1 5 0 0 0 0 1 1 5 0 0 0 0 1 0 1 3 20 M BLOCK | 0 1 0.5 0 0 14.0 1 0 19.5 0 0 6.5 0 0 6.0 0 0 8.5 0 0 0.0 0 0 0.0 0 0 1.5 0 0 5.5 | # BYU 1 | 3-120 69% S S S S S S S S S S S S S S S S S S | 4 3 17 14 15 5 0 0 0 0 0 5 8 | E TA 1 7 2 7 5 34 11 39 6 26 2 12 0 0 0 0 0 0 0 0 0 0 0 27 125 Site: Pro Date: Jar | .429 .143 .353 .077 .346 .250 .000 .000 .000 .248 vo, Utah .27, 20 | 0 47 2 0 0 1 1 0 0 0 2 53 | 0 1 2 1 1 0 0 0 0 0 0 0 0 0 0 0 0 0 0 0 | RE RE RE | 0 5 7 4 1 3 7 1 0 1 3 32 sL TEA | BS I 0 0 0 0 0 1 0 0 0 0 0 0 0 0 1 1 MM BL | 3 1 3 1 3 1 3 1 3 1 3 1 3 1 4 1 3 1 3 1 | 0 0 0 0 0 0 0 0 0 0 0 0 0 0 0 0 0 0 0 | 5.0 6.0 20.5 17.5 18.5 8.0 0.0 0.0 0.0 0.5 1.5 0.0 0.7 0.5 0.7 0.5 |

BYU VOLLEYBALL 2017 STATS

Volleyball Box Score The Automated ScoreBook #7 UC Irvine vs #3 BYU (Jan 28, 2017 at Provo, Utah)

| | | | | Att | tack | | | Ser | ve | | | E | Block | ١ | | |
|----|-------------------|---|----|-----|------|-------|-----|-----|----|----|-----|----|-------|----|----|------|
| # | UC Irvine | s | K | E | TA | Pct | Ast | SA | SE | RE | Dig | BS | BA | BE | вн | Pts |
| 3 | Tamir Hershko | 3 | 7 | 3 | 18 | .222 | 0 | 0 | 4 | 1 | 5 | 0 | 2 | 1 | 0 | 8.0 |
| 5 | Michael Saeta | 3 | 4 | 0 | 6 | .667 | 26 | 1 | 4 | 0 | 2 | 0 | 1 | 0 | 0 | 5.5 |
| 13 | Scott Stadick | 3 | 2 | 1 | 4 | .250 | 1 | 0 | 2 | 0 | 0 | 1 | 1 | 0 | 0 | 3.5 |
| 15 | Matthew Younggren | 3 | 4 | 2 | 7 | .286 | 0 | 0 | 1 | 0 | 1 | 0 | 4 | 0 | 0 | 6.0 |
| 16 | Karl Apfelbach | 1 | 0 | 0 | 1 | .000 | 0 | 0 | 1 | 2 | 1 | 0 | 0 | 0 | 0 | 0.0 |
| 20 | Thomas Hodges | 3 | 8 | 5 | 21 | .143 | 0 | 0 | 3 | 0 | 1 | 0 | 0 | 0 | 0 | 8.0 |
| 1 | Andrew Benz | 1 | 1 | 0 | 1 | 1.000 | 0 | 0 | 0 | 0 | 0 | 0 | 0 | 0 | 0 | 1.0 |
| 2 | Dante Chakravorti | 2 | 0 | 0 | 0 | .000 | 2 | 0 | 0 | 0 | 0 | 0 | 0 | 0 | 0 | 0.0 |
| 7 | Aaron Koubi | 3 | 5 | 6 | 13 | 077 | 0 | 0 | 2 | 1 | 0 | 0 | 2 | 0 | 0 | 6.0 |
| 10 | Reid Dominguez | 1 | 1 | 1 | 3 | .000 | 0 | 0 | 0 | 0 | 0 | 0 | 0 | 0 | 0 | 1.0 |
| 11 | David Parker | 2 | 0 | 0 | 0 | .000 | 0 | 0 | 0 | 0 | 0 | 0 | 0 | 0 | 0 | 0.0 |
| 12 | Dillon Hoffman | 3 | 0 | 0 | 0 | .000 | 2 | 0 | 0 | 1 | 9 | 0 | 0 | 0 | 0 | 0.0 |
| | Totals | 3 | 32 | 18 | 74 | .189 | 31 | 1 | 17 | 5 | 19 | 1 | 10 | 1 | 0 | 39.0 |

| Team | Att | ac | k B | y Set | | |
|------|-----|----|-----|-------|---------|-----|
| Set | K | Ε | TA | Pct | Sideout | Pct |
| 1 | 9 | 4 | 16 | .312 | 15-24 | 62% |
| 2 | 8 | 7 | 23 | .043 | 15-25 | 60% |

TOTAL TEAM BLOCKS: 6.0

| Set | K | E IA | Pct | Sideout | Pct | | | | | |
|-----|----|------|------|---------|-----|---------------|----|----|----|---------------|
| 1 | 9 | 4 16 | .312 | 15-24 | 62% | SET SCORES | 1 | 2 | 3 | Team Records |
| 2 | 8 | 7 23 | .043 | 15-25 | 60% | UC Irvine (0) | 21 | 18 | 26 | 7-3, 4-2 MPSF |
| 3 | 15 | 7 35 | .229 | 19-27 | 70% | BYU (3) | 25 | 25 | 28 | 7-2, 2-1 MPSF |
| | | | | 49-76 | 64% | | | | | |

| | | - 1 | | Att | tack | | | Sei | ve | | | Block | | | | |
|--------------------|---------------------|-----|----|-----|------|-------|-----|-----|----|----|-----|-------|----|----|----|------|
| # | BYU | s | K | E | TA | Pct | Ast | SA | SE | RE | Dig | BS | ВА | BE | ВН | Pts |
| 1 | Price Jarman | 3 | 5 | 0 | 8 | .625 | 0 | 2 | 3 | 0 | 1 | 0 | 2 | 0 | 0 | 8.0 |
| 4 | Leo Durkin | 3 | 0 | 1 | 2 | 500 | 32 | 0 | 2 | 0 | 5 | 0 | 2 | 0 | 0 | 1.0 |
| 10 | Jake Langlois | 3 | 12 | 2 | 20 | .500 | 0 | 3 | 4 | 0 | 2 | 0 | 4 | 0 | 1 | 17.0 |
| 13 | Ben Patch | 3 | 12 | 3 | 22 | .409 | 0 | 0 | 2 | 0 | 4 | 0 | 1 | 0 | 0 | 12.5 |
| 15 | Brenden Sander | 3 | 6 | 5 | 13 | .077 | 1 | 0 | 2 | 0 | 1 | 0 | 2 | 0 | 0 | 7.0 |
| 17 | Joseph Grosh | 3 | 1 | 3 | 5 | 400 | 0 | 0 | 3 | 0 | 0 | 0 | 3 | 0 | 0 | 2.5 |
| 5 | Kiril Meretev | 1 | 0 | 0 | 0 | .000 | 0 | 0 | 0 | 0 | 0 | 0 | 0 | 0 | 0 | 0.0 |
| 16 | Tim Dobbert | 3 | 1 | 0 | 1 | 1.000 | 0 | 0 | 0 | 0 | 0 | 0 | 0 | 0 | 0 | 1.0 |
| 19 | Miki Jauhiainen | 2 | 1 | 0 | 1 | 1.000 | 0 | 0 | 1 | 0 | 0 | 0 | 3 | 0 | 0 | 2.5 |
| 22 | Mitchel Worthington | 3 | 0 | 0 | 0 | .000 | 1 | 0 | 0 | 1 | 2 | 0 | 0 | 0 | 0 | 0.0 |
| | Totals | 3 | 38 | 14 | 72 | .333 | 34 | 5 | 17 | 1 | 15 | 0 | 17 | 0 | 1 | 51.5 |
| Town Attack By Set | | | | | | | | | | | | | | | | |

Team Attack By Set

Set K E TA Pct Sideout Pct

1 12 6 24 250 16-22 72%
2 12 3 19 474 15-18 83%
3 14 5 29 310 20-27 74%
51-67 76%

S102 2 2 2 3 10 20-27 76%

S102 2 2 3 10 20-27 76%

 1
 2
 3
 Total

 Tie scores
 3
 2
 20
 25

 Lead change
 1
 1
 6
 8

BYU VOLLEYBALL 2017 STATS

The Automated ScoreBook BYU Combined Team Statistics (as of Jan 28, 2017) All matches

Overall record: 7-2 Conf: 2-1 Home: 4-1 Away: 3-1 Neutral: 0-0

| | | | | | \ttack | | | S | et , | | Serve | | | D | ig , | | В | locking | | | | |
|----|---------------------|----|-----|-------|--------|-----|-------|-----|-------|----|-------|------|----|-----|-------|----|-----|---------|-------|----|-----|--------|
| ## | Player | sp | k | k/s | е | ta | pct | а | a/s | sa | se | sa/s | re | dig | dig/s | bs | ba | total | blk/s | be | bhe | points |
| 6 | Zach Eschenberg | 1 | 1 | 1.00 | 0 | 1 | 1.000 | 0 | 0.00 | 0 | 0 | 0.00 | 0 | 0 | 0.00 | 0 | 0 | 0 | 0.00 | 0 | 0 | 1.0 |
| 19 | Miki Jauhiainen | 14 | 3 | 0.21 | 0 | 5 | .600 | 3 | 0.21 | 1 | 5 | 0.07 | 0 | 4 | 0.29 | 1 | 10 | 11 | 0.79 | 0 | 0 | 10.0 |
| 1 | Price Jarman | 31 | 42 | 1.35 | 10 | 79 | .405 | 5 | 0.16 | 5 | 9 | 0.16 | 0 | 9 | 0.29 | 1 | 25 | 26 | 0.84 | 0 | 0 | 60.5 |
| 4 | Leo Durkin | 32 | 14 | 0.44 | 4 | 26 | .385 | 350 | 10.94 | 6 | 15 | 0.19 | 2 | 39 | 1.22 | 4 | 17 | 21 | 0.66 | 1 | 1 | 32.5 |
| 5 | Kiril Meretev | 12 | 20 | 1.67 | 6 | 41 | .341 | 1 | 0.08 | 4 | 6 | 0.33 | 5 | 11 | 0.92 | 0 | 9 | 9 | 0.75 | 0 | 1 | 28.5 |
| 13 | Ben Patch | 28 | 133 | 4.75 | 44 | 261 | .341 | 4 | 0.14 | 6 | 32 | 0.21 | 0 | 33 | 1.18 | 1 | 14 | 15 | 0.54 | 0 | 0 | 147.0 |
| 17 | Joseph Grosh | 31 | 34 | 1.10 | 11 | 71 | .324 | 3 | 0.10 | 4 | 22 | 0.13 | 0 | 18 | 0.58 | 0 | 23 | 23 | 0.74 | 0 | 0 | 49.5 |
| 10 | Jake Langlois | 22 | 78 | 3.55 | 30 | 154 | .312 | 4 | 0.18 | 14 | 16 | 0.64 | 10 | 31 | 1.41 | 0 | 9 | 9 | 0.41 | 0 | 1 | 96.5 |
| 16 | Tim Dobbert | 23 | 18 | 0.78 | 8 | 39 | .256 | 2 | 0.09 | 1 | 6 | 0.04 | 0 | 3 | 0.13 | 2 | 4 | 6 | 0.26 | 0 | 0 | 23.0 |
| 14 | Storm Fa'agata | 14 | 21 | 1.50 | 10 | 50 | .220 | 1 | 0.07 | 5 | 13 | 0.36 | 4 | 19 | 1.36 | 0 | 7 | 7 | 0.50 | 2 | 0 | 29.5 |
| 15 | Brenden Sander | 22 | 58 | 2.64 | 31 | 130 | .208 | 3 | 0.14 | 7 | 22 | 0.32 | 5 | 16 | 0.73 | 1 | 11 | 12 | 0.55 | 0 | 0 | 71.5 |
| 21 | Christian Rupert | 1 | 0 | 0.00 | 0 | 2 | .000 | 0 | 0.00 | 0 | 0 | 0.00 | 0 | 0 | 0.00 | 0 | 0 | 0 | 0.00 | 0 | 0 | 0.0 |
| 7 | Taylor Richards | 1 | 0 | 0.00 | 0 | 0 | .000 | 0 | 0.00 | 0 | 0 | 0.00 | 0 | 0 | 0.00 | 0 | 0 | 0 | 0.00 | 0 | 0 | 0.0 |
| 22 | Mitchel Worthington | 25 | 0 | 0.00 | 0 | 0 | .000 | 10 | 0.40 | 0 | 0 | 0.00 | 11 | 48 | 1.92 | 0 | 0 | 0 | 0.00 | 0 | 0 | 0.0 |
| 9 | Andrew Lincoln | 17 | 0 | 0.00 | 0 | 0 | .000 | 7 | 0.41 | 2 | 4 | 0.12 | 0 | 4 | 0.24 | 0 | 0 | 0 | 0.00 | 0 | 0 | 2.0 |
| 8 | Erik Sikes | 8 | 0 | 0.00 | 0 | 0 | .000 | 1 | 0.12 | 0 | 0 | 0.00 | 1 | 16 | 2.00 | 0 | 0 | 0 | 0.00 | 0 | 0 | 0.0 |
| | BYU | 32 | 422 | 13.19 | 154 | 859 | .312 | 394 | 12.31 | 55 | 150 | 1.72 | 44 | 251 | 7.84 | 10 | 129 | 74.5 | 2.33 | 3 | 3 | 551.5 |
| | Opponents | 32 | 356 | 11.12 | 164 | 845 | .227 | 340 | 10.62 | 44 | 146 | 1.38 | 55 | 238 | 7.44 | 17 | 118 | 76.0 | 2.38 | 11 | 6 | 476.0 |

| - - - - | | | - |
|----------------------|--------|-------|---|
| Team Statistics | BYU | OPP | |
| ATTACK | | | |
| Kills | 422 | 356 | |
| Errors | 154 | 164 | |
| Total Attacks | 859 | 845 | |
| Attack Pct | .312 | .227 | |
| Kills/Set | 13.2 | 11.1 | 1 |
| SET | | | |
| Assists | 394 | 340 | |
| Attempts | 838 | 853 | |
| Assist Pct | .470 | .399 | |
| Assists/Set | 12.3 | 10.6 | R |
| SERVE | | | |
| Aces | 55 | 44 | |
| Errors | 150 | 146 | |
| Attempts | 791 | 718 | |
| Serve Pct | .810 | .797 | |
| Aces/Set | 1.7 | 1.4 | |
| SERVE RECEPTIONS | | | |
| Errors | 44 | 55 | |
| Errors/Set | 1.4 | 1.7 | |
| Attempts | 571 | 639 | |
| Reception Pct | .923 | .914 | |
| DEFENSE | | | |
| Digs | 251 | 238 | |
| Digs/Set | 7.8 | 7.4 | |
| BLOCKING | | | |
| Block Solo | 10 | 17 | |
| Block Assist | 129 | 118 | |
| Total Blocks | 74.5 | 76.0 | |
| Blocks/Set | 2.3 | 2.4 | |
| Block Errors | 3 | 11 | |
| Ball handling errors | 3 | 6 | |
| ATTENDANCE | | | |
| Total | 12974 | 2672 | |
| Dates/Avg Per Date | 5/2595 | 4/668 | |
| Neutral site #/Avg | 0/0 | | |
| Current win streak | 1 | - | |
| Home win streak | 1 | - | |
| | • | | |

| Date | Opponent | | Score | Score by set | Att. |
|---------|-----------------------|---|-------|-------------------------------|------|
| Jan 06 | at #6 Lewis | W | 3-0 | 27-25,27-25,25-22 | 981 |
| Jan 07 | at #11 Loyola Chicago | L | 1-3 | 20-25,22-25,25-22,31-33 | 604 |
| Jan 12 | MCKENDREE | W | 3-0 | 25-16,25-19,25-20 | 1830 |
| Jan 13 | CONCORDIA IRVINE | W | 3-0 | 25-23,25-17,26-24 | 2814 |
| Jan 14 | MCKENDREE | W | 3-0 | 25-23,25-22,25-17 | 2665 |
| *Jan 19 | at #14 CSUN | W | 3-1 | 23-25,25-20,25-17,25-15 | 598 |
| *Jan 20 | at #14 CSUN | W | 3-1 | 26-24,25-15,22-25,26-24 | 489 |
| *Jan 27 | #7 UC IRVINE | L | 2-3 | 23-25,26-28,34-32,25-21,12-15 | 3029 |
| Jan 28 | #7 UC IRVINE | W | 3-0 | 25-21,25-18,28-26 | 2636 |

Record in 3-set matches:5-0 • Record in 4-set matches:2-1 • Record in 5-set matches:0-1

BYU VOLLEYBALL 2017 TV ROSTER




Sam Cagle #20 Freshman, MB



Tim Dobbert #16 Junior, OPP



Leo Durkin #4 Junior, S



Freshman, OH



Zach Eschenberg #6 Storm Fa'agata #14 Freshman, OH



Joseph Grosh #17 Senior, MB



Price Jarman #1 Junior, MB




Miki Jauhiainen #19 Freshman, MB



Jacob Komenda #2 Freshman, OPP



Jake Langlois #10 Senior, OH



Andrew Lincoln #9 Freshman, S



Kiril Meretev #5 Senior, OH



Ben Patch #13 Junior, OPP



Taylor Richards #7 Sophomore, DS/L



Christian Rupert #21 Sophomore, MB




Brenden Sander #15 Erik Sikes #8 Junior, OH



Junior, DS/L



Tanner Skabelund #24 Freshman, OH



Wil Stanley #3 Freshman, S



Mitchel Worthington #22 Freshman, DS/L